Pinaceae—Pine family

Abies P. Mill.

fir

D. George W. Edwards

Dr. Edwards retired from the Canadian Forest Service's Pacific Forestry Centre

Growth habit, occurrence, and use. The name *Abies* is derived from "abed," the Old World Latin name for the silver fir (Dallimore and Jackson 1967; Weber 1987). Theophrastus (371–286 BC) wrote of "silver firs" from Mt. Ida (today's Kaz Dag, Turkey) being used in shipbuilding, which may have been the lumber of *A. equi-trojani* (Thanos 2003b), but also may have been in reference to *A. cephalonica* Loud. and/or *A. pectinata* DC. (now *A. alba* P. Mill.) (Amigues 1993, cited in Thanos (2003b). The name *Abies* first appeared in Pliny the elder's *Historiae Naturalis* from about AD 77 (Liu 1971).

Firs are long-lived, on average achieving reproductive maturity at 20 years, with an average life-span of 60 years (Jacobs and others 1984). Fir trees in excess of 400 years old have been recorded in several species (Earle 1999), and noble firs 600 to 700 years old are known (Arno and Hammerly 1977; Franklin 1979; Franklin and Dyrness 1973), but such life spans are modest compared to those of other tree genera. Siberian fir (table 1) rarely, if ever, survives more than 200 years because the main stem decays out (Vidakovic 1991). In numbers of species, fir is second only to pine but lags behind spruce (*Picea* spp.) and Douglas-fir (*Pseudotsuga menziesii* (Mirb.) Franco) in terms of overall importance (Franklin 1982a).

All fir species are indigenous to the Northern Hemisphere (table 1), being widely distributed over the Eastern and Western Hemispheres (Liu 1971) chiefly in the temperate and frigid regions, from sea level to altitudes of 4,700 m. More than 70 species have been variously described (Liu 1971), although the number of those currently recognized is between 39 (Liu 1971) or 40 (Vidakovic 1991), 46 (Farjon 1990), ~50 (Welch 1991), and 55 (Rushforth 1987), depending on placements into varietal categories. Firs are found in 4 extensive regions (Franklin 1974b; Liu 1971; Miller and Knowles 1989; Welch 1991; Young and Young 1992):

- North America (Alaska to the Mexican border)—
 9 species
- Central America (Mexico, Guatemala, Honduras, and El Salvador)—8 species (Martinez 1948) or 6 species (Liu 1971)
- Mediterranean Basin, as well as lands bordering it, including southern and central Europe to the north, western Asia (Asia Minor, Caucasia, Syria, and Lebanon) to the east, and northwestern Africa (Morocco, Algeria, and Tunisia) to the south—8 species
- Siberia and eastern Asia (Amur, China, Korea, Japan, Taiwan, and the Himalayas)—17 species

The latitudinal range stretches some 53 degrees, from north of the Arctic Circle (north of 67°N, almost to Arkhangel'sk, Russia, on the White Sea) with Siberian fir (Liu 1971), to south of the Tropic of Cancer (south of 15°N, in El Salvador) with Guatemalan fir (FAO, in Anon. 1986). Fir has a long history in Mexico, with pollen from the middle Pleistocene Epoch (5 million years ago) (Graham 1999). The most widely distributed species is Siberian fir, then balsam fir, followed by subalpine fir (Liu 1971). Globally, some species—including Algerian fir (FAO, in Anon. 1986), bristlecone fir (Legg 1953; Little 1975; Talley 1974), Bulgarian fir (see table 1 footnotes for scientific name), Grecian fir, Spanish fir, (FAO, in Anon. 1969), Sicilian fir (Arena 1959a&b, 1960; FAO, in Anon. 1986); Gramuglio 1962; Köstler 1957) and Guatemalan fir (Anon. 1986; Donahue and others 1985; FAO, in Anon. 1986; Salazar 1991; Veblen 1978)—have restricted ranges or are rare and, in some ecosystems, endangered and threatened with extinction. No longer found on the island of Corsica, "silver fir" was described by Theophrastus (Thanos 2003b) as growing taller and better there than anywhere else in central and southern Italy. In 1986, 21 wild trees of Sicilian fir, a species that was considered extinct in 1900, were reported growing at Monte Scalone, Sicily; other plants grown from

| Table 1 —Abies, fir: nomenclature and occurrence | וכפ | |
|---|---|---|
| Scientific name & synonym(s) | Common name(s) | Occurrence |
| A. alba P. Mill. A. argentea DC.; A. candicans Fisch. A. nobilis A. Dietr.; A. Pardei Gauss A. pointing DC.; A. picea Lindl. A. trayfolia Desfont: A vulcaris Poir. | European silver fir, common silver fir, silver fir, Swiss pine | Mtns of central & S Europe, S to Corsica (~52°–38°N & ~3°W– 27°E) |
| A. grandis A. Murr. A. grandis var densifing Foreelm | Pacific silver fir, lovely fir, amabilis fir, Cascades fir, white fir, silver fir, sapin gracieux | SE Alaska, coastal British Columbia, Coastal & Cascade Ranges of Oregon & Washington & rarely in Klamath Mtns of California (41°–56°50'N) |
| A. balsamea (L.) P. Mill. A. aromatica Rafn. A. balsamifera Nafe. A. minor Duham ex Gord. | balsam fir, balsam, Canada balsam, eastern fir, balm of Gilead, blister fir, fir pine, silver pine | Labrador & Newfoundland & S to New York to central Wisconsin & Minnesota, N & W to Alberta (59°–38°50′ N & 117°–53°W; generally S of 55°N, except in Alberta & Saskatchewan) |
| A. bracteata (D. Don) D. Don ex Poit. A. venusta (Dougl.) K. Koch | bristlecone fir, Santa Lucia fir, silver fir, fringed spruce | Santa Lucia Mtns, Monterey Co., California (37°–36°N) |
| A. cephalonica Loudon A. panachaica Heildr:, A. Iusombiana Loudon A. belobonesica Haage | Grecian fir, Greek silver fir, Cephalonian fir, Mt. Enos fir | Higher mtns of continental Greece from Epirus & Thessaly S to Lagonia in Peloponnesos & SE to the Euboea; Turkey |
| A. cilicica (Antoine & Kotschy) Carrière | Cilician fir | Turkey (Cilicia), N Syria, & Lebanon |
| A. concolor var. concolor (Gord. & Glend.) Lindl. ex Hildebr. A. lowiana (Gord.) A. Murr. A. grandis var. lowiana (Gord.) Hoopes A. concolor var. lowiana (Gord.) Lemm. | white fir, white balsam, balsam fir, Rocky Mountain white fir, Colorado white fir, piño real blanco, concolor fir | Rocky Mtns from S Idaho & W Wyoming to S New Mexico W to N Baja California, Mexico, & S California N to central & NE Oregon (44°45'-30°N & 124°-105°W) |
| A. concolor var. lowiana (Gord. & Glend.) Lemmon A. lowiana (Gord.) A. Murr. A. concolor (Gord. & Glend.) A. concolor var. losiocarpa Engelm. & Sarg. A crandic var. lowiana Mast | Sierra white fir, Low white fir, Low silver fir, California white fir, Pacific white fir | Sierra Nevada of California & Nevada, Mt. Shasta, Siskiyou Mtns in SW Oregon, from about the divide between the headwaters of Umpqua & Rogue Rivers, Oregon, to mtns of Baja California Norte |
| A bifida Sieb. & Zucc. A bifida Sieb. & Zucc.: A momi Sieb. | Japanese fir, momi, momi fir, | Mtns of central & S Honshu, Shikoku, & Kyushu, Japan (39°–30°N) |
| A. fraseri (Pursh) Poir. humilis La Pilaye | Fraser fir, southern balsam fir, she-balsam, double fir balsam | Appalachian Mtns of West Virginia, S Virginia, W North Carolina, & E Tennessee |
| A. grandis (Dougl. ex D. Don) Lindl. A. amabilis A. Murr.; A. excekior (Franco) A. gordoniana Carr. A. lasiocarpa Lindl. & Gord. | grand fir, lowland white fir, white fir, balsam fir, great silver fir, Oregon fir, western white fir, western balsam, sabin grandissime, sabin du Vancouver | W Montana & N Idaho to S British Columbia, Vancouver Island, S to Sonoma Co. in coastal California & E Oregon |
| A. guatemalensis Rehd. A. tacanensis Lund. A. guatemalensis var. tacanensis (Lund.) Mart. A. guatemalensis var. jaliscans Mart. | Guatemalan fir, Guatemala fir, paxaque, pinabete, romerillo | Mtns of Guatemala, S Mexico, El Salvador; Honduras (19°30'–14°50'N & 104°–91°W) |
| | | |

| Scientific name & synonym(s) | Common name(s) | Occurrence |
|--|--|---|
| A. holophylla Maxim. | Manchurian fir, needle fir, Sino-Korean fir | Khingan Mnts, & N part of Hebei* (N China Highlands), China; S. Sikhote Alin Mnts, Russia; Korean peninsula including Cheju Island (33°30′–49°N) |
| A. homolepis Sieb. & Zucc. A. brachyphylla Maxim. | Nikko fir, urgjiro-momi, Dake-momi, Nikko-momi | Mtns of central Honshu & Shikoku, Japan (37°–33°30'N) |
| A. koreana E.H. Wilson A. nephrolepis Nakai | Korean fir | Confined to the volcanic island of Cheju & the Chiri-san Mtns, South Korea |
| A. Iasiocarpa (Hook.) Nutt. | subalpine fir, alpine fir, balsam fir, | W Northwest Territories, Yukon, & SE Alaska, S through British |
| A. sub-alpina var. fallax Engelm. A. sub-alpina var. fallax Engelm. | wnite iii, pino reai bianco de la sierras, sapin concolore | Columbia, at Alberta to Oregon & in Rocky Pitus to Arizona & New Mexico; local in N California & NE Nevada (64°30'–32°25'N & 105°–145°W) |
| A. lasiocarpa var. arizonica (Merriam) | corkbark fir, Rocky Mountain | SE Arizona E to S central New Mexico, & N to SW |
| A. bifolia (A. Murr.); A. subalpina Engelm. | alamo de la sierra, Arizona fir | |
| A. magnifica A. Murr. | California red fir, red fir, golden fir, | Sierra Nevada, S Cascade Range, & N Coast Range in |
| A. campylocarpa A. Murr. A. nobilis var. magnifica Kell. | white fir, red bark fir, magnificent fir | California & adjacent Nevada (43°35′–35°40′N |
| A. mariesii Mast. A marriana Missha & Kudo | Maries fir, Toddomatsu fir, | Mtns of N & central Honshu, Japan (41°–35°N) |
| A. nebrodensis (Lojac.) Mattei | Sicilian fir. Abete delle Nebrodi | Monte Cervo. Polizzo: Monti Nebrodi & Monte Scalane. Sicily |
| A. pectinata Gilibert var. nebrodensis Lojac. A. alba Mill. var. nebrodensis (Lojac.) Svob. | | |
| A. nephrolepis (Trautv. ex Maxim.) Maxim. | Manchurian fir, Khingan fir, Siberian | E Siberia, through Lesser Khingan Mtns, Manchuria, W to Kansu |
| A. sibirica var. nephrolepis Trautv. A. gracilis Kom. | white fir, Amur fir, Hinggan fir | of China & S to Chiri-san, South Korea (54°54′–35°30′N & 113°–140°30′E) |
| A. nordmanniana (Steven) Spach | Nordmann fir, Caucasian fir, | W Caucasus & mtns connecting Caucasus with |
| A. leioclada (Stev.) Gord. A. pectinata var. leioclada (Stev. ex Endl.) Carr. | Crimean fir | Armenian Highlands (44°–40°N & 46°–38°E) |
| A. nordmanniana ssp. equi-trojani (Asch. & Sint. ex Boiss.) Coode & Cullen | Turkey fir | Mt. Olympus, Bithynia (NW Turkey) to Paphlagonia (N Turkey), Asia Minor (~39°—42°N & 26°—38°W) |
| A. bornmuellenand Maty. A numidica de Londox ex Cornière | Algorian fir Algorian cilvor fir | Kahalia Banga noon summits of Mt Bahar & Mt Thahadar Kahalia NIE Algaria |
| A. pinsapo var, baborensis Coss. A. baborensis Letourn. | 26clail ii, | יאסטווכ ואם ואפי ווכמו אמוווווווט סו זור סמטסו אל זור וומסמטט, ואמטווכן אב איני או |
| A. pindrow (D. Don) Royle A. <i>webbiana</i> Brandis | west Himalayan fir, west Himalayan silver fir, Pindrow fir | W Himalayas, India & Pakistan, N Afghanistan to Nepal & Tibet |
| A. pinsapo Boiss. A. hispanica De Chamb. | Spanish fir, Spanish silver fir | Mtns of Malaga & Granada provinces, S Spain; Morocco (var. marocana) |
| A. procera Rehd. A. nobilis (Douel ex D. Don) Lindl. | noble fir, red fir, white fir, noble red fir, feather cone fir. Oregon larch | Washington Cascade Range S through Cascade Range & high peaks of coast ranges to SW Oregon & NWCalifornia (48°30'-41°N) |
| A. recurvata Mast. A. ernestii Rehd.; A. beissberiana Rehd. & Wilson | Min fir, Min-kiang fir | Mtns of Ming River Basin between Min-kiang & Sungpan Districts, Sichuan† Province; SWV & C Kansu, NE Yunnan, China (~ 28~–39°N & 100°–106°E) |
| | | |

| Table I —Abies, fir: nomenclature and occurrence (continued) | e (continued) | |
|---|---|--|
| Scientific name & synonym(s) | Common name(s) | Occurrence |
| A. religiosa (Kunth) Schltdl. & Cham. A. glaucascens Roezl; A. hirtella Lindl. A. lindlevana Roezl | sacred fir , sacred Mexican silver fir, Mexican silver fir, <i>oyame</i> l, <i>pinabete</i> | Mtns of central & S Mexico, C. Michoacan to Veracruz & N & W Guatemala (~24°–15°N) |
| A. sachalinensis (Fr. Schm.) var. sachalinensis Mast. A. akatodo Miyabe A. veitchii var. sachalinensis Fr. Schm. | Sakhalin [or Sachalin] fir, Japanese fir, todo-matsu, akatodo | Sakhalin & Kurile Islands, Kamchatka, Russia; Hokkaido, Japan (53°34'-41°30'N) |
| A. sachalinesis (Fr. Schm.) Mast. var. mayriana Miyabe & Kudo A. mayriana Miyabe & Kudo | Mayr Sakhalin fir, Ao-todomatsu, todomatsu, aotodo | Hokkaido, Japan; Sakhalin & Kurile Islands of Russia (53°34′–41°30′N & from 10 m @ 45°N to 1650 m @ 44°N) |
| A. x shastensis (Lemmon) Lemmon A. shastensis (Lemmon) Lemmon A. nobilis var. robusta Mast. A. magnifica var. shastensis Lemmon | Shasta red fir, Shasta fir, silvertip fir, golden fir, yellow-fruited fir | Oregon Cascade Range (~44°N), S through N Coast Ranges & S Cascade Range, California, & in S Sierra Nevada, California |
| A. sibirica Ledeb. A. hetrophylla K. Koch; A. pichta Forbes A. semenovii Fedtsch | Siberian fir, Siberian silver fir, pitch silver fir | N & E Russia, Siberia to Kamchatka & Amur region, Alai Mtns & Turkestan; NE China (67°40′—42°15′N & 160°—40°E) |
| A. squamata Mast. | flaky fir, linpi lengshan | High Mtns SW China, SE Xizang, W Sichuan, S Gansu & S Qinghay Provinces (26°–34°N & 98°30′–104°E) |
| A. veitchii Lindl. A. eichleri Lauche; A. sikokiana Nakai | Veitch fir , Veitch silver fir, shirabe, shirabiso, Chinese silver fir | Mtns of Honshu & Shikoku, Japan (37°45'–34°N) |

Anon. (1998), Dallimore and Jackson (1967), Donahue and others (1985), Earle (1999), Farjon and Rushforth (1989), Franklin (1974b), Liu (1971), Puri and Gupta (1968). * Spelling of Chinese place names has changed over time. This name is given as Hopeh in Liu (1971) but is currently Hebei

† Formerly spelled Szechuan or Szuchuan (Liu 1971)

Note: The following recognized fir species are not included in the table for lack of sufficient data (common names are given when known):

CENTRAL AMERICA: A. colimensis sp. nov. Rushf. & Nar.; A. durangensis Mart. (Durango fir); A. flinckii sp. nov. Rushf.; A. hickelii Flous et Gauss. (Hickel fir); A. hidalgensis sp. nov. Debr., Rácz & Salaz.; A. zapotekensis sp. nov. Debr., Rácz & Ramír.; A. vejarii Mart. (Vejar fir).

Griff. (Sikkim fir); A. fabri (Mast.) Craib (Faber fir, sometimes also Yunnan fir); A. fanjingshanensis Huang, Tu et Fang (Fanjingshan fir); A. fargesii Franch. (Farges fir); A. forestiir); A. kawakamii (Hay.) Ito (Taiwan fir); A. spectabilis (D. Don) Spach (east Himalayan fir or Webb fir); A. kawakamii (Hay.) Ito (Taiwan fir); A. spectabilis (D. Don) Spach (east Himalayan fir or Webb fir); A. kawakamii (Hay.) Ito (Taiwan fir); A. spectabilis (D. Don) Spach (east Himalayan fir or Webb fir); A. kawakamii (Hay.) Ito (Taiwan fir); A. spectabilis (D. Don) A. beshanzuensis Wu (Baishan fir); A. chengii Rushf. (Cheng fir); A. chensiensis Van Tiegh. (Shensi fir); A. delavayi (Van Tiegh.) Franch. (Yunnan fir, or Delavay fir); A. densa Mo (Ziyuan fir). EAST ASIA:

A. x borisii-regis Mattf. (Bulgarian fir, sometimes Macedonian fir, or King Boris fir); A. marocana Trab. (Moroccan fir); A. tazaotana Cheyal. (Tazaotan fir). MEDITERRANEAN BASIN:

seeds or grafts have been established in various parts of Europe (FAO, in Anon. 1986). Bristlecone fir is found in sufficient numbers, and is distributed widely enough, that the potential for extinction remains low (Smith and Berg 1988), and research on genetics and population viability is underway (USDA FS 1992). The sacred fir, or oyamel, of Mexico is logged heavily. However, since 1975 has it become generally known that the bulk (the populations east of the Rocky Mountain crest) of North American monarch butterflies (Danaus plexippus L.) overwinter on the cool slopes of the transvolcanic ranges west of Mexico city forested with oyamel (Pyle 1992, 1999). Thus, the oyamels may be preserved to protect the monarchs. The arboreal altitude record, 4,700 m, is held by flaky fir, with its distinctive reddish-brown bark that exfoliates in thin papery scales, found in the very dry regions of China near Tibet (Rushforth 1987).

Firs are easily distinguished from all other conifers by their disk-like leaf scars and erect, oblong-cylindrical, or cylindrical seed cones. These are borne in the uppermost regions of the crown and are essential to species identification (Farrar 1995). At maturity, the terminally winged seeds, ovuliferous scales, and bracts are shed (Dallimore and Jackson 1967; Farrar 1995), leaving the cone axis—the rachis—as a persistent, erect spike, a unique and distinctive feature of all firs (Hosie 1969). *Abies* is considered to be most closely related to the genus *Keteleéria*; species of this genus have upright, cylindrical cones that resemble those of firs, but *Keteleéria* cones do not disintegrate at maturity (Rehder 1958).

Nine fir species are native to North America; 7 introduced Asiatic and European species have become common in their use as ornamentals or Christmas trees (table 1) and others are being tested (Girardin 1997a). Table 1 is not a complete list of all fir species but covers only those firs for which widely accepted cone and seed information was available at the time of this revision. Brief descriptions, including cone and seed morphology, for nearly 2 dozen other firs found outside North America are available in a website maintained by Earle (1999). Older, still-valid descriptions of fir species with dates of introduction into North America (Rehder 1958) are used frequently by growers of exotic conifers, but readers should be aware that species nomenclature has changed in numerous cases. Information on 22 fir species recognized in China can be found in the Flora of China (Cheng and Fu 1987).

Firs play an important role in European forestry, although only European silver fir is distributed widely enough to be of more than local value (Handley 1982).

Several North American firs, including white, grand, and noble firs have been planted in Europe but are only locally important (Handley 1982); subalpine fir is grown in Scandinavia (Dietrichson 1971), especially at high elevations in Norway (Hansen and Leivsson 1990). Introduction of the genus to New Zealand began in the mid-19th century; of some 30 fir species now grown there, white, grand, California red, Nordmann, Spanish, noble, and sacred firs have been suggested as "contingency" species, that is, alternatives to Monterey pine (*Pinus radiata* D. Don) (Miller and Knowles 1989).

It is in western North American that firs attain their greatest ecological and economic importance (Franklin 1982a). They are major vegetation components, especially in the boreal, Pacific Coast coniferous, and western montane/alpine coniferous forests. They are critical as cover for watersheds where heavy winter snowpack accumulates this cover modifies snowmelt so that runoff continues throughout the spring and into summer (Franklin and others 1978; Laacke and Fiske 1983)—and the maintenance and regulation of high-quality streams (Hunt 1993). Firs provide cover, and their seeds and leaves are important as food for various birds, including northern spotted owl (Strix occidentalis) (Ripple and others 1991), osprey (Pandion haliaetus), and bald eagle (Haliaeetus leucocephalus) (Hopkins 1979) and mammals including mule (Odocoileus hemionus) and white-tailed (O. virginianus) deer, elk (Cervus elaphus), and black (*Ursus americanus*) and grizzly bears (*U. arctos*), moose (Alces alces), and mountain goat (Oreamnos americanus) (Agee 1982; Cooper and others 1987; Leach and Hiele 1956; Peek 1974; Steele and others 1981). Some of these animal species are sensitive, rare, or endangered (Laacke and Fiske 1983). Excellent sources of information on wildlife-cover values of fir forests are available (FEIS 1996).

Firs are found at all elevations, from sea level (grand fir on the Pacific Coast and balsam fir on the Atlantic Coast) to timberline (noble and subalpine firs); they attain their maximal development on relatively cool, moist sites (Franklin 1974b). Noble fir is one of the most windfirm trees (Earle 1999). The form, texture, and color of fir trees add to the high scenic values of their growing locations, many of which have become important recreation areas. Their attractive, highly symmetrical appearance make many species, particularly Fraser and Pacific silver firs, valuable in urban horticultural plantings, where their slow growth can be an advantage. Whereas the original *Woody-Plant Seed Manual* (USDA FS 1948) mentioned only 5 fir species used "to a very small extent" in reforestation in the United States,

9 species—Pacific silver, balsam, white, Fraser, grand, subalpine, red, Shasta red and noble firs—are now in regular use throughout their native ranges.

With 2 exceptions—Fraser fir, the remaining stands of which are extremely valuable for watershed protection as well as for their scenic beauty (Beck 1990), and the rare bristlecone fir-all North American firs have become commercially valuable as timber and/or pulp species. In general, fir wood is soft, odorless, and light in color and weight; it lacks resin ducts and usually kiln-dries without checking or collapse (but tends to warp). It is easily worked and finished to a good surface, and it takes paint and polish well (Dallimore and Jackson 1967). Although generally of low durability (Franklin 1982a) unless treated with preservative, fir wood can be used in projects that do not require high structural strength; balsam fir is used extensively for cabin logs. Noble fir wood (sometimes marketed as "Oregon larch") is the strongest (along with red fir) of fir woods and is more durable than that of most firs. The frames of Royal Air Force Mosquito fighter planes of World War II were build with noble fir (Pojar and MacKinnon 1994). Grand fir knots, steamed and carved, were made into fish hooks (Turner 1998). The many other products made in North America of fir wood include quality veneers, paneling, construction plywood, crates, container veneers, poles (after preservative treatment), moldings, window sash and door stock, Venetian blinds, ladder rails, and aircraft framing (because of its high strength-to-weight ratio) (Bakuzis and Hansen 1965; Frank 1990; Franklin 1974b, 1982a, 1990; Smith 1982). In the late 19th century, clear lumber of red fir was known as "butter wood" because, when made into boxes for cheese and butter, it did not influence their flavor (Young and Young 1992).

Japan, which imports large quantities of noble and Pacific silver firs for construction (Franklin 1982a), uses its indigenous Japanese fir for making boards, roof shingles, door plates, matches, wooden clogs, musical instruments, household utensils (furniture, packing boxes, and coffins), as well as using it in ship-building and cooperage (Liu 1971). The Yunnan and Faber firs (A. delavayi and A. fabri, see table 1 footnotes) are used for temple construction in the high mountains of Sichuan Province, China (Earle 1999). European silver fir is widely used throughout Europe also for construction, joinery, musical instruments, and (after preservative treatment) for poles. Guatemalan fir faces extinction in parts of its range (Donahue and others 1985; Salazar 1991) through overuse for building materials, roof shingles, interior paneling, weaving looms and "low-density" furniture, shipping crates, charcoal, firewood (Anon. 1998;

Donahue and others 1985; Salazar 1991), and Christmas trees and boughs (FAO, in Anon. 1986). In Guatemala, sheep and other livestock destroy nearly all regeneration (Veblen 1978).

Fir pulp is used extensively for making printing papers and high-grade wrapping paper, with Pacific silver fir the mainstay in the Pacific Northwest and balsam fir in the northeastern United States. Red fir is preferred for sulfite and thermomechanical pulping (Laacke 1990b; Smith 1982). Wood residues not utilized elsewhere are considered to be an energy source (Smith 1982).

Fraser fir (in the East) and Pacific silver, white, red, and noble firs (in the West) are prized also for Christmas trees (Hopkins 1982; Laacke 1990a&b) and typically command high prices (Franklin 1974b; Young and Young 1992). The farm-gate value of Fraser fir Christmas trees cut in North Carolina in 1993 was 80 to 100 million dollars (Blazich and Hinesley 1994, 1995). Noble fir boughs account for some 75% of fir bough harvest in the Pacific Northwest (Douglass 1975; Murray and Crawford 1982), as well as in Denmark (Bang 1979 & Holstener-Jorgensen and Johansen 1975, both cited by Murray and Crawford 1982; Franklin 1982a). Guatemalan fir also provides yuletide greenery and Christmas trees in its native range (FAO, in Anon. 1986; Salazar 1991). The sacred fir, or oyamel, is so named because of its heavy use as greenery for celebrating religious events in Mexico. Throughout Europe, but particularly in Denmark, Nordmann fir is prized as an ornamental, for its decorative foliage, and for Christmas tree production (Gosling and others 1999; Poulsen 1996); seeds from sources from the northern Caucasus (Republic of Georgia) are preferred (Godwin 1997).

From bark resin blisters, oleoresin (known commercially as Canada balsam and Strasbourg turpentine) is obtained for varnishes, the mounting of light microscopy specimens and medicinal purposes (Dallimore and Jackson 1967; Frank 1990; Lanner 1983). After distillation to yield fine turpentine oil, the crude residue is sold as rosin (Liu 1971). The pitch and bark of subalpine fir were a very important source of medicines for native peoples of the interior of British Columbia (Pojar and MacKinnon 1994); the pitch also made an effective insect repellent (Turner 1998). The fragrant needles of balsam fir are stuffed into souvenir pillows sold in New England (Frank 1990). North American native peoples pulverized fir needles for use as a body scent (sometimes to mask their human scent to reduce the risk of being attacked by large predators) or as a perfume for clothing; used powdered fir needles (particularly those of subalpine fir) mixed with deer grease as a hair tonic and tint; sprinkled

finely ground needles on open cuts; boiled white fir needles to make a tea; and boiled bark resin to make an antiseptic for wounds or as a tea for colds (Hart 1976; Hopkins 1982; Pojar and MacKinnon 1994; Turner 1998). The Straits Salish of Vancouver Island made a brown dye for basketry of grand fir bark and a pink dye by combining it with red ochre (Turner 1998). Cone scales of east Himalayan fir (see table 1 footnote) have been used to make a purple dye (Rushforth 1987).

Most commercial "pine" scents are essential oils distilled from fir foliage (Hunt 1993); foliar loppings of European silver fir in Czechoslovakia yield 1,380 tonnes (13,612 tons) per year of essential oils (Cermak and Penka 1979). "Pine" aromatherapy and other perfumery oil is steam-distilled from Siberian fir foliage (Luebke 1994–2000). The essential and fatty oil contents of west Himalayan fir seeds are suitable also for commercial exploitation in India (Jain and others 1988). Oil chemistry of other fir seeds has been studied intensively (Carrillo and others 1994; Guo and others 1984; Hasegawa and others 1987; Iwai and Nishioka 1945; Kaneko and others 1985; Rutar and others 1989).

Geographic races. The genus *Abies* was established by Miller in 1754, but Spach, in 1842, made the first attempt at a generic classification (Farjon and Rushforth 1989). Taxonomically, it is a difficult genus (Liu 1971), with extensive genetic variation (Libby 1982) that is reflected in at least 14 formal classification attempts (and several other groupings of species) made in the past 160 to 175 years. Two earlier, more-notable monographic revisions of Abies (Franco 1950; Gaussen 1964) were superceded in the early 1970s by a more widely accepted classification (Liu 1971) using 2 subgenera. In this scheme, the subgenus Pseudotorreya has a single section for the species A. bracteata, while the subgenus Abies is divided into 14 sections, 3 of which contain continuously variable forms. Section Grandes contains the North American species amabilis, concolor, and grandis; section Nobiles contains magnifica and procera; and section Balsameae contains balsamea, fraseri, and lasiocarpa. However, this scheme has been criticized for its unrestrained use of geographical and ecological characters that grouped species merely because they occur together, producing artificial associations (Farjon and Rushforth 1989).

More recently, a new classification scheme based on the morphology of fruiting and vegetation that puts together species with similar ecological preferences from adjoining geographical regions has been proposed. This scheme divides the genus into 10 sections, 4 of which are further

divided into a total of 9 subsections, including 3 new subsectional names (Farjon and Rushforth 1989); an historical review plus an evaluation of other attempts to classify firs are included. The new scheme is diagrammatically represented in table 2.

For North American firs, section Bracteata retains the single species A. bracteata as the type species, whereas section Amabilis includes A. amabilis as the type species. Section Balsameae, subsection Laterales (type A. kawakamii), includes A. balsamea, A. bifolia, and A. lasiocarpa, whereas subsection Medianae (type A. sachalinensis) includes A. fraseri. Section Grandes includes A. grandis (type) and A. concolor, as well as the Central American species A. guatemalensis, A. durangensis, and a new species A. flinckii (Rushforth 1989). Section Nobiles includes A. procera (type) and A. magnifica. Section Oiamel, which is divided into subsections Religiosae and Hickelianae, includes the other known Central American firs, including another new species A. colimensis (Rushforth 1989).

Note that this scheme places Fraser fir (*Abies fraseri*) in subsection Medianae and balsam fir (*A. balsamea*) in subsection Laterales; this separation is based on whether bract scales are exserted and the seed scales reniform (Medianae, Fraser fir), or bract scales are included and seed scales are cuneate-flabellate (Laterales, balsam fir) (Farjon and Rushforth 1989). Natural hybrids between these 2 species have been reported (see below) and bracts in balsam fir are not always completely "included" (hidden) (Lester 1968), so this separation does not appear to be justified.

Detailed taxonomy (as well as descriptions of cones, pollen, seeds, and seedlings) of 11 European fir species can be found in a recent monograph (Schutt 1991), whereas a more general text (Vidakovic 1991) includes 26 fir species. Other descriptions and drawings are available (Cope 1993; Rehder 1958; Rushforth 1983, 1984, 1986; Farjon 1990; Debreczy and Rácz 1995).

In North America, 2 sets of genetic complexes—grand and white firs, and noble and California red firs—create significant taxonomic confusion for students, foresters, and land-managers (Franklin 1982a). The geographic variation of the first set—grand fir and white fir (section Grandes, Farjon and Rushworth 1989; section Grandes, Liu 1971)—has been extensively studied. Although these 2 species are morphologically, ecologically, and chemically distinct, they are genetically plastic and intergrade and hybridize freely over a wide area (Daniels 1969; Foiles and others 1990; Hamrick 1966, cited by Franklin 1974b; Hamrick and Libby 1972; Klaehn and Winieski 1962; Laacke 1990a; Lacaze 1967; Steinhoff 1978). The variation can be continuous—

| | , | |
|--|---|--|
| Section | Subsection | Species |
| Abies P. Mill. | | Abies alba (type) A. cephalonica, A. cilicica ^I , A. nebrodensis, A. nordmanniana 2, Abies x. borisii-regis |
| Piceaster Spach emended Farjon & Rushforth | ı | Abies pinsapo (type) ³ A. numidica |
| Bracteata Engelmann emended Sargent | I | Abies bracteata (type) |
| Momi Franco emended Farjon & Rushforth (type: Abies firma) | Homolepides (Franco) Farjon & Rushworth Firmae (Franco) Farjon & Rushforth | Abies homolepis (type) 4 A recurvata (includes A. recurvata var. emestii) Abies firma (type) A. beshanzuensis |
| | Holophyllae Farjon & Rushforth | Abies holophylla (type) A. chensiensis ⁵ , A. bindrow ⁶ , A. zivuanensis |
| Amabilis (Matzenko) Farjon & Rushforth | I | Abies amabilis (type) A. mariesii |
| Pseudopicea Hickel emended Farjon & Rushworth (type: Abies spectabilis) | Delavayianae Farjon & Rushforth Squamatae E. Murray | Abies delavayi (type) ⁷ A chengii, A. densa, A. fabri ⁸ , A. fargesii ⁹ , A. forestii ¹⁰ , A. fanjingshanensis, A. spectablis, A. yuanbaoshanensis Abies squamata (type) |
| Balsameae Engelmann emended Farjon & Rushforth (type: Abies balsamea) | Laterales Patschke emended Farjon & Rushforth Medianae Patschke emended Farjon & Rushforth | Abies kawakamii (type) A. balsamea, A. bifolia, A. Iasiocarpa, A. sibirica (includes var. semenovii) Abies sachalinensis (type) (includes var. mayriana = A. mayriana) A. fraseri, A. koreana, A. nebhrolebis, A. veitchii (includes var. sikokiana) |
| Grandes Engelmann emended Farjon & Rushforth | | Abies grandis (type) A. concolor (includes var. concolor & var. lowiand), A. durangensis 11, A. flinckii (= guatemalensis var. jaliscans), A. guatemalensis |
| Oiamel Franco (type: Abies religiosa) | Religiosae (Matzenko) Farjon & Rushforth Hickelianae Farjon & Rushforth | Abes religiosa (type) A. colimensis, A. mexicana ¹² , A. vejarii Abies hickelii (type) ¹³ |
| Nobiles Engelmann | 1 | A. procera (type) A. magnifica (includes var. shastensis) |
| Source: (Farjon and Rushforth 1989). I includes A. cilicica ssp. isaurica. 2 includes A. nordmanniana ssp. equi-trojani. 3 includes A. pinsapo var. marocana, and var. tazaatana. 4 includes A. homolepis var. umbellata. 5 includes A. chensiensis ssp. salouenensis, and ssp. yulongxueshanensis. 6 includes A. pindrow var. brevifolia = A. gamblei. 7 includes A. delavayi var. nukiangensis. | 8 Includes A. fabri var. minensis. 9 Includes A. fargesii var. sutchuensis, and var. faxoniana. 10 Includes A. forrestii var. georgi. 11 Includes A. durangensis var. codhuilensis. 12 A. mexicana = A. vejarii var. mexicana. 13 Includes A. hickelii var. oaxacana. | var. faxoniana. |

hybrids between grand and white firs are intermediate in most characteristics—and white fir is usually referred to as "grandicolor" from northwestern California through central Oregon. However, regional races have evolved (Daniels (1969) and the major geographical units have been summarized (Franklin 1974b) as follows:

| Species | Geographical location |
|--------------|---|
| A. grandis | Coastal lowlands of southern British |
| | Columbia, Washington, Oregon, and |
| | California, including lower elevations on |
| | the western slopes of the Cascade Range |
| A. grandis | Eastern slopes and higher elevations in the |
| | Cascade Range north of about 44° to |
| | 45°N latitude |
| A. grandis | Northern Idaho and interior of southern |
| | British Columbia |
| Intergrade | Klamath Mountains and Cascade Range of |
| | southwestern Oregon and northern |
| | California |
| Intergrade | Blue, Ochoco, and Wallowa Mountains of |
| | northeastern Oregon, west central Idaho |
| A. concolor* | Sierra Nevada, California |
| A. concolor | Southern Rocky Mountains and southern |
| | California |

^{*}Now recognized as Sierra white fir (table 1).

No varieties of grand fir have been established, but 2 forms—the green coastal and the gray interior (Foiles and others 1990), reduced from the 5 climatic forms (Muller 1935, 1936, cited by Franklin 1974b)—are usually recognized. White fir is a highly variable species, the variation being significantly correlated with latitude of seed source for most morphological and growth characteristics (Hamrick and Libby 1972). At least 4 major morphological divisions—(a) central Oregon and northwestern California, (b) south-central Oregon and central and northeastern California, (c) southern California and Arizona, and (d) eastern Nevada and western Utah—have been designated (Hamrick and Libby 1972).

White and grand firs, as well as red and noble firs, are chemically distinguishable by their seedcoat terpenoids (von Rudloff 1976; Zavarin and others 1978, 1979), a method useful for identifying seed provenances (Zavarin and others 1979). Other chemo-systematic comparisons of leaf- and twig-oil terpenes have expanded the knowledge of geographic variation of Pacific silver, balsam, grand, and subalpine firs (Hunt and von Rudloff 1974; von Rudloff 1976; von Rudloff and Hunt 1977), and Greek (or Grecian) fir (Koedam 1981; Mitsopoulos and Panetsos 1987).

Noble, California red, and Shasta red firs form the second important interfertile complex of species (Franklin and others 1978; Sorensen and others 1990). Noble and California red firs readily produce hybrids (Barbour 1988; Little 1979) with seed and seedling characteristics similar to Shasta red fir where the ranges overlap (Franklin and others 1978; Sawyer and Thornburgh 1977; Silen and others 1965; Sorensen and others 1990). Populations in southern Oregon and northwestern California may represent hybrid swarms between the 2 species (Franklin and others 1978). Phenotypically, trees in southern Oregon to northwestern California often resemble noble fir but behave ecologically as Shasta red fir (Løfting 1966 and 1967, cited by Franklin 1974b). A latitudinal gradient in the Cascade Range, with a major discontinuity around 44°N, has been discerned (Franklin and Greathouse 1968a). The 2 species can be artificially cross-pollinated without difficulty as long as red fir is the female (ovuliferous) parent (Zavarin and others 1978). Noble fir exhibits high self-fertility that does not appear to affect germination but which can depress height growth (Sorensen and others 1976). Although no races of noble fir are known within its natural range, population differentiation and variation is reported (Maze and Parker 1983). Three horticultural varieties—cv. glauca, cv. prostrata, and cv. robustifolia—are recognized (Franklin 1990). When noble, Sakhalin, Maries, Japanese, and Grecian firs were used as female parents, height, dbh, and crown area were greater in the interspecific crosses than in intraspecific crosses (Mergen and Gregoire 1988).

Of all the interspecific crosses, progeny of Maries fir (as the female parent) showed the greatest growth; this species also had the least, whereas Sakhalin fir had the greatest, inbreeding depression (Mergen and Gregoire 1988). Effects of these crosses on seed and seedling characteristics were reported earlier (Mergen and others 1965). Geographic similarity (especially among Japanese, Korean, Maries, and Sakhalin firs) was suggested as a positive influence on hybrid survival and performance (Mergen and Gregoire 1988). Earlier, it had been suggested that a geographical, rather than genetic or physiological, separation occurred as the genus Abies evolved (Klaehn and Winieski 1962). Possible causes for incompatibility and results from other European inter- and intraspecific crossing experiments are reported (Kantor and Chira, 1965, 1971, 1972). However, many of the reported artificial crosses between noble fir and other true firs including balsam, white, subalpine, Min (or Min-kiang), and Sakhalin firs have not been repeated, and

their validity is questionable (Franklin 1990). Unsuccessful attempts to hybridize white and grand firs with European silver, Algerian, Nordmann, and Grecian firs indicate strong reproductive isolation between the North American representatives of the genus and their European counterparts (Kormutak 1997).

Pacific silver fir has an extensive range, occupying many soil types, and it can exist in areas of deep snow and minimal summer droughts (Packee and others 1982). Yet it is not a highly variable species, and no artificial hybrids with any other species have been described, although there is a cultivated dwarf form, Pacific silver fir var. *compacta* (Crawford and Oliver 1990). Despite this apparent lack of variation, strong family differences in germination responses among populations of Pacific silver fir on Vancouver Island, with important implications for maintaining genetic diversity in nursery seedling crops, have been reported (Davidson 1993; Davidson and others 1996).

For balsam fir, the most widely distributed fir in North America, apparently-continuous variation along altitudinal and geographic gradients has been reported (Lester1968; Myers and Bormann 1963) in which the putative variety phanerolepis (bracted balsam fir) is most important (Myers and Bormann 1963), but var. fraseri and var. balsamea have also been recognized (Frank 1990). The variety phanerolepis is most common in maritime Canada, the St. Lawrence Valley, and at higher elevations in mountains of the northeastern United States (Fernald 1909; Myers and Bormann 1963), although its taxonomic validity has been questioned (Myers and Bormann 1963). Natural hybrids have been discerned between balsam and Fraser firs (Myers and Bormann 1963; Robinson and Thor 1969), 2 closely related relics of an ancestral taxon (Robinson and Thor 1969; Jacobs and Werth 1984) that may have exhibited north-south clinal variation, although balsam fir var. phanerolepis is unlikely to be of hybrid origin (Robinson and Thor 1969; Jacobs and Werth 1984). Balsam fir var. phanerolepis and Fraser fir have been shown to be closely related and recently segregated taxa, with balsam fir var. phanerolepis being more closely related to balsam than to Fraser fir (Clarkson and Fairbrothers 1970). Using viable seed production as the criterion, balsam x Fraser fir and reciprocals, Fraser x bracted balsam fir and reciprocals, and bracted balsam x subalpine fir were found to be fully crossable (Hawley and Dehayes 1985a). This suggests that geographical rather than genetic isolation is likely more responsible for the taxonomic variation in these 2 firs (Hawley and Dehayes 1985a). After growing for 7 months indoors, hybrids from all these combinations were verifiable, with the hybrid seedlings not being

characteristically intermediate between parents, but mostly resembling—but still distinguishable from—the paternal parent (Hawley and Dehayes 1985b). Interspecific crosses between balsam fir (as the maternal parent) and 10 other fir species (as paternal parents) have been claimed (Chiasson 1967), even though subsequent germination was very poor. A cultivar of balsam x Fraser fir (Fraser fir var. *prostrata*) is a dwarf shrub with horizontally spreading branches that is used ornamentally (Beck 1990).

Subalpine fir, the second most widely distributed fir in North America (covering 32 degrees of latitude), exhibits considerable variation, so much so that an (unsuccessful) proposal was made to reclassify it as a subspecies of balsam fir (Boivin 1959). In the West, subalpine fir was previously recognized as a separate, single species possessing 2 varieties, var. arizonica, the corkbark fir found only at the southern end of the range, and var. lasiocarpa, the typical subalpine fir, the remaining non-corky-barked trees (Fowells 1965; Little 1953). Differences in morphology, foliar volatile oils, and other factors have been cited as reasons for returning to the original designations of alpine fir as 2 species—that is, the subalpine fir (A. lasiocarpa Hooker) growing in the Cascade Range and the Rocky Mountain fir (A. lasiocarpa var. arizonica), growing in higher elevations in the interor-which are believed to have hybridized extensively (Hunt and von Rudloff 1979, 1983). It has been suggested (Hunt and von Rudloff 1979) that at the southernmost end of its range, coastal subalpine fir possibly hybridizes with noble fir, but no evidence for this has been reported.

Currently, corkbark fir is included under Rocky Mountain fir; corkbark fir seeds are about 70% larger than subalpine fir seeds (Fowells 1965). In central Alberta, on its eastern boundary where the range of Rocky Mountain fir meets and overlaps with that of balsam fir (Fowells, 1965, Hosie 1969), some studies obtained evidence of hybridization (Moss 1955; Roller 1967), whereas others suggested Rocky Mountain fir is a variety of balsam fir (Bakuzis and Hansen 1965). The controversy over the subalpine fir—Rocky Mountain fir—balsam fir complex (Hunt and von Rudloff 1979, 1983; Parker and Maze 1984; Parker and others 1981) continues.

The only unique populations of coastal subalpine fir are found in Alaska, at lower elevations, and appear to be isolated with no reported introgression between them and coastal mainland populations (Harris 1965; Heusser 1954). The Prince of Wales Island population has distinctive terpene patterns, but it is not known how, or if, these differ from those of neighboring populations (Hunt 1993). Three horti-

cultural and ornamental varieties of subalpine fir have been recognized—subalpine fir cv. *beissneri* (a dwarf tree with distorted branches and twisted needles), subalpine fir cv. *coerulescens* (with intensively blueish needles), and subalpine fir cv. *compacta* (a dwarf tree of compact habit) (Alexander and others 1990). Other fir varieties are described by Welch (1991).

Based on the mean yield of germinable seeds per cone as the crossability criterion in a study of 6 firs native to California (not including noble fir), plus 4 Eurasian and 2 Mexican firs, the long-held view that western true firs hybridize freely was challenged by Critchfield (1988). The only truly successful cross was white × sacred fir (from Mexico), species from 2 different taxonomic sections (independent of the classification scheme). Seedlings from white × grand fir were easily identified as hybrids, but crosses with Eurasian firs were uniformly unsuccessful.

Nevertheless, the white × sacred fir cross, like several other successful crosses mentioned above, suggests that taxonomic sections in firs are not separated by reproductive barriers (as in *Pinus*), and that fir classifications should be reconsidered (St.-Clair and Critchfield 1988).

European experiences have been similar. In Germany, combinations of Veitch × European silver fir, white × Nordmann fir, white × grand fir, and white × noble fir showed marked hybrid vigor (heterosis effect) that was obtained almost always when white fir was a parent. Hybrids with long, green needles had the greatest growth vigor, needle color being a criterion of growth vigor even in seedlings (Rohmeder 1960a; Rohmeder and Eisenhut 1961; Rohmeder and Schönbach 1959). Seedlings from white x grand fir, Grecian × Nordmann fir, and Spanish × European silver fir crosses outgrew the offspring of the maternal species after 1 year (Kormutak 1991). Several of these crosses are between species from different taxonomic sections, providing support for the absence of reproductive barriers and/or the need to reconsider taxonomic sections (mentioned earlier). As in noble fir in North America, relative self-fertility of European silver fir in Germany is very high (0.72) (Moulalis 1986). Successful controlled crossings, unsuccessful controlled crossings, natural hybrids, intermediate populations, putative spontaneous hybrids, and putative controlled hybrids in firs have been summarized by Vidakovic (1991). The genetics and breeding of European silver fir have been thoroughly reviewed by Korpel and others (1982) and genetic variation in this species was further reported on by Bergmann and Kownatzki (1987). Since the 1980s, studies on fir genetics have gained momentum in Central America (Furnier and other 1996; Aguirre-Planter

and others 2000), Europe (Fady and Conkle 1992, 1993; Fady and others 1991, 1992; Giannini and others 1994; Kormutak and others 1982, 1993; Mitsopoulos and Panetsos 1987; Parducci and others 1993, 1996, 1999, 2000; Parducci and Szmidt 1997, 1998, 1999) and Asia (Kawamuro and others 1995; Suyama and others 1992, 1996, 1997; Tsumura and others 1994; Tsumura and Suyama 1998). All of the reports cited here and throughout this chapter refer to other studies that are too numerous to include.

Elsewhere, Turkey fir (A. bornmuelleriana); the possible Grecian × Turkey fir hybrid (A. equi-trojani) (Liu 1971); and Nordmann fir are so variable in Turkey that A. bornmuelleriana and A. equi-trojani should be regarded as only races or ecotypes of A. nordmanniana (Arbez 1969a&b). Nordmann and Turkey fir can be distinguished in the nursery based on needle and bud characteristics (Arbez 1967). Bulgarian fir is recognized as one of several spontaneous hybrids (European silver × Grecian fir), as is Cilician fir (Grecian × European silver fir) (Korpel and others 1982). A monograph on Grecian fir is available (Panetsos 1975). Two varieties of European silver fir, var. chlorocarpa and var. erythrocarpa, are recognized in Bulgaria (Doikov 1973). Populations of Siberian fir in the former USSR have been differentiated on the basis of cone scale morphology (Vetrova 1992). Four species—west Himalayan fir, east Himalayan fir, Sikkim fir (often included with east Himalayan fir but quite distinct [Farjon 1990]), and Yunnan fir—are common in the Himalayas. A fifth—Faber fir, a Chinese species discovered in northeast Myanmar (Burma) on the Burma—Yunnan border, possibly a form of Yunnan fir-is not so common (Puri and Gupta 1968). Faber and Yunnan firs are closely related and were previously regarded as different forms of the same species (Dallimore and Jackson 1967) or as synonyms for the same species (Liu 1971). However, they have currently been given separatespecies status (Farjon and Rushforth 1989). Other species have been described, such as Webb fir, which may be the western, high-altitude form of Sikkim fir, adding to the confusion (Puri and Gupta 1968). The high-altitude east Himalayan fir and the low-altitude west Himalayan fir are known to hybridize freely, forming intermediate populations with introgression at middle altitudes (Jain 1976).

Fir taxonomy in Mexico also is confused. Although *A. hickelii* has been suggested to be a synonym for *A. guatemalensis* (Dvorak 1997), others (Farjon and Rushforth 1989; Farjon 1990) classify it as a distinct species. Three more new species from western Mexico have been described (Debreczy and Rácz 1995). Levels and patterns of genetic variation in the firs of southern Mexico and

Guatemala have been reported (Aguirre-Planter and others 2000).

Because taxonomy remains confused in several instances, and because hybridization is probable, until the patterns of variation are better understood, the use of fir seed sources local to the reforestation site is the best practice. However, the specific or varietal name applied to the local population should not be relied on (Franklin 1974b). Geographic source has long been known to affect cone and seed characters in many fir species. Numerous studies have reported - sometimes contradictorily - that cone dimensions and (to a lesser extent) seed weight, germination, and seedling yields (as well as mineral contents in some species) may be under strong genetic control and related to provenance (Gambi and Stradajoli 1971; Giannini and Marinelli 1977; Gvozdikov 1980; Kociova 1974a&b; Laffers 1979; Singh and Singh 1981; Singh and others 1991; Ujiie and others 1991). For seeds of noble and Shasta red firs, the strong latitudinal gradients (or clines) in cotyledon number and in seed weight were considered promising indices of seed source/provenance (Franklin and Greathouse 1968b). Provenance selection is a key issue in Christmas tree production of noble, grand and Shasta red firs (Hupp 1984).

Isozyme analysis has effectively identified provenances of European silver fir (Konnert 1991) and has been used to study geographic variation of firs in Europe and to make comparisons with North American fir species (Konnert 1991; Kormutak 1988; Moller 1986; Schroeder 1989a,b&c). Thus, it was concluded that although European silver fir survived the last glaciation in 5 refugia, the species migrated to its present range from only 3 of them (Konnert and Bergmann 1995). By use of enzyme systems, Pascual and others (1993) showed that there is genetic divergence between Spanish and Moroccan populations of Spanish fir and that several true varieties of this species may exist. Enzyme linkages in balsam fir similar to those in other conifers might be used for taxonomic purposes (Neale and Adams 1981). A mating system study in balsam fir was described by Neale and Adams (1982). An isozyme study of Fraser fir on Mt. Rogers in Virginia revealed little or no population differentiation (Diebel and Feret 1991). Isozyme markers have revealed low levels of genetic variation within and high levels of genetic differentiation among Central American populations of Guatemalan fir, sacred fir, A. flinkii, and A. hickelii (see table 1 footnotes) (Aguirre-Planter and others 2000).

Flowering and fruiting. Fir strobili are unisexual and are typically borne on the uppermost branches. Both male (microsporangiate) and female (megasporangiate) strobili in grand fir develop from axillary buds (Owens 1984). The

minimum age for production of female strobili is 20 years, that of male strobili, 35 years (Eis 1970). Usually, female strobili occur singly or in small groups on the upper side of the previous year's twigs on the highest branches, whereas male strobili cluster densely along the undersides of the previous year's twigs lower down in the crown. This arrangement promotes cross-fertilization but may reduce pollination (Singh and Owens 1982). However, both male and female strobili may be found on the same branchlet. Seed production in most fir species typically begins on trees 20 to 30 years old (table 3), although individual trees may produce some cones at a younger age, for example, 12 years in noble fir (Franklin 1974b) and 15 years in balsam fir (Roe 1948a). However, heavy cone production in noble fir begins when trees are 30 to 35 years old (Franklin 1982b). Seed production by Spanish fir in Czechoslovakia does not begin until trees are 50 years old (Holubcik 1969).

All firs require 2 years to complete their reproductive cycles; detailed descriptions of the cycles have been published for balsam, Pacific silver, grand, and subalpine firs (Owens and Molder 1977a&b, 1985; Powell 1970; Singh and Owens 1981, 1982), as well as descriptions of factors affecting seed production (Owens and Morris 1998). In Pacific silver fir, microscopic primordia are initiated in the axils of leaves inside vegetative buds during May of the first vear; bud differentiation occurs about 2 months later, with bract initiation in mid-July and ovuliferous scales in mid-August; seed-cone buds become dormant in November. Microsporophyls are initiated between mid-July and early September, whereas microsporangia begin differentiation in September and are dormant by mid-October. Development of pollen-cone and seed-cone buds resumes early in April of the second year. While the single, large megaspore mother cell in each ovule is undergoing meiosis in early May, mature 5-celled pollen is forming (Owens and Molder 1977a&b).

Strobilus production, male and female, in balsam fir has been related to shoot vigor, the lowest number of female strobili occurring on whorl branches, and the most male strobili on internodal branches (Powell 1972). Even where the zones of male and female bearing overlap, the 2 sexes usually occur on different types of branch; when on the same branch, male strobili are confined to the weaker shoots. As the trees age, they appear to maintain a potentially female zone of constant size (number of whorls and internodes), while the uppermost boundary of the potentially male zone rises with increasing tree height. If the leader is lost, the male zone continues to rise while the female zone gets smaller, and the apical part of the crown can eventually become male (Powell 1972).

| Species | Location & elevation (m) | Flowering | Fruit ripening | Seed dispersal | Tree ht (m) | Age (yrs)* | Interval (yrs) |
|--------------------------------------|--|------------------------------|----------------------|----------------------|----------------|---------------|---|
| A. alba | Europe | May-mid-June | Mid-Sept-mid-Oct | Mid-Sept-mid-Oct | 25–45 | 25–30 | 2–3† |
| A. amabilis | W Washington & Oregon (150-400) Vancouver Is., British Columbia (500) | Late Apr–May Mid-May–June | Late Aug Mid-Sept | Late Aug–Sept | 35–65 | 30 | 3–6 |
| | Lewis Co., Washington (1,600) | June | . | Mid-Sept | - | 0 | |
| A. balsamea | — X | Mid-late-May | Late Aug-early Sept | Mid-Sept Fark Oct | 10–20 | 20–30 | 7 4 |
| A bracteata | Stallinia Mtns Monterey Co California | Late Aprilearly Julie | Late Aug | Mid-Sept | 10-35 | 1 1 | \ - - - |
| A. concolor | Sca. Edula I Iulis, I Iolica e) Co., Camolina | May-lune | Sept-Oct | Sept-Oct | 25–60 | 40 | 0 C |
| var. Iowiana | Stanislaus NF, California (2,000) | Late May | | Late Sept-late Oct | } } | 2 | |
| | Fremont NF, Oregon (1,600) | Mid-May—early June | I | | | | |
| A. firma | Japan | Late Apr-mid-May | Mid-late Oct | Late Oct-early Nov | 30-45 | I | 1 |
| A. fraseri | Roan Mtn, North Carolina | Mid-May—early June | Sept-mid-Oct | Sept-early Nov | 10–25 | 15 | m |
| A. grandis | Northern Idaho (750–1,100) | Mid-June | Aug | Early Sept | 35–65 | 20 | 2–3 |
| | W Washington & Oregon (100–400) | Mid-April–mid-May | I | Late Aug-mid-Sept | 1 | 1 | 1 |
| | Linn Co., Oregon (1,600) | Early-mid-June | I | Early Oct | 1 | 1 | 1 |
| | Mendocino Co., California (65) | Late March-early Apr | 1 | 1: | | 1 | |
| A. guatemalensis | Guatemala, S Mexico, Honduras, & El Salvador | - | Oct-mid-Dec | Nov-mid-Dec | 20–30 | I | 2–3‡ |
| A. homolepis | Japan | Mid-May-mid-June | Mid-late Sept | Mid-late Sept | 20–30 | 1 | 2-7 |
| A. Iasiocarpa | San Francisco Peaks, Coconino Co., Arizona | Late June | Mid-Sept-early Oct | Late Sept-early Oct | 10–35 | 20 | 2–3 |
| | Northern Idaho (950) | Late June—early July | Mid-Aug | Mid-Sept | 10–35 | 70 | 4 |
| | Eastern Montana (2,100) | Early—mid-july | Late Aug | Early Sept | | | 1 |
| J V | Linii County, Oregon (1,730) | Late I'lay—early July | I | Early Oct | I | I | I |
| A. magnifica | I | late Mav-early line | Alig | Sent-Oct | 30-55 | 35-45 | 2-3 |
| A. mariesii | apan | Mid-late lune | Mid-late Sept | Late Sept—early Oct | 10-25 | : : | 5-7 |
| A. nordmanniana | <u>. </u> | | May | Sept-Oct | 40–60 | 30-40 | 2–3 |
| | Russian Georgia | 1 | After Oct I | . 1 | I | 1 | I |
| A. pindrow § | Himalayas | Late Apr-mid-May | Sept-early Oct | Oct-Nov | I | 30-40 | 24 |
| A. pinsapo | Czech Republic & Soslovakia | | | 1 | 1 | 20 | 1 |
| A. procera | Benton & Linn Cos., Oregon (1,350–1,550) | June | Mid-late Sept | Early Oct | 45–80 | 12–15 | 3–6 |
| | Lewis Co., Washington (1,600) | June-early July | Late Sept | Early Oct | 1 | I | I |
| A sachalinensis | Hokkaido, Japan | May-June | Sept-Oct | Og | 1 | 1 | 7 4 |
| A. × shastensis | SW Oregon (1,850–2,000) | Mid–late June | Late Sept | Late Sept-mid-Oct | 30–22 | 30-40 | 2–3 |
| | N. California coast ranges (2,000) | I | Late Sept | Early-mid-Oct | I | ı | 1 |
| A Silvinia | Shasta Co., California (1,700–2,000) | 1 | I | File-Oct | I | 1 | ه |
| A. SIDITICA | vy Siberia | 1. | | , | ; | 2 | 0-7 |
| A. veitchii | Japan | June | Sept-early Oct | Sept-Oct | 20–25 | 30 | 2 -6 |

and Schuberr (1956), Franklin (1968, 1974b), Franklin and Ritchie (1970), Gordon (1978), Haig and others (1941), Hetherington (1965), Hughes (1967), Laacke (1967), Laacke and Fiske (1983), Legg (1953), Leloup (1956), Little and DeLisle (1961), MacLean (1960), Morris (1951), Munz and Keck (1959), Owens and Molder (1977b), Pearson (1931), Puri and Gupta (1968), Rudolf (1952), Sato (1940), Schmidt and Lotan (1980), Singh and Singh (1984a&b), Tallstrup (1972), USDA Forest Service (1948), Wappes (1934), Zon (1914).

^{*} Minimum age for commercial seed bearing.
† At higher elevations in central Europe, 4 to 6 years.
‡ Occasionally (Talley 1974).
§ Includes A delavayi, A. densa. and A. spectabilis (Puri and Gupta 1968).

Thinning promoted fruiting in 150- to 170-year-old stands of Siberian fir in Siberia (Zelenin 1991), and best Sakhalin fir seeds occurred after heavy thinning (Sato 1940). In contrast, after a commercial thinning in a younger Siberian fir stand, the remaining trees produced such small amounts of pollen that seed quality was greatly reduced (Okishev and Pugachev 1983). Strobilus production in a Nikko fir seed orchard in Japan increased slightly following application of gibberellins $GA_{4/7}$ and GA_3 , but girdling at the branch base was ineffective (Katsuta and others 1981).


Following bud burst in early spring, female strobili quickly elongate, and initially the bracts are highly conspicuous (figure 1). Enlarging male strobili have a miniature raspberry-like form (figure 2) until pollen is shed, when they become elongated and tassel-like. Wind-pollination in Pacific silver fir occurs by late May (Owens and Molder 1977a&b). Pollination durations may vary widely, from 18 days in a Nikko fir seed orchard in Japan (Itoo 1975) to a month in a Spanish fir forest in Spain (Arista and Talavera 1994a). Fir pollen is relatively heavy, so that pollination distances greater than 60 m may be the limiting factor for viable seed production in fir (and other coniferous species); although isolated trees may show an apparently good cone crop, the seedcrop may be poor (Anon. 1950a; Arista and Talavera 1994b). Parthenocarpy is known in balsam fir (Anon. 1950a) and Siberian fir (Nekrasova 1978a); without pollen, cones can be of normal size but what seeds form are without embryos. Controlled pollination techniques have been described for Fraser fir (Miller 1983), and fir pollen can be stored for at least 2 years under carefully controlled conditions (Kravchenko and others 1974; Lowe 1974).

For Pacific silver fir on Vancouver Island, development of the female gametophyte is complete at the end of June and fertilization occurs in mid-July. Embryonic meristems

Figure I—Abies amabilis, Pacific silver fir: female strobili at the receptive stage (courtesy of D. Pigott).



Figure 2—Abies procera, noble showing the typical "raspberry" form (courtesy of Y. Tanaka.) fir: male strobili prior to pollen shedding (courtesy of D. Pigott).




and cotyledons develop in early August and embryos mature late the same month or September. Seed dispersal usually begins mid-late September and most seeds have been shed by November (Owens and Molder 1977a&b). Similar phenologies have been described for grand fir on southern Vancouver Island (Owens 1984) and for Spanish fir in Spain (Arista and Talvera 1994b).

Mature fir cones are 7.5 to 25 cm long and typically ovoid to oblong-cylindrical. In many fir species, the fanshaped ovuliferous scales outgrow the bracts early in the season, but the bracts remain highly conspicuous in noble fir, nearly covering the entire surface of the cone at maturity (figure 3). Typically, Shasta red fir bracts are also visible on the surface of mature cones, which makes them distinguishable from cones of California red fir, which have bracts that are shorter than the scales (Laacke 1990b). However, north of Mt. Lassen, where red and noble firs hybridize, red fir has exserted bracts (similar to those of noble fir). Adding to the confusion, exserted bracts are found also on a large southern Sierra Nevada population of red fir (Laacke 1990b). The bracts remain so prominent in bristlecone fir as to give this species its name.

Each scale bears 2 seeds on its adaxial (upper) surface, the ovules forming at the base of the scale near the attachment to the cone axis. The membranous wings form over the outer part of the scale. Scales near the tip and base of the cone usually lack fertile seeds. At maturity, seeds separate from the scale on which they form—a useful diagnostic in judging advancing ripeness—and seed dissemination involves abscission of the cone scales from the axis, leaving the rachis, the spike-like axis on the tree (figure 4) that may persist for several years. In Pacific silver fir, the scales become greatly distorted during drying in late summer, and

Figure 3—Abies, fir: mature female cones of A. amabilis, Pacific silver fir (top left); A. balsamea, balsam fir (top middle); A. concolor, white fir (top right); A. fraseri, Fraser fir (middle left); A. x shastensis, Shasta red fir (middle center); A. grandis, grand fir (middle right); A. lasiocarpa, subalpine fir (lower left); A.procera, noble fir (lower right).




this twisting actively tears them from the axis. No such distortion occurs in noble fir, and seed dissemination requires branch movement by the wind or other agents to disturb the cone (Franklin and Ritchie 1970). Cone disintegration of other species such as grand fir and subalpine fir are intermediate.

Thus, pollination, fertilization, seed ripening, and dissemination all occur in the same season—in as little as 90 to 120 days—following the year of strobilus initiation (Franklin and Ritchie 1970). The chief agent of seed dispersal is the wind; seed rain density decreases as a function of distance from the parent tree, seedling mortality increases, and smaller-seeded species travel further (Carkin and others 1978; Franklin 1982b; Hofmann 1911; Houle 1992, 1995; Isaac 1930b; McDonald 1980; Savcenko 1966; Wolfenbarger 1946).

The majority of fir seeds are normally shed in October/November (table 3). Frequently these have the highest seed weight, maximum germination capacity and lowest occurrence of empty and immature seeds, plus higher seedling survival rates, than seeds shed earlier/later. In several firs, seed dispersal may extend well into winter (Anon. 1950b; Aussenac 1966; Hetherington 1965; Houle and Payette 1991; Roe 1946), the seeds becoming buried in, and germinating in, snowbanks (see also Pregermination treatments). Up to 50% of a Maries fir seedcrop may lodge in the foliage and only fall to the ground over winter (Smirnov 1991). The date of seed-fall of European silver fir in Italy

Figure 4—Abies grandis, grand fir: four stages in the abscision of ovuliferous scales from the cone axis (courtesy of D. Pigott)



became later with increasing altitude, but the amount of seeds fallen per square meter was greatest at intermediate altitudes of 900 and 1450 m and lowest at 800 and 1600 m. Seed quality in this species improved with increasing altitude because of a decrease in the percentage of empty and dead seeds (Giami 1970).

Fir seeds are large compared to most conifers, averaging 29, 46 and 83 seeds/g for Pacific silver, grand, and subalpine firs, respectively (Kolotelo 1997). In mature seeds (figure 5), the membranous wings are large -20 to 23.5 mm long in Manchurian fir (Voroshilova 1983)—ovoid or oblong, 1 to 1.5 times the length of the seed, and up to twice the seed width. The wing is usually translucent, uniformly light brown or tan, sometimes with a magenta edge. Seeds are completely covered by the wing on the adaxial face, but only on 2 margins on the abaxial face (Cermak 1987) by narrow flaps (figure 6). The soft seedcoat is brown, tan, or rarely cream and, in the outer, softer parts (sarcotesta) (Cermak 1987) where the seed is covered by the wing, large resin vesicles develop from cavities that differentiate in the outer layers of the integument (Owens and Molder 1977b). Vesicles appear on the seed surface as small, dark patches, their number, character, and placement varying with the species. Vesicle position (figures 7–9) and chemical contents in European silver fir have been described (Cermak 1987). The seedcoat of white fir is thinner than that of red fir and contains more vesicles, the number varying between 5 and 12/seed, although 7 to 9 are more common (Kitzmiller and others 1975). About 20% of the fresh weight of European silver fir seeds is resin (Cermak 1987), 90 to 95% of which is monoterpene hydrocarbons (principally limonene) (Cermak 1987; Cermak and Penka 1979; Penka and others 1977).

Figure 5—Abies, fir: mature seeds of A. amabilis, Pacific silver fir (top left); A. balsamea. balsam fir (top center); A. fraseri, Fraser fir (top right); A. grandis; grand fir (bottom left); A. lasiocarpa, subalpine fir (bottom center); A. magnifica, California, red fir (bottom right).




Figure 6—Abies procera, noble fir: abaxial view of seed showing (**left**) a seed with wing, but with integument still attached (indicated by the prominent flaps wrapping around the long margins) and which would be regarded as a "pure seed" commercially; a naked seed (**center**) without wing or integument; and the intact integument (**right**) removed from the seed at center. This wing attachment to the seed is typical for fir (Edwards 2002); scale bar is in millimeters.



The role of resin has been linked to inhibiting precocious germination, that is, to promoting dormancy, of mature fir seeds at the time of seedfall (Rohmeder 1951). It might also provide some form of protection for the embryo and megagametophyte against excessive drying (Gunia and Simak 1970). Germination of non-stratified European silver fir seeds was increased after resin removal by low-temperature vacuum distillation (Zentsch 1960), and resin extracted from this species inhibited germination in pine and spruce seeds (Dässler and Zentsch 1959; Rohmeder 1951). Damaging the vesicles during processing of fresh European silver fir seeds and allowing the resin to "contaminate" undamaged seeds reduced their germination (Gunia and Simak 1970). The germination-reducing effect of resin leak-

age in other species was greater when damage occurred before the seeds had been stratified (Arista and others 1992; Kitzmiller and others 1973, 1975), lending support to the suggestion that the resin may be chemically transformed during chilling rather than simply being evaporated (Gunia and Simak 1970). Leaking resin quickly oxidizes and may then be toxic to the embryo (Bouvarel and Lemoine 1958), and/or provide a good medium for mold development (Gunia and Simak 1967, 1970; Kitzmiller and others 1973). Whatever the precise role of the resin, fir requires careful handling of cones and seeds from the time they are picked (Dalskov 1960; Gunia and Simak 1970). Although fragile, the seedcoat can account for up to 60% of the total dry weight in noble fir seeds (Kandya and Ogino 1986).

Most of the bulk in a mature fir seed is occupied by the fleshy, nutritive megagametophyte tissue. Whereas the seed-coat proportion does not vary greatly, the weight of the megagametophyte and embryo varies widely among individual seeds and is more closely correlated with how quickly the seeds germinate (Kandya and Ogino 1986). The embryo extends almost the length of the megagametophyte (figure 10), and this extension—relative to the megagametophyte length—is a good index of seed ripening (Dobbs and others 1976; Oliver 1974) (see also table 6). Embryonic cotyledons, which may vary in number from 3 to 14, are well-differentiated, but the radicle apex is difficult to discern as it is encased by the protective root cap.

Seedcrops large enough to justify commercial collections generally occur every 2 to 4 years (table 3), but inter-

Figure 7—Abies alba, European silver fir: diagrammatic view of the adaxial surfaces of a pair of seeds on an ovuliferous scale. **CA** = cone axis; **OS** = ovuliferous scale; **Br** = bract; **S1**, **S2** = seeds; **W1**, **W2** = wings. A cross section through the seeds (indicated by the dotted line) is shown in figure 8 (after Cermak 1987).

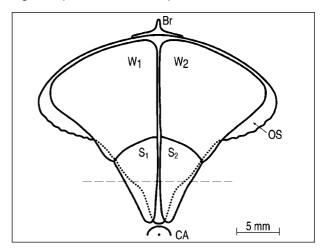


Figure 8—Abies alba, European silver fir: diagrammatic cross section of a seed (SI in figure 7). OS = ovuliferous scale; Br = bract; W = wing; m = median plane of the ovuliferous scale; e = embryo; meg = megagametophyte ("endosperm"). A, B, D, and E indicate individual resin vesicles located on the adaxial (ad) or abaxial (ab) surfaces, and medial (med) and marginal (marg) edges of the seed (after Cermak 1987).

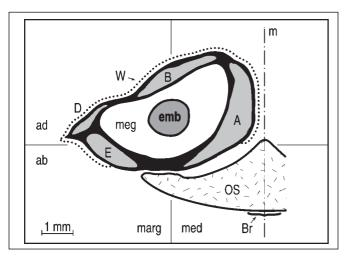
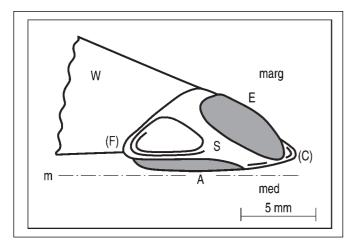
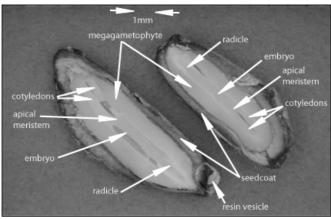


Figure 9—Abies alba European silver fir: digrammatic view of the abaxial surface of I seed. **W** = wing; **m** = median plane of the ovuliferous scale. Resin vesicles appear on the medial (**A**) or marginal (**E**) sides of the seeds, and at both ends (**C** and **F**) (after Cermak 1987).



vals may vary considerably due to numerous factors. Strobilus production in balsam (Powell 1977) and Spanish firs (Arista and Talavera 1995) occurs in alternate years. This was previously thought to be due to an endogenous rhythm unrelated to environmental factors (Greenbank 1963), but it has been shown that good cone crops in grand fir require both a cool, moist summer the year before seed maturation and a warm, dry summer the year of seed matu-

Figure 10—Abies grandis, grand fir: longitudinally sectioned mature seeds showing embryos (e) occupying 90+% of the corrosion cavity in the megagmetophytes (meg) ("endosperm." **C** = cotyledons; **AP** = apical meristem; **R** = radicle; **H**= hypocotyl/shoot axis: **V** = resin vesicle; **SC** = seedcoat. Scale bar is in millimeters (courtesy of D. Pigott).



ration (Eis 1973). Thus, large crops are unlikely in consecutive years. Other environmental requirements must be met also, which is why lapses of several years between heavy crops is more the rule. For example, the interval between heavy crops of white fir in California is commonly 5 years (McDonald 1992) but may vary from 3 to 9 years (Fowells and Schubert 1956). Henderson (1982) found that for subalpine fir, only 1 year over a 28-year period produced a "bumper" crop, whereas 4 other years were "good." Several true firs in Oregon and Washington produce good crops on a 3-year cycle (Franklin 1968), with noble fir averaging medium or better crops 50% of the time over its range, although some sites may go as long as 6 years without significant cone production (Franklin 1982b). Crop year can have a large effect on seed weight and cotyledon number in noble fir (Sorensen and Franklin 1977); cotyledon number in Sakhalin fir was weakly correlated with provenance (Okada 1966).

Several methods for forecasting cone crops have been devised. One, for Maries fir, is based on bud counts the previous year (Matsuura 1963); another uses visual estimates of the number of cones on individual Sierra white fir trees and the proportion of trees bearing cones (McDonald 1992); a photographic method is more accurate than visual rating for red fir (Gordon 1962). Crop production in grand fir can be estimated using a regression equation that employs the number of cones on the top 2 whorls of the crown, and the num-

ber on the south side of the tree (Kulhavy and Schenk 1976).

Cone length and seed yield are significantly correlated in grand fir (Ching 1960), and cone length and seed weight are correlated with mean temperature during maturation in Sakhalin fir (Okada 1983). The fertile length, or "effective size," of balsam fir cones ranges from 60% in small cones to 83% in large cones and, because larger cones are borne higher in the crown, the upper branches bear a greater proportion of the potential seed yield than they bear of the cone crop (Powell 1979). The fertile length of a European silver fir cone represents 74% of the total cone length, and the average yield of potentially fertile seeds varies from 122 (small cones) to 272 (large cones) (Nanu 1979a).

Total seed set (including damaged seeds) can be estimated for subalpine fir (Kulhavy and others 1976) and other firs (Douglass 1969) from the number of exposed seeds—sound and insect-damaged—when cones are cut in half lengthwise. The number of filled seeds exposed when cones are cut in half longitudinally is used in British Columbia to judge whether the crop is worth collecting; for Pacific silver fir at least 8 to 12, for grand fir at least 12 to 14, and for subalpine fir at least 4 to 6 filled seeds must be exposed on one cut face of the cone (Edwards 1986a; Eremko and others 1989). These numbers apply just prior to collection, because insects or disease may decrease counts if there is a significant time lag between cone examination and cone collection.

Tree age and size affect seed quality, sometimes in contradictory ways. Best seeds were obtained from younger (40- to 50-year-old) trees of the rare Sicilian fir in Italy (Arena 1960) and balsam fir in Michigan (Benzie 1960), than from trees more than 150 years old. European silver fir trees between 40 and 100 years old were judged best (Magini 1953), but Bosnian sources of this species showed no decrease in fertility with age (Panov 1949). West Himalayan fir at 200 years in Pakistan still produced enough seeds for adequate natural regeneration (Haq 1992), although viable seeds did not exceed 15% of the crop.

Almost 90% of white fir cones are borne on dominant trees, 12% on codominants, and almost none on intermediate and suppressed trees (Fowells and Schubert 1956). In white fir, cone production peaks in trees with 75 cm dbh, then gradually decreases as diameter increases (Fowells 1965). Seed-bearing white fir trees over 60 cm dbh are targets for the fir engraver beetle (*Scolytus ventralis* LeConte), which weakens and damages tops and thus may seriously impair cone production in old-growth stands (Hopkins 1982). Most cones occur on branches of the second and third nodes from the apex of balsam fir trees (Powell 1979).

Similarly, cones occur at the very top of dominant Siberian fir trees over 28 cm dbh (Kolomiec 1950). In Siberian fir, the frequency of fruiting is correlated also with height, diameter, and trunk volume (Nekrasova and Ryabinikov 1978): all trees with a dbh of 24 cm or larger bear cones (Atimetov 1968). For European silver fir, seed numbers per tree generally increase with dbh, whereas the 1,000-seed weight peaks at dbh 40 to 50 cm, then decreases. Nursery seedlings surviving into their second growing season increased with parent-tree dbh up to 50 to 60 cm, so cones should be collected from trees 35 to 50 cm dbh (Souleres 1965). Germination in Himalayan fir seeds is optimal from trees in the 1.3- to 2-m dbh class (Puri and Gupta 1968). Cone diameter, 1,000-seed weight, and germination varied significantly with dbh of west Himalayan fir trees (Arya and others 1994).

Proper form and timing of nitrogen fertilizer has increased the frequency and size of balsam fir seedcrops—producing bigger and heavier cones and better quality seeds—in both natural stands and seed orchards (Arnold and others 1992; Edwards IK 1986; Sheedy 1974, 1978). Similar effects have been reported for European silver fir (Huchler 1956). Foliar levels of phosphorus and magnesium were identified as the nutritional elements most limiting cone yields in a Fraser fir seed orchard; the relative nitrogen status of high-yielding trees was superior to that of low-yielding trees. However, increasing the level of the most limiting nutrient may not increase cone production because other internal and external factors play a more decisive role (Arnold and others 1992).

Causes of reduced seed production. Despite producing abundant amounts of pollen, firs typically are poor seed producers, the reasons (in decreasing order of importance) being infrequent cone initiation, insect infestation, frost damage to cones and ovules, inadequate pollination, and several other minor causes (Owens and Morris 1998). The main factor affecting the number of cones produced is the proportion of initiated female strobili that develop into fully mature cones (Eis 1970; Nekrasova 1974; Owens and Molder 1974, 1977a&b; Owens and Morris 1998; Powell 1973; Shea 1989a&b). In a good crop year, an average grand fir tree produces over 40 cones (Foiles and others 1990). Cool wet weather may interfere with pollen dispersal (Franklin 1974a). Lack of pollination, incomplete development, and abortion, in balsam fir may cause more empty seeds than insect damage (Fye and Wylie 1968). Selfpollination in noble fir may reduce seed yield by 31%; although seed weight, germination, and seedling survival are not affected, seedlings of selfed parents show a 24%

inbreeding depression of 3-year height growth (Sorensen and others 1976). Late frosts up to 6 to 8 weeks after bud burst, that is, late May and early June (Fowells and Schubert 1956; Franklin and Ritchie 1970) may cause total abortion of female strobili in several species. Additionally, some primordia may become latent or differentiate as vegetative structures, depending on environmental and physiological factors during their development. Aerial contaminants may reduce seed yields also (Loffler 1988; Sidhu and Staniforth 1986).

High percentages of empty seeds have been observed in collections of numerous fir species (Franklin 1974b; Keen 1968; Khutortsov 1987; Nanu 1979b). The proportion of empty seeds increases in poor seed years, up to 90% in Siberian fir (Nekrasova 1978b) and to 63% plus 36% insect damaged in noble fir (Scurlock and others 1982). Cone crops of noble fir must be medium size or larger for sound seed to exceed 10% (Franklin 1982b).

The proportion of high-quality germinable seeds is often reduced by frequent infestations of insects that damage both cones and seeds (Hedlin 1974; Hedlin and others 1980). Insect predators appear wherever firs grow worldwide and about 50 insect species have been identified as damaging agents to fir cone and seedcrops (table 4). Tortrix moths are a major pest in China (Zhang 1982). Damage caused by cone midges, moths, maggots, and seed chalcids (*Megastigmus* spp.) usually is extensive, but cone moths (*Barbara* spp. and *Dioryctria* spp.) (figure 11) and cone maggots (*Earomyia* spp. and *Hylemya* spp.) that mine through the cones, injuring more than 1 seed (Hedlin 1966; Hedlin and Ruth 1974; Keen 1968; Pfister and Woolwine 1963) cause the most conspicuous destruction. The insect

Figure 11—Abies grandis, grand fir: almost-mature cones attacked by the insect *Barbara* spp. (courtesy of D. Pigott).



complex colonizing white fir cones comprises 3 feeding guilds—cone and seed miners, seed miners, and scale and bract feeders (Shea 1989a&b). These include at least 11 different insects (Shea 1989a&b):

- cone and seed miners—Dioryctria abietivorella Grote, Eucosma probably siskiyouana (Kearfoot), Cydia probably bracteatana (Fernald), and Barbara spp.
- seed miners—Megastigmus pinus Parfitt, M. rafni Hoffmeyer, and Earomyia abietum McAlpine
- scale and bract feeders—Asynapta hopkinsi (Felt),
 Dasineura probably abiesemia Foote, Resseliella coni cola (Foote), and Lasiomma (Strobilomyia) abietis
 (Huckett)

Seed-mining guild insects cause the major seed damage in most years and, as cone crop size decreases, the proportion of cones with more than 1 insect species increases, together with an increase in co-occurrence of members of different guilds (Shea 1989a&b). In contrast, the larvae of seed chalcids (figure 12), which are the most common insects destroying coniferous seeds across the North American continent (Speers 1974a), destroy 1 seed each (Nanu 1980; Speers 1967). By means of seed x-radiography, not only can the degree of damage be estimated readily (Kulhavy and others 1976; Overhulser and Tanaka 1983; Speers 1967; Tanaka 1982), but larvae of *Megastigmus* spp. can be distinguished from those of *Resseliella* spp. (Gagov 1976).

In poor seed years, insects may totally destroy seedcrops of white fir in the western United States (Keen 1968), Fraser fir in the eastern United States (Speers 1968), and Siberian fir in western Siberia (Kolomiec 1950). Damage generally is

Figure 12—Abies, Fir: seed chalcid.



| Insect* | Common name | Host tree species |
|--|--------------------------|--|
| Adelges piceae Ratz. | balsam woolly aphid | A. balsamea, fraseri |
| Argyresthia fundella F.R. | _ | A. alba |
| Asynapta spp.† | bract feeder | A. concolor, lasiocarpa |
| Barbara spp. | fir cone moth | A. alba, concolor, grandis, lasiocarpa, magnifica, nephrolepis |
| Camptomyia spp. | _ | A. alba |
| Cartodere spp. | _ | A. alba |
| Cryptophagus (micrambe) abietis (Pay.) | _ | A. alba |
| Cydia bracteatana Fernald | fir seed moth | A. concolor |
| Dasineura spp. | fir seed midges | A. concolor, grandis, lasiocarpa, procera |
| Dendroctonus spp. | _ | A. guatemalensis |
| Dioryctria spp. | cone moth | A. alba, amabilis, balsamea, A. cephalonica, A. concolor, |
| | | A. grandis, nephrolepis, nordmanniana, |
| | | A. pindrow, pinsapo |
| Earomyia spp. | seed maggot | A. alba, concolor, grandis, lasiocarpa, magnifica, |
| | | A. nordmanniana, procera |
| Epinotia nigricana HS. | _ | A. alba |
| Eucosma siskiyouana Kearfott | cone and seed miner | A. concolor |
| Evetria margarotana Wocke | _ | A. alba, borisii-regis, cephalonica, sibirica |
| Hylemya spp. | cone maggot | A. bracteata, concolor, grandis, lasiocarpa, nephrolepis |
| Lasiomma spp. | fir cone maggot | A. concolor, grandis, lasiocarpa, nephrolepis |
| Laspeyresia spp. | | A. alba, borisii-regis, cephalonica, concolor, magnifica |
| Leptoglossus occidentalis Heid. | western conifer seed bug | A. grandis |
| Lestodiplosis holstei L. | _ | A. alba |
| Lonchea viridana Meig. | _ | A. alba, borisii-regis, cephalonica |
| Lycoriella cellaris Leng | | A. alba |
| Megastigmus spp. | seed chalcid | A. alba, amabilis, balsamea, borisii-regis, |
| | | A. bracteata, cephalonica, concolor, fraseri, grandis, guatemalensis, |
| | | A. lasiocarpa, magnifica, bornmuelleriana var. equitrojana |
| Pozobulowia ann | | A. sibirica pinsapo, procera, |
| Pegohylemia spp. | - | A. alba, balsamea A. alba |
| Ptilinus fur L. Resseliella spp. | cone scale midge | A. alba, borisii-regis, cephalonica, cilicica, concolor, |
| nesselieliu spp. | cone scale midge | A. diba, borisii-regis, cephalonica, cilicica, concolor, A. grandis, nordmanniana |
| Spermatolonchaea viridana L. | <u></u> | A. grandis, nordmanniana A. cilicica |
| Spermatoionchaea viridana L. Zeiraphera rufimitrana Foote | | A. cilicica A. alba |

Sources: Androic (1960, 1976), Annila (1982), Arista and Talavera (1995), Bess (1946), Blais (1952), Bradley and others (1981), Bryant and Hudak (1968), Canakcioglu (1969), Donahue and others (1985), Durzan (1979), Eremko and others (1989), Fang and others (1988, 1989), Fedde (1973a&b), Gagov (1976), Gonzalez and others (1983) [in Donahue and others 1985]), Gordon (1970), Greenbank (1963), Hall (1981), Hedlin (1966), Hedlin and Ruth (1974), Hedlin and others (1980), Hussey (1954, 1957, 1960), Hussey and Klinger (1954), Jesperson and Lomholdt (1983), Kailidis and Georgevits (1970, 1972), Kayacik (1964), Keen (1968), Koerber (1963), Kolomiec (1950), Kulhavy and Schenk (1976), Kulhavy and others (1976), Lanz (1942, 1943), Legg (1953), Mackay (1949), Matic (1972), Miller (1986), Miller and Ruth (1989), Moody (1988), Nanu (1979b), Nanu and others (1986), Nekrasova (1978b), O'Connor and O'Connor (1984), Overhulser and Tanaka (1983), Pfister and Woolwine (1963), Powell (1973), Pribylova (1975), Puri and Gupta (1968), Rahman and Chaudhry (1986), Schooley (1975, 1976, 1978), Scurlock and others (1982), Shea (1989a&b), (Skrzypczynska 1982, 1984, 1985, 1989a&b), Skrzypczynska and others (1988, 1990, 1995), Speers (1968, 1969), Talley (1974), Tanaka (1982), Toth (1973), Woodwell (1961).

higher in poor crop years (Speers 1967), because adult female insects have fewer cones on which to concentrate (Lanz 1943). Even in good cone crop years, the number of emerging adult insects may be positively correlated with the flowering intensity of the food plants, with the most important factor influencing the size of the insect population being the amount of seeds produced (Annila 1982). Little in-depth research on the biology, ecology, and effective control of fir seed and cone insects has been done (Gara 1982).

Although cone and scale midges cause no significant loss, seed or gall midges may reduce seed yields (up to 72%) (Skrzypczynska 1985) by fusing seeds to the scales, although germinability of galled noble fir seeds was not reduced (Franklin 1974b). Likewise, larvae of *Spermatolonchaea viridana* L. (table 4) cause deformations on the cone scales and seed wings of Cilician fir in Turkey but do not affect the seeds (Kayacik 1964).

Most insects damage seeds directly, but the spruce budworm—*Choristoneura fumiferana* (Clemens), a defoliating insect—also attacks balsam fir by feeding on pollen in

^{*} Insect names, in alphabetical order, are listed as cited by sources. No attempt has been made to rationalize synonyms, because sources rely on different nomenclature authorities.

[†] For simplicity and conciseness, where several species in a single genus have been identified, insects are grouped by genus, for example, Asynapta spp.

developing male strobili (Bess 1946; Blais 1952; Greenbank 1963). Also, the budworm girdles the basal parts of developing female strobili (Powell 1973), thereby reducing the formation of female buds and hence the cone crop for the following season (Powell 1973; Woodwell 1961). Severe defoliation decreases tree vigor, food reserves, and cone production (Hall 1981; Schooley 1975, 1976, 1978), and the trees become susceptible to secondary attacks (by root rot and beetles), a condition referred to as Stillwell syndrome (Moody 1988).

In some localities, Douglas squirrels (*Tamiasciurus douglassi*) and red squirrels (*T. hudsonicus richardsoni*) cut and cache large quantities of cones of Pacific silver, grand, and subalpine firs. They may sever the twigs that support the current cones, and also those that bear the female buds for the next year's crop (Franklin 1964; McKeever 1964; Smith 1968). In the Northeast, voles and mice (*Clethrionomys gapperi*, *Peromyscus maniculatus*, *P. leucopus*, and *Microtus pennsylvannicus*) prefer spruce (*Picea glauca*, *P. rubens*)

and pine (*Pinus strobus*, *P. resinosa*) seeds to balsam fir seeds, even in extreme hunger (Abbott 1962; Abbott and Hart 1960). However, a titmouse (*Parus ater*) is known to eat European silver fir seeds, causing many problems in Slovakian nurseries (Bauer and Tichy 1960). Titmice, voles (*Clethrionomys rutilus*), mice (*Apodemus* spp.), and shrews (*Sorex* spp.) can destroy 60 to 80% of the Siberian fir seed-crop in Siberia (Vladyshevskii and Shtarker 1982).

Several fungi associated with fir seeds usually make their presence apparent during stratification and germination (table 5), but it has not been shown if the cones become infected before harvest or during harvest, handling, transporting, or processing. The fungal pathogen *Caloscypha fulgens* (Pers.) Boud. was found in 25% of stored grand fir seedlots, but not in Pacific silver fir (Sutherland 1979). Dwarfmistletoes (*Arceuthobium* spp.) attack firs, especially red and white firs, to such an extent that stand control measures can be required (Hawksworth and Wiens 1965; Parmete and Scharpf 1963). Infected trees show less growth and

| Organism | Host tree species |
|--|--|
| - Alternaria spp. | Abies spp.* |
| Aspergillus spp. | Abies spp. |
| Botrytis cinerea Pers.: Fr. | A. amabilis |
| Caloscypha fulgens (Pers.) Boud. | A. grandis |
| Cephalosporium spp. | Abies spp. |
| Ciboria rufo-fusca (O. Weberb.) Sacc. | A. alba, nordmanniana |
| Cladosporium spp. | A. grandis, magnifica, × shastensis |
| Cylindrocarpon spp. | A. amabilis, sibirica, Abies spp. |
| Fusarium culmorum (Wm.G. Sm.) Sacc. | Abies spp. |
| Fusarium moniliforme J. Sheld. | A. grandis, nordmanniana |
| Fusarium oxysporum Schlechtend.: Fr. | A. grandis, procera |
| Fusarium roseum Link: Fr. | A. grandis, procera |
| Fusarium semitectum Berk.& Ravenel var. majus (Wollenweb.) | A. amabilis |
| Fusarium spp. | Abies spp. |
| Geniculodendron pyriforme G.A. Salt | A. amabilis, grandis |
| Heterobasidion annosum (Fr.:Fr.) Bref. | Abies spp. |
| Lirula macrospora (R. Hartig) Darker | Abies spp. |
| Melanospora zamiae Corda | Abies spp. |
| Mucor spp. | Abies spp. |
| Papulospora spp. | A. amabilis, grandis |
| Penicillium spp. | A. amabilis, grandis, magnifica, × shastensis, procera |
| Phoma spp. | Abies spp. |
| Rhacodium therryanum Theum. | A. sachalinensis |
| Rhizoctonia solani Kühn | A. balsamea, fraseri, grandis |
| Sclerotium spp. | A. mariesii, Abies spp. |
| Trichoderma spp. | A. amabilis, grandis, Abies spp. |
| Tricothecium roseum (Pers.:Fr.) Link | A. grandis |
| Truncatella hartigii (Tub.) Steyaert | Abies spp. |
| Virus-like particles | A. alba, homolepis |

Sources: Anderson (1985), Bloomberg (1969), Buchwald and others (1961), Edwards and Sutherland (1979), Eremko and others (1989), Flachmann and others (1990), Hayashi and Endo (1975), Heit and Natti (1969), Kolotelo (1994), Littke and Browning (1991), Ono (1974), Prisyazhnyuk (1960). Fungal nomenclature mainly according to Farr and others (1989).

^{*} Individual tree species not determined.

vigor (Laacke 1990a&b) and produce fewer seeds with lower viability (Hawksworth 1978).

Collection of cones. Fir seeds ripen in 2 recognizable phases, the first being the accumulation of organic materials, and the second involving metabolic changes within the seeds, so that germinative capacity continuously increases up to (or almost up to) seed dispersal (Edwards 1969; Franklin 1974b; Pfister 1967; Speers 1962; Weyerhaeuser 1958; Yanagisawa 1965). In noble fir, germination increases to a peak, accompanied by an increase in seed dormancy (Edwards 1969, 1982a), then levels off before seed dispersal (Edwards 1969; Franklin 1965; Rediske and Nicholson 1965); a similar trend occurs in Turkey fir (Beskok 1970). In contrast, in grand (Pfister 1966; Snyder 1976) and Fraser firs (Speers 1962) germination continues to increase right up to seed dispersal. For this reason, seeds should not be removed from fir cones—particularly cones collected early—immediately after collection, because low seed viability may result (Edwards 1969; Rediske and Nicholson 1965; Speers 1962) due to curtailment of the second phase of ripening.

The period for cone collection, from the time organic accumulation ends until seed dispersal begins, typically ranges from 4 to 6 weeks, depending on location. Calendar dates are unreliable and vary with locality—especially elevation—and weather patterns, but if cone storage facilities are available, collections in the West may begin by mid- to late-August. Knowledge of local ripening conditions (degree-day summations are useful) and the use of the few known ripeness indices (table 6) can aid the decision to begin collecting (Edwards 1982a).

Judging when to start cone collection can be a major difficulty. In many tree genera, not all fruits mature simultaneously, maturation date varying among cones on the same tree (cones on the southern aspect of the crown generally ripening earlier), among trees within the same stand, from stand to stand in the same year, and from one year to the next (Edwards 1980a; Franklin 1965). The extent to which collections can be made in advance of seed dispersal is largely governed by the fact that fir seed development ceases if the cones are detached from the parent tree too soon, especially if the primary organic-accumulation phase is incomplete. Early-collected cones are more sensitive to handling method, but this sensitivity declines in later collections (Edwards 1980a). Cone maturity indices are very important for firs, therefore.

In firs, cone and seed color (common maturity indices in many conifers) may be more closely related to seed source and to individual parent tree than to ripeness. For example, mature cones of white fir may be either green or purple, with green cones having (on average) 25% fewer viable seeds, and the seeds weighing 15% less, than seeds from purple cones, although there were significant interactions with elevation of the seed source (Farris and Mitton 1985). Similarly, in the former Yugoslavia, mature seeds of white fir from violet cones germinate better than those from yellow cones (Stilinovic and Tucovic 1971). Quality of Siberian fir seeds is better from trees with light-green cones than that of trees with dark-green cones (Kirgizov and Mosin 1980). Progressively southern sources of European silver fir in Bulgaria have darker colored and more germinable seeds (Gagov 1973).

Nevertheless, workable indices of fir maturation have been devised for some species based on changes in cone color, seedcoat color, or the development of color in the seed wing (table 6), although this remains subjective and depends on the experience of the collector (Rudolf 1940). When cones of noble fir in Denmark begin to change from green to yellowish brown and bend down the branches because of their weight, natural seedfall is 2 to 3 weeks ahead; thus at the first signs of cone scale separation, the cones are collectable (Dalskov 1960).

Two interrelated parameters—cone moisture content and cone specific gravity—are more objective and reliable indices (Rediske 1961). There is some general agreement (table 6) that maturity is reached when specific gravity of cones has fallen below 0.9, indicating a moisture content below 50%. Either of these 2 parameters must be measured only on freshly picked cones, and because cone moisture content is not easily determined in the field, specific gravity is usually the measurement of choice. Thus, if cones of white and red firs (and of other conifers) float in kerosene, a 50:50 mixture of kerosene and linseed oil, or any mineral/lubricating oil of specific gravity 0.85 to 0.80, the crop is ready to be picked (Lanquist 1946). However, cone specific gravity is of little use in judging maturity in Japanese fir (Yanagisawa 1965).

Although no documented use of the following attribute has been found outside British Columbia, one criterion for judging when to begin fir cone collections is to allow a sample of longitudinally cut seeds to dry out overnight at room temperature. Then, if the megagametophyte tissue shows very little or no shrinkage away from the testa in most (if not all) of the seeds, they are sufficiently well developed for cone collections to begin (Dobbs and others 1976; Edwards 1980a, 1982a; Eremko and others 1989). Shrinkage of the megagametophyte indicates that the seeds are still high in moisture content and that collection should be delayed.

| Species | Cones | Seeds |
|------------------|--|---|
| A. amabilis | Green with yellow tinge, turning gray or purple | Seedcoat cream or tan; wing light brown/pale purple, with brown margin; megagametophyte opaque & firm; embryo yellow/yellow-green, 90% extended; rudimentary cotyledons well developed* |
| A. balsamea | Turning purple; moisture content < 60% | _ ' ' |
| A. concolor | Specific gravity 0.85–0.96 | Wing uniform brown, deep magenta edge; seed detached/loosely attached to cone scale; embryo pale yellow-green, 9 of 10 fully elongated |
| A. firma | Turning yellow-brown, losing luster | - ' ' ' ' ' ' ' ' ' ' ' ' ' ' ' ' ' ' ' |
| A. fraseri | Blue-green turning brown | Distinct seedcoat color visible |
| A. grandis | Light brown; specific gravity <0.90 | Wing purple-brown (green-colored cones only); seed detached from cone scales |
| | In BC: turning gray or purple. | In BC: seedcoat cream or tan; wing light brown/pale purple, with brown margin; megagametophyte opaque & firm; embryo yellow/yellow-green, 90% extended; rudimentary cotyledons well developed |
| A. guatemalensis | Turning dark green or purple; resin droplets visible on exterior | Wings yellow |
| A. homolepis | Turning yellow-brown & losing luster | _ |
| A. lasiocarpa | Green with yellow tinge, turning gray or purple | Seedcoat cream or tan; wing light brown/ pale purple, brown margin; megagameto- phyte opaque & firm; embryo yellow/ yellow-green, 90% extended; rudimentary cotyledons well developed |
| A. magnifica | Specific gravity < 0.75. | Wing uniform brown, deep magenta edge; detached/loosely attached to cone scale; embryo pale yellow-green, 8 of 10 fully elongated |
| A. mariesii | Turning brown & losing luster. | |
| A. procera | Light brown; specific gravity < 0.90 | Wing uniform brown; detached from cone scale; embryo 90% extended & firm; crude fat content 25 mg/g dry weight † |
| A. sachalinensis | Turning brown & losing luster | _ |
| A. veitchii | Turning brown & losing luster | _ |

Sources: Anon. (1998), Bakuzis and Hansen (1965), Donahue and others (1985), Eremko and others (1989), Franklin (1965, 1974b), Oliver (1974), Pfister (1967), Snyder (1976), Speers (1962), Stoeckeler and Jones (1957).

The ratio of embryo length to the length of the cavity in the megagametophyte (figure 10) is also widely employed in British Columbia for judging when to collect (Eremko and others 1989). Embryos do not have to be fully elongated to be germinable, but seeds with embryos less than 50% extended germinate less vigorously and predictably. This extension can be determined readily by field personnel equipped with a sharp knife, a 10 × lens and a little training (Dobbs and others 1976; Eremko and others 1989), and it can be recorded easily on x-ray film. Thus, when a majority of the embryos—94% in white fir seeds (usually some 3.5 weeks before seedfall) and 84% in red fir (2 weeks before seed dispersal)—are fully elongated, provided other criteria are satisfactory (table 6) the cones are ripe enough to collect (Oliver 1974).

Because megagametophyte tissues do not mature as quickly as the embryos, collections should be delayed until these tissues have achieved a firm consistency (similar to the meat of a coconut), that is, they have lost their earlier watery, translucent appearance. Megagametophyte tissues will then exhibit little or no shrinkage or curling and retain a relatively firm, fresh appearance when longitudinally sliced seeds are left uncovered overnight at room temperature. The current prescription is to delay collections until embryos are at least 90% extended (figure 10), by which time the megagametophyte tissue has matured sufficiently also (Edwards 1982a; Eremko and others 1989) (table 6). As previously mentioned, another useful criterion of seed maturation is the degree to which the seeds have abscised/detached from the ovuliferous scales on which they developed. Seed

Using 10 × lens.

[†] Rediske and Nicholson (1965).

detachment indicates that they have ceased, or have greatly reduced, the accumulation of organic materials and that the seedcoats are undergoing the final stages of their development and becoming impermeable, usually signaled by the attainment of a distinct seedcoat (and seedwing) color.

Chemical indices of maturity have been explored. The crude fats and lipids that—together with protein bodies—are the main storage structures in fir seeds (Kovac and Wrischer 1989) reach high levels in mature seeds of several fir species (Bennett 1966). At a seed crude-fat content of 250 mg/g (dry weight), noble fir cones were judged to be ripe enough to collect, but that some artificial ripening (the "after-ripening" phase) prior to seed extraction was required to achieve maximum seed quality (Rediske and Nicholson 1965). A later study on maturing noble fir seeds was unable to substantiate the pattern of crude fat accumulation (Edwards 1969). Metabolism of fir seed lipids during germination has been linked to the glyoxalate cycle (Firenzuoli and others 1968).

As a general recommendation, no single criterion should be relied on when judging maturity of fir seeds. Rather, several characteristics such as seedcoat and wing color, seed detachment from cone scale, and embryo color and extension should be assessed before large-scale cone collections are undertaken (Oliver 1974; Snyder 1976).

Because fir cones disintegrate and seeds disperse at maturity, then making cone collection impossible, it is necessary to collect in advance of full seed ripeness. Collections may be by hand from standing (Seal and others 1965) or recently felled trees, or from squirrel-cut cones on the ground or from squirrel caches. Extensive collections in the western United States used to be made by climbing opengrown trees in 40- to 70-year-old stands, and some cones are still collected this way, but caution is required because fir stems are relatively brittle and tops may break out (Franklin 1974b). Cones collected by climbing should not be thrown to the ground, even in sacks, because of the danger of resin vesicle damage discussed earlier. Collections made close to the time of natural seed dispersal—when the cones are lighter (drier), the seeds are riper, and the seedcoats tougher—still require care to avoid resin vesicle injury (Dalskov 1960).

Synchronizing cone collections with felling operations, so that cones can be collected from newly felled trees reduces this danger, but the cones may disintegrate upon impact with the ground (making gathering time consuming) and may be difficult to separate from the branch debris (Pigott 1994). Squirrel-cut or -cached cones are easier to collect and the seeds are more likely to be ripe for 2 reasons: squirrels in the Pacific Northwest (at least) do not

begin to cut in quantity until cones are approaching maturity, so that full seed development can be achieved because the cones are typically cached in cool, moist microsites (Franklin 1974b; Halvorson 1986; Pedro White and White 1986). However, red squirrels in the Rocky Mountains and Douglas squirrels in the southern Cascades have been seen to cut and begin caching white fir cones before they were fully mature (Fowells and Schubert 1956; Lanner 1983); red squirrels also cut immature subalpine fir cones (Lanner 1983). The high crude-fat content of conifer seeds, especially that of fir seeds, probably resists spoilage in the caches (Halvorson 1986). Although there is no direct evidence that seeds collected in this way are inferior, some squirrel-cut fir cones may have been bruised, and the seeds damaged, on impact with the ground. Also, the parent trees from which they were cut will not be known. Because squirrels collect far more cones than they can eat, they later fail to find all the cones they have cached. Thus only a portion of the caches are found by human collectors and there is no danger of depriving the animals of their winter food supply (Pedro White and White 1986).

Shooting-out cone-laden tops of fir trees with a rifle has been used with some degree of success, with smaller crews collecting many (if not more) cones than by climbing. However, there are inherent dangers in this technique, especially in the vicinity of other work crews, and/or near urban areas (Dobbs and others 1976). Cone harvesting by mechanically shaking the trees was unsuccessful on both noble and grand firs (Anon. 1970).

One technique developed in the past 2 decades is the aerial cone-rake, a device designed to be lifted by helicopter and lowered over the crowns of cone-bearing trees (figure 13). In the process of retrieving the device, cones and coneladen branches are raked from the tree by a circle of tines and collected in a basket (figure 14. When the basket is full, the device is lowered to a cone-dump site and the cones and slash sorted by hand (Wallinger 1986) (figure 15). By this means, larger volumes of cones per day—up to 10 hl (28 bu) of Pacific silver fir, 10 hl or more of grand fir, but only 2 to 5 hl (5 to 15 bu) of subalpine fir—can be collected in a much shorter time than by traditional methods (Eremko and others 1989; Portlock 1996), making the technique economically viable. There are additional advantages in that cone collection can begin closer to seed dispersal, that is, full maturity, and cones can be collected from areas that have no road access. The technique works best on tree species (such as fir) that bear cones in the upper third of the crown. Cone rakes have been used to collect over 90% of all fir cones collected in British Columbia (Wallinger 1986). All aspects

Figure 13—Abies procera, noble fir: aerial collection using a cone rake (courtesy of D. Pigott).



Figure 14—Abies procera, noble fir: cones collected by aerial cone rake (courtesy of D. Pigott).



of the application of the technique, as well as aerial clipping/sawing, and aerial topping for cone collection, have been comprehensively reviewed (Camenzind 1990).

Cone and seed processing. Seed germinability of a number of species, including white (Oliver 1974), grand (Pfister 1966), Nordmann (Muller 1971), and noble firs (Edwards 1969; Franklin 1965; Rediske and Nicholson 1965) can be improved by storing the cones under cool, moist conditions for several weeks after collection. In contrast, cones of red fir need to be collected as close as possible to seed fall (Oliver 1974). Artificial ripening of early-collected seeds allows cone collections to be started sooner, thus extending the collection period, so that immature cones from logging operations can be used (Edwards 1982a). The maximum period of collection prior to the onset of natural seed dispersal appears to be around 6 weeks, but it is safer

to think in terms of only 4 weeks. Warmer, drier summers (after pollination) may allow earlier starts to cone collection than cool, wet summers. In most years, the beginning of August is probably the earliest any cones should be collected, and only then if storage facilities can provide the cool, slow-drying conditions required. Because water loss is an intrinsic part of the maturation process (Pollock and Roos 1972) in orthodox seeds (see chapter 1), the cones need to be dried, preferably slowly, so that mold build-up and heating are avoided.

The period of cone storage is governed by the natural disintegration of the cones; once they have fallen apart they can be regarded as fully mature (Edwards 1969; Muller 1971). Well-spaced (not stacked) sacks of cones should be stored for periods of several weeks or months in drying sheds with good air circulation, for cones mature best in cool (<10 °C), shaded conditions (Edwards 1969; Franklin 1965; Rediske and Nicholson 1965). Storing grand fir cones with their bases in water or nutrient solutions gave higher seed weights and increased germination (Pfister 1966), but storing grand and noble firs cones in damp peatmoss was deleterious (Franklin 1965; Pfister 1966). For immature cones that are high in moisture, rebagging the cones as they arrive at the storage station and reducing by half the amount of cones in each sack will promote good curing. Periodic inspection for deterioration and turning the material within the sacks are good cone storage practices. Spreading balsam fir cones on mesh-bottomed trays is advantageous also; cones should not be more than 6 cm deep and they may

Figure 15—Abies grandis, grand fir: bagging aerially collected cones at a dump site; note the wooden box by picker's knee, this is a cone-volume measuring device (courtesy of D. Pigott).



need turning at least once each day, especially if they settle onto the trays in a compact mass (Carman 1953). No deterioration in seed quality was found when Pacific silver fir cones were stored for 6 months (October to March), either in a covered shed exposed to ambient external temperatures or in a refrigerated compartment at 2 °C prior to seed extraction, provided the cones had been properly handled in the field (Leadem 1982). Therefore, fir cones may be among the last to be scheduled for seed extraction, December or even later, by which time full seed maturity has been achieved and the cones have completely disintegrated, making seed extraction simpler. It cannot be over emphasized that fir seeds should not be extracted from the cones immediately after collection, especially from early-collected cones, otherwise viability is likely to be low.

Cones should be placed in proper storage facilities as soon as possible after harvesting and on no account should they be left untended at the collection site or in a vehicle for more than a few hours. Especially for premature collections, interim collection facilities in the field are essential to allow for continuing maturation (Dobbs and others 1976; Eremko and others 1989; Stein and others 1974; see also chapter 3). Incompletely ripened fir seeds store poorly, with serious losses in germinative capacity (Muller 1971; Yanagisawa 1965). Even when collected close to full maturity, fir cones that are not placed in suitable interim storage which will permit continued loss of moisture, the heat of respiration is liable to cause an increase of the surrounding temperature and non-dormant seeds may sprout before the cones can be processed. Such viviparous germination has been observed in subalpine fir (figure 16 and 17) and in other conifer species (Edwards 1980a). Although interim storage is a minor component of seed collection costs, it is important and yet is often poorly addressed (Pigott 1994). Cones should be moved to a more permanent storage location as soon as other operations permit, but for reasons similar to the above, long-distance transportation should be avoided. Turpin (1963) recommended field extraction using an inexpensive, easily erected structure so that only the extracted seeds of European silver, white, grand, and Sierra white firs are shipped.

Processing fir cones (table 7) is similar to processing cones of other conifers, except that if the fir cones have been stored for 2 to 3 months, they will have disintegrated naturally, the seeds will have separated from the scales, and the kiln-drying and tumbling steps can be dispensed with. In British Columbia, storage of the cones of Pacific silver, grand, and subalpine firs not only conditions the cones, but also, if the cones are dried to a target-moisture content of

Figure 16—Abies lasiocarpa, subalpine fir: viviparous germination, with seeds germinating in the cone before they could be extracted (courtesy of D. Pigott).




Figure 17—Abies lasiocarpa, subalpine fir: viviparous germination, with seeds germinating while still attached to the ovuliferous scales (courtesy of D. Pigott).



15%, damage through seedcoat abrasion is reduced and makes the seed wings become more brittle and easier to break off (Rooke 1997).

When additional drying is required, cones should be airdried for 3 weeks or more at 20 to 30 °C (Franklin 1974b) where ambient conditions permit. If kiln drying is absolutely necessary, temperatures between 30 and 38 °C for up to 14 hours are used (table 7), but care must be taken to avoid damage through too rapid or prolonged drying. When possible, kiln-drying should be avoided so that any possibility of heat damage to the seeds is eliminated.

Partially or wholly disintegrated cones are tumbled or passed over vibrating screens (Carman 1953; Rooke 1994) to separate the seeds from the cone axes, scales, and bracts.

| | Air-drying* | Kiln-dry | ing period |
|------------------|---------------|-----------|--------------|
| Species | period (days) | Time (hr) | Temp (°C) |
| A. amabilis | 60–180 | 6–14 † | 30–38 |
| A. balsamea | 20–30 | 0 | _ |
| A. concolor | 7–14 | 0 | _ |
| A. firma | 14 | (†) | 48 |
| A. fraseri | 30–45 | 0 | _ |
| A. grandis | 60–180 | 6–14 † | 30–38 |
| A. guatemalensis | < 60§ | 0 | _ |
| A. homolepis | 14 | (‡) | 48 |
| A. lasiocarpa | 60–180 | 6–14† | 30–38 |
| A. magnifica | 8–21 | 0 | - |
| A. mariesii | 14 | (‡) | 48 |
| A. procera | 60–180 | 6–14 † | 30–38 |
| A. sachalinensis | 14 | (†) | 48 |

Sources: Anon. (1998), Edwards (1982a), Franklin (1974b), Heit (1968a), Heit and Eliason (1940), Jones (1962), Leloup (1956), Speers (1967).

- * At ambient air temperature; cooled (<10°C) conditioning facilities are superior.
- † If air-drying not possible, but cones should not be processed immediately after harvest.
- ‡ In a rotary kiln; seeds removed from heat as soon as they fall through the tumbler mesh.
- § In the shade.

Screening is more gentle and less damaging to seedcoat resin vesicles. Nordmann fir seeds can be extracted by passing the cones between series of rotating and fixed teeth, the spacing of which gradually decreases (Saralidze and Homeriki 1964). The separated seeds are then de-winged, a step during which fir seeds can be easily damaged (Allen 1958; Franklin 1974b; Roe 1948b; Weyerhaeuser 1957), thereby exacerbating losses of viability during storage (Rediske 1967). Small lots are best de-winged by hand (Roe 1948b), but even this can rupture some vesicles in noble fir (Edwards 1982a). Grand fir seeds de-winged by hand germinated significantly better than those commercially processed (Wang 1960). When mechanical processes must be used on large lots, one common technique for true firs is to break the wing at or near the point that it extends beyond the seedcoat, relying on friction in a mass of seeds agitated by gentle rolling of the seed mass (Rooke 1994). Using a spiral screw or auger, or drawing the seeds through tubing connected to a vacuum cleaner, may achieve the same goal. Some machines employ rotary screens that permit the wing, but not the seed, to protrude and to be broken by a brush. Some wings may be removed during the initial vibratory-screening to separate seeds from other cone parts (Carman 1953). Special processing and sowing machinery designed for European silver fir in Poland are based on morphological measurements of the seeds (Czernik 1993).

All these methods, which are performed on dry seeds and can be quite effective in breaking the seedwing, provide for impact damage to the resin vesicles and to the seedcoat itself. Prolonged de-winging, or de-winging fir seeds in a mixture that includes a considerable amount of hard, sharp debris such as cone scales, can cause considerable injury. When subalpine fir seeds were run through a brush dewinger 3 times, 50% of their original viability was lost (Allen 1958). A simple, efficient 2-step process using a scalper treatment followed by pneumatic separation was recommended for white and red fir seeds by Kitzmiller and others (1975). The scalper did less damage than hand dewinging, and although the pneumatic separator inflicted some injury, it eliminated most of the impurities remaining after the scalper treatment.

As described earlier, the fir seedwing forms on the adaxial (upper) surface of the developing seed and is attached to the seed by an integument. Two narrow flaps wrap around the long margins of the seedcoat toward the abaxial surface, thereby gripping the seed (figure 6). Most integuments remain attached to dry seeds after normal de-winging but often loosen and separate from the seedcoats when they become wet during a germination test. This suggests that the seeds might be de-winged when wet, but no documented use of the method is known for fir seeds.

Gravity table cleaning can be very efficient and gentle (Rooke 1994). An aspirator sorter works well for cleaning and for separating filled and empty seeds of Pacific silver, grand, and subalpine firs (and other conifer seeds), although small-filled seeds generally accumulate in the empty seed fraction, whereas large-empty seeds separate out with the filled seeds (Edwards 1979). Prior seed sizing improves the efficiency of this technique.

The IDS (incubating-drying-separating) method (see chapter 3) works well on seeds of other Pinaceae (Bergsten 1993; Karrfalt 1997; Simak 1984) and has been used to remove seeds infested with Megastigmus spermotrophus Wachtl. (Sweeney and others 1991). A variant of the IDS method known as density separation processing (DSP) is used to upgrade seed quality of Pacific silver and subalpine firs in British Columbia. In 12 seedlots of Pacific silver fir, an average gain in germination of 24% and an increase in potential seedlings of 48% was obtained, but gains in seedlots of subalpine fir were smaller (Kolotelo 1993). The method does not work on all seedlots, especially those with a high proportion of immature seeds, and seedlots from sources above 1.000 m elevation (Kolotelo 1994); the reasons for this are not known. Another approach to flotation sorting has been described (Edwards 1978). Separation in other liquids, such as petroleum ether (Lebrun 1967) or absolute alcohol (Simak 1973) cannot be recommended because the ether is highly flammable and alcohol is phytotoxic to true fir seeds (Edwards 1980b).

Another advantage of processing fir cones late in the year during cold weather is that low temperatures solidify any resin that has leaked from the vesicles in the seedcoat or may be present as an impurity from other sources. This makes the resin less likely to gum-up processing machinery as well as making it easier to separate from the seeds. Resin/pitch is relatively dense, so it sinks and seeds float in a water separator. Seeds may be chilled as a first step in cleaning to reduce resin problems, but additional chilling may be required as the seeds warm up (Rooke 1994). When de-winging and cleaning to the desired level of purity are complete, seed moisture contents should be checked, adjusted as required, prior to cold storage. In the past, recommended processing standards of 20 to 35% viability used to be common for commercial lots of North American fir species (WFTSC 1966), and fir seed quality traditionally was low, rarely exceeding 50% germination (Franklin 1974b). This was often the result not only of poor (by present standards) seed processing methods that failed to remove many unfilled or partially filled seeds, but also of inadequate methods for overcoming dormancy.

Typical cone and seed yields and numbers of fir seeds per unit weight are listed in table 8.

Seed storage. Fir seed storage has been intensively researched (Barton 1961; Holmes and Buszewicz 1958, 1962; Magini 1962; Wang 1974) and is summarized in table 9. Fir seeds are orthodox in storage behavior, meaning that they store well at low temperatures and moisture contents.

Most experts agree, however, that the seeds lose viability quickly unless special precautions are taken, possibly because of the high oil and resin contents that (when oxidized) may be toxic to the embryo (Bouvarel and Lemoine 1958). Guatemalan fir seeds have been found to lose their viability in a few weeks; one report states that they cannot be dried below 12% moisture content and are considered recalcitrant (Anon. 1998). However, other workers recommend drying them to 6 to 8% moisture, which permits storage for nearly a year (Donahue and others 1985) (table 9). The embryonic radicle usually dies first in stored European silver fir seeds (Gogala and Vardjan 1989).

One decision that must be made is whether the seeds are to be stored for a few months or for a year or more, because lower temperatures will be required for longer periods (Tocci 1966). For example, it may be pointless to store large volumes of seeds for periods longer than the interval between good cone crops (Edwards 1982a). Although the superiority of sub-freezing conditions as low as -17 °C has been amply demonstrated (they are commonly used for long-term storage of fir and other orthodox seeds), higher temperatures (never above 4 °C) can suffice for short-term storage. Fir seeds store well for 3 to 10+ years in sealed containers (Allen 1957; Gradi 1966), but such containers are not a panacea if the seeds have not been properly prepared (Gradi 1966; Tumbarello 1960). Experiences with fir-seed storage durations and conditions have been amply reported (Allen 1957; Carrillo and others 1980; Isaac 1930a, 1934; Issleib 1956; Larsen 1922; Roe 1948b; Rohmeder 1953; Rudolf 1952; Schubert 1954; Vilmorin 1944; Vlase 1960), and cryopreservation of fir seeds also has had some success (Jorgensen 1990; Neuhoferova 1994; Stanwood and Bass 1978).

In principle, storage temperature is of greater significance when seed moisture content is high and, conversely, has less effect when moisture content is low (Barton 1953; Magini and Cappelli 1964a&b). At low moisture contents, seed storage becomes almost independent of temperature, an inverse relationship demonstrated by Danielson and Grabe (1973) in a 2-year trial with noble fir seeds that (a) deteriorated rapidly when moisture content was above 12%, irrespective of storage temperature; (b) maintained viability at 12% moisture when stored at –18 °C, but not at +5 or +20 °C; (c) maintained viability at 6 to 9% moisture when stored at –18 and +5 °C; and (d) maintained viability at 4% moisture when stored at –18, +5, and +20 °C. For firs in general, the critical safe moisture level appears to lie between 5 and 8% of seed fresh weight (Wang 1974).

| Table 8—Abies, fir: cone measurements and yields of cleaned seeds | es, fir: | cone m | easurements | and yields o | f clean | ed see | qs. | | | | | | | |
|---|-------------|--------|----------------------|--------------|----------|--------------|----------|-----------------|-------|-----------------|----------------|---------|----------|------------|
| | | | | | Seed wt/ | ۸t/ | Sec | Seed wt/ | | | Seeds/wt | ls/wt | | |
| Species | Cone wt/vol | t/vol | No. of cones | cones | cone wt | wt | cone \ | cone vol Seeds/ | /s | Ra | Range | Ave | Average | |
| , | kg/hl | nq/ql | /hl | nq/ | P0 | /kg oz/100lb | kg/hl | nq/zo | cone | /kg | /lb | /kg | /lp | Samples |
| A. alba | 36 | 28 | ı | I | 55 | 88 | 2 | 25 | | 17,400–41,000 | 7,900–18,600 | 22,500 | 10,200 | >72 |
| A. amabilis | | | 1 | 1 | | 1 | 3.7 | 48 | 400 | 17,200–36,400 | 7,800–16,500 | 24,250 | 000,11 | 99 |
| | I | I | 1 | I | 1 | 1 | 1 | I | I | 21,800–45,900 | 9,900–20,800 | 30,450* | * 008'E1 | ∞ |
| A. balsamea | 45 | 32 | 35 2,700-5,500 | 1,000–2,000 | | | 2.9–3.6 | 37–46 | 134 | 66,150-208,400 | 30,000-94,500 | 131,400 | 29,600 | 42 |
| A. concolor | 39-45 | 30–35 | | | 32 | 2 | 1.3–2.5 | 17–32 | 182 | 18,950–39,100 | 8,600-17,720 | 24,500 | 11,100 | 46 |
| A. firma | I | 1 | 1 | 1 | 1 | 1 | | I | 1 | 20,500–30.900 | 9,300-14,000 | 25,150 | 11,400 | >12 |
| A. fraseri | I | | — 2,500–2,700 | 900,1–006 | 1 | I | 2.5-3.7 | 32–48 | I | 117,950-173,650 | 53,500-78,750 | 134,050 | 90,800 | 0 |
| A. grandis | I | I | 700 | 250 | I | I | 1.9–2.5 | 24–32 | 112 | 26,250–63,500 | 11,900–28,800 | 40,600 | 18,400 | <u>+</u> |
| | I | I | | I | | 1 | | | I | I | I | 44,550* | *00707 | 12 |
| A. guatemalensis | I | 1 | 1 | | 1 | ١ | 1 | 1 | I | 30,000-43,000 | 13,600-19,500 | 36,500 | 16,500 | >5 |
| A. homolepis | 54-64 | 42–50 | 800 | 300 | | 1 | 1 | 1 | 62–89 | 32,200-49,000 | 14,600–22,200 | 43,650 | 19,800 | 61 |
| A. Iasiocarpa | | | | | | | 1.7 | 22 | | 52,700-108,700 | 23,900-49,300 | 76,750 | 34,800 | 61 |
| | | | | | | | | | I | I | I | *47,600 | *009,12 | 4 |
| var. arizonica | I | | l | l | | I | 1.2–1.9 | 16–24 | I | 38,800–56,200 | 17,600–25,500 | 49,200 | 22,300 | 8 |
| A. magnifica | 32–39 | 25–30 | | | 9 | 64 | <u>_</u> | <u>&</u> | | 8,800-19,600 | 4,000–8,900 | 14,100 | 6,400 | 36 |
| A. mariesii | 33-4 | 26–32 | 820 | 312 | | | | | 52–65 | 42,100-65,050 | 19,100–29,500 | 50,700 | 23,000 | 9 < |
| A. nordmanniana | 40-50 | 31–39 | I | I | 125 | 961 | 4.8-5.8 | 62–75 | I | 11,550–19,000 | 2,700–8,600 | 15,650 | 7,100 | >24 |
| A. procera | | | 200 | 80 | | | 1.7–3.6 | 22–46 | 200 | 20,300-42,100 | 9,200-19,100 | 29,800* | 13,500* | >36 |
| A. sachalinensis | | | | 1 | | | 1 | | 1 | 65,050-118,000 | 29,500–53,5000 | 97,000 | 44,000 | >29 |
| A. \times shastensis | | | | | | | | | | 11,250–24,700 | 5,100-11,200 | *00I'9I | 7,300* | 36 |
| A. veitchii | | 1 | I | | | | I | 1 | | 50,700-173,750 | 23,000–78,800 | 99,200 | 45,000 | 17 |
| | | | | | | | | | | | | | | |

Sources: Anon. (1998), Ching (1960), den Ouden and Boom (1965), Eis and others (1965), Fowells and Schubert (1956), Franklin (1974b), Ghent (1958), Heit (1968a), Lalu (1993), Lanquist (1946), Leloup (1956), MacDonald and others (1965), Soljanik (1950), Speers (1962), Tulstrup (1952), Wappes (1932).

* Seeds were 100% sound, separated by x-radiography.

Table 9—Abies, fir: experiences with seed storage conditions (recommended conditions are in **bold face**) **Moisture content Storage** Possible storage temp (°C) **Species** (% fresh wt) period (yr) A. alba 5-7 -3 to 7 2-6 -10 to -17 5-8 15 < 9 -154-5 A. amabilis 6-8 -17 > 5 A. balsamea 5-8 +0.5 to +4 5 6-8 -1713 A. cephalonica 9-11 + 4 1-2 A. concolor 5-8 0 to -18 7 6-10 3 -18> 6 A. firma -2 to -4 A. fraseri 10-15 -12> 2 A. grandis 5-8 -7 7-10 -4 to -103 10 + П -4 9-11 +4 1-2 < 9 -15 > 5 A. guatemalensis 6-8 +3 to +4 <| A. homolepis -2 to +4> 6 A. lasiocarba 5-8 -17 > 5 A. magnifica 9-11 +5 5 > 6 A mariesii -2 to +4A. nordmanniana 9-11 +4 2 -15 > 5 < 9 A. procera 6-9 0 to -18-4 > 10 6-9 A. sachalinensis -2 to +4> 6 A. × shastensis П > 10 _4

Sources: Allen (1957), Edwards (1982a), Franklin (1974b), Gradi (1966), Heit (1941, 1968b), Hofman and Vackova (1966), Holmes and Buszewicz (1962), Issleib (1956), Jones (1962), Loffler (1985), Machanicek (1965), Mormann (1956), Radulescu (1968), Speers (1974b), Tillisch (1952), Tokarz (1974).

Pregermination treatments. Dormancy in fir may be both physical and physiological, but it apparently does not reside in the embryo, because embryos excised from unstratified noble fir seeds grow just as well as those from stratified seeds (Edwards 1969). Reasons for fir seed dormancy may be poor oxygen exchange or an inhibitor, because chipping the seedcoat to expose and remove a sliver of megagametophyte was as effective as (or more so than) stratification in stimulating germination of seeds of noble, Pacific silver, and grand firs (Edwards 1969) and European silver fir (Gogala and Vardjan 1989). Stratification also probably overcomes dormancy by reducing the mechanical restraint of the tissues surrounding the embryo (Edwards 1962, 1969; Jones and others 1991; Speers 1962; Wang 1960). Length of treatment is usually 21 to 28 days for laboratory tests (AOSA 1998; ISTA 1993), but other reported periods range from 14 to 120 days, and longer periods are the rule for nursery sowing (table 10). Longer treatments should be approached with care because they may result in more fungal/bacterial damage and premature germination (Edwards

1982a; Grittanuguya 1962; MacGillivray 1955; Zentsch 1960) and are best at lower seed moisture levels, as demonstrated for various hybrid firs (Wright 1950) (see also stratification–redry method below).

As with many tree seeds, dormancy among the firs is quite variable. Although stratification is routinely prescribed for European silver and Fraser firs, there are reports (Speers 1967; Zentsch and Jahnel 1960) that some seedlots of both species show little or no dormancy. The only way to determine whether or not a lot is dormant is to perform 2 germination tests—one with stratified seeds and one with unstratified seeds (Edwards 1962). The response to stratification may be regarded as an indicator of the degree of dormancy in the lot; after stratification, more-dormant seedlots germinate more rapidly than less dormant lots. In some instances, stratification has increased total germination as well as germination rate (Jones and others 1991; Pfister 1966; Speers 1968), although this may have been due partially to the seeds' germinating before development of the

| Stratification Sowing season Seedling density time (days) Sowing season Im2 Ift2 286 Mar-Apr 270-430 25-40 286 Mar-Apr 270-540 25-50 — Late Apr-early May 330/row 100/row 304-120h Early Jan (1+0) for fall/winter lift — — 28-60h Early Jan (1+0) for fall/winter lift — — 14-28 Feb-Mar 270-430 25-40 28-60f Spring 270-430 25-40 14-28 Feb-Mar 270-430 25-40 28-60f Spring 270-430 25-40 28-60f Spring 270-430 25-40 28-60f Early Jan (1+0) for fall/winter lift — — 28-60f Early Jan (1+0) for fall/winter lift — — 28-60 Fab-mid-Apr 270-540 20-540 28-60 Early Jan (1+0) 270-540 20-540 28-60 Fab-mid-Apr 28-60 28-60 < | | | | | | | | | | |
|---|---------|--------------|-----------------|------------------|-----------------|---------------------|-----------------|--------------------|---|-----------------------|
| Stratification Sowing season Seedling density s 28 ⁴ Mar-Apr 270-430 25-40 s 28 ⁴ Mar-Apr 270-540 25-50 - Late Apr-early May 270-540 25-50 - Late Apr-early May 270-540 25-50 - Late Apr-early May 270-540 25-50 a Late Apr-early May 270-540 25-50 a Barly Jan (1+0) for fall/winter lift - - a D Fall - - a D Fabrhar - - - a Apr-early May (2+0) outdoors - - a B Fabrhar - - - a B Fabrhar - | | | | Ba | reroot pi | Bareroot production | | | Container production | ou |
| time (days) Sowing season Im² ft² 8 | Ē | • | Seedling de | insity | Sowing depth | Jepth | | Stock | Container | Stock |
| \$ 28\$\frac{1}{2} \text{Mar-Apr} \tag{270-430} \tag{25-40} \tag{26-80} \text{Mid-Mar-mid-Apr} \tag{270-540} \tag{25-50} \\ \frac{-1}{2} \text{Mar-Apr} \tag{270-540} \tag{25-50} \\ \frac{-1}{2} \text{Mar-Apr} \tag{270-540} \tag{270-540} \tag{25-50} \\ \frac{-1}{2} \text{Mar-Apr} \tag{270-540} \tag{270-540} \tag{25-50} \\ \frac{-1}{2} \text{Mar-Arry Mar} \tag{1+0} \text{ fall/winter lift} \\ \frac{-1}{2} \text{Mar-Arry Mar} 270-00000000000000000000000000000000000 | | | /m ² | /ft ² | £ | . <u>=</u> | Mulcha | type | type ^b | type |
| \$ 30 ^d -80 Mid-Mar-mid-Apr 270-540 25-50 28 | | 2 | 70-430 | 25-40 | 2c | 3,4c | Pine needles | I | I | 1 |
| 8 28 [†] Mar-Apr 270-540 25-50 — Late Apr-early May 330/row 100/row 30 ^d -120 ^h Early Jan (1+0) for fall/winter lift — — — — — — — — — — — — — — — — — — — | | ſ | ı | I | I | . | I | I | Styro 2, 5 | 0+1 |
| Late Apr-early May 330/row 100/row 30d-120h Early Jan (1+0) for fall/winter lift | Mar-Apr | 2 | 70-540 | 25–50 | 0.5-1 | 1/4-1/2 | Straws | 3+0,3+1 | | 1 |
| December | 1 | | 1 | 1 | 1 | 1 | None | 1+0, 2+0, 3+0 | I | ı |
| 30 ^d –120 ^h Early Jan (1+0) for fall/winter lift — — — — — — — — — — — — — — — — — — — | | æ | 30/row | 100/row | 1 | 1 | 1 | 3+0, 3+1 | 1 | 1 |
| 30 ^d -120 ^h fan-Mar (1+0) 30 ^d -120 ^h fan'y Mar-early April 30 ^d -120 ^h fan'y Mar-early April 30 ^d -120 ^h fan' Mar-early Apr 60 28-60 ^h falle Mar-early Apr 14 ^d -80 ^h fab-Mar 14 ^d -80 ^h fan'y Jan (1+0) for fall/winter lift 14 ^d -80 ^h feb-mid-Apr — Apr-early May (2+0) outdoors 28-60 60 78-6 | | | ı | | 1 | 1 | 1 | 1 | 313B, 410A | 0+1 |
| 30 ⁴ –120 ^h Farly Mar-early April 30 ⁴ –120 ^h Apr-early May (2+0) outdoors 220–54 20–50 28–60 ^h Late Mar-early Apr 250–54 20–50 28–60 ^h Fall 270–340 270–330 25–40 28–60 ^h Early Jan (1+0) for fall/winter lift 270–30 20–50 14 ⁴ –80 ^h Feb-Mar 270–240 20–50 14 ⁴ –80 ^h Feb-Mid-Apr 270 220–540 20–50 28–60 Apr-early May (2+0) outdoors 28 ⁴ –60 ^h Feb-early Apr 270–250 20–50 28 ⁴ –60 ^h Feb-early Apr 270–250 20–25 28 ⁴ –60 ^h Apr-early May (2+0) outdoors 270 28 ⁴ –60 ^h Feb-early Apr 28 ⁴ –60 ^h Apr-early May (2+0) outdoors 270 25–25 28 ⁴ –60 ^h Apr-early May 2+0 270–30 20–25 28 ⁴ –20 ^h Farly Jan (1+0) for fall/winter lift 28 ⁴ –20 ^h Farly Jan (1+0) for fall/winter lift 28 ⁴ –120 ^h Early Feb-Apr 270 20–25 28 ⁴ –120 ^h Early Feb-Apr 28 ⁴ –20 ^h Early Feb-Apr 28 ⁴ –20 ^h Early Feb-Apr 28 ⁴ –20 ^h Mid-Mar-mid-Apr 20 20–25 20–80 Mid-Mar-mid-Apr 20 20–20 20 20–20 20 20–20 20 20–20 20 20 20 20 20 20 20 20 20 20 20 20 2 | | | | 1 | 1 | 1 | 1 | 1 | 313A&B, 410A, PCT410, | I+0, P+1 ³ |
| 304-120 Early Mar-early April | | | | | | | | | 412A, 415B&D, 615A | |
| a 30 ⁴ –120 ¹¹ Apr–early May (2+0) outdoors — — — — — — — — — — — — — — — — — — — | | | | 1 | 1 | 1 | I | I | 313A, Styro 2, 5,& 7 | I+0, 2+0, P+I |
| ea 0 Fall 220–54 20–50 28–60 Late Mar–early Apr | | | | 1 | 1 | 1 | 1 | | 415B,D, 412A | 2+0 |
| 28–60 ⁿ Late Mar-early Apr ——————————————————————————————————— | | . 7 | 20–54 | 20–20 | I | I | I | I | 1 | I |
| rta 0 Fall —————————————————————————————————— | | ı | 1 | I | | . | I | I | Styro 2, 5, 7 | I +0, 2+0, P+I |
| 14-28 Feb-Mar 270-430 25-40 28-60 5pring 220-540 20-50 14d-80h Early Jan (1+0) for fall/winter lift 270-430 20-50 14d-80h Feb-mid-Apr 220-540 20-50 28-60 Apr-early May 2+0) outdoors 28-60 Late Mar-early May 220-540 20-50 28-60 Early Jan (1+0) for fall/winter lift 28d-60h Early Jan (1+0) for fall/winter lift 28d-60h Feb-early May 215-270 20-25 28d-60h Feb-early May 215-270 20-25 28d-120h Early Jan (1+0) for fall/winter lift 28d-120h Early Jan (1+0) for fall/winter lift 28d-120h Early Mar (greenhouse)-early May 215-270 20-25 28d-120h 28d-12 | | I | 1 | 1 | 0.5 | 1/4 | 1 | 2+0 | 1 | 1 |
| 28-60 ^f Spring 28-60 ^f Spring 14 ^d -80 ^h Early Jan (1+0) for fall/winter lift 14 ^d -80 ^h Early Jan (1+0) for fall/winter lift — Apr-early May (2+0) outdoors 3 0-60 Apr-early May 0 Fall 28-60 Late Mar-early Apr 28d-60 ^h Early Jan (1+0) for fall/winter lift 40—60 Mid-March-early May 28d-60 ^h Early Jan (1+0) 28d-60 ^h Feb-early May 28d-120 ^h Early Mar (greenhouse) – early early Mar | | ' | ı | I | | ۱, | 1 | I | 313A, 415B, D, 615A | I+0, 2+0, 2+I, P+I |
| 28–60f Spring 14d–80h Early Jan (1+0) for fall/winter lift 14d–80h Feb-mid-Apr — Apr-early May (2+0) outdoors — — — — — — — — — — — — — — — — — — — | Fall | (7 | 70-430 | 25-40 | ₂ c | 3/4 ^c | Pine needles, | 2+0, 2+2, 3+0, P+I | I | I |
| 28-60 Spring 140, for fall/winter lift 200-540 20-500 140-80h Early Jan (1+0) for fall/winter lift 200-540 20-500 28-60 Apr-early May (2+0) outdoors 200-540 20-550 28-60 Late Mar-early May 200-540 20-550 28-60 Early Jan (1+0) for fall/winter lift 280-60h Early Jan (1+0) for fall/winter lift 280-60h Feb-early May 200-60h Feb-earl | | • | | 6 | | | peat moss, none | | | |
| 14 ^c 80 ¹ | | | 20-540 | 20-20 | I | I | Strawš, none | 1+0, 2+0, 2+1 | 1 | . |
| 14 ^a -80 ¹¹ Feb-mid-Apr | | inter lift - | ı | I | I | ı | 1 | 1 | 313B, 410A | 0+ |
| Apr-early May (2+0) outdoors — — Apr-early May (2+0) outdoors — — — Apr-early May 0 — — — — — — — — — — — — — — — — — — | | • | ı | 1 | ı | 1 | 1 | 1 | 313A, 410A, 415B,D, 412A, | 1+0, 2+0, 2+1, |
| Apr-early May (2+0) outdoors | - | - | | | | | | | 615A, Styro 2,5,7; Leach 1,2 | |
| 3 0–60 Apr–early May | | tdoors - | | ı | ı | ı | ı | 1 | 415B, 412A | 7+0 |
| 28–60 Late Mar-early Apr 220–540 20–550 28–60 Late Mar-early Apr 270 25 28–60 Early Jan (1+0) for fall/winter lift — — — 40—60 Mid-March-early May 3330 100 28d–60h Jan (1+0) — — — — — — — — — — — — — — — — — — — | | | | 1 | 1 | 1. | 1 | 2+2 | - | 1 |
| 28–60 Late Mar-early Apr 270 25 28–60h Early Jan (1+0) for fall/winter lift — — — — — — — — — — — — — — — — — — — | | ۲, | 20-540 | 20–20 | 0.3-0.5 1/8-1/4 | 1/8-1/4 | Sawdust | 3+0, 4+0 | 1 | 1 |
| 28 ^d –60 ^h Early Jan (1+0) for fallwinter lift — — — 40—60 Mid-March-early May 330 100 28 ^d –60 ^h Jan (1+0) — — — — — — — — — — — — — — — — — — — | | | 20 | 25 | I | I | 1 | I | I | 1 |
| 40—60 Mid-March-early May 330 100 28 ^d -60 ^h Jan (1+0) — — — — — — — — — — — — — — — — — — — | | inter lift – | ı | I | I | I | 1 | I | 313B, 410A | <u>0+</u> |
| 28 ^d -60 ^h Jan (1+0) — — — — — — — — — — — — — — — — — — — | | (4) | 30 | <u>8</u> | I | I | I | 1 | 1 | 1 |
| 28 ^d -60 ^h Feb-early Apr 28 ^d -60 ^h Apr-early May (2+0) outdoors 0 Fall 0i-42 ^f s Spring (early Apr-early May) 215-270 20-25 28 ^d -120 ^h Early Jan (1+0) for fall/winter lift — — — — — — — — — — — — — — — — — — — | | 1 | ı | I | I | I | I | 1 | 415B, D, 615D | 0+1 |
| 28 ^d -60 ^h Apr-early May (2+0) outdoors — — — — — — — — — — — — — — — — — — — | | 1 | 1 | I | I | I | 1 | I | 313A, 415B,D, 615D, Styro 2, 5, 7 1+0, 2+0, P+1 | 7 I+0, 2+0, P+I |
| 0 Fall 270-430 25-40 0i-42fg Spring (early Apr-early May) 215-270 20-25 28 ^d -120 ^h Early Jan (1+0) for fall/winter lift — — — 28 ^d -120 ^h Jan-early Feb (1+0) — — — — — — — — — — — — — — — — — — — | | | ı | I | | 1. | I | 1 | 415B, 412A | 2+0 |
| 0l-42 ⁴ s Spring (early Apr-early May) 215-270 20-25 28 ⁴ -120 ^h Early Jan (1+0) for fall/winter lift — — — — — — — — — — — — — — — — — — — | | (7 | 70-430 | 25-40 | ₂ c | 3/4c | None, sawdust | 2+0, 2+1, 3+0 | 1 | 1 |
| 28 ⁴ –120 ^h 28 ⁴ –120 ^h 28 ⁴ –120 ^h 30–60 60–80 | | | 15-270 | 20-25 | 0.5–2 | 1/4-3/4 | pine needles | I+0, 2+0, 3+0, P+I | I | 1 |
| 28 ^d -120 ^h 28 ^d -120 ^h 28 ^d -120 ^h is 30-60 60-80 | | inter lift – | 1 | 1 | 1 | 1 | 1 | I | 313B, 410A | <u>+</u> |
| 28 ^d –120 ^h 28 ^d –120 ^h is 30–60 60–80 | | | ı | 1 | 1 | 1 | I | 1 | 313A, 410A, 415B,D, 615A | <u>+</u> |
| 128 ⁴ –120 ^h 15 30–60 60–80 | | 1 | J | 1 | 1 | 1 | 1 | I | 313A, 410A, 415B,D, | 1+0, 2+0, 2+1, |
| 120 ^h 120 ^h 120 120 120 120 120 120 120 120 120 120 | | | | | | | | | 412A, 615A, Leach 1,2, Styro 2,5,7 | <u>+</u> |
| is 30-60 8-09 19-08 | | early May - | | 1 | 1 | 1 | 1 | I | 412A | 2+0, P+I |
| 30-09 90-09 90-80 | | | | | | | | | | |
| 08-09 | | 1 | 1 | | | | 1 | 2+2 | ; | : |
| 08-09 | | 1 | | I | I | 1 | ı | I | Styro 2,5 | <u> </u> |
| • | | • | | | | - | 1 | I | Styro 2,5 | 0+1 |
| 7 | | • | 1 | 1 | 0.3 | 8/ | Leaf mold | 1 | | 1 |
| var. arizonica 30°–80° Mid-Mar–mid-Apr — — — | | | | | 1 | | | | Styro 2,5 | 1+0, 2+0 |

| Table 10—∕ | A <i>bie</i> s, fir: nur | Table 10—Abies, fir: nursery practices (Continued) | | | | | | | | |
|------------------|-----------------------------------|--|------------------|-----------|---------------------|----------------------|--------------------|--------------------|--------------------------------|--------------------|
| | | | | | Bareroot production | oduction | | | Container production | uo |
| | Stratification | | Seedling density | ensity | Sowing depth | epth | | Stock | Container | Stock |
| Species | time (days) | Sowing season | /m ² | /ttz | æ | _ <u>.</u> = | Mulch ^a | type | type ^b | type |
| A. Iasiocarpa | 30 ^d –120 | Early Jan (I+0) for fall/winter lift | 1 | 1 | 1 | ı | I | ı | 313B, 410A | 0+1 |
| var. lasiocarpa | 30 ^d –120 | Jan-to early Feb (1+0) | I | I | Ι | I | I | I | 313B, 410A, 415B,D, 615A | 0+1 |
| | | Jan–Mar | 1 | I | I | ı | I | I | 313A,B, 410A, PCT410, | 1+0, 2+0, 2+1, P+1 |
| | 30 ^d –120 | Early Mar–late May (2+0) | I | I | I | I | I | 1 | 410A, 412A, 415B,D,415B, 615A | I+0, 2+0, 2+1, P+1 |
| | 30 ^d –120 | (incl outdoors) | | | | | | | | |
| A. magnifica | 30–42 ^f | Mid-Mar-early May | 215-430 | 20-40 | 0.5-1.5 | 0.5-1.5 1/4-1/2 None | None | 1+0, 2+0, 2+2 | 1 | 1 |
| var. magnifica | | | (330/row) | (100/row) | | | | <u>_</u> | | |
| | 30 ^d -60 ^h | Jan | 1 | 1 | I | 1 | 1 | ı | 415B,D, 615A | 0+1 |
| | 1 | Late Mar–early Apr | 1 | 1 | Ι | 1 | 1 | 1 | Styro 2,5,7 | I+0, 2+0, P+I |
| A. nordmanniana | 0 | Fall | 220-540 | 20-50 | ₂ c | 3/4c | Pine needles, none | ı | 1 | 1 |
| | 50-70 ^f | Spring | 540 | 20 | 1–2.5 | 3/8-1 | Peat moss | 3+0 | 1 | I |
| | 14 ^d -80 ^h | Mid-Mar-mid-Apr | I | I | I | I | I | I | Styro 2,5,7 | 1+0, 2+0 |
| A. pindrow | 30 _q –80 | Mid-Mar-mid-Apr | 1 | I | 1 | ۱, | 1 | 1 | Styro 2,5 | 0+1 |
| A. procera | 0 | Fall | 220-540 | 2050 | ₂ c | 3/4° | Pine needles, none | 1+0, 2+0, 3+0 | | ı |
| | 01-42 ^f | Spring | 320-430 | 30-40 | 0.5-1.5 | 1/4-1/2 | None | 2+0, 3+0, 2+0 | 1 | I |
| | 28 ^d –120 ^h | Early Mar—early May | 220–380 | 20–35 | 0.5-1.5 | 1/4-1/2 | None | 2+0, 3+0, 2+0 | 1 | 1 |
| | 28 ^d –120 ^h | Early Jan (1+0) for fall/winter lift | 1 | I | 1 | · · | 1 | 1 | 313B, 410A | <u>0+</u> |
| | 28 ^d –120 ^h | Jan-early Feb (1+0) | I | I | I | 1 | I | I | 313B, 410A, 415B,D, 615A | 0+1 |
| | 28 ^d –120 ^h | Feb-Apr | 1 | I | 1 | 1 | 1 | 1 | 313B, 415B,D, 410A, | 1+0, 2+0, 2+1, |
| | | | | | | | | | 615A, Styro 2,5, Leach 1,2 | _ |
| | 28 ^d –120 ^h | Early Mar (greenhouse) | I | I | I | I | I | I | 313A | 2+0, P+1 |
| | 28 ^d –120 ^h | Apr-early May (2+0) (incl outdoors) | 1 | I | I | I | 1 | 1 | 415B,D, 412A | 2+0 |
| A. sachalinensis | 30-60 ^k | Spring | 1 | 1 | 1 | 1. | 1 | 2+2 | 1 | 1 |
| A. x shastensis | 0j <u>-4</u> 2f | Spring | 220-430 | 20-40 | - - - | $^{3/8-1/2}$ None | None | 1+0, 2+0, 2+1, 3+0 | I | ı |
| | 30 ^d -45 ^h | Late Feb–Apr | 1 | 1 | I | 1 | 1 | 1 | 410A, 412A, Styro 5, Leach 1,2 | I+0, 2+0, P+I |

Sources: Adkins (1984), Adkins and others (1984), AoSA (1998), Asakawa (1968), Barron (1930), Bongio (1997), Bouvarel and Lemoine (1958), Curtis (1997), Fenimore (1997), Fenimore (1997), Fenimore (1997), Heir (1967), Heir (196

- Stratified in wet vermiculite, wet sand, or 1.5- to 2-day running-water soak and naked stratification.

 - Used overwinter on first-year seedlings. Some free moisture left in plastic bag for long stratification.

 - Light may be beneficial to germination. When not stratified, soaked 2 days before sowing

extensive fungal and bacterial molding common to more-slowly-germinating unstratified seeds (Edwards 1969). In noble fir, an increasing response to stratification as the seeds matured suggested that dormancy increased also, and that dormancy and maturity are interrelated (Edwards 1969). Whereas much of the variability in dormancy among seed-lots may be attributable to seed origin, crop year, and time of collection, it may also be due to methods of cone processing, seed cleaning, and seed storage (Franklin 1974b; Wang 1960).

Laboratory and nursery stratification is often performed by refrigerating previously hydrated seeds in plastic bags or other containers—the "naked stratification" method (Allen and Bientjes 1954) favored in many nurseries for its ease of seed handling. More traditionally, dry seeds (at storage moisture contents) are placed on a moist medium (filter paper, vermiculite, or wet sand) and refrigerated. The moist filter paper method produced higher germination in noble fir because it was believed that the preliminary water soak that is the first step in the naked stratification procedure damaged the seeds by too-rapid tissue hydration, a phenomenon well-documented in legumes (Jones and others 1991). Soaking temperature in this noble fir study was 4 °C. However, no direct evidence for the damage, particularly its location, was provided. It is unlikely that any damage occurred in the tissues of the embryo. When noble fir seeds were soaked in water at 25 °C, after 48 hours most of the water was still in the seedcoat: the outer region of the megagametophyte had become moist, but the embryo was still dry (Edwards 1969). It was found that noble fir embryos require hydration of between 48 and 72 hours, even at room temperature, before they absorb enough moisture to be safely excised (Edwards 1969). Furthermore, when dry noble fir seeds are placed on a moist medium and refrigerated, they absorb water slowly during the entire chilling period and achieve a higher moisture content than seeds soaked in water at room temperature for the same length of time (Edwards 1971). Thus, in the above comparison, the moisture content of soaked seeds averaged 36%, whereas that of seeds chilled on moist filter papr averaged 43% (Jones and others 1991). This difference, small as it may appear, may have been significant due to the moisture content in soaked seeds possibly being less than adequate for optimal stratification to occur. In the development of the stratification/redry method (see below), it was found that if fir seeds were initially hydrated only to 35% moisture content (the same moisture content achieved after redrying), subsequent stratification was far less effective (Edwards 1986). If noble fir seeds are sensitive to imbibitional damage as claimed (Jones and others 1991), then the stratification/redry method-which involves a preliminary soak at

room temperature—must repair such damage since germination is greatly increased. However, no evidence for this repair, or the initial imbibitional-damage phenomenon, has been documented.

In any event, crop year, seed source, seed vigor (as distinct from seed quality), as well as chilling method and germination temperature played roles in the response of different seedlots of Pacific silver fir to stratification (Leadem 1986). Stratification response of Nordmann fir was also believed to be strongly seedlot dependent (Poulsen 1996). For balsam fir seeds, prolonged soaking in cold water containing a fungicide was deleterious (Kozlowski 1960), but changing the water weekly produced germination similar to that after stratification (Rudolf 1950). Best results with Manchurian fir occurred when soaked seeds were stored in snow for 1 to 2 months (Pavlenko 1972).

Stratification temperature range is often specified as 1 to 5 °C (Franklin 1974b), although testing laboratories typically use a narrower window of 3 to 5 °C. Stratifying grand and subalpine fir seeds at 2 °C was optimal (compared to -2, 5, and 7 °C), especially during extended chilling (Edwards 1982a). Fir seeds will germinate during stratification if left for a sufficient length of time (Allen 1960; Edwards 1969; Blazich and Hinseley 1984; Roe 1948b; Vabre-Durrieu 1956). Such observations reinforce the idea that stratification is incipient germination. In this regard, it should be remembered that late-dispersed seeds of numerous high-elevation firs (plus some other conifers) germinate in snow banks (Anon. 1951; Franklin and Krueger 1968; Gordon 1970; Hetherington 1965; Irmak 1961; Roe 1946; Stein 1951). Snow absorbs 99% of the infra-red (IR) radiation from sunlight, and dark-colored seeds embedded in snow may reach several degrees above freezing by absorbing these IR rays. However, these germinants seldom establish as seedlings when the snow melts (Gordon 1970; Stein 1951).

Despite the fact that lower than normal levels of seed moisture were known to benefit extended treatments of hybrid fir seeds (Wright 1950), fir seed research continued to focus on stratification temperature and duration and not on moisture level during treatment. Since the 1980s it has been demonstrated conclusively that seeds of Pacific silver, grand, subalpine, and noble firs stratified at 2 to 5 °C in plastic bags for 4 weeks (moisture content 45% or higher), then air-dried to moisture contents between 25 and 35%, can be returned to the same refrigerator for (a) another 12 months (at 25%) without significant decreases in subsequent germination or (b) a further 3 to 6 months (at 35%) with greatly enhanced germination rate and germination capacity (Edwards 1980b, 1981, 1982a,b, &c, 1986b, 1997; Leadem 1986, 1988b, 1989; Tanaka and Edwards 1986). When air-

dried to 35% and refrigerated for a further 3 months, all viable grand fir seeds germinated within 2 weeks (Edwards 1980b). This is the result of achieving a synchronicity in germination achieved by the reduced moisture content that places the embryos under a moisture stress. This stress prevents less-dormant seeds in the mixture from germinating, while allowing more-dormant seeds to achieve a ready-to-germinate state when the extended chilling ends. Subsequently, sowing the seeds on a non-moisture-limiting medium permits all the viable seeds to germinate at the same time (Edwards 1981, 1982b, 1986b). In addition, the reduced moisture content "protects" the energy supplies of the megagametophyte from being respired as rapidly as in seeds undergoing traditional stratification at high moisture content (Leadem 1993).

This process, which has become known as the stratification-redry method, differs from traditional stratification as shown diagrammatically in figure 18. During routine stratification (upper), seeds are soaked for 24 to 48 hours at room temperature, drained, chilled at 2 °C for 4 to 8 weeks in their "fully imbibed" state (moisture content around 45% or higher) until they are sown in the nursery. In the new process (lower), seeds are soaked for 24 to 48 hours at room temperature, drained, and chilled for 4 weeks while fullyimbibed (as in the old method). Then, the stratified seeds are removed from the refrigerator and air-dried to 30 to 35% moisture content. Next, they were returned to the refrigerator for an additional 1 to 3 months of chilling for the most rapid and complete germination. Alternatively, when dried to 25% moisture content and returned to the refrigerator, they can be kept for up to an additional 12 months until they are sown. The procedure has been described in detail (Edwards 1982b, c, 1986, 1997) and is now used operationally in British Columbia (Leadem and others 1990). An almost identical procedure has been described for Nordmann fir seeds (Jensen 1997; Poulsen 1996), and control of moisture level during stratification has been recommended for Guatemalan fir (Donahue and others 1985).

As described above, seeds air-dried to 25% moisture content can be "stored" in the refrigerator for up to a year without losing the beneficial effect of the initial stratification, that is, they remain in a ready-to-germinate state. Stratified seeds of noble and Pacific silver firs have been dried to 5 to 9% moisture content and stored for 1 year, after which they germinated significantly better than the original controls (Hall and Olson 1986). For the seedling grower, these methods allow stratification to begin well in advance of nursery sowing date and/or make the sowing date more flexible (Edwards 1980b, 1981, 1982a, 1986b). Two additional beneficial effects of redrying (to either 35 or 25%) observed in the laboratory were that fungal and bacterial

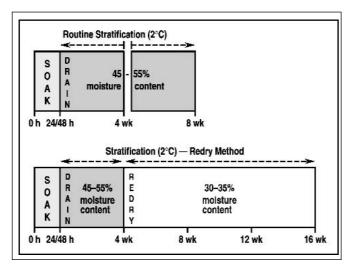
molding of seeds was greatly reduced and that emerging radicles were more positively geotropic than in germinants from routinely stratified seeds. This latter is important in that germination in firs is epigeal (figure 19) and a vigorous healthy radicle is essential for successful seedling establishment.

There is little reported evidence of the use of gibberellins increasing fir seed germination, but a combination of stratification for 40 to 60 days and treatment with 200 ppm GA_3 worked well for Guatemalan fir seeds (Salazar 1991). Use of gibberellin GA_{4+7} improved dark-germination of Fraser fir at 30/20 °C over a 42-day test but was ineffective (light or dark) at 20/15 °C unless the seeds were first hydrated for 20 hours (Henry and Blazich 1988). The beneficial effect of an auxin has been reported in Sakhalin fir (Yoshida 1960).

Germination tests. Stratification treatments for 10 fir species regarded as consistently dormant are prescribed in seed testing rules (AOSA 1998; Edwards 1987; ISTA 1993), whereas double (paired) tests (with and without stratification) are recommended for 8 other species in which dormancy varies among seedlots. West Himalayan fir might be added to the list of species requiring double tests (Khattak and Ahmad 1980), but Korean fir is consistently dormant (Jakimova 1965). The officially prescribed stratification period for all fir species is either 21 or 28 days, the longer period being favored by the AOSA rules for 6 species.

Alternating temperatures of 30 °C with light for 8 hours and 20 °C for 16 hours without light are standard for most fir species, with 3 notable exceptions. For Pacific silver fir, the current AOSA prescription is for 25 °C (light) for 8 hours and 15 °C (dark) for 16 hours. However, seeds of this species germinate more slowly but more completely at 15 °C (light) for 8 hours and 10 °C (dark) for 16 hours (Leadem 1986). Similarly, subalpine fir seeds stratified for 8 weeks germinate well under a 25/15 °C regime (Hansen and Leivsson 1990; Leadem 1989), whereas Fraser fir seeds stratified for 12 weeks germinate well at 20 °C for 8 hours with light for 1 hour (only) during the latter part of this warm period, followed by 10 °C (dark). If stratified for 8 weeks only, Fraser fir seeds should be tested at the standard 8/16 hours 30/20 °C, with a 1-hour light treatment during the higher temperature (Adkins 1984; Adkins and others 1984; Henry and Blazich 1990). The involvement of phytochrome has been demonstrated in the germination responses of Fraser fir (Henry and Blazich 1990) and is suspected in several other firs (Li and others 1994; Nagao and Asakawa 1963; Messeri and Salvi 1964), making it essential to use fluorescent-only lighting for laboratory tests (Asakawa 1959; Blazich and Hinseley 1984; Nagao and Asakawa 1963).

Figure 18—Abies, fir: schematic comparison between traditional stratification (**upper**) and the newer stratification—redry method (**lower**).



The germination substrate is usually kept at its maximum moisture-holding capacity so the test samples are not under any moisture stress but without excess free water present. Full germination of Pacific silver and grand fir seeds was unaffected unless the medium was moistened to below 40% of maximum holding capacity (Edwards unpublished data). However, completeness of germination, and germination rate of west Himalayan fir seeds was highly sensitive to moistening the filter paper with PEG (polyethylene glycol) solution (Singh and others 1986). Many laboratories use a paper/blotter substrate as this allows easy evaluation of the radicles (figure 20), but porous mineral substrates such as perlite, vermiculite, and Sponge Rok[®] may be employed also. Tests conducted according to standard laboratory prescriptions usually terminate after 21 or 28 days, although those on unstratified seeds may continue for 35 or 42 days. As a means of predicting operational sowing requirements in nurseries, some agencies test stratified true fir seeds in fumigated soils at temperatures of around 24 °C during the day and 18 °C at night (Johnson 1984).

By the time newly harvested fir seeds have been processed, there is often insufficient time to complete standard germination tests that require a minimum of 3 weeks for completion, and more than twice this duration if the seeds must be stratified, before they are required for sowing the following spring. To provide more rapid estimates of seed quality, several so-called quick tests have been developed. The simplest is the cutting test, but it is also the least reliable because it fails to detect seeds damaged during handling and processing or that have died during storage.


The cutting test invariably overestimates seed quality in grand (Rohmeder 1960b) and European silver fir seeds (Enescu 1968; Ducci and Paci 1986).

Where equipment is available, x-radiography quickly determines percentages of filled seeds of several fir species (Edwards 1982a,b&c; Speers 1967) and provides indirect indications of seed viability (Allison 1980) that are more accurate in fresh than in stored seeds of white fir (Eden 1965). When barium chloride was used as an contrast agent, x-radiography tended to over-estimate the viability of poorquality seeds and under-estimate that of high-quality seeds of Siberian fir (Scerbakova 1964). When chloroform was used as the contrast agent, there was fairly good agreement with standard tests for seedlots of Pacific silver fir below 30% germination, but in general the germination capacity was over-estimated (Edwards 1982a; Leadem 1984).

Hydrogen peroxide has been used *in lieu* of stratification to stimulate germination in subalpine (Shearer and Tackle 1960), European silver (Simak 1970), and grand firs (Gyimah 1977), but not in Pacific silver fir (Edwards 1982a; Edwards and Sutherland 1979). For a rapid viability test, hydrogen peroxide gives results in 5 to 9 days with viable seeds producing visible radicles. The results correlate well with the standard germination test for noble, grand, and white fir lots between 24 and 64% germination (Ching and Parker 1958), but the method under-estimates germination capacity in lots below 30% (Edwards 1982a; Leadem 1984). As with other rapid viability assessments, the hydrogen peroxide test does not provide any information about the speed of germination, or the requirement for stratification (Johnson 1984).

Official prescriptions for tetrazolium chloride (TZ) staining tests of fir have been developed (AOSA 1998; Buszewicz and Holmes 1957; ISTA 1993; Knierim and Leist

Figure 19—Abies amabilis, Pacific silver fir: germinant and seedling development at 3, 5, and 7 days after germination.



1988). Tetrazolium test results often correlate with seedling emergence experienced in nursery sowings (Franklin 1974b). Tetrazolium agreement with standard germination tests can vary among lots of many species (Ducci and Paci 1986; Flemion and Poole 1948; Leadem 1984; Rohmeder 1960b), and a "best estimate" of 2 methods (for example, hydrogen peroxide and TZ) has been proposed for rapid tests (Edwards 1982a). An excised embryo method that requires about 1 week for assessment of European silver fir has been described (Nyholm 1956), but no official prescriptions for fir have been developed. Although "quick tests" may be completed in a matter of hours, or days, compared to weeks required for standard germination tests, not only do they over-estimate (Franklin 1974b; Rohmeder 1960b; Stein 1967) or underestimate (Edwards 1982a; Leadem 1984) viability of fir seeds, they are more time (and labor) consuming, and a single skilled analyst can complete fewer quick tests per month than standard germination tests. They also require a high degree of skill and experience to perform them consistently and well. Their technology was described as unreliable for firs (Edwards 1982a), and it remains so.

Although a number of vigor tests have been devised for agricultural and vegetable seeds (AOSA 1983; ISTA 1995), no tests have been adapted, or are widely used, for firs. However, it is known that stratification broadens the temperature range for optimal germination of Pacific silver (Davidson and others 1984) and grand firs (Wang 1960), and

Figure 20—Abies lasiocarpa, subalpine fir: stages in seed germination, from an ungerminated seed (lower left) to a 3-day-old germinant (upper right) (courtesy of D. Pigott).



that the stratification/redry method (described earlier) broadens the range even further (Davidson and others 1984). This temperature-range broadening is a sure sign of increased vigor (Grabe 1976). One distinction between seed vigor and seed germination can be seen in the effects of long-term seed storage, which causes a reduction in plant percentage in the nursery before it affects germination percentage (Giannini and Murazio 1972; Muller 1977, 1980). Seed vigor was related to germination rate, seed protein levels, and seed respiration, all of which were thought to have potential for development as quantifiable indices of this variable in subalpine fir (Leadem 1988a&b, 1989).

Nursery practice. Fir seedlings are grown as both bareroot and container stock. A 1997 survey found 20 nurseries growing almost 21 million seedlings of 16 (including 6 non-native) fir species for reforestation purposes. Several other exotic firs are grown, especially in the northeastern United States, for Christmas trees (Girardin 1997a&b). For bareroot sowing in the past, most Pacific Northwest and California nurseries stratified for 1 to 2 months (table 10) at 0 to 3 °C, and sowed between mid-April to mid-May (exceptionally as late as June), favoring a seedling density of 270 to 330 seedlings/m² (25 to 30/ft²) (Lavender 1979) (table 10). Bareroot sowing rates for Pacific silver, grand, subalpine, and noble firs in British Columbian nurseries usually were lower – 220 to 240/m² or 260 to 300/linear m of seed bed (20 to 23/ft² or 79 to 91/linear ft of seed bed)—to produce more open-grown plants (Arnott and Matthews 1982).

Although seeds of European silver, balsam, and Fraser firs normally may be fall-sown in bareroot beds without stratification (table 10) as are seeds of noble and white firs raised in European nurseries (Franklin 1974b)—spring-sowing of stratified seeds has been recommended for balsam (Roe 1948b), and European silver firs (Neubacher 1959; Paiero and Piussi 1964; Vlase and Iesan 1959). Fall-sowing of freshly collected fir seeds may not be possible because seed processing is incomplete, so sowing the following spring provides the earliest opportunity. Spring-sowing of stratified seeds is the traditional standard for most western North American species (table 10), which minimizes losses from birds, rodents, and adverse weather (Languist 1946). Merely soaking grand fir seeds can be beneficial (Hofman 1966). Sowing unstratified seeds of grand and noble firs in January to March or stratified seeds in April gave satisfactory results in the United Kingdom (Faulkner and Aldhous 1959). Most bareroot nurseries use a seedling caliper between 2.5 and 5 mm (metric measure only) for culling purposes.

Fir seedling production in Canadian nurseries is now entirely from container systems (figure 21), a method widely used in the United States also. In container nurseries, sowing usually occurs in the spring, as early as January or as late as June (for stock being grown for 11/2 seasons) (table 10). Nearly all container-grown firs are started in greenhouses to provide warm temperatures for germination and early growth and then moved to cooler shadehouses during the hotter part of the summer; alternatively, the greenhouse covers (or sides) may be removed. January-sown seedlings maybe ready for mid-October planting, but more optimal dormancy and frost-hardiness is achieved by delaying planting until mid-November. However, high-elevation sites then may be inaccessible, so cold storage is required to keep stock dormant until spring planting. If noble fir seedlings are to be fall-planted, it is important to switch to cool conditions by mid-summer to achieve adequate cold-hardiness (Owston and Kozlowski 1981). Although stock quality varies widely according to planting site requirements, 1+0 seedlings 7.5 to 10 cm tall with 2.5-mm caliper are acceptable provided the root plugs remain intact on extraction from the containers (Owston 1979).

Many container nurseries stratify fir seeds by soaking them in cold water, then draining them and placing them in large plastic bags. Water temperature is normally uncontrolled and is ambient for the local supply. Seeds to water ratio (by volume) should be at least 1:3. Running water soaks, or water changes during longer soaking periods, are quite common and are used especially to help clean seeds of pathogens (Campbell and Landis 1990). One nursery follows the initial soak with a brief dip in 1% hydrogen peroxide to control fungal infections, but the efficacy of this has not been verified. After draining, no more than 2 to 2.5 kg (5 lb) of seeds are placed in plastic bags that are either loosely tied (Jones and others 1991) or have a breather tube inserted (before the tops of the bags are tied) to ensure gas exchange with the outside air (Johnson 1984). Hanging the bags from a bar in the chilling facility assures that free water will continue to drain to the bottom, and several pin pricks in the bag will allow any excess moisture to drain away. At least once weekly (several times being preferred by some operators) the seeds are rolled within the bags to bring those from the center or bottom of the mass near the top. This provides maximum exposure to the air and ensures that moisture remains evenly distributed and all seeds achieve the chilling temperature. Water is added if the seeds appear to be drying. Several nurseries now use the stratification/redry method (see the section entitled Pregermination Treatments), or a variation thereof, for improving germination in 12

species (table 10). Not every user succeeds with this technique, possibly due to differences in seedlot dormancy, because—as with routine stratification—the stratification/redry method has a greater effect on more-dormant fir seeds, less-dormant lots not benefiting as well.

Container seedlings of grand and noble firs grow quickly and evenly, so that 10- to 15-cm-tall plants can be obtained about 20 weeks after sowing without using extended photoperiods. By artificially increasing daylengths to 18 hours, similarly sized Pacific silver fir seedlings (figure 21) can be produced, but subalpine fir plants generally set bud early and achieve no more than 6 cm of height (Arnott and Matthews 1982; Gates 1994). When 5-month-old containergrown Fraser fir seedlings were naturally chilled outdoors through mid-November (fluctuating temperatures and natural photoperiods), then returned to a greenhouse, at 15 months they were taller than conventionally grown 3+1 and artificially chilled plants (Seiler and Kreh 1987).

Most containers are made of Styrofoam® blocks with cavities (Sjoberg 1974) or trays of individual plastic cells; cavity and cell volumes vary widely (table 10). In general, smaller containers are used for early sowing if the stock is to be transplanted. Later sowings use bigger containers to produce bigger plants, some of which may be transplanted also (table 10). The principles of container nursery technology are well established (Landis and others 1989, 1990a&b, 1992, 1995), and the concept is now widely accepted.

Herbicides are not used at most container nurseries, whereas bareroot facilities employ a range of chemicals; recommendations for some of these (and for damping-off control) have been published (Imai and others 1955; Roe 1948b; Sanftleben 1989; Sato 1962; Singh and Bhagat

Figure 21—Abies amabilis, Pacific silver fir: seeds germinating in a container nursery; wooden toothpicks (left-rear of cavities) were used to mark the progression of germination for a research trial (courtesy of C. L. Leadem).



1989). Pesticide use changes over time, so nursery operators should seek the advice of local extension agents for current recommendations.

In bareroot beds, irrigation control may be combined with wrenching, side pruning, and undercutting to assist in achieving seedling dormancy. Undercutting is often repeated, for example at 2-week intervals beginning in late July/early August for 1+0 bareroot stock. For 2+0 seedlings, a combination of sidepruning, wrenching, and undercutting before new growth gets underway (late February/early March), and at other times during the second growth season, is practiced. In contrast, irrigation control is seldom used to regulate the growth cycle in container nurseries because seedlings of many fir species are drought-intolerant. Some nurseries recommend a moist growing regime, as if growing spruce stock, whereas others may reduce irrigation late in the growing season when target heights are assured. Induction of seedling dormancy and better height control are achieved by the use of black-out control (short photoperiods) in several nurseries. Black-out followed by a 4-week rest period and then 1 to several weeks of 23-hour photoperiods may give a slight increase in height growth. Several cycles of black-out and extended photoperiod can induce multiple flushes in 1+0 seedlings of Pacific silver and subalpine firs to ensure that they reach target height as 2+0 crops. However, the second year reflush (in late March as the greenhouse temperature is raised) is sensitive to molding because the emerging new foliage tends to collect a large drop of water.

Extended photoperiods (16- to 23-hour days) during the accelerated growth phase, beginning 4 weeks after sowing for early-sown stock and continuing almost the entire season, are used in many container facilities. Except where high sunlight is encountered, shading usually is not employed. Greenhouse roofs may be removed during the summer to increase light levels and improve cooling. Shading bareroot seedbeds for 2 months after germination and hoeing or hand pulling to control weeds is advised for European silver fir (Vlase and Iesan 1959), but open beds receiving full light are best for noble fir (Schwenke 1956, 1961).

Lifting dates for 1+0 container stock vary from August for "hot" (that is, immediate) planting or transplanting, to mid-November/December for planting the following spring. Depending on weather conditions (such as snowmelt), lifting from bareroot beds may extend from December through March.

Fir seedlings are shippable as 1+0 plugs (85% of total container production), 2+0 plugs, and P+1 (transplanted from containers to outside beds); in addition, some container transplants may be shipped as P+2, P+3, or even older stock (table 10) depending on the species and customer requirements. Plug stock may be transplanted both spring and fall (August), fall transplantation giving larger seedlings but at the risk of damage during the first winter. Bareroot 2+1 seedlings are reported to perform better when transplanted in the fall.

Shippable heights for container seedlings vary between 13 cm (5 in) for 1+0, and 15 cm (6 in) to 26+ cm (10+ in) in 2+0. Transplants from containers may be between 20 cm (8 in) to 46 cm (18 in), averaging 30 to 36 cm (12 to 14 in). Root caliper generally varies from 2.5 to 3.5 mm for 1+0 stock of all fir species and up to 6 mm for 2+0. Sizes of shippable bareroot stock are not well defined, depending largely on contract requirements.

To overwinter stock in bareroot beds, some nurseries find mulches such as peat moss, pine needles, sawdust, and straw beneficial, especially during the first winter (table 10). Protection of 1+0 seedlings can be accomplished also by sowing seeds between rows of transplants (Anon. 1977). Germination and seedling survival of west Himalayan fir was improved by sowing the seeds 15 to 20 mm ($^{1}/_{2}$ to $^{3}/_{4}$ in) deep (Singh and Singh 1984), then covering the beds with 10 to 15 cm (4 to 6 in) of humus (Singh and Singh 1990); other aspects of nursery culture of this species have been reviewed (Sharma and others 1987).

Vegetative propagation of Fraser fir, which is easy to graft and air-layer and readily produces roots on stem cuttings, is transforming the production of this species for the all-important (4 to 5 million trees annually) eastern North America Christmas tree market (Blazich and Hinesley 1994, 1995). A genetically improved balsam fir Christmas tree, with increased foliage density and higher frost resistance, has been field tested (Girardin 1997b).

Micropropagation techniques have been applied to selected firs, and regeneration of somatic embryos using seed explants of European silver fir (Gebhart 1990; Hartmann and others 1992), and Pacific silver fir (Kulchetscki and others 1995) have been obtained. However, the problems encountered with Fraser and balsam firs make cloning of these 2 species by micropropagation a future development (Blazich and Hinesley 1994).

References

Abbott HG. 1962. Tree seed preferences of mice and voles in the Northeast. Journal of Forestry 60: 97-99.

Abbott HG, Hart AC. 1960. Mice and voles prefer spruce seeds. Sta. Pap. 153. Upper Darby, PA: USDA Forest Service, Northeastern Forest Experiment Station, 12 p.

Adkins CR. 1984. Role of stratification, temperature and light in Fraser fir seed germination. Combined Proceedings of the International

Plant Propagators' Society 33: 504–515. Adkins CR, Hinesley LE, Blazich FA. 1984. Role of stratification, temperature, and light in Fraser fir germination. Canadian Journal of Forest Research 14: 88–93.

Agee JK. 1982. True fir management for wilderness, water, recreation and wildlife values. In: Oliver CD, Kenady RM, eds. Proceedings, Symposium on Biology and Management of True Fir in the Pacific Northwest; 1981; Seattle/Tacoma, WA. Contrib. 45. Seattle: University of Washington, Institute of Forest Resources: 227–237.

Aguirre-Planter E, Furnier GR, Eguiarte LE. 2000. Low levels of gevariation within and high levels of genetic differentiation among populations of species of Abies from southern Mexico and Low levels of genetic

Guatemala. American Journal of Botany 87: 362–371.

Ahlgren CE. 1957. Phenological observations of nineteen native tree species in northeastern Minnesota. Ecology 38: 622–628.

Alexander RR, Shearer RC, Shepperd WD. 1990. Abies lasiocarpa (Hook.) Nutt., subalpine fir. lin: Burns RM, Honkala BA, tech. coords. Silvics of North America. Volume 1, Conifers. Agric. Handbk. 654.

Washington, DC: USDA Forest Service: 60–70.

Allen GS. 1957. Storage behavior of conifer seeds in sealed containers held at 0° F., 32° F., and room temperature. Journal of Forestry 55: 278-28 I

Allen GS. 1958. Factors affecting the viability and germination behavior of coniferous seed: 3. Commercial processing and treatments similar to processing *Pseudotsuga menziesii* (Mirb.) Franco, and other species. Forestry Chronicle 34: 283–298.

Allen GS. 1960. Factors affecting the viability and germination behaviour of coniferous seed. Part 4. Stratification period and incubation temperature, Pseudotsuga menziesii (Mirb.) Franco. Forestry Chronicle 36: 18-29.

Allen GS, Bientjes W. 1954. Studies on coniferous tree seed at the University of British Columbia. Forestry Chronicle 30: 183–196.

Allison CJ. 1980. X-ray determination of horticultural seed quality.

Combined Proceedings of the International Plant Propagators'

Society 30: 78–89.

Anderson RL 1985. Checklist of micro-organisms associated with tree

Anderson RL. 1985. Checklist of micro-organisms associated with tree seeds in the world, 1985. Gen. Tech. Rep. SE-39. Asheville, NC: USDA Forest Service, Southeastern, Forest Experiment Station. 34 p.
Androic M. 1960. A. fundella—a pest of Abies alba needles—the cause of dieback of A. alba in Gorski Kotar. Sumarski List 84: 203–215.
Androic M. 1976. Population dynamics of Argyresthia fundella and their effects on Croatian fir stands. Proceedings, IUFRO Division II, Forest Plants and Forest Protection. 16th IUFRO World Congress, Oslo, Nonway: 362–466 Norway: 362–466. Annila E. 1982. Diapause and population fluctuations in *Megastigmus*

specularis Walley and Megastigmus spermotrophus Wachtl. (Hymenoptera, Torymidae). Annales Entomologici Fennici 48: 33–36. Anonymous. 1950a. Effective pollination distances. Ann. Rep. 1949.

Upper Darby, PA: USDA Forest Service, Northeastern Forest Experiment Station: 12–13. onymous. 1950b. Silvicultural studies: Report of the Forest Service

Anonymous. 1950b. 1949. Victoria: British Columbia Department of Lands and Forests: 25-28.

Anonymous. 1951. Natural regeneration [seed fall studies]. Ann. Rep. 1950. Portland, OR: USDA Forest Service, Pacific Northwest Forest and Range Experiment Station: 13.

Anonymous. 1969. Record of the First Session of the FAO Panel of

Experts on Forest Gene Resources, 1968. Rome: FAO: 21-25.

Anonymous. 1970. Cone harvesting by mechanical shaker, report on Forest Research 1969/1970, Forestry Commission. London: Her Majesty's Stationery Office: 112–113.

Sowing between rows in the nursery. Allgemeine Anonymous. 1977. Forstzeitschrift 32: 39.

Forstzeitschrift 32: 39.

Anonymous. 1986. Databook on endangered tree and shrub species and provenances. For Pap. 77. Rome: FAO. 524 p.

Anonymous 1998. Abies guatemalensis Rehder: Nota técnica sobre manejo de semillas forestales #55. Costa Rica: Centro Agronómico Tropical de Investigación y Enseñanza (CATIE). 2 p.

AOSA [Association of Official Seed Analysts]. 1983. Seed vigor testing handbook. Contrib. 23 to the Handbook on seed testing. Lincoln, NE: Association of Official Seed Analysts. 93 p.

AOSA [Association of Official Seed Analysts]. 1998. Rules for testing seeds (revised 1998). Lincoln, NF: Association of Official Seed Analysts].

seeds (revised 1998). Lincoln, NE: Association of Official Seed Analysts. 123 p.

Arbez M. 1967. Abies nordmanniana (Spach), Abies bornmuelleriana Mattfeld. [First results of a provenance trial in the nursery]. Annales des Sciences Forestiere 24: 121-156.

Arbez M. 1969a. Abies nordmanniana in northern Turkey. Revue Forestiere Française 21: 189-95.

Arbez M. 1969b. Réparation, écologie et variabilité des sapins de Turquie du nord: Abies nordmanniana (Spach), Abies bornmuelleriana Mattfeld, Abies equi-trojani Ascherson et Sinténis. Annales des Sciences Forestiere 26: 257-284.

Arena M. 1959a. The ecological characters of the juvenile vegetative organs of A. nebrodensis deduced from their structure. Atti dell'Accademia Nazionale dei Lincei, Roma (ser. 8) 26: 252–258.

Arena M. 1959b. The biological behaviour of A. nebrodensis. Nuovo

Giornale Botanico Italiano (n.s.) 66: 451-456.

and M. 1960. The germinative capacity of the seed, and the survival of seedlings, of *A. nebrodensis*. Italia Forestale e Montana 15: 247–50. Arena M. 1960.

Arista M, Talavera S. 1994a. Pollen dispersal capacity and pollen viability of *Abies pinsapo* Boiss. Silvae Genetica 43: 155–158.

Arista M, Talavera S. 1994b. Phenology and anatomy of the reproductive phase of *Abies pinsapo* Boiss. (Pinaceae). Botanical Journal of the

Linnean Society 116: 223–234.

Arista M, Talavera S. 1995. Cone production and cone crop pattern in

Abies pinsapo Boiss. Anales del Jardin Botanico de Madrid 53: 5–12. Arista M, Talavera S, Herrera J. 1992. Viability and germination of the seeds of Abies pinsapo Boiss. Acta Botanica Malacitana 17: 223–228. Arno SF, Hammerly RP. 1977. Northwest trees. Seattle, WA: The Mountaineers. 222 p.
Arnold RJ, Jett JB, Allen HL. 1992. Identification of nutritional influences

on cone production in Fraser fir Soil Science Society of America Journal 56: 586–591.

Arnott JT, Matthews RG. 1982. Nursery production of true firs in British Columbia. In: Oliver CD, Kenady RM, eds. Proceedings, Symposium on Biology and Management of True Fir in the Pacific Northwest; 1981; Seattle/Tacoma, WA. Contrib. 45. Seattle: University

of Washington, Institute of Forest Resources: 195–201. Arya SR, Bhagat S, Singh V, Singh O. 1994. Seed fertility in relation to tree size of Abies pindrow and Picea smithiana. Indian Forester 120(8):

677-681

Asakawa S. 1959. Germination behaviour of several coniferous seeds. Journal of the Japanese Forestry Society 41: 430–435.

Asakawa S. 1968. Some proposals to amend the International Rules

for Seed Testing, with special references to forest tree seeds. Proceedings, 15th International Seed Testing Congress. Reprint 101.

Atimetov MA. 1968. Fruiting of Abies sibirica and Picea schrenkiana in the Dzhungarian Alatau range [S. Kazakhstan]. Trudy Kazanskogo Sel'skokhozyaistvennogo Instituta 11: 211–218.

Aussenac G. 1966. Seed dispersal in Abies grandis. Revue Forestiere Française 18:431–434.

Bakuzis EV, Hansen HL. 1965. Balsam fir, Abies balsamea (Linnaeus) Miller: a monographic review. Minneapolis: University of Minnesota

Press. 445 p. Bang C. 1979. Various lopping methods and intensities for the

production of decoration greenery of *Abies procera*. Forstlige Forsøgsvaesen i Danmark 37: I–22.

Barbour MG, 1988. Californian upland forests and woodlands. In: Barbour MG, Billings WD, eds. North American terrestrial vegetation. Cambridge: Cambridge University Press: 131–164.

Baron FJ. 1969. Ten years of forest seed crops in California. Journal of Forestry 67: 490–492.
Barton LV. 1930. Hastening the germination of some coniferous seeds. American Journal of Botany 17: 88–115.

Barton LV. 1953. Seed storage and viability. Contributions of the Boyce Thompson Institute 17: 87–103.

Barton L.V. 1961. Seed preservation and longevity. London: Leonard

Hill Books. 216 p.
Bauer Z,Tichy J. 1960. Effect of *Parus ater* (L.) on silver fir in E. Slovakir, Sbornik Ceskoslovenske Akademie Zemedelskych ved (Lesnictvi) 6: Effect of Parus ater (L.) on silver fir in E. Slovakia.

Beck DE. 1990. Abies fraseri (Pursh) Poir., Fraser fir. In: Burns RM, Honkala BA, tech.coords. Silvics of North America. Volume 1, Conifers. Agric. Handbk. 654. Washington, DC: USDA Forest Service: 47-51.

Bennett E. 1966. Partial chemical composition of four species of

coniferous seeds. Forest Science 12: 316–318.
Benzie JW. 1960. Viability of balsam fir seed depends on age of tree.
Tech. Note 591. St. Paul: USDA Forest Service, Lake States Forest Experiment Station. 2 p.

Bergsten U. 1993. Removal of dead-filled seeds and invigoration of viable seeds: a review of a seed conditioning concept used on conifers in Sweden. In: Edwards DGW, comp. & ed. Dormancy and barriers to germination. Proceedings, Internatational Symposium, IUFRO Project Group P2.04-00 (Seed Problems); 1991; Victoria, BC.

Victoria, BC: Forestry Canada, Pacific Forestry Centre: 7–15.

Beskok TE. 1970. Seed maturation period in *Pinus brutia, Picea orientalis* and *Abies börnmulleriana*. Teknik Bülten 42. Ankara:

Ormancilik Arastirma Enstitüsü. 64 p. s HA. 1946. Staminate flowers and spruce budworm abundance. Bess HA. 1946. Bi-monthly Progress Report 2. [Ottawa, Dominion Department of Agriculture, Science Service, Division of Entomology. Forest Insect

Agriculture, Science Service, Division of Entomology. Forest Insect Investigations]: 3–4.

Blais JR. 1952. The relationship of the spruce budworm to the flowering condition of balsam fir. Canadian Journal of Zoology 30: 1–29.

Blazich FA, Hinesley LE. 1984. Low temperature germination of Fraser fir seed. Canadian Journal of Forest Research 14: 948–949.

Blazich FA, Hinesley LE. 1994. Propagation of Fraser fir. Journal of Environmental Horticulture 12: 112–117.

Blazich FA, Hinesley LE. 1995. Fraser fir. American Nurseryman 181(5): 54–58, 60–67.

Bloomberg WJ. 1969. Diseases of Douglas-fir seeds during cone storage. Forest Science 15: 176–181.

Boivin B. 1959. Abies balsamea (Linné) Miller et ses variations. Le Naturaliste Canadien 86: 219–223.

Naturaliste Canadien 86: 219–223.

Bongio D. 1997. Correspondence, Sept. 1997. Trinidad, CA: Louisiana-Pacific Corp., Western Division, Big Lagoon Woods. Bouvarel P, Lemoine M. 1958. Notes sur le reboisement: la conserva-

tion par le froid des graines de resineux. Revue Forestiere Francaise (Nancy) 10: 493–497.

Bradley L, Ebel BH. Summerville KO. 1981. Leptoglossus spp. observed on eastern whitepine and Fraser fir cones. Res. Note SE-310.

Asheville, NC: USDA Forest Service, Southeastern Forest Experiment Station. 3 p.
Bryant DG, Hudak J. 1968. Aphid impact on forest stands. Report of

the Newfoundland Forest Protection Association 1968: 60–61. Buchwald NF, Klinge AB, Toft K. 1961. *Ciboria rufo-fusca* on *Abies alba* and A. nordmanniana in Denmark. Friesia, Kobenhavn 6: 321-34.

Buszewicz G, Holmes GD. 1957. Seven years seed testing experience with the tetrazolium viability test for conifer seeds. Report on Forest Research 1956/1957, Forestry Commission. London: Her Majesty's Stationery Office: 142–51. Campbell SJ, Landis TD. 1990.

npbell SJ, Landis TD. 1990. Managing seedborne diseases in western forest nurseries. Tree Planters' Notes 41 (4): 3–7.

Camenzind WG. 1990. A guide to aerial cone collection equipment and techniques in British Columbia. Victoria: British Columbia Ministry of Forests. 30 p.

Canakcioglu H. 1969. Insect damage on cones and seeds of forest trees in Turkey. Istanbul Üniversitesi Orman Fakültesi Dergisi 19A: 2,

Carkin RE, Franklin JF, Booth J, Smith CE. 1978. Seeding habits of upper-slope tree species: 4. Seed flight of noble fir and Pacific silver fir. Res. Note PNW-312. Corvallis, OR: USDA Forest Service, Pacific Northwest Forest and Range Experiment Station. 10 p.

Carman RS. 1953. How tree seed is procured: the collecting, extracting, processing and storing of tree seed with particular reference to heredity and provenance. Pulp Paper Magazine of Canada 54: 100–107.

Carrillo A, Garcia AA, Perez MC. 1994. Influence of time and temperature on the composition of seed oil from 5 species of

commercial timber. Phyton (Buenos Aires) 56: 51–58. Carrillo SA, Patino VF, Talavera Al. 1980. Moisture content of stored seed of 7 Pinus species and Abies religiosa and its relation to

percentage germination. Ciencia Forestal 5: 39–48.

Cermak J. 1987. Monoterpene hydrocarbon contents of the resin from seeds of silver fir (Abies alba Mill.). Trees: Structure and Function 1:

Cermak J, Penka M. 1979. An attempt to estimate potential production of volatile terpenes from the logging by-products of silver fir (Abies alba Mill.). Planta Medica 36: 3, 252.

alba Mill). Planta Medica 36: 3, 252.
Chiasson LP. 1967. Interspecific hybridisation in Abies. In: Proceedings, 14th Northeastern Forest Tree Improvment Conference; 1966; Toronto, ON. Upper Darby, PA: USDA Forest Service, Northeastern Forest Experiment Station: 20–23.
Cheng WC, Fu KL. 1987. Flora Republicae Popularis Sinicae. Tomus 7: Gymnospermae. Beijing, China: Kexue Chubanshe [in Chinese; English version available as: Flora of China. Beijing: Science Press/St. Louis. Missouri Botanical Garden. Abies is found in Volume 4: 44 ff; also Missouri Botanical Garden. Abies is found in Volume 4: 44 ff; also

available at: http://hua.huh.harvard.edu].

Ching TM. 1960. Seed production from individual cones of grand fir (Abies grandis Lindl.). Journal of Forestry 58: 959–961.

Ching TM, Parker MC. 1958. Hydrogen peroxide for rapid viability tests of some coniferous tree seeds. Forest Science 4: 128–134.

Clarkson RB, Fairbrothers DE. 1970. A serological and electrophoretic inspectional content of content plants.

investigation of eastern North American Abies (Pinaceae). Taxon 19: 720–727.

Cooper SV, Neiman KE, Steele R, Roberts DW. 1987. Forest habitat types of northern Idaho: a second approximation. Gen. Tech. Rep. INT-236. Ogden, UT: USDA Forest Service, Intermountain Forest and Range Experiment Station. 135 p.

Cope EA [auth.], King BS [illus]. 1993. Native and cultivated conifers of northeastern North America: a guide. Ithaca, NY: Cornell University Press/London: Comstock Publishing Associates. 231 p.

Crawford PD, Oliver CD. 1990. Abies amabilis Dougl. ex Forbes., Pacific silver fir In: Burns RM. Honkala RA. tech. coords. Silvics of

Crawtord PD, Oliver CD. 1990. Abies amabilis Dougl. ex Forbes,
Pacific silver fir. In: Burns RM, Honkala BA, tech. coords. Silvics of
North America. Volume 1, Conifers. Agric. Handbk. 654.
Washington, DC: USDA Forest Service: 17–25.
Critchfield WB. 1988. Hybridization of the California firs. Forest
Science 34: 139–151.
Curtis K. 1997. Correspondence, Sept. 1997. Olympia: Washington
State Department of Natural Resources, Webster Forest Nursery.
Czernik Z. 1993. Studies of geometrical properties of silver fir seeds
Sylvan 137: 57–64.
Dallimore W. lackson AB 1967. A bandbook of Cariffe.

Studies of geometrical properties of silver fir seeds.

Dallimore W, Jackson AB. 1967. A handbook of Coniferae including Ginkgoaceae. 4th ed. [rev. by Harrison SG]. New York: St. Martin's Press: 107-175.

Dalskov F. 1960. Handling seed of Abies spp. Dansk Skovforenings Tidsskrift 45: 331–338.

Daniels JD. 1969. Variation and intergradation in the grand fir—white fir complex [PhD thesis]. Moscow, ID: University of Idaho. 235 p. Danielson HR, Grabe DF. 1973. Storage of noble fir seeds. Proceedings of the Association of Official Seed Analysts 63:

161-165.

Davidson R. 1993. Variation in germination parameters within and among populations of Pacific silver fir (Abies amabilis) on Vancouver Island. In: Edwards DGW, comp. & ed. Dormancy and barriers to germination. Proceedings, International Symposium, IUFRO Project Group P2.04-00 (Seed Problems); 1991; Victoria, BC. Victoria, BC: Forestry Canada, Pacific Forestry Centre: 23–30. Davidson RH, Edwards DGW, Sziklai O. 1984. Treatment and temperature effects on the germination of Pacific silver fir. Missoula, MT: Northwest Scientific Association Meeting 12 p.

MT: Northwest Scientific Association Meeting. 12 p.
Davidson RH, Edwards DGW, Sziklai O, El-Kassaby YA. 1996.

variation in germination parameters among populations of Pacific silver fir. Silvae Genetica 45: 165–171.

Dässler H-G, Zentsch W. 1959. Über die Keimungshemmende Wirkung von Bestandteilen des Tannenzapfenöls [Germination-inhibiting components of the oil from cilver fire const.] Pharmacian inhibiting components of the oil from silver fir cones]. Pharmazie (Berlin) 14: 111–112.

Debreczy Y, Racz I. 1995. New species and varieties of conifers from

Debreczy Y, Racz I. 1995. New species and varieties of conifers from Mexico. Phytologia 78: 217–243.

Diebel KE, Feret, PP. 1991. Isozyme variation within the Fraser fir (Abies fraseri (Pursh) Poir.) population on Mount Rogers, Virginia: lack of microgeographic differentiation. Silvae Genetica 40: 79–85.

Dietrichson J. 1971. Genetic variation in subalpine fir (Abies lasio-control (Hook). Night) Moddoleper for det Norske.

 Carpa (Hook.) Nutt.). Meddelelser fra det Norske Skogforsoeksvesen 29(1): 1–19.
 Dobbs RC, Edwards DGW, Konishi J, Wallinger D. 1976. Guideline to collecting cones of B.C. conifers. Joint Rep. 3. Victoria: British Columbia Forest Service/Canadian Forestry Service. 98 p. Doikov G. 1973. Determination of phenotype forms in *Abies alba*. Gorskostopanska Nauka 9: 20–25.

Donahue JK, Dvorak WS, Gutierrez EA, Kane MB. 1985. guatemalensis : a two year status report. Bull. Trop. For 3. Raleigh: North Carolina State University, Central America and Mexico

Resources Cooperative. 17 p.

Douglass BS. 1969. Collecting forest seed cones in the Pacific
Northwest 1969. Portland, OR: USDA Forest Service, Pacific

Northwest Region. 16 p.

Douglass BS. 1975. Floral greenery from Pacific Northwest forests.

Portland, OR: USDA Forest Service, Pacific Northwest Region.

Ducci F, Paci M. 1986. Evaluation of the viability of ungerminated seeds at the end of germination tests: comparison of three evaluation methods for silver fir. Annali dell'Istituto Sperimentale per la Selvicoltura 17: 237–254.

Durzan DJ. 1979. Nutritional relations between the spruce bud-

worm and seed cones. In: Bonner F, ed. Proceedings, IUFRO/USFS/Mississippi State University International Symposium on Flowering and Seed Development in Trees; 1978; Starkville, MS. New Orleans: USDA Forest Service, Southern Forest Experiment Station: 358 p. Dvorak WS. 1997.

Personal communication. Director, Central America and Mexico Coniferous Resources (CAMCORE) Cooperative. Raleigh: North Carolina State University, College of Forest Resources.

Earle CJ. 1999. Gymnosperm database [online]. Available at: http://www.geocities.com/~earlecj/pi/ab/index.htm [1999 March 28] or http://www.biologie.uni-hamburg. de/bonline/earle/pi/ab/index.htm [2000 March 16].

- Ebell LF, Schmidt RL. 1964. Meteorological factors affecting conifer pollen dispersal on Vancouver Island. Pub. 1036. Ottawa: Canada Department of Forestry. 28 p.
- Department of rorestry, 20 p.

 Eden CJ. 1965. Use of X-ray technique for determining sound seed. Tree Planters' Notes 72: 25–28.

 Edwards DGW. 1969. Investigations on the delayed germination of noble fir [PhD thesis]. Seattle: University of Washington. 231 p. [Dissertation Abstracts International 1969 30B: 2484].

 Edwards, DGW. 1971. The kinetics of water absorption in stratifying and page tratifying peda for (Abias Procent Rehd.) seeds Canadian
- and nonstratifying noble fir (Abies procera Rehd.) seeds. Canadian Journal of Forest Research 1: 235–240. Edwards DGW. 1978. Tree Seed Research, Pacific Forest Research
- Centre, B.C. Proceedings, 16th Meeting of the Canadian Tree Improvement Association, Part 1. Winnipeg, MB. 1977: 209–216. Edwards DGW. 1979. An improved air seed-sorter for laboratory use.
- Rep. BC-X-188. Victoria, BC: Environment Canada, Forestry Service.
- Edwards DGW. 1980a. Maturity and seed quality, a state-of-the-art review. In: Bonner F, ed. Proceedings, IUFRO/USFS/Mississippi State University International Symposium on flowering and seed development in trees; 1978; Starkville, MS. New Orleans: USDA Forest Service, Southern Forest Experiment Station: 233-263.
- Edwards DGW. 1980b. Tree seed research, Pacific Forest Research Centre, BC, 1977–1979. In: Proceedings, 17th Meeting of the Canadian Tree Improvement Association, Part 1; 1979; Gander, NF; 1979: 231-236
- vards DGW. 1981. A new prechilling method for true fir seeds. Proceedings, Joint Meeting of the Intermountain Nurseryman's Association and Western Forest Nursery Association; 1980; Boise, ID. Gen. Tech. Rep. INT-109. Boise, ID: USDA Forest Service, Intermountain Forest and Page Experience Station; 1980; Edwards DGW. 1981.
- Gen. Iech. Rep. IN I-109. Boise, ID: USDA Forest Service, Intermountain Forest and Range Experiment Station: 58–66. Edwards DGW. 1982a. Collection, processing, testing and storage of true fir seeds: a review. In: Oliver CD, Kenady RM, eds. Proceedings, Symposium on the Biology and Management of True Fir in the Pacific Northwest; 1981; Seattle/Tacoma, WA. Contrib. 45. Seattle: University of Warshington, Institute of Forest Persurgers 113, 127.
- of Washington, Institute of Forest Resources: 113–137. Edwards DGW. 1982b. Improving seed germination in Abies. Combined Proceedings of the International Plant Propagators'
- Society 31: 69–78. Edwards DGW. 1982c. vards DGW. 1982c. Storage of prechilled Abies seeds. In:Wang BSP, Pitel JA, eds. Petawawa National Forestry Institute: Proceedings, IUFRO WP S2.01.06 International Symposium on Forest Tree Seed Storage; 1980; Chalk River, ON. Chalk River, ON: Environment Canada, Canadian Forestry Service: 195–203.
- Edwards DGW. 1986a. Cone prediction, collection and processing. In: Shearer RC, comp. Proceedings, Symposium on Conifer Tree Seed in the Inland Mountain West; 1985; Missoula, MT. Gen. Tech. Rep. INT-203. Ogden, UT: USDA Forest Service, Intermountain Forest and Range Experiment Station: 78-102.
- Edwards DGW. 1986b. Special prechilling techniques for tree seeds.

 Journal of Seed Technology 10: 151–171.

 Edwards DGW. 1987. Methods and procedures for testing tree seeds
- in Canada. For Tech. Rep. 36. Ottawa: Canadian Forestry Service.
- Edwards DGW. 1997. The stratification—redry technique with special reference to true fir seeds. In: Landis TD, South DB, tech. coords. Proceedings, Western Forest and Conservation Nursery Association Meeting; 1996; Salem, OR. Gen. Tech. Rep. PNW-GTR-389. Portland, OR: USDA Forest Service, Pacific Northwest Research Station: 172-182
- Edwards DWG, 2002. Seed-to-wing attachments in important members of the Pinaceae, with additional observation on members of the Cupressaceae. In: Thanos CA, Beardmore T, Connor K. Tolentino I eds. Tree Seeds 2002; Proceedings, International Symposium, IUFRO Research Group 2.09.00 (Seed Physiology and Technology; 2002 Sept. 11–15; Chania, Crete. Athens: University of Athens, MAICh, Hellenistic Ministry of Agriculture, Interational Society for Seed Science: 59-69.
- Edwards DGW, Sutherland JR. 1979. Hydrogen peroxide treatment of Abies seeds. Bi-Monthly Research Notes 35. [Ottawa: Environment Canada, Canadian Forestry Service]: 3-4.
- Edwards G. 1962. The germination requirements of *Abies* species. Report of the Forest Seeds Committee, Part 2. Proceedings, International Seed Testing Association 27: 142–180. Edwards IK. 1986. Review of literature on fertilization and conifer seed
- production. Forest Management Note 40. Edmonton, AB: Canadian
- production. Forest Management Note 40. Edmonton, AB: Canadian Forest Service, Northern Forestry Centre. 7 p.

 Eis S. 1970. Reproduction and reproductive irregularities of *Abies lasiocarpa* and *A. grandis*. Canadian Journal of Botany 48: 141–143.

 Eis S. 1973. Cone production of Douglas-fir and grand fir and its climatic requirements. Canadian Journal of Forest Research 3: 61–70.

 Eis S, Garman EH, Ebell LF. 1965. Relation between cone production and diameter increment of Douglas-fir (*Pseudotsuga menziesii* (Mirb.) Franco), grand fir (*Abies grandis* (Dougl.) Lindl.), and western white pine (*Pinus montcola* (Dougl.). Canadian Journal of Botany 43: 1553–1559 . 1553<u>~</u>1559.

- Enescu V. 1960. Seed production by *Abies alba* in the Stalin Forest District. Revista Padurilor 75: 724–726. Enescu V. 1968. The use of tetrazolium salts for determining the
- germinative capacity of seed. Revista Padurilor 83: 587–589.

 Eremko RD, Edwards DGW, Wallinger D. 1989. A guide to collecting cones of British Columbia conifers. FRDA Rep. 055. Victoria: Canada/British Columbia Forest Resources Development Agreement.
- 114 p. Fady B, Arbez M, Ferrandès P. 1991. Variability of juvenile Greek firs (Abies cephalonica Loud.) and stability of characteristics with age. Šilvae Génetica 40: 91−1'00.
- Fady B, Arbez M, Marpeau A. 1992. Geographic variability of terpene composition in Abies cephalonica and Abies species around the Aegean: hypotheses for their possible phylogeny from the Miocene.
- y B, Conkle MT. 1992. Segregation and linkage of allozymes in seed tissues of the hybrid Greek fir *Abies borisii regis* Mattfeld. Silvae Genetica 41: 273–278. Fady B, Conkle MT. 1992.
- Fady B, Conkle MT. 1993. Allozyme variation and possible phylogenetic implications in Abies cephalonica Loudon and some related eastern
- Mediterranean firs. Silvae Genetica 42: 35 359.
 Fang SY, Roques A, Sun JH. 1988. Report on the survey of cone a seed insects in conifer forest in Northeast China. Journal of the Report on the survey of cone and
- Northeast Forestry University, China 16: 91–98.
 Fang SY, Roques A, Sun JH. 1989. Results of a survey of cone and seed insects in some conifer forests of northeast China. In: Miller GE, comp. Proceedings, IUFRO WP \$2.07-01 3rd Cone and Seed Insects Working Party Conference; 1988; Victoria, BC. Victoria, BC: Forestry Canada, Pacific Forestry Centre: 2–11.
- Canada, Facilic Foresu y Cenue. 2–11.

 Farjon A. 1990. Pinaceae: drawings and descriptions of the genera
 Abies, Cedrus, Pseudolarix, Keteleeria, Nothotsuga, Tsuga, Cathaya,
 Pseudotsuga, Larix and Picea. Regnum Vegetabile 121. Königstein,
- Germany: Koeltz Scientific Books. 330 p.
 Farjon A, Rushforth KD. 1989. A classification of Abies Miller (Pinaceae).
 Notes of the Royal Botanical Gardens Edinburgh 46: 59–79.
 Farr DF, Bills GF, Chamuris GP, Rossman AY. 1989. Fungi on plants and
- plant products in the United States. St. Paul: American Phytopathological Society. 1252 p. Farrar JL. 1995. Trees in Canada. Markham, QN: Fitzhenry & Whiteside
- Ltd./Natural Resources Canada, Canadian Forestry Service: 81–94.
 Farris MA, Mitton JB. 1985. Effects of cone color dimorphism on repro-
- ductive output of white fir growing along elevational gradients. American Journal of Botany 72: 1719–1725.

 Faulkner R, Aldhous JR. 1959. Nursery investigations. Report on Forest Research 1957/1958. London: Her Majesty's Stationery Office: 20–37.

 Fedde GF. 1973a. Cone production in Fraser firs infested by the balsam
- woolly aphid, Adelges piceae (Homoptera: Phylloxeridae). Journal of the Georgia Entomological Society 8: 127–130.

 Fedde GF. 1973b. Impact of the balsam woolly aphid (Homoptera: Phylloxeridae) on cones and seed produced by infested Fraser fir.
- Phylloxeridae) on cones and seed produced by infested Fraser fir.

 Canadian Entomologist 105: 673–680.

 FEIS [Fire Effects Information System]. 1996. Prescribed fire and fire effects research work unit, Rocky Mountain Research Station (producer) [online]. Available at: http://www.fs.fed.us/database/feis/ [1998 March 12].

 Fenimore M. 1997. Correspondence, Sept. 1997. Puyallup, WA: Fir Run
- Nursery. Fernald ML. 1909. A new variety of Abies balsamea. Rhodora 11: 201-203
- Firenzuoli AM, Vanni P, Mastronuzzi E, Zanobini A, Baccari V. 1968. Enzymes of glyoxylate in conifers. Plant Physiology 43: 1125–1128. Flachmann M, Lesemann DE, Frenzel B, Koenig R. 1990. Isometric virus-like particles in Abies alba Mill. and other Abies species: partial purification and improved detection by means of immunoelectron
- microscopy. Journal of Phytopathology 129: 193–202. Flemion F, Poole H. 1948. Seed viability tests with 2,3,5-triphenyltetrazolium chloride. Contributions of the Boyce Thompson Institute 15: 243-258.
- Foiles MW, Graham RT, Olson DF Jr. 1990. Abies grandis (Dougl. ex D. Don) Lindl., grand fir. In: Burns RM, Honkala BA, tech. coords. Silvics of North America. Volume 1, Conifers. Agric. Handbk. 654. Washington, DC: USDA Forest Service: 52–59.
 Fowells HA. 1965. Silvics of forest trees of the United States. Agric.
- Handbk. 271. Washington, DC: USDA Forest Service. 762 p. Fowells HA, Schubert GH. 1956. Seed crops of forest trees in the pine
- region of California. Tech. Bull. 1150. Washington, DC: USDA Forest
- region of California. Iech. Bull. 1150. Washington, D.C.: USDA Forest Service. 48 p. Franco J-do-A. 1950. Abetos. Anais do Instituto de Agronomia Lisbon 17: vii + 260 p. Frank RM. 1990. Abies balsamea (L.) Mill., balsam fir. In: Burns RM, Honkala BA, tech. coords. Silvics of North America. Volume 1, Conifers. Agric. Handbk. 654. Washington, D.C.: USDA Forest Service: 24. 35. 26 - 35
- Franklin JF. 1964. Douglas' squirrels cut Pacific silver fir cones in the Washington Cascades. Res. Note PNW-15. Corvallis, OR: USDA Forest Service, Pacific Northwest Forest and Range Experiment Station. 3 p.

nklin JF. 1965. An exploratory study of cone maturity in noble fir. Res. Note PNW-21. Corvallis, OR: USDA Forest Service, Pacific Franklin JF. 1965. Northwest Forest and Range Experiment Station. 12 p.

Franklin JF. 1968. Cone production by upper-slope conifers. Res. Pap. PNW-60. Corvallis, OR: USDA Forest Service, Pacific Northwest Forest and Range Experiment Station. 21 p.

Franklin JF. 1974a. Seeding habits of upper-slope tree species: I. A 12-year record of cone production. Res. Note PNW-213. Corvallis, OR: USDA Forest Service, Pacific Northwest Forest and

Range Experiment Station. 12 p.
Franklin JF. 1974b. Abies Mill., fir. In: Schopmeyer CS, tech. coord. Seeds of woody plants in the United States. Agric. Handbk. 450.

Washington, DC: USDA Forest Service: 168–183. Franklin JF. 1979. Vegetation of the Douglas-fir region. In: Heilman PE, Anderson HW, Baumgartner DM, eds. Forest soils of the Douglas-fir region. Pullman: Washington State University, Cooperative Extension Service: 93-112.

Franklin JF. 1982a. The true fir resource. In: Oliver CD, Kenady RM, eds. Proceedings, Symposium on Biology and Management of True Fir in the Pacific Northwest; 1981; Seattle/Tacoma, WA. Contrib. 45. Seattle: University of Washington, Institute of Natural Resources: 1-6.

Franklin JF. 1982b. Ecology of noble fir. In: Oliver CD, Kenady RM, eds. Proceedings, Symposium on Biology and Management of True Fir in the Pacific Northwest; 1981; Seattle/Tacoma, WA. Contrib. 45. Seattle: University of Washington, Institute of Natural Resources:

Franklin JF. 1990. Abies procera Rehd., noble fir. In: Burns RM, Honkala

BA, tech. coords. Silvics of North America. Volume 1, Conifers. Agric. Handbk. 654. Washington, DC: USDA Forest Service: 80–87.

Franklin JF, Dyrness CT. 1973. Natural vegetation of Oregon and Washington. Gen. Tech. Rep. PNW-8. Portland, OR: USDA Forest Service, Pacific Northwest Forest and Range Experiment Station.

Franklin JF, Greathouse TE. 1968a. Seed origin studies, noble—California red fir species complex. In: Western reforestation. Proceedings, Meeting of the Western Forest Nursery Council; Placerville, CA:

Franklin JF, Greathouse TE. 1968b. Identifying noble fir source from the seed itself. Proceedings, Annual Meeting of the Western Reforestation Coordinating Committee; 1968; San Francisco, CA. Portland, OR: Western Forestry and Conservation Association:

Franklin JF, Krueger KW. 1968. Germination of true fir and mountain

hemlock seed on snow. Journal of Foresty 66: 416–417. Franklin JF, Ritchie GA. 1970. Phenology of cone and shoot development of noble fir and some associated true firs. Forest Science 16: 356-364.

Franklin JF, Sorensen FC, Campbell RK. 1978. Summarization of the ecology and genetics of the noble and California red fir complex. Proceedings, IUFRO joint meeting of working parties. Vancouver, BC: Vol. 1. 1978; Victoria: British Columbia Ministry of Forests, Information Service Branch: 133-139.

Furnier GR, Nava YG, Keiman A, Aguirre A, Espinosa F, Eguiarte LE. 1996. Genetic variation in the Mexican Abies. In: Forest management impacts on ecosystem processes; Proceedings, 14th. North American Forest Biology Workshop; 1996; Université Laval, Quebec City,

Canada: 100

Canada: 100.

Fye RE, Wylie WD. 1968. Notes on insects attacking spruce and fir cones at Black Sturgeon Lake, Ontario, 1963–4. Bi-Monthly Research Notes 24 [Canada Department of Fisheries and Forestry]: 47–48.

Gagov V. 1973. Variation in the seeds of the silver fir Abies alba Mill. from different populations in Bulgaria. Nauchni Trudove, Vissh Lesotekhnicheski Institut, Sofia, Seriya Gorsko Stopanstvo 19: 57–60. Gagov V. 1976. Use of the x-ray (seed examination) method. Gorsko

Stopanstvo. 32: 27–30. Gambi G, Stradajoli G. 1971. Chemical analyses of forest tree seed and

their possible applications. Annali dell'Istituto Sperimentale per la Selvicoltura, Arezzo 2: 199–215. a Rl. 1982. Insect pests of true firs in the Pacific Northwest. In: Oliver CD, Kenady RM, eds. Proceedings, Symposium on Biology and Management of True Fir in the Pacific Northwest; 1981; Seattle/Tacoma, WA. Contrib. 45. Seattle: University of Washington, Institute Forest Resources: 157–159.

Garren T. 1997. Correspondence, Sept. 1997. Salem, OR: USDI Bureau

of Land Management.

tes W. 1994. Abies seedling production. In: Konishi J, Barber B, comps. & eds. Proceedings, Abies spp. Workshop: Problems and Solutions; 1994; Parksville, BC. Victoria: British Columbia Ministry of Gates W. 1994.

Correspondence, Sept. 1997. Bradner, BC: Pacific

Regeneration Technologies, Nursery Extension.
Gaussen H. 1964. Les gymnospermes actuelles et fossiles. Fascicle VII, Genres *Pinus* (suite), *Cedrus* et *Abies*. Travaux Laboratoire Forestiere de Toulouse, Tôme II, sect. I, vol. I, part 2: 273-480.

Gebhart K. 1990. In vitro culture of forest trees: studies in in vitro techniques for breeding and raising forest trees. Schriften des

Forschungsinstitutes für Schnellwachsende Baumarten 6: 1–57. Ghent AW. 1958. Studies of regeneration in forest stands devastated by the spruce budworm: 2. Age, height growth, and related studies of balsam fir seedlings. Forest Science 4: 135–146. mi G. 1970. The fall of seed and litter of silver fir and beech. Annali

Giami G. 1970.

Accademia Italiana di Scienze Forestali 19:41–81.
Giannini R, Marinelli E. 1977. Further tests on seeds and seedlings of Abies alba Mill. of different provenances. Italia Forestale e Montana 32: 105-125.

Giannini R, Murazio S. 1972. Further investigations on the long-term storage of silver fir seed. Italia Forestale e Montana 27: 76–80. Giannini R, Parducci L, Rossi P,Villani F. 1994. Genetic structure and

Giannini R, Parducci L, Rossi P, Villani F. 1994. Genetic structure and mating system of silver fir in the Campolino reserve (North Apennines, Italy). Journal of Genetics and Breeding 48: 335–338. Girardin R. 1997a. On the farm. Exotic News [semi-annual newsletter, Girardin R, ed. Sandborton, NH] 7(1): 1. Girardin R. 1997b. Biotech company provides superiority of new Christmas trees. Exotic News [semi-annual newsletter, Girardin R, ed. Sandborton, NH] 7(1): 3. Godwin JH. 1997. Abies nordmanniana. Exotic News [semi-annual newsletter, Girardin R, ed. Sandborton, NH] 7(1): 2–3. Gogala N. Vardjan M. 1989. The location of the cause of dormancy, viability and seed decay in the silver fir Abies alba Mill. Bioloski Vestnik 37: 33–42.

Gordon DT. 1962. Trial of a photographic technique to count cones. Journal of Forestry 60: 546–547.

Gordon DT. 1970. Natural regeneration of white and red fir. Res. Pap.

PSW-58. Corvallis, OR: USDA Forest Service, Pacific Northwest Forest and Range Experiment Station. 32 p. Gordon DT. 1978. California red fir literature: some corrections and

comments. Forest Science 24: 52–56. Gosling PG, Parratt M, Peace A. 1999. Identifying the optimum pretreatment duration and germination temperature for Abies nordpretreatment duration and germination temperature for Abies nord-manniana ([Steven] Spach) seed, and assessing the effect of moisture content and storage temperature on seed longevity. Seed Science and Technology 27: 951–961.

Grabe DF. 1976. Measurement of seed vigor: Journal of Seed Technology 1: 18–32.

Gradi A. 1966. The commercial storage of Abies alba seed. Monti e Boschi 17: 41–47.

Graham A. 1999. The terriary bictory of the porthers temperate also.

Graham A. 1999. The tertiary history of the northern temperate element in the northern Latin American biota. American Journal of

ment in the northern Lauri American plota. American journal of Botany: 86 32-38.

Gramuglio G. 1962. Sexual awakening of Abies nebrodensis. Giornale Botanico Italiano 69 (1/3): 207–210.

Greenbank DO. 1963. Staminate flowers and the spruce budworm. In: Morris RF, ed.The dynamics of epidemic budworm populations. Memoirs of the Entomological Society of Canada 31: 202–218.

Grittanuguya N. 1962. The effects of temperatures, stratification, and locality on the germination of several Rocky Mountain coniferous species [Master's thesis]. Logan: Utah State University. 64 p.

Gunia S, Simak M. 1967. Die anwendung von H₂O₂ bei der keimzungsprüfung der samen von weisstanne (Abies alba Mill.). Proceedings, International Scientific Conference, Zvolen, Czechoslovakia, B-4:

Gunia S, Simak M. 1970. Effect of damaging resin vesicles in the seed coat on the germination of silver fir (Abies alba Mill.) seeds. In: Bialokok S, Suszka B, eds. Proceedings, International Symposium on Seed Physiology of Woody Plants; 1968; Kornik, Poland: 79–83. Guo Y, Wang HD, Wang YJ, Li XB. 1984. Analysis of unusual fatty acids

in seed-oils from plants of Pinaceae indigenous to northeast of China. Acta Botanica Sinica 26: 290–293

Gvozdikov Al. 1980. Yield of normal fir and larch seedlings of different provenance in the Rudnyi Altai. Kazakstan Auyl Saruasylyk Gylymynyn

Habarsysy 9: 74–76.

Gyimah A. 1977. Effect of hydrogen peroxide on the germination of grand fir, lodgepole pine and Douglas fir seeds. Tech. Bull. 1. Accra, Ghana: Forest Products Research Institute: 28–32.

Haig IT, Davis KP, Weidman RH. 1941. Natural regeneration in the

Haig II, Davis KI, Weidman RH. 1941. Natural regeneration in the western white pine type. Tech. Bull. 767. Washington, DC: USDA Forest Service. 99 p.
Hall JP. 1981. Seed procurement in Newfoundland: review and outlook. Information Report N-X-204. St. John's: Canadian Forestry Service, Newfoundland Forest Research Centre. 25 p.
Hall O, Olson E. 1986. Effect of stratification, drying, and cold storage on noble fir and Pacific silver fir. Journal of Seed Technology 10: 58–61.

58-61.

Halvorson CH. 1986. Influence of vertebrates on conifer seed production. In: Shearer RC, comp. Proceedings, Symposium on Conifer Tree Seed in the Inland Mountain West; 1985; Missoula, MT. Gen. Tech. Rep. INT-203. Ogden, UT: USDA Forest Service, Intermountain Forest and Range Experiment Station: 201–222.

Hamrick JL III. 1966. Geographic variation in white fir [Master's thesis].

Berkeley: University of California. 64 p.

Hamrick JL, Libby WJ. 1972. Variation and selection in western U.S. montane species. I. White fir. Silvae Genetica 21: 29–35.
Handley DL. 1982. True fir management in Europe. In: Oliver CD, Kenady RM, eds. Proceedings, Symposium on Biology and Management of True Fir in the Pacific Northwest; 1981; Seattle/Tacoma, WA. Contrib. 45. Seattle: University of Washington, Institute of Found Resources 243, 244. Institute of Forest Resources: 243-246.

Hansen OB, Leivsson TG. 1990. Germination and seedling growth in A. lasiocarpa (Hook.) Nutt. as affected by provenance, seed pretreatment, and temperature regime. Scandinavian Journal of Forest

Research 5: 337–345. Hanson D. 1997. Correspondence, Oct. 1997. Courtenay, BC: Arbordale Nurseries Ltd.

Haq RU. 1992. Effect of seed production, distribution, viability, losses and germination on the natural regeneration of silver fir (Abies pindrow) in moist temperate forests of Pakistan. Pakistan Journal of

Forestry 42: 102–111.

Harris AS. 1965. Subalpine fir [Abies lasiocarpa (Hook.) Nutt.] on Harris Ridge near Hollis, Prince of Wales Island, Alaska. Northwest

Science 39: 123-128.

Science 39: 123–128.

Hart J. 1976. Montana: native plants and early peoples. Helena: Montana Historical Society. 75 p.

Hartmann S, Lang H, Reuther G. 1992. Differentiation of somatic embryos from protoplasts isolated from embryogenic suspension cultures of Abies alba L. Plant Cell Reports 11: 554–557.

Hasegawa S, Kaneko N, Hirose Y. 1987. Triterpenes from the seed of Abies firma. Phytochemistry 26: 1095–1099.

Hawksworth FG. 1978. Biological factors of dwarf mistletoe in relation to control. In: Scharpf RF, Parmeter JR Jr., tech. coords. Proceedings of the Symposium on dwarf mistletoe control through forest manage-

- the Symposium on dwarf mistletoe control through forest management; 1978; Berkeley, CA. Gen. Tech. Rep. PSW-31. Berkeley: USDA Forest Service, Pacific Southwest Forest and Range Experiment Station: 5-15
- Hawksworth FG, Wiens D. 1965. Arceuthobium in Mexico. Brittonia 17:
- Hawley GJ, DeHayes DH. 1985a. Hybridization among several North American firs: I. Crossability. Canadian Journal of Forest Research 15:
- Hawley GJ, DeHayes DH. 1985b. Hybridization among several North American firs: 2. Hybrid verification. Canadian Journal of Forest Research 15: 50-55.
- Hayashi K, Endo K. 1975. Effect of soil fungi and drought on the germination of Todo fir seed. Bull. 274. Meguro, Tokyo: Government Forest Experiment Station: 1-22.

Hedlin AF. 1966. Cone and seed insects of grand fir, Abies grandis (Dougl.) Lindl. Bi-Monthly Research Notes 22 [Ottawa: Canada Department of Forestry and Rural Development]: 3.

Hedlin AF. 1974. Cone and seed insects of British Columbia. Info. Rep.

BC-X-90. [Victoria]: Environment Canada, Canadian Forestry Service.

Hedlin AF, Ruth DS. 1974. Barbara colfaxiana siskiyouana (Kft.), a pest in cones of Abies grandis. Journal of the Entomological Society of British Columbia 71: 13.

Hedlin AF, Yates HO III, Tovar DC, Ebel DH, Koerber TW, Merkel EP. 1980. Cone and seed insects of North American conifers. Canadian Forestry Service/USDA Forest Service/Secretariá de Agricultura y Recursos Hidráulicos, México. Ottawa: Environment Canada, Canadian Forestry Service: 122 p.

Heit CE. 1941. Storage of conifer seed. New York Nursery Notes 10:

Heit CE. 1964. The importance of quality, germinative characteristics, and source for successful seed propagation and plant production. Proceedings of the International Plant Propagators' Society 14:

Heit CE. 1967. Propagation from seed: 9. Fall sowing of conifer seeds. American Nurseryman 126(6): 10–11, 56, 60, 62, 64–69. Heit CE. 1968a. Propagation from seed: 14. Testing and growing less

common and exotic fir species. American Nurseryman 127(10): 10–11, 34–36, 38, 40, 42, 44–45, 48–51.

Heit CE. 1968b. Thirty-five years' testing of tree and shrub seed.

Heit CE. 1968b. Thirty-five years' testing of tree and shrub seed. Journal of Forestry 66: 632–634.
Heit CE, Eliason EJ. 1940. Coniferous tree seed testing and factors affecting germination and seed quality. Tech. Bull. 255. Geneva, NY: New York Agricultural Experiment Station. 45 p.
Heit CE, Natti JJ. 1969. Accurate germination of Abies balsamea and Abies fraseri in laboratory tests by control of Rhizoctonia solani and other fungi with PCNB. Proceedings of the Association of Official Seed Analysts 59: 148–153.
Helson T. 1997. Correspondence, Sept. 1997. Prince George, BC: Northwood Forest Centre

Resources: 53–58.

Henry PH, Blazich FA. 1988. Influence of gibberellins 4+7 on germination of Fraser fir. Journal of Environmental Horticulture 6: 93–96. Henry PH, Blazich FA. 1990. Seed germination of Fraser fir: timing of irradiation and involvement of phytochrome. Journal of the American Society of Horticultural Science 115: 231–234. Hetherington JC. 1965. The dissemination, germination, and survival of seed on the west coast of Vancouver Island from western hemlock and associated species. Res. Note 39. Victoria: British Columbia Forest Service. 22 p. Heusser CJ. 1954. Alpine fir at Taku glacier, Alaska, with notes on its post glacial migration to the territory. Bulletin of the Torrey Botanical

post glacial migration to the territory. Bulletin of the Torrey Botanical Club 81: 83–86.

Hofman J. 1966. 402–405. Pretreatment of Abies grandis seed. Les, Bratislava 22:

Hofman J, Vackova M. 1966. Storage of Abies grandis seed. Lesnicka Prace 45: 373–374.

Hofmann JV. 1911. Natural reproduction from seed stored in the

forest floor. Journal of Agricultural Research 11: 1–26.
Holmes GD, Buszewicz G. 1958. The storage of seed of temperate forest tree species. Forestry Abstracts 19: 313–322, 455–476.
Holmes GD, Buszewicz GM. 1962. Forest tree seed: seed storage. Report on Forest Research 1960/1961, Forestry Commission.

London: Her Majesty's Stationery Office: 18.

Holmsgaard E, Kjaer A. 1951. Undersøgelse over spiring i laboratorium og planteskole af 4 Abies og 2 Picea-arter: Dansk Skovforenings Tidsskrift 36: 203–226.

Holstener-Jorgensen H, Johansen V. 1975. Irrigation of decoration greenery stands of Abies nobilis. Forstlige Forsøgsvaesen I Danmark 34: 307–316.

Holubcik M. 1969. lubcik M. 1969. Need for plant collection for research. In: 2nd FAO/IUFRO World Consultation on Forest Tree Breeding; 1969;

FAO/IUFRO World Consultation on Forest Tree Breeding; 1969; FO-FTB-69-8/2, 8 p.

Hopkins WE. 1979. Plant associations of south Chiloquin and Klamath Ranger Districts: Winema National Forest. Rep. R6-Ecol-79-005. Portland, OR: USDA Forest Service, Pacific Northwest Region, 96 p.

Hopkins WE. 1982. Ecology of white fir. In: Oliver CD, Kenady RM, eds. Proceedings, Biology and Management of True Fir in the Pacific Northwest; 1981; Seattle/Tacoma, WA. Contrib. 45. Seattle: University of Washington, Institute of Forest Resources: 35–41.

Hosie RC. 1969. Native trees of Canada. Don Mills, ON: Fitzhenry & Whiteside [for Canadia].

Whiteside [for Canadian Forestry Service, Environment Canada]:

86–95. Houle G. 1992. ule G. 1992. The reproductive ecology of Abies balsamea, Acer sac-charum and Betula alleghaniensis in the Tantare Ecological Reserve, Quebec. Journal of Ecology 80: 611–623. Houle G. 1995. Seed dispersal and seedling recruitment: the missing

link(s). Ecoscience 2: 238–244.
Houle G, Payette S. 1991. Seed dynamics of *Abies balsamea* and *Acer* saccharúm in a deciduous forest of northeastern North America.

American Journal of Botany 78: 895–905.

Huchler (no initials). 1956. N fertilizer trials in mature silver fir stands.

Allgemeine Forstzeitschrift 11: 157–158.

Hughes EL. 1967. Studies in stand and seedbed treatment to obtain

Hughes EL. 1967. Studies in stand and seedbed treatment to obtain spruce and fir reproduction in the mixedwood slope type of northwestern Ontario. Depart. Pub. 1189. Ottawa: Forestry Branch, Department of Forestry and Rural Development. 138 p.
Hunt RS. 1993. Abies. In: FNA Editorial Committee, eds. Flora of North America, north of Mexico. Volume 2, Pteridophytes and Gymnosperms. New York: Oxford University Press: 354–362.
Hunt RS, von Rudloff E. 1974. Chemosystematic studies in the genus Abies: 1. Leaf and twig oil analysis of alpine and balsam firs. Canadian Journal of Botany 52: 477–487.
Hunt RS, von Rudloff E. 1979. Chemosystematic studies in the genus Abies: 4. Introgression in Abies Insignating and Abies bifolia. Taxon 28:

Abies: 4. Introgression in Abies lasiocarpa and Abies bifolia. Taxon 28:

Hunt RS, von Rudloff E. 1983. Further clarification on the Abies bal-

samea—A. bifolia—A. lasiocarpa complex with reference to the Parker and others publication. Taxon 32: 444–447.

Hupp BM. 1984. Importance of seed selection for Christmas tree production. Combined Proceedings of the International Plant

Propagators Society 33: 68–71.

Hussey NW. 1954. Revised descriptions of three Megastigmus species

(Hym. Torymidae) associated with seeds of silver fir. Entomologists' Monthly Magazine 90 (1085): 223–225.
 Hussey N.W. 1957. Megastigmus species (Hym. Torymidae) associated with seeds of silver fir and cedar. Entomologists' Monthly Magazine 93 (1121): 252.
 Hussey N.W. 1960. The population of Magazine has a first production of Magazine 112 (1997).

Hussey NW. 1960. Two new species of Mesopolobus Westwood (Hym. Ptéromalidae) with notes on other parasités of Megastigmus Dalman (Hym. Torymidae). Entomologists' Monthly Magazine 95 (1145): 237–239.

Hussey NW, Klinger J. 1954. Variation in Megastigmus pinus Parfitt (Hym., Chalcidoidea, Torymidae). Entomologists' Monthly Magazine 90 (1084): 198–201.

Imai S, Takei T, Ishikawa T. 1955. Studies on the control of damping-off

of coniferous seeds [Abies mayriana] in Hokkaido [reproduced from jubilee publication, in commemoration of 60th birthdays of Prof. Tochinai and Prof. Fukushi, Tokyo]: 145–52.

Irmak A. 196]. The seed-fall of firs and their germination in the snow. Istanbul Üniversitesi Orman Fakültesi Dergisi, Ser. A. 11(1): 1–6.

Isaac LA. 1930a. Cold storage prolongs life of noble fir seed. Journal of Forestry 28: 571 Isaac LA. 1930b. Se

Seed flight in the Douglas-fir. Journal of Forestry 28: 492-499.

Isaac LA. 1934. Cold storage prolongs the life of noble fir seed and apparently increases germinative power Ecology 15: 216–217.

Issleib [no initials]. 1956. Extraction and winter storage of seeds of Abies alba. Allgemeine Forstzeitschrift 11: 553–556.

ISTA [International Seed Testing Association]. 1993. International processing and process of the control of the control

International rules

for seed testing. Seed Science and Technology 21 (Suppl.): 1–288.

ISTA [International Seed Testing Association]. 1995. Handbook of vigour test methods. 3rd. ed. In: Hampton JG, TeKrony DM, eds. Zurich [now Bassersdorf]: International Seed Testing Association. 117 p. Itoo M. 1975.

Itoo M. 1975. Flowering and pollen-dispersal in a seed orchard of Abies homolepis. Journal of Japanese Forestry Society 57: 121–124.
Iwai M, Nishioka I. 1945. Properties of the seed oil of Korean fir tree. Journal of the Society of Chemical Industry, Japan: 48 [Chemical Abstracts 42(16): 6140].
Jacobs BF, Werth CR, Guttman SI. 1984. Genetic relationships in Abies (fir) of eastern United States: an electrophoretic study. Canadian Journal of Botany 62: 609–616.

ournal of Botany 62: 609–616.

Jain KK. 1976. Introgressive hybridization in the west Himalayan silver firs. Silvae Genetica 25: 107–109.

Jain PP, Dobhal NP, Rajendra P, Ayyar KS. 1988. Chemical studies on oil-seeds of forest origin. Indian Forester 114: 158–162.

Jakimova TV. 1965. Effect of stratification on the germination of seeds

of subtropical plants. Byulleten Glavnogo Botanicheskogo Sada 57: 94-97

lensen M. 1997. Moisture content controls the effectiveness of dor mancy breakage in *Abies nordmanniana* (Steven) Spach seeds. In: Ellis RH, Black M, Murdoch AJ, Hong TD, eds. Basic and applied aspects of seed biology; Proceedings, 5th International Workshop on Seeds; 1995; Reading, UK. Current Plant Science and Biotechnology in Agriculture 30. Dordrecht, The Netherlands: Kluwer Academic Publishers: 181–190.

Jespersen C, Lomholdt O. 1983. The Danish seed wasps, Megastigmus Dalmann, 1820 (Hymenoptera, Chalcidoidea, Torymidae). Entomologiske Meddelelser 50: 111–118.

Johnson CJS. 1984. Conifer seed sources, testing, stratification, and sowing for the Industrial Forestry Association. Combined Proceedings of the International Plant Propagators' Society 33: 64–66

64–66.

Jones L. 1962. Recommendations for successful storage of tree seed.
Tree Planters' Notes 55: 9–20.

Jones SK, Samuel YK, Gosling PG. 1991. The effect of soaking and prechilling on the germination of noble fir seeds. Seed Science and Technology 19: 287–294.

Jorgensen J. 1990. Conservation of valuable gene resources by cryop-

reservation in some forest tree species. Journal of Plant Physiology 136: 373–376.

Kailidis DS, Georgevits RP. 1970. Outbreak of insect pests attacking cones and seeds on fir at Parnis. Kentron Dasikon Ereunon Boreiou Hellados, Thessalonike 34: 1–36.

Kailidis DS, Georgevits RP. 1972. Forest insects of Greece: fir insects. Anzeiger für Schädlingskunde und Pflanzenschutz 45: 25–28. Kandya AK, Ogino K. 1986. Reserve dry weight of seed: a significant

factor governing the germination potential of seeds in some conifers. Journal of Tropical Forestry 2: 21–26. Kaneko N, Hasegawa S, Hirose Y. 1985. Terpenoids from seeds of *Abies*

firma. Phytochemistry 24: 185–186. Kantor J, Chira E. 1965. Variability of pollen size in some species of Abies. Sbornik Vysoke Skoly Zemedelskych, Brno (Rada C) 3: 165-178.

Kantor J, Chira E. 1971. On the possibility of crossing certain species of the genus Abies. Acta Universitatis Agriculturae, Brno (Facultas Silviculturae) 40: 15–27.
Kantor J, Chira E. 1972. Results of some intraspecific and interspecific

Results of some intraspecific and interspecific crossings of individuals within the genus *Abies*. Lesnictvi 18: 487–499. Karrfalt RP. 1997. Upgrading seeds with IDS: a review of successes and failures. In: Landis TD, South DB, tech. coords. Proceedings, Western Forest Conservation Nursery Association Meeting: 1996; Salem, OR. Gen. Tech. Rep. PNW-GTR-389. Portland, OR: USDA Forest Service: 183–186.

Katsuta M, Saito M, Yamamoto C, Kaneko T, Itoo M. 1981. Effect of gibberellins on the promotion of strobilus production in *Larix leptolepis* Gord. and *Abies homolepis* Sieb. et Zucc. Bulletin of the Forestry and

Kayanuro K, Kinoshita I, Suyama Y, Takahara H. 1995. Inspection of DNA in fossil pollen of Abies spp. from Late Pleistocene peat. Journal of the Japanese Forestry Society 77: 272–274.

Kayacik H. 1964. Deformations on the cone scales and seed wings of Abies cilicing. Carrend their several techniques.

acik H. 1964. Deformations on the cone scales and seed wings of Abies cilicica Carr. and their cause. Istanbul Universitesi Orman Fakültesi Dergisi, 14A: 15-20.

Khattak GM, Ahmad A. 1980. Germination tests of silver fir (Abies pindrow) seed. Pakistan Journal of Forestry 30: 78-80.

Keen FP. 1968. Cone and seed insects of western forest trees. Tech. Bull. 1169. Washington, DC: USDA Forest Service. 168 p. Khutortsov II. 1987. Seed-bearing of Abies nordmanniana in the

Caucasus Reserve. Lesovedenie 2: 81–86. Kirgizov NYa, Mosin VI. 1980. Intraspecific variation and seed production in Abies sibirica in eastern Kazakhstan. Trudy Kazakhskogo NII les. Khozyaistva Agrolesomelior I I: 99–104. Kitzmiller JM, Battigin JM, Helms JA. 1973. Effect of resin vesicle damage

on germination of stored Abies concolor seed. Internal Rep. 1. Berkeley: University of California, School of Forestry and Conservation, True Fir Management Cooperative: 16 p.

Kitzmiller JM, Helms JA, Stover P. 1975. Influence of seed treatment on

germination of Abies concolor and Abies magnifica. Internal Rep. 3.
Berkeley: University of California, School of Forestry and
Conservation, Industry/University True Fir Management Cooperative:

39 p.
Klaehn FU, Winieski JA. 1962. Interspecific hybridization in the genus Abies. Silvae Genetica 11: 130–142.
Knierim M, Leist N. 1988. Methodological improvement in the tetrazolium testing of viability of *Abi*es seed. Seed Science and Technology 16: 227–237.

Kociova M. 1974a. Heritability of cone characters in *Abies alba* in Slovakia. Casopis Slezskeho Muzea, C 23: 171–179.

Kociova M. 1974b. Cone inheritance in silver fir (Abies alba Mill.) in Slovakia. Acta Facultatis Rerum Naturalium, Universitatis Comenianae, Genetica 5: 113-123.

Koerber TW. 1963. Leptoglossus occidentalis (Hemiptera, Coreidae), a newly discovered pest of coniferous seed. Annals of the Entomological Society of America 56: 229–234. Koedam A. 1981. Composition of the volatile leaf oil from Greek fir

(Abies cephalonica Loud.). Fitoterapia 52: 25-30. Kolomiec NG. 1950. Damage (to Siberian fir seed) by *Evetria mar-*

garotana. Lesnoe Khozyaistvo 3:80.

garotana. Lesnoe Khozyaistvo 3:80.

Kolotelo D. 1993. Operational density separation processing (DSP) at the BCFS Tree Seed Centre (TSC)—1993. In: Proceedings, Joint Meeting of the BC Tree Seed Dealers' Association and the Western Forest Range Seed Council; 1993; Vernon, BC. Victoria: Forestry Canada/British Columbia Ministry of Forests: 25–35.

Kolotelo D. 1994. Abies seed testing (pre-treatment) and storage. In: Konishi J, Barber B, comps. and eds. Proceedings, Abies spp. Workshop: Problems and Solutions; 1994; Parksville, BC. Victoria: British Columbia Ministry of Forests: 15–19.

British Columbia Ministry of Forests: 15–19.

Kolotelo D. 1997. Anatomy and morphology of conifer tree seed. For Nurs. Tech. Ser. 1.1. Victoria: British Columbia Ministry of Forests, Nursery and Seed Operations Branch. 60 p.

Konnert M. 1991. Attempt at determining provenances in silver fir stands with the aid of isozyme analysis. Allgemeine Forstzeitschrift

46: 884-885.

Konnert M, Bergmann F. 1995. The geographical distribution of genetic variation of silver fir (Abies alba, Pinaceae) in relation to its migration history. Plant Systematics and Evolution 196: 1–2, 19–30.

Kormutak A. 1988. Isoenzyme and serological variation of selected fir (*Abies*) species. Lesnictvi 34: 721–730.

Kormutak A. 1991. Utilization of introduced species of firs (*Abies* spp.)

in artificial hybridization. Thaiszia 1: 113–118. Kormutak A. 1997. Cytological aspects of interspecific hybridization in true firs (Abies species). In: Borzan Z, Schlarbaum SE, eds. Proceedings, First IUFRO Cytogenetics Working Party S2.04-08 Symposium; 1993; Brijuni National Park, Croatia: 303–310.

Kormutak A, Bencat F, Rudin D, Sezyedyazdani R. 1982. Isozyme variation in the four slovakian populations of Abies alba Mill. Biologia (Bratislava) 37: 433-440.

Kormutak A, Szmidt AE, Wang X-R. 1993. Restriction fragment length polymorphism of chloroplast DNAs in some species of fir (*Abies* spp.). Biologia Plantarum 35: 113–119.

Korpel S, Paule L, Laffers A. 1982. Genetics and breeding of the silver

fir (Abies alba Mill.). Annales Forestales Anali za Sumarstvo 9/5, Zagreb: 151–184.

Köstler JN. 1957. Firs between Scylla and Charybdis. Monti e Boschi 8: 38, 42–43.

Kovac M, Wrischer M. 1989. Ultrastructural changes in silver fir (Abies alba) seeds during germination. Bioloski Vestnik 37: 43–56.

Kozlowski TT. 1960. Effect of moist stratification and storage in poly-

ethylene bags on germination of forest tree seed. For Res. Note 59. Wisconsin College of Agriculture. 3 p. Kravchenko L, Trukhanovkii DS, Chastii VP. 1974. Conditions for the

preservation of fir (Abies) pollen. Vesti Akademiia Navuk Belaruskai SSR, Ser. Biyalagichnykh Navuk 5: 114–116.
Kulchetscki L, Harry IS, Yeung EC, Thorpe TA. 1995. *In vitro* regeneration of Pacific silver fir (Abies amabilis) plantlets and histological analysis of shoot formation. Tree Physiology 15: 727–738.

Kulhavy DL, Schenk JA. 1976. Cone and seed insect damage and prediction of cone production in grand fir in Potlatch area of Northern Idaho. Sta. Note 23. Moscow, ID: University of Idaho, College of

Forestry, Wildlife, and Range Sciences. 6 p.

Kulhavy DL, Schenk JA, Hudson TJ. 1976. Cone and seed insects of subalpine fir during a year of low cone production in northern Idaho. Journal of the Entomological Society of British Columbia 73: 25–28.

Kusisto J. 1997. Correspondence, Sept. 1997. Tappen: British Columbia

Ministry of Forests, Skimikin Nursery.

Laacke RJ. 1990a. Abies concolor (Gord. & Glend.) Lindl. ex Hildebr., white fir. In: Burns RM, Honkala BA, tech. coords. Silvics of North America. Volume 1, Conifers. Agric. Handbk. 654. Washington, DC: USDA Forest Service: 36–46.

Laacke RJ. 1990b. Abies magnifica A. Murr, California red fir. In: Burns RM, Honkala BA, tech. coords. Silvics of North America. Volume 1, Conifers. Agric. Handbk. 654. Washington, DC: USDA Forest Service:

- Laacke RJ, Fiske JN. 1983. Red fir and white fir. In: Burns RM, tech comp. Silvicultural systems for the major forest types of the United States, Agric. Handbk. 44. Washington, DC: USDA Forest Service: 41-43.
- Lacaze JF. 1967. Compte rendu d'une experimentation sur les provenances d'Abies grandis. Premiéres conclusions sur le stade pépinière. Doc. 67/4: Paris: Institut National de la Recherche Agronomique. 35 p. [limited distribution].
 Laffers A. 1979. Evaluation of seed weight in fir of Czechoslovakian and
- foreign provenance in relation to modified geographical latitude, to geographical longitude and to particular mountain ranges of Europe. Lesnicky Casopis 25: 111–125.

 Lalu I. 1993. Seed yield of silver fir in the Carpathians for the partial

Lesnicky Casopis 25: 111–125.

Lalu I. 1993. Seed yield of silver fir in the Carpathians for the period 1984–91. Revista Padurilor 108: 7–9.

Landis TD, Tinus RW, McDonald SE, Barnett JP. 1989. The container tree nursery manual. Volume 4, Seedling nutrition and irrigation. Agric. Handbk. 674. Washington, DC: USDA For. Serv. 119 p.

Landis TD, Tinus RW, McDonald SE, Barnett JP. 1990a. The container tree nursery manual. Volume 2, Containers and growing media. Agric. Handbk. 674. Washington, DC: USDA For. Serv. 87 p.

Landis TD, Tinus RW, McDonald SE, Barnett JP. 1990b. The container tree nursery manual. Volume 5, The biological component: nursery pests and mycorrhizae. Agric. Handbk. 674. Washington, DC: USDA For. Serv. 171 p.

Landis TD, Tinus RW, McDonald SE, Barnett JP. 1992. The container tree nursery manual. Volume 3, Atmospheric environment. Agric. Handbk.

nursery manual. Volume 3, Atmospheric environment. Agric. Handbk. 674. Washington, DC: USDA For. Serv. 145 p. Landis TD, Tinus RW, McDonald SE, Barnett JP. 1995. The container tree

- nursery manual. Volume 1, Nursery planning, development and management. Agric. Handbk. 674. Washington, DC: USDA For. Serv. 188 p. Lanner RM. 1983. Trees of the Great Basin: a natural history. Reno:
- University of Nevada Press. 215 p.
 Lanquist KB. 1946. Tests of seven principal forest tree seeds in northern California. Journal of Forestry 44: 1063–1066.
- Lanz AJ. 1942. Some data on the Megastigmus species damaging conifer seed in Holland. Nederlands Bosbouwtijdschrift 15: 329–336. Lanz AJ. 1943. Megastigmus attack on conifer seed in 1942–43.

Nederlands Bosbouwtijdschrift 16: 410-411. Some characteristics of seeds of coniferous trees Larsen JA. 1922.

from the Pacific Northwest. National Nurseryman 30: 246–249. ender DP. 1979. Current nursery management regimes for Abies spp. Proceedings [limited distribution], True Fir Management Lavender DP. 1979.

spp. Proceedings [limited distribution], True Fir Management Cooperative Symposium, Regeneration and Management of Young True Fir Stands. 1979; Redding, CA. 4 p.

Leach HR, Hiele JL. 1956. Food habits of the Tehama deer herd. California Fish and Game 43: 161–178.

Leadem CL. 1982. Seed viability of Abies, Picea and Tsuga after storage in the cones. In: Wang BSP, Pitel JA, eds. Petawawa National Forestry Institute: Proceedings, IUFRO WP S2.01.06 International Symposium on Forest Tree Seed Storage; 1980; Chalk River, ON. Chalk River, ON: Environment Canada, Canadian Forestry Service: 57–67.

Leadem CL. 1984. Quick tests for tree seed viability. Land Management Rep. 18. Victoria: British Columbia Ministry of Forests. 45 p.

Leadem CL. 1986. Stratification of *Abies amabilis* seeds. Canadian Journal of Forest Research 16: 755–760.

- Leadem CL. 1988a. Dormancy and vigour of tree seeds. In: Landis TD, ed. Proceedings, Combined Meeting of the Western Forest Nursery Association/Western Forest Nursery Council/Forest Nursery Association/British Columbia and Intermountain Forest Nursery Association, Vernon, BC. Gen. Tech. Rep. RM-167. Fort Collins, CO: USDA Forest Service, Rocky Mountain Forest and Range Experiment Station: 4-9.
- dem CL. 1988b. Improving dormancy release and vigour of Abies lasiocarpa: FRDA Project No. 2.41. FRDA Res. Memo 40. Victoria: Leadem CL. 1988b. Forestry Canada/British Columbia Development Agreement. 2 p.

Leadem CL. 1989. Stratification and quality assessment of Abies lasio-carpa seeds. FRDA Rep. 095. Victoria, BC: Forestry Canada/British Columbia Development Agreement. 23 p.

Columbia Development Agreement, 25 p.

Leadem CL. 1993. Respiration of tree seeds. In: Edwards DGW, comp.
& ed. Proceedings, International Symposium, Dormancy and Barriers to Germination, IUFRO Proj. Group P2.04-00 (Seed problems);
1991; Victoria, BC. Victoria: Forestry Canada, Pacific Forestry Centre: 57-66.

57-66.
Leadem CL, Eremko RD, Davis IH. 1990. Seed biology, collection and post-harvesting handling. In: Lavender DP, Parish R, Montgomery G, Vyse A, Willis RA, Winston D, eds. Regenerating British Columbia's forests. Vancouver: Canada/British Columbia Forest Resource Development Agreement Vancouver: University of British Columbia Press: 1'93-205.

Lebrun C. 1967. Separation of [full and empty] seeds by specific-gravity measurement through immersion in liquids. Revue Forestiere

Francaise 19: 786-789.

Legg K. 1953. 521–522. Bristlecone fir makes its last stand. Nature Magazine 46:

ar G. 1997. Correspondence, Sept. 1997. Korbel, CA: Simpson Timber Company, Korbel Forest Nursery. Lehar G. 1997.

Leloup M. 1956. Tree planting practices in temperate Asia: Japan. For. Dev. Pap. 10. FAO. Rome. 156 p.
Lester DT. 1968. Variation in cone morphology of balsam fir, Abies

balsamea. Rhodora 70: 83-94.

balsamea. Rhodora 70: 83–94.

Li XJ, Burton PJ, Leadem CL. 1994. Interactive effects of light and stratification on the germination of some British Columbia conifers.

Canadian Journal of Botany 72: 1635–1646.

Libby WJ. 1982. Biology of the true firs: genetic factors, problems, and opportunities. In: Oliver CD, Kenady RM, eds. Proceedings, Symposium on Biology and Management of True Fir in the Pacific Northwest; 1981; Seattle/Tacoma, WA. Contrib. 45. Seattle: University of Washington, Institute Forest Resources: 15–18.

Little WR. Browning JF. 1991. Assaying for seed-borne fungi of

of Washington, Institute Forest Resources: 15–18.

Littke WR, Browning JE. 1991. Assaying for seed-borne fungi of Douglas-fir and true fir species. Info. Rep. BC-X-331. Victoria, BC: Canadian Forest Service, Pacific Forestry Centre: 253–258.

Little EL Jr. 1953. Checklist of native and naturalized trees of the United States (including Alaska). Agric. Handbk. 41. Washington, DC: USDA Forest Service. 472 p.

Little EL Jr. 1975. Rare and local conifers in the United States. Cons. Res. Rep. 19. Washington, DC: USDA Forest Service. 25 p.

Little EL Jr. 1979. Checklist of United States trees (native and naturalized). Agric. Handbk. 541. Washington, DC: USDA Forest Service.

ized). Agric. Handbk. 541. Washington, DC: USDA Forest Service.

375 p.

Little EL Jr, DeLisle AL. 1962. Time periods in development: forest trees, North America. In: Altman PL, Dittmer DS, eds. Biological handbook on growth. Washington, DC: Federation of American Societies for Experimental Biology: table 104. Liu T-S. 1971. A monograph of the genus *Abies*. Taipei: National Taiwan

University, Department of Forestry, College of Agriculture. 608 p. Loffler J. 1985. The present situation and developments relating to storage of forest tree seed in Europe. Allgemeine Forstzeitschrift 24:

Loffler J. 1988. Do air pollutants threaten the regeneration potential of West German forests? Allgemeine Forstzeitschrift 33: 916-918. Løfting ECL. 1961. Abies nordmanniana i Kaukasus. Dansk Skovforenings Tidsskrift 46: 426-455.

- Løtting ECL. 1966. Abies magnifica med varieteten Abies magnifica var. shastensis ogdennes overgangsformer til Abies procera. Dansk Skovforenings Tidsskrift 51: 445–461.

 Løtting ECL. 1967. Abies magnifica, with the variety shastensis and the intermediate forms between the latter and Abies procera. Meddelelser fra det Norske Skogforsoeksvesen 23(85): 32–39.

 Lowe WJ. 1974. Effect of storage upon balsam fir pollen viability and seed development. In: Schreiner EJ. ed. Proceedings, 21st Northeastern Forest Tree Improvement Conference, University of Maine, Orono. Upper Darby, PA: Northeastern Forest Experiment Station: 71–84.

 Luebke W. 1994-2000. Pine needle oil (Abies cibirical additional Station).
- Luebke W. 1994-2000. bke W. 1994-2000. Pine needle oil (Abies sibirica Ledeb.) Siberia. Oak Creek, WI:The Good Scents Co. [online]. Available at: http://www.execpc.com/~goodscnt/data/es1005151.html [2000 January 30]. MacDonald A. 1998. Correspondence, Feb. 1998. Victoria: British

Columbia Ministry of Forests.

MacDonald J, Wood RF, Edwards MV, Aldhous JR, eds. 1957. Exotic forest trees in Great Britain. Bull. 30. London: Forestry Commission.

London, Her Majesty's Stationery Office. 167 p.

MacGillivray H.G. 1955. Germination of spruce and fir seed following different stratification periods. Forest Chronicle 31: 365.

- Machanicek J. 1965. Long-term storage of fir and beech seed. Prace Vyzkumneho Ustavu Lesniho Hospodarstvi a Myslivosti (Zbraslav-
- Strnady) 31: 69–100.

 MacKay MR. 1949. White fir cone maggot (*Earomyia* spp.). Annual Report of the Forest Insect Survey 1948 [Ottawa: Department of Agriculture, Canada Division of Entomology, Science Service, Forest Insect Investigations]: 117.

MacLean DW. 1960. Some aspects of the aspen-birch-spruce-fir type in Ontario. Tech. Note 94. Ottawa: Canada Department of Forestry, Forest Branch, Forest Research Division. 24 p.

Magini E. 1953. Influence of age of mother tree on seed quality in Abies alba. Italia Forestale e Montana 8: 287–292.

Magini E. 1962. Forest seed handling, equipment and procedures: 2. Seed treatments, storage, testing and transport. Unasylva 16(1):

Magini E, Cappelli M. 1964a. Experiments on the storage of silver fir seed, Abies alba. Collana Verde Ministero dell'Agricoltura Forestale, Roma 19: 1716-1792.

Magini E, Cappelli M. 1964b. Cold storage of Abies alba seed. Italia Forestale e Montana 19: 189–98.

Martinez M. 1948. Los Abies mexicanos. Anales del Instituto de

Martinez M. 1948. Los Abies mexicanos. Anales del Instituto de Biología de México 19: I1–104.
 Matic S. 1972. Natural regeneration in silver fir stands infested by Argyresthia fundella. Sumarski List 96: I1–I2, 432–441.
 Matsuura T. 1963. Deduction of cone production and method of predicting the abundance or failure of cones in the Todo fir seed production areas. 1962 Annual Report of the Forestry Experiment Station. Hokkaido Japan: 21–30.

Station, Hokkaido, Japan: 21–30.

Maze J, Parker WH. 1983. A study of population differentiation and variation in *Abies procera*. Canadian Journal of Botany 61: 1094–1104.

McDonald PM. 1980. Seed dissemination in small clearcuttings in north-central California. Res. Pap. PSW-150. Berkeley, CA: USDA Forest Service, Pacific Southwest Forest and Range Experiment

Station. 7 p.

McDonald PM. 1992. Estimating seed crops of conifer and hardwood species. Canadian Journal of Forest Research 22: 832–838.

McKeever S. 1964. Food habits of the pine squirrel in northeastern California. Journal of Wildlife Management 28: 402–404.

Mergen F, Burley J, Simpson BA. 1965. Artificial hybridization in Abies. Züchter 34: 242–251.

Mergen F, Gregoire TG. 1988. Growth of hybrid fir trees in Connecticut. Silvae Genetica 37: 118–124.

Messeri A, Salvi F. 1964. The ecology of Abies alba: a study

The ecology of Abies alba: a study of germination of A. alba seed of several Apennine provenances. Annali Accademia Italiana di Scienze Forestali 13: 129–172.

Miller GE. 1986. Insects and conifer seed production in the Inland Mountain West. In: Shearer RC, comp. Proceedings, Symposium on Conifer Tree Seed in the Inland Mountain West; 1985; Missoula, MT. Gen. Tech. Rep. INT-203. Ogden, UT: USDA Forest Service, Intermountain Forest and Range Experiment Station: 225–237.

Miller GE, Ruth DS. 1989. The relative importance of cone and seed

Miller GE, Ruth DS. 1989. The relative importance of cone and seed insect species on commercially important conifers in British Columbia. In: Miller GE, comp. Proceedings, IUFRO WP S2.07-01 3rd Cone and Seed Insects Working Party Conference; 1988; Victoria, BC. Victoria, BC. Forestry Canada, Pacific Forestry Centre: 25–34.

Miller JT, Knowles FB. 1989. Introduced forest trees in New Zealand: recognition, role, and seed source: 7. The silver firs: Abies spp. New Zealand Forestry Research Institute Bulletin 124 (7): 1–20.

Miller LK. 1983. Controlled pollination techniques for Fraser fir Tree.

Miller LK. 1983. Controlled pollination techniques for Fraser fir. Tree

Planters' Notes 34(3): 3–8. Mitsopoulos DJ, Pantesos CP. 1987. Greece. Silvae Genetica 36: 1-15. Origin of variation in fir forests in

Moller K. 1986. Genetic studies in silver fir using enzyme gene markers.

Allgemeine Forstzeitung 97: 60–61.

Moody BH, comp. 1988. Forest insect and disease conditions in
Canada 1987. Forestry Canada, Forest Insect and Disease Survey 1988: 3-92

Moore R. 1997. Correspondence, Aug. 1997. Woodland, WA: Lewis River Reforestation, Inc.

Mormann [no initials]. 1956. Experiences with the raising of exotics [in German]. Allgemeine Forstzeitschrift 11 (8/9): 116–118.

Morris RF. 1951. The effects of flowering on the foliage production and growth of balsam fir. Forestry Chronicle 27: 40–57.

Moss EH. 1955. The vegetation of Alberta. Botanical Review 21:

493-567.

493–567.
Moulalis D. 1986. Self-incompatibility and inbreeding of silver fir (Abies alba). Forstwissenschaftliches Centralblatt 105: 487–494.
Muller C. 1971. After-ripening of seeds of Abies nordmanniana. Revue Forestiere Francaise 23: 436–439.
Muller C. 1977. Conservation des graines de sapins. Bilan des recherches menées de 1966 à 1975. Pub. 77-29. Seichamps, France: Centre National de Recherches Forestieres, Station d'Amèlioration des Arbres Forestiers 48 p. falso Interne Doc. 77/5. limited distribudes Arbres Forestiers. 48 p. [also Interne Doc. 77/5, limited distribu-

tion]. Muller C. 1980. Long term storage of fir seeds and its influence on the behaviour of seed in the nursery. Seed Science and Technology 8:

Muller KM. 1935. Abies grandis und ihre Klimarassen. Teil I. Deutsche Dendrologische Gesellschaft Mitteilungen 47: 54–123. Muller KM. 1936. Abies grandis und ihre Klimarassen. Teil II. Deutsche

Dendrologische Gesellschaft Mitteilungen 48: 82–127. Munz PA, Keck DD. 1959. A California flora. Berkeley: University of California Press. 1681 p.

Murray MD, Crawford PD. 1982. Timber and boughs: compatible crops from a noble fir plantation. In: Oliver CD, Kenady RM, eds. Proceedings, Symposium on the Biology and Management of True Fir in the Pacific Northwest; 1981; Seattle/Tacoma, WA. Contrib. 45. Seattle: University of Washington, Institute of Forest Resources: 215-219.

Myers O Jr, Bormann FH. 1963. Phenotypic variation in Abies balsamea in response to altitudinal and geographic gradients. Ecology 44:

429–436.

Nagao A, Asakawa S. 1963. Light-sensitivity in the germination of Abies seeds. Journal of the Japanese Forestry Society 45: 375–377.

Nanu N. 1979a. The biometry of fir-tree cones and seeds (Abies alba Mill.) of Romania. In: Bonner F, ed. Proceedings, IUFRO/USFS/Mississippi State University International Symposium on Flowering and Seed Development in Trees; 1978; Starkville, MS. New Orleans: USDA Southern Forest Experiment Station: 361.

Nanu N. 1979b. The destroying insects of fir-tree (Abies alba Mill.) cone and seed: biology and ecology. In: Bonner F, ed. Proceedings, IUFRO/USFS/ Mississippi State University International Symposium on Flowering and Seed Development in Trees; 1978; Starkville, MS. New Orleans: USDA Southern Forest Experiment Station: 363.

New Orleans: USDA Southern Forest Experiment Station: 363.

Nanu N. 1980. Resseliella piceae Seitner (Dipt., Cecidomyiidae) as a pest of fir (Abies alba) seeds in Romania. Buletinul Informativ al Academiei Stiinte Agricole si Silvice 10: 151–162.

Nanu N, Lacatusu M, Tudor C. 1986. The balance factor in the conifer

merocenes in Romania. In: Roques A, ed. Proceedings, 2nd Conference IUFRO Cone and Seed Working Party S2.07-01; 1986; Briancon, France. Institut National de la Recherche Agronomique, Olivet, France. Ardon, France: Station de Zoologie Forestière: 91–99.

NBV [Nederlandsche Boschbouw Vereeniging]. 1946. Boomzaden: han-dleiding inzake het oogsten, behandelen, bewaren en witzaaien van boomzaden. Wageningen, The Netherlands: Ponsen & Looijen. 171 p. Neale DB, Adams WT. 1981. Inheritance of isozyme variants in seed

tissues of balsam fir (Abies balsamea). Canadian Journal of Botany 59: 1285-1291.

Neale DB, Adams WT. 1985. Allozyme and mating system variation in balsam fir (*Abies balsamea*) across a continuous elevational transect. Canadian Journal of Botany 63: 2448–2453.

Nekrasova P. 1974. Losses of cone and seed crops in coniferous species. Lesovedenie 4: 3–8.

Nekrasova TP. 1978a. Parthenospermy and parthenocony in Abies sibirica. Izvestiya Sibirskogo Otdeleniya Akademii Nauk SSSR, Seriya Biologicheskikh Nauka 10: 100–103.

Nekrasova TP. 1978b. Losses of cones and seeds and the potential seed yield of Abies sibirica. Lesovedenie 2: 8–45.

Nekrasova TP. Ryabinikov AP. 1978. Variation in fruiting of Abies sibirica. Referativnyi Zhurnal 36: 367.

Neubacher F. 1959. Sowing silver fir in winter in a forest worker's hut for transplanting office the them. Nekrasova TP. 1978a. Parthenospermy and parthenocony in Abies sibir-

ubacher F. 1959. Sowing silver fir in winter in a forest worker's hut for transplanting after the thaw. Allgemeine Forstzeitung 70 (1/2): 13 - 14.

Neuhoferova P. 1994. Cryopreservation of seed of European beech, sessile oak and silver fir, and embryos and axillary buds of sessile oak. Lesnictvi–Forestry 40: 519–522.

Nyholm I. 1956. Germination tests on A. alba. Dansk Skovforenings Tidsskrift 41: 150–159. O'Connor JP, O'Connor MA. 1984. The fir seed chalcid, Megastigmus

pinus Parfitt (Hym.,Torymidae), new to Ireland. Entomologists Monthly Magazine 120: 1440–1443. Okada S. 1966. Investigation of the provenance character of

Todomatsu (Abies sachalinensis) seedlings: I.The variation and the difference of the cotyledon number among the provenances and

mother trees. Journal of the Forestry Society 48:331–333. ada S. 1983. On the variation in Sakhalin fir (Abies sachalinensis Okada S. 1983. Mast.) from different areas in Hokkaido. Bulletin of the Forest Tree

Breeding Institute, Japan 1: 15–92.

Okishev BF, Pugachev AN. 1983. The fruiting of thin trees of spruce

Okishev Br, Pugachev AN. 1983. The fruiting of thin trees of spruce and fir on the Ufa plateau. Lesnoe Khozyaistvo 2: 36–38.

Oliver WW. 1974. Seed maturity in white fir and red fir. Res. Pap. PSW-99. Berkeley, CA: USDA Forest Service, Pacific Southwest Forest and Range Experiment Station. 12 p.

Ono K. 1974. Studies on 'Ezo-raigan' disease, Sclerotium germination loss, of Todo-Fir seeds. Bull. 268. Meguro, Tokyo: Government Forest Experiment Station: 49–80.

Ouden P den, Boom BK. 1965. Manual of cultivated conifers. The Hague: Martinus Nijhoff. 526 p.

Hague: Martinus Nijhoff. 526 p.
Overhulser DL, Tanaka Y. 1983. Insect damage to noble fir seed and the feasibility of protecting cone crops in natural stands. Forest Science 29: 112–116.

Owens JN. 1984. Bud development in grand fir. Canadian Journal of Forest Research 14: 575–588. Owens JN, Molder M. 1974. Bud development in western hemlock: 2. Owens JN. 1984.

Initiation and early development of pollen cones and seed cones. Canadian Journal of Botany 52: 283–294. Owens JN, Molder M. 1977a. Vegetative bud development and cone

differentiation in Abies amabilis. Canadian Journal of Botany 55:

992-1008.

- Owens JN, Molder M. 1977b. Sexual reproduction of Abies amabilis. Canadian Journal of Botany 55: 2653–2667.

 Owens JN, Molder M. 1985. The reproductive cycles of the true firs. Victoria, BC: British Columbia Ministry of Forests, Forestry Branch,
- Research Division. 32 p. Owens JN, Morris SJ. 1998. Factors affecting seed production in amabilis fir (Abies amabilis (L.) Mill.). Canadian Journal of Forest Research 28: 1146–1163.
- Owston PW. 1979. Production of container-grown true firs in Pacific Coast greenhouse facilities. Proceedings [limited distribution], True Fir Management Cooperative Symposium, Regeneration and Management of Young True Fir Stands. Redding, California, 1979: 1 p. Owston PW, Kozlowski TT. 1981. Growth and cold-hardiness of

container-grown Douglas-fir, noble fir, and Sitka spruce seedlings in simulated greenhouse regimes. Canadian Journal of Forest Research 11: 465–474.

Packee EC, Oliver CD, Crawford PD. 1982. Ecology of Pacific silver fir. Management of True Fir in the Pacific Northwest Symposium; 1981; Seattle/Tacoma, WA. Contrib. 45. Seattle: University of Washington, Institute of Forest Resources: 20–34.

Institute of Forest Resources: 20–34.

Paiero P, Piussi P. 1964. Tests of pre-treatment of seed for use in forest nurseries. Italia Forestale e Montana 19: 67–72.

Panetsos CP. 1975. Monograph of Abies cephalonica Loudon. Annales Forestales Anali za Sumarstvo 7/1, Zagreb: 1–22.

Panov A. 1949. Physiological maturity and periodicity of seed years in forest tree species. Sumarski List 73: 334–345, 407–413.

Parducci L, Szmidt AE. 1997. Genetic variation among nine Mediterranean Abies species based on PCR-RFLP analysis of chloroplast DNA. Proceedings, International Conference on Biodiversity and Bioresources: Conservation and Utilization: 1997: Phuket. and Bioresources: Conservation and Utilization; 1997; Phuket,

Thailand: 87.
Parducci L, Szmidt AE. 1998. PCR-RFLP analysis of cpDNA in the genus Abies. Proceedings, 18th International Congress of Genetics; 1998; Beijing: 110.

Parducci L, Szmidt AE. 1999. Genetic variation of the chloroplast genome in ten *Abies* species based on PCR-RFLP analysis. Theoretical and Applied Genetics 98: 802–808.

Parducci L, Szmidt AE, Anzidei M, Madaghiele A, Vendramin GG. 1999. Parducci L, Szmidt AE. 1999.

Family structure in Abies nebrodensis (Lojac.) Mattei and differentiation from related Abies species using allozymes and chloroplast microsatellites. In: Fontdevila A, ed. Proceedings, VII International Congress of the European Society for Evolutionary Biology (ESEB); 1999; Barcelona: 225.

Parducci L, Szmidt AE, Madaghiele A, Anzidei M, Vendramin GG. 2000. Genetic variation at chloroplast microsatellites (cpSSR) in Abies

Genetic variation at chloroplast microsatellites (cpSSR) in Abies nebrodensis (Lojac.) Mattei and in three neighbouring Abies species. Theoretical and Applied Genetics 102: 733–740.

Parducci L, Szmidt AE, Villani F, Wang X-R, Cherubini M. 1996. Genetic variation of Abies alba (Mill.) in Italy. Hereditas 125: 11–18.

Parducci L, Villani, F, Cherubini M, Szmidt AE. 1993. Genetic variation of Italian Abies alba Mill. populations. Proceedings, Fourth Congress of the European Society for Evolutionary Biology (ESEB); 1993; Montpellier, France: 336.

Parker WH. Maze I. 1984. Intraspecific variation in Abies lasiocarba.

Parker WH, Maze J. 1984. Intraspecific variation in *Abies Iasiocarpa* from British Columbia and Washington. American Journal of Botany 71: 1051–1059.

Parker WH, Maze J, Bradfield GE. 1981. Implications of morphological and anatomical variation in Abies balsamea and A. Iasiocarpa (Pinaceae) from western Canada. American Journal of Botany 68:

Parmete JR Jr, Scharpf RF. 1963. Dwarfmistletoe on red fir and white fir

in California. Journal of Forestry 61: 371–374.
Pascual L, Garcia FJ, Perfectti F. 1993. Inheritance of isozyme variations in seed tissues of *Abies pinsapo* Boiss. Silvae Genetica 42: 335–340.
Pavlenko IA. 1972. Preparation of seeds of *Abies holophylla* for sowing

Pearson GA. 1931.

in the Maritime Province. Lesnoi Zhurnal 15:160–161.
Irson GA. 1931. Forest types in the Southwest as determined by climate and soil. Tech. Bull. 247. Washington, DC: USDA. 144 p.

Pedro White JL, White MD. 1986. Squirrel behaviour influences quality of cones and seeds collected from squirrel caches: field observations. In: Shearer RC, comp. Proceedings, Symposium on Conifer Tree Seed in the Inland Mountain West; 1985; Missoula, MT. Gen. Tech. Rep. INT-203. Ogden, UT: USDA Forest Service, Intermountain Forest and Range Experiment Station: 223–224.

Peek JM. 1974. Initial response of moose to a forest fire in northeast-ern Minnesota. American Midland Naturalist 91: 435–438.

Pelton S. 1997. Correspondence, Oct. 1997. Maple Ridge, BC: Pelton Reforestation Ltd.

Penka M, Cermak J, Tesarik K. 1977. Chromatographic determination of monoterpene hydrocarbons and alcohols contained in the resin from Abies alba Mill. seeds. Acta Universitatis Agriculturae, Brno, Ser. C (Facultas Silviculturae) 46: 147–169.

Pfister RD. 1966. Artificial ripening of grand fir cones. Northwest

Science 40: 103–112.

Pfister RD. 1967. Maturity indices for grand fir cones. Res. Note INT-58. Ogden, UT: USDA Forest Service, Intermountain Forest and Range Experiment Station. 7 p.
Pfister RD, Woolwine PC. 1963. Insect damage in grand fir cones. Res. Note INT-8. Ogden, UT: USDA Forest Service, Intermountain Forest

and Range Experiment Station. 3 p.
Pigott D. 1994. Collection methods of Abies sp. In: Konishi J, Barber B, comps. and eds. Proceedings, Abies spp. Workshop: Problems and Solutions; 1994; Parksville, BC. Victoria, BC: British Columbia Ministry of Forests: 9-11.

of Forests: 9–11.

Pojar J, MacKinnon A. 1994. Plants of coastal British Columbia.

Vancouver, BC: Lone Pine Publishing, 527 p.

Pollock BM, Roos EE. 1972. Seed and seedling vigor. In: Kozlowski TT, ed. Seed biology. New York: Academic Press: 313–387.

Portlock FT, comp. 1996. A field guide to collecting cones of British Columbia conifers. British Columbia Tree Seed Dealers' Association. Canada/British Columbia Forest Resource Development. Victoria: Canadian Forestry Service/British Columbia Ministry of Forests: FRDA II. 91 p.

Ilsen KM. 1996. Prolonged cold, moist pretreatment of conifer seeds at controlled moisture content. Seed Science and Technology Poulsen KM. 1996. 24: 75-87

Powell GR. 1970. Post-dormancy development and growth of

microsporangiate and megagasporangiate strobili of *Abies balsamea*. Canadian Journal of Botany 48:419–428. vell GR. 1972. Some observations on the transition from female bearing to male bearing in balsam fir. In: Schreiner EJ, ed. Proceedings, 19th Northeastern Forest Translampur constants. Powell GR. 1972. 19th Northeastern Forest Tree Improvement Conference. 1971; University of Maine, Orono. Upper Darby, PA: Northeastern Forest

University of Maine, Orono, Opper Dailoy, 17 at 18. Experiment Station: 18–26.

Powell GR. 1973. The spruce budworm and megasporangiate strobilion of balsam fir. Canadian Journal of Forest Research 3: 424–429.

Powell GR. 1977. Biennial strobilus production in balsam fir. (Abies

balsamea): a review of its morphogenesis and a discussion of its apparent physiological basis. Canadian Journal of Forest Research 7: 547-555

Powell GR. 1979. Influence of position in the crown on cone size and seed yields of *Abies balsamea*. In: Bonner FT, ed. Proceedings, IUFRO/USFS/Mississippi State University International Symposium on Flowering and Seed Development in Trees; 1978; Starkville, MS. New Orleans: USDA Southern Forest Experiment Station: 122–137. Pribylova MV. 1975. Diptera as dangerous pests of Abies nordmanniana

seeds. Lesovedenie 6: 51–57.

Prisyazhnyuk AA. 1960. Fungal diseases of seed and cones of conifers. Lesnoi Zhurnal 3:31–37.

Puri GS, Gupta RK. 1968. Ecology of silver firs in western Himalayas. Tropical Ecology (Varanasi) 9: 1–16. Pyle RS. 1992. Handbook for butterfly watchers. Boston: Houghton

Pyle RS. 1992. Handbook for butterfly watchers. Boston: Houghton Mifflin Co. 280 p.
Pyle RS. 1999. Chasing monarchs: migrating with the butterflies of passage. Boston: Houghton Mifflin Co. 307 p.
Radulescu S. 1968. Establishing a method of storing Abies alba seed in winter. Studii si Cercetari Institutului de Cercetari Forestiera Bucuresti (Silvicoltura) 26: 71–84.
Rafn J. 1915. The testing of forest seeds during 25 years, 1887–1912. Copenhagen: Langjaers Bogtrykkeri. 91 p.
Rafn J and Son. [no date, ca. 1928]. Skovfrökontoret's Fröanalyser gennem 40 Aar, 1887–1927. Udfört paa Statsfrökontrollen i Köbenhavn. 5 n.

Rahman W, Chaudhry MI. 1986. Assessment of damage to silver fir seed caused by cone-borer, *Dioryctria abietella* Schiff. Pakistan Journal

of Forestry 36: 89.

Rediske JH. 1961. Maturation of Douglas-fir seed: a biochemical study. Forest Science 7: 204–213.

Rediske JH. 1967. Cone collection, seed processing and storage: newest developments. In: Western reforestation. Proceedings, Annual Meeting Western Forest and Conservation Association, Portland, OR. Seattle, WA: Western Reforestation Coordinating Committee: 18-20.

Rediske JH, Nicholson DC. 1965. Maturation of noble fir seed: a biochemical study. For. Pap. 2. Centralia, WA: Weyerhaeuser Co. 15 p. Rehder A. 1958. Manual of cultivated trees and shrubs hardy in North America exclusive of the subtropical and warmer temperate regions. Second ed. New York: Macmillan. 920 p.

Ripple WJ, Johnson DH, Hershey KT, Meslow EC. 1991. Old-growth and mature forests near spotted owl nests in western Oregon. Journal of Wildlife Management 55: 316-318.

Riskin K. 1997. Correspondence, Aug. 1997. Eddyville, OR: Qualitree Inc.

Inc.
Robinson JF, Thor E. 1969. Natural variation in Abies of the southern Appalachians. Forest Science 15(3): 238–245.
Roe El. 1946. Extended periods of seedfall of white spruce and balsam fir. Tech. Note 261. St. Paul: USDA Forest Service, Lake States Forest Experiment Station. 1 p.
Roe El. 1948a. Early seed production by balsam fir and white spruce. Journal of Forestry 46: 529.

Roe El. 1948b. Balsam fir seed: its characteristics and germination. Res. Pap. 11. St. Paul: USDA Forest Service, Lake States Forest Experiment Station. 13 p.

Rohmeder E. 1951. Beitrage zur Keimungsphysiologie der Forstpflanzen Contributions to the physiology of germination of forest plants].

Munich: Bayerischer Landswirtschafts. 140 p. Rohmeder E. 1953. Long storage of Abies albo nmeder E. 1953. Long storage of *Abies alba* seed. Allgemeine Forstzeitschrift 8: 117–119.

Rohmeder E. 1960a. Bastardierung der Gattung Abies [Hybridization in the genus Abies; abstract]. Silvae Genetica 9: 136–137.

Rohmeder E. 1960b. Guteuntersuchungen am Saatgut der Abies grandis [Testing the seed quality of Abies grandis]. Allgemeine Forstzeitschrift 15: 105–106.

Rohmeder E, Eisenhut G. 1961. Bastardierungsversuche an der

Rohmeder E, Eisenhut G. 1961. Bastardierungsversuche an der Gattung Abies [Studies on hybridization in the genus Abies]. Allgemeine Forstzeitschrift 16: 495–497. Rohmeder E, Schönbach H. 1959. Genetik und Züchtung der Waldbäume. Berlin: Paul Parey. 338 p. Roller KJ. 1967. Preliminary report on the possible occurrence of hybrid firs in north-central Alberta. Bi-Monthly Research Notes 23. Ottawa: Canada Department of Forestry and Rural Development,

Forestry Branch]: 10.

Rooke H. 1994. Abies spp. cone and seed processing. In: Konishi J, Barber B, comps. and eds. Proceedings, Abies spp. Workshop: Problems and Solutions; 1994; Parksville, BC. Victoria: British Columbia Ministry of Forests: 12–14.

Rooke H. 1997. Personal communication. Surrey: British Columbia Ministry of Forests, Tree Seeds Centre.

Rudolf PO. 1940. When are pine cones ripe? Proceedings of the Minnesota Academy of Science 8: 31–38.

Rudolf PO. 1950. Cold soaking: a short-cut substitute for stratification? Journal of Forestry 48: 31–32.

Rudolf PO. 1952. Low temperature seed storage for western conifers. Misc. Rep. 20. St. Paul, MN: USDA Forest Service, Lake States Forest Experiment Station. 8 p.

Rushforth KD. 1983. Abies chengii, a previously overlooked Chinese silver fir. Notes of the Royal Botanical Gardens Edinburgh 41: 333-338.

Rushforth KD. 1984. Botanical Gardens Edinburgh 41: 535–540.
Rushforth KD. 1986. Botanical Gardens Edinburgh 43: 269–275.
Rushforth KD. 1987. Conifers. New York: Facts on File Publications.

232 p.
Rushforth KD. 1989. Two new species of *Abies* (Pinaceae) from western Mexico. Notes of the Royal Botanical Gardens Edinburgh 46:

Rutar R. 1991. Determination of seed viability of fir (Abies alba). Sjemenarstvo 8: 3–6, 145–148. Rutar V, Kovac M, Lahajnar G. 1989. Nondestructive study of liqu Rutar R. 1991.

Nondestructive study of liquids in single fir seeds using nuclear magnetic resonance and magic angle sample spinning. Journal of the American Oil Chemists' Society 66:

Salazar ME. 1991. Development of treatments to improve seed germination, and effect of nitrogen on seedling growth of Abies guatemalensis Rehder. [MS thesis]. Raleigh, NC: North Carolina State University, College of Forest Research. 118 p.

Sanftleben H. 1989. Isoproturon: an active compound for nurseries?

Deutsche Baumschule 41: 534–535. Saralidze GM, Homeriki GK. 1964. Ma Lesnoe Khozyaistvo 17: 72–73. Machines for extracting tree seeds.

Sato K. 1962. Studies on the control of damping off of forest tree seedlings by seed treatment with fungicides. Bull. 139. Meguro, Tokyo: Government Forest Experiment Station: 163–175. Sato Y. 1940. On seed fall in mixed stands of *Abies sachalinensis* and

Picea jezoensis. Res. Bull. 11. Hokkaido, Japan: Hokkaido University, College of Experimental Forestry: 1–18. Savcenko AM. 1966. Seed-dispersal distance of Abies sibirica in plains

forests. Trudy Sibirskogo Nauchno Issledovateľskogo Institut Lesnoj Promyhslennosti 14: 3–5.

Promyhslennosti 14: 3–5.
Sawyer JO, Thornburgh DA. 1977. Montane and subalpine vegetation of the Klamath Mountains. In: Barbour MG, Major J, eds. Terrestrial vegetation of California. New York: John Wiley & Sons: 699–732.
Scerbakova MA. 1964. Determining conifer seed quality by radiography. Lesnoe Khozyaistvo 17: 52–56.
Schmidt WC, Lotan JE. 1980. Phenology of common forest flora of the northern Rockies—1928 to 1937. Res. Paper INT-259. Ogden, UT: LISDA Forest Service Intermountain Forest and Range Experiment USDA Forest Service, Intermountain Forest and Range Experiment

Station. 20 p. Schooley HO. 1975. Cone production of balsam fir damaged by

balsam woolly aphid. Forestry Chronicle 51: 105–107. Schooley HO. 1976. Effect of balsam woolly aphid on co Effect of balsam woolly aphid on cone and seed production by balsam fir. Forestry Chronicle 52: 237-239.

ooley HO. 1978. Effect of spruce budworm on cone production of balsam fir. Forestry Chronicle 54: 298–301. Schooley HO. 1978.

Schroeder S. 1989a. Outcrossing rates and seed characteristics in damaged natural populations of Abies alba Mill. Silvae Genetica 38: 185-189.

Schroeder S. 1989b. Silver fir in south Germany: genetic variation, clines, correlations. Allgemeine Forst- und Jagdzeitung 160: 100–104. Schroeder S. 1989c. Isozyme polymorphisms in silver fir (*Abies alba Mill.*). Silvae Genetica 38: 130–133.

Schubert GH. 1954. Viability of various coniferous seeds after cold

Schubert GH. 1954. Viability of various conferous seeds after cold storage. Journal of Forestry 52: 446–447.

Schutt P. 1991. The species of fir of Europe and Asia Minor. Basel: Birkhauser Verlag. 132 p.

Schwenke HJ. 1956. Raising A. nobilis (= procera) in the nursery. Forschungsberichte des Landes Nordrhein–Westfalen 2: 116–127.

Schwenke HJ. 1961. Raising Abies procera Rehd. Forst- und Holzwirt 16: 263–264.

16: 263–264. Scurlock JH, Mitchell RG, Ching KK. 1982. Insects and other factors

affecting noble fir seed production at two sites in Oregon.
Northwest Science 56: 101–107.

Seal DT, Matthews JD, Wheeler RT. 1965. Collection of cones from standing trees. For. Rec. 39. London: Her Majesty's Stationery Office.

standing trees. For Technology of Standing trees. For Technology of Seiler JR, Kreh RE. 1987. The effect of chilling and seed source on the growth of containerized seedlings of Fraser fir (*Abies fraseri* [Pursh] Poir.). Tree Planters' Notes 38(2): 19–21.

Sharma HP, Sharma KC, Singh O. 1987. Nursery technology of silver fir (*Abies pindrow* Spach). Indian Journal of Forestry 10: 80–82.

Shea PJ. 1989a. Interactions among phytophagous insect species colonizing cones of white fir (Abies concolor). Oecologia (Berlin) 81: 104–110.

a PJ. 1989b. Phytophagous insect complex associated with cones of white fir, *Abies concolor* (Gord. and Glend.) Lindl., and its impact on seed production. Canadian Entomologist 121: 699–708. Shea PJ. 1989b.

Shearer RC, Tackle D. 1960. Effect of hydrogen peroxide on germination in three western conifers. Res. Note 80. Ogden, UT: USDA Forest Service, Intermountain Forest and Range Experiment Station.

Sheedy G. 1974. Effets comparés de divers fertilisants sur la production de semences du sapin baumier. Note 3. Ste.-Foy, QC:
Gouvernment de Quebec, Ministère des Terres et Forêts, Direction
Générale des Forêts, Service de la Recherche. I I p.
Sheedy G. 1978. Effets de sept traitments de fertilization sur la production des copes et de grapies d'un payalement de service ha

duction des cones et de graines d'un peuplement de sapin baumier age de 60 ans. Note 8. Ste.-Foy, QC: Gouvernment de Quebec, Ministère des Terres et Forêts, Direction Générale des Forêts,

Ministere des Ierres et Forets, Direction Generale des Forets, Service de la Recherche. 10 p.
Sidhu SS, Staniforth RJ. 1986. Effects of atmospheric fluorides on foliage, and cone and seed production in balsam fir, black spruce, and larch. Canadian Journal of Botany 64: 923–931.
Silen RR, Critchfield WB, Franklin JF. 1965. Early verification of a hybrid between noble and California red firs. Forest Science 11: 460–462.

Simak M. 1970. Germination analyses of Abies alba seed. Proceedings of the International Seed Testing Association 35: 361–367.

Simak M. 1973. Separation of forest seed through flotation. In: Simak M, Kamra SK, eds. Proceedings, IUFRO WP S2.01.06 International Symposium on Seed Processing, Bergen, Norway, 1973; Volume 1, Paper 16. Stockholm: Royal College of Forestry, 10 p.

Simak M. 1984. A method for removal of filled-dead seeds from a sample of *Pinus contorta*. Seed Science and Technology 12: 767–775. Singh H, Owens JN. 1981. Sexual reproduction in subalpine fir (Abies

lasiocarpa). Canadian Journal of Botany 59: 2650–2666. Singh H. Owens JN. 1982. Sexual reproduction in grand fir (Abies gran-

Singh H. Owens JN. 1982. Sexual reproduction in grand fir (Abies grandis). Canadian Journal of Botany 60: 2197–2214.
Singh O, Bhagat S. 1989. Effect of soil fumigation on the incidence of damping off in silver fir nurseries. Van Vigyan 27: 207–209.
Singh O, Singh V. 1990. Germination and growth of spruce and silver fir in relation to covering media. Indian Forester 116: 278–282.
Singh RV, Singh V. 1981. Preliminary studies on the quality of spruce and silver fir seed as affected by its source. Indian Forester 107: 571–577 571-577.

Singh RV, Singh V. 1984. Germination of silver fir (Abies pindrow Spach) as affected by depth of sowing. Indian Journal of Forestry 7: 328-329.

Singh V, Singh RV. 1984a. Seed dispersal, seed germination and seedling establishment in natural forests of silver finand spruce: I. Seed dis-

persal pattern. Indian Forester 110: 529–539.

Singh V, Singh RV. 1984b. Seed dispersal, seed germination and seedling establishment in natural forests of silver fir and spruce: 2. Seed germination and seedling establishment. Indian Forester 110: 632–639.

Singh V, Singh O, Sharma HP. 1986. Germination of silver fir (Abies)

pindrow) seed as affected by moisture stress. Indian Journal of Forestry 9: 293–295.
Singh V, Sah VK, Bana OPS, Singh V. 1991. Effect of cone diameter on

seed yield, moisture content and germination in silver fir (Abies pindrow Spach). Van Vigyan 29: 218–222.

- Sjoberg NE. 1974. The Styroblock container system. In: Tinus RW, Stein WI, Balmer WE, eds. Proceedings, North American Containerized Forest Tree Seedling Symposium; Denver, CO. Pub. 68. Lincoln, NB: Great Plains Agricultural Council: 217–228.

 Skrzypczynska M. 1982. Pests of cones and seeds of Abies alba at
- elected sites in the Sadecki Beskids in 1976–80. Acta Agraria et Silvestria, Series Silvestris 21: 79-97.
- Skrzypczynska M. 1984. Preliminary studies on entomofauna of cones of Abies alba in Ojcowski and Tatrzanski National Parks in Poland. Zeitschrift für Angewandte Entomologie 98: 375–379.
- Skrzypczynska M. 1985. Gall-midge (Cecidomyiidae, Diptera) pests in seeds and cones of coniferous trees in Poland. Zeitschrift für
- Angewandte Entomologie 100: 448–450. Skrzypczynska M. 1989a. *Megastigmus suspectus* Borr. (Hymenoptera yoczynska i 1707a. Megadagina suspectus Bori (Tymerloptera Torymidae) and Resseliella piceae Seith. (Diptera, Cecidomyiidae) within fir (Abies alba Mill.) stands in Poland in 1986. Acta Agraria et Silvestria, Series Silvestris 28: 3–16.
- Skrzypczynska M. 1989b. Review of insects found in cones of Abies zpczylska in 1767b. Neview of lisects found in Colles of Ables alba Mill. in Poland. In: Miller GE, comp. Proceedings, IUFRO WP S2.07-01 3rd Cone and Seed Insects Working Party Conference; 1988; Victoria, BC. Victoria, BC: Forestry Canada, Pacific Forestry Centre: 42-49
- Centre: 42–49.

 Skrzypczynska M, Krolik R, Piatek H, Lokacijewski G, Kurzeja M. 1990.

 Cone entomofauna of fir (Abies alba Mill.) of Beskid Sadecki Mts. in Poland in 1986–1988. Journal of Applied Entomology 110: 82–91.

 Skrzypczynska M, Sikora Z, Guzek R. 1995. Cono- and seminiphagous insects of fir Abies alba Mill. in the Babia Gora National Park and its surroundings in southern Poland. Anzeiger für Schaedlingskunde, Pflanzen- und Umweltschutz 68: 34–36.

 Skrzypczynska M Wisniowski B, Dembinska F, Koziol M, 1988. Insect
- Skrzypczynska M, Wisniowski B, Dembinska F, Koziol M. 1988. Insect pests of Abies alba cones and seeds in selected parts of Roztocze National Park (Poland) in 1982–86. Acta Agraria et Silvestria, Series
- Silvestris 27: 3–16.
 Smirnov AA. 1991. Dynamics of seed dispersal in *Abies mayriana*. Lesovedenie 4: 96–99.
 Smith CC. 1968. The adaptive nature of social organization in the genus of tree squirrels *Tamiasciurus*. Ecological Monographs 38: 31–63.
- Smith JP, Berg K. 1988. Inventory of rare and endangered vascular plants of California. 4th. ed. Spec. Pub. 1. Sacramento: California Native Plant Society. 168 p.
- Smith R. 1982. Utilization of true firs. In: Oliver CD, Kenady RM, eds. Proceedings, Biology and Management of True Fir in the Pacific Northwest Symposium; 1981; Seattle/Tacoma, WA. Contrib. 45. Seattle: University of Washington, Institute of Forest Resources: 239-242
- Snyder J. 1997. Correspondence, Aug. 1997. Parkdale, OR: Lava
- Nursery. Snyder JL. 1976. der JL 1976. Maturation of noble fir (Abies procera) and grand fir (Abies grandis) seed [MS thesis]. Corvallis: Oregon State University.
- Soljanik I. 1950. Planning for sowing of forest seed in nurseries and at site. Sumarski List 74: 341–346.
- site. Sumarski. List 74: 341–346.

 Sorensen FC, Campbell RK, Franklin JF. 1990. Geographic variation in growth and phenology of seedlings of the Abies procera/A. magnifica complex. Forest Ecology and Management 36: 205–232.

 Sorensen FC, Franklin JF. 1977. Influence of year of cone collection on cotyledon number in Abies procera. Silvae Genetica 26: 41–43.

 Sorensen FC, Franklin JF, Wollard R. 1976. Self-pollination effects on condition and condition the state in public for Exercise 22: 1559.
- seed and seedling traits in noble fir. Forest Science 22: 155–159. Souleres G. 1965. Variation in seed production and germinative
- capacity of Abies alba. Revue Forestiere Française 17:219-30. Speers CF. 1962. Fraser fir seed collection, stratification, and
- germination. Tree Planters' Notes 53: 7-8. Speers CF. 1967. Insect infestation distorts Fraser fir seed tests. Tree
- Planters' Notes 18(1): 19-21. Speers CF. 1968. Balsam fir chalcid causes loss of Fraser fir seed. Tree
- Planters' Notes 19(2): 18-20. Speers CF. 1969. Megastigmus specularis Walley infests fir seed from Canada to North Carolina. Tree Planters' Notes 20(2): 28–29.
- Speers CF. 1974a. Pine seed chalcid transcontinental in range. Tree
- Planters' Notes 25(2): 24.

 Speers CF. 1974b. Fraser fir seed storage and germination: some new data. Tree Planters' Notes 25(3): 19.

 Stanwood PC, Bass LN. 1978. Ultracold preservation of seed germplasm. In: Li PH, Sakai A, eds. Plant cold hardiness and freezing stress: mechanisms and crop implications. New York, Academic Press: 361-371
- St.-Clair JB, Critchfield WB. 1988. Hybridization of a Rocky Mountain fir (Abies concolor) and a Mexican fir (Abies religiosa). Canadian Journal of Forest Research 18: 640–643.
 Steele R, Pfister RD, Ryker RA, Kittams JA. 1981. Forest habitat types of central Idaho. Gen. Tech. Rep. INT-114. Ogden, UT: USDA Forest
- Service, Intermountain Forest and Range Experiment Station. 138 p

- Stein WI. 1951. Germination of noble and silver fir seed on snow. Journal of Forestry 49: 448–449.
- Stein WI. 1967. Laboratory seed tests: are they doing the job? In: Western reforestation. Proceedings, Annual Meeting Western Forest and Conservation Association, Portland, OR. Seattle: Western
- Reforestation Coordinating Committee: 20–23. Stein WI, Slabaugh PE, Plummer AP. 1974. Harvesting, processing, and storage of fruits and seeds. In: Schopmeyer CS, tech. coord. Seeds of woody plants in the United States. Agric. Handbk. 450. Washington, DC: USDA Forest Service: 98–125.
- DC: USDA Forest Service: 98–125.

 Steinhoff RJ. 1978. Distribution, ecology, silvicultural characteristics, and genetics of *Abies grandis–Abies concolor* complex. In: Proceedings, Joint Meeting of Working Parties S2.02-05 Douglas fir provenances, S2.02-06 lodgepole pine provenances, S2.02-12 Sitka spruce provenances and S2.02-14 *Abies* provenances. Vancouver, BC: Volume I. Victoria: British Columbia Ministry of Forests: 123–132.

 Stilinovic S, Tucovic A. 1971. Preliminary study on seed of *Abies concolor* from the seed stand at Avala [Yugoslavia]. Glasnik Sumarskog Fakulteta, Univerzitet u Beogradu 39: 95–102.

 Stoeckeler JH, Jones GW. 1957. Forest nursery practice in the Lake States. Agric. Handbk. 110. Washington, DC: USDA Forest Service: 1–124.

- Stubley D. 1998. Correspondence, February 1998. Surrey: British Columbia Ministry of Forests, Tree Seed Centre.

 Sutherland JR. 1979. The pathogenic fungus Caloscypha fulgens in stored conifer seeds in British Columbia and relation of its incidence to ground and squirrel-cache collected cones. Canadian Journal of Forest Research 9: 129–132. Suyama Y, Kawamuro K, Kinoshita I, Yoshimura K, Tsumura Y, Takahara H.
- 1996. DNA sequence from a fossil pollen of *Abies* spp. from Pleistocene peat. Genes and Genetic System 71: 145–149. Suyama Y, Tsumura Y, Ohba K. 1992. Inheritance of isozyme variants
- and allozyme diversity of Abies mariesii in three isolated natural
- populations. Journal of the Japanese Forestry Society 74: 65–73. Suyama Y, Tsumura Y, Ohba K. 1997. A cline of allozyme variation in Abies mariesii. Journal of Plant Research 110: 219–226.
- Sweeney JD, El-Kassaby YA, Taylor DW, Edwards DGW, Miller GE. 1991. Applying the IDS method to remove seeds infested with the seed chalcid Megastigmus spermotrophus Wachtl, in Douglas-fir, Pseudotsuga menziesii (Mirb.) Franco. New Forests 5: 327–334.

 Talley SN. 1974. The ecology of Santa Lucia fir (Abies bracteata), a narrow endemic of California [PhD thesis]. Durham, NC: Duke
- University. 209 p. [Dissertation Abstracts International B 35: 3767–3768].
- aka Y. 1982. Biology of Abies seed production. In: Oliver CD, Kenady RM, eds. Proceedings, Biology and Management of True Fir in the Pacific Northwest Symposium; 1981; Seattle/Tacoma, WA. Contrib. Tanaka Y. 1982. 45. Seattle: University of Washington, Institute of Forest Resources: 103-111.
- Tanaka Y, Edwards DGW. 1986. An improved and more versatile
- Tanaka Y, Edwards DGW. 1986. An improved and more versatile method for prechilling Abies procera Rehd. seeds. Seed Science and Technology 14: 457–464.
 Thanos CV. 2003a. Mt. Ida in mythology and classical antiquity: a plant scientist's approach. Proceedings, 1st National Symposium on the Past, Present, and Future of the Kasdaglari Mountains; 2001; Ankara: Engineers, Turkish Chamber of Forest, 14 p.
 Thanos CV. 2003b. The geography of Theophrastus' life and of his botanical writings. In: Karamanos A, Thanos CA, eds. Proceedings, Theophrastus 2000—Biodiversity and Natural Heritage in the Aegean: 2000: Frerssos-Sigri. Lesbos. Greece. Athens. 13 p.
- Aegean; 2000; Ererssos-Sigri, Lesbos, Greece. Athens. 13 p.
 Thompson M. 1997. Correspondence, Sept. 1997. Sublimity, OR: Silver Mountain Christmas Trees.
- Tillisch ET. 1952. Abies grandis: its possibilities in Danish forestry. Dansk Skovforening Tidsskrift 37: 139–205.
 Tocci AV. 1966. Preparation and storage of silver fir seed. Monti e Boschi 17: 39–53.

- Boschi 17: 39–53.

 Tokarz Z. 1974. Trials in storing seed of silver fir, beech and oak over one growing season. Sylwan 118: 53–56.

 Toth J. 1973. The damage caused by the Megastigmus pest of cedar in France. Revue Forestiere Francaise 25: 576.

 Toumey JW, Stevens CL. 1928. The testing of coniferous tree seeds at the School of Forestry, Yale University, 1906–1926. Bull. 21. New Haven, CT: Yale University School of Forestry, 46 p.

 Triebwasser M. 1997. Correspondence, Sept. 1997. Aurora, OR: Weverhaeuser Company Aurora Forest Nursery

- Weyerhaeuser Company, Aurora Forest Nursery.

 Trimble P. 1997. Correspondence, Sept. 1997. Camino, CA: USDA Forest Service, Placerville Nursery.

 Tsumura Y, Suyama Y. 1998. Differentiation of mitochondrial DNA polymorphisms in populations of five Japanese Abies. Evolution 52: T031-1042.
- Tsumura Y, Taguchi H, Suyama Y, Ohba K. 1994. Geographical decline of chloroplast DNA variation in *Abies mariesii*. Theoretical and Applied Genetics 89: 922–926.

Tulstrup NP. 1952. Skovfrø: nogle praktiske oplysninger. Dansk

Skovforenings Frøudvalg [Springforbi]. 70 p.
Tumbarello G. 1960. The storage of Abies alba seed. Italia Forestale e

Montana 15: 176–182.
Turner NJ. 1998. Plant technology of First Peoples in British Columbia.
Vancouver: University of British Columbia Press. 256 p.
Turpin P. 1963. An inexpensive installation for extracting the seed of

firs. Revue Forestiere Francaise 15: 922–930.

Ujiie M, Katayose T, Kudoh H. 1991. Seasonal changes of chemical components in the cones from various clones of Abies sachalinensis in a seed orchard and germination test of the mature seeds. Res. Bull. 48. Hokkaido, Japan: Hokkaido University, College of Experimental Forestry: 157–182.

USDA FS [Forest Service]. 1948. Woody-plant seed manual. Misc. Pub. 654. Washington, DC: USDA Forest Service. 416 p.

USDA FS [Forest Service]. 1992. Every species counts: research on threatened, endangered, and sensitive plants and animals. Prog. Aid 1481. Washington, DC: USDA Forest Service. 20 p. Vabre-Durrieu A. 1956. Le froid et les graines de quelques Abiétacées

The reaction to cold of some species of Abietineae]. Travaux du Laboratoire Forestier de Toulouse 1(5) Art. 29: 1-6. Vacowicz P. 1997. Correspondence, Sept. 1997. Oliver, BC: K & C

Silvicultural Farms

Veblen, TT. 1978. Guatemalan conifers. Unasylva 29 (118): 25-30. Vetrova VP. 1992. Variation of seed and cover scales in Abies sibirica. Lesovedenie I(2):67-71.

Vidakovic M. [Soljan M, trans.] 1991. Conifers: morphology and variation. Croatia: Graficki Zavod Hrvatske. 754 p. Vilmorin R de. 1944. Note on the conservation of the germinative

capacity of the seed of *Abies pectinata*. Compte Rendu des Seances de l'Académie d'Agriculture de France 17: 509–512.

Vladyshevskii DV, Shtarker VV. 1982. Utilization of *Abies sibirica* seeds

by vertebrates. Lesovedenie 4: 26-30.

Vlase I. 1960. Factors favourable to the maintenance of germinability in seed of *Abies alba*. Revista Padurilor 75: 476–80.

Vlase I, Iesan T. 1959. 74: 697–700. Raising Abies alba in the nursery. Revista Padurilor

Von Rudloff E. 1976. Chemosystematic studies in the genus Abies: 2. Leaf and twig oil analysis of grand fir. Canadian Journal of Botany 54: 1926–1931

Von Rudloff E, Hunt RS. 1977. Chemosystematic studies in the genus Abies: 3. Leaf and twig oil analysis of amabilis fir. Canadian Journal of

Botany 55: 3087–3092. Voroshilova Gl. 1983. Formation of the wing in conifer seeds. Biologijos Mosklai 8. Mokslas, Vilnius; Lietuvos TSR Mokslu Akademijos Darbai, C

serija: 81–84. Wallinger DP. 1986.

Aerial cone collection in British Columbia. In: Shearer RC, comp. Proceedings, Symposium on Conifer Tree Seed in the Inland Mountain West; 1985; Missoula, MT. Gen. Tech. Rep. INT-203. Ogden, UT: USDA Forest Service, Intermountain Forest and Range Experiment Station: 133-139.

Wang BSP 1960. The effects of stratification and incubation temperatures on the germination of grand fir (Abies grandis (Dougl.) Lindl.) seed [Master's thesis]. Vancouver: University of British Columbia. 110

Wang BSP. 1974. Tree seed storage. Pub. 1335: Ottawa: Canada Department of Environment, Canadian Forestry Service. 32 p. Wappes L. 1932. Wald und Holz ein Nachschlagebuch für die Praxis der Forstwirte, Holzhändler und Holzindustriellen. Volume 1. Berlin: J.

Neumann. 872 p. her WA. 1987. Colorado flora: western slope. Niwot: University

Weber WA. 1987. Colorado flora: western slope. Niwot: University Press of Colorado. 530 p. Wedman I. 1997. Correspondence, Aug. 1997. Black Creek, BC: Sylvan Vale Nursery Ltd.
Welch HJ. 1991. The conifer manual Vol. 1. Kluwer Academic

Publishers. Boston: 43<u>6</u> p.

WFTSC [Western Forest Tree Seed Council]. 1966. Sampling and service testing western conifer seeds. In: Stein WI, ed. Portland, OR: Western Forest Tree Seed Council/Western Forest and

Conservation Association. 36 p. Weyerhaeuser Timber Company. 1957. Annual report for 1956. Centralia, WA: Weyerhaeuser Forest Research Center: 39 p. Weyerhaeuser Timber Company. 1958. Annual report for 1957.

Centralia, WA: Weyerhaeuser Forest Research Center. 51 p. Wolfenbarger DO. 1946. Dispersion of small organisms: Distance dispersion rates of bacteria, spores, seeds, pollen and insects: incidence rates of diseases and injuries. American Midland Naturalist 35: 1–152.

Wong J. 1997. Correspondence, Oct. 1997. Telkwa, BC: Woodmere

Woodwell GM. 1961. The influence of the spruce budworm and DDT on the reproductive potential of balsam fir [Abstract]. Bulletin of the

Ecological Society of America 42: 104.

Wright JW. 1950. Summary of tree-breeding experiments by the Northeastern Forest Experiment Station, 1947-1950. Sta. Pap. 56. Upper Darby, PA: USDA Forest Service, Northeastern Forest Experiment Station. 47 p.

Yanagisawa T. 1965. Effect of cone maturity on the viability and longevity of coniferous seed. Bull. 172. Meguro, Tokyo: Government Forest

Experiment Station: 45-94.

hida S. 1960. Biochemistry of germination and low-temperature stratification of *Abies sachalinensis* Fr. Schm. seeds: 1. On the change Yoshida S. 1960. of auxin and inhibitor in the seeds during low-temperature stratification. Journal of the Japanese Forestry Society 42: 259–262.

Young JA, Young CG. 1992. Seeds of woody plants of North America. Portland, OR: Dioscorides Press: I–8.

Zavarin E, Critchfield WB, Snajberk K. 1978. Geographic differentiation of monoterpenes from Abies procera and Abies magnifica.
Biochemical Systematics and Ecology 6: 267–278.

Zavarin E, Snajberk K, Senter P. 1979. Analysis of terpenoids from seed-

coats as a means of identifying seed origin. Forest Science 25: 20-24.

Zelenin NP. 1991. Silvicultural and economic assessment of thinnings for fruiting in Pinus sibirica stands in the Altai mountains. Lesnoe

Khozyaistvo 10: 38–41. Zemanek G. 1997. Correspondence, Sept. 1997. Canim Lake, BC:

Roserim Forest Nursery.
Zentsch W. 1960. Untersuchungen zur Erhöhung des Keim.—bezm. Pflanzenprozentes bei der Tanne (Abies pectinata) [Experiments to improve germination or plant percents in A. pectinata (= alba)]. Forst

Zentsch W, Jahnel H. 1960. Tests with stratified seed at Rovershagen

State Forest Estate. Forst und Jagd 10: 81-83.

Zhang SM. 1982. Study on the cone seed pests of different needleleaved forest types in natural forest. Journal of the Northeast Forestry Institute, China 3: 21–27. Zon R. 1914. Balsam fir. Bull. 55. Washington, DC: USDA Forest

Service. 68 p.

Fabaceae—Pea family

Acacia L.

acacia

John K. Francis and Craig D. Whitesell

Dr. Francis retired from the USDA Forest Service's International Institute of Tropical Forestry;
Dr. Whitesell retired from the USDA Forest Service's Pacific Southwest
Forest and Range Experiment Station

Growth habit, occurrence, and use. The acacias include about 1,200 species of deciduous or evergreen trees and shrubs widely distributed in the tropics and warmer temperate areas (Guinet and Vassal 1978). Nearly 300 species are found in Australia and about 70 in the United States. Some 75 species are of known economic value, and about 50 of these are cultivated. Certain species of acacias— Cootamundra wattle (A. baileyana F. Muell.), Karoo thorn (A. karroo Hayne), golden wattle (A. pycnantha Benth.), and others—rank among the most beautiful of all flowering trees, and many have been planted in the warmer regions of the United States (LHBH 1976; Menninger 1962, 1964; Neal 1965). Acacias produce many benefits: collectively they yield lumber, face veneer, furniture wood, fuelwood, and tannin; and such products as gum arabic, resins, medicine, fibers, perfumes, and dyes; some are useful for reclamation of sand dunes and mine spoils, and for shelterbelts, agroforestry hedgerows, and forage; and some serve as a host for the valuable lac insect (ACTI 1980; Prasad and Dhuria 1989; Turnbull 1986). They are valuable not only to the forest but also to pastures and agricultural crops for the nitrogen that is fixed in their root nodules (Hansen and others 1988).

Green wattle, introduced to Hawaii about 1890, has been declared noxious for state land leases (Haselwood and Motter 1966). A fast-growing tree of no local value, it spreads rapidly by seeds and root suckers, crowding out other plants. More than 90 years ago, Maiden (1908) commented on the pestiferous nature of several varieties of this species in Australia. Only acacia species that do not spread by suckering should be selected for planting. Also to be avoided under most circumstances are the thorny acacias—such as sweet acacia and gum arabic tree—which are widely dispersed rangeland pests. These 2 species are know to exert allelopathic effects on plants growing near them (Hampton and Singh 1979; Singh and Lakshminarayana 1992). Reliable seed data are available on 8 species (table 1), all of

which grow naturally or are widely planted in the United States or associated territories.

Flowering and fruiting. Acacia flowers are perfect or polygamous; most of them are yellow, some are white. They usually appear in the spring or summer. The fruit is a 2-valved or indehiscent legume (pod) that opens in the late summer. The 1 or more kidney-shaped seeds (figure 1) that develop per fruit are usually released by the splitting of the legume. The seeds contain no endosperm (figure 2). Acacias begin bearing seeds between 2 to 4 years of age (Atchison 1948; Turnbull 1986). There are good seedcrops nearly every year and seed production can be quite high. Individual trees in a mangium plantation were reported to produce 1 kg (2.2 lbs) of seeds (about 100,000 seeds) annually (ACTI 1983). Seeding habits of 8 acacias are listed in table 2.

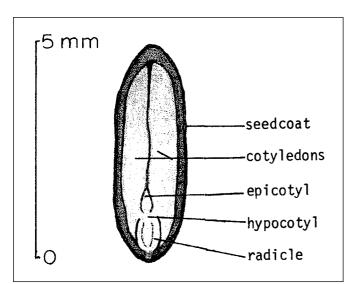
Collection, cleaning, and storage. Ripe acacia legumes are usually brown. They can be picked from the trees, or fallen legumes and seeds can be collected from underneath the trees. Collections from the ground may include legumes more than a year old. Seeds can be extracted by hammermilling, trampling, or placing the

Figure 1—Acacia, acacia: seeds (3 to 12 cm): A. melanoxylon, blackwood (**top**); A. decurrens, green wattle (**left**); A. koa, koa (**right**).



| | | Occur | Height at | |
|--|--|---------------------------------------|--|-----------------|
| Scientific name & synonym(s) | Common names | Native | US | maturity (m) |
| A. auriculiformis A. Cunningham ex Benth. | earleaf acacia | Australia | Florida & Puerto Rico | 12–30 |
| A. decurrens Willd. A. decurrens var. normalis Benth. | green wattle, black wattle, Sidney black wattle | Australia | California & Hawaii | 8–18 |
| A. farnesiana (L.) Willd. Vachellia farnesiana (L.) Wright & Arn. | sweet acacia, huisache, aroma | France & Italy | S US, Puerto Rico, & Virgin Islands | 3–5 |
| A. koa Gray | koa | Hawaii | Hawaii | 24–34 |
| A. mangium Willd. Mangium montanum Rumph. | mangium | Indonesia, New Guinea, & Australia | Hawaii & Puerto Rico | 12–30 |
| A. mearnsii de Wildeman A. decurrens var. mollis Lindl. | black wattle, green wattle, black wattle | Australia | California & Hawaii | 15 |
| A. melanoxylon R. Br. ex Ait. f. | blackwood, Australian black wood, Tasmanian blackwood, black acacia, Sally wattle | Australia | California & Hawaii | 24–36 |
| A. nilotica (L.) Willd. ex Delile A. arabica (Lam.) Willd. Mimosa nilotica L | gum arabic tree, Egyptian thorn, red heat | Asia & Africa | Puerto Rico & Virgin Islands | 3–20 |

Figure 2—Acacia melanoxylon, blackwood: longitudinal section through a seed.



legumes in a cloth bag and flailing it against the floor. Seeds are sometimes separated by feeding the legumes to cattle and collecting the seeds from the manure (NFTA 1992). Blowers and shakers will remove legume fragments and debris satisfactorily for most species. The weights of cleaned seeds for 8 species are listed in table 3 (Goor and Barney 1968; Letourneux 1957; Mangini and Tulstrup 1955; Salazar 1989; Turnbull 1986; Whitesell 1964, 1974). Seeds

of blackwood collected and cleaned in Uruguay had a purity of 93% (Whitesell 1974).

Acacia seeds are among the most durable of forest seeds and need not be kept in sealed containers, although it is still advisable to do so. If kept in a cool, dry place, the seeds of most acacia species will germinate after many years of storage. For example, 63% of green wattle seeds germinated after 17 years in storage (Atchinson 1948). Seeds of blackwood, which were air-dried to a constant weight and then stored in sealed containers, retained viability unimpaired for at least 3 months; seeds stored in the open still retained 12% viability after 51 years (Whitesell 1974). Koa seeds lying on the ground are known to have retained their ability to germinate for as long as 25 years (Judd 1920).

Pre-germination treatments. The seeds of most species have hard coats that cause poor germination unless they are first scarified by briefly treating them with sulfuric acid or soaking in hot water (Gunn 1990; Kumar and Purkayastha 1972; Natarajan and Rai 1988; Rana and Nautiyal 1989). Hot water treatment is the most practical. The seeds are placed in hot or boiling water, the source of heat removed, and the seeds allowed to soak for 3 minutes to 24 hours (Clemens and others 1977). Blackwood seeds subjected to 90 to 100 °C water for 3 minutes and than stratified at 4 °C for 4 to 6 weeks germinated at a rate of

| Species | Location | Flowering | Fruit ripening | Dispersal |
|-------------------|-------------|---------------------|----------------|------------------|
| A. auriculiformis | Florida | Mar-Apr | Jun-Jul | Aug-Dec |
| A. decurrens | California | Feb-Mar | | |
| A. farnesiana | Puerto Rico | Nov-Feb | Mar-Sep | Mar-Dec |
| A. koa | Hawaii | Jan-Jul | Jun-Jul | Feb; Jun–Nov |
| A. mangium | Puerto Rico | Mar-Apr | | May-Aug |
| A. mearnsii | California | Jun & later | Jun-Oct | Jun-Oct |
| A. melanoxylon | California | Feb–Jun | Jul-Nov | Jul-Dec or later |
| | Hawaii | May–Jun | | |
| A. nilotica | Puerto Rico | Almost continuously | All year | All year |

| Legume size (cm) | | Cleaned seeds/wt | | |
|-------------------|--------|------------------|----------------|---------------|
| Species | Length | Width | /kg | /lb |
| A. auriculiformis | 5–10 | 1.3 | 30,000-158,000 | 14,000–72,000 |
| A. decurrens | 10 | _ | 53,000-88,000 | 26,000-40,000 |
| A. farnesiana | 4–7 | 2.0 | 7,600-13,000 | 3,000-6,000 |
| A. koa | 3–6 | 1.5-2.5 | 5,300-16,300 | 2,000-7,000 |
| A. mangium | 3–12 | 1.3 | 80,000-110,000 | 36,000-50,000 |
| A. mearnsii | 5–8 | _ | 33,000–74,000 | 15,000-34,000 |
| A. melanoxylon | 4–13 | 1.0 | 44,000-88,000 | 20,000-40,000 |
| A. nilotica | 5–15 | 0.8–1.6 | 5,000-16,000 | 2.000-7.000 |

Sources: ACTI (1983), Fagg (1992), Goor (1968), Letourneux (1957), Magini and Tulstrup (1955), NFTA (1987a,b), Salazar (1989), Turnbull (1986), Whitesell (1974).

over 98% and grew 25% faster than control seedlings in the first 3 months (De Zwaan 1978). Some species also appear to require 2 to 4 months of "after-ripening" in dry storage before good germination may be obtained (Whitesell 1974). Germination is epigeal.

Germination testing. Prescriptions for official testing for acacias call for clipping, nicking, or filing through the seedcoats and soaking in water for 3 hours, or soaking seeds in concentrated sulfuric acid for 1 hour, then rinsing thoroughly (ISTA 1993). Germination should then be tested on moist blotter paper at alternating 20/30 °C or constant 20 °C for 21 days. Germination tests of acacias can also be made in flats with sand or soil. Results of tests for 8 species of acacias are given in table 4.

Nursery and field practice. After proper pretreatment, the small-seeded acacias should be covered with 6 to 12 mm (1/4 to 1/2 in) of soil. Optimum sowing depth for sweet acacia seeds was found to be 2 cm (3/4 in) (Scifres 1974). A 2:1 mixture of soil and sand proved to be a better germination medium for gum arabic tree than other mixtures of soil, sand, and manure (Bahuguna and Pyare 1990). The use of sawdust in germination mixtures was found to inhibit the germination of mangium (Newman 1989b). Sowing is done in spring in the warm temperate zone of the United States mainland and year-round in tropical areas, except during dry periods. Earleaf acacia can be grown from cuttings treated with indole acetic acid (IAA) with a high degree of success (Huang 1989). Seedlings of mangium and earleaf acacia inoculated with Bradyrhizobium and Rhizobium bacterial strains nodulated, but only the Bradyrhizobium strains fixed nitrogen (Galiana and others 1990). Blackwood is preferably outplanted as small 1.25-cm (6/10-in) stumps lifted from a seedbed 1 year after planting (Parry 1956) or as transplanted seedling 20 to 25 cm (7.8 to 9.8 in) high (Streets 1962). The best survival for koa planted in Hawaii is obtained with potted seedlings. Mangium is usually planted as potted (plastic nursery bags, or polybags) seedlings but may be planted bareroot (Webb and others 1984). Container seedlings 20 cm (7.8 in) high were recommended for earleaf acacia (Wiersum and Ramlan 1982).

Table 4—Acacia, accacia: pregermination treatments, germination test conditions, and results

| | | | Ge | rmination | test conditi | ons |
|-------------------|--------------|--------------------------------|--------|-----------|--------------|-------------|
| | | | | Temp | Duration | Germination |
| Species | Seed source | Pretreatment | Medium | (°C) | (days) | (%) |
| A. auriculiformis | Puerto Rico | None | Soil | _ | 21 | 56 |
| • | Puerto Rico | Hot water | Soil | _ | 14 | 30 |
| | Java | Warm water | Soil | _ | 85 | _ |
| A. decurrens | <u>_</u> | _ | _ | _ | _ | 74 |
| A. farnesiana | Puerto Rico | Abrasion | Paper | 79 | 30 | 56 |
| A. koa | Hawaii | Hot water | Soil | _ | 30 | 18 |
| A. mangium | Australia | Hot water | _ | | 10 | 80 |
| A. mearnsii | _ | _ | Soil | 60 | 14 | 72 |
| A. melanoxylon | Tasmania | Hot water | Paper | 77 | 60 | 70 |
| | Tasmania | Hot water | Paper | 77 | 30 | 74 |
| | Victoria | Hot water | Paper | 77 | 90 | 93 |
| | Uruguay | None | _ | | 30 | 4 |
| | Uruguay | H ₂ SO ₄ | _ | 68 | 21 | 48 |
| | Uruguay | Abrasion | _ | 68 | 28 | 26 |
| | _ | _ | Soil | | 15 | 52 |
| A. nilotica | _ | Hot water | _ | 75 | 85 | _ |
| | _ | Hot water | Soil | _ | 30 | 74 |

Sources: ACTI (1983), Francis and Rodriguez (1993), Newman (1989a), Parrotta (1992), Webb and others (1984), (1986), Whitesell (1974).

Plantable seedlings of gum arabic tree were produced in India by planting pretreated seeds in May in polybags containing a nursery mixture in full sun and fertilizing them

twice (Kumar and Gupta 1990). The use of straw mulch increased the emergence of direct-seeded sweet acacia in old fields (Vora and others 1988).

References

- ACTI [Advisory Committee on Technology Innovation]. 1980 Firewood crops, shrub and tree species for energy production. Washington, DC: National Academy of Sciences. 236 p.
- ACTI [Advisory Committee on Technology Innovation]. 1983 Mangium and other fast-growing acacias for the humid tropics.
- Washington, DC: National Academy of Sciences. 62 p. Anderson RH. 1968. The trees of New South Wales, 4th ed. Sydney, Australia: Department of Agriculture. 510 p. Atchison E. 1948. Studies on the Leguminosae: 2. Cytogeography of
- Acacia (Tourn.). American Journal of Botany 35(10): 651–655.
 Bahuguna VK, Pyare L. 1990. To study the effects of environment and different soil mixture on germination of Acacia nilotica seed at nursery stage. Journal of Tropical Forestry 5(1): 51–56.
 Barrett MF. 1956. Common exotic trees of south Florida
- (Dictyledons). Gainesville: University of Florida Press. 414 p. Clemens J, Jones PG, Gilbert NH. 1977. Effect of seed treatments on
- germination of Acacia. Australian Journal of Botany 25(3): 269–276. De Zwaan JG. 1978. The effects of hot-water-treatment and scarifica-
- tion on germination of blackwood (*Acacia melanoxylon*) seed. South African Forestry Journal 105: 40–42.
- Fagg CW. 1992. Acacia nilotica: pioneer for dry lands. NFTA 92-04.
- Paia, HI: Nitrogen Fixing Tree Association. 2 p.
 Francis JK, Rodríguez, A. 1993. Seeds of Puerto Rican trees and shrubs: second installment, Res. Note SO-374. New Orleans: USDA Forest Service, Southern Forest Research Station. 5
- Galiana A, Chaumont J, Diem HG, Dommergues 1990. Nitrogenfixing potential of Acacia mangium and Acacia auriculiformis seedlings inoculated with Bradyrhizobium and Rhizobium spp. Biology
- and Fertility of Soils 68(4): 263–272. Goor AY, Barney CW. 1968. Forest tree Forest tree planting in arid zones. New
- York: Ronald Press. 498 p.
 Guinet P.Vassal J. 1978. Hypothesis on the differentiation of the major groups in the genus Acacia (Leguminosae). Kew Bulletin 32(3): 509–527.
- Gunn BV. 1990. Germination pretreatments for selected acacia species from the Pilbara region of Western Australia. ACIAR Proceedings Series (Australia) 28: 46–50.

- Hampton CO, Singh SP. 1979. The presence of growth and germination inhibitors in the seeds of certain desert plants. Transactions of the Kansas Academy of Science 82(2): 87.
- Potential inputs of nitrogen by Hansen AP, Stoneman G, Bell DT. 1988. seeder legumes to the Jarrah forest ecosystem. Australian Forestry 51(4): 226-231.
- Haselwood EL, Motter GG, eds. 1966. Handbook of Hawaiian woods. Honolulu: Hawaiian Sugar Planters' Association. 479 p.
- Huang LS. 1989. Study on the introduction and cultural techniques of Acacia auriculiformis. Forest Science and Technology (China) 5
- IV-II.
 ISTA [International Seed Testing Association], 1993. Rules for testing seeds: rules 1993. Seed Science and Technology 21 (Suppl.): 1–259. Judd CS. 1920. The koa tree. Hawaiian Forestry and Agriculture 17(2): 30-35.
- Kumar A, Gupta BB. 1990. Production of field plantable seedlings of
- Acacia nilotica in fifty days. Indian Forester 116(4): 306–322.

 Kumar P, Purkayastha BK. 1972. Note on germination of the seeds of lac hosts. Indian Journal of Agricultural Sciences 42(5): 430–431.

 Letourneux C. 1957. Tree planting practices in tropical Asia. For. Dev. Pap. 11. Rome: FAO: 109–111.
- LHBH [Liberty Hyde Bailey Hortorium]. 1976. Hortus third: a concise dictionary of plants cultivated in the United States and Canada. New York: Macmillan: 4–7.
- Mangini E, Tulstrup NP. 1955. FAO. 354 p. Tree seed notes. For. Dev. Pap. 5. Rome:
- Maiden JH. 1908. The forest flora of New South Wales. Volume 3. Sydney, Australia: W.A. Gullick, Government Printer. 180 p.
- Menninger EA. 1962. Flowering trees of the world. New York: Hearthside Press. 336 p.
- Menninger EA. 1964. Seaside plants of the world. New York: Hearthside Press. 303 p. Munz PA. 1959. A California flora. Berkeley: University of California
- Press. 1861 p. Natarajan N, Rai RSV. 1988. Studies to maximization of germination in Acacia auriculiformis. Indian Journal of Forestry 11(4): 304–306.

- Neal MC. 1965. In gardens of Hawaii. Spec. Pub. 50. Honolulu: Bishop Museum Press. 924 p.

 Newman V. 1989a. Effects of pretreatments on germination of *Acacia mangium* (Willd.) in Sabab. FRC publication 3/89. Sandakan, Sabab:
- Forest Research Centre. 21 p.
 Newman V. 1989b. Results of media trials using sawdust on germination of *Acacia mangium* (Willd.) FRC Publication 53. Sandakan, Sabah: Forest Research Centre. 17 p.

 NFTA [Nitrogen Fixing Tree Association]. 1987. *Acacia auriculiformis*: the adaptable tropical wattle. NFTA 87-03. Waimanalo, Hl: NFTA.
- NFTA [Nitrogen Fixing Tree Association]. 1987. Acacia mangium: a fagrowing tree for the humid tropics. NFTA 87-04. Waimanalo, HI: NFTA. 2 p. Acacia mangium: a fast-
- NFTA [Nitrogen Fixing Tree Association]. 1992. Acacia nilotica: pioneer for dry lands. NFTA 92-04. Waimanalo, Hl: NFTA. 2 p. Parrotta JA. 1992. Acacia farnesiana (L.) Willd., aroma, huisache. Res. Note SO-ITF-SM-49. New Orleans: USDA Forest Service, Southern Forest Experiment Station. 6 p.
- Parrotta JA. 1994. Personal communication. Río Piedras, PR: USDA Forest Service, International Institute of Tropical Forestry
- Parry MS. 1956. Tree planting practices in tropical Africa. FAO For. Dev. Pap. 8. Rome: FAO. 302 p.
 Prasad R, Dhuria SS. 1989. Reclamation of iron-ore mined-out areas:
- biomass production efficiency of species. Journal of Tropical Forestry
- 5(1): 51–56.

 Rana U, Nautiyal AR. 1989. Coat imposed dormancy of *Acacia farnesiana* seeds. Seed Research 17(2): 122–127.

 Salazar R. 1989. Genetic variation of 16 provenances of *Acacia*
- mangium at nursery level in Turrialba, Costa Rica. Commonwealth Forestry Review 68(4): 263–272.

- Scifres DJ. 1974. Salient aspects of huisache seed germination.
- Southwestern Naturalist 18(4): 383–392.
 Singh J, Lakshminarayana K. 1992. Effect of allelopathic rhizobium of Acacia nilotica on Azotobacter chrococcum and Rhizobium cowpea. In: Tauro P, Narwal SS, eds. Allelopathy in agroecosystems. Hisar, India:
- Haryana Agricultural University. 146 p.
 Streets RJ. 1962. Exotic trees in the British Commonwealth. Oxford:
 Clarendon Press. 765 p.
 Turnbull JW. 1986. Multipurpose Australian trees and shrubs. Canberra,
 Australia: Australian Centre for International Agriculture Research.
- 316 p.
 Turnbull JW. 1987. Acacia auriculiformis: the adaptable tropical wattle.
 NFTA Highlights 87-03. Waimanalo, Hl: Nitrogen Fixing Tree
 Association. 2 p.
 PROCEDIMENTAL REPORTS OF SOLUTION OF SOLUTION OF SOLUTION OF SOL
- Vora, RS, Schumacher RW, Labus Z. 1988. Planting seeds of four South Texas native species under mulch cover. Texas Journal of Science
- 40(2): 122–127. Webb DB, Wood PJ, Smith JP, Henman GS. 1984. A guide to species selection for tropical and subtropical plantations. Trop. For. Pap. 15.
- Oxford: Commonwealth Forestry Institute. 256 p. tesell CD. 1964. Silvical characteristics of koa (*Acacia koa* Gray). Whitesell CD. 1964. Res. Pap. PSW-16. Berkeley, CA: USDA Forest Service, Pacific Southwest Forest and Range Experiment Station. 12 p. Whitesell CD. 1974. Acacia, acacia. In: Schopmeyer CS, tech. coord.
- Seeds of woody plants in the United States. Agric. Handbk. 450. Washington, DC: USDA Forest Service: 184–186. Wiersum KF, Ramlan A. 1982. Cultivation of Acacia auriculiformis on
- Java, Indonesia. Commonwealth Forestry Review 61(2): 135–144.

Aceraceae—Maple family

Acer L.

maple

John C. Zasada and Terry F. Strong

Dr. Zasada retired from the USDA Forest Service's North Central Research Station; Mr. Strong is a research silviculturalist at the USDA Forest Service's North Central Research Station, Rhinelander, Wisconsin

Growth habit, occurrence, and use. Maples—members of the genus *Acer*—are deciduous (rarely evergreen) trees; there are 148 species (de Jong 1976; Van Gelderen and others 1994). The majority of species originate in central and eastern Asia, China, and Japan (de Jong 1976; Van Gelderen and others 1994; Vertrees 1987). There are several taxonomic treatments available for the genus. Vertrees (1987) and Van Gelderen and others (1994) should be consulted for a discussion and comparison of the different classifications. Van Gelderen and others (1994) recog-

nize 16 sections, some of which are further divided into 2 to 3 series. The publications by De Jong (1976), Van Gelderen and others (1994), and Vertrees (1987) are filled with interesting information and are wonderful reference books for the genus *Acer*.

Based on the classification of Van Gelderen and others (1994), there are 9 species in the United States and Canada (tables 1 and 2). In addition, there are 8 taxa closely related to sugar maple—these include black maple, Florida maple, bigtooth maple, and whitebark maple—as well as a number of subspecies for others. Van Gelderen and others (1994)

| Scientific name & synonym(s) | Common name(s) | Occurrence |
|--|--|---|
| A. circinatum Pursh | vine maple, mountain maple | SW British Columbia to N California E side of Cascades W to Pacific Coast |
| A. ginnala Maxim. | Amur maple, Siberian maple | NE Asia; introduced to N & central Great Plains |
| A. glabrum var. glabrum Torr. | Rocky Mountain maple, dwarf maple, mountain maple | SE Alaska, S to S California, E to S New Mexico, N to Black Hills, South Dakota |
| A. grandidentatum Nutt. | bigtooth maple, sugar maple | SE Idaho, S to SE Arizona, E to S New Mexico & northern Mexico, N to W Wyoming |
| A. griseum (Franch.) Pax | paperbark maple | Central China & Japan |
| A. macrophyllum Pursh | bigleaf maple, broadleaf maple, Oregon maple | Pacific Coast from W British Columbia S to S California |
| A. negundo L. Negundo aceroides (L.) Moench. | boxelder, ashleaf maple, California boxelder | Throughout most of US & prairie provinces of Canada* |
| A. palmatum Thunb. | Japanese maple | Japan, China, & Korea |
| A. pensylvanicum L. A. striatum DuRoi. | striped maple, moosewood | Nova Scotia, W to Michigan S to Ohio, E to S New England, mtns of N Georgia |
| A. platanoides L. | Norway maple | Europe & the Caucasus; introduced to central & E U |
| A. pseudoplatanus L. | planetree maple, sycamore maple | Europe & W Asia; introduced to central & E US |
| A. rubrum L. A. carolinianum Walt. | red maple, soft maple, swamp maple | Throughout E US & southern Canada from SE Manitoba & E Texas to Atlantic Coast |
| A. saccharinum L. A. dasycarpum Ehrh. | silver maple, river maple, soft maple | New Brunswick, S to NE Florida NW to E Oklahoma, N to central Minnesota |
| A. saccharum Marsh. A. saccharophorum K. Koch | sugar maple, rock maple, hard maple | New Brunswick, S to central Georgia, W to E Texas, N to SE Manitoba |
| A. spicatum Lam. | mountain maple | Newfoundland, S to New Jersey, W to Iowa, N to Saskatchewan, S in Appalachian Mtns to N Georgia |

Sources: De Jong (1976), Dirr (1990), Fischer (1990), Olson and Gabriel (1974), Rehder (1940), Van Gelderen and others (1994), Vertrees (1987), Viereck and Little (1972).

Introduced into subarctic interior Alaska, where it forms a small tree and produces viable seeds (Viereck 1996).

 Table 2—Acer, maple:
 height, seed-bearing age, and seedcrop frequency
 Minimum Years Height (m) Year first seed-bearing between large **Species** cultivated seedcrops at maturity age (yrs) A. circinatum 9 1826 1-2 A. ginnala 6 1860 5 A. glabrum var. glabrum 9 1882 1-3 8 1901 A. griseum 10 A. macrophyllum 35 1812 ı A. negundo 23 1688 A. þalmatum 1820 6 A. pensylvanicum П 1755 A. platanoides 31 Long ago A. pseudoplatanus 31 Long ago A. rubrum 28 1656 A. saccharinum 28 1725 П A. saccharum 31 22 3-7 Long ago 9 1750 A. spicatum

Sources: Burns and Honkala (1990), Dirr (1990), De Jong (1976), Olson and Gabriel (1974), Vertrees (1987).

Note: A. rubrum, A. negundo, A. pensylvanicum, and A. saccharinum are dioecious to varying degrees. The other species are monoecious, but male and female flowers may occur in different parts of the tree.

actually classify the 4 species mentioned above as subspecies of sugar maple. Eight of the 16 sections of the genus are represented in North America (Van Gelderen 1994). Additionally, a number of species (table 1) have been introduced for use as ornamentals (Burns and Honkala 1990; Dirr 1990; Dirr and Heuser 1987; Fischer 1990; Van Gelderen and others 1994; Vertrees 1987). The native species range in size from trees that dominate forest canopies to medium to tall understory shrubs or small trees (table 2). Boxelder has been introduced into Alaska, where it survives and reproduces; however, it does dieback periodically under extreme winter temperatures (Viereck 1997).

The native maples all regenerate vegetatively by basal sprouting, but the ability to do so varies among species and with plant age (Burns and Honkala 1990; Fischer 1990). Vine, Rocky Mountain, striped, and mountain maples frequently layer, giving them the potential to develop relatively complex clones of varying size and morphology (Hibbs and Fischer 1979; O'Dea and others 1995; Post 1969; Zasada and others 1992).

Some species of maple are important sources of firewood, pulpwood, high-quality lumber, and veneer (Alden 1995; Burns and Honkala 1990). Four species have been used to produce maple sugar and syrup—sugar, black, red (Jones 1832; USDA FS 1982), and bigleaf maple. Sugar maple is the most important of these species because it has the highest sugar content. In the western United States, bigleaf maple produces adequate quantities of sap, but its sugar content is low compared to the sap of sugar and red maples, and the flow is erratic (Burns and Honkala 1990).

Maples are very important for wildlife, providing browse and cover for a variety of mammals, important sites for cavity-nesting birds, and food for seed-eating mammals and birds (Burns and Honkala 1990). Maples are also important substrates for various lichens and mosses. Their occurrence on mountain slopes makes them useful in the protection of watersheds. Boxelder is an important species for shelterbelt planting.

Many of the maples have ornamental value because of their attractive foliage or interesting crown shape, flowers, or fruit; native and introduced maple varieties with desirable features such as a particular foliage color or attractive bark have been propagated specifically for ornamental use (Dirr 1990). For an interesting discussion of variation in form and leaf morphology in Japanese maples, see the wonderfully written and illustrated book by Vertrees (1987).

Flowering and fruiting. There is substantial variation within the genus in terms of gender of trees. Some species—for example sugar, black, and bigleaf maples—are monoecious with flowers that appear perfect but are functionally either male or female. In the monoecious species, the functionally male and female flowers often occur in different parts of the crown (Burns and Honkala 1990; De Jong 1976).

Other species—for example boxelder and red, striped, silver, and bigtooth maples—are primarily dioecious, but some individual trees are monoecious to varying degrees. In natural populations of red maple, the sex ratio tends to be male-biased. The ratio may vary somewhat between geographic areas within the species range. Sex ratio was also


found to be highly skewed to males in red maples just beginning to flower. Change of sexual expression does occur in these dioecious species but only in a small percentage of the population. Variation in sex expression was related to site conditions in boxelder (Freeman and others 1976), but the relationship of gender to site has not been well-established for all species. There do not appear to be consistent differences in growth rate between males and females. Sakai and Oden (1983) reported that monoecious silver maples were larger than dioecious trees and exhibited a different size distribution pattern. Male boxelder trees showed no growth advantage over females despite the increased amount of carbon needed for fruit production (Willson 1986). However, it was observed that female trees that were previously male had a higher mortality rate than trees that were consistently male or trees that were previously female (Barker and others 1982; De Jong 1976; Hibbs and Fischer 1979; Primack and McCall 1986; Sakai 1990b; Sakai and Oden 1983; Townsend and others 1982).

Flowering and pollination occur in spring and early summer (table 3). Dichogamy (male and female parts in the same flower or different flowers on the same tree mature at different times) is common in maples and has been described for sugar maple and other species (De Jong 1976; Gabriel 1968). Insect and wind pollination both occur, but the relative importance of each differs among species (De Jong 1976; Gabriel 1968; Gabriel and Garrett 1984).

The fruit is composed of 2 fused samaras (a term used interchangeably with seeds here), which eventually separate on shedding, leaving a small, persistent pedicel on the tree. The fused samaras may be roughly identical in appearance or differ in physical size; both samaras may or may not contain viable embryos (Abbott 1974; Greene and Johnson 1992). Parthenocarpic development occurs but differs in the strength of expression among species; this phenomena may

explain size differences in paired samaras (De Jong 1976). Samara pairs may occur singly or in clusters of 10 or more. The fruits of the maples vary widely in shape, length of wings, and angle of divergence of the fused samaras (figure 1) (Carl and Snow 1971; De Jong 1976; Greene and

Figure I—Acer, maple: samaras of A. platanoides, Norway maple (top left); A. circinatum, vine maple (top right); A. saccharum, sugar maple (second row left); A. grandidentatum, bigtooth maple (second row center); A. spicatum, mountain maple (second row right); A. saccharinum, silver maple (third row left); A. macrophyllum, bigleaf maple (third row center); A. negundo, boxelder, (third row right); A. glabrum var. glabrum, Rocky Mountain maple (bottom left); A. rubrum, red maple (bottom center); A. pensylvanicum (bottom right).

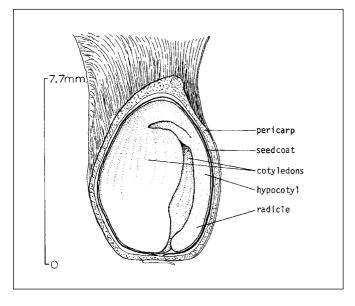


| Species | Flowering | Fruit ripening | Seed dispersal |
|-------------------------|-----------|----------------|----------------|
| A. circinatum | Mar-June | Sept-Oct | Oct–Nov |
| A. ginnala | Apr–June | Aug-Sept | Sept-Jan |
| A. glabrum var. glabrum | Apr–June | Aug-Oct | Sept-Feb |
| A. macrophyllum | Apr-May | Sept-Oct | Oct-Mar |
| A. negundo | Mar-May | Aug-Oct | Sept-Mar |
| A. þalmatum | May-June | Aug-Sept | Sept-Oct |
| A. þensylvanicum | May-June | Sept-Oct | Oct–Feb |
| A. platanoides | Apr-June | Sept-Oct | Oct-Nov |
| A. pseudoplatanus | Apr–June | Aug-Oct | Sept-Nov |
| A. rubrum | Mar-May | Apr–June | Apr–July |
| A. saccharinum | Feb-May | Apr–June | Apr–June |
| A. saccharum | Mar-May | Sept-Oct | Oct–Dec |
| A. spicatum | May-June | Sept-Oct | Oct–Dec |

Johnson 1992; Sipe and Linnerooth 1995). Each filled samara typically contains a single seed without endosperm (figure 2). However, polyembryony has been observed in sugar and bigleaf maples (Carl and Yawney 1972; Zasada 1996). Maple seeds turn from green or rose to yellowish or reddish brown when ripe; the color of mature samaras can vary among species. Pericarps have a dry, wrinkled appearance when fully mature (Al'benskii and Nikitin 1956; Anon. 1960; Carl and Snow 1971; Harris 1976; Rehder 1940; Sargent 1965; Vertrees 1987).

The embryo with associated seedcoats is contained within the pericarp (figure 2). The surface of the pericarp is usually glabrous (except that of bigleaf maple, which has dense, reddish brown pubescence). The pericarp can be extremely hard (particularly when it has dried out) and difficult to cut open. Development of the samara in black maple has been described in detail by Peck and Lersten (1991). Both the pericarp and seedcoat have been identified as causes of dormancy. The cavity (locule) in which the embryo occurs may have concave or convex walls. There are 2 types of embryo folding: (a) incumbent folding, in which the hypocotyl is against the back of one cotyledon, and (b) accumbent folding, in which the hypocotyl is against the edges of the folded cotyledons. Of the native maples, vine and sugar maples are classified as incumbent and the others (except bigtooth maple, which was not classified) are accumbent. The cotyledons may be green while still in the pericarp (Carl and Yawney 1972; De Jong 1976; Dirr and Heuser 1987; Olson and Gabriel 1974; Peck and Lersten 1991; Vertrees 1987).

Figure 2—Acer circinatum, vine maple: longitudinal section of a seed showing bent embryo. On drying the seed shrinks, leaving space between the seedcoat and the pericarp.



During the maturation process, the pericarp and wing change color as seed biochemistry, anatomy, and moisture content change (Carl and Yawney 1966; Peck and Lersten 1991; Vertrees 1987). Both anatomical and physiological studies indicate that green samaras photosynthesize, thus contributing to the carbon balance and growth of the fruit (Bazzaz and others 1979; Peck and Lersten 1991).

The native species can be divided into 2 groups based on timing of seed dispersal (table 3) (Burns and Honkala 1990). Silver and red maples release samaras in late spring and early summer, whereas the other species disperse theirs in late summer and fall. The summer-dispersing species appear to release seeds over a period of about 1 month (Bjorkbom 1979). The fall-dispersing species release samaras in a more protracted manner, usually over 2 months or more (Bjorkbom 1979; Garrett and Graber 1995; Graber and Leak 1992). In sugar maples, seedfall has been observed in every month of the year, but seeds dispersed during the summer months are usually empty (Garrett and Graber 1995). Bigleaf maples in western Oregon and Washington may retain seeds through March.

The mechanics of samara flight following release from the tree have been studied in considerable detail (Green 1980; Greene and Johnson 1990, 1992; Guries and Nordheim 1984; Matlack 1987; McCutchen 1977; Norberg 1973; Peroni 1994; Sipe and Linnerooth 1995). The remainder of this paragraph briefly summarizes the main points of these papers. Maple seeds spin when they fall. There are 2 components to flight—the initial free-fall before spinning and the spinning itself. Depending on species, the initial phase covers a distance of 0.4 to 0.8 m. The terminal velocity attained during spinning varies from 0.8 to 1.3 m/sec and is related to the size of the seeds. Within an individual species, descent rate of individual samaras varied from 0.6 to 1.7 m/sec, depending on seed size and shape. These are the main factors determining how far seeds will fly during primary dispersal under different wind conditions. In relatively strong winds, the free-fall phase may not occur. Wind conditions for early summer dispersal of red and silver maples may differ substantially from those of fall dispersal of seeds because the fully developed canopy can affect within-stand wind conditions. Secondary dispersal after flying may occur over a fairly long distance if seeds fall into moving water or a short distance if seeds are cached by rodents or moved by rainwater or snowmelt.

The maximum dispersal distance for maple seeds is reported to be at least 100 m under open conditions as might occur in a large gap or clearcut (Burns and Honkala 1990). Dispersal distance and patterns of seed rain will vary within

stands due to tree distribution and stand microclimate. For example, seed rain around an individual red maple within a hemlock-hardwood forest dropped from 340 seeds/m² (range, 200 to 450/m²) at the base of the tree to about 50/m² (range, 0 to 100/m²) at 10 m from the base (Ferrari 1993). The large variation in seed rain at each distance indicates that microclimate, location of seeds within the tree crown, and other factors create a relatively heterogeneous pattern of seed deposition.

The weight of maple seeds varies substantially among species (table 4) (Green 1980; Guries and Nordheim 1984). Some examples of within-species variation in seed weight are given below. The average dry weight of sugar maple seeds varied from 0.09 to 0.03 g in a collection from across the eastern United States; the heaviest seeds were from New England area and the lightest from the southern part of the range (Gabriel 1978). In the central Oregon coastal range, the dry weight of bigleaf maple samaras varied from 0.25 to 0.65 g; embryo dry weight accounted for 30 to 40% of total samara weight (Zasada 1996). Sipe and Linnerooth (1995) found that average weight of silver maple seeds varied from 0.10 to 0.16 g. Peroni (1994) found that the dry weight of red maple samaras from 10 North Carolina seed sources varied from 0.013 to 0.016 g. Townsend (1972) reported a 2- to 3-fold variation in red maple fruit weight for seeds collected throughout the species' range.

Seed production can vary significantly among years for a single stand or between stands in a given year in quantity, quality, biomass, and seed weight as a percentage of total litterfall (Bjorkbom 1979; Bjorkbom and others 1979; Burns and Honkala 1990; Chandler 1938; Curtis 1959; Garrett and Graber 1995; Godman and Mattson 1976; Graber and Leak 1992; Grisez 1975; Pregitzer and Burton 1991; Sakai 1990).

Although separated geographically and conducted in stands differing in composition, seed production studies over 11 to 12 years in Wisconsin and New Hampshire reported similar results. In Wisconsin, the quantity of sugar maple seedfall in a pure stand of sugar maple varied from 0.1 to 13 million seeds/ha and percentage of filled seeds from 3 to 50% during a 12-year period. Seed production exceeded 2.5 million seeds/ha in 5 of 12 years (Curtis 1959). In a mixed hardwood stand in New Hampshire in which sugar maple made up 69% of the basal area, production varied from 0.2 to 11.9 million seeds/ha; viability was generally related to size of the seed crop and ranged from 0 to 48%. Seed production exceeded 2.5 million seeds/ha in 6 of 11 years (Graber and Leak 1992). In northern Wisconsin, good or better seed years occurred every other year in red maples over a 21-year period and every third year for sugar maples over a 26-year period (Godman and Mattson 1976). In a gradient study of sugar maple stands from southern Michigan to the Upper Peninsula, production of reproductive litter (seeds and flower parts) varied by a factor of 2 and 4 for 2 seed years. The southern stands were more productive one year, whereas the northern stands were more productive the other year (Pregitzer and Burton 1991). Flower and seedcrops in red and sugar maples were related and the former could be used to predict seedcrops (Bjorkbom 1979; Grisez 1975). Fertilization has been shown to alter seed production in maples (Bjorkbom 1979; Chandler 1938). Long and others (1997) reported that liming affected seedcrop size but not periodicity in sugar maple in Allegheny hardwood forests. They also reported that good sugar maple seedcrops occurred the year after a June-July period with a relatively severe drought index (that is, when plants were subjected to a high level of moisture stress).

| | | Cleaned seeds/wei | ght | |
|-------------------------|---------------|-------------------|---------|--------|
| | Ra | ange | Average | |
| Species | /kg | /lb | /kg | /lb |
| A. circinatum | 7,710-12,220 | 3,490-5,530 | 10,210 | 4,620 |
| A. ginnala | 22,980-44,640 | 10,400-20,200 | 37,570 | 17,000 |
| A. glabrum var. glabrum | 17,280-44,860 | 7,820-20,300 | 29,680 | 13,430 |
| A. macrophyllum | 5,970-8,840 | 2,700-4,000 | 7,180 | 3,250 |
| A. negundo | 18,120-45,080 | 8,200-20,400 | 29,610 | 13,400 |
| A. pensylvanicum | 21,430-34,400 | 9,700-15,600 | 24,530 | 11,100 |
| A. platanoides | 2,810-10,300 | 1,270-4,660 | 6,320 | 2,860 |
| A. pseudoplatanus | 6,480–15,910 | 2,930-7,200 | 11,290 | 5,110 |
| A. rubrum | 28,070-84,420 | 12,700-38,200 | 50,520 | 22,860 |
| A. saccharinum | 1,990–7,070 | 900–3,200 | 3,930 | 1,780 |
| A. saccharum | 7,070–20,110 | 3,200-9,100 | 15,540 | 7,030 |
| A. spicatum | 33,810-60,330 | 15,300–27,800 | 48,910 | 22,130 |

Most studies of seed production are conducted in pure stands or those with a majority of the stems of the desired species. However the availability of seeds when species make up only a minor component of the stand is of interest when estimating seeds available for further colonization. An example of this is provided for a New Hampshire sugar maple—yellow birch—beech stand (Graber and Leak 1992). In this study covering 11 years, the total production of red and striped maples, both minor components, was 0.6 (0% viability) and 0.5 million seeds/ha (40% viability), respectively (Graber and Leak 1992). Seed quality of species present in low number may be limited by pollination. Ferrari (1993) provided information on production and dispersal of seeds from an isolated red maple in a hemlock—hardwood forest in upper Michigan.

Abbott (1974) and Grisez (1975) found that seed production in red and sugar maples was related to dbh. The following listing provides some indication of this relationship for red maple (Abbott 1974):

| Tree dbh (cm) | Seeds/tree (thousands) |
|---------------|------------------------|
| 5 | 11.9 |
| 12 | 54.3 |
| 20 | 91.4 |
| 31 | 955.8 |

Reductions in the potential seedcrop can result from biotic and abiotic factors. The strong summer winds and rain associated with thunderstorms in the northern hardwood forests often litter the forest floor with immature seeds and flower parts. Post-zygotic abortion occurring soon after fertilization was the primary cause of empty seeds; in addition, insects affected the quality of more than 10% of seedfall (Graber and Leak 1992). Furuta (1990) found that aphid infestations had an adverse effect on seed production in the Japanese maple A. palmatum subsp. amoenum (Carr.) H. Hara. Carl and Snow (1971) suggest that heavy aphid infestations affect seed production in sugar maple. Experimental defoliation reduced seed production in striped maples during the year of defoliation but not in the following year (Marquis 1988). Once seeds have been dispersed, seed predation by small mammals can greatly reduce the seed pool before germination (Fried and others 1988; Graber and Leak 1992; Myster and Pickett 1993; Tappeiner and Zasada 1993; Von Althen 1974).

Collection of fruits. Minimum seed-bearing age differs among species. Intervals between mast years vary by species, but some seeds are usually produced every year (table 3) (Burns and Honkala 1990). Seeds may be picked

from standing trees or collected by shaking or whipping the trees and collecting the samaras on sheets of canvas or plastic spread on the ground. Samaras may also be collected from trees recently felled in logging operations. Samaras from species such as boxelder and vine, sugar, bigleaf, silver, and Norway maples can be gathered from lawns and pavements and from the surface of water in pools and streams. After collection, leaves and other debris can be removed by hand, screening, or fanning. The following weights were reported (Olson and Gabriel 1974) for samaras:

| | Weight/volume of samar | | |
|---------------|------------------------|-------|--|
| Species | kg/hl | lb/bu | |
| vine maple | 15.3 | 11.9 | |
| bigleaf maple | 5.9 | 4.6 | |
| sugar maple | 13.1 | 10.2 | |

Seed collection for most species occurs when the samaras are fully ripened and the wing and pericarp have turned tan or brown in color (Carl 1982a; Carl and Yawney 1966). However, for maples that are difficult to germinate—such as vine maple, striped maple, and the Japanese maples—it is recommended that seeds be collected before they have dried completely, when the wing has turned brown but the pericarp is still green (Dirr and Heuser 1987; Vertrees 1975, 1987).

Although the seeds of most maples are glabrous, those of bigleaf maple are often densely pubescent. The pubescence may irritate the skin and cause some respiratory tract congestion when airborne. Individuals who might be sensitive to this material should use rubber gloves and a face mask.

Extraction and storage of seeds. Maple seeds are generally not extracted from the fruits (samaras) after collection, except when seeds are used in research on seed dormancy or lots of particularly valuable seeds that are difficult to germinate. De-winging reduces weight—wings account for about 15 to 20% of samara weight (Greene and Johnson 1992; Sipe and Linnerooth 1995)—and bulk for storage. The separation of filled and empty samaras for sugar maple can be accomplished on small lots by floating the samaras in n-pentane (filled seeds sink). This practice had no apparent effect on long-term seed viability (Carl 1976, 1982a; Carl and Yawney 1966). Removal of empty samaras, which can be done readily on a gravity table, improves seed handling, storage, sowing, and control of seedbed density.

After dispersal, maple seeds (with the exception of silver maple seeds and some red maple seeds) lie dormant in

the forest floor for at least 3 to 5 months before germinating (Fried and others 1988; Houle and Payette 1991; Marquis 1975; Sakai 1990b; Tappeiner and Zasada 1993; Wilson and others 1979). Sugar and bigleaf maples usually germinate fully in the spring and summer after dispersal. Seeds of vine, striped, red, and mountain maples and the Japanese maples may lie dormant for 1 to 2 or more growing seasons before germinating (Marquis 1975; Peroni 1995; Sakai 1990b; Tappeiner and Zasada 1993; Vertrees 1987; Wilson and others 1979). In the southern United States, however, one test has indicated that seeds of red maple will maintain viability only for a few months when buried in the litter (Bonner 1996). Thus, with the exception of silver maple and possibly red maple seeds in some areas, seeds of all maples are "stored" naturally in the forest floor for varying lengths of time.

The critical factors in seed storage are temperature and seed moisture content. The moisture content of samaras depends on the stage of seed development and species. Beginning in late August, the moisture content of sugar maple seeds declined from about 160% (dry weight basis) to between 30 to 40% at dispersal (Carl and Snow 1971). The moisture content of sycamore maple seeds decreased from 750% (100 days after flowering) to 125% (200 days after flowering). Moisture content at dispersal for other species has been reported to be 7 to 50% for bigleaf maples (Zasada and others 1990); 80 to 100% for silver maples (Becwar and others 1983; Pukacka 1989), 30 to 35% for Norway maples (Hong and Ellis 1990), and 125 to 130% for sycamore maple (Hong and Ellis 1990).

Moisture content for seed storage defines into 2 groups—seeds that can be stored at relatively low moisture contents (orthodox seeds) and those that must be stored at relatively high moisture contents (recalcitrant seeds). Silver and sycamore maple are clearly recalcitrant (Becwar and others 1982, 1983; Bonner 1996; Dickie and others 1991; Hong and Ellis 1990; Pukacka 1989). Seeds of these species can be stored for about a year (Bonner 1996), and seed moisture content should be maintained at about 80% (dry weight) (Dickie and others 1991; Pukacka 1989).

Orthodox seeds can be stored for longer times and at lower moisture contents than recalcitrant seeds. Viability of sugar maple seeds did not decrease over a 54-month storage period when seeds were stored in sealed containers at a moisture content of 10% (dry weight) and a temperature range of –10 to 7 °C. Similarly, viability did not decrease significantly at 17% moisture content and –10 °C. Seeds stored in open containers at the same temperature lost viability more rapidly than those in sealed containers (Yawney

and Carl 1974). Sugar maple seed moisture content can be reduced slowly from 100% (dry weight basis) at the time of collection to 20% with little effect on viability (Carl and Yawney 1966). Under stress conditions (seeds maintained at 52 °C), longevity of Norway maple seeds increased linearly as seed moisture content declined from 23 to 7% (fresh weight); seeds died when dried to moisture contents of 4 and 2.5% (Dickie and others 1991). Viability of bigleaf maple seeds declined from 73 to 62% when they were stored for 1 year in sealed containers at 1 °C and at a moisture content of 16% (dry weight); viability was reduced from 73 to 12% when seeds were stored at –10 °C (Zasada and others 1990).

It was previously believed that bigleaf maple seeds could not be stored for even short periods (Olson and Gabriel 1974). Based on recent work by Zasada and coworkers (Zasada 1992, 1996; Zasada and others 1990) in the central Oregon coastal range, an important consideration in storing these seeds seems to be collecting them before autumn rains begin, when the seeds are at their lowest water content. When collected at this time, some seedlots have moisture contents of 7 to 15% (dry weight basis), whereas seeds collected at other times have moisture contents of 25 to 35%. Once autumn rains begin, seeds attached to the tree increase in moisture content and, if they stay on the tree, can germinate under the right conditions. Although more work is required to determine the optimum storage conditions, the limited data suggest that seeds collected at the lowest moisture content behave more like orthodox seeds whereas those collected after autumn rains have increased moisture contents and some characteristics similar to recalcitrant seeds. The pubescent pericarp may play an important role in the moisture content of samaras.

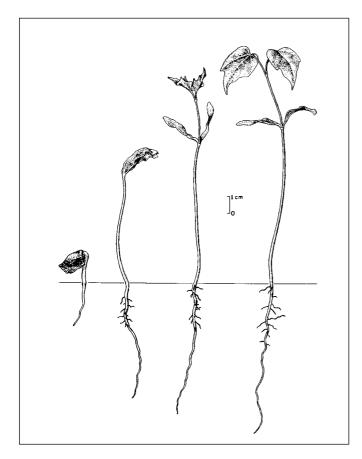
For the other native maples, the fact that they remain viable for 1 year or more in the forest floor or nursery bed suggests that they could be stored for extended periods. Temperatures of 1 to 3 °C and seed moisture contents when dispersed should retain viability for several years.

Pregermination treatment and germination.

Germination is epigeal for most species (figure 3), but silver maple and *A. tataricum* L. exhibit hypogeal germination (Burns and Honkala 1990; De Jong 1976; Harris 1976).

Under field conditions, maple germination falls into 3 general types, with red maple exhibiting a combination of 2 types. The first general pattern includes the 2 late spring/early summer seed dispersers (table 3)—red and silver maples—which is the best example. All seeds of this species must germinate before they dry below a moisture content of about 30% (fresh weight) or they die (Pukacka 1989). In red

Figure 3—Acer platanoides, Norway maple: seedling development at 1, 3, 7, and 19 days after germination.



maples, the percentage of non-dormant seeds varies with the seed source and among trees in a given geographic area; indeed, this species shares some characteristics with the second type of germination (Abbott 1974; Farmer and Cunningham 1981; Farmer and Goelz 1984; Marquis 1975; Peroni 1995; Wang and Haddon 1978).

The second pattern is typified by sugar and bigleaf maples. Seeds are dispersed in the fall and early winter, stratify during winter and spring, and germinate as soon as temperature thresholds are reached. Both can germinate at constant temperatures just above freezing. In the relatively mild climate of western Oregon, bigleaf maple germinants begin to appear in late January. Bigleaf maple seeds that remain on the tree until late February or March can germinate on the tree (Zasada 1992; Zasada and others 1990). Sugar maple seeds have been observed to germinate under the snow in the spring (Godman and others 1990).

The third pattern has been observed in vine and striped maples (Tappeiner and Zasada 1993; Wilson and others

1979) and may occur in Rocky Mountain and mountain maples. Japanese and paperbark maples and other maples from Asia also exhibit this pattern (Dirr and Heuser 1987; Vertrees 1987). Seeds are dispersed as in the second pattern, but germination occurs over several years. In Massachusetts, less than 1 and 25% of striped maple seeds germinated, respectively, in the first and second years after sowing at the time of natural seedfall (Wilson and others 1979); in coastal Oregon 70 to 80% of vine maple seeds germinated in the second growing season after fall-sowing, with the remainder germinating in the first and third growing seasons (Tappeiner and Zasada 1993). Delayed germination of vine maple has also been observed in nursery beds (Vertrees 1975; Zasada 1996). Vertrees (1987) observed that Japanese maple germinants appeared over a 5-year period after a single sowing.

Methods for testing germination and pre-sowing treatments in nurseries are related in general to the germination patterns described above (tables 5 and 6). Silver maple seeds are not dormant (Pukacka 1989). Some red maple seeds may germinate without stratification, but stratification is necessary for seeds from some populations (Abbott 1974; Farmer and Cunningham 1981; Farmer and Goelz 1984; Peroni 1995; Wang and Haddon 1978). The group represented by sugar and bigleaf maples requires 30 to 90 days of stratification. Germination paper, sand, perlite, and sphagnum moss were all suitable stratification media for sugar maple seeds (Carl and Yawney 1966). Seeds will germinate completely at stratification temperatures. To assure that seeds have been stratified long enough, it may be advisable to wait until the first germinants appear before moving them to warmer temperatures to increase germination rate or sowing in the nursery. The optimum temperature for stratification in general is 0 to 3 °C, but some species will germinate well after stratification at temperatures up to 10 °C (Nikolaeva 1967).

The species that exhibit delayed germination are, under field conditions, exposed to warm and cold conditions and thus a warm period of incubation followed by cold stratification may stimulate germination. These species may also germinate better after a treatment that physically breaks the seed pericarp and testae (tables 5 and 6). Soaking seeds in warm water for 1 to 2 days is often recommended when they are completely dried out and the seedcoat has become very hard (Browse 1990; Dirr and Heuser 1987; Vertrees 1987). Seed testing rules recommend tetrazolium testing and excised embryo tests for the more difficult to germinate species (ISTA 1993).

Table 5—Acer, maple: warm and cold stratification treatments for internal dormancy

| | Warm period | | Cold period | | |
|---------------------------|--------------------|--------------|--------------|--------|--|
| Species | Temp (°C) | Days | Temp (°C) | Days | |
| A. circinatum* | 20–30† | 30–60 | 3 | 90–180 | |
| A. ginnala* | 20–30 † | 30–60 | 5 | 90-150 | |
| A. glabrum | 20–30 † | 180 | 3–5 | 180 | |
| A. macrophyllum | <u> </u> | _ | I – 5 | 40–60 | |
| A. negundo* | _ | _ | 5 | 60–90 | |
| A. palmatum (dry seeds) | Warm water‡ | I – 2 | I–8 | 60-120 | |
| A. palmatum (fresh seeds) | <u> </u> | _ | I–8 | 60-120 | |
| A. pensylvanicum | - | _ | 5 | 90-120 | |
| A. platanoides | _ | _ | 5 | 90-120 | |
| A. pseudoplatanus | - | _ | I–5 | 40–90 | |
| A. rubrum§ | | _ | 3 | 60–90 | |
| A. saccharinum | _ | _ | _ | 0 | |
| A. saccharum | _ | _ | I – 5 | 40–90 | |
| A. spicatum | _ | _ | 5 | 90-120 | |

Sources: Browse (1990), Dirr and Heuser (1987), Harris (1976), Olson and Gabriel (1974), Vertrees (1987).

Note: Even after standard pretreatment, seedlots of A. griseum may require 2 to 3 years for complete germination.

- Mechanical rupture of the pericarp may improve germination. This is necessary in A. negundo when seeds are very dry; a warm soak as for A. palmatum may suffice.
- † The benefit of warm incubation prior to stratification is not well-documented. Seeds may go through at least I warm/cold cycle before germinating under field condi-
- ‡ Water temperature at start of incubation is 40 to 50 °C and allowed to cool gradually. Some recommend a 21 °C incubation period following warm water treatment and a 90-day stratification period.
- § Requirement for stratification is highly variable. In all seedlots, some seeds will germinate without stratification.

Optimum temperatures for germination are not clearly defined. Although most species have their best germination at higher temperatures within the optimum range (table 6), this is not always the case. Studies with red and striped maples have shown that, for seeds from some sources, germination is faster at lower than at higher temperatures (Farmer and Cunningham 1981; Farmer and Goelz 1984; Wilson and others 1979).

Germination occurs on a wide variety of substrates and a full range of light conditions (Burns and Honkala 1990; Fischer 1990; Olson and Gabriel 1974). Under field conditions, germination often occurs in association with leaf litter and other organic substrates on relatively undisturbed seedbeds. Germination paper, sand, perlite, and sphagnum moss support good germination in controlled environments. Red maple was shown to be more sensitive to the acidity of a substrate than sugar maple (Raynal and others 1982).

The morphological and physiological basis for seed dormancy in maples varies among species and includes pericarp-and-seed-coat-imposed dormancy and embryo dormancy (Farmer 1996; Young and Young 1992). The type of dormancy may change as seeds mature. There may be little relationship between dormancy of the mature seed and that of a seed with a fully developed embryo that is not yet mature in a biochemical sense (Thomas and others 1973). Thus for some species it may be best to collect and sow

immature seeds as suggested by Vertrees (1975, 1987) for vine and Japanese maples and more generally by Dirr and Heuser (1987) for species with the third germination pattern mentioned above. The type of dormancy imposed by the pericarp and seedcoat (such as that in vine and striped maples) may be released by removing the pericarp and all or part of the testae (figure 2) or by physically breaking the pericarp without actually removing the embryo (table 5) (Wilson and others 1979). Some of the delayed field germination described above is caused by the impenetrability of the seedcoat after embryo dormancy has been released (Dirr and Heuser 1987; Wilson and others 1979).

Nursery practice. Maple seedlings can be produced as container stock or as bareroot seedlings. Bareroot seedlings seem to be the most common when all species of maples are considered. Pre-sowing treatment and sowing time are based on the characteristics of the seeds being sown, convenience, and experience. Cutting tests or x-radiography to determine the presence of embryos are advised for some of the introduced species because poor seed quality is common (Dirr and Heuser 1987; Hutchinson 1971; Vertrees 1987). The information reviewed above on dormancy and germination pattern suggest a number of options for sowing. The least amount of seed handling is required when seeds are sown immediately after collection and allowed to stratify "naturally" before germination. Silver and red maple

Table 6—Acer, maple: germination test conditions and results for stratified seeds Germination test conditions **Germination rate** Amount Temp (°C) Time **Total** germination (%) **Species** Day Night **Days** (%) (days) A. circinatum 30 20 38 12 10 19 20 50 A. ginnala 30 38 10 52 10-16 10-16 A. glabrum 40 30 A. macrophyllum* 60-90 100 2-3 2-3 120 15-66 Source I Source 2 2-3 2-3 120 0 - 1360-90 100 8-92 60-90 100 Source 3 2-3 2–3 120 A. negundo 24-60 14-67 14-48 24-96 5 A. pensylvanicum† 5 90 82 23 23 60 76 A. platanoides 4-10 4-10 30-81 A. pseudoplatanus 24-37 20-97 50-71 A. rubrum‡ 5 Low elevation (U) 15 55 5 89 Low elevation (S) 15 High elevation (U) 15 5 13 15 5 54 High elevation (S) 72–91 30 5-18 3-13 -97 A. saccharinum 30 A. saccharum 2-3 2-3 90 75 95 80 32 31 34 A. spicatum

Sources: Olson and Gabriel (1974), Farmer and Goelz (1984), Farmer and Cunningham (1981), Vertrees (1987).

Notes: Germination rate indicates the number of seeds germinating in the time specified and total germination all of the seeds germinating in the test. The length of germination tests are not same for all species.

Seeds of A. griseum and A. palmatum are very difficult to germinate and seed quality is usually poor. Cutting tests are recommended to determine potential viability. Tetrazolium tests could be used to determine if seeds are alive; knowing this one can sow and wait several years for seeds to germinate. Because the delay in germination appears related to a very hard pericarp, removing the pericarp can improve germination.

seeds are sown after collection in late spring, whereas seeds of other maples are sown in the fall when they are mature and the nursery beds mulched (Harris 1976; Olson and Gabriel 1974; Yawney 1968). If stratification requirements are not satisfied with this method or if secondary dormancy is imposed, there may be a substantial number of seeds that do not germinate in the first growing season. Treatment of seeds may result in more uniform germination. For example, Webb (1974) proposed soaking sugar maple seeds for 24 hours before stratification to promote more uniform germination.

For difficult species such as vine and striped maples, which germinate over a several-year period, it has been recommended that seedcoats be either physically broken to promote more uniform germination or soaked in warm water, or given both treatments to reduce the number of seeds not germinating during the first growing season (Browse 1990; Olson and Gabriel 1974; Vertrees 1975, 1987). Vertrees

(1987) describes several sowing methods for Japanese maples. The choice of a method depends on degree of maturity, length of time seeds have been stored, and the time desired for sowing. It is also recommended that nurserybeds in which these seeds are sown be maintained for several years so that late-germinating seeds are not destroyed; this is particularly true when seed supplies are limited.

Maple seeds are usually sown 0.6 to 2.5 cm (1 /₄ to 1 in) deep, either broadcast or using drills. Seedbed densities from 158 to 1,520/m² (15 to 144/ft²) have been recommended (Carl 1982b; Olson and Gabriel 1974; Vertrees 1987; Yawney 1968). Densities in the range of 158 to 320/m² (15 to 30/ft²) appear most satisfactory for the production of vigorous seedlings. In some instances, seedbeds require treatment with repellents against birds and mice and treatment with fungicides to prevent damping off (Olson and Gabriel 1974; Vertrees 1987). Shade is recommended during the period of seedling establishment (Olson and Gabriel 1974).

^{*} Seed sources from central Oregon coastal range. Germination rate greatly increased when seeds moved to 20 to 25 °C when germination in stratification begins (Zasada 1996).

[†] Germination of seeds with testa removed over radicles. Seeds with testae did not germinate at 23 °C even after 5 months of stratification, whereas seeds kept at 5 °C germinated completely after 6 months (Wilson and others 1979).

[‡] Seed sources from Tennessee, total germination at higher temperatures was lower than shown here (Farmer and Cunningham 1981). Similar trends were observed with red maple from Ontario (Farmer and Goelz 1984). U = stratified seeds, S = unstratified seeds.

Sometimes maple seedlings are large enough to plant as 1+0 stock, but frequently 2+0 or even 2+2 stock is needed to ensure satisfactory results. In general, the larger the planting stock, the better the survival.

Container seedling production is less common than bareroot production, but is used by some producers (Tinus 1978). Container seedlings grown in a greenhouse will usually be larger than those grown outdoors in containers or in a nursery bed (Wood and Hancock 1981). Container production would probably be best achieved with stratified seeds that are just beginning to germinate; this can be easily achieved for species like bigleaf and sugar maples that germinate during stratification. Various sizes and types of containers can be used. One grower uses a container that is 4 cm (1.6 in) in diameter and 15 cm (6 in) deep to produce 30- to 40-cm-high (12- to 16-in-high) stock in 1 growing cycle. These seedlings can be outplanted or transplanted to

nursery beds or larger containers for production of larger stock for ornamental purposes.

Artificial sowing in field situations is an alternative to planting seedlings. Successful germination and early growth have been demonstrated for bigleaf maple and vine maple under a variety of forest conditions (Fried and others 1988; Tappeiner and Zasada 1993) and red maple (Brown and others 1983). One drawback to sowing under forested conditions is heavy seed predation by various small mammals.

Desirable maple genotypes can also be propagated vegetatively by rooting stem cuttings and various types of layering (Dirr 1990; Dirr and Heuser 1987; O'Dea and others 1995; Post 1969; Vertrees 1987; Yawney 1984; Yawney and Donnelly 1981, 1982). Methods for rooting and overwintering cuttings before outplanting are available for sugar maple (Yawney and Donnelly 1982) and Japanese maples (Dirr and Heuser 1987; Vertrees 1987).

References

- Abbott HG. 1974. Some characteristics of fruitfulness and seed germination in red maple. Tree Planters' Notes 25(2): 25–27.
- Alden HA. 1995. Hardwoods of North America. Gen. Tech. Rep. FPL-83.

 Madison, WI: USDA Forest Service, Forest Products Laboratory. I 36 p.
- Al'benskii AV, Nikitin PD. 1956. Agrolesomeliortsiya, 3rd ed. Moscow: Gosundarstvennoye Izdatel'stvo Sel'skohozyaystvennoy Litrtsyury [Handbook of afforestation and soil amelioration. Transl. TT 66-51098, 1967. Springfield, VA: USDC National Technical Information Service. 516 p.].
- Anonymous. 1960. Collection and storage of ash, sycamore, and maple seed. For Comm. Leafl. 33. [London]: Her Majesty's Stationery Office. II p.
- Barker PA, Freeman DC, Harper KT. 1982. Variation in the breeding system of Acer grandidentatum. Forest Science 28(3): 563–572.
- Bazzaz FA, Carlson RW, Harper JL. 1979. Contribution to reproductive effort by photosynthesis of flowers and fruits. Nature 279 (5713): 554-555
- Becwar MR, Stanwood PC, Roos EE. 1982. Dehydration effects on imbibitional leakage from desiccation-sensitive seeds. Plant Physiology 69: 1132–1135.
- Becwar MR, Stanwood PC, Leonhardt KW. 1983. Dehydration effects on freezing characteristics and survival in liquid nitrogen of desiccation-tolerant and desiccation-sensitive seeds. Journal of the American Society of Horticultural Science 108(4): 613–618.
- Bjorkbom JC. 1979. Seed production and advance regeneration in Allegheny hardwood forests. Res. Pap. NE-435. Broomall, PA: USDA Forest Service, Northeastern Forest Experiment Station. 10 p.
- Bjorkbom JC, Auchmoody LR, Dorn DE. 1979. Influence of fertilizer on seed production in Allegheny hardwood stands. Res. Pap. NE-439. Broomall, PA: USDA Forest Service, Northeastern Forest Experiment Station. 5 p.
- Bonner F. 1996. Personal communication. Starkville, MS: USDA Forest Service, Southern Research Station, Forestry Sciences Laboratory.
- Brown JE, Maddox JB, Splittstoesser WE. 1983. Performance of trees, shrubs, and forbs seeded directly in the fall on minespoil and silt loam soil. Journal of Environmental Quality 12(4): 523–525.
- Browse PM. 1990. Seed stratification: an individual exercise. Plantsman I I (4): 24 I 243.
- Burns RM, Honkala BH, tech. coords. 1990. Silvics of North America. Volume 2, Hardwoods. Agric. Handbk. 654. Washington, DC: USDA Forest Service. 877 p.
- Carl CM Jr. 1976. Effect of separation in N-pentane on storability of sugar maple seeds. Res. Note NE-218. Upper Darby, PA: USDA Forest Service, Northeastern Forest Experiment Station. 3 p.

- Carl CM Jr. 1982a. The propagation and planting of sugar maples: seed collection and handling. In: Sugar maple research: sap production, processing, and marketing of maple syrup. Gen. Tech Rep. NE-72. Upper Darby, PA: USDA Forest Service, Northeastern Forest Experiment Station: 42–46.
- Carl CM Jr. 1982b. The propagation and planting of sugar maples: nursery practices. In: Sugar maple research: sap production, processing, and marketing of maple syrup. Gen. Tech. Rep. NE-72. Upper Darby, PA: USDA Forest Service, Northeastern Forest Experiment Station: 47–52.
- Carl CM Jr, Yawney HW. 1966. Four stratification media equally effective in conditioning sugar maple seed for germination. Tree Planters' Notes 77: 24–28.
- Carl CM Jr, Snow AG. 1971. Maturation of sugar maple seed. Res. Pap. NE-217. Upper Darby, PA: USDA Forest Service, Northeastern Forest Experiment Station. 9 p.
- Carl CM Jr, Yawney HW. 1969. The use of pentane to separate filled and empty sugar maple samaras. Tree Planters' Notes 20(3): 24–27.
- Carl CM Jr, Yawney HW. 1972. Multiple seedlings in Acer saccharum. Bulletin of the Torrey Botanical Club 99: 142–144.
- Chandler RF Jr. 1938. The influence of nitrogenous fertilizer applications upon seed production of certain deciduous forest trees. Journal of Forestry 36: 761–766.
- Curtis JT. 1959. The vegetation of Wisconsin: the ordination of plant communities. Madison: University of Wisconsin Press. 657 p.
- De Jong PC. 1976. Flowering and sex expression in Acer L.: a biosystematic study. Wageningen, the Netherlands: H. Veenman and Zonen. 191 p.
- Dickie JB, May K, Morris SVA, Titley SE. 1991. The effects of desiccation on seed survival in *Acer platanoides* L. and *Acer pseudoplatanus* L. Seed Science Research 1: 149–162.
- Dirr MA. 1990. Manual of woody landscape plants: their identification, ornamental characteristics, culture, propagation and uses. Champaign, IL: Stipes Publishing. 1007 p.
 Dirr MA, Heuser CW Jr. 1987. The reference manual of woody plant prop-
- Dirr MA, Heuser CW Jr. 1987. The reference manual of woody plant propagation: from seed to tissue culture. Athens, GA: Varsity Press. 239 p.
- Farmer RE. 1996. Seed ecophysiology of temperate and boreal zone forest trees. Del Ray, FL: St. Lucie Press. 340 p.
- Farmer RE, Cunningham M. 1981. Seed dormancy of red maple in east Tennessee. Forest Science 27(3): 446–448.
- Farmer RE, Goelz J. 1984. Germination characteristics of red maple in northwestern Ontario. Forest Science 30: 670–672.
- Ferrari JB. 1993. Spatial patterns of litterfall, nitrogen cycling, and understory vegetation in a hemlock–hardwood forest [PhD thesis]. St. Paul: University of Minnesota. 180 p.

- Fischer WC, comp. 1990. The Fire Effects Information System [database]. Missoula, MT: USDA Forest Service, Intermountain Research Station, Intermountain Fire Sciences Laboratory [contains literature reviews of 8 maple species].
- Freeman DC, Klikoff LG, Harper KT. 1976. Differential resource utilization by the sexes of dioecious plants. Science 193: 597-599
- Fried JS, Tappeiner JC, Hibbs DE. 1988. Bigleaf maple seedling establishment and early growth in Douglas-fir forests. Canadian Journal of Forest Research 18 (10): 1226–1233.
- Furuta K. 1990. Seedling behavior of Acer amoenum and the effect of the infestation of aphids. Bulletin of the Tokyo University Forests 82:
- Reproductive behavior in sugar maple: self-compatibility, Gabriel Wl. 1967. cross-compatibility, agamospermy, and agamocarpy. Silvae Genetica 16: 165-168.
- Gabriel WJ. 1968. Dichogamy in Acer saccharum. Botanical Gazette 129(4): 334-338.
- Gabriel WJ. 1978. Genetic variation in seed and fruit characters in sugar maple. Res. Pap. NE-404. Broomall, PA: USDA Forest Service, Northeastern Forest Experiment Station. 4 p.
- Gabriel WI, Garrett PW. 1984. Pollen vectors in sugar maple (Acer saccharum). Canadian Journal of Botany 62: 2889-2890.
- Garrett PW, Graber RE. 1995. Sugar maple seed production in northern New Hampshire. Res. Pap. NE-697. Radnor, PA: USDA Forest Service, Northeastern Forest Experiment Station. 6 p.
- Godman RM, Mattson GA. 1976. Seed crops and regeneration problems of 19 species in northeastern Wisconsin. Res. Pap. NC-123. St. Paul: USDA
- Forest Service, North Central Forest Experiment Station. 5 p. Godman RM, Yawney HW, Tubbs CH. 1990. Acer saccharum Marsh., sugar maple. In: Burns RM, Honkala BH, Tech. coords. Silvics of North America. Volume 2, Hardwoods. Agric. Handbk. 654. Washington, DC: USDA Forest Service: 78-91.
- Graber RE, Leak WB. 1992. Seedfall in an old-growth northern hardwood forest. Res. Pap. NE-663. Broomall, PA: USDA Forest Service, Northeastern Forest Experiment Station. 11 p.
- Green DS. 1980. The terminal velocity and dispersal of spinning samaras. American Journal of Botany 67(8): 1218-1224
- Greene DF, Johnson EA. 1990. The dispersal of winged fruits and seeds differing in autorotative behavior. Canadian Journal of Botany 68: 2693-2697.
- Greene DF, Johnson EA. 1992. Fruit abscission in Acer saccharinum with reference to seed dispersal. Canadian Journal of Botany 70: 2277-2283.
- Grisez TJ. 1975. Flowering and seed production in seven hardwood species. Res. Pap. NE-315. Upper Darby, PA: USDA Forest Service, Northeastern forest Experiment Station. 8 p. Guries RP, Nordheim EV. 1984. Flight characteristics and dispersal potential
- of maple samaras. Forest Science 30: 434-440.
- Harris G. 1976. Growing maples from seed. Garden 101: 503-506.
- Hibbs DE, Fischer BC. 1979. Sexual and vegetative reproduction of striped maple (Acer pensylvanicum L.). Bulletin of the Torrey Botanical Club 106(3): 222-226.
- Hong TD, Ellis RH. 1990. A comparison of maturation drying, germination, and desiccation tolerance between developing seeds of Acer pseudoplatanus L. and Acer platanoides L. New Phytologist 116: 589-596.
- Houle G, Payette S. 1991. Seed dynamics of Abies balsamea and Acer saccharum in a deciduous forest of northeastern North America. American Journal of Botany 78(7): 895–905. Hutchinson PA. 1971. Propagation of *Acers* from seed. Proceedings of the
- Plant Propagators' Society 2: 233–235
- ISTA [International Seed Testing Association]. 1993. International rules for seed testing. Proceedings of the International Seed Testing Association 31(1): 1-152
- Jones E. 1832. Review of facts and observations made by naturalists, botanists, historians, and travelers on the properties and productions of the sugar maple tree; process of extracting its sap, converting it into sugar, &c. &c. London: E. Colyer.
- Long RP, Horsley SB, Lilja PR. 1997. Impact of forest liming on growth and crown vigor of sugar maple and associated hardwoods. Canadian Journal of Forest Research 27: 1560-1573.
- Marquis DA. 1975. Seed storage and germination under northern hardwood forests. Canadian Journal of Forest Research 5: 478–484.
- Marquis RJ. 1988. Intra-crown variation in leaf herbivory and seed production in striped maple, Acer pensylvanicum L. (Aceraceae). Oecologia 77: 51 - 55
- Matlack GR. 1987. Diaspore size, shape, and fall behavior: wind-dispersed plant species. American Journal of Botany 74(8): 1150–1160.
- Myster RW, Pickett STA. 1993. Effects of litter, distance, density and vegetation patch type on postdispersal tree seed predation in old fields. Oikos 66: 381–388.

- McCutchen CW. 1977. The spinning rotation of ash and tulip tree samaras. Science 197: 691-692.
- Nikolaeva MG. 1967. Fiziologiya glubokogo pokoya semyan. Komarovskie Chteniya Botanicheskogo Instituta Akademii Nauk SSR Akad. Nauk SSSR [Physiology of deep dormancy in seeds. Transl. TT68-50463. Springfield, VA: USDC National Technical Information Service. 1969. 220 p.].
- Norberg RA. 1973. Autorotation, self-stability, and structure of singlewinged fruits and seeds (samaras) with comparative remarks on animal flight. Biological Review 48: 561-596.
- O'Dea M, Zasada J, Tappeiner J. 1995. Vine maple clone growth and reproduction in managed and unmanaged coastal Oregon Douglas-fir forests. Ecological Application 51: 63-73.
- Olson DF, Gabriel WJ. 1974. Acer L., maple. In: Schopmeyer CS, tech. coord. Seeds of woody plants in the United States. Agric. Handbk. 450. Washington, DC: USDA Forest Service: 187–194
- Peck CJ, Lersten NR. 1991. Samara development of black maple (Acer saccharum ssp. nigrum) with emphasis on the wing. Canadian Journal of Botany 69: 1349-1360.
- Peroni PA. 1994. Seed size and dispersal potential of Acer rubrum (Aceraceae) samaras produced by populations in early and late successional environments. American Journal of Botany 81(11): 1428-1434.
- Peroni PA. 1995. Field and laboratory investigations of seed dormancy in red maple (Acer rubrum L.) from the North Carolina piedmont. Forest Science 41: 378-386.
- Post LJ. 1969. Vegetative reproduction and the control of mountain maple.
- Pulp and Paper of Canada 70: 115–117.

 Pregitzer KS, Burton AJ. 1991. Sugar maple seed production and nitrogen in litterfall. Canadian Journal of Forest Research 21: 1148-1153.
- Primack RB, McCall C. 1986. Gender variation in a red maple population (Acer rubrum; Aceraceae). American Journal of Botany 73: 1239–1248.
- Pukacka S. 1989. The effect of desiccation on viability and phospholipid composition of Acer saccharinum L. seeds. Trees: Structure and Function 3: 144-148.
- Raynal DJ, Roman JR, Eichenlaub WM. 1982. Response of tree seedlings to acid precipitation. I. effect of substrate acidity on seed germination. Environmental and Experimental Botany 22 (3): 377-383.
- Rehder A. 1940. Manual of cultivated trees and shrubs. New York: Macmillan. 996 p.
- Sakai AK. 1990a. Sex ratios of red maple (Acer rubrum) populations in northern lower Michigan. Ecology 71(2): 571-580.
- Sakai AK. 1990b. Sexual reproduction of red maple (Acer rubrum) in northern lower Michigan. American Midland Naturalist 123: 309-318.
- Sakai AK, Oden NL. 1983. Spatial pattern of sex expression in silver maple (Acer saccharinum L.): Moritita's index and spatial autocorrelation. American Naturalist 122(4): 489-508.
- Sargent CS. 1965. Manual of the trees of North America (exclusive of Mexico). New York: Dover Publishing. 934 p.
- Sipe TW, Linnerooth AR. 1995. Intraspecific variation in samara morphology and flight behavior in Acer saccharinum (Aceraceae). American Journal of Botany 82(11): 1412-1419.
- Stoeckeler JH, Jones GW. 1957. Forestry nursery practices in the Lake States. Agric. Handbk. 110. Washington, DC: USDA Forest Service. 124 p.
- Sudworth GB. 1900. The forest nursery: collection of tree seeds and propagation of seedlings. Bull. 29. Washington, DC: USDA Division of Forestry.
- Sudworth GB. 1908. Forest trees of the Pacific slope. Washington, DC: US Government Printing Office. 441 p.
- Tappeiner J, Zasada J. 1993. Establishment of salmonberry, salal, vine maple, and bigleaf maple seedlings in the coastal forests of Oregon. Canadian Journal of Forest Research 23: 1775-1780.
- Thomas H, Webb DP, Wareing PF. 1973. Seed dormancy in Acer. maturation in relation to dormancy in Acer pseudoplatanus L. Journal of Experimental Botany 24: 958-967.
- Tinus RW. 1978. Production of container-grown hardwoods. Tree Planters' Notes 29(4): 3-9.
- Toumey JW, Korstian CF. 1942. Seeding and planting in the practice of forestry. New York: John Wiley and Sons. 520 p.
 Townsend AM. 1972. Geographic variation in fruit characteristics of Acer
- rubrum. Bulletin of the Torrey Botanical Club 99: 122-127.
- Townsend AM, Wright JW, Beineke WF, Guries RP, Mohn CA. 1982. Early patterns of flowering, winter injury, and flushing of red maple progenies grown in five locations. Canadian Journal of Forest Research 12:
- USDA FS [USDA Forest Service]. 1948. Woody plant seed manual. Misc. Pub. 654. Washington, DC: U.S. Department of Agriculture. 416 p.
 USDA FS [USDA Forest Service]. 1982. Sugar maple research: sap produc-
- tion, processing, and marketing of maple syrup. Gen. Tech. Rep. NE-72. Radnor, PA: USDA Forest Service, Northeastern Forest Experiment Station.

- Van Gelderen DM, De Jong PC, Oterdoom HJ, Van Hoey Smith JRP. 1994. Maples of the world. Portland OR: Timber Press. 512 p.
- Vertrees JD. 1975. Observations on Acer circinatum Pursh. propagation. Plant Propagator 21(4): 11–12.
- Vertrees JD. 1987. Japanese maples. Portland, OR: Timber Press. 332 p. Viereck LA. 1997. Personal communication. Fairbanks, AK: USDA Forest Service, Pacific Northwest Research Station, Institute of Northern Forestry
- Viereck LA, Little EL Jr. 1972. Alaska trees and shrubs. Agric. Handbk. 410. Washington, DC: USDA Forest Service: 265 p.
- Von Althen F. 1974. Successful establishment of sugar maple in a Scots pine plantation. Info. Rep. 0-X-208. Ottawa: Department of Environment, Canadian Forest Service. 6 p.
- Wang BSP, Haddon BD. 1978. Germination of red maple seed. Seed Science and Technology 6: 785–790.
- Webb DP. 1974. Germination control of stratified sugar maple seeds. Forestry Chronicle 50: 112-113.
- Willson MF. 1986. On the costs of reproduction in plants: Acer negundo. American Midland Naturalist 115: 204-207
- Wilson BF, Hibbs DE, Fischer BC. 1979. Seed dormancy in stripped maple. Canadian Journal of Forest Research 9: 263-266.
- Wood BW, Hancock JW. 1981. Early genetic differentiation of sugar maple by accelerating seedling growth. Canadian Journal of Forest Research 11: 287-290.
- Yawney HW. 1968. Artificial regeneration. In: Proceedings, Sugar Maple Conference; 1968 August 20-22; Houghton, MI: 65–74.
- Yawney HW. 1984. How to root and overwinter sugar maple cuttings. American Nurseryman 160 (8): 95-102.

- Yawney HW, Carl CM Jr. 1974. Storage requirements for sugar maple seeds. Res. Pap. NE-298. Upper Darby, PA: USDA Forest Service, Northeastern Forest Experiment Station. 6 p.
- Yawney HW, Donnelly JW. 1981. Clonal propagation of sugar maple by rooting cuttings. In: Proceedings, 27th Northeastern Forest Tree Improvement Conference; 1980 July 29–31; Burlington, VT. Burlington: University of Vermont, School of Natural Resources: 72-81.
- Yawney HW, Donnelly JR. 1982. Rooting and overwintering sugar maple cuttings. In: Sugar maple research: sap production, processing, and marketing of maple syrup. Gen. Tech Rep. NE-72. Broomall, PA: USDA Forest Service. Northeastern Forest Experiment Station: 61-70.
- Young JA, Young CG. 1992. Seeds of woody plants in North America: revised and enlarged edition. Portland, OR: Dioscorides Press.
- Zasada J. 1992. Climbing trees to look for maple seedlings. COPE Report 5(1/2): 12-13.
- Zasada J. 1996. Unpublished data. Rhinelander, WI: USDA Forest Service, North Central Forest Experiment Station, Forestry Sciences Laboratory.
- Zasada J, Tappeiner J, Max T. 1990. Viability of maple seeds after storage. Western Journal of Applied Forestry 5(2): 52-55.
- Zasada J, Tappeiner J, O'Dea M. 1992. Clone structure of salmonberry and vine maple in the Oregon Coast Range. In: Clary WP, McArthur ED, Bedunah D, Wambolt CL, comps. Proceedings, Symposium on Ecology and Management of Riparian Shrub Communities; 1991 May 29–31; Sun Valley, ID. Gen. Tech. Rep. INT-289. Odgen, UT: USDA Forest Service.

Fabaceae—Pea family

Adenanthera pavonina L.

peronías

J.A. Vozzo

Dr. Vozzo retired from the USDA Forest Service's Southern Research Station

Other common names. jumbie-bead

Occurrence and growth habit. Originally from tropical Asia, this genus has spread to parts of tropical Africa and America that have 1,300 to 2,100 mm of rainfall, soil pH 5.0 to 7.5, and nutrient-rich soils with moist but well-drained profiles. It maintains a common abundance relative to other competitors (Francis and Liogier 1991). Peronías— Adenanthera pavonina L.—has large bipinnate leaves, 30 to 60 cm in length, and narrow, erect flower clusters with shiny scarlet seeds. The medium-sized deciduous tree can be 13 m tall and 45 cm in trunk diameter, with brown, smooth bark (Little and Wadsworth 1964). Two other species -A. microsperma Teysm. & Binn. and A. bicolor Moon —are similar but smaller (Neal 1965). Only a small number of species are included in the genus. Gunn (1984) recognizes only the following 5 species—A. abrosperma F. v. Mueller, A. bicolor, A. intermedia Merrill, A. pavonina L. var. microsperma, and A. pavonina L. var. pavonina. Only A. pavonina var. pavonina is commonly found in the American tropics, where it has naturalized in Puerto Rico (Francis and Liogier 1991).

Use. The mature trees are good shade trees but not particularly ornamental (Neal 1965), although they are valued for their attractive feathery foliage and bright red seeds in Nyasaland (Streets 1962). Peronías is also planted as a hedge in Asia, where it is called peacock flower fence (Bailey 1941). Its sapwood is light brown and hard, and its heartwood is hard and red. The heavy, hard wood (specific gravity 0.6 to 0.8) makes durable, strong furniture. It is used locally for poles and firewood as well as a source of red dye (Little and Wadsworth 1964). It gets its Asian common name-red sandalwood-from its use as a substitute for sandalwood. The red seeds are known as "Circassian seeds" and used for bead work. An interesting (but questionable) use is as commercial weights for goldsmiths and silversmiths, who claim each seed weighs a uniform 4 grains (Neal 1965).

Flowering and fruiting. Flowers are borne on racemes (either lateral or terminal) on short stalks 3 mm long and may be pale yellow to white. The small, inconspicuous flowers have a sweet smell and form axillary clusters during the hot, humid season. The fruits mature in the dry season and remain on the tree several months as dark brown legumes (pods) that measure 10 to 20 mm wide and 15 to 20 cm long and are twisted. They readily split and show seeds (figures 1 and 2) attached to the smooth, yellow interior. There are about 3,500 seeds/kg (~1,580/lb) (Bailey 1941; Little and Wadsworth 1964; Neal 1965; Troup 1921). Seeds store well with no special techniques required (Francis 1994).

Germination. Although presoaking is helpful, seeds will germinate with no pre-germination treatment. Several reports do, however, suggest that germination is enhanced by hot-wire scarification (Sandiford 1988) and sulfuric acid exposure (Ahmed and others 1983; Xu and Gu 1985). Francis and Rodriguez (1993) report 86% germination of mechanically scarified seeds held for 6 days on blotter paper at ambient temperature (24 to 30 °C). Germination is epigeal (figure 3).

Figure I—Adenanthera pavonia, peronías: seed.



Nursery practice. Although there are no printed reports of nursery practices, seeds readily germinate along moist roadsides. Peronías will readily propagate from cuttings planted during rainy periods (Troup 1921).

Figure 2—Adenanthera pavonia, peronías: cross section of a seed.

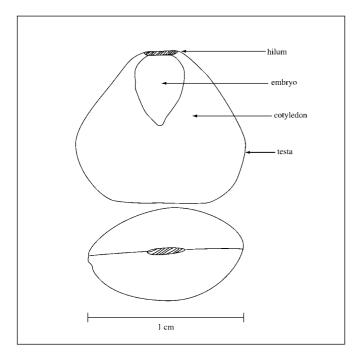
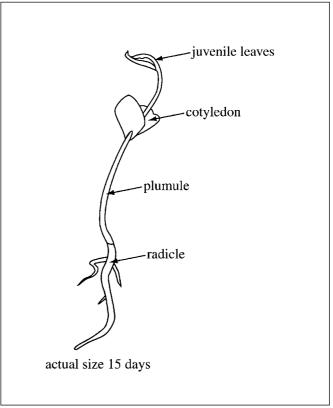


Figure 3—Adenanthera pavonia, peronías: seedling, 15 days.



References

Ahmed FU, Sharmila-Das, Hossain MA. 1983. Effect of seed treatment on the germination of Rakta Kambal seeds. Bano-Biggyan-Patrika 12(1/2):

Bailey LH. 1941. Standard cyclopedia of horticulture. New York: Macmillan. ĺ200 р.

Francis JK. 1994. Personal communication. Río Piedras, PR: USDA Forest Service, International Institute of Tropical Forestry.

Francis JK, Liogier HA. 1991. Naturalized exotic tree species in Puerto Rico. Gen. Tech. Rep. SO-82. New Orleans: USDA Forest Service, Southern Forest Experiment Station. 12 p.

Francis JK, Rodríguez A. 1993. Seeds of Puerto Rican trees and shrubs: second installment. Res. Note SO-374. New Orleans: USDA Forest Service, Southern Forest Experiment Station. 5 p.

Gunn CR. 1984. Fruits and seeds of genera in the subfamily Mimosoidaceae (Fabaceae). Tech. Bull. 1681. Washington, DC: USDA Agricultural Research Service. 194 p.

Little EL Ir, Wadsworth FH. 1964. Common trees of Puerto Rico and the Virgin Islands. Agric. Handbk. 249. Washington, DC: USDA Forest Service. 548 p.

Neal MC. 1965. In gardens of Hawaii. Spec. Pub. 50. Honolulu: Bishop Museum Press. 924 p.

Sandiford M. 1988. Burnt offerings: an evaluation of the hot-wire seed scarifier. Commonwealth Forestry Review 67(3): 285–292.

Streets RJ. 1962. Exotic forest trees in the British Commonwealth. Oxford, UK: Clarendon Press. 750 p.

Troup RS. 1921. Silviculture of Indian trees. Volume 2, Leguminosae (Caesalpinieae) to Verbenaceae. Oxford, UK: Clarendon Press. 783 p.

Xu BM, Gu ZH. 1985. Effect of sulfuric acid treatment in breaking dormancy in hard seeds. [Beijing]: Plant Physiology Communications 2: 22-25.

Hippocastanaceae—Horsechestnut family

Aesculus L.

buckeye

Paul O. Rudolf and Jill R. Barbour

Dr. Rudolph (deceased) retired from the USDA Forest Service's North Central Forest Experiment Station; Ms. Barbour is a germination specialist at the USDA Forest Service's National Seed Laboratory Dry Branch, Georgia

Growth habit, occurrence, and use. The buckeyes—which occur in North America, southeastern Europe, and eastern and southeastern Asia—include about 25 species of deciduous trees and shrubs (Rehder 1940). They are cultivated for their dense shade or ornamental flowers, and the wood of some species is occasionally used for lumber and paper pulp. They also provide wildlife habitat. The shoots and seeds of some buckeyes are poisonous to livestock (Bailey 1939). Seven of the 9 species described (table 1) are native to the United States. The horsechestnut was introduced into this country from southern Europe, and the Himalayan horsechestnut occurs naturally in the Himalayas.

Seven of these 8 species are not used much in reforestation, but all are used for environmental forestry planting. Himalayan horsechestnut is used extensively for reforestation and the nuts are fed to sheep and goats (Maithani and others 1990). This is also true of horsechestnut, which has been widely planted as a shade tree in Europe and also in the eastern United States, where it sometimes escapes from cultivation (Bailey 1939). Ohio and yellow buckeyes are sometimes planted in Europe and the eastern United States, the former having been successfully introduced into Minnesota, western Kansas, and eastern Massachusetts. California buckeye is also occasionally planted in Europe and to a somewhat greater extent in the Pacific Coast states. A natural hybrid— $A. \times bushii Schneid. (A. glabra \times pavia)$, called Arkansas buckeye—occurs in Mississippi and Arkansas (Little 1953). At least 5 other hybrids are known in cultivation (Little 1953).

Flowering and fruiting. Buckeye flowers are irregular in shape and white, red, or pale yellow in color; they are borne in terminal panicles that appear after the leaves. The

| Scientific name & synonym(s) | Common name(s) | Occurrence |
|---|---|--|
| A. californica (Spach) Nutt. A. octandra Marsh | California buckeye | Dry gravelly soils; lower slopes of coastal range & Sierra Nevada in California |
| A. flava Ait. | yellow buckeye, sweet buckeye, big buckeye | Moist, rich soils; SW Pennsylvania, W to S Illinois, S to N Georgia, & N to West Virginia |
| A. glabra Willd. | Ohio buckeye, fetid buckeye, American horsechestnut | Moist, rich soils; W Pennsylvania to SE Nebraska, S to Oklahoma, then E to Tennessee |
| A. glabra var. arguta (Buckl.) B.L. Robins. A. arguta Buckl. A. glabra var. buckleyi Sarg. A. buckleyi (Sarg.) Bush | Texas buckeye | Limestone & granite soils; S Oklahoma, E & central Texas to Edwards Plateau |
| A. hippocastanum L. | horsechestnut, chestnut, bongay | Native to Balkan Peninsula of Europe; planted extensively in US |
| A. indica (Wall. ex. Cambess) Hook. A. parviflora Walt. | Himalayan horsechestnut bottlebrush buckeye | Himalayas between 1,524 to 3,050 m SW Georgia & Alabama |
| A. pavia L. | red buckeye, scarlet buckeye, woolly buckeye, firecracker plant | Moist, rich soils; Virginia to Missouri, S to Texas & Florida |
| A. sylvatica Bartr. A. neglecta Lindl. A. georgiana Sarg. A. neglecta var. georgiana (Sarg.) Sarg. | painted buckeye, dwarf buckeye, Georgia buckeye | Coastal plain & outer piedmont, from SE Virginia to Georgia, Alabama, & NW Florida |

flower spikes are 15 to 20 cm tall by 5 to 7.5 cm wide (Browse and Leiser 1982). The flowers are polygamomonoecious, bearing both bisexual and male flowers. Only those flowers near the base of the branches of the cluster are perfect and fertile; the others are staminate (Bailey 1939; Rehder 1940).

The fruit is a somewhat spiny or smooth, leathery, round or pear-shaped capsule with 3 cells (figure 1), each of which may bear a single seed. Sometimes only 1 cell develops and the remnants of the abortive cells and seeds are plainly visible at maturity. When only 1 cell develops, the large seed is round to flat in shape. The ripe seeds (figure 1) are dark chocolate to chestnut brown in color, with a smooth and shining surface and have a large, light-colored hilum resembling the pupil of an eye. They contain no endosperm, the cotyledons being very thick and fleshy (figure 2). When ripe in the fall, the capsules split and release the seeds. The times of flowering and fruiting for 7 species of buckeyes are given in table 2. Other fruiting characteristics are listed in table 3.

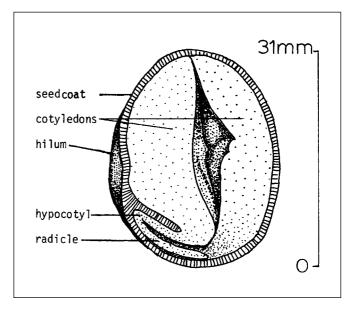
Normally, horsechestnut and Ohio buckeye will set viable seeds almost every year. Bottlebrush buckeye rarely sets seed except in very hot, dry, late summers (Browse 1982).

Collection of fruits; extraction and storage of seeds. The fruits may be collected by picking or shaking them from the trees as soon as the capsules turn yellowish and begin to split open or by gathering them from the ground

Figure I—Aesculus, buckeye: capsules and seeds of A. glabra, Ohio buckeye (topleft); A. pavia, red buckeye (top right); A.hippocastanum, painted buckeye (middle left); A. sylvatica, horsechesnut (middle right); A. california, yellow buckeye (bottom).



Figure 2—Aesculus glabra, Ohio buckeye: Iongitudinal section through a seed.



soon after they have fallen. The fruits may be dried for a short time at room temperature to free the seeds from any parts of the capsules that may still adhere to them, but great care must be taken not to dry them too long. When this occurs, the seedcoats become dull and wrinkled and the seeds lose their viability. There is ample evidence that buckeyes are recalcitrant in nature (Bonner 1969; Pence 1992; Tompsett and Pritchard 1993). Moisture contents at the time of shedding have been reported as 49% for horsechestnut (Suszka 1966) and 56% for red buckeye (Bonner 1969). The seeds of this genus should be sown at once in the fall or stratified promptly for spring-sowing.

Buckeye seeds must be stored with moisture contents close to what they are shed with, but even then their viability cannot be maintained very long. Initial viability of fresh seeds of horsechestnut was maintained for 6 months when they were stored in polyethylene bags at 1 °C. This storage condition is the same as cold moist stratification because of the high moisture content of fresh seeds (Suszka 1966). When seeds were stored at -1 °C in sealed packages without added moisture for 13 months, germination dropped from 85% to 60%; after 15 months, however, germination was only 25% (Widmoyer and Moore 1968). Data on number of cleaned seeds per weight are listed for 7 species in table 4. Purity and soundness usually are close to 100% (Rudolf 1974). Nonviable seeds will float in water and can be discarded (Browse 1982).

Pregermination treatments. Seeds of Ohio, yellow, and painted buckeyes and horsechestnut require stratification or prechilling to induce prompt germination (Rudolf 1974). Stratification has been done in moist sand or sand-peat mix-

| Species | Location | Flowering | Fruit ripening | Seed dispersal |
|------------------|---------------------|---------------------|--------------------|---------------------|
| | | | | |
| A. californica | S California | Apr-Sept | Sept-Oct | Nov & Dec |
| A. flava | _ | Apr-June | Sept | Sept |
| A. glabra | | Mar-May | Sept-mid-Oct | Early Sept-late Oct |
| var. arguta | Texas | Mar–Apr | May–June | _ ` ` |
| Ü | Minnesota | May ['] | Sept-Oct | Sept-Oct |
| A. hippocastanum | Europe & NE US | Late Apr-early June | Mid-Sept-early Oct | Mid-Sept-mid-Oct |
| A. parviflora | SW Georgia, Alabama | July-Aug | Oct–Nov | Oct–Nov |
| A. pavia | South part of range | Mar-Apr | Sept-Oct | Sept–Nov |
| | North part of range | May–June | Sept-Oct | Sept–Nov |
| A. sylvatica | | Apr-May | luly–Aug | July-Aug |
| , | Minnesota | May ´ | Sept-Oct | Sept-Oct |

Sources: Brown and Kirkman (1990), Harrar and Harrar (1962), Little (1953), Loiseau (1945), NBV (1946), Radford and others (1964), Rehder (1940), Rudolf (1974), Sargent (1965), Sus (1925), Turner (1969), van Dersal (1938), Vines (1960), Wyman (1947).

Table 3—Aesculus, buckeye: height, year first cultivated, flower color, seed-bearing age, seed crop frequency, and fruit ripeness criteria

| | | | | Min | v | Fruit ripe | eness criteria |
|------------------|------------------------------|---------------------|-------------------------------------|------------------------------|--------------------------------|------------------|-----------------|
| Species | Height at maturity (m) | Year 1st cultivated | Flower color | seed- bearing age (yr) | Years of large seedcrops | Preripe color | Ripe color |
| A. californica | 4.5–12 | 1855 | White to rose | 5 | I-2 | _ | Pale brown |
| A. flava | 7.5–27 | 1764 | Yellow | _ | _ | Yellowish | Yellowish |
| A. glabra | 9–21 | 1809 | Pale greenish yellow | 8 | _ | Green | Yellowish |
| var. arguta | 2–11 | 1909 | Light yellowish green | 8 | + | Yellow | Yellowish green |
| A. hippocastanum | 7.5–24 | 1576 | White tinged with red | _ | I-2 | Green | Yellowish brown |
| A. parviflora | 4.5–6 | _ | White | _ | _ | _ | _ |
| A. þavia | 2.5-8.5 | 1711 | Bright red | _ | _ | _ | Light brown |
| A. sylvatica | 7.5–20 | 1826 | Pale yellow, red veins towards base | 8 | l+ | Yellow-green | Yellowish tan |

Sources: Brown and Kirkland (1990), Rehder (1940), Rudolf (1974), Sargent (1965)

| Table 4—Aesculus, Duckeye, seed d | 'Table 4 | –Aesculus, buckeye | : seed data |
|-----------------------------------|----------|--------------------|-------------|
|-----------------------------------|----------|--------------------|-------------|

| | | | Cleaned see | ds/weight* | |
|--------------------------|---|-------------------|----------------|------------|----------|
| | | R | ange | Ave | rage |
| Species | Place collected | /kg | /lb | /kg | /lb |
| A. californica | El Dorado & Contra Costa Cos., California | 18–36 | 8–16 | 26 | 127 |
| A. flava | Kentucky & North Carolina | 60–66 | 27–30 | 62 | 28 |
| A. glabra var. arguta | — Carver Co., Minnesota | 106-148 71-104 | 48–67 32–47 | 128 88 | 58 40 |
| A. hippocastanum | W Europe | 51–75 | 23–34 | 64 | 29 |
| A. parviflora | SW Georgia, Alabama | 40–60 | 18–27 | 51 | 23 |
| A. pavia | Oktibbeha Co., Mississippi | _ | _ | 117 | 53 |
| A. sylvatica | Greene Co., Georgia, & Carver Co., Minnesota | 68–126 | 31–57 | 88 | 40 |

Sources: Browse (1982), NBV (1946), Rudolf (1974).

^{*} This value varies not only with seed size but also with moisture content, which is initially rather high in Aesculus seeds. One sample of A. flava seeds showed a moisture content of 95% (dry-weight basis) after it had been kept at room temperature for 36 days after collection.

tures at 5 °C for about 120 days, and by storage in sealed containers at 1 °C for 100 days or longer (May 1963; Rudolf 1974; Suszka 1966). In contrast, fresh seeds of California and red buckeyes can germinate satisfactorily without pretreatment (Rudolf 1974). Red buckeye seeds requires no stratification even though germination is delayed until spring. Cool winter temperatures suppress the germination, thus preventing autumn emergence (Browse 1982).

Bottlebrush buckeye seeds exhibit a type of epicotyl dormancy in so far as the root system continues to develop, but the shoot becomes dormant after it has emerged (Browse 1982). Further development of the shoot system does not occur until the spring (Browse 1982).

Presowing treatments of horsechestnut seeds increased germination 3 to 15% over the control. The treatments yielded the following germination rates: exposure to 50 °C, 92% germination; soaking with slight drying, 92%; exposure to 35 °C, 87%; exposure to high pressure, 87%; soaking in cobalt nitrate, 85%; soaking in chlorocholine chloride, 80%; and control, 77% (Tarabrin and Teteneva 1980).

Stratification benefits Himalayan horsechestnut. There was a 5-fold increase in germination at 30 °C from 12% for the control to 60% following stratification for 15 days (Maithani and others 1990). Prolonging the stratification period to 30 days resulted in 79% germination (Maithani and others 1990).

Germination tests. Stratified buckeye seeds have been germinated in sand or on wet paper at diurnally alternating temperatures of 30 and 20 °C. Results are summarized in table 5. Official testing rules for red buckeye (AOSA 1998) call for germinating unstratified seeds for 28 days on the top of wet paper at the 30/20 °C regime. A rec-

ommendation for germinating seeds of horsechestnut without stratification is to soak them in water for 48 hours and cut off one-third of the seed at the scar end without removing the seedcoat. The portion with the scar should then be germinated in sand flats for for 21 days at the same 30/20 °C regime (ISTA 1993).

Nursery practice. Under natural conditions, seeds of most buckeye species germinate in the early spring. California buckeye, however, germinates just after winter rains have begun, usually in November. In the nursery, buckeye seeds usually are sown in the fall as soon after collection as possible to prevent drying and loss of viability. If desired, however, the seeds of species having embryo dormancy can be stratified or placed in cold, moist storage promptly and then sown in the spring (Rudolf 1974; Suszka 1966). Himalayan horsechestnut seeds without any treatment showed 80% germination after 133 days (Maithini and others 1990). Seeds sown after 30 days of cold stratification showed 68% germination in 78 days (Maithini and others 1990). The seeds should be sown about 5 cm (2 in) apart in rows 15 cm (6 in) apart (NBV 1946) and covered with 2.5 to 5 cm (1 to 2 in) of soil. The seeds should be sown with the scar underneath so that the radicle emerges in the correct position to produce a normal seedling (Browse and Leiser 1982). If the seeds are variable in size, it is better to grade them so that small sizes are discarded or sown separately, as these rarely make large 1-year seedlings (Browse 1982).

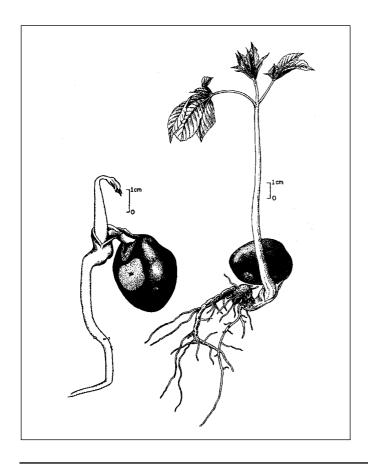
Germination is hypogeal (figure 3) and usually is complete 3 to 4 weeks after spring sowing (NBV 1946). A tree percentage of 70 has been obtained (Rudolf 1974). The beds should not be over-watered because the seeds rot rather easily (Rudolf 1974). Ordinarily, 1+0 stock is large enough for field planting.

| | Cold strati- | Daily | Ger | mination te | est conditions | - | Germ ene | inative rgy | |
|------------------|-----------------|-------|--------|-------------|----------------|------|-------------|----------------|-------------|
| | fication* | light | | Ter | np (°C) | | | nt Time | Germinative |
| Species | (days) | (hrs) | Medium | Day | Night | Days | (%) | (days) | (%) |
| A. californica | 0 | _ | Sand | 30 | 20 | 20 | _ | | 56 |
| A. flava | 120 | _ | Sand | 30 | 20 | 40 | 62 | 27 | 76 |
| A. glabra | 120 | _ | Sand | 30 | 20 | 40 | _ | _ | 59 |
| var. arguta | 120 | 8 | Sand | 24 | 17 | 30 | _ | | 76 |
| A. hippocastanum | 120 | _ | Sand | 30 | 20 | 30 | _ | _ | 89 |
| A. pavia | 0 | 8 | Kimpak | 30 | 20 | 30 | 62 | 20 | 70 |
| A. sylvatica | 90 | _ | Sand | _ | _ | 30 | _ | _ | 78 |

Sources: May (1963), NBV (1946), Rudolf (1974), Suszka (1966), Widmoyer and Moore (1968).

^{*} Cold stratification temperatures ranged from - 0.5 to 5 °C

Figure 3—Aesculus californica, California buckeye: seedling development at 2 and 4 days after germination.



References

AOSA [Association of Official Seed Analysts]. 1998. Rules for testing seeds. In: Proceedings of the Association of Official Seed Analysts: 1–123. Bailey LH. 1939. The standard encyclopedia of horticulture. New York:

Macmillan. 3639 p.

Bonner FT. 1969. Personnel communication. Starkville, MS: USDA Forest Service, Southern Forest Experiment Station.

Brown CL, Kirkman KL. 1990. Trees of Georgia and adjacent states. Portland, OR:Timber Press. 292 p.

Browse PM. 1982. The propagation of the hardy horse chestnuts and buckeyes. Plantsman 4(3): 150–164.

Browse PM, Leiser AT. 1982. The California buckeye. Plantsman 4(1): 54–57.

Browse PM, Leiser AT. 1982. The California buckeye. Plantsman 4(1): 54–57 Harrar ES, Harrar JG. 1962. Guide to southern trees. 2nd ed. New York: Dover Publishing. 709 p.

ISTA [International Seed Testing Association]. 1993. Rules for testing seeds: rules 1993. Seed Science and Technology 21 (Suppl.): 1–259.

Little EL Jr. 1953. Checklist of native and naturalized trees of the United States (including Alaska). Agric. Handbk. 41. Washington, DC: USDA Forest Service. 472 p.

Loiseau J. 1945. Les arbres et la forêt. Paris. 204 p.

Maithani GP, Thapliyal RC, Bahuguna VK, Sood OP. 1990. Enhancement of seed germination and seedling growth of Aesculus indica by stratification. Indian Forester 116(7): 577–580.

May C. 1963. Note on storage of buckeye and horsechestnut seed. American Horticulture Magazine 42(4): 231–232.

NBV [Nederlandsche Boschbouw Vereeniging]. 1946. Boomzaden: handleiding inzake het oogsten, behandelen, bewaren en uitzaaien van boomzaden [Tree seed: handbook on the collection, extraction, storage, and sowing of tree seed]. Wageningen, The Netherlands: Ponsen and Looijen. 171 p.

Pence VC. 1992. Desiccation and the survival of Aesculus, Castanea, and Quercus embryo axes through cryopreservation. Cryobiology 29: 391–399 [Seed Abstracts 1994; 17(1): 21].

Radford AE, Ahles HE, Bell CR. 1964. Guide to the vascular flora of the Carolinas. Chapel Hill: University of North Carolina Book Exchange. 383 p.

Rehder A. 1940. Manual of cultivated trees and shrubs hardy in North America. 2nd ed. New York: Macmillan. 996 p.

Rudolf PO. 1974. Aesculus L., buckeye. In: Schopmeyer CS, tech. coord. Seeds of woody plants in the United States. Agric. Handbk. 450. Washington, DC: USDA Forest Service: 195–200.

Sargent CS. 1965. Manual of the trees of North America (exclusive of Mexico). 2nd ed., corrected and reprinted. New York: Dover. 910 p. Sus NI. 1925. Pitomnik [The forest nursery]. Moscow. 227 p.

Suszka B. 1966. Conditions for breaking of dormancy of germination of the seeds of Aesculus hippocastanum L. Arbor. Kórnicke. 11: 203–220.

Tarabrin VP, Teteneva TR. 1980. Presowing treatment of seeds and its effect on the resistance of seedlings of woody plants against drought. Soviet Journal of Ecology 10 (3): 204–211.

Tompsett PB, Pritchard HW. 1993. Water status changes during development in relation to the germination and desiccation tolerance of Aesculus hippocastanum L. seeds. Annals of Botany 71: 107–116.

Turner BL. 1969. Personal communication. Austin: University of Texas.
 Van Dersal WR. 1938. Native woody plants of the United States: their erosion control and wildlife values. Misc. Pub. 303. Washington, DC: USDA. 362 p.

Vines RA. 1960. Trees, shrubs, and woody vines of the Southwest. Austin: University of Texas Press. 1104 p.

Widmoyer FB, Moore A. 1968. The effect of storage period temperature and moisture on the germination of Aesculus hippocastanum seeds. Plant Propagator 14(1): 14–15.

Wyman D. 1947. Seed collecting dates of woody plants. Arnoldia 7(9): 53–56.

Simaroubaceae—Quassia family

Ailanthus altissima (P. Mill.) Swingle ailanthus

John C. Zasada and Silas P. Little

Dr. Zasada retired from the USDA Forest Service's North Central Research Station; Dr. Silas Little (deceased) retired from the USDA Forest Service's Northeastern Forest Experiment Station

Synonyms. *Toxicodendron altissimum* Mill., *Ailanthus glandulosa* Desf.

Other common names. Tree-of-heaven ailanthus, tree-of-heaven, copaltree.

Growth habit, occurrence, and use. Native to China, this 12.5- to 25-m-tall deciduous tree is described as "the most adaptable and pollution tolerant tree available" (Dirr 1990). Although it was originally considered a desirable ornamental tree, its desirability and usefulness are now questioned (Dirr 1990; Feret 1985) and many consider it an "invasive alien pest." It is sometimes planted for shelterbelts, for game food and cover, and, rarely, for timber as in New Zealand. Ailanthus was introduced into cultivation in England in 1751 (Feret 1985; Illick and Brouse 1926) and brought to America in 1784 (Little 1974). It has become naturalized in many parts of the United States—from Massachusetts to southern Ontario, Iowa, and Kansas, and south to Texas and Florida, as well as from the southern Rocky Mountains to the Pacific Coast (Feret and Bryant1974; Feret and others 1974; Little 1979). In some localities, ailanthus is so well-established that it appears to be a part of the native flora. Wood properties are summarized by Alden (1995) and silvics by Miller (1990). There are a number of other Ailanthus species grown in other parts of the world for various purposes (Alam and Anis 1987; Beniwal and Singh 1990; Feret 1985; Rai 1985; Ramikrishnan and others 1990).

Ailanthus is an aggressive, intolerant pioneer species with rapid juvenile growth of 1 to 1.5 m/year. It invades severely disturbed sites, harsh environments, and poor soils. It suckers from roots and can form dense stands, making it difficult for native species to colonize. Stands may be maintained by root suckering but it does not regenerate from seed under its own canopy (Bordeau and Laverick 1958; Miller 1990). One or more potent inhibitors of seed germination and seedling growth are produced in the bark, leaves, and seeds (Heisey 1990; Lawrence and others 1991). Heisey (1990) concluded that allelochemicals in ailanthus may have potential as naturally produced herbicides.

Flowering and Fruiting. The tree is mainly dioecious, with some monoecious individuals (Dirr 1990; Miller 1990). Flowers are usually unisexual, but perfect flowers do occur in some individuals (Feret 1973). Flowering has been observed in seedlings 6 weeks after germination (Feret 1973).

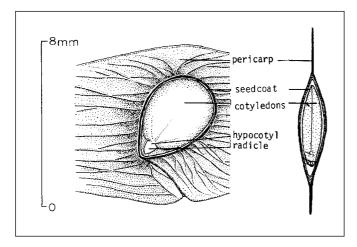
Commercial "seed" consists of the 1-celled, 1-seeded, oblong, thin, spirally twisted samaras. These samaras, with seeds near the middle, are 8 to 12 mm wide and 33 to 48 mm long (Feret and others 1974) and light reddish brown in color (figure 1). Flowering occurs from mid-April to July (Little 1974). Seeds ripen in large panicles in September to October of the same season and are dispersed from October to the following spring (Illick and Brouse 1926). Ailanthus is a prolific seeder: 15- to 20-year-old trees bear considerable quantities. Seeds have no endosperm (figure 2).

Collection of fruits; extraction and storage of seeds. Ailanthus seeds have been found in soil seedbanks in stands with no individuals present in the overstory. This suggests that seeds may be stored in the soil for some period of time after parent trees have disappeared from a site (Dobberpuhl 1980).

Figure I—Ailanthus altissima, ailanthus: samara.



Figure 2—Ailanthus altissima, ailanthus: longitudinal section through a seed.



Ailanthus fruits are picked from standing trees by hand or flailed or stripped onto canvas at any time during the late fall and early winter. After collection, the fruits should be spread out to dry (to lose superficial moisture). They may then be run through a macerator and fanned to remove impurities, or they may be flailed or trampled in a burlap bag and run through a fanning mill (Little 1974).

Forty-five kilograms (100 lb) of fruit yields 13.6 to 40.9 kg (30 to 90 lb) of cleaned seeds (Little 1974). Seeds with wings attached weigh from 22,700 to 75,500/kg (10,300 to 34,300/lb), with an average of about 38,700/kg (17,500/lb) (Feret and others 1974; Little 1974). Cleaned seeds (without wings) weigh from 29,000 to 43,000/kg (13,200 to 19,500) with a mean of 37,200/kg (16,900/lb) (Al'benskii and Nikitin 1956). Germination capacity of seedlots is normally in the 75 to 96% range (Al'benskii and Nikitin 1956; Graves 1990; Little 1974).

Seeds should be stored with low moisture contents at temperatures of 1 to 3 °C, and in sealed containers (Heit 1967). However, seedlots stored in sacks for over a year at temperatures ranging from –6 to 40 °C still had germination of 75% (Little 1974). In Russia, seeds are stored in boxes at 0 to 4 °C, layers about 2.5 cm (about 1 in) thick being separated and topped by layers of dry sand half as thick (Shumiliana 1949). Although sensitive to moisture and fluctuating temperatures, seeds can be successfully stored for long periods in sealed containers at low moisture contents in a refrigerator (Heit 1967).

Germination. Stratification appears to improve germination in most cases, although varying amounts of germination occur in unstratified seeds (Bordeau and Laverick 1958; Dirr 1990; Graves 1990; Little 1974; Shumilina

1949). Graves (1990) found that although total germination was not affected by stratification, germination rate was greater in stratified seeds. Thirty to 60 days of stratification at 1 to 5 °C is usually recommended (Dirr 1990; Little 1974; Shumilina 1949); however, Graves reported 70, 77, and 96% germination after stratification at 5 °C for 0, 4, and 12 days, respectively. Seed testing rules recommend temperatures of 20 to 30 °C with no stratification (pericarp removal may increase germination rate); first evaluation at 7 days and a test duration of 21 days (ISTA 1993). Ailanthus seed germination was little affected by salt concentrations representative of roadside environments where salt is applied in winter; seeds of native oaks and birch were more sensitive (Bicknell and Smith 1975). Other Ailanthus spp. are more difficult to germinate than tree-of-heaven (Ramakrishnan and others 1990).

Nursery practice. Seeds can be sown immediately after collection if conditions permit or they can be stratified and sown in the spring with drills. Broadcast seeds should be covered with 1.3 cm ($^{1}/_{2}$ in) of soil. Fifteen to 25% of the viable seeds sown produce usable 1+0 seedlings (Little 1974). Thus, 0.45 kg (1 lb) of seeds may yield 3,000 usable plants (Van Dersal 1938). Greenhouse studies indicate that ailanthus could be grown in containers (Feret and Bryant 1974; Feret and others 1974; Heninger and White 1974). Maximum seedling growth occurs at a soil temperature of 19 °C (Heninger and White 1974). Ailanthus can be produced vegetatively from root cuttings (Dirr and Heuser 1987).

References

Alam MM, Anis M. 1987. Ethno-medicinal uses of plants growing in the Bulandshahr district of northern India. Journal of Ethnopharmacology 19(1): 85–88.

Al'benskii AV, Nikitin PD, eds. 1956. Agrolesomeliortsiya, 3rd ed. Moscow: Gosundarstvennoye Izdatel'stvo Sel'skohozyaystvennoy Litrtsyury [Handbook of afforestation and soil amelioration.Transl.TT 66-51098. 1967. Springfield, VA: USDC CFSTI. 516 p.].

Alden HA. 1995. Hardwoods of North America. Gen. Tech. Rep. FPL-83. Madison, WI: USDA Forest Service, Forest Products Laboratory. 136 p. Beniwal BS, Singh NB. 1990. Genetic improvement of forest trees in Arunachal Pradesh. Indian Forester 116(1): 3–10.

Bicknell SH, Smith WH. 1975. Influence of soil salt, at levels characteristic of some roadside environments, on the germination of certain tree seeds. Plant and Soil 43(3):719–722.

Bordeau PE, Laverick ML. 1958. Tolerance and photosynthetic adaptability to light intensity in white pine, red pine, hemlock, and ailanthus seedlings. Forest Science 4(3): 196–207.

Dirr MA. 1990. Manual of woody landscape plants: their identification, ornamental characteristics, culture propagation and uses. Champaign, IL: Stipes Publishing Co. 1007 p.

Stipes Publishing Co. 1007 p.

Dirr MA, Heuser CW Jr. 1987. The reference manual of woody plant propagation: from seed to tissue culture. Athens, GA: Varsity Press. 239 p.

Dobberpuhl J. 1980. Seed banks of forest soils in east Tennessee [MS thesis]. Knoxville: University of Tennessee. 219 p.

Feret PP. 1973. Early flowering in Ailanthus. Forest Science 19: 237–239.

- Feret PP. 1985. Ailanthus: variation, cultivation, and frustration. Journal of Arboriculture 11(12): 361-368.
- Feret PP, Bryant RL. 1974. Genetic differences between American and
- Chinese Ailanthus seedlings. Silvae Genetica 23(5): 144–148. Feret PP, Bryant RL, Ramsey JA. 1974. Genetic variation among American seed sources of Ailanthus altissima. Scientia Horticulturae 2(4): 405–411.
- Graves WR. 1990. Stratification not required for tree-of-heaven germination. Tree Planters' Notes 41 (2): 10-12.
- Heisey RM. 1990. Allelopathic and herbicidal effects of extracts from the tree of heaven Ailanthus altissima. American Journal of Botany 77: 662-670.
- Heit CE. 1967. Propagation from seed: 11. Storage of deciduous tree and shrub seeds. American Nurseryman 126(10): 12-13, 86-94.
- Heninger RL, White DP. 1974. Tree seedling growth at different soil temperatures. Forest Science 20: 363-367
- Illick JS, Brouse, EF. 1926. The ailanthus tree in Pennsylvania. Pennsylvania Department of Forests and Waters Bulletin 38: 1-29.
- ISTA [International Seed Testing Association]. 1993. International rules for seed testing: rules 1993. Seed Science & Technology 21 (Suppl.): 1–259. Lawerence JG, Colwell A, Sexton OJ. 1991. The ecological impact of
- allelopathy in Ailanthus altissima (Simaroubaceae). American Journal of Botany 78(7): 948–958.
 Little EL Jr. 1979. Checklist of United States trees (native and naturalized).
- Agric. Handbk. 541. Washington, DC: USDA, Forest Service. 375 p.

- Little S. 1974. Ailanthus altissima (Mill.) Swingle, ailanthus. In: Schopmeyer CS, tech. coord. Seeds of woody plants in the United States. Agric. Handbk. 450. Washington, DC: USDA Forest Service: 201–202.
- Miller JH. 1990. Ailanthus altissima (Mill.) Swingle, ailanthus. In: Burns RM, Honkala BA, tech. coords. Silvics of North America. Volume 2, Hardwoods. Agric. Handbk. 654. Washington, DC: USDA Forest Service: 101-104.
- Rai SN. 1985. Notes on nursery and regeneration technique of some species occurring in southern tropical evergreen and semi-evergreen
- forests of Karnataka (India): 2. Indian Forester 111(8): 644–657. Ramakrishnan HB, Jacqueline AS, Vinaya Rai RS. 1990. Studies on the ripeness index and presowing seed treatment in Ailanthus excelsa Roxb. Seed Science & Techology 18(3): 491–498.
- Shumilina ZK. 1949. Podgotovka posevu semyan drevesnykh I kustarnikovykh porod. Vsesoyuznyy Nauchno-İssledovatel'skiy Institut Agrolesomelioratsii Goslesbumizdat Moscow [Preparation of tree and shrub seed for sowing. Transl. TT 67-51300. 1967. Springfield, VA: USDC CFSTI. 36 p.]
- Van Dersal WR. 1938. Native woody plants of the United States: their erosion-control and wildlife values. Misc. Pub. 303. Washington, DC: USDA.

Fabaceae—Pea family

Albizia Durazz.

albizia

John A. Parrotta, Herbert L. Wick, and Gerald A. Walters

Dr. Parrotta is a research program leader at the USDA Forest Service's Research and Development National Office, Arlington, Virginia; Drs. Wick and Walters retired from the USDA Forest Service's Pacific Southwest Forest and Range Experiment Station

Growth habit, occurrence, and use. The albizias include about 50 species of medium- to large-sized deciduous trees and climbers distributed throughout tropical and subtropical Asia, Africa, and Australia (Rock 1920). Many species have been introduced into the United States, and the 4 listed in table 1 are important. Silktree was introduced into the southern United States in 1745 and planted widely for ornamental purposes. Currently it is considered invasive. The species is also valuable for wildlife cover and browse (Wick and Walters 1974). Siris is planted in Hawaii for shade and ornament (Neal 1965) and was introduced into Puerto Rico during the Spanish colonial era. Its yellowish brown heartwood is moderately hard, coarse-grained, strong, and fairly durable and is used for a variety of purposes, including furniture-making, in its native Asian range (Parrotta 1987a). White siris is planted in Hawaii (Neal 1965) and was introduced into Puerto Rico in 1927 as an ornamental and fuelwood species. In Puerto Rico, white siris has become naturalized and is now common on severely disturbed sites and old fields. The light brown heartwood


is moderately hard, straight-grained, strong, and durable and is used in the species' native range as an all-purpose timber (Parrotta 1987b). Raintree (formerly known as *Pithecellobium saman*) is valued for timber and wildlife habitat and as an ornamental. The wood is used for paneling, furniture, and specialty items. The tree was introduced into Florida and Hawaii (Little and Wadsworth 1964; Magini and Tulstrup 1955) and is now considered invasive.

Flowering and fruiting. The flowering and seeding dates of *Albizia* species are listed in table 2. Flowers of siris are greenish-yellow to whitish, those of silktree are light pink, and those of white siris are whitish (Little and Wadsworth 1964; Wick and Walters 1974). All species bear their flowers in clusters near the tips of branches. The fruits of all species are flat, linear, 6- to 12-seeded legumes (pods) (figure 1) and ripen within a year after the trees flower (Little and Wadsworth 1964; Rock 1920; Wick and Walters 1974). Silktree legumes are about 15 cm long; siris and white siris legumes are up to 20 cm long. When mature, the legumes of tall albizia are reddish brown, whereas those of

| | Common | Occurrer | ice | |
|--|---|---|-------------------------|--|
| Scientific name & synonym(s) | name(s) | Native | US | Growth habit |
| A. julibrissin Durz. Acacia julibrissin (Durraz.) Willd. A. nemu Willd. | silktree, albizia, mimosa tree, powder-puff tree | Iran to Japan | Southern US | Deciduous ornamental |
| A. lebbeck (L.) Benth. Acacia lebbek Willd. Mimosa lebbek L. | siris, woman's-tongue | Pakistan to Burma | Puerto Rico & Hawaii | Deciduous forest tree, ornamental |
| A. procera (Roxb.) Benth. Acacia procera Willd. Mimosa elata Roxb. M. procera Roxb. | white siris, tall albizia | India to Melanesia & Hawaii | Puerto Rico | Deciduous forest tree |
| A. saman (Jacq.) F. Muell. Pithocellobium saman (Jacq.) Benth. Samanea saman (Jacq.) Merr. | raintree, saman, monkey-pod | Central & South America & West Indies | S Florida & Hawaii | Evergreen tree (deciduous in Hawaii) |

| Species | Location | Flowering | Fruit ripening | Seed dispersal |
|----------------|-------------|-------------|----------------|----------------|
| A. julibrissin | S US | June-Aug | Sept-Nov | Sept-Nov |
| A. lebbeck | Puerto Rico | Apr-Sept | All year | All year |
| A. procera | Puerto Rico | Aug-Sept | Jan-June | All year |
| A. saman | _ | Spring-fall | Fall-spring | All year |

Figure I—Albizia julibrissin, silktree: legumes and seeds.



the other 2 species are straw-colored. The light brown seeds of all species are released from the dehiscent legumes from legumes that are still attached to the tree or from fallen legumes, which may travel considerable distances in high winds (Parrotta 1987a; Rock 1920; Wick and Walters 1974).

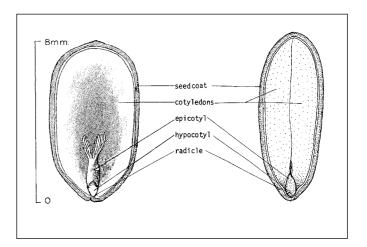
Collection, extraction, and storage. Collection of albizia seeds should begin as soon as the legumes mature. Siris seeds are particularly prone to predation by insect larvae, especially those of bruchid beetles (Parrotta 1987a). The legumes may be picked or shaken from the trees and collected on canvas. Seeds are readily extracted from the legumes by flailing or threshing. A seed cleaner or a fanning mill can be used to separate seeds from the remaining debris. Silktrees average about 24,000 clean seeds/kg (11,000/lb) (Wick and Walters 1974); siris, 7,000 to 11,000 seeds/kg (3,000 to 5,000/lb) (Parrotta 1987a); white siris, 17,000 to 25,000 seeds/kg (8,000 to 11,000/lb) (Francis and Rodríguez 1993; Parrotta 1987b); and raintrees, 4,400 to 7,720 seeds/kg (2,000 to 3,500/lb) (Walters and others 1974). Albizia seeds are orthodox in nature. Air-dried seeds of siris and white siris generally retain high germination rates for at least 1 to 2 years in storage at room temperature or under refrigeration (Parrotta 1987a). No definitive information is available on how long silktree seeds can be stored,

although a small sample of seeds kept in loosely corked bottles in a laboratory for almost 5 years had a germination rate of almost 90% (Wick and Walters 1974).

Germination. Germination of albizia seeds is slow because of their impermeable seedcoats (figure 2). Dormancy can be broken either by mechanical scarification, sulfuric acid scarification, or soaking in water (Francis and Rodríguez 1993; Parrotta 1987a). The easiest, safest, and usually most effective means for breaking dormancy in siris and white siris is immersion of the seeds in boiling water for 1 to 3 minutes, soaking them in water at room temperature for 24 hours, then sowing the seeds immediately (Parrotta 1987a). Germination rates for scarified seeds range from 50 to 99% and germination begins within 2 to 4 days after sowing (Francis and Rodríguez 1993; Parrotta 1987a&b). Raintree seeds will often germinate without pretreatment, but a 10-minute soak in sulfuric acid will increase the percentage and rate of germination (Walters and others 1974). Germination as high as 92% has been reported for this species (Neal 1965; Rock 1920). Germination in albizias is epigeal (figure 3).

Nursery practice. Germination and seedling growth of albizia is favored by shallow sowing, up to 2.5 cm (1 in)

Figure 2—Albizia julibrissin, silktree: longitudinal section through a seed.



depth, in loose, moist soil under full sun (figure 3). Seedling growth is rapid; siris and white siris seedlings reach plantable size (20 cm in height) usually within 2 to 3 months after sowing under nursery conditions in Puerto Rico (Parrotta 1987a). Raintree seeds are sown in March in Hawaii for outplanting as ${}^{3}/_{4} + 0$ stock the following winter. A sowing depth of 2.5 cm (1 in) and density of 160 to 215 seedlings/m² (15 to 20/ft²) are recommended, with 75 to 85% shading of the beds (Walters and others 1974). Plantations can be established by direct sowing (for siris and white siris) or by using container seedlings (for all species). Stumped seedlings or stem, branch, and root cuttings can also be used to propagate siris and white siris (Parrotta 1987a).

References

Seeds of Puerto Rican trees and shrubs: second installment. Res. Note SO-374. New Orleans: USDA Forest Service, Southern Forest Experiment Station. 5 p.

Little EL Jr, Wadsworth FH. 1964. Common trees of Puerto Rico and the Virgin Islands. Agric. Handbk. 249. Washington, DC: USDA Forest Service. 548 p.

Magini E, Tulstrup N.P. 1955. Tree seed notes. For. Dev. Pap. 5. Rome: FAO. 354 p.
Neal MC. 1965. In gardens in Hawaii. Spec. Pub. 50. Honolulu: Bishop

Neal MC. 1965. In gardens in Hawaii. Spec. Pub. 50. Honolulu: Bishop Museum Press. 924 p.

Parrotta JA. 1987a. *Albizia lebbek* (L.) Benth, siris. Res. Note SO-ITF-SM-7. New Orleans: USDA Forest Service, Southern Forest Experiment Station. 5 p.

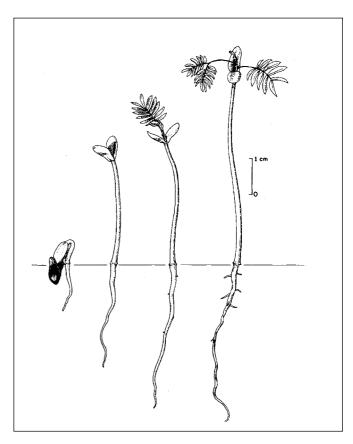
Parrotta JA. 1987b. Albizia procera (Roxb.) Benth., white siris, tall albizia. Res. Note SO-ITF-SM-6. New Orleans: USDA Forest Service, Southern Forest Experiment Station. 4 p.

Rock JF. 1920. The leguminous plants of Hawaii. Honolulu: Hawaii Sugar Planters' Association. 234 p.

Walters GA, Bonner FT, Petteys EQP. 1974. Pithecellobium Mart., blackbead. In: Schopmeyer CS, tech. coord. Seeds of woody plants in the United States. Agric. Handbk. 450. Washington, DC: USDA Forest Service: 639–640.

Wick HL, Walters GA. 1974. Albizia, albizzia. In: Schopmeyer CS, tech. coord. Seeds of woody plants in the United States. Agric. Handbk. 450. Washington, DC: USDA Forest Service: 203–205.

Figure 3—Albizia julibrissin, silktree: seedling development at 1, 3, 5, and 8 days after germination.



Euphorbiaceae—Spurge family

Aleurites moluccana (L.) Willd.

Indian-walnut

Franklin T. Bonner

Dr. Bonner is a scientist emeritus at the USDA Forest Service's Southern Research Station, Mississippi State, Mississippi

Synonyms. Aleurites javanica Gand., A. triloba Forster & Forster f.

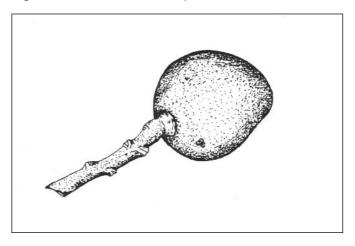
Other common names. Kukui, candlenut-tree, *tutui*, *nuez*, *nuez de India*, *lumbang*, *sakan*, *lama*.

Growth habit, occurrence, and uses. Indian-walnut is well-known as kukui, the state tree of Hawaii. On the Islands, it is a large, evergreen, spreading tree of moist low-land mountains up to an elevation of 671 m. It may grow to a height of 24 m and a bole diameter of 0.9 m (Little and Skolmen 1989). This species is a probable native of Malaysia, as its name suggests that it came from the Moluccan Islands. It can be found on islands throughout the Pacific region, and it has been introduced to other tropical areas, including Puerto Rico and the Virgin Islands (Little and Skolmen 1989).

The tree was introduced by early Hawaiians for its oily, nutlike seeds. Oil pressed from these seeds was once widely used for fuel in stone lamps, for paints and varnishes, and for medicines. In past years, as much as 37,850 liters (10,000 gal) of the oil was exported annually, but the industry has become unprofitable in Hawaii (Little and Skolmen 1989). The trees are still grown for production of the oil in the Philippines and other parts of the Pacific region (Eakle and Garcia 1977). In addition, the leftover oil cake can be used as fertilizer or cattle food. Local uses also included folk medicine and dyes, and a waterproofing substance can be made from the tree's sap and green fruits (Little and Skolmen 1989). Indian-walnuts have been utilized in shade, ornamental, and protection plantings in Hawaii (Little and Skolmen 1989).

Flowering and fruiting. Indian-walnut's flowers are borne in terminal cymes 9 to 15 cm long. The white individual flowers are about 10 mm long. Flowering is monoecious, with many more male flowers than female on the cymes (Little and Skolmen 1989). Fruits are round to ellipsoidal in shape, 5 to 6 cm long, and 5 to 7 cm wide, with fleshy to leathery husks (figure 1). There are 1 or 2 elliptical seeds

Figure I—Aleurites moluccana, Indian-walnut: fruit (drawing from Little and others 1974).



per fruit. The seeds are 2.5 to 3.5 cm long, and the shells are hard, rough, and black (Dayan and Reaviles 1995; Little and Skolmen 1989). Flowering and fruiting occurs intermittently in Puerto Rico (Little and others 1974).

Collection, extraction, and storage. Fruits may be collected from the ground after shedding or picked from the trees. In the Philippines, it is common practice to let the fruits decay for 3 to 5 days after collection and then remove the husks by hand under running water. The seeds are then dried in the sun for 3 or 4 days to a low moisture content; there are about 116/kg (53/lb) (Dayan and Reaviles 1995). Empty or deteriorated seeds can be removed by water flotation (Tamesis 1958; Eakle and Garcia 1977). There are no long-term storage data on Indian-walnut, but the seeds are apparently orthodox in storage characteristics. Dayan and Reaviles (1995) reported that seeds dried to 10 to 12% moisture can be successfully stored at room temperature for 7 months.

Germination. Indian-walnut germinates slowly, apparently due to dormancy imposed by the hard seedcoat (Eakle and Garcia 1977). Several pretreatments have been

used to speed germination. In early tests in the Philippines, seeds were heated by burning grass over a layer of seeds or by planting imbibed seeds in drums of moist soil exposed to the sun (Tabat 1925; Tamesis 1958). The heat and moisture were thought to cause the seedcoats to crack. Sometimes, very good germination could be obtained by planting untreated nuts and keeping the seedbeds very moist; this method produced 86% germination 5 months after planting (Tabat 1925). Eakle and Garcia (1977) tested numerous acid scarification treatments with sulfuric, nitric, and hydrochloric acids, but none were successful. Dayan and Reaviles

(1995) recommend manual cracking of the nuts, followed by an overnight soak in tap water.

Nursery practice. Seedborne fungi may be a problem for Indian-walnut, so treatment with a good fungicide prior to planting is recommended. For container production, a 1:1:1 ratio of sand, top soil, and dried organic matter should be used as a medium (Dayan and Reavile 1995). Direct seeding has also been successful in the Philippines. Seeds are allowed to start germination in a drum of moist soil heated by the sun, then removed for direct planting in the field when they start to crack open (Tamesis 1958).

References

- Dayan MP, Reaviles RS. 1995. Seed technology manual of some reforestation species. Manila: National Forestation Development Office and Ecosystem Research and Development Bureau. 60 p.
- Eakle TW, Garcia AS. 1977. Hastening the germination of lumbang [Aleurites moluccana (L.) Willd.] seeds. Sylvatrop 4: 291–295.
- Little EL Jr, Skolmen RG. 1989. Common forest trees of Hawaii (native and introduced). Agric. Handbk. 679. Washington, DC: USDA Forest Service. 321 p.
- Little EL Jr, Woodbury RO, Wadsworth FH. 1974. Trees of Puerto Rico and the Virgin Islands. Volume 2. Agric. Handbk. 449. Washington, DC: USDA Forest Service: 168–170.
- Tabat E. 1925. An efficient method of germinating lumbang. Makiling Echo Philippines Bureau of Forestry, Division of Forest Investigation] 4(4): 19–72.
- Tamesis F. 1958. Lumbang culture in Tungao, Butuan City. Forest Leaves [July 1958]: 7–9, 40.

Betulaceae—Birch family

Alnus P. Mill.

alder

Constance A. Harrington, Leslie Chandler Brodie, Dean S. DeBell, and C. S. Schopmeyer

Dr. Harrington and Ms. Brodie are foresters on the silviculture research team at the USDA Forest Service's Pacific Northwest Research Station, Olympia, Washington; Dr. DeBell retired from the USDA Forest Service's Pacific Northwest Research Station; Dr. Schopmeyer (deceased) was the technical coordinator of the previous manual

Growth habit and occurrence. Alder—the genus Alnus—includes about 30 species of deciduous trees and shrubs occurring in North America, Europe, and Asia and in the Andes Mountains of Peru and Bolivia. Most alders are tolerant of moist sites and thus are commonly found along streams, rivers, and lakes and on poorly drained soils; in addition, some species occur on steep slopes and at high elevations. The principal species found in North America are listed in table 1. Many changes in the taxonomy of alder have been made over the years; in this summary, species are referred to by their currently accepted names although in many cases the information was published originally under the synonyms (and alternative common names) listed in table 1.

Although some cultivated European alder is used commercially in the eastern United States, red alder is the largest native species. It is also the most extensively utilized of the native species. Management interest and research activity on red alders have increased dramatically during the past 2 decades, and the resulting information accounts for the majority of new information added to the previous summary on alder seeds prepared by Schopmeyer (1974).

Alders are pioneer species favored by high light levels and exposed mineral soils; in addition, their ability to fix atmospheric nitrogen facilitates establishment on geologically young or disturbed sites with low levels of soil nitrogen (Harrington and others 1994). Dense stands of naturally regenerated red alders established quickly on mudflows associated with the eruption of Mount St. Helens. The trees grew rapidly and soon overtopped other pioneer species such as poplars in the nitrogen-deficient soils (Heilman 1990). Sitka alder plays a similar role in primary succession following deglaciation in Alaska.

Use. Seedlings have been planted successfully for reforestation of coal mining spoil banks (Lowry and others 1962). Soil fertility is improved through fixation of atmospheric nitrogen by microorganisms in the root nodules

(Tarrant and Trappe 1971). Alders also have been planted for wildlife food and cover (Liscinsky 1965) and for ornamental use. European and red alders have been considered for use in biomass plantings for energy (Gillespie and Pope 1994) and are considered excellent firewood. In recent years, harvest and utilization of red alder has expanded greatly on the Pacific Coast of North America, where the species is used for paper products, pallets, plywood, paneling, furniture, veneer, and cabinetry (Harrington 1984; Plank and Willits 1994). Red alder is also used as a fuel for smoking or curing salmon and other seafood and its bark is used to make a red or orange dye (Pojar and MacKinnon 1994). The soft, evengrained wood lacks odor or taste and has been traditionally been used by native peoples, and more recently other woodworkers, to make bowls, eating utensils, and other items (Pojar and MacKinnon 1994). In addition, alder exports have grown from almost nothing in 1990 to more than 153,000 m³ (or 65 million board feet) of lumber annually (Tarrant and others 1994). Several options exist for managing alder in both mixed (Miller and Murray 1978) and pure stands (Tarrant and others 1983), and a summary of management principles and alternative strategies are available for red alder (Hibbs and DeBell 1994).

Geographic races and hybrids. Considerable geographic variation exists among populations of red (Ager and others 1993; Ager and Stettler 1994; Dang and others 1994; Hamann and others 1988; Lester and DeBell 1989), speckled (Bosquet and others 1988), American green (Bosquet and others 1987), and European alders (Funk 1990; Hall and Maynard 1979). Disjunct populations of red alder have been located in Idaho (Johnson 1968), and growth of such populations and those at the extremes of species' range differs markedly from that of most populations (Lester and DeBell 1989). Natural hybridization is common in alder, and zones of introgression between some species can occur where ranges overlap (Ager and Stettler 1994). Artificial hybridization has been conducted with numerous species, including

| Scientific name(s) & synonyms | Common name(s) | Occurrence |
|--|---|---|
| A. glutinosa (L.) Gaertn. A. alnus (L.) Britt. A. rotundifolia Mill.; A. vulgaris Hill Betula alnus var. glutinosa L. | European alder, black alder, European black alder | Native of Europe, northern Africa, & Asia; naturalized locally in parts of E Canada & NE US, cultivated in E, central, & S US |
| A. incana (L.) Moench Betula alnus var. incana L. | mountain alder, European speckled alder, hoary alder, gray alder | Native of Europe & the Caucasus area; occurs in North America only under cultivation |
| A. incana ssp. rugosa (Du Roi) Clausen A. incana var. americana Reg. A. glauca Michx. A. rugosa (Du Roi) Spreng. var. americana (Reg.) Fern A. rugosa var. tomophylla (Fern.) Fern. Betula alnus var. rugosa Du Roi | speckled alder, tag alder, swamp alder, <i>aulne blanchâtre</i> | E & central Canada, N central US & in Appalachian Mtns to West Virginia & Maryland |
| A. incana ssp. tenuifolia (Nutt.) Breitung A. incana var. occidentalis (Dippel) Hitch. A. incana var. virescens S. Wats. A. occidentalis Dippel A. rugosa var. occidentalis (Dippel) Hitch. A. tenuifolia Nutt. | thinleaf alder, mountain alder | Yukon & Alaska S to W Montana & Oregon, in Sierra Nevada to central California, & E to Arizona & New Mexico |
| A. maritima (Marsh.) Muhl. ex Nutt. A. maritima ssp. metoporina (.Furlow) E. Murr A. metoporina Furlow Betula-alnus maritima Marsh. | seaside alder, brook alder | Widely disjunct populations in Delaware, Maryland, & Oklahoma |
| A. nepalensis D. Don A. boshia BuchHamilt. ex D. Don Clethropsis nepalensis (D. Don) Spach. | Nepal alder, utis, maibao | Native of India & Burma; planted in Hawaii |
| A. oblongifolia Torr. | Arizona alder, New Mexican alder, aliso (Mexico) | Scattered populations in high mtns of Arizona, New Mexico, & Mexico |
| A. rhombifolia Nutt. A. rhombifolia var. bernardina Munz & Johnson | white alder, Sierra alder, California alder | Interior of S British Columbia, Washington, Oregon, & Idaho; Sierra Nevada & coastal ranges in California & N Baja California |
| A. rubra Bong. A. oregona Nutt. A. oregona var. þinnatisecta Starker | red alder, Oregon alder, western alder, Pacific Coast alder | Pacific Coast region from SE Alaska to S California |
| A. serrulata (Ait.) Willd. A. incana var. serrulata (Ait.) Boivin A. novebroacensis Britt. A. rubra (Marsh.) Tuckerman A. rugosa (Du Roi) Spreng. var. serrulata (Ait.) Winkler A. serrulata var. subelliptica Fern. Betula serrulata (Ait.) | hazel alder, smooth alder, black alder | SW Nova Scotia & central Maine W to Missouri & S to E Texas & Florida |

hybrids of red alder with European or mountain alders (Chiba 1966; Hall and Maynard 1979; Ljunger 1959).

Flowering and fruiting. Species in the genus are typically monoecious, with clusters of separate male and female flowers in close proximity. Flower initiation probably occurs during late June or July for both red and European alders (Ager and others 1994; Brown 1986; McVean 1955). The male and female flowers develop into catkins that elongate in late winter or early spring and mature on the previous year's twigs (table 2). For red alders, peak pollen shedding precedes peak female receptivity by only 2 to 4 days (Stettler 1978). For a specific description of staminate and pistillate catkins, see Brayshaw (1976). The strobiles of most species are 10 to 15 mm long when mature (figure 1),


but those of Nepal, red, and Sitka alders are larger, having lengths of 12 to 24 mm (Carlson and Bryan 1959; Funk 1990; Harrington 1990; Krstinic 1994; Townsend and Douglass 1994). They are produced in abundance before trees reach 10 years of age in at least 2 species. European alders can produce flowers by their second growing season, and individual red alder trees are sexually mature at 3 or 4 years. Most dominant trees in a red alder stand will produce seeds by age 6 to 8 years (Harrington and DeBell 1995; Stettler 1978). Although the majority of seeds produced are probably the result of outcrossing, both selfing and apomixis occur in red alder (Stettler 1978). Seed production resulting from selfing has been reported for European and mountain alders; however, in many cases self-fertilization results in

| Scientific name(s) & synonyms | Common name(s) | Occurrence |
|---|---|--|
| A. viridis (Vill.) Lam. & DC. A. ovata (Schr.) Lodd. Alnobetula (Ehrh.) K. Koch Betula viridis Vill. | Sitka alder | S Arctic subarctic, and N mountainous regions of North America & Asia |
| A. viridis ssp. crispa (Ait.) Turrill A. crispa (Ait.) Pursh A. crispa var. elongata Raup. A. crispa var. harricanensiis Lepage A. crispa var. mollis (Fern.) Fern. A. crispa var. stragula Fern. A. mollis Fern. A. viridis var. crispa (Michx.) House A. alnobetula var. crispa (Michx.) Winkler Betula crispa (Ait.) | American green alder, green alder, mountain alder | Labrador to Alberta, S to Minnesota & New England |
| A. viridis ssp. fruticosa (Rupr.) Nyman* A. fruticosa Rupr. A. viridis var. fruticosa (Rupr.) Reg. | Siberian alder | Alaska S to British Columbia & Alberta, disjunct populations in Washington, Oregon, & N California |
| A. viridis ssp. sinuata (Regel) A. Löve & D. Löve A. crispa ssp. sinuata (Reg.) Hultén A. sinuata (Reg.) Rydb. A. sitchensis (Reg.) Sarg. A. viridis var. sinuata Reg. | Sitka alder, mountain alder, wavyleaf alder | Yukon & Alaska S to N California & W Montana; also in E Asia |

In western North America, Siberian alder (A. viridis ssp. fruticosa) has long been mistaken for American green alder (A. v. ssp. crispa), which it closely resembles, or for

Figure I—Alnus, alder: mature female catkins (strobiles) of A. rhombifolia, white alder (**left**); A. serrulata, hazel alder (**right**).

Sitka alder (A. v. ssp. sinuata) (FNASEC 1997).



aborted ovules (Krstinic 1994). Information on the effects of management practices on reproductive processes is limited. In young red alder plantings in western Washington, flowering varied by half-sib family but overall was reduced in close spacings and by summer irrigation (Harrington and DeBell 1995). However, dry weather in spring reduced germination rates of European alder seeds, making irrigation early in the year desirable when precipitation is below normal (Hall and Nyong 1987).

Seed production varies from year to year, site to site, and tree to tree (Ager and others 1994; Brown 1985, 1986; Lewis 1985; Koski and Tallquist 1978; Krstinic 1994; McGee 1993), but good crops are borne at least once every 4 years (table 3). LaBastide and van Vredenburch (1970) reported that seed crops for European alder follow an annually alternating pattern. McVean (1955) concluded that seed crops of European alder could vary substantially from year to year, but that "boom-and-bust" patterns of seed production were not typical. Complete failure of a seedcrop is rare, but after a severe freeze in November 1955, almost no red alder seeds were produced in 1956 (Worthington 1965).

Seeds are small nuts ("nutlets") borne in pairs on the bracts of the strobiles. The nuts of red, Siberian, and Sitka alders have broad wings about as wide as or wider than the body of the nut. In the other species included here, the wings are reduced to a narrow border (figure 2) (Fernald 1950; Sargent 1965). Seeds are without endosperm and contain only small cotyledons (figure 3). For additional information on reproductive biology of red alders, see Ager and others (1994).

The factors regulating the timing of seed dispersal in alders have not been investigated, but they are probably similar to those regulating the release of seeds from the cones of conifers; that is, once strobiles are mature, disper-

| alder: phenology of flowerin | g and fruiting* | | |
|------------------------------|---|---|---|
| Location | Flowering | Fruit ripening | Seed dispersal |
| E US S US & England | Mar–May (can start lan) | Sept Feb–April | Sept or Oct-early spring |
| Europe Canada, US | Mar-May Mar-May | Sept-Nov | Sept–Dec — |
| Hawaii | — Mar | Oct–Feb | Oct–Apr — |
| Washington, Oregon | Late winter- early spring | Aug-Oct | Sept–Dec |
| _ | Feb-May | Late Sept-early Oct | _ |
| E US, Alaska | Spring Apr-June | Late Aug-mid-Oct Mid Sept-early Oct | Soon after ripening Sept—early spring |
| | E US S US & England Europe Canada, US Idaho, Montana, Oregon Hawaii Oregon Washington, Oregon | E US Mar-May S US & England (can start Jan) Europe Mar-May Canada, US Mar-Apr Hawaii — Oregon Mar Washington, Oregon Late winter-early spring Feb-May E US, Alaska Spring Apr-June | LocationFloweringFruit ripeningE US S US & England Europe Canada, US Idaho, Montana, OregonMar-May Mar-Apr Mar-AprSept-Nov Aug-Sept Oct-FebHawaii Oregon Washington, OregonMarLate Sept-early OctWashington, OregonLate winter- early spring Feb-MayAug-OctE US, AlaskaSpring Apr-JuneLate Aug-mid-Oct Mid Sept-early Oct |

Sources: Densmore (1979), Fernald (1950), Funk (1990), Harrington (1990), Hitchcock and others (1964), Lewis (1985), McDermott (1953), McGee (1988), McVean (1955), Schopmeyer (1974), White (1981).

^{*} Flowering occurs during the period when leaves unfold.

| Species | Growth habit | Height at maturity (m) | Year first cultivated | Minimum seed-bearing age (yrs) | Years between large seedcrops |
|------------------------|---------------|---------------------------|--------------------------|--------------------------------------|-------------------------------------|
| A. glutinosa | Tree | to 35 | 1866 | 6–7 | _ |
| A. incana | Tree | to 20 | _ | under 25 | I -4 |
| ssp. rugosa | Tree or shrub | to 8 | _ | _ | _ |
| ssp. tenuifolia | Tree or shrub | 1–9 | 1880 | _ | _ |
| A. nepalensis (Hawaii) | Tree | 15–30 | 1916 | 10 | _ |
| A. rhombifolia | Tree | 20–25 | 1885 | _ | _ |
| A. rubra | Tree | 12–27 | 1884 | 3–4 | 3–5 |
| A. serrulata | Tree or shrub | to 8 | 1769 | _ | _ |
| A. viridis | | | | | |
| ssp. crispa | Shrub | to 3 | 1782 | _ | _ |
| ssp. sinuata | Tree or shrub | to I2 | 1903 | _ | _ |

sal is determined by the occurrence of weather that dries them, thus opening scales and allowing the seeds to be released (Harrington and others 1994). In general, wet weather following dry weather closes the strobiles, thus terminating a dispersal event. Nonetheless, heavy seedfall can occur during wet weather under certain conditions (Lewis 1985), but dispersal will not occur if ice freezes the seeds in the strobile. Although most seed dispersal occurs from September or October through February to April (table 2), some red alder seedfall has been observed in all months (Lewis 1985). American green alder strobiles do not release many seeds if the weather is wet during the autumn; substantial seed dispersal onto snow can occur throughout the winter (Densmore 1979). Alder seeds are very light, and when released they are dispersed long distances by wind, and in some species by water. Seeds of European alder have

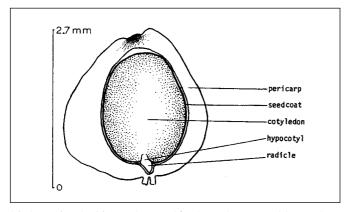
remained viable after floating for 12 months in still water (McVean 1955). In Alaska, seeds of thinleaf alder have corky, thick wings and float for long periods of time, whereas seeds of American green alder have thinner wings and sink rapidly (Densmore 1979). Birds or other animals also act as dispersal agents when moving through alder crowns and when extracting seeds from the strobiles (Harrington and others 1994).

Information on damaging agents is limited. Fungal diseases of alder catkins—caused by *Taphrina occidentalis*Ray and *T. alni* (Berk. & Broome) Gjaerum—cause enlargements of the bracts of female catkins (Mix 1949) and thus prevent or hinder normal fertilization and seed development. Jumping plant lice—*Psylla alni* (L.)—lay eggs in alder catkins in western North America (Furniss and Carolin 1977). Alder seeds are an important source of food for some

Figure 2—Alnus, alder: nuts (seeds); A. viridis ssp. crispa, American green alder (top left); A. glutinosa, European alder (top right); A. nepalensis, Nepal alder (middle left); A. rhombifolia, white alder (middle center); A. rubra, red alder (middle right); A. serrulata, hazel alder (bottom left);



Figure 3—Alnus rubra, red alder: longitudinal section through a nut.



bird species (White and West 1977), and presumably seed predation by birds could have significant impacts when seedcrops are small.

Collection of fruits, extraction and cleaning, and storage of seeds. Seedcrops can be assessed in mid-summer by obtaining a count of mature strobiles and filled seeds (Ager and others 1994). Filled seed count should be determined from the upper third of the crown where viability is highest (Brown 1985). Seed quality can be assessed by cutting the strobile longitudinally and counting the filled

seeds on one of the cut faces. Although the number of filled seeds on a cut face can vary from 0 to 20 or more in red alders, less than 3 or 4 seeds per cut face indicate a marginal crop (Ager and others 1994). Strobiles may be collected from standing or recently felled trees when the bracts (scales) start to separate on the most mature strobiles. In red alders, ripeness can be judged by twisting the cone along the long axis; if it twists easily and the scales part slightly, the seeds are sufficiently mature for collection (Hibbs and Ager 1989). Color is also a good indicator of maturity; immature cones are green whereas mature cones are mottled shades of green, yellow, gray, or brown (Hibbs and Ager 1989). Strobiles should be collected as soon as they are ripe, for the largest seeds with the best germinability are usually released first. Thus, both seed quality and seed yield are higher if collections are made in the fall rather than in the winter or spring (Lewis 1985; Krstinic 1994). Alder cones will open after being dried on screens or in fine mesh bags in a wellventilated room for several weeks at ambient air temperature. They can be opened in a shorter time (2 to 7 days) by drying them in a kiln at 16 to 27 °C. Higher temperatures should not be used, as the strobiles will dry too quickly, harden and not open completely. Most of the seeds fall out of the strobiles during the drying process. The remainder, if needed, may be extracted by shaking or tumbling. Overall seed yields can be improved by either wetting cones again, placing them in a cooler for 24 hours, or spraying them with a fine water mist and then redrying (Ager and others 1994). Seeds may be cleaned by screening to remove large trash and further processing with an air column to remove small extraneous material.

Purity as high as 90% has been attained with European alder by fanning and screening seedlots. Quality, however, may be low because the light weight of alder seeds makes it difficult to separate and remove empty seeds (Ager and others 1994). Soundness in most cleaned seedlots has been between 30 and 70% (table 4). Number of seeds per weight ranges from 660,000 to 2,816,000/kg (or 300,000 to 1,277,000/lb) in lots of average quality (table 4). Except for seeds of American green alder, higher numbers may indicate a low percentage of filled seeds. Numbers ranging from 1,800,000 to 4,400,000 seeds/kg (800,000 to 2,000,000/lb) have been found in samples of Nepal, red, and thinleaf alders, but less than 5% of the seeds in these samples were full (Schopmeyer 1974). One red alder seedlot, however, was 70% sound and had 2,700,000 seeds/kg (1,224,000/lb). In a trial with red alder, the percentage of filled seeds determined by x-radiography was highly correlated ($r^2 = 0.91$)

| Table 4—Alnus, alder: yield data and soundness | yield data | and sound | Iness | | | | | | | | | |
|--|------------|------------------|-----------------|-------------------|------------|------------------|-------------|--|-------------|-------|-----------|-------|
| | Seed wt/ | l wt/ | Cleaned seeds/ | seeds/ | Clean | Cleaned seeds/ | Cleaned | Cleaned seeds (x1,000)/wt of strobiles | /wt of stro | biles | | |
| | vol of st | vol of strobiles | wt of strobiles | robiles | vol of | vol of strobiles | Rai | Range | Average | rage. | Soundness | ıess |
| Species | kg/hl | nq/q | kg/100 kg 1 | 1b/100 bu | kg/hl | nq/ql | /kg | qI/ | /kg | qI/ | Samples | (%) |
| A. glutinosa | | | | | | | | | | | | |
| Pennsylvania | 1 | | | | <u>.</u> 5 | 1.2 | 565–882 | 257-401 | 206 | 321 | 7 | 1 |
| Europe | 1 | | | | | | 635-1,406 | 289–639 | 774 | 352 | 98 | 39 |
| A. incana | | | | | | | | | | | | |
| Europe | 21–30 | 16–23 | 8 <u>-10</u> | 8 - 10 | I | | 961-1,980 | 437–900 | 1,470 | 899 | 123 | 51 |
| A. incana | | | | | | | | | | | | |
| ssp. rugosa | | | | | 4. 8. | 3.7 | | 1 | 099 | 299 | 1 | 30–60 |
| ssp. tenuifolia | | | | | | | | | | | | |
| (fresh)* | 4 | = | 7 | 7 | <u></u> | 0. | I | I | | I | 1 | |
| (air dry)* | ∞ | 9 | <u>13</u> | <u>13</u> | 0. | 0.8 | l | I | 1,485 | 673 | _ | I |
| A. rhombifolia | | | | | | | | | | | | |
| $(fresh)^*$ | 23 | <u>8</u> | 2 | 5 | <u>e.</u> | <u>o.</u> | I | 1 | | | I | 1 |
| (air dry)* | δ | 7 | <u>2</u> | <u>8</u> | <u></u> | <u>E.</u> | 1,349–1,511 | 613–687 | 1,430 | 650 | 7 | 7 |
| A. rubra | 6 | 7 | 1.4–15 | 1.4–15 | 0.I-I.4 | 0. I-I.I | 1,843–2,700 | 350-1,400 | 1,712 | 9// | S | 20 |
| A. viridis | | | | | | | | | | | | |
| ssp. crisþa | | | | | I | | 1,530–4,101 | 694–1,860 | 2,816 | 1,277 | 7 | 42–93 |
| ssp. sinuata | 1 | 1 | 1 | 1 | l | 1 | | I | 2,200 | 866 | _ | 20 |
| | | | | | | | | | | | | |

Sources: Hibbs and Ager (1989), Liscinsky (1965), Mirov and Kraebel (1939), Schopmeyer (1974), Niemic and others (1995), USDA data on file at Olympia Forestry Sciences Laboratory. st Yield data were determined on clusters of strobiles including stems

1988).

with the actual germination percentage (Ager and others 1994).

Air-dried seeds have been stored in sealed containers at < -2 °C. Under these conditions, viability has been maintained for 2 years in seeds of European alder (Holmes and Buszewicz 1958) and for 10 years in speckled alder (Heit 1967). For long-term storage, however, further drying of seeds to moisture content of less than 10% has been recommended for red alder (Ager and others 1994). This can be accomplished by kiln-drying or placing seeds in a room at 27 °C with less than 25% relative humidity. Red alder seeds can then be placed in moisture-proof containers and stored at < -12 °C for 10 to 20 years without substantial losses in viability (Ager and others 1994).

Pregermination treatments and germination

tests. The degree of dormancy appears to vary among alder species and among provenances (geographic origins) within species. Thus, percentage germination of fresh seeds of white and thinleaf alders was equally good for stratified and nonstratified seed (Schopmeyer 1974). Fresh seeds of European and mountain alders also germinated promptly without stratification; but dried seeds, at a moisture of content of 8 to 9%, were dormant (table 5) (Schalin 1967). Germination capacity of the dried seeds, after stratification for 180 days at 5 °C was higher than that of fresh seeds. Maximum germination capacity, however, was obtained only when the stratification period was followed by 3 days at -20 °C (table 5) (Schalin 1967). A more recent study found that fresh mountain alder seeds initially exhibited some dormancy (that is, only about half of the filled seeds germinated in the incubator), but no dormancy was observed after one winter in the soil (Granstrom 1987). Dormancy also has been encountered in occasional seedlots of speckled (Heit 1968) and American green alders (Schopmeyer 1974). Stratification for 30 to 60 days at 1 to 5 °C has been recommended for these dormant lots (Schopmeyer 1974). Stratification for 30 to 90 days also has been recommended for Sitka alder (Emery

Although physiological seed dormancy is not widespread in red alder, it can exist (Elliot and Taylor 1981). Stratification at low temperature (0 to 5 °C) has little or no effect on the rate or completeness of germination of red alder seeds when tested at warm germination temperatures (Elliot and Taylor 1981; Radwan and DeBell 1981; Tanaka and others 1991).

| Table 5—Alnus, alder: stratification and germination tes | stratification and ger | mination tes | ting data | | | | | | |
|--|------------------------|--------------|-----------------------------|----------|------------------|-----------|----------|-------------|-----------|
| | Cold | Germi | Germination test conditions | nditions | Germination rate | ion rate | | | |
| | stratification | Temp | (၁.) | | Amount | | Gern | Germination | Soundness |
| Species | period* (days) | Day | Night | Days | (%) | Days | Avg (%) | Samples | (%) |
| A. glutinosa (Pennsylvania) | 0 | 30 | 21 | 28 | | I | 52 | 7 | I |
| A glutinosa (Finland) | | | | | | | | | |
| fresh seed | 0 | 25 | 25 | 21 | 21 | S | 78 | _ | 43 |
| dried seed | 0 | 25 | 25 | 21 | 6 | 5 | <u>2</u> | _ | 43 |
| dried seed | 180 | 25 | 25 | 21 | 27 | 5 | 35 | - | 43 |
| dried seed | 180+3‡ | 25 | 25 | 21 | 35 | 5 | 46 | _ | 43 |
| A. incana (Europe) | 0 | 21 | 21 | 30 | I | | 45 | 00 | I |
| A. incana (Finland) | | | | | | | | | |
| fresh seeds | 0 | 25 | 25 | 21 | 21 | 2 | 29 | _ | 45 |
| dried seeds | 0 | 25 | 25 | 21 | 12 | 5 | 9 | _ | 45 |
| dried seeds | 180 | 25 | 25 | 21 | 25 | 2 | 34 | _ | 45 |
| dried seeds | 180+3∤ | 25 | 25 | 21 | 38 | 5 | 49 | _ | 45 |
| A. i. ssp. tenuifolia | | | | | | | | | |
| fresh seeds | 0 | 30 | 20 | 26 | 4 | <u>13</u> | 4 | _ | 9 |
| A. rhombifolia | | | | | | | | | |
| fresh seeds | 0 | 30 | 20 | 30 | 29 | 4 | 29 | _ | 65 |
| A. rubra | 0 | 24 | 91 | 7 | 26 | 7 | 26 | 4 | l |
| dried seeds | ‡0 9 –0 | 30§ | 20 | 28 | <u>&</u> | 7 | 7 | 9 | I |
| fresh seeds | 0 | 30 | 20 | 28 | 21 | 7 | 75 | 9 | 87 |
| fresh seeds | 4 | 30 | 20 | 28 | 42 | 7 | 72 | 9 | 87 |
| fresh seeds | 28 | 30 | 20 | 28 | 49 | 7 | 72 | 9 | 87 |
| fresh seeds | 0 | 12 | S | 26 | 0 | 21 | 9 | 9 | 87 |
| fresh seeds | 4 | 12 | 2 | 26 | 17 | 21 | 63 | 9 | 87 |
| fresh seeds | 28 | 12 | 2 | 26 | 54 | 21 | 80 | 9 | 87 |
| A. serrulata | | 27 | 23 | <u>o</u> | 27 | 2 | 36 | _ | I |
| A. viridis | | | | | | | | | |
| ssp. crisþa | 09 | 30 | 20 | 30-40 | 28 | 12 | 28 | m | 30-40 |
| ssp. sinuata | 4 | 30 | 20 | 21 | 5 | 7 | <u>4</u> | _ | I |

Sources: ISTA (1993), McDermott (1953), Radwan and DeBell (1981), Schalin (1967), Schopmeyer (1974), Tanaka and others (1991), data on file at Olympia Forestry Sciences Laboratory.

Note: Day/night, 8 hrs/16 hours.

Stratification, when used, was in a moist medium at 1 to 5 °C.

† 180 days at 5 °C, plus 3 days at 20 °C,

† No difference for 0, 30, or 60 days of stratification.

§ Light period was 10 housr/day at this temperature.

§ Light period was 10 housr/day at this temperature.

Under cool temperatures similar to those likely to prevail during outdoor sowings in early spring, however, 2 to 4 weeks of stratification substantially enhanced rate of germination and total germination (Tanaka and others 1991) and such a period is therefore recommended (Ager and others 1994). Thinleaf and American green alder seedlots collected near Fairbanks, Alaska, also germinated well without stratification at 25 °C but only germinated well at lower temperatures (10 to 15 °C) when combined with 72 days of stratification (Densmore 1979). Studies have also indicated the potential of 3 quick pregermination treatments for red alder seeds: gibberellin (Berry and Torrey 1985), 1% captan (Berry and Torrey 1985), and 30% hydrogen peroxide (Neal and others 1967). The results from these pregermination treatments, however, were obtained under warm germination conditions and need to be tested under the cooler conditions encountered in spring sowings. The captan and peroxide treatments may have a beneficial effect by reducing the amount of disease organisms present on seedcoats. Pretreatment with gibberellic acid improved greenhouse germination (21 °C day/13 °C night) of thinleaf alder seeds from 2 sources but did not affect germination of Arizona alder seeds from a single source (Dreesen and Harrington 1997).

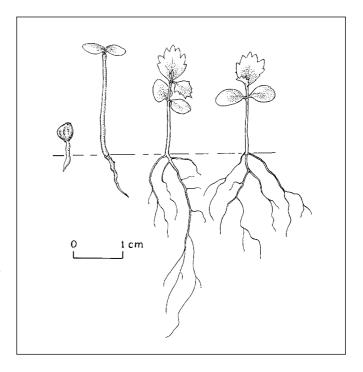
For germination testing, both constant temperatures and diurnally alternating temperatures have been used (table 5). Official tests of the International Seed Testing Association (ISTA 1993) call for a 21-day test at alternating temperatures of 20/30 °C, with light during the 8 hours at 30 °C. Although seeds of European alder germinated as well in continuous darkness as under normal day length (McVean 1955), recent work indicates that seed germination of many alder species is markedly affected by light regime (Berry and Torrey 1985; Boojh and Ramakrishnan 1981; Bormann 1983; Densmore 1979; Khan and Tripathi 1989). Such effects in red alder are mediated by phytochrome: red light stimulates seed germination, far-red light inhibits it, and the effect of each light treatment can be reversed by the alternative treatment (Bormann 1983). Seeds of red alder are also sensitive to amount and quality of light under field conditions, and these factors—along with soil moisture—control germination success on disturbed sites (Haeussler and Tappeiner 1993; Haeussler and others 1995).

Nursery practice. Alder seedlings have been produced by bareroot nursery (open field or bedhouse) and container methods, as well as combinations thereof (Ahrens 1994; Ahrens and others 1992; Funk 1990; Radwan and others 1992). Successful stock types for red alder are grown in 1 year and include 1+0 open-bed bareroot, 1+0 bedhouse

bareroot, 1+0 plug, and +0.5 (plug+transplant). Most nurseries sow in the spring when growing alder species (Ahrens and others 1992; Schopmeyer 1974), but fall-sowing is mentioned by Heit (1968). Spring-sowing is sometimes delayed until late spring to reduce seedling size. Sowing depths of 2 to 5 mm (.1 to .2 in) have been used for seeds of European alder and red alder (Schopmeyer 1974). In California, seeds of red alder have been mixed with 10 parts of vermiculite and drilled 1 cm (.4 in) deep (Schopmeyer 1974). In Oregon, seeds of red alder have also been sown on the soil surface and covered with peat. Seeds of Nepal alder have been mixed with sand and spread over the nursery beds. The number of plantable seedlings obtained from 1 kg (2.2 lb) of seed was 22.000 (10.000/lb) for European alder and 88.000 (40,000/lb) for hazel alder (Van Dersal 1938). Germination is epigeal (figure 4).

Alder seedlings, particularly those of red alder, grow rapidly and seedling densities should be lower than those used for conifers. Seedlings grown at open-bed densities of 60 to 180 seedlings/m² (5 to 15/ft²) or in large containers result in much better outplanting performance than those grown at greater densities or in small Styroblocks® (Ahrens 1994). Inoculation of beds or container media with the nodulating actinomycete *Frankia* can improve establishment

Figure 4—Alnus glutinosa, European alder: seedling development at 1 and 7 days after germination (**left**); Alnus incana ssp. tenuifolia, thinleaf alder: 2 older seedlings (**right**).



and early growth in the nursery (Berry and Torrey 1985; Hilger and others 1991) and may enhance outplanting performance (McNeill and others 1990). Diluted suspensions of pure Frankia cultures and homogenates of crushed, fresh root nodules have been used for inoculation (Ahrens and others 1992; Perinet and others 1985). Detailed methods of preparation and application are available (Martin and others 1991; Molina and others 1994; Zasada and others 1991).

Development of nitrogen-fixing nodules is promoted by fertilization with low to moderate applications of nitrogen; phosphorus and lime are likely to be necessary for production of high-quality stock (Hughes and others 1968; Radwan 1987; Radwan and DeBell 1994). Although alder seedlings are produced operationally, optimum combinations of fertilizer source, amount, and timing of application have not been completely worked out; some combinations have had detrimental effects on alder seedlings or their root associates. Frequent irrigation may be necessary to prevent desiccation and heat damage of surface-sown seeds or germinants during germination and early establishment (Ahrens 1994).

Direct seeding in the field has been done successfully with 2 species. Speckled alder has been established in Pennsylvania by broadcast sowing on disked areas and on sod. Seeds collected in the fall were broadcast during the following February and March. Seeding rates were 0.28

liter/10 m² (or 0.5 pint/100 ft²) on bare soil and 0.38 liter (0.7 pint) for the same area of sod (Liscinsky 1965). In England, better stocking was obtained on a shallow blanket bog with spot sowing of European alder than with broadcast sowing. About 15 viable seeds were sown in each spot and fertilized with about 60 g of rock phosphate (McVean 1959).

Seedling care. Information to guide lifting dates is very limited, even for red alder (Ahrens 1994; Ahrens and others 1992); current recommendations based on experience in southwest Washington are to lift seedlings in January. They are then stored at either +2 °C or -2 °C; the lower temperature is recommended because it prevents budbreak during storage (and possible Botrytis infection associated with budbreak during storage) and reduces the tendency for planted alders to break bud too soon after planting. Storage in sealed bags will prevent desiccation. Because alder stems are brittle and sensitive, seedlings must be handled carefully during storage, transport, and outplanting to avoid damage to stems, branches, and buds. At low elevations (< 300 m) in western Washington, it has been recommended that seedlings be planted between mid-March and mid-April. The spring planting period should begin when the probability of severe frost is low and end before there is appreciable soil drying (Dobkowski and others 1994).

References

- Ager AA, Heilman PE, Stettler RF. 1993. Genetic variation in red alder (Alnus rubra) in relation to native climate and geography. Canadian Journal of Forest Research 23: 1930-1939.
- Ager AA, Stettler RF. 1994. Genetics of red alder and its implications for future management. In: Hibbs DE, DeBell DS, Tarrant RF, eds. The biology and management of red alder. Corvallis: Oregon State University: 92 - 105
- Ager AA, Tanaka Y, McGrath J. 1994. Biology, ecology, and utilization of red alder seed. In: Hibbs DE, DeBell DS, Tarrant RF, eds. The biology and management of red alder. Corvallis: Oregon State University: 159–169.
- Ahrens GR. 1994. Seedling quality and nursery practices for red alder. In: Hibbs DE, DeBell DS, Tarrant RF, eds. The biology and management of red alder. Corvallis: Oregon State University: 170-185
- Ahrens GR, Dobkowski A, Hibbs DE. 1992. Red alder: guidelines for successful regeneration. Spec. Pub. 24. Corvallis: Oregon State University, College of Forestry. II p.
- Berry AM, Torrey JG. 1985. Seed germination, seedling inoculation and establishment of Alnus spp. in containers in greenhouse trials. Plant and Soil 87(1): 161-173
- Boojh R, Ramakrishnan PS. 1981. Germination of seeds of Alnus nepalensis Don. National Academy Science Letters 4(2): 53–56.
- Bormann BT. 1983. Ecological implications of phytochrome mediated seed germination in red alder. Forest Science 29(4): 734-738.
- Bousquet J, Cheliak WM, Lalonde M. 1987. Genetic differentiation among 22 mature populations of green alder (Alnus crispa). Canadian Journal of Forest Research 17: 219-227.
- Bousquet J, Cheliak WM, Lalonde M. 1988. Allozyme variation within and among mature populations of speckled alder (Alnus rugosa) and relationships with green alder (A. crispa). American Journal of Botany 75: 1678-1686

- Brayshaw TC. 1976. Catkin bearing plants (Amentiferae) of British Columbia. Occ. Pap. 18. Victoria: British Columbia Provincial Museum: 127-135.
- Brown SM. 1986. Sexual allocation patterns in red alder (Alnus rubra Bong.) along three elevational transects [MS thesis]. Seattle: University of Washington, College of Forest Resources. 241 p.
- Brown SM. 1985. A study of reproductive biology of Alnus rubra along three elevational transects in Washington and Oregon. On file with: USDA Forest Service, Pacific Northwest Research Station, Olympia, WA. 48 p.
- Carlson NK, Bryan LW. 1959. Hawaiian timber for the coming generations. Honolulu: Trustees for the Bernice P. Bishop Estate. 112 p.
- Chapin FS III, Walker LR, Fastie CL, Sharman LC. 1994. Mechanisms of primary succession following deglaciation at Glacier Bay, Alaska. Ecological Monographs, 64(2): 149-175.
- Chiba S. 1966. Studies on the tree improvement by means of artificial hybridization and polyploidy in Alnus and Populus species. Bulletin of the Óji Institute for Forest Tree Improvement [Kuriyama, Japan: Aji Paper Co.] I: I-165
- Dang QL, Xie CY, Ying C, Guy RD. 1994. Genetic variation of ecophysiological traits in red alder (Alnus rubra Bong.). Canadian Journal of Forest Research 24: 2150-2156.
- Densmore RVE. 1979. Aspects of the seed ecology of woody plants of the Alaskan taiga and tundra [PhD dissertation]. Durham, NC: Duke University, Department of Botany: 34-48.
- Dobkowski A, Figueroa PF, Tanaka Y. 1994. Red alder plantation establishment. In: Hibbs DE, DeBell DS, Tarrant RF, eds. The biology and management of red alder. Corvallis: Oregon State University: 186-201.

- Dreesen DR, Harrington JT. 1997. Propagation of native plants for restoration projects in the southwestern U.S.: preliminary investigations. In: Landis TD, Thompson JR, tech. coords. National Proceedings, Forest and Conservation Nursery Associations. Gen. Tech. Rep. PNW-419. Portland, OR: USDA Forest Service, Pacific Northwest Research Station: 77–88. Elliot DM, Taylor IEP. 1981. Germination of red alder (Alnus rubra) seed
- from several locations in its natural range. Canadian Journal of Forest
- Research 11: 517–521. Emery D. 1988. Seed propagation of native California plants. Santa Barbara, CA: Santa Barbara Botanic Garden. 115 p.
- Fernald ML. 1950. Gray's manual of botany. 8th ed. New York: American Book Co. 1632 p.
- FNAEC [Flora of North America Editorial Committee]. 1997. Flora of North America north of Mexico, Volume 3, Magnoliophyta: Magnoliidae and Hamamelidae. New York: Oxford University Press. 616 p.
- Funk DT. 1990. Alnus glutinosa (L.) Gaertn., European alder. In: Burns RM, Honkala BH, tech. coords. Silvics of North America. Volume 2, Hardwoods. Washington, DC: USDA Forest Service: 105–115.
- Furniss R, Carolin VM. 1977. Western forest insects. Misc. Pub. 1339 Washington, DC: USDA Forest Service. 654 p.
- Gillespie AR, Pope PE. 1994. Intensive culture of European black alder in central Indiana, U.S.A.: biomass yield and potential returns to farmers. Biomass and Bioenergy 6(6): 419-430.
- Granstrom A. 1987. Seed viability of fourteen species during five years of storage in forest soil. Journal of Ecology 75(2): 321–331.

 Haeussler S, Tappeiner JC II. 1993. Effect of the light environment on seed
- germination of red alder (Alnus rubra). Canadian Journal of Forest Research 23: 1487-1491.
- Haeussler S, Tappeiner JC II, Greber BJ. 1995. Germination, survival, and early growth of red alder seedlings in the central coast range of Oregon. Candian Journal of Forest Research 25: 1639–1651.
- Hall RB, Maynard CA. 1979. Considerations in the genetic improvement of alder. In: Gordon JC and others, eds. Symbiotic nitrogen fixation in the management of temperate forests. Corvallis: Oregon State University: 322-344
- Hall RB, Nyong RN. 1987. Design, establishment and management of a black alder (Alnus glutinosa L. Gaertn.) seed orchard. In: Proceedings, 19th Southern Forest Tree Improvement Conference. 1987 June 16-18; College Station, TX. Springfield, VA: USDC National Technical Information Service: 261–268.
- Hamann A, El-Kassaby YA, Koshy MP, Namkoong G. 1998. Multivariate analysis of allozymic and quantitative trait variation in Alnus rubra: geographic patterns and evolutionary implications. Canadian Journal of Forest Research 28: 1557–1565.

 Harrington CA. 1984. Red alder: an American wood. FS-215. Washington,
- DC: USDA Forest Service. 7 p.
- Harrington CA. 1990. Alnus rubra Bong., red alder. In: Burns RM, Honkala BH, tech. coords. Silvics of North America. Volume 2, Hardwoods. Agric. Handbk. 654. Washington, DC: USDA Forest Service: 116–123. Harrington CA, DeBell DS. 1995. Effects of irrigation, spacing and fertiliza-
- tion on flowering and growth in young Alnus rubra. Tree Physiology 15: 427-432.
- Harrington CA, Zasada JC, Allen EA. 1994. Biology of red alder (Alnus rubra Bong.). In: Hibbs DE, DeBell DS, Tarrant RF, eds. The biology and management of red alder. Corvallis: Oregon State University: 3-22
- Heilman PE. 1990. Growth of Douglas-fir and red alder on coal spoils in western Washington. Soil Science Society of America Journal 54: 522-527.
- Heit CE. 1967. Propagation from seed: II. Storage of deciduous tree and shrub seeds. American Nurseryman 126(10): 12-13, 86-94.
- Heit CE. 1968. Propagation from seed: 15. Fall planting of shrub seeds for successful seedling production. American Nurseryman 128(4): 8-10,
- Hibbs DE, Ager AA. 1989. Red alder: guidelines for seed collection, handling, and storage. Spec. Pub. 18. Corvallis: Oregon State University, Forest Research Laboratory. 6 p.
- Hibbs DE, DeBell DS. 1994. Management of young red alder. In: Hibbs DE, DeBell DS, Tarrant RF, eds. The biology and management of red alder. Corvallis: Oregon State University: 202-215.
- Hilger AB, Tanaka Y, Myrold DD. 1991. Inoculation of fumigated nursery soil increases nodulation and yield of bare-root red alder (Alnus rubra Bong). New Forests 5: 35-42.
- Hitchcock CL, Cronquist A, Ownbey M, Thompson JW. 1964. Vascular plants of the Pacific Northwest: Volume 2, Salicaceae to Saxifragaceae.
- Seattle: University of Washington Press: 72–76.
 Holmes GD, Buszewicz G. 1958. The storage of seed of temperate forest tree species: 2. Forestry Abstracts 19: 455-476.

- Hughes DR, Gessel SP, Walker RB. 1968. Red alder deficiency symptoms and fertilizer trials. In: Trappe JM, Franklin JF, Tarrant RF, Hansen GM, eds. Biology of alder. Proceedings, 40th Annual Meeting of the Northwest Science Association; 1967 April 14–15; Pullman, WA. Portland, OR: USDA Forest Service, Pacific Northwest Forest and Range Experiment Station: 225-237.
- ISTA [International Seed Testing Association]. 1993. International rules for seed testing: rules 1993. Seed Science and Technology 21 (Suppl.): 1 - 259.
- Johnson FD. 1968. Disjunct populations of red alder in Idaho. In: Trappe JM, Franklin JF, Tarrant RF, Hansen GM, eds. Biology of alder. Proceedings 40th Annual Meeting of the Northwest Scientific Association; 1967 April 14-15; Pullman, WA. Portland, OR: USDA Forest Service, Pacific Northwest Forest and Range Experiment Station: 9-22.
- Khan ML, Tripathi RS. 1989. Effect of soil moisture, soil texture and light intensity on emergence, survival and growth of seedlings of a few sub-tropical trees. Indian Journal of Forestry 12(3): 196-204.
- Koski V, Tallquist R. 1978. Results of long-time measurements of the quantity of flowering and seed crop of forest trees. Folia Forestalia: 1-344
- Krstinic A. 1994. Genetics of black alder (Alnus glutinosa (L.) Gaertn.).
- Annales Forestales [Zagreb] 19(2): 33–72.
 la Bastide JGA, van Vredenburch CLH. 1970. The influence of weather conditions on the seed production of some forest trees in the Netherlands. Stichting Bosbouwproefstation 'De Dorschkamp' Mededeling 102: 1-12.
- Lester DT, DeBell DS. 1989. Geographic variation in red alder. Res. Pap. PNW-409. Portland: USDA Forest Service, Pacific Northwest Research Station. 8 p.
- Lewis SJ. 1985. Seedfall, germination, and early survival of red alder [MS thesis]. Seattle: University of Washington, College of Forest Resources.
- Liscinsky S. 1965. The American woodcock in Pennsylvania. Proj. W-50-R. Harrisburg: Pennsylvania Game Commission, Pittman Robertson (Federal Aid). 32 p.
- Ljunger Á. 1959. Al-och alföraäling. Skogen 46(5): 115–117.
- Lowry GL, Brokow FC, Breeding CHJ. 1962. Alder for reforesting coal spoils in Ohio. Journal of Forestry 60: 196-199.
- Martin KJ, Tanaka Y, Myrold DD. 1991. Peat carrier increases inoculation success with Frankia on red alder (Alnus rubra Bong.) in fumigated nursery beds. New Forests 5: 43-50.
- McDermott RE. 1953. Light as a factor in the germination of some bottomland hardwood seeds. Journal of Forestry 51: 203–204.
- McGee A, Feller MC. 1993. Seed banks of forested and disturbed soils in southwestern British Columbia. Canadian Journal of Botany 71(12): 1574-1583.
- McNeill JD, Hollingsworth MK, Mason WL, Moffat AJ, Sheppard LJ, Wheeler CT. 1990. Inoculation of alder seedlings to improve seedling growth and field performance. Arbor. Res. Note 88. Washington, DC: USDoE, Arboricultural Advisory and Information Service. 3 p.
- McVean DN. 1955. Ecology of Alnus glutinosa (L.) Gaertn.: 3. Seedling establishment. Journal of Ecology 44(1): 195-218.
- McVean DN. 1959. Ecology of Alnus glutinosa (L.) Gaertn.: 4. Establishment of alder by direct seeding of shallow blanket bog. Journal of Ecology 47: 615-618.
- Miller RE, Murray MD. 1978. The effects of red alder on Douglas-fir growth. In: Proceedings, Utilization and Management of Alder Symposium. Gen. Tech. Rep. PNW-70. Portland, OR: USDA Forest Service, Pacific
- Northwest Research Station: 283–306.

 Mirov NT, Kraebel CG. 1939. Collecting and handling seeds of wild plants.
 For. Publ. 5. Washington, DC: USDA Forest Service, Civilian Conservation Corps. 42 p.
- Mix AJA. 1949. A monograph of the genus Taphrina. University of Kansas Science Bulletin 33 (1): 3-167.
- Molina R, Myrold D, Li CY. 1994. Root symbioses of red alder: technological opportunities for enhanced regeneration and soil improvement. In: Hibbs DE, DeBell DS, Tarrant RF, eds. The biology and management of red alder. Corvallis: Oregon State University: 23-46.
- Neal JL Jr, Trappe JM, Lu KC, Bollen WB. 1967. Sterilization of red alder seedcoats with hydrogen peroxide. Forest Science 13: 104-105.
- Niemic SS, Ahrens GR, Willits S, Hibbs DH. 1995. Hardwoods of the Pacific Northwest. Res. Contrib. 8. Corvallis: Oregon State University, Forestry Research Laboratory. 115 p.
- Peeler KC, DeBell DS. 1987. Variation in damage from growing season frosts among open pollinated families of red alder. Res. Note. PNW-464. Portland OR: USDA Forest Service, Pacific Northwest Research Station. 8 p.
- Perinet P, Brouillette JG, Fortin JA, LaLonde M. 1985. Large scale inoculation of actinorhizal plants with Frankia. Plant and Soil 87: 175-183.
- Plank ME, Willits S. 1994. Wood quality, product yield, and economic potential. In: Hibbs DE, DeBell DS, Tarrant RF, eds. The biology and management of red alder. Corvallis: Oregon State University: 243–247.

- Pojar J, MacKinnon A, comps. & eds. 1994. Plants of the Pacific Northwest Coast. Redmond, WA: Lone Pine Publishing: 44.
- Radwan MA. 1987. Effects of fertilization on growth and foliar nutrients of red alder seedlings. Res. Pap. PNW-375. Portland, OR: USDA Forest Service, Pacific Northwest Research Station. 14 p.
- Radwan MA, DeBell DS. 1981. Germination of red alder seed. Res. Note PNW-370. Portland, OR: USDA Forest Service, Pacific Northwest Forest and Range Experiment Station. 4 p.
- Radwan MA, DeBell DS. 1994. Fertilization and nutrition of red alder. In: Hibbs DE, DeBell DS, Tarrant RF, eds. The biology and management of red alder. Corvallis: Oregon State University: 216-228.
- Radwan MA, Tanaka Y, Dobkowski A, Fangen W. 1992. Production and assessment of red alder planting stock. Res. Pap. PNW-RP-450. Portland, OR: USDA Forest Service, Pacific Northwest Research Station.
- Sargent CS. 1965. Manual of the trees of North America (exclusive of Mexico). 2nd ed., corrected and reprinted. New York: Dover Publications. 934 p.
- Schalin I. 1967. Germination analysis of Alnus incana (L.) Moench and Alnus glutinosa (L.) Gaertn. seeds. Acta Oecologia Scandinavica 18: 253-260.
- Schopmeyer CS. 1974. Alnus B. Ehrh., alder. In: Schopmeyer CS, ed. Seeds of woody plants in the United States. Agric. Handbk. 450. Washington, DC: USDÁ Forest Service: 206–211.
- Stettler RF. 1978. Biological aspects of red alder pertinent to potential breeding programs. In: Briggs DG, DeBell DS, Atkinson WA, eds. Utilization and management of alder. Gen. Tech. Rep. PNW-70. Portland, OR: USDA Forest Service, Pacific Northwest Forest and Range Experiment Station: 209–222.

- Tanaka Y, Brotherton PJ, Dobkowski A, Cameron PC. 1991. Germination of stratified and non-stratified seeds of red alder at two germination temperatures. New Forests 5: 67-75.
- Tarrant RF, Bormann BT, DeBell DS, Atkinson WA. 1983. Managing red alder in the Douglas-fir region: some possibilities. Journal of Forestry 81: 787-792.
- Tarrant RF, Hibbs DE, DeBell DS. 1994. Introduction: red alder and the Pacific Northwest. In: Hibbs DE, DeBell DS, Tarrant RF, eds. The biology and management of red alder. Corvallis: Oregon State University: ix-xi.
- Tarrant RF, Trappe JM. 1971. The role of Alnus in improving the forest environment. Plant and Soil (Spec.Vol. 1971): 335-348.
- Van Dersal WR. 1938. Native woody plants of the United States: their erosion-control and wildlife values. Misc. Pub. 303. Washington, DC: USDA. 362 p.
- White CM, West GC. 1977. The annual lipid cycle and feeding behavior of Alaskan redpolls. Oecologia 27: 227-238.
- White G. 1981. Controlled pollination of European black alder. In: Franklin EC, ed. Pollen management handbook. Agric. Handbk. 587. Washington, DC: USDA Forest Service: 89-91.
- Worthington NP. 1965. Red alder (Alnus rubra Bong.). In: Fowells HA, ed. Silvics of forest trees of the United States. Agric. Handbk. 271. Washington, DC: USDA Forest Service: 83–88.
- Zasada J, Sharik T, Nygren M. 1991. The reproductive process in boreal forest trees. In: Shugart HH, Leemans R, Bonan GB, eds. A systems analysis of the global boreal forest. Cambridge, UK: Cambridge University Press:

Asteraceae—Aster family

Ambrosia dumosa (Gray) Payne

bursage

Jane E. Rodgers and Carol Miller

Ms. Rodgers is at the Point Reyes National Seashore, Point Reyes Station, California; and Ms. Miller is former propagationist at USDI National Park Service's Joshua Tree National Park, Center for Arid Lands Restoration and Native Plants Nursery, Twentynine Palms, California


Synonyms. *Franseria dumosa* Gray **Other common names.** white bursage, white burrobush, burrobush, burroweed, sandbur

Growth habit, occurrence, and use. Bursage is a low, intricately branched, rounded shrub abundant on well-drained soils through much of the Southwest. It is significant component in creosote bush scrub and Joshua tree woodland communities of the Mojave and Colorado Deserts of California, south and east to Utah, Arizona, Mexico, and lower California (Kay 1977). Bursage, like creosote, has a rhizomatous growth habit and is thus an extremely long-lived shrub (Muller 1953).

Flowering and fruiting. Bursage flowers are inconspicuous, with staminate and pistillate heads intermixed in the terminal and lateral spikes of the panicle (Bainbridge and Virginia 1989). Blooming occurs primarily from February to June, and occasionally during the fall or after rain (Kay 1977). Seeds resemble cockleburs (figure 1) and mature 3 to 4 months after flowering.

Collection, extraction, and storage. Seeds can be hand-stripped from the plants; collecting burs from the ground beneath the plants is impractical because the light

Figure I—Ambrosia dumosa, bursage: mature seed.



burs are rapidly blown away (Bainbridge and Virginia 1989). Seed cleaning is difficult and rarely done due to the spiny burs. In long-term storage trials by Kay and others (1988), seeds were stored at room temperature, 4 °C, – 15 °C, and in warehouse conditions, with germination rates tested annually over a 14-year period. The results indicated that seed quality had been poor, even though seeds were collected numerous times. The sporadic germination under a variety of conditions reflected this. Kay recommended that seeding guidelines should specify seeding rates in seed weight of pure live seeds required for sowing an area (that is, kilograms per hectare or pounds per acre), and providing that extra seeds are planted to compensate for the low quality.

Pregermination treatments. After overnight leaching/soaking, seeds begin germinating during the first and second weeks in moist paper towels or directly in a 50% vermiculite–50% soil mixture (CALR 1995). Optimal germination temperatures appear to be between 15 to 25 °C (table 1), as colder temperatures tend to inhibit germination (Kay 1975).

Germination tests. Tests using activated carbon and scarification both resulted in a slightly improved early germination rate (Graves and others 1975). Germination conditions tested at Joshua Tree National Park (JTNP) Native Plants Nursery include: (1) direct sowing to blotter paper, (2) overnight cold water soaking, and (3) initial cold water soaking followed by overnight leaching. All of these methods had moderate success, indicating that no treatment is necessary when sowing directly to moist toweling; average gemination ranges from 30 to 50% (CALR 1995). Other tri-

| Table I—Ambro temperature on g | | | | age: | effect | of | |
|-------------------------------------|----------|--------|---------|----------|--------|----------|----------|
| Temperature (°C) Germination (%) | 2 | 5 0 | 10 4 | 15 26 | | 25 18 | 30 10 |
| Source: Kay and other | ers (198 | 8). | | | | | |

als by Kay and others (1988) refer to initial germination of seeds using 4 replications of 100 seeds in damp paper toweling placed in a growth chamber at 15 °C. Test conditions were maintained for 28 days, with germination percentages recorded every 7 days; initial germination rate for bursage was 5%. Germination tests, conducted annually to test the effects of storage, were then averaged to a "best germination" of 9%. These annual tests consisted of 4 replications of 50 seeds using the same initial testing methods. Also tested were the effects of temperature on germination rates (table 1).

Nursery practice. Mature specimens have been transplanted with greater than 90% survival (Ruffner and others 1985). Graves (1976) transplanted 2-month-old stock in February 1973, with a survival rate 2 years later of 44 and 48% for 2 separate sites. Flowering occurred in 25% of the plants during first year's growth at one site, with no flowering or seed at other site. Initial mortality was due to cold transplanting temperatures. Spot-seeding, in comparison, was poor, with 18 burs/spot resulting in 16% germination and 0 to 4% stocking at the same sites. A one-time irrigation treatment did not improve results of either transplanting or spot-seeding. Seed germination may be induced from September-October rains (Went 1979).

At JTNP, 12-month-old plants grown from seed have been successfully outplanted using a 76-cm (30-in) tube "tall pot" with a 15-cm (6-in) diameter (CALR 1995). Other outplantings of bursage in the park include a restoration project at an abandoned surface mine. Three types of containers were used: 3.8-, 6.8-, and 9.2-liter (1-, 1.8-, and 2.6gal) pots with an elongated design 35 to 43 cm (14 to 17 in) in height. Latest monitoring noted an overall survival rate of 80% (CALR 1995). Prior to outplanting, plants in smaller containers were between 4 and 5 months old and those in larger containers, between 6 and 7 months.

Seedling care. Seedlings grow quickly in greenhouse conditions, and new growth can be pruned back frequently to strengthen the sensitive root collar (CALR 1995). Both Graves (1976) and the JTNP Native Plants Nursery have noted seedling sensitivity to hardening-off in sub-freezing temperatures. Using plant bands, Graves (1976) recorded 80% mortality at 10 to -7 °C, with better survival after restarting and hardening-off at day-night temperatures of 14 and 4 °C. Stem pieces root easily from the field or greenhouse by dipping in rooting hormone powder and placing cuttings in vermiculite in a mist house until rooted (Wieland and others 1971).

References

- Bainbridge DA, Virginia RA. 1989. Restoration in the Colorado Desert: species notes [Unpublished manuscript prepared for the California Department of Transportation].
- CALR [Center for Arid Lands Restoration]. 1995. Seed test data filed 1989–1995. Twentynine Palms, CA: USDI National Park Service, Joshua Tree National Park. 24 p.
- Graves WL. 1976. Revegetation of disturbed sites with native shrub species in the western Mojave Desert. In: Test seeds of Mojave Desert shrubs. Prog. Rep. BLM Contr. 53500-CT4-2(N): 11-35.
- Graves WL, Kay BL, Williams WA. 1975. Seed treatment of desert shrubs. Agronomy Journal 67(Nov–Dec): 773–777.
- Kay BL. 1975. Test of seeds of Mojave Desert shrubs: progress report. BLM Contract 53500-CT4-2(N). 24 p.
- Kay BL, Graves WL, Young JA. 1988. Long-term storage of desert shrub seed. Mojave Reveg. Notes 23. Davis: University of California, Department of Agronomy and Range Science.

- Kay BL, Ross CM, Graves WL. 1977. Burrobush. Mohave Reveg. Notes 1. Davis: University of California, Department of Agronomy and Range Science.
- Ruffner GA, Fedock DA, Carothers SW. 1985. Transplanting native Sonoran Desert plants. Proceedings, 1st North American Riparian Conference, Riparian Ecosystems and Their Management: Reconciling Conflicting Uses; 1985 April 16–18; Tuscon, AZ.
- Went FW. 1979. Germination and seeding behavior of desert plants. In: Arid land ecosystems: structure, functioning and management. Cambridge, UK: Cambridge University Press: 477–489.
- Weiland PAT, Frolich EF, Wallace A. 1971. Vegetative propagation of woody shrub species from the northern Mojave and southern Great Basin Deserts. Madroño 21: 149-152.

Rosaceae—Rose family

Amelanchier Medik.

serviceberry

Kenneth A. Brinkman and Terry F. Strong

Dr. Brinkman retired from the USDA Forest Service's North Central Forest Experiment Station; Mr. Strong is a research forester at the USDA Forest Service's North Central Research Station, Rhinelander, Wisconsin

Growth habit, occurrence, and use. The serviceberries—the genus Amelanchier—include about 25 species of small deciduous trees and shrubs native to North America, Europe, and Asia. The distribution and chief uses of 6 species are listed in table 1. Most species provide browse and edible fruits for wildlife and many have attractive flowers. Saskatoon and common serviceberries have been used to a limited extent for shelterbelt and wildlife plantings and as a minor fruit crop, but other species also should be considered for these and other environmental uses. Native Americans have traditionally used most species of serviceberry for food and medicine (Meeker and others 1993; Moerman 1986). Common and Saskatoon serviceberries are tolerant of temperatures to -60 °C (Junttila and others 1983; Kaurin and others 1984; Lindstrom and Dirr 1989). Common serviceberry regenerates vegetatively and by seed after clearcutting and burning (Scheiner and others 1988). Geographic races of Amelanchier have not been identified, but they could occur in widely distributed species such as the Saskatoon and common serviceberries. Several natural hybrids are known (Campbell and others 1991; Cruise 1964; Flessner and others 1992).

Flowering and fruiting. The perfect white flowers of serviceberries appear in terminal and lateral clusters early in spring, before the leaves in some species (table 2). Fruits are berrylike pomes (figure 1) that turn dark purple or black when they ripen (table 3). Each fruit contains from 4 to 10 small seeds weighing from 1.1 to 6.9 mg, although some of these are usually abortive (St. Pierre and Steeves 1990). Gorchov (1985) reported that fruits containing more seeds develop quicker, suggesting asynchronous fruit development of the genus. Fertile seeds are dark brown with a leathery seedcoat (figure 2) and with the embryo filling the seed cavity (figure 3). Seeds are dispersed almost entirely by birds and animals; however, Turcek (1961) reported that seeds of some species are distributed by insects. Fruits usually are


| Scientific name & synonym(s) | Common name(s) | Occurrence |
|---|--|---|
| A. alnifolia (Nutt.) Nutt. ex M. Roemer Amelanchier carrii Rydb. Aronia alnifolia Nutt. | Saskatoon serviceberry, juneberry, western shadbush | W Ontario to Yukon, S to Oregon & Utah, E to Utah, NW Iowa |
| A. alnifolia var. semiintegrifolia (Hook.) C.L. Hitchc. A. florida Lindl. | Pacific serviceberry, western serviceberry | Pacific Coast region from Alaska S through W British Columbia, Washington, & NW California |
| A. arborea (Michx. f.) Fern. A. alabamensis Britton A. arborea var. alabamensis (Britton) G. N. Jones | common serviceberry, downy serviceberry, shadblow, serviceberry | New Brunswick W to Ontario & Minnesota, S to Nebraska & Texas, E to Florida |
| A. canadensis (L.) Medik. A. lucida Fern. A. canadensis var. subintegra Fern. | Canadian serviceberry, thicket shadblow, shadbush, thicket serviceberry | Maine to Pennsylvania & Georgia |
| A. laevis Wieg. A. arborea var. laevis (Wieg.) Ahles | Allegheny serviceberry, juneberry, shadbush | Newfoundland & Quebec to Minnesota, S to Kansas, E to Ohio & Delaware, & in mtns to Georgia & Alabama |
| A. sanguinea (Pursh) DC. | roundleaf serviceberry, roundleaf juneberry, shore mtns. shadbush, Huron serviceberry | Maine & S Quebec to Minnesota, S to lowa & E to New Jersey, mtns.of North Carolina |


Table 2—Amelanchier, serviceberry: phenology of flowering and fruiting Location **Flowering Species** Fruit ripening A. alnifolia May-June July-Aug Oregon (520 m) var. semiintegrifolia Apr Aug Oregon (1,310 m) May May Aug A. arborea Mar-June June-Aug Carolinas A. canadensis Mar-April May-June May June A. laevis Mar-June June-Aug A. sanguinea May-June July-Sept

Sources: Fernald (1950), Jones (1946), Mowat (1969), Plummer and others (1968), Radford and others (1964), Rehder (1940), St. Pierre and Steeves (1990), Van Dersal (1938).

Figure 1—Amelachier alnifolia var. semiintegrifolia, Pacific serviceberry (**top**) and A. laevis, Allegheny serviceberry (**bottom**): pomes.

Figure 2—Amelachier alnifolia, Saskatoon serviceberry (**left**) and A. alnifolia var. semiintegrifolia, Pacific serviceberry (**right**): seeds.



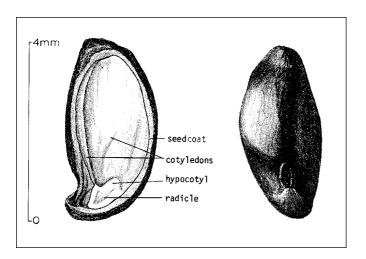


| Species | Height at maturity (m) | Year first cultivated | Color of ripe fruit |
|-----------------------|---------------------------|-----------------------|----------------------|
| . alnifolia | 5 | 1826 | Blue purple |
| var. semiintegrifolia | 12 | 1826 | Purplish black |
| . arborea | 18 | 1623 | Reddish purple |
| . canadensis | 8 | 1641 | Nearly black (sweet) |
| . laevis | 9 | 1870 | Dark purple \ |
| . sanguinea | 3 | 1824 | Dark purple (sweet) |

eaten by birds or animals as soon as they ripen. Fruit loss of Saskatoon serviceberry can be significant (up to 81% of the potential). These losses occurred because of insects and disease (54%) and frost (27%), with the remaining losses (19%) undetermined (St. Pierre 1989). Fruit loss can exceed 95% in some years and some locations (St. Pierre 1996).

Collection of fruits. To minimize losses to wildlife, fruits must be picked from the shrubs as soon as possible after ripening (table 2). Fruit color is the best way to judge maturity (table 3). Unless the seeds are to be extracted promptly, the fruits should be spread out in thin layers to dry. Loss of viability will result if the fruits are allowed to overheat.

Figure 3—Amelachier sanguinea, roundleaf serviceberry: longitudinal section through a seed (**left**) and exterior view (**right**).



Extraction and storage of seeds. Serviceberry seeds are usually extracted by macerating the fruits in water and washing them over screens (Heit 1967; Munson 1986; Peterson 1953), which removes most of the pulp. After this remainder is dried and rubbed through the screens, the seeds and remaining debris are run through a fanning mill to remove small, aborted seeds and bits of fruit (Brinkman 1974). Seed yield and weight data are listed in table 4. Few storage tests have been made of serviceberry seeds, but dry storage in sealed containers at 5 °C is usually recommended (Brinkman 1974; Crocker and Barton 1931). However, excessive drying of seeds may induce a deeper dormancy with consequential decrease in germination rate (St. Pierre 1996).

Pregermination treatments. Embryos of all species show dormancy that can be at least partially overcome by cold stratification (Crocker and Barton 1931), however, control of fungi during this period is critical (McTavish 1986). The seedcoat of some species also may retard germination. Scarification of Allegheny serviceberry in concentrated H₂SO₄ followed by stratification improved germination (Hilton and others 1965). Addition of a mixture of benzyladenine and thiourea enhanced seed germination of Saskatoon serviceberry (Weber and others 1982). The necessary time period of cold stratification varies, but most species require 2 to 6 months (Heit 1968) (table 5). Robinson (1986) reports improved germination from seeds of fruits consumed by cedar waxwings (*Bombycilla cedrorum*).

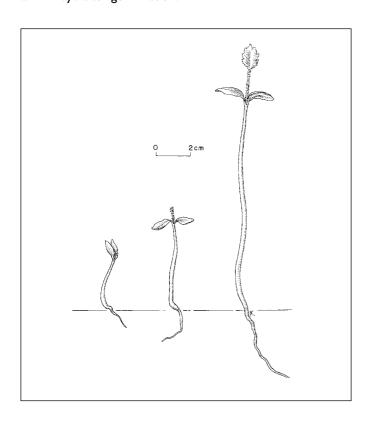
Germination tests. Germination of Saskatoon serviceberry appears to be genetically controlled and, to a limited extent, can be influenced by environmental fluctua-

| Table 4—Amelanchier, serviceberry: seed yield data | ; serviceberry | y: seed | yield data | | | | | | | | |
|--|-----------------------|-------------|--------------|------------------|--------------------|-------------------|-----------|-----------|--------------------------------|-----------------|-----|
| | | | | | | | | , | Cleaned seeds (x1,000) /weight | .I,000) /weight | ţ |
| | Place | Fruit | Fruit wt/vol | Seed wt/fruit wt | ruit wt | Seed wt/fruit vol | fruit vol | Ra | Range | Average | age |
| Species | collected kg/hl lb/bu | kg/hl | nq/qI | kg/45 kg | kg/45 kg lb/100 lb | kg/hl | lb/bu | /kg | /lb | /kg | qI/ |
| A. alnifolia | I | I | I | 6.0 | 2 | I | I | 80–251 | 36.3–113.8 | 181 | 82 |
| var. semiintegrifolia | Oregon | <u>8</u> | 42 | 0.9 | 2 | 2.8 | _ | 1 | I | 611 | 54 |
| A. arborea | 1 | I | I | 0.5 | _ | I | I | 110-178.6 | 20-81 | 176 | 8 |
| A. sanguinea | Minnesota | 1 | I | I | I | I | I | 1 | 1 | 185 | 84 |
| Sources: Brinkman (1974), McKeever (1938), Mowat (1969). | 1cKeever (1938), M | 10wat (1969 | | | | | | | | | |

tions (Acharya and others 1989). Germination of stratified seeds can be tested in sand or a sand-peat mixture. Constant temperatures of 21 °C or alternating day/night temperatures of 30 and 20 °C have been equally successful. Light does not appear to be necessary during tests (table 5). Germination is epigeal (figure 4). Germination of Saskatoon serviceberry seeds often occurs during stratification (St. Pierre 1996). Previously stratified seeds of Saskatoon serviceberry showed 84 to 99% germination at 2 to 5 °C (McKeever 1938; McLean 1967). Under natural conditions, germination could begin in the early spring under snow or shortly after snowmelt.

Nursery practice. Serviceberry seeds may be either sown in the fall or stratified and sown in the spring (Bailey 1935). Many seeds do not germinate until the second spring. It is suggested that the seeds be sown as soon as possible after collection and that the beds be kept mulched until germination begins the following spring (Brinkman 1974). Seeds should be sown in drills at the rate of 80 sound seeds/m (25 seeds/ft) and covered with 6 mm ($\frac{1}{4}$ in) of soil. At least for Saskatoon serviceberry, half-shade during the first year apparently is beneficial.

Figure 4—Amelachier spp.: seedling development at 3, 5, and 7 days after germination.



| | Cold | | Germination | test conditions | ditions | | | | | | |
|--|-----------|-------|---------------------|-----------------|------------|-------------|------------------|---------|------------------------|------------|--------|
| | strati- | Daily | | | | | Germination rate | on rate | | | |
| | fication* | light | | Temp | Temp (°C) | | Amount | | Germination percentage | percentage | Purity |
| Species | (days) | (hrs) | Medium | Day | Night | Days | (%) | Days | Avg (%) | Samples | (%) |
| A. alnifolia | +081 | 91 | Sand | 30 | 70 | 30 | I | I | I | 70 | 2 |
| | 120 | 0 | Sand or | 71 | 21 | 20 | 20 | ∞ | I | 62 | 0 |
| | 86 | | blotters | | | | | | | | |
| A. alnifolia var. semiintegrifoliat | 30–90 | 9 | Kimpack | 30 | 20 | <u>.</u> | l | I | 0 | 2 | |
| A. arborea | 90-120 | 9 | Sand or sand & peat | 30 | 20 | I | I | I | 54 | 2 | 93 |
| A. canadensis | 120 | I | | I | I | I | I | I | I | I | I |
| A. Iaevis‡ | +09 | 1 | Filter paper | 70 | 20 | <i>2</i> –9 | I | I | 61–74 | 4 | 1 |

Stratification was done in a moist medium at temperatures between 1 and 6 °C. In an additional test on excised embryos, germination was 82% (Brinkman 1974). In an additional test on excised embryos, germination was 95% (Hilton and others 1965)

References

- Acharya SN, Chu SB, Hermesh R. 1989. Effects of population, environment and their interaction on Saskatoon berry. *Amelanchier alnifolia*
- Nutt seed germination. Canadian Journal of Plant Science 69: 277–284. Babb MF. 1959. Propagation of woody plants by seed. Alaska Agricultural Experiment Station Bulletin 26: 1–12.
- Bailey LH. 1935. The nursery manual. New York: Macmillan. 456 p. Brinkman, KA. 1974. Amelanchier Med., serviceberry. In: Schopmeyer CS, tech. coord. Seeds of woody plants in the United States. Agric. Handbk. 450. Washington, DC: USDA Forest Service: 212–215.
- Campbell CS, Greene CW, Dickinson TA. 1991. Reproductive biology in subfam. Maloideae (Rosaceae). Systematic Botany 16(2): 333–349.
- Crocker W, Barton LV. 1931. After-ripening, germination, and storage of certain rosaceous seeds. Boyce Thompson Institute Contributions 3: 385–404.
- Cruise JE. 1964. Studies of natural hybrids in Amelanchier. Canadian Journal of Botany 42: 651–633.
- Fernald ML. 1950. Gray's manual of botany. New York: American Book Co. 1632 p.
- Flessner TR, Darris DC, Lambert SM. 1992. Seed source evaluation of four native riparian shrubs for streambank rehabilitation in the Pacific Northwest. In: Proceedings, Symposium on Ecology and Management of Riparian Shrub Communities: 1991 May 29–31; Sun Valley, ID. Gen. Tech. Rep. INT-289. Ogden, UT: USDA Forest Service, Intermountain Forest and Range Experiment Station: 155–162.
- Gorchov DL. 1985. Fruit ripening asynchrony is related to variable seed number in *Amelanchier* and *Vaccinium*. American Journal of Botany 72(12): 1939–1943.
- Heit CÈ. 1967. Fall planting of fruit and hardwood seeds. American Nurseryman 126(4): 12–13, 85–90.
- Heit CE. 1968. Thirrty-five years' testing of tree and shrub seed. Journal of Forestry 66: 632–634.
- Hilton RJ, Joswal AS, Teskey BJ, Barabas B. 1965. Rest period studies on seeds of Amelanchier, Prunus, and Sorbus. Canadian Journal of Plant Science 45(1): 79–85.
- Science 45(1): 79–85.

 Jones GN. 1946. American species of *Amelanchier*. Illinois Biological Monographs 20(2): 1–126.
- Monographs 20(2): 1–126.

 Junttila O, Stushnoff C, Gusta LV. 1983. Dehardening in flower buds of saskatoon-berry, *Amelanchier alnifolia*, in relation to temperature, moisture content, and spring bud development. Canadian Journal of Botany 61(1): 164–170.
- Kaurin A, Stushnoff C, Junttila. 1984. Cold acclimation and dormancy of Amelanchier alnifolia. Journal of the American Society of Horticultural Science 109(2): 160–163.
- Lindstrom OM, Dirr MA. 1989. Acclimation and low-temperature tolerance of eight woody taxa. HortScience 24(5): 818–820.
- McKeever DG. 1938. The effect of various methods of treatment on germination of seeds of some plants valuable for game and erosion purposes [MS thesis]. Moscow, ID: University of Idaho School of Forestry. 128 p.
- McLean A. 1967. Germination of forest-range species from southern British

- Columbia. Journal of Range Management 20(5): 321-322.
- McTavish B. 1986. Seed propagation of some native plants is surprisingly successful. American Nurseryman 164(4): 55–63.
- Meeker JE, Elias JE, Heim JA. 1993. Plants used by the Great Lakes Ojibwa. Odanah, WI: Great Lakes Indian Fish and Wildlife Commission. 440 p.
- Moerman DE. 1986. Medicinal plants of Native America, Volume 1. Tech. Rep. 19. Ann Arbor: University of Michigan Museum of Anthropology. 534 p.
- Mowat EL. 1969. Phenological observations recorded 1969. Portland, OR: USDA Forest Service, Northwest Forest and Range Experiment Station.
- Munson RH. 1986. Extracting seeds from fleshy fruits. Plant Propagator 32(2): 14–15.
- Peterson RA. 1953. Comparative effect of seed treatments upon seedling emergence in seven browse species. Ecology 34(4): 778–785.
- Petrides GA. 1958. A field guide to trees and shrubs. Boston: Houghton Mifflin. 431 p.
- Plummer AP, Christensen DR, Monsen SB. 1968. Restoring big-game range in Utah. Pub. 68-3. Salt Lake City: Utah Department of Natural Resources, Division of Fish and Game. 182 p.
- Radford AE, Ahles HE, Bell CR. 1964. Guide to the vascular flora of the Carolinas. Chapel Hill: University of North Carolina Book Exchange. 383 p.
- Rehder A. 1940. Manual of cultivated trees and shrubs hardy in North America. New York: Macmillan. 996 p.
- Robinson WA. 1986. Effect of fruit ingestion on Amelanchier seed germination. Bulletin of the Torrey Botanical Club 113(2): 131–134.
- St. Pierre RG. 1996. Personal communication. Saskatoon, SK.
- St. Pierre RG. 1989. Magnitude, timing, and causes of immature fruit loss in *Amelanchier alnifolia* (Rosaceae). Canadian Journal of Botany 67: 726–731
- St. Pierre RG, Steeves TA. 1990. Observations of shoot morphology, anthesis, flower number, and seed production in the Saskatoon [serviceberry], *Amelanchier alnifolia* (Rosaceae). Canadian Field-Naturalist 104(3): 379–386.
- Scheiner SM, Sharik TL, Roberts MR, Kopple RV. 1988. Tree density and modes of tree recruitment in a Michigan pine—hardwood forest after clear-cutting and burning. Canadian Field-Naturalist 102(4): 634–638.
- Small JK. 1933. Manual of the southeastern flora. New York: J.K. Small. 1554 p.
- Strausbaugh PD, Core EL. 1953. Flora of West Virginia: Part II. Morgantown: West Virginia University. 1075 p.
- Turcek FJ. 1961. Ökologische Beziehungen der Vögel und Gehölze. Bratislava: Verlag Slowakische Akademie der Wissenschaften. 329 p.
- Van Dersal WR. 1938. Native woody plants of the United States: their erosion control and wildlife values. Misc. Pub. 303. Washington, DC: USDA. 362 p.
- Weber GP, Wiesner LE, Lund RE. 1982. Improving germination of skunkbush sumac and serviceberry seed. Journal of Seed Technology 7(1): 60–71

Fabaceae—Pea family

Amorpha L.

amorpha, indigobush

John C. Zasada and David Martineau

Dr. Zasada retired from the USDA Forest Service's North Central Research Station; Mr. Martineau is the plant division manager at the Prairie Nursery, Westfield, Wisconsin

Growth habit, occurrence, and use. In North

America, the amorphas include about 15 species of deciduous shrubs or subshrubs (Wilbur 1975). Wilbur (1975) provides a thorough description of all species with range maps showing distribution. Four of the more common species and their ranges are listed in table 1. Leadplant and indigobush are the 2 most widely distributed and used species in the genus.

Leadplant is common in dry to wet-mesic prairie communities; in Wisconsin, its highest presence values are in the dry to dry-mesic communities (Curtis 1959; Henderson 1995; Johnson and Anderson 1985; Voigt and Mohlenbrock nd). Kotar and others (1988) list leadplant as a diagnostic species for the white oak-pin oak-leadplant habitat type that is transitional between prairie and forest in Wisconsin. Indigobush has a large range and within that range occurs on sites with fairly wet to dry moisture regimes and is relatively more common in riparian areas (Curtis 1959; Glad and Halse 1993). It can be an aggressive invader, as demonstrated by its spread along the Columbia and Snake Rivers in Oregon and Washington (Glad and Hulse 1993). Wilbur (1975) reported that indigobush is highly variable and that it is best described as a complex with variation due to both environmental and genetic factors. In North Dakota, plants

from more southern seed sources grow more rapidly and are taller than those from North Dakota sources, but they are also more susceptible to winter damage (Lincoln Oakes Nurseries 1996).

Leadplant and indigobush are reported to hybridize, although hybrids are believed rare (Wilbur 1975). The hybrid has the greatest affinity with leadplant and differs in having a taller growth form as well as in several morphological traits (Wilbur 1975).

The growth form and stature of leadplant results from its tendency to die-back to varying degrees each year. Regrowth from basal stem and root collar buds maintains the above ground stems. Under some conditions, stems will be relatively longer-lived and attain heights of 1.5 to 2 m (table 2). Indigobush is taller than leadplant and its stem longevity is like that of a true shrub.

Leadplant is palatable to domestic livestock and under heavy grazing tends to disappear (Voigt and Mohlenbrock nd); however its palatability for whitetail deer (*Odocoileus virginiana*) was rated as low in a study in the Black Hills (Rosario 1988). A primary use, at present, is for landscaping, where low-maintenance, drought-resistant plants are desirable, and in restoration and reclamation projects (Brown and others 1983; Cox and Klett 1984; Dirr 1990;

| Scientific name & synonym | Common name(s) | Occurrence |
|---------------------------|---|---|
| A. californica Nutt. | mock locust, false indigo, California amorpha | California Coast Range from Sonoma & Napa Cos. S to Riverside Co. |
| A. canescens Pursh | leadplant, prairie shoestrings | Michigan to Saskatchewan, S to Indiana, W to Arkansas & New Mexico; prairies in region |
| A. fruticosa L. | indigobush, false indigo | S Quebec to N Manitoba, S to Florida & Mexico; S California & Wyoming |
| A. nana Nutt. | dwarf indigobush, | Manitoba and Saskatchewan S to Iowa & |
| A. microphylla Pursh | fragrant false indigo | New Mexico |

Table 2—Amorpha, amorpha: height and year of first cultivation

| Species | Height at maturity (m) | Year first cultivated | |
|--------------|---------------------------|-----------------------|--|
| A. canescens | I-3 | 1883 | |
| A. fruticosa | 12–18 | 1724 | |
| A. nana | I – 3 | 1811 | |

Sources: Brinkman (1974), Dirr (1990) Niering and Olmstead (1979), Rehder (1940), Rosario (1988), Smith and Smith (1980), Vines (1960), Wilbur (1975).

Salac and others 1978). Indigobush is used in reclamation of strip-mined areas (Brown and others 1983; Weber and Wiesner 1980). Leadplant is an important prairie plant and is included in restoration projects (Salac and others 1978). All amorpha species are nitrogen-fixers and thus have the potential for improving soil nutrient status. In the traditional medicine of the Great Lakes Ojibwa, a decoction of the root of leadplant was used to treat stomach pain (Meeker and others 1993); leaves were used as a tobacco and for making tea (Niering and Olmstead 1979).

Flowering and fruiting. The irregular, perfect flowers of amorphas are blue to violet purple in color and are borne in the spring or summer (table 3). The inflorescence is a raceme; leadplant can have 200 to 300 flowers/raceme. The fruit is short, indehiscent, somewhat curved and often gland-dotted legume (pod) containing 1 (or sometimes 2) small glossy seed (figures 1 and 2). When ripe in mid to late summer, the legumes are light brown in color. Commercial seed usually consists of the dried legumes.

Good seedcrops of mock locust are borne every 2 years (Brinkman 1974), and similar frequencies probably are typical of the other species. Flowering in leadplant was stimulated by spring burning; periodic burning appears to stimulate both vegetative and reproductive growth (Richards and Landers 1973; Rosario 1988). Periodic, not annual, mowing may also improve seed production (Rosario 1988). Indigobush seed availability may be lowered significantly by seed beetles (Rogers and Garrison 1975). The majority of

Figure 1—Amorpha, amorpha: legume and seed of A. fruticosa, indigobush.



leadplant seeds are dispersed in September and October, but a few may may remain on the plant during winter.

Collection of fruits; extraction and storage of seeds.

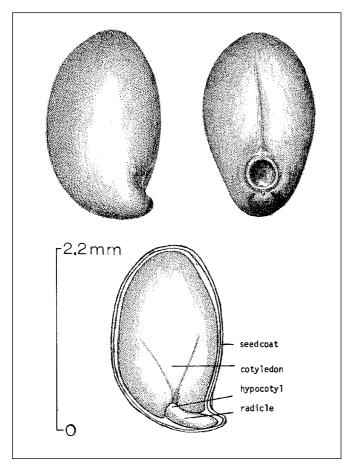
The ripe legumes can be stripped from the inflorescences and spread out in thin layers for a few days to permit drying.

Extraction of seeds is not essential for germination. The legumes are usually 1-seeded, thin walled, and soft enough so that germination does not appear to be reduced significantly if seeds are not removed from the legumes. However, the seeds may be extracted by gently beating or rubbing the legumes. Available data on seed and fruit weights are listed in table 4. Little is known about optimum storage conditions, but all evidence suggests that the seeds are orthodox in storage behavior. Seeds of leadplant stored for 22 months at 41 °C followed by 16 months at room temperature showed little loss in germination; sealed storage at continuous low temperature probably would prolong viability (Brinkman 1974). Seeds of indigobush have retained viabili-

| rabic b / imorpina, an | norpha: phenology of flowering an | - Harang | |
|------------------------|-----------------------------------|----------------|----------------|
| Species | Flowering | Fruit ripening | Seed dispersal |
| A. californica | May-July | July–Sept | Aug-Sept |
| A. canescens | June-late July | Aug-Sept | Sept-Oct |
| A. fruticosa | May-June | Aug | Sept–Oct |
| A. nana | May–July | July | July |

Sources: Brinkman (1974), Fernald (1950), Lincoln Oakes Nurseries (1996), Mirov and Kraebel (1939), Rehder (1940), Smith and Smith (1980), Van Dersal (1938).

Figure 2—Amorpha canescens, leadplant: exterior views of seed and embryo (**top**) and interior of seed (**bottom**).



ty for 3 to 5 years at room temperature (Brinkman 1974); more recent experience indicates that seeds can be stored at 2 °C for at least several years with little loss in viability (Lincoln Oakes Nurseries 1996). The presence of leadplant in prairie soil seed banks also suggests that seeds may have relatively long lives without cold storage (Johnson and Anderson 1985).

Pregermination treatments and germination. The degree and type of dormancy appear to differ among

species. As with many woody species, drying of seeds may induce seedcoat dormancy in seeds that would normally germinate without pretreatment (Dirr and Heuser 1987). Both mock locust and leadplant will germinate completely without treatment (Martineau 1996; Mirov and Kraebel 1939). Leadplant seeds obtained from commercial dealers following an unknown period of storage germinated without treatment, but stratification at 3 to 4 °C for 2 and 8 weeks increased the rate of germination; 30 minutes of scarification in sulfuric acid reduced germination by 50% (Cox and Klett 1984). Germination of some seed lots has been improved by soaking the seed in hot water for about 10 minutes. Cold stratification has been used in preparation for spring sowing in a nursery bed (Brinkman 1974). This cold treatment may reduce seedcoat impermeability. Dirr and Heuser (1987) indicate that fresh leadplant seeds germinate without pretreatment but that stored seeds may benefit from acid treatment.

Indigobush and dwarf indigobush appear to have seed coat dormancy. Light scarification of indigobush seeds and soaking seed of both this species and dwarf indigobush in sulfuric acid for 5 to 8 minutes have been used to stimulate germination (Brinkman 1974; Dirr and Heuser 1987). However, fall sowing with no pretreatment results in some, but not complete, germination (Brown and others 1983). Simulated acid rain with pH of less than 5 tended to reduce germination in indigobush, but significant germination occurred at pH 3 and 4 (Lee and Kim 1986). Total seedling dry weight of indigobush increased with decreasing pH of simulated acid rain (Lee and Kim 1986). Germination test conditions and results on pretreated seeds are in table 5. Germination is epigeal (figure 3).

Indigobush is the only species of amorpha that is listed in official seed testing rules. International Seed Testing Association (ISTA 1993) prescriptions call for a 28-day test at alternating temperatures of 20/30 °C on the top of moist

| Table 4—Amo | <i>rþha</i> , amorpha | or indigobus | h: fruit and | seed data | | | | | |
|----------------|-----------------------|----------------|--------------|-----------|---------|--------------|-------------|------|--|
| | | Ripe fruit (x1 | ,000)/wt | | | Cleaned seed | (x1,000)/wt | | |
| | Ra | ınge | Aver | age | Ra | nge | Ave | rage | |
| Species | /kg | /lb | /kg | /lb | /kg | /lb | /kg | /lb | |
| A. californica | _ | _ | _ | _ | 43–146 | 19–66 | 84 | 38 | |
| A. canescens | 194–233 | 88–106 | 211 | 96 | 598–651 | 272-296 | 624 | 284 | |
| A. fruticosa* | 81-205 | 37–93 | 114 | 52 | 158-180 | 72–82 | 170 | 77 | |
| A. nana | _ | _ | 133 | 60 | _ | _ | _ | _ | |

Sources: Brinkman (1974), Lincoln Oakes Nurseries (1996), Prairie Nursery (1996), Salac and others (1978). * One hundred pounds of dried fruit will produce about 60 pounds of clean seeds (Swingle 1939).

germination paper. Light is required during the 8 hours at 30 °C, but no pretreatments are called for.

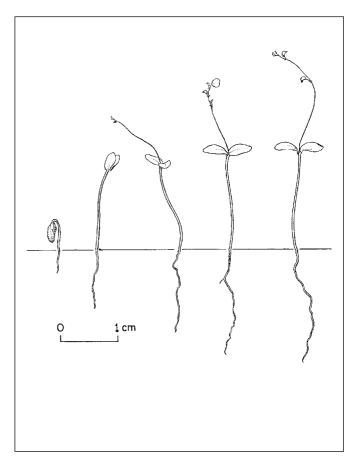
A procedure for tetrazolium testing of depodded seeds of indigobush has been developed (Weber and Wiesner 1980). Seeds are chipped at the distal end to avoid injury to the embryonic axis (the more rounded end in figure 1) and stained for 18 hours. Lactophenol clears the seed coat, making it possible to interpret seed viability without removing the seedcoat. The method distinguishes living from dead seeds (Weber and Wiesner 1980).

Nursery practice. Seedlings can be produced in containers or as bareroot stock. The need for pretreatment of seeds will be determined by species and condition of the seeds, for example, seeds may germinate faster if they are removed from the legume. Timing of sowing in container production is more flexible than in outdoor beds. Seed use may be more efficient in containers than in outdoor beds because temperature and water availability are more easily controlled in the greenhouse environment. Rock (1981) recommends inoculating seeds of leadplant with nitrogen-fixing bacteria before sowing. This recommendation is probably applicable to all amorpha species.

For container production of leadplant in a greenhouse, cleaned seeds (removed from the legumes, inoculated, and unstratified) may be sown at any time during the summer. Initial sowing is in small cells (about 2 to 3 cm³); germination is completed in about 15 days. When seedlings are at the 3- to 5-leaf stage, they are transplanted to larger containers. Seedlings are kept in the greenhouse until established in the new containers and then moved outside. If seeds are sown in spring, seedlings can be transplanted to ~1 liter containers (~1 qt) in early to midsummer; seedlings will be ready for outplanting by fall (Martineau 1996).

For bareroot production of leadplant, cleaned, inoculated, unstratified seeds are sown in the spring, covered with a few millimeters of soil followed by a layer of sawdust. Seedbeds are lightly compacted and the beds are watered as

Figure 3—Amorpha canescens, leadplant: seedling development at 1, 2, 8, 20, and 52 days after germination.



needed. Germination will occur mostly in the first year with a small amount of carryover to the second growing season. Juvenile leaves (simple, round as in figure 3) are produced part way through the growing season with a transition to the characteristic pinnately compound leaves in mid to late summer. Seedlings will be about 30 to 50 cm (12 to 20 in) tall, with a taproot of equivalent length, after 2 growing seasons. Seedlings are lifted and sold after the second growing season or in the following spring while still dormant. Care should

| Table 5—Amorpha. am | orpha: germination test conditions and | results | |
|------------------------------|--|--------------------|---------------|
| Species | Day/night temp (°C) | Duration (days) | % Germination |
| A. californica A. canescens* | _ | 5 | 42 |
| A. canescens* | 30/20 | 15 –4 0 | 28 |
| A. fruticosa | 30/20 | 15 –4 0 | 63 |
| A. nana | 30/20 | 30 -4 0 | 70 |

Sources: Blake (1935), Brinkman (1974), Christiansen (1967), Hutton and Porter (1937), Kraebel (1939), Lincoln Oakes Nurseries (1996), Martineau (1996), Pammel and King (1928), Swingle (1939), Van Dersal (1938).

Note: Temperature is day/night regimen, photoperiod is 8 hours, based on Brinkman (1974).

^{*} Germination of leadplant (Amorpha canescens) takes about 2 weeks when sown in nurserybeds in the spring (Lincoln Oakes Nurseries 1996; Martineau 1996).

be taken when lifting, as the roots are split easily (Martineau 1996). Similar procedures are used for leadplant in North Dakota (Lincoln Oakes Nurseries 1996).

The following schedule for growing bareroot indigobush seedlings is reported by the Lincoln Oakes Nurseries (1996):

- 1. Legumes are hand-stripped from the plants in late September–late October.
- 2. Stem parts and impurities are removed, but the legumes are not removed.
- 3. Seeds are cold-stratified for 60 to 90 days in sand before sowing in the spring.
- 4. Seeds are sown in a single row of 80 to 100 seeds/m (25 to 35 seeds/ft) at a depth of 0.8 cm (½ in). Seedlings grow to heights of 25 to 35 cm (8 to 14 in)

- the first year and 0.6 to 1.2 m (2 to 4 ft) the second year.
- 5. Plants are harvested as 2+0 seedlings.

Seeds can also be sown in the fall to allow natural stratification to occur; this appears to partially eliminate the need for acid treatment in those species where it is recommended (Brown and others 1983; Dirr and Heuser 1987). For leadplant, 0.45 kg (1 lb) of commercial seed has produced about 22,000 usable plants; for indigobush, 1,000 to 5,600 plants (Brinkman 1974).

Amorpha species can be propagated from softwood and semi-hardwood cuttings. Untreated softwood cuttings root readily, but later-season cuttings may require treatment with a rooting compound (Bailey 1939; Dirr 1990; Dirr and Heuser 1987).

References

- Bailey LH. 1939. The standard cyclopedia of horticulture. New York: Macmillan. 3639 p.
- Blake AK. 1935. Viability and germination of seeds and early life history of prairie plants. Ecology Monograph 5: 405–460.
- Brinkman KA. 1974. Amorpha, amorpha, false indigo. In: Schopmeyer CS, tech. coord. Seeds of woody plants in the United States. Agric. Handbk 450. Washington, DC: USDA Forest Service: 216–219.
- Brown JE, Maddox JB, Splittstoesser WE. 1983. Performance of trees, shrubs, and forbs seeded directly in the fall on minespoil and silt loam soil. Journal of Environmental Quality 12: 523–525.
- Christiansen PA. 1967. Establishment of prairie species in Iowa by seeding and transplanting [PhD thesis]. Ames: Iowa State University. 119 p.
- Cox RA, Klett JE. 1984. Seed germination requirements of native Colorado plants for use in the landscape. Plant Propagator 30(2): 6–10.
- Curtis JT. 1959. The vegetation of Wisconsin: an ordination of plant communities. Madison: University of Wisconsin. 657 p.
- Dirr MA. 1990. Manual of woody landscape plants: their identification, ornamental characteristics, culture, propagation, and uses. Champaign IL: Stipes Publishing. 1007 p.
- Stipes Publishing, 1007 p.

 Dirr MA, Heuser CW Jr. 1987. The reference manual of woody plant propagation: from seed to tissue culture. Athens, GA: Varsity Press. 239 p.
- Fernald ML. 1950. Gray's manual of botany. New York: American Book Co. 1632 p.
- Glad JB, Halse RR. 1993. Invasion of *Amorpha fruticosa* L. (Leguminosae) along the Columbia and Snake Rivers in Oregon and Washington. Madroño 40(1): 62–63.
- Henderson RA. 1995. Plant species composition of Wisconsin prairies. Tech. Bull. 188. Madison: Wisconsin Department of Natural Resources. 58 p.
- Hickman JC, ed. 1993. The Jepson manual: higher plants of California. Berkeley: University of California Press. 1400 p.
- Hutton ME, Porter RH. 1937. Seed impermeability and viability of native and introduced species of Leguminoseae. Iowa State College Journal of Science 12:5–24.
- ISTA [International Seed Testing Association]. 1993. International rules for seed testing: rules 1993. Seed Science and Technology 21 (Suppl.): 1–59.
- Johnson RG, Anderson RC. 1985. The seed bank of a tallgrass prairie in Illinois. American Midland Naturalist 115(1): 123–130.
- Lee DK, Kim GT. 1986. Effects of artificial acid rain on seed germination and seedling growth of several woody species. Seoul National University, College of Agricultural Research, Bulletin of Kwanak Arboretum 7:
- Lincoln Oakes Nurseries. 1996. Personal communication. Bismark, ND. Martineau D. 1996. Unpublished data. Westfield, WI: Prairie Nursery. Meeker JE, Elias JE, Heim JA. 1993. Plants used by the Great Lakes Ojibwa. Odanah, WI: Great Lakes Indian Fish and Wildlife Commission. 440 p.

- Mirov NT, Kraebel CJ. 1939. Collecting and handling seeds of wild plants. For: Pub. 5. Washington, DC: USDA Forest Service, Civilian Conservation Corps. 42 p.
- Niering WA, Olmstead NC. 1979. The Audubon Society field guide to North American wildflowers: eastern region. New York: Knopf. 887 p.
- Pammel LH, King CM. 1928. Further studies of the germination and juvenile forms of some trees and woody shrubs, 1927. Proceedings of the Iowa Academy of Science 35: 169–183.
- Prairie Nursery. 1996. Wildflowers and native grasses: catalog and growing guide. Westfield, WI: Prairie Nursery. 47 p.
- Rehder A. 1940. Manual of cultivated trees and shrubs hardy in North America. New York: Macmillan. 996 p.
- Richards MS, Landers RQ. 1973. Responses of species in Kalsow Prairie, Iowa to an April fire. Proceedings of the Iowa Academy of Science 80(4): 159–161.
- Rock HW. 1981. Prairie propagation handbook. 6th ed. Hales Corner, WI: Wehr Nature Center. 75 p.
- Rogers CE, Garrison JC. 1975. Seed destruction in indigo amorpha by a seed beetle. Journal of Range Management 28(3): 241–242.
- Rosario LC. 1988. Amorpha canescens. In: Fischer WC, comp. The Fire Effects Information System [database]. Missoula, MT: USDA Forest Service, Intermountain [now Rocky Mountain] Research Station, Intermountain Fire Sciences Laboratory. 12 p.
- Salac SS, Jensen PN, Dickerson JA, Gray RW Jr. 1978. Wildflowers for Nebraska landscapes. Misc. Pub. 35. Lincoln: University of Nebraska, Department of Horticulture. 27 p.
- Smith JR, Smith BS. 1980. The prairie garden. Madison: University of Wisconsin Press. $52\ p$.
- Swingle CF. 1939. Seed propagation of trees, shrubs, and forbs for conservation planting. SCS-TP-27. Washington, DC: USDA Soil Conservation Service. 198 p.
- Van Dersal WR. 1938. Native woody plants of the United States: their erosion control and wildlife values. Misc. Pub. 303. Washington, DC: USDA. 62 p.
- Vines RÅ. 1960. Trees, shrubs, and woody vines of the Southwest. Austin: University of Texas Press. I $104~\rm p.$
- Voigt JW, Mohlenbrock RH. [nd]. Prairie plants of Illinois. Springfield: Illinois Department of Conservation, Division of Forestry. 272 p.
- Weber GP, Wiesner LE. 1980. Tetrazolium testing procedures for native shrubs and forbs. Journal of Seed Technology 5(2): 23–34.
- Wilbur RL. 1975. A revision of the North American genus *Amorpha* (Leguminosae-Psoraleae). Rhodora 77 (811): 337–409.

Araliaceae—Ginseng family

Aralia L.

John C. Zasada and Barton M. Blum

Dr. Zasada retired from the USDA Forest Service's North Central Research Station; Dr. Blum retired from the USDA Forest Service's Northeastern Forest Experiment Station

Growth habit, occurrence, and uses. The genus *Aralia* comprises about 20 species of deciduous trees, shrubs, and herbs found in North America, Asia, Malayasia, and Australia (Blum 1974; Fernald 1950). The main species in North America include 3 subshrubs and a small tree (table 1)—the devil's-walkingstick—that is planted as an ornamental, as is the exotic Japanese angelica-tree—*A. elata* (Miq.) Seem. Animals utilize the vegetative growth and fruits to varying degrees. Two species were used for medicinal purposes by Native Americans. Underground parts are known for their aromatic qualities (Blum 1974; Braun 1961; Dirr 1990; Fernald 1950; Kenfield 1966; Krochmal and others 1969; MacKinnon and others 1992; Meeker and others 1993; Moore 1993; Stupka 1964; Tehon 1951; Voss 1985).

Within their respective ranges, the species occupy different types of sites. Devil's-walkingstick is intolerant of shade, occurring mostly on disturbed sites with no or light forest canopy. It develops best on rich, mesic soils but also occurs on a range of site conditions. Dense stands are formed by shoot production from rhizomes. The stem has prominent spines, hence the species' common name of devil's-walking-stick (Sullivan 1992).

Of the herbaceous perennials, wild sarsaparilla is the most widely distributed. It is a common understory species in a variety of forest types. In Wisconsin, for example, it occurs throughout the state but is most common in northern forests with dry-mesic to wet-mesic moisture regimes (Curtis 1959); it occupies similar sites in Newfoundland, Michigan, and British Columbia (MacKinnon and others 1992; Meades and Moores 1994; Voss 1985). Compound leaves develop annually from a well-developed rhizome system. Clones may be 10 m or more in diameter (Bawa and others 1982; Edwards 1984). The age of the perennial shootbearing portion of the rhizome can be determined from leaf scars and frequency of flowering from inflorescence scars (Bawa and others 1982).

Spikenard and bristly aralia are less widespread than wild sarsaparilla. Spikenard occurs on relatively richer sites and is described as one of the largest herbaceous plants in the flora of Michigan (Voss 1985).

Bristly aralia occurs on drier sites. Small clones are formed by development of the rhizome system and consist of vegetative and reproductive ramets (Thomson and Barrett

| Scientific name | Common name(s) | Occurrence | Year first cultivated | Growth habit r | Height at maturity (m) |
|------------------|--|--|-----------------------|----------------------------|------------------------|
| A. hispida Vent. | bristly aralia, wild-alder, bristly sarsaparilla, dwarf-elder | Newfoundland to North Carolina & W to Minnesota & Indiana | 1788 | Subshrub or perennial herb | 0.3–0.9 |
| A. nudicaulis L. | wild sarsaparilla, small spikenard | Newfoundland to North Carolina & W to Manitoba & Missouri | 1731 | Subshrub or perennial herb | 0.2–0.4 |
| A. spinosa L. | devil's-walkingstick, angelica-tree, Hercules-club, prickly-ash | Pennsylvania to Florida, W to SW Iowa & W Texas; range extended by planting in Massachusetts, Oregon, Washington, & W Europe | 1688 | Tree | 7.7–9.2 |
| A. racemosa L. | spikenard, petty morrel, life-of-man | Quebec to Manitoba, Great Lakes region, New England, & SE US | _ | Subshrub or perennial herb | 0.5–3.0 |

1981). A distinguishing characteristic is the presence of spines on the stem (Curtis 1959; Voss 1985).

Flowering and fruiting. The flowers of *Aralia* are polygamous, white or green, and occur in umbels or panicles (Fernald 1950; Harrar and George 1962). Wild sarsaparilla has 3 to 4 umbels/inflorescence (figure 1) and bristly aralia has approximately 9 umbels/ramet. Flowering occurs from May to September depending on species; fruits mature in late summer or fall (figure 2) (Blum 1974; Fernald 1950). Flowers of wild sarsaparilla develop on a separate stalk that is overtopped by the associated vegetative stalk. In the other species, flowers are terminal and axillary or a combination of the two (Fernald 1950). Fruits are light green when immature, changing to bluish or purplish black when mature (Dirr 1990; Mackinnon and others 1992; Meades and Moores 1994; Soper and Heimberger 1982; Voss 1985). Male flowers retained in bristly aralia umbels with both male and hermaphrodite flowers turn red, making the fruit more conspicuous than if only the fruits were present (Thomson and Barrett 1981).

In bristly aralia, umbels contain male-only and hermaphrodite flowers. During the early stages of flowering, all flowers function as males; the female portion of the hermaphrodite flowers is receptive after the male parts haveceased to function. The number of flowers per umbel ranges from 30 to 40. Twenty-seven to 35% of the flowers are

Figure I—Aralia nudicaulis, wild sarsaparilla: male inflorescence with 3 umbels, stamens just beginning to appear; the larger vertical stem in the background is the leafbearing vegetative shoot.



Figure 2—Aralia nudicaulis, wild sarsaparilla: developing fruits with stigmas still attached; additional blurred umbels are part of the same inflorescence.



hermaphrodites and more than 90% of these produced fruits (Thomson and Barrett 1981).

Wild sarsaparilla is dioecious with complete flowers uncommon (Bawa and others 1982). The sex ratio tends to be male-dominated but varies among sites and with time during the period of flowering, as male and female ramets do not flower synchronously (Barrett and Helenrum 1981). Infloresences on female plants contain on average 55 to 125 flowers. About 68% of the flowers produced fruits. Controlled pollinations produced 90 to 100% fruit set; flowers remain receptive for about 6 days. Some of the main differences between male and female clones are that males have more flowers per inflorescence, greater frequency of flowering, and occur in higher densities and greater numbers of ramets than do females (Barrett and Helenrum 1981; Barrett and Thomson 1982; Bawa and others 1982).

Insects are the major means of pollination in the genus (Bawa and others 1982; Barrett and Helenrum 1981; Thaler and Plowright 1980; Thomson and Barrett 1981; Thomson and others 1982). In areas treated to control spruce budworm, 71% of flowers produced fruits in sprayed and 49% in unsprayed sites, respectively (Thaler and Plowright 1980).

The fruit is a small, berry-like drupe containing 2 to 5 compressed, crustaceous, light reddish brown nutlets that are round, oblong, or egg-shaped. Each nutlet contains 1 compressed, light brown seed with a thin coat that adheres closely to the fleshy endosperm (Sargent 1965; Thomson and Barrett 1981) (figures 2 and 3).

Collection, extraction, and storage. Aralia fruits may be collected when they begin to fall from the plants in autumn (table 2). The seeds are ripe when the endocarps of the nutlets become hard and brittle, and this ripening may occur somewhat later than the ripening of pulp. The fruits should be run through a macerator, with water, immediately after collection. This will prevent fermentation and enable

the pulp and empty seeds to float off or be screened out. Small samples can be pulped by rubbing, with water, between 6.35-mm (#16) screens. Purity of seeds cleaned by the macerator technique was 98% (Blum 1974), but soundness in some lots has been only 30 to 60% (Heit 1968). Seed size and weight of cleaned seeds is indicated in figures 3 and 4 and table 3. Refrigerated storage of cleaned seed in sealed containers is recommended (Dirr and Heuser 1987; Heit 1967a), but the duration of viability under these conditions is not known.

Seeds of early successional aralia species from temperate and tropical regions elsewhere in the world have been found in soil seedbanks (Cheke and others 1979; Hirabuki 1988). Seedbanks in beech–birch–maple forests in New England had a minor amount of spikenard, bristly aralia, and wild sarsaparilla (Graber and Thompson 1978). No information was found on buried seeds of devil's-walkingstick, a plant that better fits the ecological characteristics—that is, early successional, intolerant species—of the aralia species found to occupy seedbanks in other parts of the world (Cheke and others 1979; Hirabuki 1988). The longevity of aralia seeds in the forest floor environment is not known.

Germination. Aralia seeds have dormant embryos, and some species, notably bristly aralia, appear to have impermeable endocarps (hardseededness) (Heit 1967b). There may be a combination of both hardseededness and embryo dormancy, requiring either mechanical or chemical scarification of the seedcoat in addition to a prechilling treatment (Heit 1967b). Seed dormancy in devil's-walking-stick can be overcome satisfactorily by 3 months of stratifi-

cation at low temperatures (Blum 1974; Dirr and Heuser 1987). Hartmann and others (1990) also suggest that 30 minutes of soaking in sulfuric acid in addition to stratification improves germination. Dirr and Heuser (1987) reported 1% germination without stratification and 55% following 3 months of cold treatment. Although pretreatment with sulfuric acid and stratification at low temperatures will partially overcome hardseededness and embryo dormancy, other complications such as immature embryos further hinder germination (Heit 1968). In a study by Nichols (1934), seeds of wild sarsaparilla had 34% germination in 21 to 35 days after pretreating for 71 days at low winter temperatures in a cold frame. However, in this same study, seeds of bristly aralia had only 8% germination after exposure to low temperatures for 83 days. Seeds not exposed to low temperatures, on the other hand, had only 3% germination. Seeds of bristly aralia

Figure 3—Aralia spinosa, devil's-walkingstick: nutlets (seeds).

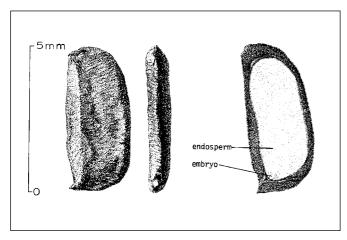


| Species | Flowering Dat | tes | Fruit Ripening Dates | Seed Dispersal Date |
|---------------|---------------|-----|----------------------|---------------------|
| A. hispida | June-July | Α | | |
| A. nudicaulis | May-June | Α | | |
| A. spinosa | July–Áug | | S | |

| | Cleaned seeds/weight | | | | | | |
|---------------|----------------------|-----------------|---------|---------|---------|--|--|
| Species | R | ange | Ave | rage | Samples | | |
| | /kg | /lb | /kg | /lb | | | |
| A. hispida | 207,740–218,790 | 94,000–99,000 | 203,320 | 92,000 | 2 | | |
| A. nudicaulis | 185,640-245,310 | 84,000-111,000 | 218,300 | 99,000 | 3 | | |
| A. spinosa* | 232,050-346,970 | 105,000-157,000 | 288,850 | 131,000 | 2 | | |

* 100 pounds of fruit have yielded 11 pounds of seed.

Figure 4—Aralia nudicaulis, wild sarsaparilla: exterior views of nutlets in 2 planes and longitudinal section.



were shown to benefit from after-ripening at temperatures ranging between 1 to 10 °C; optimum 5 °C for 90 to 120 days before planting in a greenhouse (Crocker 1948).

Japanese angelica-tree may benefit from 3 months of warm followed by 3 months of cold treatment; however, 70% germination has been reported following cold treatment only (Dirr and Heuser 1987).

Warm plus cold stratification of wild sarsaparilla brought about germination of 24% (with a potential germination of 66 to 92%). The seeds were stratified for 60 days at 20 °C (night) to 30 °C (day), plus 60 days at 5 °C, plus 60 more days at 20 to 30 °C, plus 60 more days at 5 °C. Similar treatment brought about only 0.5% germination of bristly aralia (Blum 1974). Obviously, this species still needs further study before fully satisfactory seed treatments can be developed (Heit 1967a).

Nursery practice. Heit (1968) recommends treating small lots of aralia seeds with sulfuric acid for 30 to 40 minutes and broadcast sowing in September. The aralias also may be propagated vegetatively. Root and rhizome cuttings offer the best method of vegetative propagation (Dirr and Heuser 1987).

References

Barrett SCH, Helenrum K. 1981. Floral sex ratios and life history in Aralia nudicaulis (Araliaceae). Evolution 35: 752-762.

Barrett SCH, Thomson JD. 1982. Spatial pattern, floral sex ratios, and fecundity in dioecious Aralia nudicaulis (Araliaceae). Canadian Journal of Botany 60: 1662-1670.

Bawa KS, Keegan CR, Voss RH. 1982. Sexual dimorphism in Aralia nudicaulis L. (Araliaceae). Evolution 36(2): 371-378.

Blum BM. 1974. Aralia L., aralia. In: Schopmeyer CS, tech. coord. Seeds of woody plants in the United States. Agric. Handbk. 450. Washington, DC: USDÁ Forest Service: 220-222.

Braun LE. 1961. The woody plants of Ohio. Columbus: Ohio State University Press. 362 p.

Cheke AS, Nanakorn W, Yankoses C. 1979. Dormancy and dispersal of seeds of secondary forest species under the canopy of a primary tropical rain forest in northern Thailand. Biotropica 11(2): 88-95.

Crocker W. 1948. Growth of plants. New York: Reinhold Publishing. 90 p. Curtis JT. 1959. The vegetation of Wisconsin. Madison: University of Wisconsin Press. 657 p.

Dirr MA. 1990. Manual of woody landscape plants: their identification, ornamental characteristics, culture, propagation and uses. Champaign, IL: Stipes Publishing. 1007 p

Dirr MA, Heuser CW Jr. 1987. The reference manual of woody plant propagation: from seed to tissue culture. Athens, GA: Varsity Press. 239 p.

Edwards J. 1984. Spatial pattern and clone structure of the perennial herb Aralia nudicaulis. Bulletin of the Torrey Botanical Club 111: 28-33.

Graber RE, Thompson DF. 1978. Seeds in the organic layers and soil of four beech-birch-maple stands. Res. Pap. NE-401. Upper Darby, PA: USDA Forest Service, Northeastern Forest Experiment Station. 8 p.

Fernald, ML. 1950. Gray's manual of botany. New York: American Book Co. 1632 p.

Harrar ES, George J. 1962. Guide to southern trees. New York: Dover Publications. 709 p.

Hartmann HT, Davies DE, Davies FT Jr. 1990. Plant propagation: principles and practice. 5th ed. Englewood Cliffs, NJ: Prentice Hall. 647 p.

Heit CE. 1967a. Propagation from seed: 11. Storage of deciduous tree and shrub seeds. American Nurseryman 126(10): 12-13, 86-94.

Heit CE. 1967b. Propagation from seed: 6. Hardseededness—a critical factor. American Nurseryman 125(10): 10-12, 88-96.

Heit CE. 1968. Propagation from seed: 15. Fall planting of shrub seeds for successful seedling production. American Nurseryman 128(4): 8-10, 70-80.

Hirabuki Y. 1988. Significance of viable seeds of several woody pioneers stored in the soil of a temperate mixed forest. Ecological Review 21(3): 163-168.

Kenfield WG. 1966. The wild gardener in the wild landscape. New York:

Hofner Publishing. 232 p.

Krochmal A, Walters RS, Doughty RM. 1969. A guide to medicinal plants of Appalachia. Res. Pap. NE-138. Upper Darby, PA: USDA Forest Service, Northeastern Forest Experiment Station. 291 p.

MacKinnon A, Pojar I, Coupe R. 1992. Plants of northern British Columbia. Edmonton, AB: Lone Pine Publishing. 345 p.

Meades WJ, Moores L. 1994. Forest site classification manual: a field guide to the Damman forest types of Newfoundland. FRDA Rep. 003. Cornerbrook, NF: Natural Resources Canada, Canadian Forest Service.

Meeker JE, Elias JE, Heim JA. 1993. Plants used by the Great Lakes Ojibway. Odanah WI: Great Lakes Indian Fish and Wildlife Commission. 440 p. Moore M. 1993. Medicinal plants of the Pacific West. [Santa Fe, NM]: Red Crane Books. 359 p.

Nichols GE. 1934. The influence of exposure to winter temperatures upon seed-germination in various native American plants. Ecology 15(4): 364, 373

Sargent CS. 1965. Manual of trees of North America. New York: Dover Publishing. 934 p.

Soper JH, Heimburger ML. 1982. Shrubs of Ontario. Toronto: Royal Ontario Museum.

Stupka A. 1964. Trees, shrubs, and woody vines of Great Smoky Mountains National Park. Knoxville: University of Tennessee Press. p. 96

Sullivan J. 1992. Aralia spinosa. In: Fischer WC, comp. Fire Effects Information System [database]. Missoula, MT: USDA Forest Service, Intermountain [now Rocky Mountain] Research Station, Fire Sciences Laboratory

Tehon LR. 1951. The drug plants of Illinois. Circ. 44. Urbana: Illinois Natural Historical Survey. 23 p.

Thaler GR, Plowright RC. 1980. The effect of aerial insecticide spraying for spruce budworm control on the fecundity of entomophilous plants in New Brunswick. Canadian Journal of Botany 58: 2022–2027

Thomson JD, Barrett SCH. 1981. Temporal variation in gender in Aralia nudicaulis Vent. (Araliaceae). Evolution 35: 1094-1107.

Thomson JD, Maddison WP, Plowright RC. 1982. Behavior of bumble bee pollinators of Aralia hispia Vent. (Araliaceae). Oecologia 54: 326-336 Voss EG. 1985. Michigan flora: 2. Dicots (Saururaceae–Cornaceae). Cranbrook Institute of Science Bulletin 59: 1-724.

Araucariaceae—Araucaria family

Araucaria Juss.

araucaria

Gerald A. Walters and John K. Francis

Dr. Walters retired from the USDA Forest Service's Pacific Southwest Forest and Range Experiment Station; Dr. Francis retired from the USDA Forest Service's International Institute of Tropical Forestry

Growth habit, occurrence, and use. The araucarias are 15 species of evergreen coniferous trees that are generally confined to the Southern Hemisphere. They are found in South America, Australia, New Guinea, New Caledonia, the New Hebrides Islands, and Norfolk Island under tropical, subtropical, and temperate climates (Dallimore and Jackson 1954; Howcroft 1978a&b; Ntima 1968; Record and Hess 1943; Veblen and Delmastro 1976; Webb and others 1984). They are noted for their long, straight, clear boles and symmetrical crowns; many are useful for timber and some are cultivated as ornamental trees and houseplants (Streets 1962).

Several species have been introduced to California, Oregon, Washington, Florida, Hawaii, Puerto Rico, the U.S. Virgin Islands, Guam, American Samoa, and other U.S. territories in the South Pacific region (table 1) (Francis 1988; Walters 1974). Araucaria species are generally found on sites at elevations from sea level to 2,100 m, with 1,200 to

2,400 mm of rainfall and well-drained soils. Cook-pine and Norfolk-Island-pine have been widely planted in Hawaii (Menninger 1964; Walters 1974). The botanical identities of these 2 species are often confused, and no one (not even visiting foresters from Australia) is absolutely sure which species is which! Recipients of araucaria seeds shipped out of Hawaii should be made aware of this confusion. All data on phenology and methods reported here are based on information obtained from the areas of natural occurrence. Norfolk-Island-pine is also a very common ornamental tree in Florida, California, Puerto Rico, and the U.S. Virgin Islands.

Flowering and fruiting. Araucarias generally begin to flower and set seeds between the age of 15 to 20 years. Most hoop-pine trees begin producing female flowers and fruits when they are between 10 and 12 years old and 6 to 10 m tall. Flowering and fruiting is very intermittent from year to year, and pollen production begins when trees are 22

| Scientific name | | Oc | M aximum | |
|---|--|----------------------------------|--|------------|
| & synonym(s) | Common name(s) | Native | US | height (m) |
| A. angustifolia (Bertol.) Kuntz | parana-pine, candelabra tree, Brazilian-pine | Brazil, Argentina, & Paraguay | Hawaii & Puerto Rico | 36 |
| A. araucana (Molina.) K. Koch. A. imbracata Par. | monkey-puzzle tree, monkey-puzzle, Arauco-pine, Chilean-pine | Chile & Argentina | California, Oregon, & Washington | 50 |
| A. bidwillii Hook. | bunya-pine, bunya-bunya | Australia | California, Florida, Hawaii, & Puerto Ric | 43 |
| A. columnaris (Forster) Hook. A. excelsea (Lamb.) R. Br. | Cook-pine, columnar araucaria | New Caledonia | Hawaii, Florida, & Puerto Rico | 60 |
| A. cunninghamii Aiton ex D. Don) | hoop-pine, Moreton-Bay-pine | New Guinea & Australia | California, Hawaii, & Puerto Rico | 60 |
| A. heterophylla (Salisb.) Franko | Norfolk-Island-pine, Australian-pine | Norfolk Island | California, Florida, Hawaii, & Puerto Ric | 60 |
| A. hunsteinii K. Schum. & Hollrung A. schummaniana Warb. A. klinkii Laut. | klinki-pine | New Guinea | Hawaii & Puerto Rico | 80 |

to 27 years old and are about 20 m tall (Haines and Nikles 1987). Male and female flowers are generally found on different parts of the same tree. Male flowers usually appear at the base of the crown in young trees and the female flowers at the top. As the tree grows older, the male and female flowers come closer to each other. Bisexual flowers are also found. After pollination, the female flowers develop slowly, with the cones maturing in about 2 years (Ntima 1968). The mature cones are ovoid or almost spherical, ranging in size from 10 by 5 cm for hoop-pine to 30 by 20 cm for bunyapine (Ntima 1968). In natural stands, seedlots collected from hoop-pines are rarely more than 65% viable (Haines and Nikles 1987).

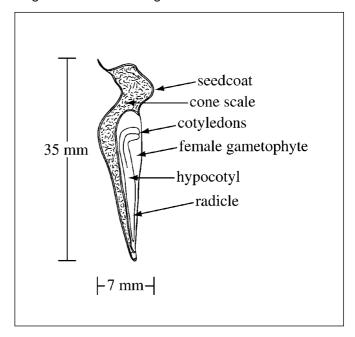
Upon maturing, cones turn from green to brown (Ntima 1968; Walters 1974). Cones disintegrate on the tree or fall to the ground and disintegrate. The brown seeds are kiteshaped and have papery wings on either side (figures 1 and 2) or are thick and heavy with much endosperm. Araucaria seeds may be carried a short distance from the mother tree by wind, but generally the seeds fall within the periphery of the crown (Ntima 1968). Animals and birds that prey on the seeds are the most effective natural dispersers of the heavy seeds. The time of flowering, seed development, and seed dispersal, as well as seedcrop intervals are listed for 5 species in table 2.

Collection, cleaning, and storage. Most of the seeds of hoop-pine collected for planting are grown in seed orchards (Haines and Nikles 1987). Collection of cones should begin when the first trace of brownness is observed on the cone. In natural stands, the second-year cones are generally picked by climbing or felling trees (Howcroft 1978; Ntima 1968; Walters 1974). Cone collection must be

Figure I—Araucaria, araucaria: seeds of A. columnaris, Cook-pine (left) and A. heterophylla, Norfolk-Island-pine (right).



Figure 2—Araucaria heterophylla, Norfolk-Island-pine: longitudinal section through a seed.



timed correctly to get the highest proportion of mature and fertile seeds. A method for timing cone matureness is to pick a cone and measure the time it takes to disintegrate; ripe cones spontaneously disintegrate within 7 days. Collected cones should be spread on shelves in single layers for drying and turned daily. The cones normally will begin to disintegrate within a few days. Cones that fail to disintegrate within 10 days should be discarded, as they are considered too immature (Ntima 1968; Walters 1974). The average number of seeds per weight ranges from 77/kg (35/lb) for bunyapine to 4,400/kg (1,995/lb) for hoop-pine (table 3) (Howcroft 1986; Walters 1974).

Most araucaria are recalcitrant (that is, intolerant of desiccation). Their seeds have short viability under atmospheric conditions and normally should be sown within a month of collection (Ntima 1968). If the seeds cannot be sown immediately, they should be stored under cold, moist, and airtight conditions at a temperature of 3 °C (Ntima 1968; Walters 1974). Klinki-pine seeds can be stored for at least 6 months with 32% moisture at a temperature of 3.5 °C (Willan 1991). Damp storage at 4 to 7 °C was best for monkey-puzzle-tree seeds. After 3 months of storage, these seeds began to germinate after 21 days at 25 to 30 °C and reached 70 to 90% germination after 7 days (Swindells 1980). Hoop-pine seeds appear to be orthodox (that is, tolerant of dessication); airdried seeds stored at temperatures ranging from 1.7 to −15 °C showed little reduction in germination percentage for 17 months of storage (46 to 50% germination), but

Table 2—Araucaria, araucaria: phenology of flowering, seed development and dispersal, and seedcrop intervals Crop intervals (yrs) Seed ripening Seed dispersal **Species Flowering** May-Aug A. angustifolia Apr-May A. bidwillii Sept-Oct Jan-Feb 1-2 Jan-Feb A. columnaris Dec-Jan Dec-Feb Dec-Feb 3-4 A. cunninghamii Early-flowering races Dec-Jan Dec Dec 4-5 Late-flowering races Apr-May 3-4 A. heterophylla Apr-May Sept Apr

Source: Walters (1974).

Note: Information for all species is based on their natural ranges.

| | | Cleaned seeds/weight | | | | | | |
|-----------------|-------------|----------------------|---------|-------|--|--|--|--|
| | R | ange | Average | | | | | |
| Species | /kg | /lb | /kg | /lb | | | | |
| A. angustifolia | _ | _ | 108 | 50 | | | | |
| A. bidwillii | 66–88 | 30–40 | 77 | 35 | | | | |
| A. columnaris | 1,980-2,640 | 900-1,200 | 2,200 | 1,000 | | | | |
| A. cunninghamii | 3,300-6,600 | 1,500-3,000 | 4,400 | 2,000 | | | | |
| A. heterophylla | 550–620 | 250–280 | 573 | 260 | | | | |
| A. hunsteinii | 2,000–2,500 | 900-1,100 | _ | _ | | | | |

decreased significantly between 17 and 100 months of storage. However, after 100 months of storage, germination still ranged from 25 to 44% (Shea and Armstrong 1978). Tompsett (1984) found that seeds of monkey-puzzle-tree, parana-pine, klinki-pine, and bunya-pine could not be safely dried below 25 to 40% moisture content; seeds of cook-pine and 2 other araucarias (A. nemorosa de Laubenfels and A. scopulorum de Laubenfels) cannot be dried below 12%; and seeds of hoop-pine could be dried to 2% without damage. Seeds in the second 2 groups dried to moisture contents just above the critical levels can be stored at −18 °C and thus appear to be orthodox. Parana-pine, monkey-puzzle-tree, and bunya-pine seeds are classified as recalcitrant (Farrant and others 1989; Ramos and others 1988). Plastic bags are good containers (Ntima 1968). Seeds of hoop-pine can be stored up to 8 years (Shea and Armstrong 1978).

Germination. No pregermination treatments are needed for araucaria seed (Ntima 1968; Walters 1974). Under suitable moisture and temperature (21 to 30 °C) conditions, germination (which is cryptogeal in this genus) may begin about 10 days after sowing. Germination is delayed by cooler temperatures, sometimes taking 50 days or more (Ntima 1968). Seed quality varies from year to year; if sufficient

pollen is available to the parent trees, seed quality is generally good (Walters 1974).

Twenty-nine and 45% of a large number of hoop-pine and klinki-pine seeds germinated within 9 weeks in a germination test (Thong 1974). Klinki-pine seeds are pregerminated (incubated until the radicle begins to show) before sowing into containers. In a test with 3 replications of 1,200 seeds each, germination averaged 85% in 22 days. Of those seeds not germinating, 54% were dead, 30% were rotten, and 16% had not germinated yet. Survival of seedlings in containers to outplanting size was 88%. Broadcasting seeds on the surface of wet sawdust with a second shadecloth a few centimeters above the bed gave better germination than covering seeds with sawdust or germinating them without the second shadecloth covering (Howcroft 1974). Tompsett (1984) obtained 80 to 100% germination of 6 species tested when seed moisture contents were optimal.

Nursery practice. Araucarias can be grown under high shade or low shade. For both types of shade, seeds are sown during spring. Norfolk-Island-pine seeds are placed on a bed of sand-soil-peat mix to germinate with the pointed end of the seed slightly embedded. About 70% of fresh seedlots germinate in 4 to 12 days (Logsdon 1973). Seeds

should be treated with a fungicide to prevent damping-off. Fungi pathogenic to seedlings can be isolated from seed collected from the ground and even from seeds extracted from cones collected from trees (El-Lakany and others 1981). Rhizoctonia solani Kühn—the fungal species causing most of the cases of pre- and post-emergence damping-off—was one of the most commonly isolated fungi from Araucaria seeds (Kamara and others 1981). Control of seedborne and soilborne fungi should be undertaken before planting. With high shade, the seeds of all species except bunya-pine are sown in flat-bottomed drills about 1.25 cm ($^{1}/_{2}$ in) deep and then covered with the same amount of softwood sawdust (fungicide-treated hardwood sawdust may also be suitable).

Bunya-pine seeds are sown in drills 7 to 10 cm (3 to 4 in) deep or on shaded, moist media. A few months after sowing, fusiform radicles, called "tubers," are formed. The seedbeds are re-dug, and these tubers are collected and then either planted directly into containers or stored at room temperature until required for planting. Exposure of the tubers to sunlight before re-planting breaks their dormancy, and the plants begin to grow. Almost every seed produces a tuber and all of these develop into plants (Walters 1974).

With low shade, the seeds are broadcast on wellprepared nursery beds and covered with about 2 cm $(^{3}/_{4}$ in) of sawdust. The aim in both types of sowing is to have a

stocking of 130 to 180 plants/m² (12 to 17/ft²) (Ntima 1968; Walters 1974).

Newly sown beds should be given full overhead shade within several days of sowing. Best shoot development occurs when the seedbeds are given 75% shade for the first few months and 5% shade for the next 3 months (except for hoop-pine). Shading should be removed in 2 steps after this shading treatment to give full exposure 2 weeks before transplanting to containers. Full light is not admitted until nearly 1 year after sowing hoop-pine. When 75% of the seedlings are 15 to 22 cm (6 to 9 in) tall, the seedlings should be transplanted. Lifting and planting need to be done carefully to minimize damage to the roots. Transplanting should be done about 5 months before field planting. The seedlings should be spaced 5 by 20 cm (2 to 8 in) apart (stem to stem) and given full shade. The shade should be gradually removed to give full sunlight to the seedlings for at least a month before transferring them to the planting site (Ntima 1968). About 50 to 60% of the seeds will develop into plantable seedlings. Seedlings are generally outplanted when 2 years old (Ntima 1968). Norfolk-Island-pine seedlings grown in nursery beds or containers will be 15 to 20 cm (6 to 8 in) tall in 1 year and 60 to 76 cm (24 to 30 in) tall in 2 years (Logsdon 1973).

References

- Dallimore W, Jackson AB. 1954. A handbook of Coniferae and Ginkgoaceae. London: Edward Arnold, Publisher. 686 p.
- El-Lakany MH, Kamara AM, Badran OA, Attia YG. 1981. Seed pathology of Araucaria spp.: 2. Fungal species associated with Araucaria heterophylla seed. Australian Forestry Research 11(3/4): 275-281.
- Farrant PM, Pammenter NW, Berjak P. 1989. Germination-associated events and the desiccation sensitivity of recalcitrant seeds: a study on three unrelated species. Planta 178(2): 189-198.
- Francis JK. 1988. Araucariaceae in Puerto Rico. Turrialba 38(3): 202-207. Haines RJ, Nikles DG. 1987. The Araucaria araucana gene resource in Chile. For. Occ. Pap. 1976/1. Rome: FAO: 2-6.
- Howcroft NHS. 1974. Pregermination techniques for Araucaria hunsteinii. Trop. For. Res. Note SR.27. Boroko, Papua New Guinea: Department of Forests. 10 p.
- Howcroft NHS. 1978a. Exploration and provenance seed collection in Papua New Guinea 1976/1977. For. Occ. Pap. 1978/2. Rome: FAO: 5-11.
- Howcroft NHS. 1978b. Data sheet on Araucaria hunsteinii K. Schumann. For. Occ. Pap. 1978/2. Rome: FAO: 31-37.
- Kamara AM, El-Lakany MH, Badran OA, Attia YG. 1981. Seed pathology of Araucaria spp.: I. A survey of seed-borne fungi associated with four Araucaria spp. Australian Forest Research 11(3/4): 269-274.
- LHBH [Liberty Hyde Bailey Hortorium]. 1976. Hortus third: a concise dictionary of plants cultivated in the United States and Canada. New York: Macmillan: 98.
- Logsdon BB. 1973. Growing the Norfolk Island pine. Tree Planters' Notes 24(1): 33-36.
- Menninger EA. 1964. Seaside plants of the world. New York: Hearthside Press. 303 p.
- Ntima OO. 1968. Fast growing timber trees of the lowland tropics: the araucarias. Oxford: Commonwealth Forestry Institute. p. 139.

- Ramos A, Carneiro JG de A, Souza GB de, Banchelli A. 1988. Biochemical and physiological alterations of Araucaria angustifolia (Bert.) O. Ktze. seeds immediately after oven drying. In: Carneiro JG de A and others, eds. Proceedings, Bilateral Symposium (Brazil-Finland) on Forestry Activities; 16-22 October 1988; Cuitiba, Parana, Brazil. Cuitiba, Parana, Brazil: Instituto Agronomico do Parana: 108-117.
- Record SJ, Hess RW. 1943. Timbers of the new world. New Haven, CT: Yale University Press. 640 p.
- Shea GM, Armstrong PA. 1978. The effect of postharvest environmental factors on the longevity of hoop pine seed. Res. Note 24. Brisbane, Australia: Queensland Department of Forestry. 2 p.
- Streets RJ. 1962. Exotic forest trees in the British Commonwealth. Oxford, UK: Clarendon Press. 765 p.
- Swindells P. 1980. Monkey puzzle. Garden Chronicle and Horticultural Trade Journal 187(11): 17-19.
- Thong HL. 1974. Germination and seedling survival of araucaria with Demosan (chloroneb, 1,4- dichloro-2,5-dimethoxybenzene) treatment. Malaysian Forester 37(1): 54-61.
- Tompsett PB. 1984. Desiccation studies in relation to the storage of Araucaria seed. Annals of Applied Biology 105: 581–586.
- Veblen TT, Delmastro R. 1976. The Araucaria araucana gene resource in Chile. For. Occ. Pap. 1976/1. Rome: FAO: 2-6.
- Walters GA. 1974. Araucaria, araucaria. In: Schopmeyer CS, tech. coord. Seeds of woody plants in the United States. Agric. Handbk. 450. Washington, DC: USDA Forest Service: 223-235.
- Webb DB, Wood PJ, Smith JP, Henman GS. 1984. A guide to species selection for tropical and sub-tropical plantations. Oxford, UK: Commonwealth Forestry Institute. 256 p.
- Willan RL. 1991. A guide to forest seed handling. For. Pap. 20/2. Rome: FAO. 379 p.

Ericaceae—Heath family

Arbutus menziesii Pursh

Pacific madrone

Philip M. McDonald

Dr. McDonald is a research silviculturist at the USDA Forest Service's Pacific Southwest Research Station, Redding, California

Other common names. madrone, arbutus, madroño. Occurrence and growth habit. Pacific madrone— Arbutus menziesii Pursh—is 1 of 3 species of Arbutus native to the western United States (Little 1979). It is an evergreen tree that occurs in coastal mountains from southwestern British Columbia to southern California, and also in the Sierra Nevada of north central California. It often is found as a single tree or in groves, only rarely occupying extensive areas (McDonald and Tappeiner 1990; McDonald and others 1983). Seldom does Pacific madrone form pure stands; usually it is found in mixture with several conifer and hardwood species. It also competes successfully in both overstory and understory canopies (Sawyer and others 1977). Although some trees originate from seed, most begin life as root crown sprouts. Tree height and form vary widely: height from 8 to 38 m, and form from straight to crooked (Sudworth 1908). Stand density is a prime determinant of form and also affects tree height. In general, the more dense the stand, the better the form and the greater the height. On good sites with well-stocked stands, plentiful moisture, and some shade, the tree grows straight and tall with a narrow crown. On poorer sites with lower stocking and inadequate soil moisture, the tree becomes short and crooked, with a relatively wide crown. Clumps of trees are prevalent and increase as stands become more open. The species seems to be phototropic and trees are often observed leaning into gaps in the canopy. Asymmetric bole development is common. Over the entire range, the majority of Pacific madrone trees have some lean and some crook. Forking also is common.

Use. The strong, smooth, fine-grained wood has been utilized for many purposes, ranging from lumber, veneer, and fuelwood to furniture, flooring, interior trim, and paneling (EDA 1968; Overholser 1968). In the past, the wood of Pacific madrone was prized for making charcoal for gunpowder (Koch 1973) and was found to be without peer when

made into bobbins and spools. This species was first cultivated in 1827 and has been planted occasionally as an ornamental tree in Europe and the United States (McMinn and Maino 1959).

Flowering and fruiting. Flowers, which bloom from March to June, are formed on a panicle 12 to 15 cm long. The 8-mm flowers consist of 5 sepals fused at the base with 5 fused urn-shaped petals and 10 stamens. The anthers split open when ripe, the awns are elongate, and the superior ovary is rough and bumpy with 5 chambers (Hickman 1993). The fruit is a berry, also rough and bumpy, less than 12 mm in diameter (figure 1). The generic name derives from *arboise*, a Celtic word for "rough fruit" (Roy 1974). The thin-skinned berry has rather dry, mealy flesh and generally is 5-celled (figures 1 and 2). McDonald (1978) found that, in northern California, the number of seeds per berry ranged from 2 to 37, with an average of 20. The berries ripen in September through November but often remain on the trees through December. Fully ripe berries are bright red

Figure I—Arbutus menziesii, Pacific madrone: exterior view of the fruit (**left**) and transverse section of fruit showing its 5 carpels (**right**).

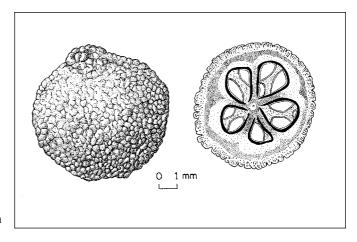
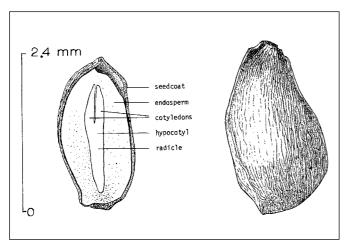


Figure 2—Arbutus menziesii, Pacific madrone: longitudinal section through a seed (**left**) and exterior view of a seed (**right**).



or bright reddish orange (Peattie 1953). However, the smaller numbers of yellowish orange or yellowish green berries that are usually present at the same time also furnish viable seeds (McDonald 1978).

The minimum seed-bearing age (from root crown sprouts) is 4 years but more commonly at least 8 years. Older trees have tremendous capability to produce seeds. On a good site in northern California, the number of berries produced during a light seed year for 3 representative trees that were 23, 36, and 41 cm in dbh ranged from 13,320 to more than 107,000/tree and related best to amount of living crown (McDonald 1978). On this same site, annual records showed that during a 24-year period (1958–1981), Pacific madrone produced 2 medium to heavy and 10 very light to light seed-crops (McDonald 1992). In years when the overall seedcrop is poor or nonexistent, madrone trees may be stimulated to produce heavy crops by logging and thinning. Apparently, the reduced stand density provides additional water and nutrients that become manifest in reproductive material.

A recent phenomenon that has greatly reduced seed production (Thornburgh 1994) is dieback and death of Pacific madrone trees infected by the madrone canker—

Botryosphaeria dothidea Moug.:Fr.) Ces. & De Not.—

which is virulent in northern California (McDonald and Tappeiner 1990).

Collection, extraction, and storage. Berries of Pacific madrone can be collected during the ripening period, dried thoroughly, and stored at room temperature for 1 or 2 years (Mirov and Kraebel 1939). Separating the seeds from the pulp after soaking and maceration of the berries probably is best (McDonald 1978). Only dry seeds should be stored, probably in sealed containers at temperatures just

above freezing (Roy 1974). Fresh berries picked in the northern Sierra Nevada numbered 1,390 to 2,490/kg (630 to 1,130/lb), and the yield of cleaned seeds was 1.6 to 2.0 kg/45 kg (3.6 to 4.4 lb/100 lb) of fruit. The number of seeds ranged from 434,310 to 705,470/kg or 197,000 to 320,000/lb (McDonald 1978). Dried berries from an unknown source numbered 900/kg (2,000/lb) (Mirov and Kraebel 1939).

Pregermination treatments. Because the seeds exhibit strong embryo dormancy, stratification is critical. McDonald (1978) found that only 1 of 400 sound seeds germinated without stratification. For stratification, much evidence shows that storage in a plastic bag containing a small amount of moist paper or peat moss at temperatures just above freezing for 35 to 45 days is all that is needed to break dormancy (McDonald 1978; Roy 1974). With this treatment, 78 to 90% of a seedlot will have germinated in 10 days.

Germination tests. Only sound seeds should be used in germination trials. For red berries, darker color and slight rounding at the pointed end proved diagnostic for separating sound from unsound seeds; for yellowish berries, only seed size was a worthwhile indicator—larger seeds were more likely to be sound than small ones (McDonald 1978). Extensive trials in laboratory and field have shown the perils of germinating seeds in berries. If berries were present, so were virulent fungi and consumers. Indeed, in a field trial, snaptraps baited with a single red madrone berry caught more white-footed deer mice (*Peromyscus maniculatus*) than those baited with peanut butter and wheatflakes.

Nursery practice. Pacific madrone can be propagated by germinating seeds in flats and transplanting the seedlings to individual containers. Losses from damping-off fungi, however, can be huge. Hundreds of seedlings die overnight and the number available for planting often is small. Van Dersal (1938) noted that a yield of about 450 usable plants/kg of seeds (1,000/lb) was the best that could be expected. Although this species has been propagated vegetatively by grafting, layering, and rooting of cuttings (Roy 1974), no operational application of these techniques is known.

Seedling care. The problem of fungi does not end after the germinants become seedlings. Even after transfer to peat pots or other containers, the seedlings need to be protected from fungi. And even after great care, survival and growth in a conventional (sunlit) plantation is poor. In a trial on a high site in the northern Sierra Nevada, survival of seedlings in large containers (plugs) on competition-free ground was 33% after 6 years (McDonald 1978). All

seedlings died back at least once, developed multiple stems of poor form, and grew poorly. Natural seedlings developing in the wild also have a dismal establishment record, with first-year survival rates of 0 to 6%. Damping-off fungi, drought, predation by invertebrates, and litterfall, often interacting together, seriously limit the reproductive efforts of

Pacific madrone (McDonald 1978; Pelton 1962; Tappeiner and others 1986). Based on this evidence, the best environment for establishment of both natural and planted seedlings is bare mineral soil and moderate shade (McDonald and Tappeiner 1990). However, the rate of seedling growth and its consistency in this environment is unknown.

References

- EDA [Economic Development Administration]. 1968. The Hoopa Valley Reservation hardwood study report. Washington, DC: USDC. 154 p. Hickman JC, ed. 1993. The Jepson manual of higher plants of California.
- Berkeley: University of California Press. 1400 p.
- Koch M. 1973. Santa Cruz County: parade of the past. Fresno, CA: Valley Publishers: 33–43.
- Little EL Jr. 1979. Checklist of United States trees (native and naturalized). Agric. Handbk. 541. Washington, DC: USDA Forest Service. 375 p.
- McDonald PM. 1978. Silviculture-ecology of three native California hardwoods on high sites in north-central California [PhD dissertation]. Corvallis: Oregon State University, Department of Forest Science. 309 p.
- McDonald PM. 1992. Estimating seed crops of conifer and hardwood species. Canadian Journal of Forest Research 22: 832–838.
- McDonald PM, Tappeiner JC II. 1990. Arbutus menziesii Pursh, Pacific madrone. In: Burns RM, Honkala BH, tech. coords. Silvics of North America. Vol. 2, Hardwoods. Agric. Handbk. 654. Washington, DC: USDA Forest Service: 124–132.
- McDonald PM, Minore D, Atzet T 1983. Southwestern Oregon–Northern California hardwoods. In: Burns RM, tech. comp. Silvicultural systems for the major forest types of the United States. Agric. Handbk. 445. Washington, DC: USDA Forest Service: 29–32.
- McMinn HE, Maino E. 1959. An illustrated manual of Pacific Coast trees. Berkeley: University of California Press. 490 p.
- Mirov NT, Kraebel CJ. 1939. Collecting and handling seeds of wild plants. For. Pub. 5. Washington, DC: USDA Forest Service, Civilian Conservation Corps. 5 p.

- Overholser JL. 1968. Oregon hardwood sawtimber: Rep. G-9. Corvallis: Oregon State University, Forest Products Laboratory. 52 p.
- Peattie DC. 1953. A natural history of western trees. Boston: Houghton-Mifflin. 751 p.
- Pelton J. 1962. Factors influencing survival and growth fo a seedling population of *Arbutus menziessii* in California. Madrono 16: 237–276.
- Roy DF. 1974. Arbutus menziesii Pursh, Pacific madrone. In: Schopmeyer CS, tech. coord. Seeds of woody plants in the United States. Agric. Handbk. 450. Washington, DC: USDA Forest Service: 226–227.
- Sawyer JO, Thomburgh DA, Griffin JR. 1977. Mixed evergreen forest. In: Barbour MG, Major J, eds. Terrestrial vegetation of California. New York: John Wiley and Sons: 359–381.
- Sudworth GB. 1908. Forest trees of the Pacific slope. Washington, DC: USDA Forest Service. 441 p.
- Tappeiner JC II, McDonald PM, Hughes TF. 1986. Survival of tanoak (Lithocarpus densiflorus) and Pacific madrone (Arbutus menziesii) seedlings in forests of southwestern Oregon. New Forests 1: 43–55.
- Thornburgh DA. 1994. Personal communication. Arcata, CA: Humboldt State University, Department of Forestry.
- Van Dersal WR. 1938. Native woody plants of the United states: their erosion-control and wildlife values. Misc. Pub. 303. Washington, DC: USDA. 362 n.

Ericaceae—Heath family

Arctostaphylos Adans.

manzanita

Susan E. Meyer

Dr. Meyer is a research ecologist at the USDA Forest Service's Rocky Mountain Station, Shrub Sciences Laboratory, Provo, Utah

Growth habit, occurrence, and uses. The shrub genus Arctostaphylos, or manzanita, comprises about 50 species, 90% of which are endemic to California and adjacent areas (Munz and Keck 1959). Three species—greenleaf manzanita, Mexican manzanita, and rosybract manzanita—are widely distributed in the southwestern United States and Mexico. One species—bearberry or kinnickinnick—is circumboreal in distribution (table 1). The manzanita habit varies from mat-forming (bearberry) to nearly arborescent (bigberry manzanita). About a quarter of the species have subterranean burls that generate new sprouts both after fire and throughout the long life of the plant (Keeley 1992; Wells 1969). The leaves of manzanitas are leathery, entire, and evergreen. They are major components of chaparral and are also common understory species in montane coniferous forest types, especially ponderosa (*Pinus ponderosa* Dougl. ex Laws.) and Jeffrey (P. jeffreyi Grev. & Balf.) pines. They are most

abundant in the fire-prone vegetation of regions with dry summers.

The manzanitas are moderately important as winter browse plants for wild ungulates but are less important for domestic livestock (Berg 1974). They are used principally after fire, when new shoots or seedlings are produced in abundance. The fruits are eaten by bears (*Ursus* spp.), grouse (*Dendragapus* spp.), and coyotes (*Canis latrans*) (Belcher 1985; Kauffmann and Martin 1991) and the seeds by various rodents (Keeley and Hays 1976). The sprouting species are particularly important for watershed protection after fire, and many species could be used in revegetation for erosion control. Manzanitas also have great potential for use as ornamentals. Their smooth red bark; interesting, twisted growth forms; and bright evergreen leaves make them attractive year-round. Bearberry has found wide


| Scientific name | Common name(s) | Habit | Habitat | Distribution |
|-----------------------------|---|-----------------------------------|---|--|
| A. canescens Eastw. | hoary manzanita | Shrubby, without burl | Ponderosa pine forest, chaparral | N California to Oregon |
| A. glandulosa Eastw. | Eastwood manzanita | Shrubby, with burl | Ponderosa pine forest, chaparral | California to Oregon |
| A. glauca Lindl. | bigberry manzanita | Shrubby or treelike, without burl | Chaparral, joshua tree woodland | S California to Baja California |
| A. patula Greene | greenleaf manzanita | Shrubby, with burl | Ponderosa pine forest | California to Oregon, Arizona, & Colorado |
| A. pungens Kunth | Mexican manzanita, pointleaf manzanita | Shrubby, without burl | Ponderosa pine forest, chaparral, pinyon-juniper woodland | S California, E to Utah & Texas & S into Mexico |
| A. pringlei Parry | rosybract manzanita, Pringle manzanita | Shrubby, without burl | Ponderosa pine forest, chaparral, mixed warm desert shrubland | S California, S to Baja California & E to Arizona & SW Utah |
| A. uva-ursi (L.) Spreng. | bearberry, kinnickinnick | Mat forming, without burl | Coniferous forest mostly at high elevation | Circumboreal, S to California, New Mexico, Illinois, & Georgia |

acceptance as a versatile groundcover (Dirr 1983) and has also been used medicinally (Belcher 1985).

Flowering and fruiting. Small urn-shaped white to pink perfect flowers appear on the plants from early winter through spring. The bud primordia are formed the previous year, and flowering and fruiting intensity is positively correlated with the previous year's precipitation (Keeley 1977). The flowers are pollinated by insects, principally bees and flies (Fulton and Carpenter 1979). Obligately seeding species (that is, those unable to sprout after fire) may have a higher investment in pollinator attraction than sprouting species, as evidenced as higher flower density and nectar production (Fulton and Carpenter 1979). They may also be more likely to be self-fertile and to have higher seed-set overall as measured by the incidence of inviable or unfilled seeds (Keeley and Zedler 1978). Many of the sprouting species are tetraploids, and Kelly and Parker (1991) report that lower seed set may be associated with polyploidy rather than the sprouting habit per se.

Fruits ripen about 2 months after full-flowering, generally from June to September, depending on elevation. The fruits are drupe-like, with a hard, bony endocarp enclosing multiple seeds, a mealy mesocarp, and a thin exocarp (figure 1). Each seed is borne in a nutlet-like section. Ripe fruits may persist on the plant for several months but eventually fall. They may be dispersed by birds or mammals, especially

Figure 1—Arctostaphylos, manzanita: A. glauca, bigberry manzanita bottom (**left**) and top (**right**) views of a drupe; A. glandulosa, Eastwood manzanita: drupe (**left**) and coalesced nutlets (**right**); A. patula, greenleaf manzanita, drupe (**left**) and partially coalesced nutlets plus 2 separated nutlets (**right**).

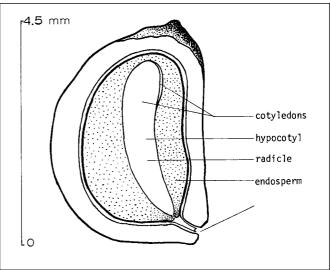


coyotes (*Canis latrans*) (Kauffman and Martin 1991). The nutlets themselves may be dispersed by scatter-hoarding rodents, but rodents most often consume the seeds *in situ* and thus act solely as seed predators (Keeley 1977).

The nutlets may break apart at maturity or remain variously fused. In some species (for example, bigberry manzanita) the nutlets are completely coalesced, whereas in most species, including Eastwood and greenleaf manzanitas, the stone breaks irregularly into 1- to several-seededsegments. The endocarp wall surrounding each seed is usually thick, hard, resinous, and impervious (figure 2). The wall has a channel (periole) at the basal or micropylar end. This channel is plugged with tissue that is not as hard as the endocarp itself. When the seed germinates, the radicle and hypocotyl are forced out through this periole (Berg 1974). The endocarp wall is thought to have a protective function, especially with regard to heat damage during fire. Seeds surrounded by very thick endocarps or contained within fused nutlets are apparently more likely to survive fire than those borne singly or with thinner endocarps (Keeley 1977). The testa itself is thin and membranous, and the well-developed straight or curved embryo is embedded in abundant endosperm (Berg 1974).

Seed collection, cleaning and storage. Good seed crops are produced on average every 2 to 3 years, usually the year following a year of high precipitation (Keeley 1977). The fruits range from pink or red to black when ripe, depending on species. They may be hand-stripped or picked up off the ground. Seed fill is often low, and considerable insect damage may be evident (Keeley and Hays 1976). Fill

Figure 2—Arctostaphylos uva-ursi, bearberry: longitudinal section through a nutlet.



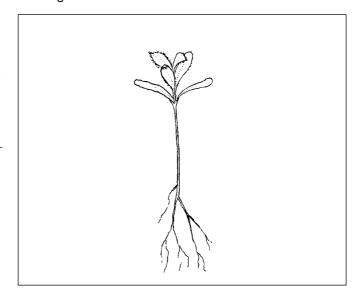
may be checked in the field by cutting the fruits transversely, preferably before the endocarp hardens (Berg 1974). Kelly and Parker (1991) reported a mean set (percentage of ovules forming seeds) of 62% for 14 California species, with a range from 50 to 80%.

To clean manzanita seeds, the fruits should be soaked in water, then macerated by hand or in a macerator to separate the pulp from the stones. The pulp may be removed by flotation, or the material may be dried, after which nutlets may be separated from the dried pulp using screens or a fanning mill (Berg 1974). Seedlots may be cleaned to high purity (Belcher 1985). Representative seed unit weights are given in table 2. Seed unit weights are highly variable even within a seedlot because a seed unit may be single or multiple-seeded, depending on the degree of coalescence of the nutlets.

Manzanita seeds form persistent seed banks and are apparently long-lived under field conditions (Kelly and Parker 1990). There is little information on longevity in warehouse storage, but it is probable that seedlots would maintain viability over periods of 10 years or more.

Germination and seed testing. In natural stands, new seedlings (figure 3) of most species of manzanita grow only after fire, and the seeds of these species are considered to be refractory, that is, germinating only in response to firerelated environmental cues (Keeley 1991, 1995). But unlike the refractory seeds of most chaparral shrubs, manzanita seeds apparently do not become germinable through heat shock (Kauffman and Martin 1991; Keeley 1987a). There is evidence that charate leached from incompletely burned wood can trigger germination in manzanita seeds, but the maximum percentages attained using recently collected seeds were not high (13% for Eastwood manzanita and 19% for greenleaf manzanita (Keeley 1987a, 1991). It is probable that, under field conditions, the seeds change in some way following dispersal (perhaps through dry after-ripening at

Figure 3—Arctostaphylos patula, greenleaf manzanita: seedling at I month.



the embryo level) that renders them more responsive to the charate stimulus. Parker and Kelly (1989) report that hoary manzanita seeds retrieved from the soil seedbank germinated readily in response to charate, whereas handharvested seeds less than 1 year old did not. In spite of the massive endocarp, manzanita nutlets are permeable to water, and the enclosed seeds are capable of imbibition without any pretreatment, at least in greenleaf manzanita (Meyer 1997). This explains how charate rather than heat shock could trigger germination. Presumably the charate stimulus enters the seed through the periole.

Even though manzanitas form persistent seedbanks, there is evidence that these seedbanks turn over fairly quickly, as there was no net gain in size of the seedbank in the absence of fire over 10 years for 2 chaparral species (bigberry and Eastwood manzanitas), even in the face of massive inputs (Keeley 1987b). Most of the seed loss appears to be due to rodent predation rather than germination or loss of

| | | Seed | Filled seeds | | |
|---------------|--------------|---------------|---------------|-----|--------|
| Species | Seed unit | /kg | /lb | (%) | Sample |
| A. glandulosa | I-2 seeded | 66,150–97,020 | 30,000–44,000 | _ | 2 |
| A. glandulosa | I-3 seeded | 55,125 | 25,000 | 58 | 2 |
| A. glauca | Entire stone | 990-1,760 | 450-800 | 83 | 5 |
| A. patula | Variable | 36,690-55,125 | 18,000-25,000 | _ | + |
| A. patula | I-seeded | 44,100 | 20,000 | 85 | I |
| A. uva-ursi | I-seeded | 59,535-90,405 | 27,000-41,000 | _ | 3+ |

viability (Keeley and Hays 1976). This suggests that the seeds available for seedling recruitment after fire probably belong mostly to recently produced cohorts.

Even though manzanita nutlets are water-permeable, most reports on germination describe the seeds as hardseeded, and the traditional pretreatment is sulfuric acid scarification for 3 to 15 hours (Belcher 1985; Berg 1974; Carlson and Sharp 1975; Emery 1988). Because the periole is much weaker than the endocarp wall, acid can enter there and damage the embryo long before the endocarp wall is stripped away, so care must be taken to remove the seeds before this damage occurs (Belcher 1985; Berg 1974). Coalesced nutlets generally require more time in acid than solitary nutlets, perhaps because the perioles, which are on the inner face of each nutlet, are better-protected when the nutlets are coalesced. Chaparral species such as bigberry and Eastwood manzanitas may be rendered immediately germinable by acid scarification, although reported percentages are low - 3 to 8% (Berg 1974). Populations of greenleaf manzanita required both acid scarification (2 to 4 hours) and subsequent chilling for 60 days (Berg 1974) and 90 days (Carlson and Sharp 1975). Final germination percentages were 20 to 50%. Bearberry has been reported to respond to warm plus cold stratification following a 3- to 6-hour acid treatment-60 to 120 days at 25 °C, followed by 60 to 90 days at 5 °C (Berg 1974). Final germination percentages ranged from 30 to 60%. Belcher (1985) reported that warm plus cold stratification of bearberry resulted in 40 to 60% germination without acid scarification, but that acid scarification for 3 hours could be substituted for warm stratification. In bearberry, even excised embryos were dormant prior to chilling (Giersbach 1937).

Emery (1988) reported that a fire treatment (burning 3 to 4 inches of pine straw or excelsior over the planted seeds)

in fall resulted in some emergence the following spring for many species of manzanitas, but the mechanism of dormancy loss under these conditions was not further explored. Charate could have been the stimulus responsible for this effect. It would be worth experimenting with charate as a germination stimulant in a nursery propagation setting.

Formal seed quality evaluation in manzanita is rendered difficult by the lack of reliable germination tests and by the thick endocarp. Tetrazolium staining requires excision of the seed from the endocarp by twisting it open along the suture or by cutting the nutlet off-center longitudinally, procedures difficult to carry out without damage (Belcher 1985). A seed unit may contain multiple seeds, only 1 of which has to be viable for the seed unit to be considered viable. For seedlots that have not been incorrectly handled (for example, stored at high moisture content) or stored for long periods, a cut test to determine fill is probably the best way to get a quick idea of total viability.

Field seeding and nursery practice. It will probably continue to be very difficult to obtain manzanita from direct seeding until there is a much better understanding of factors controlling release from dormancy. The absence of manzanita seedlings in unburned chaparral (Keeley 1992) coupled with the regular appearance of thousands of manzanita seedlings per hectare following fire, as reported by Keeley (1977), strongly suggests that a successful seeding prescription would include a seed pretreatment simulating fire-related germination cues. The sulfuric acid-stratification treatments described above and the fire treatment of Emery (1988) are currently the only published procedures for nursery seed propagation. The mazanitas are much more easily propagated from cuttings than from seeds, and in practice most nursery propagation is probably accomplished in this way (Berg 1974; Emery 1988).

References

Belcher E. 1985. Handbook on seeds of browse-shrubs and forbs. Tech. Pub. R8-8. Atlanta: USDA Forest Service, Southern Region. 246 p.

Berg AR. 1974. Arctostaphylos Adans., manzanita. In: Schopmeyer CS, tech. coord. Seeds of woody plants in the United States. Agric. Handbk. 450. Washington, DC: USDA Forest Service: 228–231.

Carlson JR, Sharp WC. 1975. Germination of high elevation manzanitas. Tree Planters' Notes 26(3): 10–11, 25.

Dirr MA. 1983. Manual of woody landscape plants: their identification, ornamental characteristics, culture, propagation, and uses. Champaign, IL: Stipes Publishing. 826 p.

Emery DE. 1988. Seed propagation of native California plants. Santa Barbara, CA: Santa Barbara Botanic Garden. 107 p.

Fulton RE, Carpenter FL. 1979. Pollination, reproduction, and fire in California *Arctostaphylos*. Oecologia 38: 147–157.

Giersbach J. 1937. Germination and seedling production of Arctostaphylos uva-ursi. Contributions to the Boyce Thompson Institute 9: 71–78.

Kauffman JB, Martin RE. 1991. Factors influencing scarification and germination of three montane Sierra Nevada shrubs. Northwest Science 65: 180–187.

Keeley JE. 1977. Seed production, seed populations in soil, and seedling production after fire for two congeneric pairs of sprouting and nonsprouting chaparral shrubs. Ecology 58: 820–829.

Keeley JE. 1987a. Role of fire in seed germination of woody taxa in California chaparral. Ecology 68: 434–443.

Keeley JE. 1987b. Ten years of change in seed banks of the chaparral shrubs Arctostaphylos glauca and A. glandulosa. American Midland Naturalist 117: 446–448.

Keeley JE. 1991. Seed germination and life history syndromes in the California chaparral. Botanical Review 57: 81–116.

Keeley J. 1992. Recruitment of seedlings and vegetative sprouts in unburned chaparral. Ecology 73: 1194–1208.

- Keeley JE. 1995. Seed germination patterns in fire-prone Mediterranean climate regions. In: Arroyo MTK, Zedler PH, Fox MD, eds. Ecology and biogeography of Mediterranean ecosystems in Chile, California, and Australia. New York: Springer-Verlag: 239–273.
- Keeley JE, Hays RL. 1976. Differential seed predation on two species of Arctostaphylos (Ericaceae). Oecologia 24:71–81. Keeley JE, Zedler PH. 1978. Reproduction of chaparral shrubs after fire: a
- Keeley JE, Zedler PH. 1978. Reproduction of chaparral shrubs after fire: a comparison of sprouting and seeding strategies. American Midland Naturalist 99: 142–161.
- Kelly VR, Parker VT. 1990. Seed bank survival and dynamics in sprouting and nonsprouting *Arctostaphylos* species. American Midland Naturalist 124: 114–123.
- Kelly VR, Parker VT. 1991. Percentage seed set, sprouting habit, and ploidy level in *Arctostaphylos* (Ericaceae). Madroño 38 (4): 227–232.
- Meyer SE. 1997. Personal observation. Provo, UT: ÙŚDA Forest Service, Rocky Mountain Research Station.
- Munz PA, Keck DD. 1959. A California flora. Berkeley: University of California Press. 1681 p.
 Parker VT, Kelly VR. 1989. Seed banks in California chaparral and other
- Parker VT, Kelly VR. 1989. Seed banks in California chaparral and other Mediterranean climate shrublands. In: Leck MA, Parker VT, Simpson RL, eds. Ecology of soil seed banks. San Diego: Academic Press: 231–253.
- Wells PV. 1969. The relation between mode of reproduction and extent of speciation in woody genera of the California chaparral. Evolution 23: 264–267

Rosaceae—Rose family

Aronia Medik chokeberry

John D. Gill, Franz L. Pogge, and Franklin T. Bonner

Dr. Gill and Mr. Pogge retired from the USDA Forest Service's Northeastern Forest Experiment Station; Dr. Bonner is a scientist emeritus at the USDA Forest Service's Southern Research Station, Mississippi State, Mississippi

Growth habit, occurrence, and uses. The chokeberries—genus Aronia—discussed here are 2 closely related species (red and black chokeberries) and 1 hybrid deciduous shrub (purple chokeberry) (table 1). Black chokeberry is small, only 0.5 to 1 m tall. Red chokeberry and purple chokeberry are medium sized, 3 to 4 m tall. Red and black chokeberries hybridize readily and may be difficult to distinguish. Red and purple chokeberries are practically identical ecologically (Van Dersal 1938), and the only satisfactory way to distinguish between them is by the color of their ripe fruit. Both have pubescence on younger branches, leaf stems, and lower leaf surfaces. In contrast, black chokeberry is smooth or has only a few scattered hairs on these parts (Gleason 1963). The combined ranges of these 3 include most of the eastern United States and southern parts of adjacent Canadian provinces (table 1). All are moderately tolerant of shading and prefer moist soils, which usually are acidic. The most likely habitats are bogs and swamps, low woods, clearings, and damp pine barrens. However, each


species will tolerate drier conditions, and black chokeberry is better adapted than the others to growth in drier thickets or clearings on bluffs or cliffs (Fernald 1950; Gleason 1963). All are valuable as food sources for wildlife in fall and winter (Hosely 1938). Their handsome foliage, flowers, and fruits also make them attractive as ornamentals, but none has been cultivated extensively. Red and black chokeberries were first cultivated about 270 years ago (Rehder 1940).

Flowering and fruiting. The white, bisexual flowers bloom for 2 to 3 months during March to July, the local flowering period depending on latitude and elevation. Fruit ripening dates are similarly dependent and range from August to November (table 2). Fruits drop from the plants shortly after ripening and may continue through the winter and spring. The fruits are rather dry, berrylike pomes (figure 1) containing 1 to 5 seeds (figure 2), some of which may be empty (aborted). Natural seed dispersal is chiefly by animals. Black chokeberry fruits shrivel soon after ripening,

| Scientific name & synonym(s) | Common name | Occurrence | Height (m) |
|--|---|---|-----------------|
| A. arbutifolia (L.) Pers. A. arbutifolia var. glabra Ell. Pyrus arbutifolia (L.) L. f. Sorbus arbutifolia (L.) Heynh. | red chokeberry | Nova Scotia to S Ontario & S to Florida & E Texas | I-4 |
| A. melanocarpa (Michx.) Ell. A. nigra (Willd.) Koehne Pyrus melanocarpa (Michx.) Willd. Pyrus melanocarpa (Michx.) Heynh. Sorbus melanocarpa (Michx.) Heynh. | black chokeberry, gueles noires | Newfoundland to Minnesota & S to Tennessee & South Carolina | 0.5–1 |
| A. x prunifolia (Marsh.) Rehd. (pro sp.) A. arbutifolia var. atropurpurea (Britt.) Seymour A. atropurpurea Britt.; A. floribunda (Lindl.) Spach Pyrus arbutifolia var. atropurpurea (Britt.) B.L. Robins. Pyrus floribunda Lindl. Sorbus arbutifolia var. atropurpurea (Britt.) Schneid. | purple chokeberry, hybrid chokeberry | Newfoundland to Ontario & S to Indiana & Virginia | I -4 |

| pecies | Location | Flowering | Fruit ripening |
|-----------------|---------------|-----------|----------------|
| A. arbutifolia | Texas | Mar-Apr | Oct–Nov |
| | West Virginia | Mar-May | Sept-Oct |
| | North | Apr–July | Sept-Nov |
| A. melanocarpa | South | Mar-June | Aug |
| | North | Apr–July | Aug-Oct |
| | West Virginia | June | Sept-Oct |
| A. x þrunifolia | _ | Apr-July | Aug-Oct |

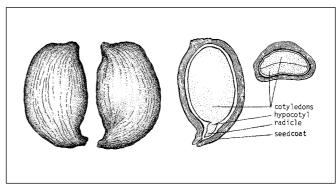
Figure I—Aronia arbutifolia, red chokeberry: leaf and cluster of fruits (pomes).



and most of them drop. Purple chokeberry fruits shrivel at the beginning of winter, whereas fruits of red chokeberry remain plump and bright into the winter. Red chokeberry may yield fruit first at 2 years of age (Spinner and Ostrum 1945) and produces good seedcrops almost every year. Black chokeberry yields a good crop about every second year (Gill and Pogge 1974).

Collection of fruits; extraction and storage of seeds. If loss to birds is a hazard, fruits should be handpicked as soon as they ripen. Otherwise, they should be picked within a month or so. The delay should be least with black chokeberries and can be longest with red chokeberry. Fruits of the latter species collected in January and cleaned and sown right away will germinate in 2 weeks (Dirr and Heuser 1987). Commercial seeds usually consist of the dried pomes or "dried berries" as usually listed in seed catalogs. There are about 16,220 dried pomes/kg (7,355/lb) of red choke berry (Swingle 1939). Although seed extraction and cleaning may be impractical on a large scale, small lots of seeds can

Figure 2—Aronia melanocarpa, black chokeberry: exterior views of seed, as well as longitudinal and transverse



be extracted by rubbing fresh fruits over screens and floating off the debris. If the fruits have dried, they can be soaked in water until the pulp is soft enough to come off (Mahlstede and Maber 1957). A kitchen blender can be useful for extracting seeds from small lots of several kinds of small berries and other soft fruits, including chokeberries (Morrow and others 1954; Munson 1986). Cleaned seeds per weight average about 564,480/kg (256,000/lb) for red chokeberry and 608,580/kg (276,000/lb) for black chokeberry (Gill and Pogge 1974; Swingle 1939). No data were found on longevity of seeds, but drying before storage is recommended (Chadwick 1935), so they are undoubtedly orthodox in storage behavior.

Pregermination treatments and germination tests.

Chokeberry seeds have an internal dormancy that can be overcome by stratification in a moist medium at temperatures of 1 to 5 °C. A higher stratification temperature 10 °C also was effective on seeds of purple chokeberry (Crocker and Barton 1931). Optimum duration of stratification may be 60 to 120 days and varies with the species (table 3).

| Species | Cold strati- | Germination test conditions | | | Germinative capacity | |
|-----------------|--------------------------|-----------------------------|-------|------|----------------------|---------|
| | ication period (days) | Temp (°C) | | | Amount | |
| | | Day | Night | Days | (%) | Samples |
| A. arbutifolia | 90 | 20 | 20 | 30 | 94 | 4 |
| A. melanocarpa | 90–120 | 30 | 20 | 30 | 22 | 4 |
| A. x prunifolia | 60 | 20 | 20 | 30 | 96 | 2 |

There are no official test prescriptions for chokeberries, but tests of stratified seeds can be done on paper or in soil, sand, or peat for 28 days, at diurnally alternating temperatures of 30 (day) and 20 °C (night) or at a constant 20 °C. Gemination starts after about 8 days and may be virtually complete in 20 to 30 days (Crocker and Barton 1931). Germination of seeds stratified as recommended here was mostly in the 90 to 100% range (table 3). Germination of unstratified seed was quite low, 0 to 15%, in tests that extended into a second year (Adams 1927). Germination is epigeal.

Nursery practice. In some nurseries, the dried fruits are soaked in water for a few days and mashed and then the whole mass is stratified until spring. Limiting the stratification period to 60 days for purple, 90 days for red, and 120

days for black chokeberry may increase germination in the nursery. Fall planting is done by some growers (Dirr and Heuser 1987). The recommended sowing depth is about 10 mm ($^{1}/_{3}$ in) (Sheat 1948). Germination mostly takes place within a few days after sowing. As a rule of thumb, 0.45 kg (1 lb) of cleaned seed may yield about 10,000 usable plants (Van Dersal 1938). Outplanting may be done with 2-year-old seedlings (Sheat 1948).

Vegetative propagation is possible with red chokeberry (and perhaps the others). Softwood cuttings taken in July and treated with 4,000 ppm of indole-butyric acid solution root very well. Cuttings taken in December or January will root also (Dirr and Heuser 1987). Irrigation of the mother plant a few days before the cuttings are taken will help rooting (Dehgan and others 1989).

References

- Adams J. 1927. The germination of the seeds of some plants with fleshy fruits. American Botanist 15(8): 415–428.
- Ammons N. 1975. Shrubs of West Virginia. Grantsville, WV: Seneca Books. 127 p.
- Chadwick LC. 1935. Practices in propagation by seeds: stratification treatment for many species of woody plants described in fourth article of series. American Nurseryman 62(12): 3–9.
- Crocker W, Barton LV. 1931. After-ripening and storage of certain roseaceous seeds. Contributions of the Boyce Thompson Institute 3: 385–404.
- Dehgan B, Gooch M, Almira F, Kane M. 1989. Vegetative propagation of Florida native plants: 3. Shrubs. Proceedings of the Florida State Horticultural Society 102: 254–266 [Seed Abstracts 1991; 14(4): 1155].
- Dirr MA, Heuser CW Jr. 1987. The reference manual of woody plant propagation: from seeds to tissue culture. Athens, GA: Varsity Press. 239 p.
- Fernald ML. 1950. Gray's manual of botany. 8th ed. New York: American Book Co. 1632 p.
- Gill JD, Pogge FL. 1974. Aronia Medik, chokeberry. In: Schopmeyer CS, tech. coord. Seeds of woody plants in the United States. Agric. Handbk. 450. Washington, DC: USDA Forest Service: 232–234.
- Gleason HA. 1963. The new Britton and Brown illustrated flora of the Northeastern United States and adjacent Canada. 3 vol. New York: Hafner Publishing.

- Hosely NW. 1938. Woody plants used by wildlife in the northeastern United States [PhD thesis]. Ann Arbor: University of Michigan. 409 p. McDonald EE. 1960. Fruiting trees. Texas Game and Fish 18 (5): 9. Mahlstede JP, Maber ES. 1957. Plant propagation. New York: John Wiley and Sons. 413 p.
- Morrow EB, Darrow GM, Scott DH. 1954. A quick method of cleaning berry seed for breeders. American Society of Horticultural Science Proceeddings 63: 265.
- Munson RH. 1986. Extracting seeds from fleshy fruits. Plant Propagator 32(2): 14–15.
- Rehder A. 1940. Manual of cultivated trees and shrubs. 2nd ed. New York: Macmillan. 996 p.
- Sheat WG. 1948. Propagation of trees, shrubs and conifers. London: MacMillan. 479 p.
- Spinner GP, Ostrum GF.1945. First fruiting of woody food plants in Connecticut. Journal of Wildlife Management 9(1):79.
- Swingle CF, comp. 1939. Seed propagation of trees, shrubs and forbs for conservation planting. SCS-TP-27. Washington, DC: USDA Soil Conservation. Service. 187 p.
- Van Dersal WR. 1938. Native woody plants of the United States: their erosion-control and wildlife values. Misc. Pub. 303. Washington, DC: USDA. 362 p.

Asteraceae—Aster family

Artemisia L. sagebrush

Susan E. Meyer

Dr. Meyer is a research ecologist at the USDA Forest Service's Rocky Mountain Research Station, Shrub Sciences Laboratory, Provo, Utah

Growth habit, occurrence, and use. Sagebrush—

Artemisia L.—species are probably the most common shrubs in western North America. Big sagebrush alone occupies an estimated 60 million ha as a landscape dominant or codominant in the semiarid interior, and related species of the subgenus Tridentatae are estimated to occupy an additional 50 million ha (Beetle 1960; McArthur and Stevens in press). Sagebrush-dominated vegetation occurs mostly under semiarid climatic regimes characterized by cold winters and predominantly winter precipitation. The genus is circumboreal in distribution and consists of about 400 species of mostly evergreen shrubs, subshrubs, and herbaceous perennials.

The 20 or so shrubby sagebrush species in the United States differ widely in their growth form, ecology, distribution, and abundance (table 1). Big, black, silver, and low sagebrushes are widely distributed, polymorphic species of relatively broad ecological amplitude, whereas most of the remaining species are either more geographically restricted or more specialized in their habitat requirements. The subshrub fringed sagebrush, common and widespread in both the Old and New Worlds, may be the most widely distributed sagebrush taxon. Sand sagebrush is an important species on sandy soils on the Great Plains and in the Southwest, whereas the summer-deciduous subshrub budsage is the principal sagebrush species of salt desert shrub vegetation in the Great Basin.

Because of their status as regional dominants, sagebrush species—especially those of the subgenus *Tridentatae*— have been the object of a great deal of study (McArthur and Welch 1986). Many have long been regarded as undesirable plants by the ranching industry because of their perceived low palatability to livestock and propensity for increase under conditions of abusive grazing. However, they provide a principal source of browse on winter ranges for both wild and domestic ungulates, and undoubtedly are central to the habitat requirements of many other wildlife species.

Most sagebrush species rely on seeds for regeneration and have neither the ability to resprout following burning with notable exceptions (McArthur and others 2004)—nor a long-lived soil seedbank (Young and Evans 1975, 1989; Meyer 1990). Invasion by exotic annual grasses and the associated increase in fire frequency has resulted in loss of big sagebrush over vast acreages of its former area of dominance (Billings 1990; D'Antonio and Vitousek 1992). This loss has led to a realization of the importance of the shrub overstory for maintaining the integrity of the ecosystem and also to a renewed interest in seed propagation of sagebrush species (Meyer 1994). Sagebrush has been seeded as part of big-game winter-range rehabilitation and mined-land reclamation efforts for over 30 years, so there is a considerable fount of knowledge to draw upon (Plummer and others 1968).


Subspecies and ecotypes. The more complex sagebrush species are made up of series of subspecies that are morphologically and ecologically distinct. In addition, many sagebrush taxa have been shown through common garden studies to be made up of numerous ecotypes that result from adaptation to local conditions through the process of natural selection (McArthur and others 1979). Such site-specific adaptation may be reflected in traits such as frost or drought hardiness, growth rate, competitive ability, flowering time, and seed germination regulation (McArthur and Welch 1982; Meyer and Monsen 1990). This means that the use of seed from locally adapted or at least habitat-matched populations is important to successful long-term restoration of these species.

An alternative to using adaptedness as the principal criterion for ecotype selection has been to identify native germplasms with desirable traits such as high winter-forage-quality for wild ungulates (for example, Welch and others 1986). Their use is recommended in artificial seedings with specific management objectives on sites that fall within their range of adaptation.

| Table I —Artemisia, sageb | rush: distribution and ecolo | gy of principal shrubby sp | ecies in the United States |
|---|--|---|---|
| Scentific name | Common names(s) | Distribution | Habitat |
| SUBGENUS TRIDENTATAE | | | |
| A. arbuscula Nutt. | low sagebrush | Widely distributed, mostly intermountain | Shallow, rocky soils in mtns |
| A. bigelovii Gray | Bigelow sagebrush, rimrock sagebrush | SW deserts | Shallow rocky soils at middle to low elevations bottoms or |
| A. cana Pursh | silver sagebrush | NW Great Plains, N intermountain region & N Sierras | Deep sandy soils in valley snow catchment basins in mtns |
| A. nova A. Nels. | black sagebrush | Widely distributed, mostly intermountain | Shallow soils over bedrock at middle to low elevations region |
| A. pygmaea Gray | pygmy sagebrush | Utah & adjacent parts of Nevada & Colorado | Fine-textured calcareous soils at low elevations |
| A. rigida (Nutt.) Gray | stiff sagebrush, scabland sagebrush | Columbia Plateau, E Washington & Oregon | Shallow rocky soils over basalt at low elevations |
| A. tridentata Nutt. | big sagebrush | Widely distributed, W North America | Wide ecological amplitude |
| A.t. ssp. tridentata Nutt. | basin big sagebrush | See species | Mostly on deep well-drained soils of valley bottoms |
| A.t. ssp. vaseyana (Rydb.) Beetle | mountain big sagebrush, Vasey sagebrush | See species | Mostly on coarse soils at middle to high elevations benchlands |
| A.t. ssp. wyomingensis Beetle & Young | Wyoming big sagebrush | See species | On coarse to fine soils of at middle to low elevation |
| A. tripartita Rydb. | threetip sagebrush | Columbia Plateau E into Wyoming | Deep to shallow mostly volcanic soils at low elevations |
| OTHER SUBGENERA | | , , | |
| A. filifolia Torr. | sand sagebrush, old man sagebrush | W Great Plains & SW deserts | Sandy soils at low to middle elevations |
| A. frigida Willd. | fringed sagebrush | W North America to central Asia | Very wide ecological amplitude |
| A. spinescens D.C. Eat. Picrothamnus desertorum Nutt. | budsage | Widely distributed, mostly N intermountain region | Semiarid bottoms, benches, & foothills, salt desert shrublands |

Flowering and fruiting. Most North American sagebrush species flower in late summer or autumn and ripen fruit from September through December. Seeds of high-elevation populations generally ripen earlier than those of lowelevation populations. Budsage, which flowers in March or April and sets seed in May or June before entering summer dormancy, is a major exception. The tiny yellowish or brownish flowers are wind-pollinated and are borne in groups of about 2 to 70 (depending on species) in small heads enclosed in overlapping bracts with thin, dry margins. The numerous heads are arranged in spikelike or open panicles that occur terminally on the branches of currentseason growth. Each fertile floret within a head may develop into a small, 1-seeded fruit (achene) that lacks any special appendages for dispersal (figure 1). The pericarp of the achene is papery and membranous, whereas the seedcoat of the enclosed seed is firmer and somewhat shiny. The endosperm is reduced to a membrane fused to the inner wall of the seedcoat, whereas the embryo is well-developed and fills the interior of the seed. Mucilaginous nerves on

Figure I—Artemisia, sagebrush: achenes (cleaned seeds) of A. arbuscula, low sagebrush (**top**); A. nova, black sagebrush (**middle**); and A. tridentata, big sagebrush (**bottom**).



the exterior of the pericarp may aid in adhesion to the soil surface during radicle penetration (Walton and others 1986). The hypocotyl hairs that develop as a first manifestation of germination have been shown to have a similar function (Young and Martens 1991).

The fruits fall or are shaken from the plant by wind within a few weeks of maturation. The potential yearly seed production of a single plant of big sagebrush is prodigious, on the order of hundreds of thousands of seeds (Welch and others 1990). However, many factors operate to restrict seed production in wildland stands, including excessive browsing (Fairchild 1991; Wagstaff and Welch 1991), intraspecific competition (Fairchild 1991; Young and others 1989), insect and disease attack (Welch and Nelson 1995), and cycles of dry years (Young and others 1989). Sagebrush in field cultivation for seed production yields harvestable crops within 2 years of establishment and generally produces high yields yearly (Welch and others 1990). Wildland stands vary in the consistency and quality of their seedcrops, depending on the factors listed above and also on the taxon under consideration and on site quality factors. An alternative to field cultivation for needed ecotypes that produce minimal numbers of seeds in the wild is management of wildland stands through thinning or protection from browsing to maximize seed production.

Seed collection, cleaning, and storage. Sagebrush seeds (actually, the 1-seeded achenes) are collected by beating or stripping them into shoulder hoppers, baskets, or bags. They are much more easily harvested by beating when dry than wet. Usually there is considerable among-bush variation in ripening date within a population. Harvesting too late may result in a high proportion of half-filled and aborted fruits.

Purity on a dry-weight basis before cleaning is often 10% or less. Passage through a barley de-bearder serves to break up the inflorescences to release the seeds; hammermilling is less desirable, as it tends to make the material ball-up and may damage the seeds (McArthur and others 2004). Screening and fanning can then be used to remove sticks and other debris, resulting in lot purities of 50% or more. This cleaning procedure may strip many of the seeds of their membranous pericarps, but this has no effect on viability or storage life, although it may reduce seed dormancy or light requirement somewhat (Meyer and others 1990; Welch 1995). Sagebrush seeds are not easily damaged in cleaning equipment because of their small size (Welch 1995). Advantages to cleaning to relatively high purities include improved accuracy in quality evaluation; reduced shipping, handling, and storage costs; better regulation of

moisture content during storage; and better metered flow through seeding devices (Welch 1995). On the other hand, sagebrush seeds are so small that lots at high purity must be diluted with a carrier in order to achieve realistic seeding rates. Seed size varies substantially among species and also among populations within species (table 2). Seeding rates should take seed size and therefore seed number per unit weight into account.

Sagebrush seeds are not long-lived in warehouse storage. Seedlots commonly hold full viability for 2 or 3 years (Stevens and others 1981). Seedlots of initial low quality lose viability more quickly than high-quality lots. Careful attention to moisture content (6 to 8% is optimal) and storage at relatively low temperatures (<10 °C) can extend storage life to 5 years and possibly longer. Because of late ripening dates, almost all sagebrush seed is held at least 1 year (until the following autumn) before planting.

Germination. We have good information on seed germination patterns for only a few species of sagebrush, but evidence indicates that this information may be broadly applicable to other species (Meyer and Monsen 1991, 1992; Meyer and others 1990). Variation in germination response is generally related to climatic variation at collection sitse rather than to specific or subspecific identity. Timing mechanisms are keyed to a pattern of winter or early spring germination and early spring emergence for all species examined so far. Sagebrush seeds are characterized by relatively low levels of dormancy at dispersal but may be more or less strongly light-requiring or slow to germinate. Both dormancy and light requirement are removed through moist chilling (stratification), so that most seeds become germinable during winter. After-ripening in storage also tends to reduce dormancy or light requirement. In the studies of big sagebrush germination ecophysiology cited above, patterns of variation in dormancy, light requirement, and germination rate were shown to be linked to collection site habitat. Seeds of populations from montane habitats with long, snowy winters tend to be dormant, light-requiring, or slow to germinate at autumn temperatures. These traits protect them from autumn germination, a risk for seeds dispersed in early autumn into relatively mesic environments. Seeds of populations from habitats with short, mild winters and hot, dry springs are dispersed later. They tend to be nondormant, not light-requiring, and quick to germinate, which facilitates germination during winter, when conditions are most favorable on warm desert fringe sites.

Germination under winter snowcover conditions is also keyed to habitat. Seeds of montane populations may take 20 weeks or more to germinate under conditions simulating snowcover in the field, whereas those of warm desert fringe populations may do so in as little as 1 week. Seeds of montane populations can also sense and respond with increased germination rates to the shift from dark to light in the cold that results from thinning snow cover in the early spring. These habitat-correlated patterns apparently hold for black, silver, and low sagebrushes as well as for big sagebrush, based on preliminary data (table 3). Germination under snowcover seems to be a common pattern for sagebrush, ensuring emergence in very early spring just as the snow is melting (Meyer 1990; Meyer and Monsen 1990; Monsen and Meyer 1990).

Most big sagebrush seeds germinate during the winter and spring following the autumn of their production. They have no apparent mechanisms for seed bank carryover from year to year, and studies on *in situ* seed banks have failed to detect any substantial carryover (Young and Evans 1975, 1989). The tiny fraction of seeds that sometimes carries over (Hassan and West 1986) is probably made up of buried seeds whose light requirement has not yet been overcome because of inadequate chilling (Meyer and others 1990).

The observation that sagebrush seeds germinate over a broad range of temperatures (see for example, Bai and Romo 1994; McDonough and Harniss 1974; Weldon and

| Table 2— Artemisia, sagel | brush: seed data (pi | ure live seeds) | | |
|---------------------------|----------------------|-----------------|------------------------|--------------|
| | | Cleaned seed | s (million)/weight | |
| | M | ean | Ra | inge |
| Species | /kg | /lb | /kg | /lb |
| A. arbuscula | 1.81 | 0.82 | 1.13–2.15 | 0.15–0.98 |
| A. bigelovii | 5.54 | 2.52 | _ | _ |
| A. cana | 2.87 | 1.30 | 1.81 –4 .90 | 0.82-2.23 |
| A. nova | 2.03 | 0.92 | 2.00-2.12 | 0.91–0.96 |
| A. þygmaea | 1.04 | 0.47 | _ | _ |
| A. rigida | 1.10 | 0.50 | _ | _ |
| A. tridentata | | | | |
| spp. tridentata | 5.26* | 2.38* | 4.25-5.67* | 1.93-2.58* |
| spp. vaseyana | 4.30 | 1.95 | 4.23-4.36 | 1.92-1.98 |
| spp. wyomingensis | 4.72 | 2.14 | 4.00-5.42 | 1.82-2.46 |
| A. tripartita | 4.87 | 2.21 | _ | _ |
| A. filifolia | 3.20 | 1.45 | _ | _ |
| A. frigida | 10.0 | 4.55 | _ | _ |
| A. spinescens | 3.06 | 1.39 | 2.25-3.70 | 1.02-1.68 |

Sources: Belcher (1985), Deitschman (1974), McArthur and others 2004, Meyer (1990).

Subspecies not distinguished.

| Table 3—Artemisia, sagebrush: germination data | | | | | | | | |
|--|------------|--------------|---------------|----------|------|-----------------------------|--------|--|
| | Germinatio | on percentag | ge* on day 14 | at 15 °C | | Days to 50% | | |
| | Mean | | Rai | Range | | germination at I °C (light) | | |
| Species | Light | Dark | Light | Dark | Mean | Range | Lots # | |
| A. arbuscula | 100 | _ | _ | _ | 38.2 | 38 | I | |
| A. bigelovii | 100 | _ | _ | _ | _ | _ | 1 | |
| A. cana, | 100 | 81.5 | 100 | 75–88 | 56.0 | 54–58 | 2 | |
| A. nova | 92.3 | 21.2 | 75–100 | 3–57 | 47.6 | 17–80 | 5 | |
| A. tridentata | | | | | | | | |
| ssp. tridentata | 94.6 | 18.6 | 84-100 | 0-46 | 54.0 | 27–95 | 5 | |
| ssp. vaseyatia | 85 | 12.2 | 64–94 | 0–24 | 49.2 | 16–98 | 5 | |
| ssp. wyomingensis | 98.4 | 13.4 | 94–100 | 2-46 | 55.2 | 18–98 | 5 | |
| A. filifolia | 100 | _ | _ | _ | _ | _ | 1 | |
| A. spinescens | 92.7 | 72.6 | 87–98 | 52–93 | 45.5 | 38–53 | 2 | |

Sources: All data from Meyer (1990) except for A. tridentata lots stored 4 months (Meyer and others 1990).

Expressed as percentage of viable seeds.

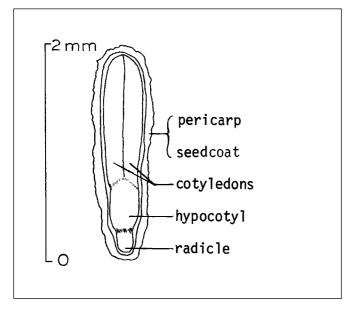
others 1959; Wilson 1982) probably stems from the fact that sagebrush seeds have no need for protection from germination at summer temperature, as they almost never encounter summer regimes. Budsage, a species with seeds that ripen in early summer but do not germinate until the following early spring, shows strong germination suppression at summer temperatures (Meyer and Kitchen 1997).

Germination testing for sagebrush species is a relatively straightforward process. We recommend a 21-day test at 15 or 20 °C with light as the standard for big sagebrush and black sagebrush, with a 2-week chill (stratification) for more dormant lots (AOSA 1993; Meyer and others 1988a, 1988b). Because many dormant sagebrush seeds will not germinate in response to a short chilling, the viability of ungerminated seeds should be evaluated with tetrazolium.

Tetrazolium staining also represents an alternative to the germination test for evaluating the viability of sagebrush seeds. The fruits are pierced with a needle through the center of the cotyledon region of the embryo (figure 2) and immersed in buffered 1% tetrazolium chloride solution for 6 hours at 25 °C. The pericarp and seedcoat are then slit with a needle at the cotyledon end, and the embryos are squeezed out. Embryos stained a uniform bright red may be classed as viable.

The principal source of inconsistent results in sagebrush seed testing comes from decisions made during the purity evaluation. The inclusion of non-viable half-filled and aborted fruits in the pure seed fraction has little effect on the value for percentage purity but can affect the viability per-

Figure 2—Artemisia nova, black sagebrush: longitudinal section through an achene.



centage considerably. In research, we routinely exclude such fruits and only occasionally encounter recently collected or properly stored lots whose viability is less than 90%. The seed analyst has a more difficult problem and we hope that the advent of better cleaning procedures for sagebrush seeds will help to make these difficulties unnecessary.

Nursery and field practice. Many species of sagebrush have been successfully grown both as container and as bareroot stock (Long 1986; McArthur and others 2004; Welch and others 1986). In addition, the practice of transplanting wildlings has been particularly successful with sagebrush (McArthur and others 2004). Planting is best carried out in early spring, when moisture conditions are favorable. Container stock requires careful hardening (Long 1986).

Sagebrush species are among the few native shrubs that can be reliably established by direct seeding. Seedling recruitment is regularly observed on small-scale disturbances in wildland stands where competition from adult plants and from weedy understory species is not too severe. Artificial seeding should mimic natural processes of dispersal. Seeding in late fall or onto snow in winter is most successful; spring-seeding is not recommended. Seeding rates that result in an average of 50 to 100 seeds/m² (5 to 9/ft²) usually result in adequate stands. This corresponds to a rate of 0.1 to 0.2 kg/ha (1.5 to 3 oz/ac) on a pure live seed (PLS) basis for a lot that averages 4 million seeds/kg (113,400/oz). The seeds should be planted at or near the surface of a firm but not compacted seedbed. Because of their small size, drilling or broadcasting seeds into a loose, sloughing seedbed may bury them too deeply for successful emergence (Jacobsen and Welch 1987; Monsen and Meyer 1990).

Sagebrush plants are generally quite long-lived, and successful recruitment from seeds every year is not necessary for perpetuation of the stand. On drier sites, winter snowfall may be inadequate for successful emergence and establishment in a typical year, especially on the bare, windswept surfaces of artificial seedings. Small-scale use of snowfencing has been shown to enhance sagebrush stand establishment under such marginal conditions (Monsen and others 1992). Once nuclear stands are established, the shrubs themselves may act as both seed sources and living snow entrapment structures. It is common to see newly establishing seedlings spread out on the leeward side of an adult plant, where drifting snow accumulates.

Sagebrush species have been successfully seeded onto drastic disturbance sites such as mine- waste rock dumps, but adding topsoil (even minimally) often greatly enhances

success, perhaps through re-inoculation with essential symbionts such as mycorrhizae (Monsen and Richardson 1984). Fertilization per se usually favors herbaceous competitors over the shrub seedlings and is not generally recommended.

Reports on seedling competitiveness in sagebrush are somewhat contradictory. In the era of sagebrush control on rangelands, managers often remarked on the ability of sagebrush to reestablish in perennial forage grass plantings (Pechanec and others 1944). Follow-up moisture in the summer appears to facilitate shrub seedling survival in competition with perennial grasses. Success in mixed seedings may be enhanced by separating the seeds spatially, for example,

in separate drop boxes on the seeding implement, or by interseeding into scalps (McArthur and others 2004).

Sagebrush seedings in the presence of strong exotic annual grass competition have almost universally been failures (Monsen 1995). It may be that, in order to restore big sagebrush—bunchgrass communities on many sites now dominated by exotic annuals like cheatgrass (*Bromus tectorum* L.) and medusahead (*Taeniatherum caput-medusae* (L.) Nevski), seeding and establishment of the native perennial understory is a necessary prerequisite to successful establishment of sagebrush. More-expensive weed-control measures are often not an option on the large acreages involved.

References

- AOSA [Association of Official Seed Analysts]. 1993. Rules for testing seeds. Journal of Seed Technology 16(3): 1–113.
- Bai Y, Romo JT. 1994. Germination of previously-buried seeds of fringed sage (Artemisia frigida). Weed Science 42: 390–397.
- Beetle AA. 1960. A study of sagebrush: the section Tridentatae of *Artemisia*. Wyoming Agriculture State Bulletin 368: 1–83.
- Belcher E. 1985. Handbook on seeds of browse-shrubs and forbs. Tech. Pub. R8-8. Atlanta: USDA Forest Service, Southern Region. 246 p.
- Billings WD. 1990. Bromus tectorum, a biotic cause of ecosystem impoverishment in the Great Basin. In: Woodell GM, ed.The Earth in transition: patterns and processes of biological impoverishment. Cambridge, UK: Cambridge University Press: 301–322.
- D'Antonio CM, Vitousek PM. 1992. Biological invasions by exotic grasses, grass-fire cycle, and global change. Annual Review of Ecology and Systematics 23: 63–88.
- Deitschman GH. 1974. Artemisia, sagebrush. In: Schopmeyer CS, tech coord. Seeds of woody plants in the United States. Agric. Handbk. 450. Washington, DC: USDA Forest Service: 235–237.
- Fairchild JA. 1991. Plant community and shrub vigor responses to one-way and two-way chaining of decadent big sagebrush on a critical mule deer winter range in east central Utah [PhD dissertation]. Provo, UT: Brigham Young University.
- Hassan MA, West NE. 1986. Dynamics of soil seed pools in burned and unburned sagebrush semi-deserts. Ecology 67: 269–272.
- Jacobsen TLC, Welch BL. 1987. Planting depth of 'Hobble Creek' mountain big sagebrush. Great Basin Naturalist 47: 497–499.
- Long LE. 1986. Container nursery production of Artemisia and Chrysothamnus species. In: McArthur ED, Welch BL, comps. Proceedings, Symposium on the Biology of Artemisia and Chrysothamnus. 1984 July 9–13; Provo, UT. Gen. Tech. Rep. INT-200. Ogden, UT: USDA Forest Service, Intermountain Forest and Range Experiment Station: 395–396.
- McArthur ED, Welch BL, eds. 1986. Proceedings, Symposium on the Biology of *Artemisia* and *Chrysothamnus*. 1984 July 9–13; Provo, UT. Gen. Tech. Rep. INT-200. Ogden, UT: USDA Forest Service, Intermountain Forest and Range Experiment Station. 398 p.
- McArthur ED, Blauer AC, Plummer AP, Stevens R. 1979. Characteristics and hybridization of important Intermountain shrubs: 3. Sunflower family. Res. Pap. INT-220. Ogden, UT: USDA Forest Service, Intermountain Forest and Range Experiment Station. 82 p.
- McArthur ED, Stevens R, Shaw NL. 2004. Composite shrubs. In: Monsen SB, Stevens R, eds. Restoring western ranges and wildlands. Ogden, UT: USDA Forest Service Rocky Mountain Research Station.
- McDonough WT, Harniss RO. 1974. Effects of temperature on germination in three subspecies of big sagebrush. Journal of Range Management 27: 204–205.
- Meyer SE. 1990. Unpublished data. Provo, UT: USDA Forest Service, Rocky Mountain Research Station.
- Meyer SE. 1990. Seed source differences in germination under snowpack in northern Utah. In: Munkshower F, ed. Fifth Billings Symposium on Disturbed Land Reclamation. Volume 1. 1990 March 25–30; Billings, MT. Pub. 9003. Bozeman: Montana State University Reclamation Research Unit: 184–191.
- Meyer SE. 1994. Germination and establishment ecology of big sagebrush:

- implications for community restoration. In: Monsen SB, Kitchen SG, eds. Proceedings, Ecology and Management of Annual Rangelands. 1992 May 18–22; Boise, ID. Gen. Tech. Rep. INT-313. USDA Forest Service, Intermountain Research Station: 244–251.
- Meyer SE, Kitchen SG. 1997. Unpublished data. Provo, UT: USDA Forest Service, Rocky Mountain Research Station.
- Meyer SE, Monsen SB. 1990. Seed-source differences in initial establishment for big sagebrush and rubber rabbitbrush. In: McArthur ED, Romney EM, Smith SD, Tueller PT, eds. Symposium, Cheatgrass Invasion, Shrub Die-off and Other Aspects of Shrub Biology and Management. 1989 April 5–7; Las Vegas. Gen. Tech. Rep. INT-276. Ogden, UT: USDA Forest Service, Intermountain Research Station: 200–208.
- Meyer SE, Monsen SB. 1991. Habitat-correlated variation in mountain big sagebrush (*Artemisia tridentata* ssp. *vaseyana*: Asteraceae) seed germination patterns. Ecology 72: 739–742.
- Meyer SE, Monsen SB. 1992. Big sagebrush germination patterns: subspecies and population differences. Journal of Range Management 45: 87–93.
- Meyer SE, Kitchen SG, Wilson GR, Stevens R. 1988a. Proposed rule for Artemisia nova. Association of Official Seed Analysts Newsletter 62(1): 16–17.
- Meyer SE, Kitchen SG, Wilson GR, Stevens R. 1988b. Proposed rule for Artemisia tridentata. Association of Official Seed Analysts Newsletter 62(1): 17–18.
- Meyer SE, Monsen SB, McArthur ED. 1990. Germination response of *Artemisia tridentata* to light and chill: patterns of between-population variation. Botanical Gazette 152: 176–183.
- Monsen SB. 1995. Personal communication. Provo, Utah: USDA Forest Service Rocky Mountain Research Station.
- Monsen SB, Meyer SE. 1990. Seeding equipment effects on establishment of big sagebrush on mine disturbances. In: Munkshower F, ed. Fifth Billings Symposium on Disturbed Land Rehabilitation. Volume 1, Hardrock waste, analytical, and revegetation. 1990 March 25–30; Billings, MT. Pub. 9003. Bozeman: Montana State University, Reclamation Research Unit: 192–199.
- Monsen SB, Richardson BL. 1984. Seeding shrubs and herbs on a semiarid minesite with and without topsoil. In: Tiedemann AR, McArthur ED, Stutz HC, Stevens R, Johnson KL, eds. Proceedings, Symposium on the Biology of *Atriplex* and Related Chenopods. 1983 May 2–6; Provo, UT. Gen. Tech. Rep. INT-172. Ogden, UT: USDA Forest Service, Intermountain Research Station: 298–305.
- Monsen SB, Meyer SE, Carlson SL. 1992. Sagebrush establishment enhanced by snowfencing. In: Rangeland Technology and Equipment Council, USDA Forest Service Technology and Development Program 2200-Range: 1992 Annual Report: 6-8.
- Pechanec JF, Plummer AP, Robertson JH, Hull AC. 1944. Eradication of big sagebrush (*Artemisia tridentata*). Res. Pap. 10. Ogden, UT: USDA Forest Service, Intermountain Forest and Range Experiment Station. 23 p. Plummer AP, Christensen DR, Monsen SB. 1968. Restoring big game range
- Plummer AP, Christensen DR, Monsen SB. 1968. Restoring big game range in Utah. Pub. 68-3. Salt Lake City: Utah Division of Fish and Game
- Stevens R, Jorgensen KR, Davis JN. 1981. Viability of seed from thirty-two shrub and forb species through fifteen years of warehouse storage. Great Basin Naturalist 41: 274–277.

- Wagstaff FJ, Welch BL. 1991. Seedstalk production of mountain big sagebrush enhanced through short-term protection from heavy browsing. Journal of Range Management 44: 72-74.
- Walton TP, White RS, Wambolt CL. 1986. Artemisia reproductive strategies: a review with emphasis on plains silver sagebrush. In: McArthur ED, Welch BL, eds. Symposium on the Biology of Artemisia and Chrysothamnus. 1984 July 9–13; Provo, UT. Gen. Tech. Rep. INT-200. Odgen, UT: USDA Forest Service, Intermountain Forest and Range Experiment Station: 67-74.
- Welch BL. 1995. Beyond twelve percent purity. In: Roundy BA, McArthur ED, Haley JS, Mann DK, comps. Proceedings, Symposium on Arid Lands Ecology and Restoration. 1993 October 19–21; Las Vegas. Gen. Tech. Rep. INT-315. Ogden, UT: USDA Forest Service, Intermountain Research Station: 126-129.
- Welch BL, Nelson DL. 1995. Black stem rust reduces big sagebrush seed production. Journal of Range Management 48: 398-401
- Welch BL, McArthur ED, Nelson DL, Pederson JC, Davis JN. 1986. 'Hobble Creek'—a superior selection of low-elevation mountain big sagebrush. Res. Pap. INT-370. Ogden, UT: USDA Forest Service, Intermountain Forest and Range Experiment Station. 10 p.

- Welch BL, Wagstaff FJ, Jorgensen GL. 1990. 'Hobble Creek' mountain big sagebrush seed production. In: McArthur ED, Romney EM, Smith S, Tueller PT, eds. Symposium on Cheatgrass Invasion, Shrub Die-off, and Other Aspects of Shrub Biology and Management. 1989 April 5-7; Las Vegas. Gen. Tech. Rep. INT-276. Ogden, UT: USDA Forest Service, Intermountain Research Station: 166-170.
- Weldon LW, Bohmont DW, Alley HP. 1959. The interrelation of three environmental factors affecting germination of sagebrush seed. Journal of Range Management 12: 236–238.
- Wilson RG. 1982. Germination and seedling development of fringed sagewort (*Artemisia frigida*). Weed Science 30: 102–105. Young JA, Evans RA. 1975. Germinability of seed reserves in a big sage-
- brush (Artemesia tridentata) community. Weed Science 23: 358–364.
- Young JA, Evans RA. 1989. Dispersal and germination of big sagebrush (Artemisia tridentata) seeds. Weed Science 37: 201-06.
- Young JA, Martens E. 1991. Importance of hypocotyl hairs in germination of Artemisia seeds. Journal of Range Management 43: 358–366.
- Young JA, Evans RA, Palmquist DE. 1989. Big sagebrush (Artemisia tridentata) seed production. Weed Science 37: 47-53.

Annonaceae—Custard-apple family

Asimina Adans.

pawpaw

Franklin T. Bonner

Dr. Bonner is a scientist emeritus at the USDA Forest Service's Southern Research Station, Mississippi State, Mississippi

Growth habit and use. Of the 9 species of the genus *Asimina*, seed data are available only for small-flower pawpaw and pawpaw (table 1). Both form shrubs or small deciduous trees (Vines 1960). Their fruits provide food for wildlife and are also eaten by humans. There is some interest in commercial fruit production of pawpaw, and cultivar selections have been made since the early part of the century (Peterson 1990).

Flowering and fruiting. Flowers of the pawpaw genus are solitary, perfect, and greenish purple. They appear in the spring during March to May, about the same time as the leaves. In natural stands of pawpaw, pollination and seed set are very poor (Norman and others 1992; Willson and Schemske 1980), conditions that discourage commercial productions. In central Illinois, pawpaw averaged 3.5 to 10.5 seeds/fruit (Willson and Schemeske 1980). Pawpaw fruits are 5 to 17 cm long, whereas those of small-flower pawpaw are 5 to 12 cm long (Halls 1973). Pawpaw fruits are greenish yellow before maturity and turn brown to black as they ripen in July to August and fall to the ground in August and September. Seeds of small-flower pawpaw mature while the fruit coat is still green (Norman and others 1992). The fruits are fleshy berries that contain several dark brown, shiny seeds (figure 1). The fleshy part of the fruit is considered edible, but there appear to be 2 different fruit types. Those with white flesh are barely edible, whereas others are larger

Figure I— Asimina, pawpaw: fruits and seeds of A. parviflora, small-flower pawpaw (**top**) and A. triloba, pawpaw (**bottom**).



and have a yellowish or orange flesh with a much better taste (Bonner and Halls 1974). The seeds themselves are oblong, rounded, flat, and bony (figures 1 and 2).

Collection and extraction. Pawpaw fruits should be picked or shaken from the trees as soon as the flesh is soft. The seeds may be extracted by macerating the fruits in water and floating off the pulp, but the entire fruit may be sown (Bonner and Halls 1974). Seed yield, purity, and

| Scientific name | Common name(s) | Occurrence | Height at maturity (m) |
|------------------------------|---|---|------------------------|
| A. parviflora (Michx.) Dunal | small-flower pawpaw, small-fruited pawpaw, small custard-apple, dwarf pawpaw | Texas E to Florida; N to Virginia | 3.5 |
| A. triloba (L.) Dunal | pawpaw, custard-apple common pawpaw | Texas & Arkansas E to Florida; N to New York, Michigan, & Nebraska | 12 |

soundness are as follows (Bonner and Halls 1974; Vines 1960):

| small-flower pawpaw pawpaw | | | | | |
|----------------------------|---------------------|-----------------------|--|--|--|
| Cleaned seeds/wt | 2,860/kg (1,300/lb) | 1,540/kg per (700/lb) | | | |
| Purity (%) | 98 | 100 | | | |
| Sound seeds (%) | 94 | 96 | | | |

There is no storage information available on these species.

Germination. Germination is usually very slow because seeds have dormant embryos, and seedcoats are slowly permeable. Moist stratification for 60 days at 5 °C resulted in germination of 50, 62, and 82% for 3 samples of pawpaw seeds (Bonner and Halls 1974). Stratification for 100 days has been recommended, but germination still may be slow and irregular. Fall-sowing of untreated seeds does not improve results (Bonner and Halls 1974). No specific test conditions have been reported, but alternating temperatures of 20 °C during the day and 30 °C at night on a moist medium have been satisfactory for most species of the northern temperate zone.

Nursery practice. Pawpaw seeds may be sown in the fall without pretreatment, or stratified and sown in the spring. Seeds should be covered about 20 mm ($^{3}/_{4}$ in) deep. Some shade is helpful to germinating seedlings (figure 3). Another method is to plant fresh seeds, before they dry, in pots of sand and then to keep them in a cool cellar or similar place. As the seeds sprout, they can be picked out and transplanted into nursery beds. Pawpaws can also be propagated by layering and root cuttings (Bonner and Halls 1974) but apparently not by stem cuttings (Dirr and Heuser 1987).

References

Bonner FT, Halls LK. 1974. Asimina, pawpaw. In: Schopmeyer CS, tech. coord. Seeds of woody plants of the United States. Agric. Handbk. 450. Washington, DC: USDA Forest Service: 238–239.

Dirr MA, Heuser CW. 1987. The reference manual of woody plant propagation. Athens, GA: Varsity Press. 239 p.

Halls LK. 1973. Flowering and fruiting of southern browse species. Res. Pap. SO-90. New Orleans: USDA Forest Service, Southern Forest Experiment Station. 10 p.

Norman EM, Rice K, Cochran S. 1992. Reproductive biology of Asimina parviflora (Annonaceae). Bulletin of the Torrey Botanical Club 119: 1–5.

Peterson RN. 1990. Pawpaw (Asimina). In: Moore JN, Ballington JR, eds. Genetic resources of temperate fruit and nut crops. Acta Horticulturae 290: 567-600.

Vines RA. 1960. Trees, shrubs, and woody vines of the Southwest. Austin: University of Texas Press. 1104 p.

Willson MF, Schemske DW. 1980. Pollinator limitation, fruit production, and floral display in pawpaw (Asimina triloba). Bulletin of the Torrey Botanical Club 107: 401-408.

Figure 2—Asimina parviflora, small-flower pawpaw: longitudinal section through a seed.

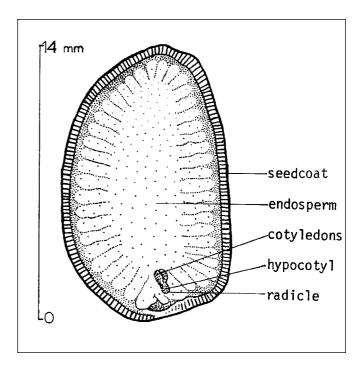
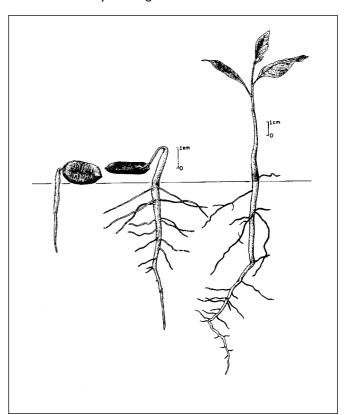


Figure 3—Asimina triloba, pawpaw: seedling development at 2, 9, and 20 days after germination.



Chenopodiaceae—Goosefoot family

Atriplex L.

saltbush

Susan E. Meyer

Dr. Meyer is a research plant ecologist at the USDA Forest Service's Rocky Mountain Research Station, Shrub Sciences Laboratory, Provo, Utah

Growth habit, occurrence, and use. The genus Atriplex L.—saltbush—is cosmopolitan in distribution and comprises about 250 species of annual and perennial herbs, subshrubs, and shrubs (McArthur and Sanderson 1984). Most species are halophytic (at least to some degree) and occupy salt desert, coastal strand, or saltmarsh habitats. Shrubby species are important in arid and semiarid regions throughout the world, with centers of diversity in south central Asia, Australia, temperate South America, and western North America. Western North America is an area of particularly high genetic diversity, with more than 20 principal species of shrubs and subshrubs as well as countless hybrids and variants; 12 of these species are described here (table 1). The genus is in a state of active evolution in the Intermountain region (Stutz 1978, 1984). The drying up of Pleistocene lakes 10,000 or so years ago opened up vast areas of unexploited salt-desert habitat. Shrubby saltbush species migrated in rapidly from several directions and hybridized freely, giving rise to the rich complex of forms in the region today.

In terms of areal extent, the most important species are probably shadscale and Gardner saltbushes (Blauer and others 1976). These species are regional dominants over millions of hectares in the Intermountain and northwestern Great Plains regions, respectively. Shadscale saltbush mostly occurs with winterfat (Krascheninnikovia lanata (Pursh) Guldenstaedt.); budsage (Artemesia spinescens D.C. Eaton); and other salt-desert shrubs, whereas Gardner saltbush is able to maintain codominance with perennial grasses (Stutz 1978). In the Mojave Desert, desert-holly is an upland landscape dominant, particularly in the Death Valley region, whereas allscale saltbush is a dominant species on playa fringes. Fourwing saltbush is the most widely distributed shrubby saltbush in North America and is often an important component of grassland communities, especially in the Chihuahuan Desert and western Great Plains, Sickle and basin saltbushes are inconspicuous but common components of northern Intermountain salt-desert vegetation.

Shrubby saltbush species are extremely important as forage plants for livestock and wildlife in arid and semiarid regions worldwide (Goodall 1982). They provide palatable and nutritious feed on a year-round basis and are especially important on winter ranges. As a consequence, they have been studied and used in range rehabilitation far more extensively than most other shrubs (Jones 1970; McArthur and Monsen in press; Osmond and others 1980; Tiedemann and others 1984). There is also considerable interest in utilizing saltbush species as irrigated forage crops on marginal, salinized agricultural land (Glenn and others 1992; Watson and O'Leary 1993). Some shrubby saltbush species are also used extensively for the stabilization of drastically disturbed land because of their ability to establish and grow on harsh sites.

Geographic races and hybrids. An important feature of infraspecific variation in many saltbush species is the presence of series of races at different ploidy levels (Sanderson and others 1990; Stutz 1978; Stutz and Sanderson 1979). Polyploid races often show dwarfing and adaptation to extremely harsh environments. The tendency to evolve polyploid races has also been important in facilitating the formation and stabilization of interspecific hybrids. Saltbush species possess a wealth of genetic variability, both within and among ploidy levels for numerous traits that may be important for survival both of local populations in nature and of the products of artificial seedings. Hybrid forms, even those that have not yet formed stabilized populations in nature, may possess attributes that make them useful in specific disturbed land rehabilitation applications (Stutz 1995).

Common garden studies with fourwing saltbush have demonstrated ecotypic variation in growth form, growth rate, winter-greenness, drought and cold hardiness, palatability, nutrient status, seed size, and seed germination and establishment traits (McArthur and others 1983; Springfield 1970; Van Epps 1975; Welch and Monsen 1981, 1984). It is

| Table I —Atriplex, saltbush: ecology and distribution | gy and distribution | | |
|--|--|--|---|
| Scientific name | Common name(s) | Geographic distribution | Ecology |
| A. canescens (Pursh) Nutt. | fourwing saltbush, chamisa | Widely distributed in W North America | Wide ecological amplitude; mostly in sandy uplands & gravelly washes |
| A. confertifolia (Torr. & Frem.) S.Wats. | shadscale saltbush, spiny saltbush, sheepfat | Widely distributed in W North America | Wide ecological amplitude: mostly on silt or clay soils of low to moderate salinity |
| A. corrugata S.Wats. | mat saltbush | Colorado Plateau N to Red Desert of Wyoming | Restricted to heavy saline clays on shale outcrops |
| A. cuneata A. Nels. | Castle Valley saltbush | Colorado Plateau | Restricted to heavy saline clays on shale outcrops |
| A. falcata (M.E. Jones) Standl. | sickle saltbush, falcate saltbush, Nuttall saltbush | N Great Basin | Subsaline soils of benches & alluvial fans |
| A. gardneri (Moq.) D. Dietr. | Gardner saltbush | NW Great Plains, Wyoming, & Montana | Mostly on saline or subsaline clay soils |
| A. hymenelytra (Torr.) S. Wats. | desert-holly | Mojave Desert | Clay flats & gravelly fans under extreme aridity |
| A. lentiformis (Torr.) S. Wats. | big saltbush, quailbush, lensscale | Mojave Desert; cismontane & coastal California | Mostly around saline springs & seeps |
| A. obovata Moq. | mound saltbush, broadscale saltbush | Chihuahuan Desert | Saline flats |
| A. polycarpa (Torr.) S. Wats. | allscale saltbush, cattle saltbush, desert saltbush | Mojave Desert; Central Valley of California | Saline & subsaline slopes & flats |
| A. semibaccata R. Br. | Australian saltbush, trailing saltbush | Introduced from Australia | Along roadsides & in saline disturbances |
| A. tridentata Kuntze | basin saltbush , trident saltbush | NE Great Basin, & Uinta Basin of Utah | Saline flats |

Sources: Ansley and Abernathy (1985), Meyer (1996), Mikhail and others (1992), Young and others (1980).

likely that other widely distributed saltbush species possess similar ecotypic differentiation. Many researchers who have studied saltbush establishment from artificial seedings emphasize the importance of using not just adapted species, but locally adapted ecotypes of these species (Bleak and others 1965; McArthur and others 2004; Nord and others 1971; Plummer and others 1968; Springfield 1970).

Cultivar development for saltbush has also emphasized ecotypic adaptation. The 3 released cultivars of fourwing saltbush were developed for warm winter ('Marana'), intermountain cold desert ('Rincon'), and northwestern Great Plains ('Wytana') planting applications (Carlson 1984). 'Wytana' was developed from a fourwing saltbush × Gardner saltbush hybrid entity known as *Atriplex aptera* A. Nels.


Flowering and fruiting. The flowers of saltbush are yellowish or brownish, inconspicuous, and unisexual, and are borne in the axils of the upper leaves or in terminal spikes. The male flowers consist of groups of stamens within a shallow 5-toothed calyx; petals are absent. Both petals and calyx are absent in the female flowers. The naked 1-seeded ovary is borne instead between 2 leaflike bracteoles.

Most native shrubby saltbush species are dioecious, that is, the sexes are borne on separate plants. Fourwing saltbush possesses a unique gender system known as trioecy, with genetically male plants, genetically female plants, and a third category that can switch sexes depending on environmental conditions (McArthur and others 1992). Australian saltbush is monoecious, that is, the flowers are unisexual and both sexes are present on the same plant.

Saltbush species flower in early to late summer, and fruits ripen from early fall to winter. The flowers are wind-pollinated. The leaflike bracteoles stay green and photosynthetically active until quite late in the ripening process and probably provide resources directly to the ripening ovule within. The fruits often persist on the bushes at least until spring, and it is not uncommon to find 2 generations of fruits on a plant simultaneously. Harvestable seedcrops of fourwing saltbush are produced on average 3 of every 5 years, whereas some of the more xerophytic species, such as mat saltbush, produce good seedcrops only occasionally.

The terminology describing the fruits of saltbush has been a source of confusion. The family Chenopodiaceae as a whole is characterized by a fruit type known as a utricle, which is defined as a small, bladdery 1-seeded fruit with a thin, membranous pericarp (Munz 1974). The utricle in saltbush is contained within the bracteoles, which enlarge in size and become more or less sealed, forming a false-fruit, which will hereafter be referred to simply as "the fruit"

Figure 1—Atriplex, saltbush: bract-enclosed utricles ("fruits") of; A. canescens, fourwing saltbush (**top**), A. confertifolia, shadscale saltbush (**middle**); and A. falcata, sickle saltbush (**bottom**).



(figure 1). The bracteoles are not fused to the utricle, but in native species they usually enclose it so completely that threshing is not possible. In Australian saltbush, the bracteoles are not fused across the top and the utricles may be threshed free (figure 2) (Foiles 1974).

The saltbush seed itself is contained within the utricle and is generally not separable from it (figure 3). The disk-shaped seed has a curved embryo on its outer perimeter and a scanty provision of storage tissue (in this case perisperm) in the center. In most native species, the ovule (and thus the seed) is inverted within the fruit, meaning that the radicle end points upward. This facilitates radicle emergence from between the bracteoles, which often have their only opening or weakest point at the tip. The degree of woody thickening of the bracteole walls varies among and within species and may be linked to the persistent seed dormancy often encountered.

Seed collection, cleaning and storage. Saltbush seeds are harvested by stripping or beating the ripe fruits into shoulder hoppers, boxes, or bags, or onto tarps spread under the bushes. Vacuum or reel-type harvesters may also be used (McArthur and others 2004). In field cultivation, 'Wytana' fourwing and Gardner saltbushes have been cut and windrowed with a hay-swather and then combine-harvested. Seeds shattered during combining were salvaged using a vacuum harvester (Carlson and others 1984).

Seed collections of fourwing and shadscale saltbushes are commonly hammermilled to remove the bracteole wings (McArthur and others 2004). This reduces bulk by half and facilitates cleaning, handling, and seeding through conventional drills. Hammermilling has little effect on dormancy of

Figure 2—Atriplex semibaccata, Australian saltbush: bract-enclosed utricle


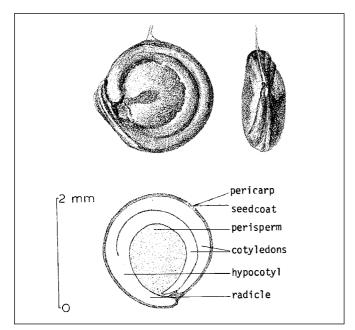


Figure 3—Atriplex semibaccata, Australian saltbush: exteror views in 2 planes of utricles removed from their bracts and a longitudinal section through a utricle.



fourwing saltbush but may speed the germination of nondormant seeds somewhat (Gerard 1978; Springfield 1970). Collections of wingless small-fruited species such as Gardner, sickle, and mat saltbushes do not require hammermilling. Seed collections of all species may be cleaned by screening and blowing in a fanning mill (McArthur and others 2004).

Even relatively high-quality seedlots of saltbush may average only 50% fill. A cut test to determine fill is often

carried out before harvest. Fills of 40% or less are usually considered substandard. Such a seedlot would not normally be worth the expense of harvesting, cleaning, and transporting. Field-grown saltbush seedlots often have higher fill than wild-collected lots (Briggs 1984; Carlson and others 1984; McArthur and others 1978; Stroh and Thornberg 1969). Most of the weight of a saltbush fruit is in the bracteole walls, even after de-winging. Filled and unfilled fruits thus have similar density, making it impossible to remove unfilled fruits by fanning. Also, the variation in fruit size within a lot is not highly correlated with fill, so that screening to improve fill is not feasible.

Fruit size varies considerably among and within lots, especially for fourwing and shadscale saltbushes (table 2). Polyploid races often have smaller fruits. This variation in fruit size makes it essential to explicitly consider number of fruits per unit weight as well as fill percentage when planning seeding rates.

Seeds of most saltbush species are long-lived in dry storage and can be stored in an open warehouse for at least 5 to 10 years with little or no loss of viability (Springfield 1970; Stevens and others 1981). Controlled storage presents little advantage over open warehouse storage for these species. Attack by seed-destroying insects such as dermestid beetles (*Dermestes* spp.) during storage has been reported (Haws and others 1984)

Germination. Seeds of saltbush species as a group are characterized by high levels of dormancy and complex multiple dormancy mechanisms. The most universal characteristic seems to be the tendency to lose dormancy, or afterripen, under dry conditions. For less-dormant species and lots this is manifested as an increase through time in the fraction of seeds germinable without pretreatment, or in the fraction of seeds able to germinate under non-optimum conditions, for example, osmotic stress. For more dormant species, after-ripening is manifested as an increase through time in storage in the response to dormancy-breaking treatments such as chilling (table 3).

In general, species and populations from warm desert and California cis-montane habitats produce seeds that are relatively nondormant, after-ripen quickly, and do not require chilling (Cornelius and Hylton 1969; Edgar and Springfield 1977; Kay and others 1977a&b; Mikhiel and others 1992; Springfield 1970; Warren and Kay 1984; Young and others 1980) (tables 1 and 3). Seeds of species and populations from cold desert, foothill, and northern plains habitats often require chilling for germination even after an after-ripening period (Ansley and Abernethy 1985; Meyer and others 1998) (tables 1 and 3). Shadscale saltbush seeds

| | | Fruit (x1,000) /weight | | | |
|------------------|--------------|------------------------|-------|------|--|
| | Rar | Range | | rage | |
| Species | /kg | /lb | /kg | /lb | |
| A. canescens | | | | | |
| intact | 17–120 | 8–55 | 68 | 31 | |
| de-winged | 29–326 | 13–148 | 118 | 54 | |
| A. confertifolia | 65–277 | 30–126 | 142 | 65 | |
| A. corrugata | _ | _ | 174 | 79 | |
| A. cuneata | - | _ | 180 | 82 | |
| A. falcata | _ | _ | 434 | 197 | |
| A. gardneri | 210–262 | 95–119 | 233 | 106 | |
| A. hymenelytra | _ | _ | 477 | 217 | |
| A. lentiformis | 900–2,000 | 409–909 | 1,957 | 890 | |
| A. obovata | _ | _ | 457 | 208 | |
| A. polycarpa | 785–1,370 | 357–623 | 1,078 | 490 | |
| A. semibaccata | 165–317 | 75–144 | _ | _ | |
| A. tridentata | 120-370 | 55–168 | 280 | 128 | |

| | Storage | Incubation | Germin | ation (%) | |
|------------------|----------|--------------------------|--------|--------------------|---------|
| Species | (months) | treatment | Mean | Range | Samples |
| A. canescens | 3 | 15 °C | 32 | 4–96 | 23 |
| | 24 | 15 °C | 54 | 10-100 | 23 |
| | 3 | 4 wk @ I-I5 °C | 41 | 4–93 | 23 |
| | 24 | 4 wk @ I-I5 °C | 69 | 21-100 | 23 |
| A. confertifolia | 3 | 5/15 °C | 0 | 0–1 | 15 |
| | 36 | 5/15 °C | 2 | 0–6 | 15 |
| | 3 | 16 wk @ 1-5/15 °C | 16 | 0 -4 7 | 15 |
| | 36 | 16 wk @ 1-5/15 °C | 46 | 4–83 | 15 |
| A. gardneri | 3 | Mean multiple treatments | 26 | _ | I |
| · · | 15 | Mean multiple treatments | 48 | _ | 1 |
| A. hymenelytra | 8 | 5/15 °C | 33 | _ | 1 |
| A. lentiformis | 8 | 10/20 °C | 56 | 29–71 | 3 |
| • | 24 | Mean multiple treatments | 39 | 39 –4 0 | 2 |
| | 24 | Best treatment 10/25 %C | 68 | _ | 1 |
| A. obovata | 8 | 10/20 °C & 0.05 M NaCl | 42 | _ | I |
| A. polycarpa | 8 | 10/20 °C | 53 | 11–94 | 2 |
| | 8 | 20/30 °C | 50 | 21-79 | 2 |
| A. semibaccata | 24 | Mean multiple treatments | 41 | 37 –4 6 | 3 |
| | 24 | Best treatment 10/25 °C | 69 | _ | 1 |

Sources: Ansley and Abernathy (1985), Meyer (unpublished data), Mikhail and others (1992), Young and others (1980).

Note: Germination period is 28 days and germination is expressed as percentage of filled fruits, except for A. gardneri data, where germination is 14 days, and for A. lentiformis and A. semibaccata data, where germination is expressed as percentage of total fruits.

rarely become germinable without chilling, regardless of their habitat of origin (Mikhiel and others 1992) (table 3).

Other treatments that have sometimes been found to remove dormancy include scarification and leaching (Ansley and Abernethy 1985; Graves and others 1975; Nord and Whitacre 1957; Sabo and others 1979; Twitchell 1955; Young and others 1980). Scarification apparently acts by

weakening the bracteole walls. Actual rupture of the membranous utricle wall is usually damaging to the seed (Sabo and others 1979). After-ripening may also act on the bracteole walls, as evidenced by work with a seedlot of the South American species *A. repanda* Phil., for which optimum time for sulfuric acid scarification decreased from 7 to 2 hours during 5 years in dry storage (Fernandez 1978). The bracte-

ole walls may also be weakened by the action of saprophytic fungi under field conditions (Vest 1952). Hand-removal of the bracteoles promotes increased germination in many species but does not necessarily remove dormancy completely, suggesting that either the utricle wall or the testa interacts with the embryo to impose dormancy even in excised fruits. The failure of excised fruits to germinate suggests a chilling requirement. Sanderson and others (1990) found that excised fruits of warm-winter populations of shadscale saltbush were more likely to germinate without chilling than those of cold winter populations.

Leaching probably promotes germination by removing some inhibitor from the fruit, either inorganic salts such as sodium chloride (Beadle 1952) or an organic inhibitor such as saponin (Nord and Van Atta 1960). It is important to remove excess water after soaking, as germination can be inhibited by inadequate aeration (Beadle 1952; Young and others 1980). Rates of leaching under field conditions are probably controlled by the osmotic potential of the seedbed. In the highly saline litter underneath bushes of many species, the salts in the bracteole walls would make only a minor contribution.

The complex dormancy mechanisms shown by many saltbush species function both to time germination appropriately within a given year and to ensure carryover of a persistent seedbank between years (Garvin and others 1996). Seed pretreatments to circumvent these mechanisms have limited application in field plantings but may be useful in seed quality evaluation and in nursery propagation.

Seed quality evaluation in saltbush is complicated by dormancy problems. Seedlots are usually cleaned to high purity, making the purity analysis quite simple. For fourwing saltbush, we proposed a 21-day germination test at 15 °C, a recommendation that was subsequently accepted as the official testing procedure (Meyer and others 1986). The most important determinant of viability is the fill percentage, that is, the proportion of fruits that contain an undamaged seed with a well-developed embryo. Post-test viability determination is essential in fourwing saltbush. Germination percentage may vary as a function of after-ripening status, or the test temperature may not be optimum for a particular lot. Post-test evaluation is even more essential for species of saltbush with less-known germination requirements.

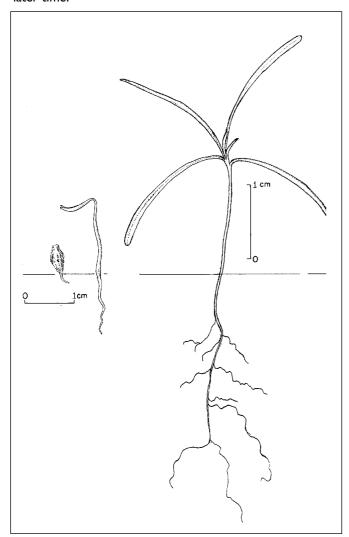
In practice, few seedlots of saltbush are evaluated using a germination test. Because of dormancy problems, the tetrazolium test has become the standard method. The general method is to soak the intact (bracteoled) fruit for several hours or overnight and extract the utricle by either prying open the bracts, clipping at the stem end, or off-center longitudinal bisection (Belcher 1985). The utricles are then pierced in the center and placed in 1% tetrazolium solution for several hours, and the staining patterns on the linear embryos are evaluated. Saltbush seed quality is somewhat difficult to evaluate using tetrazolium. Staining is often weak and incomplete for embryos that are germinable, resulting in viability estimates that tend to be low (Ansley and Abernethy 1984; Springfield 1970).

Nursery and field practice. Saltbush species have been successfully propagated in the nursery, both as container stock (Ferguson 1980) and as bareroot stock (Shaw and Monsen 1984). Most of the information available is for fourwing saltbush, but it is probably broadly applicable to other species. Propagation may be from seeds or from stem cuttings (McArthur and others 1984; Richardson and others 1979). The latter are advantageous for obtaining clonal material of known sex for the establishment of seed orchards with optimal sex ratios (McArthur and others 1978). When high-quality seedlings of an adapted ecotype are outplanted during periods of optimal moisture, survival can be high (Foiles 1974; McArthur and others 2004). Wildlings of fourwing saltbush have also been used as transplant stock.

Saltbush species may also be direct-seeded successfully, although results have been inconsistent (McArthur and others 2004). Pitfalls include poor choice of species or ecotypes; using poor-quality seeds (low fill); planting too deep; planting at the wrong season; excessive competition from weeds or seeded grasses; interactions with pathogenic fungi such as damping-off diseases; and seedling predation by grasshoppers, rabbits, or other animals. Fourwing saltbush fruits are apparently not particularly attractive to granivorous rodents (Everett and others 1978), possibly because of the saponin content of the bracts (Sanderson and others 1986), so pre-emergence seeds predation is rarely a problem. Seeding rates of 4 to 8 kg/ha (3.5 to 7 lb/ac) have been recommended for de-winged lots of fourwing saltbush. This corresponds to about 200 to 530 live seeds/m² (25 to 50/ft²) for a seedlot of average fruit size (122,000/kg) and fill (50%). In regions of low and unpredictable precipitation, saltbush seedlings may fail to emerge or survive in dry years even when all planting guidelines are followed. As annual recruitment is not necessary for the perpetuation of natural stands, this poses a problem only in artificial revegetation. Once seedlings establish, however, young plants grow rapidly (figure 4) and may become reproductively mature in their second growing season.

The large fruits may create the impression that saltbush should be drill-seeded at considerable depth, but seed reserves are small, as bracteole tissue is not nutritive. Most

Figure 4—Atriplex canescens, fourwing saltbush: seedling development at I and 2 days after germination, and at a later time.



authors recommend drilling at depths of 0.5 to 1 cm. Broadcast seeding followed by chaining has produced good stands of fourwing saltbush (Plummer and others 1966). Most species probably need shallow coverage. Young and others (1980) reported that surface seeding prevented emergence of quailbush and reduced that of Australian saltbush by half, even under conditions of unlimited moisture.

Optimal season for planting varies according to precipitation patterns. In winter precipitation zones such as the Intermountain area and the Mojave Desert, fall or early winter planting has been most successful (Kay and others 1977a&b; McArthur and others 2004; Plummer and others 1968). In summer precipitation zones such as the southern Great Plains and Chihuahuan Desert, spring and midsummer plantings are more likely to succeed (Springfield 1970). Northern Great Plains species with a chill requirement, such as Gardner saltbush, are probably best fall-seeded, whereas

fourwing saltbush could be fall- or spring-seeded in the northern Great Plains area.

The expectation that highly dormant seedlots will emerge during the first year after planting is possibly the major source of disappointment in saltbush seedings. Knowledge of after-ripening patterns in the genus suggests that the best way to circumvent this problem is to use seedlots that have been given ample opportunity to after-ripen in dry storage prior to planting.

References

Ansley RJ, Abernethy RH. 1984. Seed pretreatments and their effects on field establishment of spring-seeded gardner saltbush. Journal of Range Management 37: 509–513.

Ansley RJ, Abernethy RH. 1985. Environmental factors influencing Gardner saltbush seed dormancy alleviation. Journal of Range Management 38: 331–335.

Beadle NCW. 1952. Studies in halophytes: I. The germination of the seed and establishment of the seedling of five species of *Atriplex* in Australia. Ecology 33: 49–62.

Belcher E. 1985. Handbook on seeds of browse-shrubs and forbs. Tech. Pub. R8-TP8. Atlanta: USDA Forest Service Southern Region. 246 p.

Blauer AC, Plummer AP, McArthur ED, Stevens R, Giunta BC. 1976. Characteristics and hybridization of important Intermountain shrubs: 2. Chenopod family. Res. Pap. INT-177. Ogden, UT: USDA Forest Service, Intermountain Forest and Range Experiment Station. 42 p.

Bleak AT, Frischknecht NC, Plummer AP, Eckert RE. 1965. Problems in artifical and natural revegetation in the arid shadscale vegetation zone of Utah and Nevada. Journal of Range Management 18:59–63.

Briggs JA. 1984. Seed production of Atriplex canescens in southern Arizona. In:Tiedemann AR, McArthur ED, Stutz HC, Stevens R, Johnson KL, compilers. Proceedings, Symposium on the Biology of Atriplex and Related Chenopods; 1983 May 4–6; Provo, UT. Gen. Tech. Rep. INT-172. Ogden, UT: USDA Forest Service, Intermountain Forest and Range Experiment Station: 187–190.

Carlson JR. 1984. Atriplex cultivar development. In: Tiedemann AR, McArthur ED, Stutz HC, Stevens R, Johnson KL, comps. Proceedings, Symposium on the Biology of Atriplex and Related Chenopods; 1983 May 4–6; Provo, UT. Gen. Tech. Rep. INT-172. Ogden, UT: USDA Forest Service, Intermountain Forest and Range Experiment Station: 176–182.

Carlson JR, Scheetz JG, Oaks WR. 1984. Seed production techniques of two chenopods: Gardner saltbush and winterfat. In: Tiedemann AR, McArthur ED, Stutz HC, Stevens R, Johnson KL, comps. Proceedings, Symposium on the Biology of *Atriplex* and Related Chenopods; 1983 May 4–6; Provo, UT. Gen. Tech. Rep. INT-172. Ogden, UT: USDA Forest Service, Intermountain Forest and Range Experiment Station: 191–195.

Cornelius DR, Hylton LO. 1969. Influence of temperature and leachate on germination of *Atriplex polycarpa*. Agronomy Journal 61: 209–211.

Edgar RL, Springfield HW. 1977. Germination characteristics of broadscale: a possible saline-alkaline site stabilizer: Journal of Range Management 30: 296–298.

Everett RL, Meewig RO, Stevens R. 1978. Deer mouse preference for seed of commonly planted species, indigenous weed seed, and sacrifice foods. Journal of Range Management 31: 70–73.

Ferguson RB. 1980. Potting media for *Atriplex* production under greenhouse conditions. Res. Note INT-301. Ogden, UT: USDA Forest Service, Intermountain Forest and Range Experiment Station. 4 p.

Fernandez HG. 1978. Aumento de la germinacion en *Atriplex repanda*: 2. Efecto de diferentes tratamientos quimicos al pericarpio. Phyton 36: 123–127.

Foiles MW. 1974. Atriplex, saltbush. In: Schopmeyer CS, ed. Seeds of woody plants in the United States. Agric. Handbk. 450. Washington, DC: USDA Forest Service: 240–243.

Garvin SC, Meyer SE, Carlson SL. 1996. Seed germination studies in Atriplex confertifilia (Torr. and Frem.) Wats. In: Barrow JR, McArthur ED, Sosebee RE, Tausch RJ, comps. Proceedings, Shrubland Ecosystem Dynamics in a Changing Environment; 1995 May 23–25; Las Cruces, NM. Gen.Tech. Rep. INT-338. Fort Collins, CO: USDA Forest Service, Rocky Mountain Forest and Range Experiment Station: 165–169.

- Gerard JB. 1978. Factors affecting fruit fill and seed germination of fourwing saltbush (Atriplex canescens (Pursh) Nutt.). In: Hyder DN, ed. Proceedings, 1st International Rangeland Congress. Denver: Society for Range Management.
- Glenn EP, Watson MC, O'Leary JW, Axelson RD. 1992. Comparison of salt tolerance and osmotic adjustment of low-sodium and high-sodium subspecies of the C4 halophyte, Atriplex canescens. Plant, Cell and Environment 15: 711-718.
- Goodall DW. 1982. Chenopod shrubland communities: a global perspective. International Journal of Ecology and Environmental Science 9:
- Graves WL, Kay BL, Williams WA. 1975. Seed treatment of Mojave Desert shrubs. Agronomy Journal 67: 773–777.
- Haws BA, Bohart GE, Meadows RW, Coombs EM, Roe AR. 1984. Status of information concerning insects associated with selected species of Atriplex. In: Tiedemann AR, McArthur ED, Stutz HC, Stevens R, Johnson KL, comps. Proceedings, Symposium on the Biology of Atriplex and Related Chenopods; 1983 May 4-6; Provo, UT. Gen. Tech. Rep. INT-172. Ogden, UT: USDA Forest Service, Intermountain Forest and Range
- Experiment Station: 226–236.

 Jones R. 1970. The biology of Atriplex. Canberra, Australia: CSIRO. 128 p. Kay BL, Brown CR, Graves WL. 1977a. Desert saltbush. Mojave Reveg. Notes 18. Davis: University of California, Department of Agronomy and Range Science. 7 p.
- Kay BL, Brown CR, Graves WL. 1977b. Fourwing saltbush. Mojave Reveg. Notes 17. Davis: University of California, Department of Agronomy and Range Science. 12 p.
- McArthur ED, Sanderson SC. 1984. Distribution, systematics, and evolution of Chenopodiaceae: an overview: In: Tiedemann AR, McArthur ED, Stutz HC, Stevens R, Johnson KL, comps. Proceedings, Symposium on the Biology of Atriplex and Related Chenopods; 1983 May 4-6; Provo, UT. Gen. Tech. Rep. INT-172. Ogden, UT: USDA Forest Service, Intermountain Forest and Range Experiment Station: 14-23.
- McArthur ED, Blauer AC, Noller GL. 1984. Propagation of fourwing saltbush by stem cuttings. In: Tiedemann AR, McArthur ED, Stutz HC, Stevens R, Johnson KL, comps. Proceedings, Symposium on the Biology of Atriplex and Related Chenopods; 1983 May 4-6; Provo, UT. Gen. Tech. Rep. INT-172. Ogden, UT: USDA Forest Service, Intermountain Forest and Range Experiment Station: 261–264.
- McArthur ED, Freeman CD, Luckinbill LS, Sanderson SC, Noller GL. 1992. Are trioecy and sexual lability in Atriplex canescens genetically based? Evidence from clonal studies. Evolution 46: 1708-1721.
- McArthur ED, Monsen SB, Shaw NL. 2004. Chenopod shrubs. In: Monsen SB Stevens R. Shaw NL, eds. Restoring western ranges and wildlands. USDA Forest Service, Intermountain Research Station.
- McArthur ED, Plummer AP, Van Epps GA, Freeman DC, Jorgensen KR. 1978. Producing fourwing saltbush seed in seed orchards. In: Heyder DC, ed. Proceedings, 1st International Rangeland Congress. Denver: Society for Range Management: 406–410.
- McArthur ED, Stevens R, Blauer AC. 1983. Growth performance comparisons among 18 accessions of fourwing saltbush (Atriplex canescens) at two sites in central Utah. Journal of Range Management 36: 78–81.
- Meyer SE, Allen PS, Wilson GR, Davis TD, Davis JN, Stevens R, Jorgensen K. 1986. Proposed rule for Atriplex canescens. Association of Official Seed Analysts Newsletter 60(1): 14-15.
- Meyer SE, Carlson SL, Garvin SC. 1998. Seed germination regulation and field seed bank carryover in shadscale (Atriplex confertifolia: Chenopodiaceae). Journal of Arid Environments 38: 255-267.
- Mikhiel G, Meyer SE, Pendleton RL. 1992. Variation in germination response to temperature and salinity in shrubby Atriplex species. Journal of Arid Environments 22: 39-49.
- Munz PA. 1974. A flora of southern California. Berkeley: University of California Press. 1086 p.
- Nord EC, Whitacre JE. 1957. Germination of fourwing saltbush seed improved by scarification and grading. Forest Research Notes 125: 1–5.
- Nord EC, Hartless PF, Nettleton WD. 1971. Effects of several factors on saltbush establishment in California. Journal of Range Management 24: 216-223.
- Nord EC, Van Atta GR. 1960. Saponin: a seed germination inhibitor. Forest Science 6: 350-353.
- Osmond CB, Bjorkman O, Anderson DJ. 1980. Physiological processes in
- plant ecology: toward a synthesis with *Atriplex*. Berlin: Springer-Verlag. Plummer AP, Monsen SB, Christensen DR. 1966. Fourwing saltbush, a shrub for future game ranges. Pub. 66-4. Salt Lake City: Utah State Department of Fish and Game: I-12
- Plummer AP, Christensen DR, Monsen SB. 1968. Restoring big game range in Utah. Pub. 68-3. Salt Lake City: Utah Division of Fish and Game. 183 p.

- Richardson SG, Barker JR, Van Epps GA. 1979. Factors affecting rooting stem cuttings of salt desert shrubs. Journal of Range Management 32: 280-283
- Sabo DG, Johnson DV, Martin WC, Aldon EF. 1979. Germination requirements of 19 species of arid land plants. Res. Pap. RM-210. Fort Collins, CO: USDA Forest Service, Rocky Mountain Forest and Range Experiment Station: I-26.
- Sanderson SP, Pendleton RL, McArthur ED, Harper KT. 1986. Saponin effect on small mammal forage preference in a planting of Atriplex canescens. In: Provenza FJ, Flinders JT, McArthur ED, comps. Proceedings, Wildland Shrub Symposium on Plant-Herbivore Interactions. Gen. Tech. Rep. INT-222. Ogden, UT: USDA Forest Service, Intermountain Forest and Range Experiment Station: 74-77.
- Sanderson SC, Stutz HC, McArthur ED. 1990. Geographic differentiation in Atriplex confertifolia. American Journal of Botany 77: 490-498.
- Shaw N, Monsen SB. 1984. Nursery propagation and outplanting of bareroot chenopod seedlings. In: Tiedemann AR, McArthur ED, Stutz HC, Stevens R, Johnson KL, comps. Proceedings, Symposium on the Biology of Atriplex and Related Chenopods; 1983 May 4–6; Provo, UT. Gen. Tech. Rep. INT-172. Ogden, UT: USDA Forest Service, Intermountain Forest and Range Experiment Station: 251-260.
- Springfield HW. 1970. Germination and establishment of fourwing saltbush in the southwest. Res. Pap. RM-55. Fort Collins, CO: USDA Forest Service, Rocky Mounntain Forest and Range Experiment Station: I-48.
- Stevens R, Jorgensen KR, Davis JN. 1981. Viability of seed from thirty-two shrub and forb species through fifteen years of warehouse storage. Great Basin Naturalist 41: 274-277
- Stroh JR, Thornberg AA. 1969. Culture and mechanical harvest of fourwing saltbush grown under irrigation. Journal of Range Management 22: 60-62.
- Stutz HC. 1978. Explosive evolution of perennial Atriplex in western North America. Great Basin Naturalist Memoirs 2: 161-168.
- Atriplex hybridization in western North America. In: Tiedemann AR, McArthur ED, Stutz HC, Stevens R, Johnson KL, comps. Proceedings, Symposium on the Biology of Atriplex and Related Chenopods. 1983 May 4-6; Provo, UT. Gen. Tech. Rep. INT-172. Ogden, UT: USDA Forest Service, Intermountain Forest and Range Experiment Station: 25-27.
- Stutz HC. 1995. Personal communication. Provo, UT: Brigham Young University.
- Stutz HC, Sanderson SC. 1979. The role of polyploidy in the evolution of Atriplex canescens. In: Goodin JR, Northington DK, eds. Arid land plant resources. Lubbock: Texas Tech University, International Center for Arid and Semi-arid Land Studies: 615-621.
- Tiedemann AR, McArthur ED, Stutz HC, Stevens R, Johnson KL, comps. 1984. Proceedings, Symposium on the Biology of Atriplex and Related Chenopods; 1983 May 4-6; Provo, UT. Gen. Tech. Rep. INT-172. Ogden, UT: USDA Forest Service, Intermountain Forest and Range Experiment Station: 308 p.
- Twitchell LT. 1955. Germination of fourwing saltbush as affected by soaking and chloride removal. Journal of Range Management 8: 218-220.
- Van Epps GA. 1975. Winter injury to fourwing saltbush. Journal of Range Management 28: 157-159.
- Vest ED. 1952. A preliminary study of some of the germination characteristics of Atriplex confertifolia [MS thesis]. Salt Lake City: University of Utah.
- Warren DC, Kay BL. 1984. Pericarp inhibition of germination in Atriplex confertifolia. In: Tiedemann AR, McArthur ED, Stutz HC, Stevens R, Johnson KL, comps. Proceedings, Symposium on the Biology of Atriplex and Related chenopods; 1983 May 4-6; Provo, UT. Gen. Tech. Rep. INT-172. Ogden, UT: USDA Forest Service, Intermountain Forest and Range Experiment Station: 158-174.
- Watson MC, O'Leary JW. 1993. Performance of Atriplex species in the San Joaquin Valley, California, under irrigation and with mechanical harvests. Agriculture, Ecosystems and Environment 43: 255-266.
- Welch BL, Monsen SB. 1981. Winter crude protein differences among accessions of fourwing saltbush grown in a common garden. Great Basin Naturalist 41: 343-346.
- Welch BL, Monsen SB. 1984. Winter nutritive value of accessions of fourwing saltbush grown in a common garden. In: Tiedemann AR, McArthur ED, Stutz HC, Stevens R, Johnson KL, comps. Proceedings, Symposium on the Biology of Atriplex and Related Chenopods. 1983 May 4–6; Provo, UT. Gen. Tech. Rep. INT-172. Ogden, UT: USDA Forest Service, Intermountain Forest and Range Experiment Station: 138–144. Young JA, Kay BL, George H, Evans RA. 1980. Germination of three species
- of Atriplex. Agronomy Journal 72: 705-709..

Asteraceae—Aster family

Baccharis L. baccharis

Robert P. Karrfalt and David F. Olson, Jr.

Mr. Karrfalt is director of the USDA Forest Service's National Seed Laboratory, Dry Branch, Georgia; Dr. Olson retired from the USDA Forest Service's Southeastern Forest Experiment Station

Growth habit, occurrence, and use. The genus Baccharis is composed of more than 400 species native to tropical and subtropical America (Barkley 1986; Correl and Johnson 1970). Some species are used as ornamentals, some for erosion control, and some for medicinal purposes (Olson 1974). There are 21 species native to the United States (table 1); 14 of which are found in the far western United States. Baccharis plants are of poor forage value and some are poisonous to livestock and can cause contact dermatitis in humans. On the positive side, baccharis species have metabolites that have antitumor, antimicrobial, and insecticidal properties (Kuti and others 1990). Coyotebrush has a special use in southern California as a fire protection plant (Olson 1974). Desertbroom has been found suitable for copper mine reclamation in Arizona (Day and Ludeke 1980). Eastern baccharis is reported to be an important flower for beekeepers in Queensland, Australia (Westman and others 1975). Many species have good salt tolerance, and saltwater falsewillow and eastern baccharis are known for good growth in soil conditions that range from pure sand to pure clay (Dirr and Heuser 1987).

Growth habit varies considerably among the different species; a few examples follow. Saltwater falsewillow is a small evergreen shrub to 2.4 m high; eastern baccharis is deciduous to 3.6 m in height; Rooseveltweed is also deciduous, growing to 2.7 m or more; coyotebrush is a low evergreen shrub, 15 to 30 cm high, spreading out as much as 3 m; mulefat baccharis is an evergreen shrub to 3.6 m (LHBH 1976). Desertbroom is a shrub to 3.6 m (Sundberg 1993).

Flowering and fruiting. The white or yellowish male and female flowers, borne separately on different plants, are in heads that occur in clusters. In eastern baccharis, the male flowers are yellow and the female are white (Westman and others 1975). The female flowers develop into compressed, usually 10-ribbed achenes, tipped by a pappus of bristly

hairs 13 mm long or less (figures 1 and 2). Achenes are dispersed by wind soon after ripening (table 2). Seedcrops are borne annually.

Quantities of seeds produced on an individual plant can be very high in full sunlight. A single plant of eastern baccharis has been estimated to produce over 1 million seeds (Westman and others 1975). Dense shade (3% of full sunlight) reduced seed production dramatically but did not totally eliminate it (Westman and others 1975).

Collection of fruits; extraction and storage of seeds. The ripe fruits of baccharis are either collected by hand or brushed onto cloth or plastic sheets spread beneath the shrubs. The fruits should be spread out to dry in a warm well-ventilated room or in the sun, protected from the wind. When dried, the fruits may be rubbed between the hands or treated in bulk to remove the pappus. Alternatively, full inflorescences can be fed into a brush machine, where the fruit is threshed from the stems and the pappus removed. The seeds can then be cleaned with air, screens, or other equipment described in the seed handling chapter. Sometimes the entire fruits are used without removing the pappus. The number of fruits per weight for coyotebrush is about 180,800/kg (82,000/lb) (1 sample); for mulefat baccharis, about 110,250/kg (50,000/lb) (1 sample) (Olson 1974). Cleaned seeds of baccharis species can be stored dry at 1.7 to 4.5 °C in airtight containers (McBride 1964). Data published by Westman and others (1975) indicate that seeds of eastern baccharis could be stored for 1 to 4 months at room temperature. After 4 months of room temperature storage, the final germination was actually slightly higher than with seeds stored for only 1 month. Panetta (1979) found that seeds stored in an atmosphere of 33% relative humidity maintained their germination of 98% for 12 months at 20 °C but that their percentage germination had dropped to 67% by 24 months. For seeds stored in the laboratory in a constant 70% relative humidity, germination began to drop at 6

| Scientific name & synonym(s) | Common name(s) | Occurrence |
|--|---|---|
| B. angustifolia Michx. | saltwater falsewillow, narrowleaf baccharis | North Carolina S to Florida,W to Louisiana |
| B. bigelovii Gray | Bigelow falsewillow | Arizona, New Mexico, & Texas |
| B. brachyphylla Gray | shortleaf baccharis | Arizona, California, Nevada, New Mexico, & Texas |
| B. dioica Vahl | broombush falsewillow | Florida, Puerto Rico, & the Virgin Islands |
| B. douglasii DC | saltmarsh baccharis | California & Oregon |
| B. emoryi Gray | Emory baccharis | Arizona, California, Nevada, Texas, & Utah |
| B. glomeruliflora Pers. | silverling | North Carolina to Florida, also Mississippi |
| B. halimifolia L. B. halimifolia var. angustior DC. | eastern baccharis | Connecticut to Maryland, North Carolina to Florida & W to Mississippi, Arkansas |
| B. havardii Gray | Harvard falsewillow | Texas |
| B. myrsinites (Lam.) Pers. | Santo Domingo falsewillow | Puerto Rico |
| B. neglecta Britt. | Rooseveltweed | Arizona, New Mexico, & Oregon |
| B. pilularis DC. | coyotebrush, | California, New Mexico, & Oregon |
| B. pilularis ssp. consanguinea (DC.) C.B. Wolf | kidneywort baccharis | |
| B. pilularis var. | | |
| consanguinea (DC.) Kuntze | | |
| B. plummerae Gray | Plummer baccharis | California |
| B. pteronioides DC. | yerba de pasmo | Arizona, New Mexico, & Texas |
| B. salicifolia (Ruiz & Pavon) Pers. B. viminea DC. Molina salicifolia Ruiz & Pavon B. glutiosa Pers. | mulefat baccharis | California E to Texas & Utah |
| B. sarothroides Gray | desertbroom | Arizona, California, Nevada, & Utah |
| B. sergiloides Gray | squaw waterweed baccharis | Arizona, California, Nevada, & Utah |
| B. texana (Torr. & Gray) Gray Linosyris texana Torr. & Gray | prairie falsewillow | New Mexico, Oklahoma, & Texas |
| B. thesioides Kunth | Arizona baccharis | Arizona & New Mexico |
| B. vanessae Beauchamp B. glutinosa | Encinitis falsewillow | California |
| B. wrightii Gray | Wright baccharis | Arizona & Utah, E to Kansas, Oklahoma, & Texas |

months. By contrast, seeds buried in the soil in the field at a depth of 5 cm maintained their germination rate at 99% for 2 years. Numbers of cleaned seeds per weight (determined from 1 sample, except for coyotobrush, which was determined from 2) for 4 species are as follows (McBride 1964; Mirov and Kraebel 1939; Olson 1974; Panetta 1979):

| Species | seeds/kg | seeds/lb |
|-----------------------|------------|-----------|
| saltwater falsewillow | 4,989,600 | 2,268,000 |
| eastern baccharis | 10,000,000 | 4,500,000 |
| coyotebrush | 8,316,000 | 3,780,000 |
| mulefat baccharis | 11,000,000 | 5,000,000 |

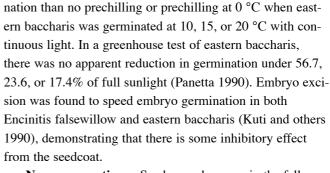
Germination tests. Tests have been completed in 15 to 30 days at diurnally alternating temperatures of 30/20 °C (table 3). When comparing germination at constant 10, 15, 20, 25, 30, and 35 °C, Westman and others (1975) found that eastern baccharis germinated most quickly above

20 °C but germinated at higher numbers between 15 and 20 °C. Light was necessary for germination of eastern baccharis and mulefat baccharis. Without light, no or minimal germination was obtained. In another experiment with eastern baccharis (Panetta 1979), alternating temperatures of 19/22 °C partially compensated for the lack of light. However, in this same experiment, it was shown that an 8-hour photoperiod produced twice as much germination as constant light. Alternating temperatures were used and the effective range was from 19/22 °C to 19/24 °C. The ratio of red to far red light was also examined by Panetta (1979), but it was found to be important only when constant light was used. Therefore, either incandescent or fluorescent light for 8 hours each day would give good germination results for eastern baccharis. No pregermination treatments are needed (Emery 1964; McBride 1964; Mirov and Kraebel 1939), although prechilling at 5 °C for 1 week gave higher germi-

Figure I—Baccharis angustifolia, saltwater falsewillow: achene with pappus (**top**); achenes with pappus removed (**bottom**).

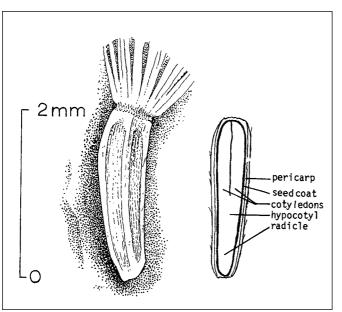



Figure 2—Baccharis viminea, mulefat baccharis: achene with pappus (**left**) and longitudinal section through an achene (**right**).



Nursery practice. Seeds may be sown in the fall or early spring in flats or seedbeds using a sandy soil mixture, or one of the vermiculite, perlite, or sphagnum moss seeding media (Everett 1957). Seeds usually germinate within 7 to 15 days. Plants large enough for 10-cm (4-in) pots can be taken from outside seedbeds within 4 months (Everett 1957) (figure 3). Rooseveltweed seeds sown in 15-cm-deep (6-in-deep) pots germinated slowly, requiring 1 month to establish seedlings (Van Auken and Bush 1990).

Figure 3—Baccharis pilularis, coyotebrush: seedling development 60 days after germination.





| Species | Flowering | Fruit ripening | Seed dispersal |
|-----------------|-----------|----------------|----------------|
| 3. angustifolia | Sept-Oct | Sept-Oct | Oct |
| . pilularis | July–Oct | Sept-Dec | Fall |
| 3. salicifolia | May-July | May-July | May–July |

Table 3 — *Baccharis*, baccharis: germination test conditions and resulting germination

| | | Geri | mination test co | ndition | Germination | |
|-----------------|-------------|-------|------------------|---------|-------------|---------|
| | | Ten | np (°C) | | Average | |
| Species | Medium | Day | Night | Days | (%) | Samples |
| B. angustifolia | Kimpak | 15.6 | 15.6 | 55 | 21 | 2 |
| B. halimifolia | <u> </u> | 23 | 19 | 10 | 92 | 1 |
| B. pilularis | Moist paper | 22-24 | 19 | 10 | 93 | 1 |
| • | Moist paper | 30 | 17.3 | 15–30 | 92 | 1 |
| | Moist paper | 15-25 | 7.2–25 | 30 | 40-54 | 28 |
| B. salicifolia | — ' ' | 30 | 20 | 15–30 | 75–82 | 3 |

Sources: McBride (1964, 1969), Mirov and Kraebel (1939), Olson (1974), Panetta (1979).

References

- Barkley TM. 1986. Flora of the great plains. Lawrence: University Press of Kansas. 181 p.
- BONAP. 1996. The digital checklist of the vascular flora of North America [access website at
 - http://shanana.berkeley.edu/bonap/checklist_intro.html].
- Correll DS, Johnston MC. 1970. Manual of vascular plants of Texas. Renner: Texas Research Foundation. 1881 p.
- Day AD, Ludeke KL. 1980. Reclamation of copper mine wastes with shrubs in the southwestern U.S.A. Journal of Arid Environments 3: 107-112
- Dirr MA, Heuser CW Jr. 1987. The reference manual of woody plant propagation: from seed to tissue culture. Athens, GA: Varsity Press. '239 р.
- Emery D. 1964. Seed propagation of native California plants. Leaflets of the Santa Barbara Botanic Garden 1(10).
- Everett P C. 1957. A summary of the culture of California plants at the Rancho Santa Ana Botanic Garden, 1927-1950. 223 p.
- Kuti JO, Jarvis BB, Mokhtari-Rejali N, Bean G.A. 1990. Alleochemical regulation of reproduction and seed germination of two Brazilian Baccharis species by phytotoxic tricothecenes. Journal of Chemical Ecology 16(12): 3441-3453.
- LHBH [Liberty Hyde Bailey Hortorium]. 1976. Hortus third. New York: Macmillan. 1290 p.
- McBride JR. 1964. Invasion of park grasslands by Baccharis pilularis DC [MS thesis]. Berkeley: University of California.

- McBride JR. 1969. Plant succession in the Berkeley Hills [PhD dissertation]. Berkeley: University of California.
- Mirov NT, Kraebel CJ. 1939. Collecting and handling seeds of wild plants. For. Pub. 5. Washington, DC: USDA Civilian Conservation Corps. 42 p.
- Olson DF. 1974. Baccharis, baccharis: In: Schopmeyer CS, tech. coord. Seeds of woody plants in the United States. Agric. Handbk. 450. Washington, DC: USDA Forest Service: 244-246.
- Panetta FD. 1979. Germination and seed survival in the woody weed, groundsel bush (Baccharis halimifolia L.). Australian Journal of Agricultural Research 30: 1067-1077.
- Panetta FD. 1990. The effects of shade upon seedling growth in groundsel bush (Baccharis halimifolia L.) Australian Journal of Agricultural Research 28(4): 681-690.
- Radford ÁE, Ahles HE, Bell CR. 1964. Guide to the vascular flora of the Carolinas. Chapel Hill: University of North Carolina Book Exchange.
- Sundberg S. 1993. Baccharis. In: Hickman JC, ed. The Jepson manual: higher plants of California. Berkeley: University of California Press: 209-210.
- USDA Forest Service. 1948. Woody-plant seed manual. Misc. Pub. 654. Washington, DC. 416 p.
- Van Auken ÖW, Bush JK. 1990. Influence of light levels, soil nutrients, and competition on seedling growth of Baccharis neglecta (Asteraceae). Bulletin of the Torrey Botanical Club 117(4): 438–444.
- Westman WE, Panetta FD, Stanley TD. 1975. Écological studies on reproduction and establishment of the woody weed, groundsel bush (Baccharis halimifolia L.: Asteraceae). Australian Journal of Agricultural Research 26: 855-870.

Fabaceae—Pea family

Bauhinia L.

bauhinia

Kristina F. Connor

Dr. Connor is a plant physiologist at the USDA Forest Service's Southern Research Station, Auburn University, Alabama

Growth habit, occurrence, and use. There are about 600 species of the bauhinia genus found in the tropical regions of the world (Larson 1974). The genus includes trees, vines, and shrubs that are frequently planted for their showy flowers and ornamental foliage (Bailey 1941; Neal 1965). Practical usage of the bark of orchidtree as an astringent in tanning and dyeing and of the leaves and flower buds as a vegetable has been reported (Bailey 1941). Seeds of some bauhinia species have served as a human food source (malucreeper, B. vahlii Wight & Arn.) (Ramasastri and Shenolikar 1974); a source of vitamin A (butterfly bauhinia) (Essien and Fetuga 1989); and as a possible pest control agent (malucreeper) (Freedman and others 1979). Butterfly bauhinia is used for fuelwood on Puerto Rico and for fences on Jamaica (Little and Wadsworth 1964), but it is considered a weed on Guam (McConnell and Muniappan 1991). Four species, all small evergreen or deciduous trees, have been planted in the continental United States (table 1). Hawaii has 13 species of introduced bauhinias (Neal 1965), whereas Puerto Rico has at least 5 (Francis and Liogier 1991).

Flowering and fruiting. The large 5-petaled orchid-like flowers of bauhinias occur in racemes and range in color from white to deep purple and yellow. The fruits

(figure 1) are flat and dark, and dehiscent or indehiscent legumes (pods) varying in length from 8 to 60 cm (Bailey 1941). Flowers of butterfly bauhinias have only 1 fertile

Figure I—Bauhinia variegata, orchidtree: flowers and legumes (from Little and others 1974).



| Scientific name & synonym(s) | Common name(s) | Occurrence |
|---|--|---|
| B. megalandra Griseb. B. multinervia (Kunth) DC. | bauhinia petite flambouyant | Carribean basin |
| B. monandra Kurz B. kappleri Sagot Caspareopsis monandra (Kurz) Britt. & Rose | butterfly bauhinia, pink bauhinia, pink orchidtree | Native of SE Asia; planted in Hawaii, escaped & naturalized in Puerto Rico & throughout the West Indies |
| B. purpurea L. Phanera purpurea (L.) Benth. Caspareopsis purpurea (L.) Pittier | purple bauhinia | Native of SE Asia from India to China; planted in Florida, Hawaii, Puerto Rico, the Virgin Islands, & elsewhere in tropical America |
| B. variegata L. | orchidtree, poor-man's-orchid, mountain-ebony | Native from India to China; planted in Florida & Hawaii; escaped & naturalized in Puerto Rico & the Virgin Islands |

| Table 2—Bo | auhinia, bauhinia: flov | ver and fruit morpho | logy | |
|--------------|-------------------------|-------------------------------------|------------------------|---|
| Species | Flowering time | Petal color | Fertile stamens/flower | Legume |
| B. monandra | All year | Pink with red dots | I | 15–30 cm long, pointed at apex, twists as opens |
| B. purpurea | Autumn & winter | Deep pink to purple | e 3–4 | 15–30 cm long, black, thin, twists as opens |
| B. variegata | Autumn to spring | Purple variegated with red & yellow | 5–6 | 13–30 cm long, thin, pointed on both ends |

stamen per flower and a calyx splitting along one side (Little and Wadsworth 1964; table 2). Flowers of purple bauhinias have 3 to 4 fertile stamens and a 2-parted calyx, whereas those of orchidtrees have 5 to 6 fertile stamens/flower and a calyx that splits on one side (Little and others 1974; Neal 1965). Information on pollinators is scarce, but Heithaus and others (1982) report that *B. ungulata* L. is pollinated by bats and that 59.4% of flowers examined show evidence of herbivory.

Butterfly bauhinia seeds are elliptic, flat, and 1 cm long; fruits are present throughout the year (Little and Wadsworth 1964). Purple bauhinia seeds are shiny-brown, rounded, flat, and range in length from 1.3 to 1.6 cm; flowering and fruiting occur in autumn and winter months (Little and others 1974). Orchidtree seeds are fairly large, about 1.3 cm in diameter, and the fruits mature in late spring or early summer. *Bauhinia megalandra* seeds are shown in figure 2 and 3. Rugenstein and Lersten (1981) report the presence of stomata on the seeds and pods of purple bauhinias and orchidtrees. In general, bauhinia seeds contain high amounts of linoleic and oleic fatty acids and low amounts of myristic and linolenic fatty acids (Balogun and Fetuga 1985;

Ramasastri and Shenolikar 1974; Sherwani and others 1982; Zaka and others 1983).

Collection, storage, and germination. Seeds may be stripped from unopened legumes (pods). Some and others (1990) reported satisfactory germination after 52 weeks when seeds of *Bauhinia rufescens* Lam. were scarified using 97% sulfuric acid (H₂SO₄), washed, dried, sealed into containers, and stored at 4 °C. Another study determined that seeds of orchidtree had a higher germination percentage when stored after cleaning; however, viability was lost within 3 years (Athaya 1985). Because Bauhinia is a hard-seeded Fabaceae, dry seeds should store well for many years. Loss of viability after 3 years could be attributable to high moisture content or mechanical damage. Germination studies of orchidtree using excised embryos produced results comparable to experiments using intact seeds (Babeley and Kandya 1986). Francis and Rodríguez (1993) reported excellent germination of bauhinia without scarification (table 3).

Nursery practices. Bauhinias species grow easily from seeds and bloom within 3 to 4 years (Bailey 1941). Some species can be propagated from suckers but rarely from cuttings.

Figure 3—Bauhinia megalandra, bauhinia: longitudal drawing of seed section.

1.5

cm

Seed coat

Cotyledon



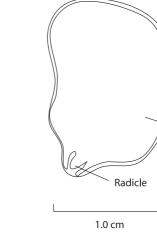


Figure 2—Bauhinia megalandra, bauhinia: seed.

Table 3—Bauhinia, bauhinia: seed and germination data

| | Seed | ds/wt | Germi | nation * |
|--------------|-------|-------|---------------|------------|
| Species | /kg | /lb | Period (days) | Percentage |
| B. monandra | 5,680 | 2,576 | 4 | 100 |
| B. þurþurea | 4,670 | 2,118 | 4 | 99 |
| B. variegata | 4,950 | 2,245 | 4 | 77 |

Source: Francis and Rodríguez (1993).

 Sample size = 100; germinated on filter paper; germination recorded when radicle emerged from seed

References

- Athaya CD. 1985. Ecological studies of some forest tree seeds: 2. Seed storage and viability. Indian Journal of Forestry 8(2): 137–140 [Forestry Abstracts 47: 3250; 1986].
- Babeley GS, Kandya AK. 1986. Excised-embryo test of seed germinability: an evaluation through the seeds of six dry-deciduous tropical forest tree species. Journal of the Japanese Forestry Society 68(5): 197–199 [Forestry Abstracts 47: 5543; 1986].
- Bailey LH. 1941. The standard cyclopedia of horticulture. New York: MacMillan, 1200 p.
- Balogun AM, Fetuga BL. 1985. Fatty acid composition of seed oils of some members of the Leguminosae family. Food Chemistry 17(3): 175–182 [Nutritional Abstracts and Review Series A 55: 6146; 1985].
- Essien Al, Fetuga BL. 1989. Beta-carotene content and some characteristics of under-exploited seed oils of forest trees in Nigeria. Food Chemistry 32(2): 109–116 [Forestry Abstracts 50: 5676; 1989].
- Francis JK, Liogier HA. 1991. Naturalized exotic tree species in Puerto Rico. Gen. Tech. Rep. SO-82. New Orleans: USDA Forest Service, Southern Forest Experiment Station. 12 p.
- Francis JK, Rodríguez A. 1993. Seeds of Puerto Rican trees and shrubs: second installment. Res. Note SO-374. New Orleans: USDA Forest Service, Southern Forest Experiment Station. 5 p.
- Freedman B, Nowak LJ, Kwolek WF, Berry EC, Guthrie WD. 1979. A bioassay for plant-derived pest control agents using the European corn borer. Journal of Economic Entomology 72(4): 541–545 [Rev. Applied Entomology, Series A: 1973+].
- Heithaus ER, Stashko E, Anderson PK. 1982. Cumulative effects of plant–animal interactions on seed production by *Bauhinia ungulata*, a neotropical legume. Ecology 63(5): 1294–1302 [Herbage Abstracts 1973+].

- Larson SS. 1974. Pollen morphology of Thai species of *Bauhinia* (Caesalpiniaceae). Grana 14: 114–131.
- Little EL Jr, Wadsworth FH. 1964. Common trees of Puerto Rico and the Virgin Islands. Agric. Handbk. 249. Washington DC: USDA Forest Service: 168–170.
- Little EL Jr, Woodbury RO, Wadsworth FH. 1974. Trees of Puerto Rico and the Virgin Islands. Agric. Handbk. 449. Washington DC: USDA Forest Service: 266–269.
- McConnell J, Muniappan R. 1991. Introduced ornamental plants that have become weeds on Guam. Micronesia 3 (supplement): 47-49 [Weed Abstracts 41: 3097; 1992].
- Neal MC. 1965. In gardens of Hawaii. Honolulu: Bishop Museum Press. 924 p.
- Ramasastri BV, Shenolikar IS. 1974. Nutritive value of two unusual foods: adda (*Bauhinia vahlii*) and marking nut (*Semecarpus anacardium*) kernels. Indian Journal of Medical Research 62(11): 1673–1677 [Nutritional Abstracts and Review 1973–1976].
- Rugenstein SR, Lersten NR. 1981. Stomata on seeds and fruits of *Bauhinia* (Leguminosae: Caesalpinioideae). American Journal of Botany 68(6): 873-876 (Seed Abstracts 9: 575: 1989)
- 873–876 [Seed Abstracts 9: 575; 1989].
 Sherwani MRK, Siddiqui SF, Ahmad I, Hasan SQ, Osman SM. 1982. Studies on Leguminosae seed oils. Journal of the Oil Technologists' Association of India 14(2): 66–67 [Tropical Oil Seeds Abstracts 1976+].
- Some LM, Sary H, Bellefontaine R. 1990. Cold chamber storage of seeds of six Sahelo-Sudanese tree species. Bois et Forets des Tropiques 225: 42–46 [Forestry Abstracts 53: 6262].
- Zaka S, Saleem M, Śhakir N, Khan SA. 1983. Fatty acid composition of Bauhinia variegata and Bauhinia malabarica seed oils: comparison of their physico-chemical properties. Fette Seifen Anstrichmittel 85(4): 169–170 [Tropical Oil Seeds Abstracts 1976+].

Berberidaceae—Barberry family

Berberis L.

barberry

Don Minore and Paul O. Rudolf

Dr. Minore retired from USDA Forest Service's Pacific Northwest Research Station; Dr. Rudolf (deceased) retired from the USDA Forest Service's North Central Forest Experiment Station

Growth habit, occurrence, and use. The barberries include about 500 species of spiny or unarmed, evergreen or deciduous shrubs (rarely small trees) native to Asia, Europe, North Africa, and to North, Central, and South America (Ahrendt 1961). Some authorities consider that the genus *Mahonia*, consisting of about 100 species that closely resemble the barberries, should be a section of *Berberis* (Hitchcock and others 1964), whereas others consider *Mahonia* to be a separate genus (Ahrendt 1961). The USDA plant nomenclature system (USDA NRCS 1999) separates them into 2 separate genera, and that is the authority used for this manual (table 1). Thus, *Mahonia* is treated separately in a later chapter. The barberry genus is essentially diploid, with 2n = 28 (Cadic 1992). Many interspecific hybrids are known, such as those between Japanese and

common barberries (*B.* × *ottawensis* Scheid.), and Japanese barberry and Julian berberis (Rehder 1940). There are more than 60 crosses within *Berberis*, 6 in *Mahonia*, and 4 "mahoberberis" hybrids (Ahrendt 1961).

Several barberry species are grown as ornamentals because of their handsome foliage and often attractive flowers or fruits (Bailey 1939; Rehder 1940; Schlosser and others 1992). Barberries also are of value for wildlife food (Decker and others 1991), cover, and erosion-control planting. However, Japanese and common barberries, as "invasive aliens," are considered by many to be noxious weeds (Mack 1991). The names, heights, habits, and ripe fruit colors of some common species are listed in table 1.

A yellow dye can be extracted from barberry roots, and the plants contain many alkaloids (Hussain and others 1984;

| Scientific name & synonym | Common name(s) | Height at maturity (m) | Growth habit | Color of ripe fruits |
|--|--|---------------------------|--------------|----------------------|
| B. buxifolia Lam. | boxleaf barberry | 0.6–2.1 | Deciduous | Pruinose blue |
| B. candidula (C.K. Schneid.) C.K. Schneid. | paleleaf barberry | 0.6–1.2 | Evergreen | Purplish, bloomy |
| B. circumserrata (C.K. Schneid.) C.K. Schneid. | cutleaf barberry | 0.6–0.9 | Deciduous | Pale red |
| B. darwinii Hook. | Darwin barberry | 1.5-2.4 | Evergreen | Pruinose blue |
| B. gagnepainii C.K. Schneid. | black barberry | 0.9-1.8 | Evergreen | Pruinose blue |
| B. gilgiana Fedde | wildfire barberry | 1.8-2.4 | Deciduous | Reddish |
| B. julianiae Schneid. | Julian barberry, wintergreen barberry | 1.8–3.0 | Evergreen | Bluish-black |
| B. koreana Palibin. | Korean barberry | 1.2–1.8 | Deciduous | Bright red |
| B. sargentiana C.K. Schneid. | Sargent barberry | 1.8-2.7 | Evergreen | Black |
| B. thunbergii DC. B. trifoliata Moric. | Japanese barberry | 0.9–1.8 | Deciduous | Bright red |
| B. tricanthophora Fedde | threespine barberry | 0.9-1.5 | Evergreen | Bluish-black |
| B. vernae C.K. Schneid. | Verna barberry | 0.9-1.2 | Deciduous | Pale red |
| B. verruculosa Hensl. & E.H. Wilson | warty barberry | 0.9–1.8 | Evergreen | Violet-black |
| B. vulgaris L. | common barberry, European barberry | 1.8–3.0 | Deciduous | Scarlet or purple |

Sources: Ahrendt (1961), Dirr (1990), Dirr and Heuser (1987), Garrett (1969), Hitchcock and others (1964), McMinn (1951), Rehder (1940), Rudolf (1974), Vines (1960).

Ikram 1975; Kostalova and others 1986; Pitea and others 1972). Some of those alkaloids (for example, berberine and jatrorrhizine) are used for medicinal purposes (Ikram 1975; Liu and others 1991). Other barberry extracts may significantly reduce infection with fireblight—*Erwinia amylovora* (Burrill) Winslow et al.—infection when applied as bactericides (Mosch and Zeller 1989). Three species that have been used for conservation planting but are now often considered invasive are listed in table 2. Many of the barberries are alternate hosts for the black stem rust—*Puccinia graminis* Pers:Pers.—of grains, but common barberry is the most susceptible species (LHBH 1976). Some species (for example, Korean barberry and Japanese barberry) are resistant (Rehder 1940).

Flowering and fruiting. Perfect yellow flowers are borne in the spring in racemes, panicles, umbels, fascicles, or individually, depending on the species (Ahrendt 1961). Stamens are contact-sensitive, and they respond to a tactile stimulus by snapping toward the stigma (Fleurat-Lessard and Millet 1984; Lebuhn and Anderson 1994; Millet 1976, 1977). Fruit set and fruit weight are improved by spraying with 200 ppm gibberellic acid (GA₃) at full bloom and again 15 and 30 days later (Malasi and others 1989). The fruit is a berry with one to several seeds (figure 1). Late-fruiting plants often contain more seeds per berry than early-fruiting plants in common barberry; and late-fruiting, large-berried plants may disperse seeds more efficiently than early-fruiting plants with smaller berries (Obeso 1989). Predation by fly larvae (diptera: Tripetidae) tends to increase with increasing number of seeds in the fruit, however, and individual developing seeds have a greater average probability of escaping predation when they occur singly in fruits (Herrera 1984). Fruits having the least number of seeds contain the highest amounts of edible pericarp (Malasi and Paliwal 1984). Starch is not present, but polyfructans are characteristic of barberry fruits (Srepel and Mijatovic 1975). Soluble sugar and anthocyan levels increase while those of chlorophyll and berberine decrease during the ripening of those fruits (Chandra and Todaria 1983).

Good fruit crops are borne almost annually. They ripen in the summer and autumn (table 2). In New Zealand, the proportion of mature flowers that survive to produce ripe fruit and the proportion of ripe fruit taken by birds may be higher in introduced, naturalized barberry species than in most other species with similar reproductive ecology that are growing within their natural range (Allen and Wilson 1992). As a result, establishment of seedlings of Darwin barberry may exceed that of native shrub and tree species in New Zealand (Allen 1991). The presence of a waxy bloom does

Figure I—Berberis thunbergii, Japanese barberry: longitudinal section through 2 seeds in a berry.

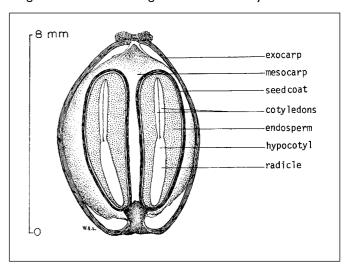


Figure 2—Berberis thunbergii, Japanese barberry: seedling development at 1 and 16 days after germination.

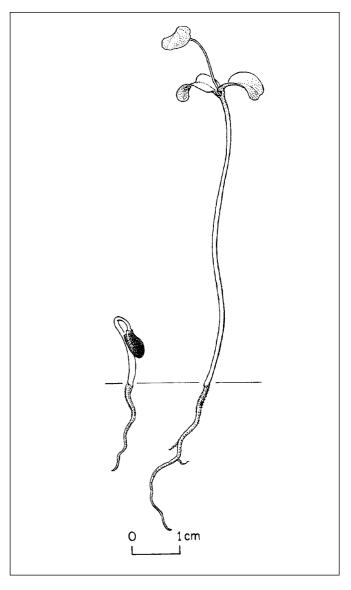


 Table 2—Berberis, barberry:
 phenology of flowering and fruiting for 3 species

| Species | Origin | Location | Flowering | Fruit ripening |
|---------------|----------|-----------------------------------|---------------------------------|-----------------------------|
| B. koreana | Korea | NE US & Carver Co., Minnesota | May-early June | Sept-Oct |
| B. thunbergii | Japan | Japan SE US NE US & Germany | Apr–June Mar–Apr May–June | Oct May–Sept Sept–Nov |
| B. vulgaris | Europe † | NE US & W Europe | Apr–June | Sept–Oct |

Sources: Bailey (1939), Loiseau (1945), McMinn (1951), Mirov and Kraebel (1939), NBV (1946), Ohwi (1965), Plummer and others (1965), Radford and others (1964), Rudolf (1974), Van Dersal (1938), Vines (1960), Wappes (1982), Wyman (1947).

not increase fruit attractiveness, but physical alteration of the fruit surface reduces fruit selection by birds (Allen and Lee 1992). Seed dispersal by both birds and mammals is widespread (Rudolf 1974; Vines 1960).

Collection of fruit; extraction and storage of seeds.

Ripe barberry fruits may be picked by using protective gloves, or they may be flailed onto cloths or receptacles spread beneath the bushes. The ripe fruits may be run through a macerator or blender with water and the pulp then screened out or floated off. The seeds should then be dried superficially and either sown immediately or stored in sealed containers at temperatures slightly above freezing (Heit 1967a; NBV 1946; Rudolf 1974). Seed purity and soundness for the species included here have been as high as 90 to 99% (Davis 1927; Rafn and Son nd; Rudolf 1974). Seeds of Japanese and common barberries remained viable for at least 4 years when held at 1 to 3 °C in sealed containers (Heit 1967b), which indicates that these species are orthodox in storage behavior. Fruit yields, seed yields, and numbers of seeds per weight for 3 species are listed in table 3.

Pregermination treatments. Seeds of some barberry species have embryo dormancy that requires cold stratification to provide prompt germination. Dirr and Heuser (1987) recommend 1 to 2 months for wildfire and Japanese barberries, and 2 to 3 months for boxleaf, paleleaf, cutleaf, Darwin, Julian, and Korean barberries. Germination data for 3 species are found in table 4. However, a simple cold stratification is not always successful. Immature or improperly developed embryos may be present in some barberry seeds, and maximum germination may require warm incubation, followed by cold stratification as in the closely related *Mahonia* genus (Dirr and Heuser 1987; McLean 1967). Under natural conditions, barberry seeds germinate in the spring following seed dispersal (Kern 1921).

Germination tests. Germination of seeds from several barberry species has been tested in sand-filled flats, in petri dishes, on paper or blotters, or in standard germinators. Day temperatures of 16 to 30 °C, night temperatures of 13 to 21 °C, and germination periods of 20 to 95 days have been used. Results are summarized in table 4. For Japanese and common barberries, the Association of Official Seed Analysts (AOSA 1993) recommends germination of excised embryos in covered petri dishes at temperatures of 18 to 22 °C for 10 to 14 days. This method may be satisfactory for other barberry species.

Nursery practice. Whole berries or (preferably) cleaned seeds may be sown in the fall, or stratified seeds may be sown in the spring. Injury from molds is more likely if whole berries are used (Chadwick 1936). Fall-sown beds should be mulched until germination begins (NBV 1946). The seeds should be covered with 0.3 to 1.3 cm ($^{1}/_{8}$ to $^{1}/_{2}$ in) of soil plus 0.6 cm ($^{1}/_{4}$ in) of sand (Rudolf 1974). Germination is epigeal (Terabayashi 1987), and seedlings develop rapidly (figure 2). In a sowing of common barberry, 22% of the seeds survived to produce shrubs (Swingle 1939). Barberries may be field-planted as 2+0 stock (Rudolf 1974).

The barberries can be propagated from rooted stem cuttings. Several deciduous species are best rooted when propagated from softwood cuttings collected in the summer, but many of the evergreen species root better when hardwood cuttings are collected in the autumn or winter (Dirr and Heuser 1987). Both should be treated with indole butyric acid (IBA) rooting hormone in talc or in solution.

^{*} Fruits of these 3 species often remain on bushes over winter.

[†] To 1,525 m in the Alps.

| Table 3 —Be | Table 3—Berberis, barberry: seed yield data | eld data | | | | | | | | |
|------------------------|---|----------|--------------------|-------------------|----------|-------|-------|-------------------------------|---------------|---------|
| | | | | | | | Cle | Cleaned seeds(x 1,000)/weight | 1,000)/weight | |
| | Place | Fruit w | Fruit wt/fruit vol | Seed wt/fruit vol | ruit vol | ~ | Range | Average | age | |
| Species | collected | kg/hl | nq/q | kg/hl | nq/qI | /kg | /lp | /kg | /IIb | Samples |
| B. koreana | Carver Co., MN | 39 | 30 | 4 | ٣ | 1 | I | 84 | 38 | 2 |
| B. thunbergii | SN | 9-15 | 16–25 | I | I | 55–82 | 25–37 | 64 | 29 | 2+ |
| B. vulgaris | NS | I | I | I | I | 75–90 | 34-41 | 84 | 38 | 2 |
| Source: Rudolf (1974). | 1974). | | | | | | | | | |

| | Cold | : | | • | | • | | | à | ; | | |
|---------------|-----------|-------|-----------------------|-----------------|-----------------------------|-------|-----------|---------|----------------|--------------------------------|--------|------------------|
| | strati- | Daily | Germi | nation | Germination test conditions | tions | Germinati | on rate | 60 % | Germination rate % germination | | |
| | fication* | light | | Ten | Temp (°C) | | Amount | | Avg | | Purity | Purity Soundness |
| | (days) | (hrs) | Medium | Day | Day Night | Days | (%) | Days | Days (%) | Samples | (%) | % |
| B. koreana | 09 | 91 | Sand or perlite | 9 | 91 | 20 | 64 | 9 | 88 | _ | 26 | 95 |
| B. thunbergii | 06 | | Wet paper or sand 24† | 24 [†] | 13‡ | 4 | 1 | I | 8 | 4 | 93 | 95 |
| B. vulgaris | 40 | 1 | Wet paper or sand 24† | 24 | 13+ | 4 | I | I | 16 | 2+5 | 1 | 96 |

Sources: Davis (1927), Heit (1968a,b), McLean (1967), Mirov and Kraebel (1939), Morinaga (1926), Plummer and others (1968), Rafn and son (nd), Rudolf (1974), Swingle (1939), Vines (1960).

* Cold stratification temperatures ranged from -1 to 5 °C.

† Twenty-one to 27 °C during the day and 10 to 16 °C during the night.

References

- Ahrendt T. 1961. Berberis and Mahonia: a taxonomic revision. Journal of the Linnean Society of London, Botany 57(369): 1-410.
- Allen RB. 1991. A preliminary assessment of the establishment and persistence of Berberis darwinii Hook., a naturalized shrub in secondary vegetation near Dunedin, New Zealand. New Zealand Journal of Botany 29(4): 353-360.
- Allen RB, Lee WG. 1992. Fruit selection by birds in relation to fruit abundance and appearance in the naturalised shrub Berberis darwinii. New Zealand Journal of Botany 30(2): 121–124.
- Allen RB, Wilson JB. 1992. Fruit and seed production in Berberis darwinii Hook., a shrub recently naturalized in New Zealand. New Zealand Journal of Botany 30(1): 45-55.
- AOSA [Association of Official Seed Analysts]. 1993. Rules for testing seeds. Journal of Seed Technology 16(3): I-II3.
- Bailey LH. 1939. The standard cyclopedia of horticulture. New York Macmillan. 3639 p.
- Cadic A. 1992. Breeding for ever-red barberries (Berberis spp.). Acta Horticulturae 320: 85-90.
- Chadwick LC. 1936. Improved practices in propagation by seed. American
- Nurseryman 62(8): [3]—4; (9): 5–6; (10): 7–8; (12): [3]–9.
 Chandra P, Todaria NP. 1983. Maturation and ripening of 3 Berberis species from different altitudes. Scientia Horticulturae 19(1/2): 91–96.
- Davis OH. 1927. Germination and early growth of Cornus florida, Sambucus canadensis, and Berberis thunbergii. Botanical Gazette 84: 225-263.
- Decker SR, Pekins PJ, Mautz WW. 1991. Nutritional evaluation of winter foods of wild turkeys. Canadian Journal of Zoology 69(8): 2128-2132.
- Dirr MA. 1990. Manual of woody landscape plants: their identification, ornamental characteristics, culture, propagation, and uses. 4th ed. Champaign,
- IL: Stipes Publishing. 1007 p.
 Dirr MA, Heuser CW Jr. 1987. The reference manual of woody plant propagation: from seed to tissue culture. Athen, GA: Varsity Press. 239 p.
- Fleurat-Lessard P, Millet B. 1984. Ultrastructural features of cortical parenchyma motor cells in stamen filaments of Berberis canadensis and tertiary pulvini of Mimosa pudica. Journal of Experimental Botany 35(158): 1332–1341.
- Garrett EC. 1969. Unpublished observation. Rapid City, SD: USDA Forest Service, Rocky Mountain Forest and Range Experiment Station.
- Heit CE. 1967a. Propagation from seed: 8. Fall planting of fruit and hard-
- wood seeds. American Nurseryman 126(4): 12-13, 85-90. Heit CE. 1967b. Propagation from seed: 11. Storage of deciduous tree and shrub seeds. American Nurseryman 126(10): 12-13, 86-94.
- Heit CE. 1968a. Propagation from seed: 15. Fall planting of shrub seeds for successful seedling production. American Nurseryman 128(4): 8-10, 70-80.
- Heit CE. 1968b. Thirty-five year's testing of tree and shrub seeds. Journal of Forestry 66(8): 632-634.
- Herrera CM. 1984. Selective pressures on fruit seediness: differential predation of fly larvae on the fruits of Berberis hispanica. Oikos 42(2): 166-170.
- Hitchcock CL, Cronquist A, Ownbey M, Thompson JW. 1964. Vascular plants of the Pacific Northwest: 2. Salicaeae to Saxifragaceae. Seattle: University of Washington Press. 597 p.
- Hussain SF, Yasmin A, Saigol MA, Shanshul HK. 1984. Berberine content of Berberis species from Punjab and other forests. Pakistan Journal of Forestry 34(4): 239-242 [Biological Abstracts. 81(2): AB-760, Ref. 164351
- Ikram M. 1975. A review on the chemical and pharmacological aspects of genus Berberis. Planta Medica 28(4): 353-358 [Biological Abstracts 61(11):6461, Ref. 62253].
- Kern FD. 1921. Observations of the dissemination of the barberry. Ecology 2: 211-214.
- Kostalova D, Hrochova V, Tomko J. 1986. Tertiary alkaloids of Mahonia aquifolium (Pursh) Nutt. III. Chemical Papers 40(3): 389-394.
- Lebuhn G, Anderson GJ. 1994. Anther tripping and pollen dispensing in Berberis thunbergii. American Midland Naturalist 131(2): 257-265. LHBH [Liberty Hyde Bailey Hortorium]. 1976. Hortus third: a concise dic-
- tionary of plants cultivated in the United States and Canada. New York: Macmillan. 1290 p.
- Liu CX, Xiao PG, Liu, GS. 1991. Studies on plant resources, pharmacology and clinical treatment with berbamine. Phytotherapy Research 5(5): 228-230.
- Loiseau J. 1945. Les arbres et la forêt. Paris: Vigot Freres. 204p.
- Mack RN. 1991. The commercial seed trade: an early disperser of weeds in the USA. Economic Botany 45(2): 257-273.
- Malasi CB, Paliwal GS. 1984. Seed and pericarp correlation and influence of growth substances in Berberis asiatica. Geophytology 14(2): 132-136.

- Malasi CB, Chauhan JS, Paliwal GS. 1989. Influence of growth substances on pollen germination, fruit-set and fruit growth in Berberis asiatica Roxb. Indian Journal of Forestry 12(1): 29-33.
- McLean A. 1967. Germination of forest range species from southern British Columbia. Journal of Range Management 20(5): 321-322.
- McMinn HE. 1951. An illustrated manual of California shrubs. Berkeley: University of California Press. 663 p.
- Millet B. 1976. Kinetic study of the curve of Mahonia aquifolium (Pursh) Nutt. stamens electrically stimulated. Annales Scientifique de l'Universite de Besancon, Botanique 3(17): 75-80 [Biological Abstracts 68(5): 3095,
- Millet B. 1977. A scanning electron microscope survey of the surface of the staminal filament in some Berberidaceae: Comparison with other sensitive organs. Compte Rendu des Seances de la Societe de Biologique et des Ses Filiales 171(3): 580-84 [Biological Abstracts 65(8): 4336, Ref. 44154].
- Minore D. 1994. Unpublished observation. Corvallis, OR: USDA Forest Service, Pacific Northwest Research Station.
- Mirov NT, Kraebel CJ. 1939. Collecting and handling seeds of wild plants. For. Pub. 5. Washington, DC: Civilian Conservation Corps. 42 p.
- Morinaga T. 1926. Effect of alternating temperatures upon the germination of seeds. American Journal of Botany 13: 141–158.
- Mosch J, Zeller W. 1989. Bekampfung des Feuerbrandes (Erwinia amylovora) mit ausgewahlten Pflanzenextrakten. Nachrichtenblatt des Deutschen Pflanzenschutzdienstes [Braunschweig] 41(8/9): 149–151 [Horticultural Abstracts 1991 061-01390].
- NBV [Nederlandsche Boschbouw Vereeniging]. 1946. Boomzaden: Handleiding inzake het oogsten, behandelen, bewaren en uitzaaien van boomzaden. Wageningen, The Netherlands: Ponsen and Looijen. 171 p.
- Obeso JR. 1989. Fruit removal and potential seed dispersal in a southern Spanish population of Berberis vulgaris ssp. Australis (Berberidaceae). Acta Oecologica, Oecologica Plantarum 10(3): 321–328 [Biological Abstracts 89(1):AB-281, Ref. 2707].
- Ohwi J. 1965. Flora of Japan. Washington, DC: Smithsonian Institution. 1067 p.
- Pitea M, Petcu P, Goina T, Preda N. 1972. Dünnschictchromatographische Untersuchungen der Alkaloide von Berberis vulgaris. Planta Medica 21(2): 177181 [Biological Abstracts 54(6): 3187, Ref. 33072].
- Plummer AP, Christensen DR, Monsen SB. 1968. Restoring big-game range in Utah. Pub. 68-3. Salt Lake City: Utah Division of Fish and Game.
- Radford AE, Ahles HE, Bell CR. 1964. Guide to the vascular flora of the Carolinas. Chapel Hill: University of North Carolina Book Exchange. 333 p.
- Rafn J & Son. [nd, circa 1928]. Skovfrökontoret's fröanalyser gennem 40 Aar, 1887–1927. Copenhagen: Udfört paa Statsfrökontrollen i Köbenhavn. 5 p.
- Rehder A. 1940. Manual of cultivated trees and shrubs hardy in North America. 2nd ed. New York: Macmillan. 996 p.
- Rudolf PO. 1969. Unpublished observation. St. Paul: USDA Forest Service, North Central Forest Experiment Station.
- Rudolf PO. 1974. Berberis, barberry, mahonia. In: Schopmeyer CS, tech. coord. Seeds of woody plants in the United States. Agric. Handbk. 450. Washington, DC: USDA Forest Service: 247-251.
- Schlosser WE, Blatner KH, Zamora B. 1992. Pacific Northwest forest lands potential for floral greenery production. Northwest Science 66(1):
- Srepel B, Mijatovic D. 1975. Reserve polysaccharides in the fruit of the genus *Berberis*. Acta Pharmaceutica Jugoslavica 25(3): 189–191 [Biological Abstracts 62(3):1226, Ref. 12315].
- Swingle CF, comp. 1939. Seed propagation of trees, shrubs, and forbs for conservation planting. SCS-TP-27. Washington, DC: USDA Soil Conservation Service. 198 p.
- Terabayashi S. 1987. Seedling morphology of the Berberidaceae. Acta Phytotaxonomica et Geobotanica 38(0): 63-74 [Biological Abstracts 85(7): AB-121, Ref. 65180].
- USDA FS [USDA Forest Service]. 1999. The PLANTS database. Baton Rouge, LA: USDA Natural Resources Conservation Service, National Plant Data Center [website available at http://plants.usda.gov/plants].

 Van Dersal WR. 1938. Native woody plants of the United States: their ero-
- sion control and wildlife values. Misc. Publ. 303. Washington, DC: USDA. 362 p.
- Vines RA. 1960. Trees, shubs, and woody vines of the Southwest. Austin: Texas Press. 1104 p.
- Wappes L. 1932. Wald und Holz ein Nachschlagebuch für die Praxis der Forstwirte, Holzhändler und Holzindustriellen. Volume 1. Berlin: J. Neumann. 872 p.
- Wyman D. 1947. Seed collection dates of woody plants. Arnoldia 7(9): 53-56.

Betulaceae—Birch family

Betula L.

birch

Robert P. Karrfalt

Mr. Karrfalt is director of the USDA Forest Service's National Seed Laboratory, Dry Branch, Georgia

Growth habit, occurrence, and use. The birchgenus—*Betula*—consists of about 40 to 50 species of deciduous trees and shrubs occurring in the cooler parts of the Northern Hemisphere (Weaver 1978). Several species produce valuable lumber. Other species are useful for ornamental plantings because of their attractive growth habit, foliage, and bark. Nearly all species provide food and cover for wildlife, and some are valuable because they seed-in promptly on harvested or burned lands. The 14 species native to the Unites States are listed in table 1, along with several species that are introduced or are referenced in the seed literature.

Flowering and fruiting. The flowers are monoecious and borne in catkins. Staminate catkins are formed in late summer or autumn, remain naked during winter, and open after considerable elongation in the spring (table 2). The pistillate catkins, which are cone-like with closely overlapping scales, are born terminally on short, spur-like lateral branches and appear with the leaves (table 2). When the female catkins (strobiles) ripen in late summer or autumn (table 2), they become brown and woody and are either erect or pendulous (figure 1). Each scale may bear a single small, winged nut (seed) (figures 2 and 3) that is oval, with 2 persistent stigmas at the apex. The seeds turn from greenish tan to light brown or tan when mature (Brinkman 1974). Seeds disperse from late fall until the following spring (Houle and Payette 1990; Matlack 1989). Although seeds can begin to disperse in late summer, these early-shed seeds may be of poor quality. Seeds of yellow birch shed in August were found to not be viable. Viable seeds were not released in meaningful amounts until September, with the maximum of good seeds being released in October (Houle and Payette 1990). After seedfall, the strobiles slowly disintegrate on the trees, with the axes persisting on the branchlets.

Seed production. Birch tends to flower at the relatively young age of 10 to 15 years (Lepisto 1973) (table 3).

Some individuals are precocious in flowering and this appears to be under genetic control (Huhtinen and Yahyaoglu 1974). Clausen (1980) reported on a progeny test of 147 open-pollinated yellow birch families from 21 stands. He found that some female-flowering began at 6 years from seed, but this occurred in only 1% of the trees. By age 9, 14% of the trees were producing seeds. Male-flowering commenced 1 year later than female-flowering. Seedlings from northern sources tended to flower earlier than those from southern sources. In greenhouse conditions with irrigation, fertilization, and CO₂-enriched air, European white birch seedlings have produced male catkins as early as 9 months and commercial quantities of seed at 5 years (Lepisto 1973).

Birches are known to hybridize readily. These hybrids appear to be at least partially fertile, allowing for the production of second generation hybrids and backcrossing to the parent species (Barnes and others 1974).

The holartic lygaeid—*Kleidocerys resedae* (Panzer)—feeds on the seeds of European white birch and cause premature drop of catkins and seed failure. The feeding does not affect the vigor of the parent plant, even though the insects can be quite numerous and visible (Wheeler 1976).

Seed production is usually regular and abundant. Bjorkbom and others (1965) reported that paper birch produced a higher proportion of viable seeds in good seed years than it did during poor seed years. The percentage of viable birch seeds can be estimated by examining the seeds on a light table (Patterson and Bruce 1931). The seeds are primarily dispersed by wind as they are shed from the catkins. Wind can also blow seeds along the surface of the snow up to 80 m from the mother tree. This secondary dispersal may be the more effective method; it has been predicted to increase sweet birch seed dispersal by a factor of 3.3 over that of aerial dispersal alone (Matlack 1989). Ford and others (1983) trapped about 5% of the total seed-fall from round-leaf birch at nearly 100 m from the parent tree.

| Table I —Betula, birch: nomenclatur | e and occurrence | |
|---|--|--|
| Scientific name & synonym(s) | Common name(s) | Occurrence |
| B. alleghaniensis Britt. B. lutea Michx. F. | yellow birch | Newfoundland to SE Manitoba, S to NE Iowa N Illinois & Delaware: mtns to Tennessee |
| B. borealis Spach | northern birch | Massachusetts, New Hampshire, Vermont, Maine, N to Nova Scotia, Newfoundland, Quebec, & Labrador |
| B. davurica Pall. | Dahurian birch | Temperate China, Japan, & Russian Federation |
| B. ermanii Cham. | Erman birch | NE China, Japan, Korea, Russian Federation in Chita, Kamchatka, Sakhalin, Yakutia-Sakha, & Bryansk |
| B. lenta L. | sweet birch, black birch, cherry birch | S Maine to S Ontario, S to E Ohio & Delaware; mtns to N Alabama & Georgia |
| B. mandshurica var. japonica (Miq.) Rehder B. alba var. japonica Miq. B. japonica Siebold ex H.J.P. Winkl. B. japonica var. Kamtschatica (Regel) H.J.P. Winkl. B. platyphylla var. japonica (Miq.) H. Hara | Japanese white birch, Asian white birch | Japanese islands of Hokkaido & Honshu; Russian Siberia in Kamchatka, Magadan, & Sakhalin |
| B. platyphylla var. kamtschatica (Regel) H. H. B. maximowicziana Regel | monarch birch | Japanese islands of Hokkaido & Honshu; Kurile Islands, Russia |
| B. minor (Tuckerman) Fern. B. saxophila Lepage B. papyrifera var. minor (Tuckerman) S. Wats. & Coult. | dwarf white birch | New York, New Hampshire, Maine, New Brunswick, N to Ontario, Quebec, Newfoundland, & Labrador |
| B. murrayana Barnes & Dancik | Murray birch | Michigan |
| B. nana L. | bog birch, swamp birch, | Newfoundland to Alaska, S to higher mtns |
| B. gladulosa Michx. B. exilis Sukatschev B. michauxii Sarg. B. glandulosa var. hallii (T.J. Howell) C.L. Hitchc. B. glandulosa var. sibirica (Ledeb.) Schneid. B. nana ssp. exilis (Sukaczev) Hutten B. nana var. sibirica Ledeb. | dwarf birch | of California, Colorado, & Maine |
| B. papyrifera var. neoalaskana | Alaska birch | Alaska, Alberta, N British Columbia, Manitoba, W Northwest Territory, NW |
| (Sarg.) Raup B. nigra L. | river birch, black birch, water birch | Ontario, Saskatchewan, & Yukon Territory Connecticut to E Iowa & SE Kansas, S to E Texas. E to N Florida |
| B. occidentalis Hook. B. beeniana A. Nels B. fontinalis Sarg. B. papyrifera Marsh. ssp. occidentalis (Hook.) Hulten B. occidentalis var. inopina (Jepson) C.L. Hitchc. B. papyrifera var. occidentalis (Hook.) Sarg. | water birch | Alaska, Canada, W US, E to the Dakotas, Nebraska, Colorado, & New Mexico |
| B. papyrifera Marsh. B. cordifolia Regel | paper birch, canoe birch, | Newfoundland to Canada, S to Washington & E to North Dakota, NE Iowa & New England; |
| B. alba var. cordifolia (Regel) Regel B. pendula Roth B. verrucosa Ehrh. | silver birch, white birch European white birch | locally in other states in N Europe to Japan |
| B. populifolia Marsh. | gray birch, white birch, wire birch | Nova Scotia to S Ontario, S to N Ohio, Pennsylvania, & Delaware |

| Scientific name & synonym(s) | Common name | Occurrence |
|--|--|--|
| B. pubescens Ehrh. B. alba L. B. tortusa Ledeb. | downy birch | N & central Europe to E Siberia |
| B. pumila L. B. pumila var. glandulifera Regel (Gleason) B. glandulifera (Regel) Butler B. nana var. glandulifera (Regel) Boivin B. glandulosa var. glandulifera (Regel) Gleason | swamp birch, glandulose birch, bog birch, swamp birch | W Quebec to British Columbia, S to Montana E to North Dakota & N New York |
| B. uber (Ashe) Fern. Betula x utahensis Britt. (pro sp.) B. andrewsii A. Nels. B. piperi Britt.; B. (commixta Sarg. B. occidentalis var. fecunda Fern. B. papyrifera var. subcordata (Rydb.) Sarg. | roundleaf birch northwestern paper birch | Smyth Co., Virginia Yukon Territory, S through British Columbia, Alberta, Saskatchewan, Washington, Idaho, Montana, Oregon, Wyoming, & Utah |

| Species | Location | Flowering | Fruit ripening | Seed dispersal |
|-------------------|-------------------|-----------|----------------|-------------------|
| B. alleghaniensis | Mid-range | Apr–May | Aug-Oct | Sept-Spring |
| B. davurica | Japan | May | Oct | |
| B. lenta | Mid-range | Apr-May | Aug-Sept | Sept-Nov |
| B. nana | Mid-range | June-Aug | Aug-Oct | Sept-Mar |
| B. nigra | N part of range | Apr-May | May–June | May–June |
| B. þaþyrifera | Mid-range | Apr–June | Aug-Sept | Aug-Spring |
| B. pendula | Russia & Finland | Apr–June | July-Aug | July-Sept |
| B. populifolia | Mid-range | Apr-May | Sept-Oct | Oct to mid-winter |
| B. pubescens | Germany & Finland | May-June | Aug-Sept | Fall-Winter |
| B. þumlia | Mid-range | May-June | Sept-Oct | Oct-Mar |

Although an abundance of seeds can be found in the forest soil, these seeds are short-lived. Most seeds are nonviable after the second or third year (Granstrom 1987; Granstrom and Fries 1985; Johnson 1975; Moore and Wein 1977; Perala and Alm 1989; Steijlen and Zackrisson 1986). The abundance of seeds in the forest soil is, therefore, likely supported by regular replenishment from new crops (Komarova 1986). A rare case of excessive seed production has been observed to lead to crown deterioration and reduced growth of the parent trees (Gross 1972).

Seed collection. Birch seeds are collected by picking or stripping the strobiles from standing trees or shrubs or from trees recently felled in logging operations. This is best done while strobiles are still green enough to hold together. Because ripe strobiles shatter readily, they are usually put

directly into bags rather than allowed to fall onto the ground or tarps, which can result in loss of the seeds. However, seeds can also be collected from paved surfaces in urban areas.

Seed extraction. Freshly collected strobiles can be subject to heating because they usually are at least somewhat green. They should be spread out to dry for several weeks until they begin to disintegrate. Low relative humidity is the most important factor in drying the strobiles. Matlack (1989) found that sweet birch strobiles released their seeds at low humidity anywhere in the temperature range of –14 to 16 °C. Once the strobiles begin to fall apart, they can be shattered by rubbing or shaking, and the seeds can be separated from most of the scales and debris by screening and fanning. Round-hole screens of the following sizes have

Figure I—Betula, birch: ripe female strobiles; B. pendula, European white birch (top right); B. populifolia, gray birch (bottom left); B. papyrifera, paper birch (bottom middle); and B. lenta, sweet birch (bottom right).



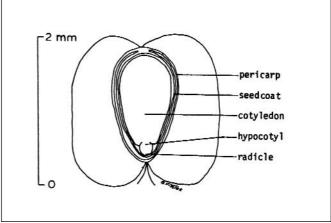


Figure 2—Betula, birch: winged nuts of B. pendula, European white birch (top left); B. pumila, low birch (top center); B. populifolia, gray birch (top right); B. nana, bog birch (middle); B. nigra, river birch (middle center); B. pubescens, hairy birch (middle right); B. lenta, sweet birch (**bottom left**); B. papyrifera, paper birch (**bottom center**); and B. alleghaniensis, yellow birch (bottom right), enlarged.



proved satisfactory for the following species: glandulose birch, 2.38 mm (#6); yellow birch, 3.2 mm (#8); river birch, 4 mm (#10); paper birch, 3.2 mm (#8); European white and downy birches, 2.6 mm (~#7). The remaining scales can be removed by fanning (Brinkman 1974). Any stems can be removed with an indent cylinder. Very careful adjustment

Figure 3—Betula nigra, river birch: longitudinal section through a nut (seed).



with a column blower or a specific gravity table can upgrade the seedlot. Birch seeds are very small and light, with the number per weight and yield per volume varying considerably among species (table 4).

Seed storage. Heit (1967) reported that birch seeds apparently stored best at 1 to 3% moisture content and temperatures of 2.2 to 3.3 °C. Other tests with sweet, paper, and gray birches are in basic agreement with this position, thus indicating that birch seeds are orthodox in storage behavior. Seeds of these 3 species were found to keep for $1^{1/2}$ to 2 years at room temperature if the moisture content was between 1 and 5%. If the moisture content was much higher, germination dropped even though the seeds were stored at 1.7 to 4.4 °C (Brinkman 1974). Slightly higher moisture content seems possible if freezer storage is used. One lot each of yellow, sweet, and paper birch seeds was successfully stored in the USDA Forest Service's National Tree Seed Laboratory seed bank for about 15 years with moisture contents between 5 to 9% at -8 °C (table 5). A lower moisture content would probably have been better, because the paper birch seeds began to deteriorate at 15 years and were discarded at 17 years. Liquid nitrogen storage also appears to be an option for the birch seeds (Iriondo and others 1992).

Pregermination treatment. It has been known for over 50 years that prechilling (that is, stratification) improved germination of birch seeds (Brinkman 1974). Several sources (Brinkman 1974; Heit 1967; ISTA 1996) state that light during germination is able to reduce or replace the need for prechilling to obtain complete germination. The barriers to germination in European white birch are removed by light or stratification (Black 1956; Black and Wareing 1954, 1955). However, prechilling can still be an important procedure. For example, Vanhatalo and others

Table 3—Betula, birch: height, seed-bearing age, and seed crop frequency **Minimum** Height at Year first seed-bearing Years between **Species** maturity (m) cultivated age (yr) large seedcrops 40 2 B. allenghaniensis 30 1800 B. davurica 19.5 1883 2 B. lenta 24 1759 40 1-2 1.8 1880 B. nana B. nigra 30 1736 15 2 B. papyrifera 21 1750 Long B. pendula 19.5 15 2-3 B. populifolia 12 1750 8 B. pubescens 19.5 1789 15 2-3 1-2 B. pumila 3 1762

Sources: Brinkman (1974), Wappes (1932), Yelenosky (1961).

| Table 4—Betula, bi | rch: seed yield | l data | | | | | | | |
|--------------------|-----------------|----------|------------------------------|-------------|-------|-------|---------|--|--|
| | | | Cleaned seeds (1,000)/weight | | | | | | |
| | Seeds/fi | ruit vol | Ra | Average | | | | | |
| Species | kg/hl | lb/bu | /kg | /lb | /kg | /lb | Samples | | |
| B. alleghaniensis | 1.3–4.5 | 1.0-3.5* | 612–1,995 | 278–907 | 990 | 450 | 24 | | |
| B. davurica | _ | _ | 1,518–1,672 | 690–760 | 1,595 | 725 | 2+ | | |
| B. lenta | _ | _ | 975-2053 | 443-933 | 1,421 | 646 | 13 | | |
| B. nana | _ | _ | 6,547-11,253 | 2,976-5,115 | 8,446 | 3,839 | 3 | | |
| B. nigra | _ | _ | 631-1,206 | 287-548 | 825 | 375 | 13 | | |
| B. papyrifera | 2.6-9.4 | 2.0-3.4* | 1,342-9,064 | 610–4,120 | 3,036 | 1,380 | 28 | | |
| B. pendula | | | | | | | | | |
| (de-winged) | _ | _ | 3,332-11,088 | 1,510-5,040 | 5,317 | 2,417 | 154+ | | |
| (winged) | _ | _ | 1,606-1,892 | 730–860 | 1,749 | 795 | 10 | | |
| B. populifolia | _ | _ | 7,878-10,846 | 3,581-4,930 | 9,363 | 4,256 | 2 | | |
| B. pubescens | _ | _ | 1,650-9,900 | 750-4,500 | 3,784 | 1,720 | 45 | | |
| B. pumila | _ | _ | 3,072–7,634 | 1,396–3,470 | 5,328 | 2,422 | 4 | | |

Sources: Brinkman (1974), NBV (1946), Rafn & son (1928).

(1996) found that not only did prechilling result in faster and higher germination, but it also improved the ability to germinate at temperatures below the optimum.

Furthermore, the birch genus is divided into 2 groups in regards to prechilling: those that will germinate in the dark with adequate prechilling and those that require light. For example, European white birch (Black and Wareing 1955, Vaartaja 1956) and paper birch (Bevinton and Hoyle 1981) can germinate in the dark, whereas monarch and Japanese white birches and Erman birch require light regardless of prechilling (Nagata and Black 1977; Nagata and Tsuda 1975; Odani and Anma 1986). Giberellic acid (GA₃) in concentrations of 50 to 100 ppm could substitute for the light with Erman birch (Odani and Anma 1986). However, in the light-obligatory group, the sensitivity to light is markedly

increased by providing prechilling (Nagada and Black 1977). Therefore, prechilling can reduce the requirement for light when growing plants under artificial conditions. This might provide some cost savings during the germination phase by reducing lighting expense. Reducing the light requirement might also allow birch to be germinated in a greenhouse with other plants that had low light requirements. On the other hand, if there is not time for pregermination chilling, then light sufficient to keep dark periods less than about 6 hours may fully replace the need for prechilling.

It is important to know a seedlot's characteristics well when making the refined manipulations of light and prechilling suggested above, for prechilling beyond 3 weeks can lead to increased dormancy and obligatory use of light

^{*} De-winged seeds.

Table 5—Betula, birch: germination of 3 seedlots stored for 8 years at the USDA Forest Service's National Tree Seed Laboratory, Dry Branch, Georgia

| Species | Moisture content (%) | Prechilling (days) | Percent germination |
|-------------------|----------------------|--------------------|---------------------|
| B. alleghaniensis | | | |
| 1974 | _ | _ | _ |
| 1977 | 5.0 | 0 | 45 |
| 1983 | | 63 | 70 |
| 1988 | 7.0 | 63 | 67 |
| 1991 | _ | 0 | 32 |
| 1992 | _ | 0 | 56 |
| 1992 | _ | 21 | 58 |
| B. lenta | | | |
| 1974 | _ | 30 | 54 |
| 1977 | _ | _ | |
| 1983 | _ | 63 | 72 |
| 1988 | 7.9 | 63 | 67 |
| 1991 | _ | _ | _ |
| 1992 | _ | 0 | 45 |
| 1992 | _ | 63 | 37 |
| B. papyrifera | | | |
| 1974 | _ | _ | _ |
| 1977 | 7.0 | 0 | 76 |
| 1977 | | 63 | 82 |
| 1983 | _ | 63 | 87 |
| 1988 | 8.9 | _ | _ |
| 1991 | | 0 | 4 |
| 1991 | | 63 | 16 |
| 1992 | | 0 | 18 |
| 1 | | | |

in some sources of paper birch (Bevington 1986; Bevington and Hoyle 1981). Although light use was obligatory in these sources of paper birch, the seeds were well sensitized to the light and germination was prompt and complete. Bevington (1986) further found that seeds from different sources varied in the range of temperatures at which they would germinate. Seeds from northern sources were able to germinate over a wider range of temperatures than those from southern sources, mostly because they could germinate at cooler temperatures. Sensitivity to light did not seem to be related to geographic source but was universally enhanced in proportion to the length of prechilling, at least up to 6 weeks as demonstrated by faster and higher germination (Bevington 1986).

Prechilling temperatures need to be close to 2 or 3 °C. A rise in temperature to even 5 °C can increase the time needed to effectively overcome the dormancy (Bevington and Hoyle 1981; Vanhatalo and others 1996).

Germination tests. The use of light during the test can reduce or eliminate the need for prechilling. However, because some seedlots may benefit from prechilling, a test with and a test without prechilling are frequently recommended (AOSA 1998; ISTA 1996). Tests should be made on germination paper or sand at alternating temperatures of 30

°C for 8 hours and 20 °C for 16 hours with light supplied during the 30 °C period. Testing by AOSA rules requires planting 4 dishes of 100 seeds each. Should the seedlot be less than 98% pure, then a partial purity analysis must be done to acquire the needed pure seeds for the germination test. Because catkin bracts are not removed from many seedlots, the seedlots have low purity and ISTA prescribes testing by weighed replicate. In the weighed replicate test, 0.10 g of seed are planted in each of the 4 replicates. The number of normal seedlings per weight of seeds is then reported instead of a germination percentage. The results of some published test data are presented in table 6.

Nursery practice. Birch seeds can be sown after collection in the late summer or fall, or in the spring after prechilling for 4 to 8 weeks. Seeds are broadcast and covered as lightly as possible, with about 3 mm ($^{1}/_{16}$ to $^{3}/_{16}$ in) of soil. The seeds can be sown without covering (Brinkman 1974) if adequate irrigation can be supplied, which provides more light to the seed. Germination is epigeal (figure 4) and usually complete in 4 to 6 weeks after spring-sowing. Birch seedlings require light shade for 2 to 3 months during the first summer. Tree percent is low; only 15 to 20% of European white birch and downy birch seeds will produce 1+0 seedlings (Deasy 1954; Wappes 1932). A seedling density of 278 to 500/m² (25 to 45/ft²) is desirable (Heit 1964). Stock usually is field planted as 1+0 or 2+0 seedlings. Birch seeds have shown marked sensitivity to herbicides and insecticides (Weinberger and others 1978; Weinberger and Vladut 1981).

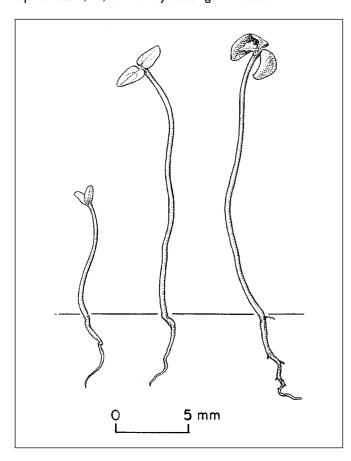
In a study of open-pollinated families of yellow birch (Wearstler and Barnes 1977), heavier seeds produced taller seedlings immediately after germination. Seeds from mountain and more northern sources germinated earlier, but the seedlings tended to be shorter. The shorter seedlings and faster germination were generally associated with shorter growing season.

Cherry leaf roll virus is known to be transmitted through seeds. Transmission of this pathogen is highly variable and not generally strong. Two generations were estimated to be enough for the disease to be lost from a population of European white birch (Cooper and others 1984).

Germination on adverse sites. Environmental disturbances caused by mining operations and air pollution create conditions that have been suspected of interferring with normal seed germination for birch. The germination of European white and downy birches was found to be inhibited by high zinc concentrations (Brown and Wilkins 1986). Such heavy metal concentrations were thought to be a major reason for lack of colonization of these 2 species on mine

| | Prechill | Daily | Germination conditions | | Germination | | | | |
|---------------------------------------|------------------|---------------|------------------------|------------|------------------|--------------------------|-------------------|--------------|---------------|
| Species | period (days) | light (hr) | Medium | Ter Day | mp (°C) Night | Days | Avg (%) | Samples | Purity (%) |
| B. alleghaniensis | 30–0 None | 8+ 8+ | Sand — | 32 30 | 15 20 | 30–40 14–28 | 27 59 | 22 3 | 56 60 |
| B. davurica | None | 8+ | _ | 30 | 20 | 14–8 | 18 | 4 | _ |
| B. lenta | 40-70 | 8+ | Sand | 32 | 15 | 30 | 43 | 13 | 72 |
| B. nana | (over winter) | _ | Sand | 30 | 20 | 30 | 24 | I | _ |
| | None | 20 | Perlite | 24 | 18 | 30 | 3 | 5 | _ |
| B. nigra | 30–60 None | 8+ 20 | Sand Perlite | 30 24 | 20 18 | 30 30 | 34 73 | 13 35 | 42 — |
| B. papyrifera | 60–75 None | 8+ 8+ | Sand Paper pads | 32 | 15 | 30 -4 0 40 | 47 | _ | 24 — |
| B. pendula | 30–40 None | 8+ 8+ | Sand | <u> </u> | 20 | 30–40 | 30 36 | 10+ 143 | 68 |
| B. populifera | 60–90 | 8+ | Sand | 30 | 20 | 40 | 64 | 3 | _ |
| B. pubescens | 30–60 None | 8+ 8+ | | 30 25 | 20 15 | 30 30 | 40 87 | 44 17 | 69 — |
| B. <i>pumila</i> var. glandulifera | None | 20 | Perlite | 24 | 18 | 30 | 31 | 4 | 38 |

Figure 4—Betula populifoliaa, gray birch: seedling development at 1, 10, and 40 days after germination.



spoil in Wales. On the other hand, Scherbatskoy and others (1987) found that heavy metals and low pH did not reduce germination of yellow or paper birch seed samples taken in Vermont. Reduced regeneration of these 2 species had been associated with low soil pH and increasing concentrations of heavy metals believed to be caused by air pollution. In fact, pH of 3 produced germinations higher than controls or pH values of 4 or 5. Growth of gray birch on coal mine spoils in Pennsylvania is likely to be inhibited by the high temperatures of the soil surface(Pratt 1986).

References

- Ahlgren CE.1957. Phenological observations of nineteen native tree species. Ecology 38(4): 622-628.
- AOSA [Association of Official Seed Analysts]. 1998. Rules for testing seeds. Association of Official Seed Analysts. Lincoln Nebraska. 123 p.
- Barnes BV, Danick BP, Sharik TL. 1974. Natural hybridization of yellow birch and paper birch. Forest Science 20: 215-221.
- Bevington J. 1986. Geographic differences in the seed germination of paper birch (Betula papyrifera). American Journal of Botany 73(4): 564-573.
- Bevington JM, Hoyle MC. 1981. Phytochrome action during prechilling induced germination of Betula papyrifera Marsh. Plant Physiology 67:
- Bjorkbom JC, Marquis DA, Cunningham FE. 1965. The variability of paper birch seed production, dispersal, and germination. Res. Pap. NE-41. Upper Darby, PA: USDA Forest Service, Northeastern Forest Experiment Station. 8 p.
- Black M. 1956. Interrelationships of germination inhibitors and oxygen in the dormancy of seeds of Betula. Nature 178 (4539): 924–925.
- Black M, Wareing, P. F. 1954. Photoperiodic control of germination in seed of birch (Betula pubescens Ehrh.). Nature 174(4432): 705-706.
- Black M, Wareing P F. 1955. Growth studies in woody species: 8. Photoperiodic control of germination in Betula pubescens Ehrh. Physiologia Plantarum 8(2): 300-316.
- Brinkman KA. 1974. Betula, birch. In: Schopmeyer CS, tech coord. Seeds of woody plants of the United States. Agric. Handbk. 450. Washington, DC: USDÁ Forest Service: 316-320.
- Brown MT, Wilkins DA. 1986. The effects of zinc on germination, survival and growth of Betula seed. Environmental Pollution (Series A) 41: 53-61.
- Clausen KE. 1980. Survival, growth, and flowering of yellow birch progenies in an open-field test. Silvae Genetica 29: 3-4.
- Cooper JI, Massalski PR, Edwards M. 1984. Cherry leaf roll virus in the female gametophyte and seed of birch and its relevance to vertical virus transmission. Annals of Applied Biology 105: 55-64.
- Damberg EF. 1915. Lesovodi-lyubiteli. Rukovodstvo ki sbory drevesnykh semyan, posevy i posadke lesnykh porod [in Russian; Planting and seeding of forest species.] 64 p. Petrograd.
- Deasy JJ. 1954. Notes on the raising of forest trees in the nursery. Irish Forestry | | (1): 10-19.
- Fernald ML. 1950. Gray's Manual of Botany. 8th ed. New York: American Book Co. 1632 p.
- Ford RH, Sharik TL, Feret PP. 1983. Seed dispersal of the endangered Virginia round-leaf birch (Betula uber). Forest Ecology and Management 6:
- Gorshenin NM. 1941. Agrolesomelioratsiya [in Russian; Agro-forest melioration]. Moscow. 392 p.
- Granstrom A. 1987. Seed viability of fourteen species during five years of storage in a forest soil. Journal of Ecology 75: 321-331.
- Granstrom A, Fries C. 1985. Depletion of viable seeds of Betula pubescens and Betula verrucos sown onto some north onto some north Swedish forest soils. Canadian Journal of Forest Research 15: 1176-1180.
- Gross HL. 1972. Crown deterioration and reduced growth associated with excessive seed production by birch. Canadian Journal of Botany 50: 2431-2437.
- Heit CE.1964. The importance of quality, germinative characteristics and source for successful seed propagation and plant production. International Plant Propagators' Society Proceedings 1964: 74-85.
- Heit CE. 1967. Propagation from seed: 11. Storage of deciduous tree and shrub seeds. American Nurseryman 126(10): 12–13, 86–94. Heit CE. 1968. Thirty-five years' testing of tree and shrub seeds. Journal of
- Forestry 66(8): 632-634.
- Huhtinen O, Yahyaoglu Z. 1974. Das frühe Blühen von aus Kalluskulturen herangezogenen Pflänzchen bei der Birke (Betula pendula Roth.). Silvae Genetica 23(1/3): 32-34.
- Houle G, Payette S. 1990. Seed dynamics of Betula alleghaniensis in a deciduous forest of north-eastern North America. Journal of Ecology 78:
- ISTA [International Seed Testing Association]. 1996. International rules for seed testing 1996. Seed Science and Technology 24 (Suppl.): 1996. Iriondo JM, Perez C, Perez-Garcia F. 1992. Effect of seed storage in liquid
- nitrogen on germination of several crop and wild species. Seed Science and Technology 20: 165-171.

- Johnson EA. 1975. Buried seed populations in the subarctic forest east of Great Slave Lake, Northwest Territories. Canadian Journal of Botany 53: 2933-2941.
- Komarova TA. 1986. Role of forest fires in germination of seeds dormant in the soil. Soviet Journal of Ecology 16(6): 311-315.
- Lepisto M. 1973. Accelerated birch breeding in plastic greenhouses. Forestry Chronicle 49(4): 172-173.
- Matlack GR. 1989. Secondary dispersal of seed across snow in Betula lenta, a gap-colonizing tree species. Journal of Ecology 77: 853-869.
- Moore M, Wein RW. 1977. Viable seed populations by soil depth and potential site recolonization after disturbance. Canadian Journal of Botany 55: 2408-2412
- Nagata H, Black M. 1977. Phytochrome-chilling interaction in the control of seed dormancy of Betula maximowicziana Reg. Journal of the Japanese Forestry Society 59(10): 368–371.
- Nagata H, Tsuda Y. 1975. Action of far-red and blue lights on the germination of Japanese white birch seed. Journal of the Japanese Forestry Society 57(5): 160-163.
- NBV [Nederlandsche Boschbouw Vereeniging]. 1946. Boomzaden: Handleiding inzake het oogsten, behandelen, bewaren en uitzaaien van
- boomzaden. 171 p. Wageningen, The Netherlands: Ponsen and Looijen. Odani K, Anma Y. 1986. Betula ermani seed germination regulated by gibberellin. Journal of the Japanese Forestry Society 68(12): 511-513.
- Patterson C F, Bruce AC. 1931. Rapid methods of determining the percentages of fertility and sterility in seeds of the genus Betula. Science Agriculture (Ottawa) 11:704–708.
- Perala DA, Alm AA. 1989. Regenerating paper birch in the lake states with the shelterwood method. Northern Journal of Applied Forestry 6: 151 - 153
- Pratt CR Jr. 1986. Environmental factors affecting seed germination of gray birch (Betula populifolia) collected from abandoned anthracite coal mine spoils in northeast Pennsylvania. Annals of Applied Biology 108: 649-658
- Rafn J & Son. [nd, circa 1928]. Skovfrökontoret's fröanalyser gennem 40 Aar, 1887–1927. Copenhagen. Udfört paa Statsfrökontrollen i Köbenhavn.
- Sarvas R. 1952. On the flowering of birch and the quality of the seed crop. Commonwealth Institute For: Fenn. 40(7): I–38.
 Scherbatskoy T, Klein RM, Badger GJ. 1987. Germination responses of forest
- tree seed to acidity and metal ions. Environmental and Experimental Botany 27(2): 157-164.
- Steijlen I, Zackrisson O. 1986. Long-term regeneration dynamics and successional trends in a northern Swedish coniferous forest stand. Canadian Journal of Botany 65: 839-848.
- Vaartaja O. 1956. Photoperiodic response in germination of seed of certain trees. Canadian Journal of Botany 34: 377–388.
- Van Dersal WR. 1938. Native woody plants of the United States: their erosion control and wildlife values. Misc. Pub. 303. Washington, DC:
- Vanhatalo V, Leinonen K, Rita H, Nygren M. 1996. Effect of prechilling on the dormancy of Betula pendula seeds. Canadian Journal of Forest Research 26: 1203-1208
- Wald und Holz ein Nachschlagebuch für die Praxis der Wappes L. 1932. Forstwirte, Holzhändler und Holzindustriellen. Vol. I, Berlin: J. Neumann. 872 p.
- Wearstler KA Jr., Barnes BV. 1977. Genetic diversity of yellow birch seedlings in Michigan. Canadian Journal of Botany 55: 2778-2788.
- Weaver RE Jr. 1978. The ornamental birches. Arnoldia 1978. 38(4): 117-131.
- Wheeler AG. 1976. Life history of Kleidocerys resedue on European white birch and Ericaceous shrubs. Annals of Entomological Society of America 69(3): 459-463.
- Weinberger P, Vladut R. 1981. Comparative toxic effects of some xenobiotics on the germination and early seedling growth of jack pine (Pinus banksiana Lamb.) and white birch (Betula papyrifera Marsh.). Canadian Journal of Forest Research 11: 796-804.
- Weinberger P, Pomber L, Prasad R. 1978. Some toxic effects of fenitrothion on seed germination and early seedling growth of jack pine, spruce, and birches. Canadian Journal of Forest Research 8: 243-246.
- Yelenosky G. 1961. Birch seeds will germinate under a water-light treatment without pre-chilling. Res. Note 124. Upper Darby, PA: USDA Forest Service, Northeast Forest Experiment Station. 5 p.

Verbenaceae—Verbena family

Callicarpa americana L.

American beautyberry

Franklin T. Bonner

Dr. Bonner is a scientist emeritus at the USDA Forest Service's Southern Research Station, Mississippi State, Mississippi

Other common names. French-mulberry, Spanish-mulberry, sour-bush, sow-berry.

Growth habit, occurrence, and uses. American beautyberry—Callicarpa americana L.—is a small, woody shrub of the pine forests in the southern coastal plain. It seldom grows taller than 2 or 3 m. The shrub is common underneath the pine overstory and along roads and forest edges, where it grows best. It is found from Virginia to Florida and west to Texas and Oklahoma; it also occurs in the West Indies (Vines 1960). American beautyberry is an important food plant for wildlife, especially birds and eastern white-tailed deer (Odocoileus virginianus) (Blair and Epps 1969; Grelen and Duvall 1966; Halls 1973). The shrub's well-branched root system and drought resistance make it desired for erosion control in some areas (Brown 1945), and it is frequently grown as an ornamental because of the colorful fruits (Dirr and Heuser 1987).

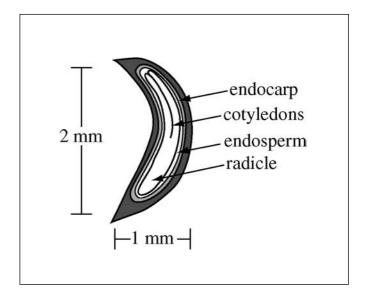
Flowering and fruiting. The small, inconspicuous flowers are borne in axillary, dichotomous cymes about 8 to 36 mm long. Flowering starts in early June and may continue into the fall months, even as the fruits mature in August to November (Dirr and Heuser 1987; Vines 1960). The fruit is a berrylike, globose drupe, about 3 to 6 mm in diameter, that is borne in conspicuous axillary clusters on the current season's growth. The rose to purple, or sometimes white (Brown 1945), fruit color gives this plant its ornamental value. A single fruit cluster may contain as many as 300 fruits, although about 100 is typical. Each fruit usually contains 4 small flattened seeds that are light brown in color and about 1 to 1.5 mm in length (Grelen and Duvall 1966; Vines 1960) (figures 1 and 2). Plants begin to bear fruit as early as 2 years of age, and mature plants may yield over $\frac{1}{2}$ kg (about 1 lb) annually (Halls 1973).

Collection of fruits; extraction and storage of seeds. Fruits can be easily collected by hand in autumn, when their rose to purple color indicates maturity. The soft fruits quickly disintegrate when they are macerated with water. Filled

Figure 1—*Callicarpa americana*, American beautyberry: seeds.



Figure 2—*Callicarpa americana*, American beautyberry: longitudinal section through a seed.



seeds sink in water, and the pulp can be floated off. Any type of macerator should work, even laboratory or kitchen blenders for small lots. There are about 600 seeds/g (17,000/oz), and good cleaning should yield a purity of practically 100%. There are no known storage data for this species, but soil seed bank studies show that the seeds will survive for at least 1 year buried in the soil. This fact, plus the hard seedcoat, suggest that these seeds are orthodox in storage behavior. Long-term storage at temperatures near or below freezing should be successful with seeds that are dried to below 10% moisture content.

Pregermination treatments and germination tests.

The seeds have a hard seedcoat, and germination is relatively slow. One sample stratified for 30 days yielded only 22% germination in 90 days when tested at an alternating temperature of 20 °C at night and 30 °C in the light. Untreated seeds sown in the fall, however, were reported to give excellent germination in the spring (Dirr and Heuser 1987). There are no official test prescriptions for American beautyberry.

Nursery practice. No details of nursery practices for American beautyberry are available, except the successful fall-sowing mentioned above. The small seed size suggests that soil or mulch covers after sowing must be very light. Vegetative propagation is not difficult with this species. Softwood cuttings taken anytime from June to September root well if treated with IBA (1,000 ppm) and placed in a mist bed (Dirr and Heuser 1987).

References

Blair RM, Epps EA Jr. 1969. Seasonal distribution of nutrients in plants of seven browse species in Louisiana. Res. Paper SO-51. New Orleans: USDA Forest Service, Southern Forest Experiment Station. 35 p.

Brown CA. 1945. Louisiana trees and shrubs. Bull. I. Baton Rouge: Louisiana Forestry Commission. 262 p.

Dirr MA, Heuser CW Jr. 1987. The reference manual of woody plant propagation: from seed to tissue culture. Athens, GA: Varsity Press. 239 p.

Grelen HE, Duvall VL. 1966. Common plants of longleaf pine-bluestem range. Res. Pap. SO-23. New Orleans: USDA Forest Service, Southern Forest Experiment Station. 96 p.

Halls LK. 1973. Flowering and fruiting of southern browse species. Res. Paper SO-90. New Orleans: USDA Forest Service, Southern Forest Experiment Station. 10 p.

Vines RA. 1960. Trees, shrubs and woody vines of the Southwest. Austin: University of Texas Press. 1104 p.

Cupressaceae—Cypress family

Calocedrus decurrens (Torr.) Florin

incense-cedar

William I. Stein

Dr. Stein is a forest ecologist emeritus at the USDA Forest Service's Pacific Northwest Research Station, Corvallis, Oregon

Synonyms. Libocedrus decurrens Torr., Heyderia decurrens (Torr.) K. Koch.

Other common names. California incense-cedar, pencil cedar, pecky cedar.

Growth habit, occurrence, and uses. Incense-cedar was once classified as the only species in the genus *Libocedrus* native to the United States (Harlow and others 1979; Little 1979), but recent taxonomic changes have included it as 1 of 3 species in the genus *Calocedrus* Kurz. Regional genetic variation within incense-cedar is small, but 12-year growth of trees from southern California was less than that of trees from more northerly regions (Rogers and others 1994). Recognized cultivars under the former classification include *L. decurrens* cv. *aureovariegata* Beissner, *L. decurrens* cv. *compacta* Beissner, and *L. decurrens* cv. *glauca* Beissner (Harrison and Dallimore 1966; Rehder 1940).

Mature trees of this evergreen conifer vary in height from 15 to 46 m and from 0.3 to 2.13 m in diameter (Jepson 1910; Sargent 1961; Sudworth 1908). A maximum circumference of 12.9 m (van Pelt 2001) and a maximum height of 68.6 m have been reported (Stein 1974). Young trees generally have dense pyramidal to columnar crowns; older trees are characterized by more open, irregular crowns; rapidly tapering trunks with buttressed bases; and deeply furrowed and ridged bark.

The range of incense-cedar spans about 15 degrees of latitude, from the southeastern slopes of Mount Hood in Oregon southward within and adjacent to the Cascade, Siskiyou, coastal, and Sierra Nevada ranges to the Sierra de San Pedro Martír in northwestern Mexico (Griffin and Critchfield 1976; Sudworth 1908). It extends eastward from the coastal fog belt to arid inland parts of central Oregon, northern California, and westernmost Nevada. In elevation, incense-cedar is found from 50 to 2,010 m in the north and from 910 to 2,960 m in the south (Peattie 1953; Powers and Oliver 1990; Sudworth 1908). Incense-cedar grows on many

kinds of soil and is one of the most prominent conifers on serpentine soils. Typically, it is a component of mixed conifer forest and may make up as much as 50% of the total stand (Powers and Oliver 1990).

Trees are harvested primarily for lumber and for round or split wood products. The wood is variable in color, durable, light, moderately soft, uniformly textured, easy to split and whittle, and finishes well. Incense-cedar is also used as a pulp additive and for making a variety of specialty items, the best known being the wooden pencil (Betts 1955; Panshin and others 1964). Boughs, particularly those bearing staminate cones, are harvested commercially for decorations (Schlosser and others 1991), and young trees are a minor component of the Christmas tree trade.

First cultivated in 1853, ornamental specimens with shapely crowns have grown well in many places outside of their native range in the Pacific Northwest—in New England and in the mid-Atlantic region of the United States and western, central, and southern Europe (Edlin 1968; Harrison and Dallimore 1966; Jelaska and Libby 1987; Sargent 1961). Within its native range, incense-cedar is commonly planted for highway landscaping, screenings, and home-site improvement.

Young incense-cedars are sometimes browsed extensively (Stark 1965), but in general, the species rates low to moderate in value as wildlife browse (Longhurst and others 1952; Sampson and Jespersen 1963; Van Dersal 1938). Its seeds are eaten by small mammals (Martin and others 1951) but are not a preferred food of chipmunks (Tevis 1953). Dense understory incense-cedars provide an important source of cover and food for overwintering birds in the western Sierra Nevada (Morrison and others 1989).

Flowering and fruiting. Yellowish green staminate flowers develop terminally on twigs as early as September even before the current year's cones on the same twigs have opened (Stein 1974). These flowers, 5 to 7 mm long, are prominently present "...tingeing the tree with gold during

the winter and early spring..." (Sargent 1961). The inconspicuous pale yellow ovulate flowers also develop singly at tips of twigs. Flowering has been reported to occur as early as December and as late as May (Britton 1908; Hitchcock and others 1969; Mitchell 1918; Peattie 1953; Sargent 1961; Sudworth 1908), but it is not clear how well observers distinguished between flower appearance and actual pollen dissemination. Unopened staminate flowers and open or nearly open ovulate flowers were present on branches collected in the first week of April west of Klamath Falls, Oregon (Stein 1974).

Individual cones (figure 1), each containing up to 4 seeds, are scattered throughout the crown, and mature in a single growing season. As they ripen, their color changes from a medium green to a yellowish green or yellow tinged with various amounts and shades of brown. During opening, the cone becomes reddish brown and acquires a purplish cast. Insect-attacked cones are among the first to change color. Generally, cones of many color shades are found on a tree as opening commences.

Seed dispersal may extend over a lengthy period, from late August through November or later (Fowells and Schubert 1956; McDonald 1992; Mitchell 1918; Powers and Oliver 1990; Sudworth 1908). For example, in 1937 and 1940, respectively, 11 and 32% of the seed had fallen by early October at 1 or 2 California locations, yet 47 and 66% of the total fell after November 11 (Fowells and Schubert 1956). Cutting tests have shown that 14 to 65% of the naturally dispersed seeds appear sound, with higher values coincident with heavy crops (Fowells and Schubert 1956).

The oft-repeated generalization that incense-cedars bear some seeds every year and abundant crops frequently (Betts

Figure I—Calocedrus decurrens, incense-cedar: cones hang singly from branch tips well-dispersed over the crown and contain up to 4 seeds each.



1955; Mitchell 1918; Sudworth 1908; Van Dersal 1938) has not been confirmed by systematic observations made in 3 locations. During a 35-year period on the Stanislaus National Forest in California, incense-cedars bore a heavy or very heavy crop in 7 of those years, a medium crop in 11 years, and a light crop in 17 years (Schubert and Adams 1971). On the Challenge Experimental Forest in central northern California, there were 1 medium to heavy and 9 light to very light crops in 24 years (McDonald 1992). During 15 years on the South Umpqua Experimental Forest in southwest Oregon, there were 2 abundant crops, 1 medium crop, and 12 years with light or no crops (Stein 1974). Generalized statewide reports for California and Oregon show that incense-cedar cone crops are often light and that there is wide geographic variability in crop abundance (Schubert and Adams 1971). During years when crops are reported as light or a failure, scattered cones, even an occasional heavily loaded tree, may be found somewhere.

Flowers and young cones may be damaged or killed occasionally by adverse climatic factors, and squirrels cut some mature cones (Fowells and Schubert 1956). Losses are also caused by sawflies (Augomonoctenus libocedrii Rohw.), juniper scale (*Carulaspis juniperi* Bouche), and leaf-footed bugs (Leptoglossus occidentalis Heidemann) that feed on developing cones and seeds (Furniss and Carolin 1977; Koerber 1963).

Collection of cones. Cones are generally hand-picked from standing or felled trees. Stripping cones or using a cone rake will expedite collection because cones hang dispersed over the crown. The ideal time for collection is the short period when cleavages appear between the scales of many cones on a tree. If large quantities of seeds are needed, both collecting them from plastic sheets spread beneath or enclosing the tree and vacuum-harvesting seeds from the ground merit consideration. Dispersed seeds should be collected promptly to minimize heat damage. To facilitate later seed cleaning, foliage intermixed with cones or seeds should be removed during collection or shortly afterward, before it dries and crumbles.

Cones are normally handled and transported in partly filled open-mesh sacks that facilitate cone expansion and air exchange. Good aeration should be provided around each sack to keep the cones from overheating during storage.

Extraction and storage of seeds. To maintain high seed viability, cones should not be exposed to high temperatures. Under warm, dry conditions, cones will air-dry outdoors or indoors in 3 to 7 days if layered thinly in trays or on sheeting or tarps. Turning or stirring layered cones will

facilitate drying and opening. They may also be kiln-dried at 27 °C or lower (Lippitt 1995).

Seeds separate readily from well-opened cones; moderate tumbling or shaking is helpful. Whether done by improvised methods or in commercial machines, tumbling or shaking should be done gently, preferably at less than 27 °C, because seedcoats of incense-cedar are thin and easily broken.

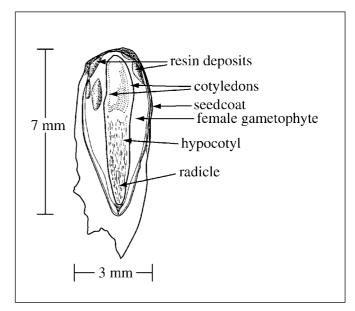
The winged seeds are about 2.5 cm long and nearly one-third as wide (figure 2). Although appearing to have only 1 wing, each seed actually has 2 wings—a long, wide wing extending lengthwise beyond the seed on one side and a narrow, much shorter wing barely merging alongside the first from the opposite side. The wings are persistent and project past the narrow radicle end of the seed rather than from the cotyledon end as in many other conifers (figure 3).

The persistent wings should be left intact. When seeds are run through mechanical de-wingers, the narrow radicle ends may break off along with the wings. This type of damage was the probable cause of the very low viability observed in some lots of de-winged seeds. Damaging effects should be evaluated before using any proposed hand or mechanical de-winging technique.

Figure 2—Calocedrus decurrens, incense-cedar: each seed has 2 wings, a long, wide wing on one side (**right**) and a narrow, much shorter one on the other side (**left**).



Figure 3—Calocedrus decurrens, incense-cedar: longitudinal section showing the radicle located at the narrow end of the seed.



Small particles of debris can be removed from among winged seeds by screening. Sensitive adjustment of an air stream or gravity separator will permit further cleaning and adequate separation of empty from full seeds with wings intact. Purities of 85 to 98% or more have been obtained (Lanquist 1946; Lippitt 1995; Rafn 1915; Toumey and Korstian 1942).

Thirty-five liters (1 bu) of cones weigh 18 to 23 kg (40 to 50 lbs) and yield from 0.45 to 1.36 kg (1 to 3 lb) of seeds (CDF 1969; Tillotson 1925; Toumey and Korstian 1942). A minimum of 14,110 and a maximum of 63,930 seeds/kg (6,400 and 29,000 seeds/lb) were found among 55 samples from northern California weighed by Show in 1918. More recent collections indicate that seeds per weight values differ by seed zone (Lippitt 1995):

| | Average | | Ra | | |
|---|---------|--------|---------------|---------------|--------------|
| Region & seed zone series no. | /kg | /lb | /kg | /lb | - Samples |
| Siskiyou Mtns. & inland north | | | | | |
| coastal range (SZ #300) | 27,270 | 12,368 | 24,820-29,960 | 11,260-13,588 | 41 |
| Sierra Nevada (SZ #500) | 31,820 | 14,433 | 21,540-45,330 | 9,768–20,562 | 36 |
| Southern California & Central Valley (SZ #900) | 33,420 | 15,160 | 24,120–38,760 | 10,940–17,583 | 5 |

Reported averages representing collections made largely in northern and central parts of the species' range vary from 27,270 to 44,450 seeds/kg (12,368 to 20,160 seeds/lb) (CDF 1969; Lanquist 1946; Lippitt 1995; Mitchell 1918; Rafn 1915; Show 1918; Stein 1963; Sudworth 1900; Tillotson 1925; Toumey and Korstian 1942). The smaller averages are probably the most realistic, for samples weighed by several investigators contained only 60 to 67% full seeds either winged or wingless (Lanquist 1946; Show 1918).

Incense-cedar seeds do not keep well in dry storage at room temperature (Shaw 1918), but high viability can be maintained for several years in cool storage. In limited tests, 2 seedlots retained 98% and 74% viability after storage in closed metal containers at 5 °C for 2 and 3 years, respectively, but lost all viability after 8 years (Schubert 1954). It is now common practice to store incense-cedar seeds dried to low moisture content near -18 °C in cloth or plastic bags or in plastic-lined fiberboard containers. Mature, undamaged seedlots have retained viability in cold storage for 10 years at 5 to 9% moisture content (Lippitt 1995); maximum duration before such lots begin losing viability has not been determined.

Pregermination treatments and germination tests.

Standard procedures prescribed by the Association of Official Seed Analysts (1999) for testing incense-cedar seeds include chilling them for 30 days at 2 to 5 °C before germination. Comparison tests showed that prechilling markedly improved total germination and rate of germination of some but not all lots (Stein 1974). Short of making a paired test, there is no way to identify which lots benefit from prechilling and which ones do not. To prepare them for prechilling, seed samples are either (1) placed on a moist substratum in a closed dish; (2) placed in a loosely woven bag or screen surrounded by moist peat, sand, or vermiculite; or (3) allowed to soak for 24 hours in tap water at room temperature, drained, and then placed in a glass or plastic container.

Following prechilling, germination of incense-cedar is determined by subjecting seeds for 28 days to alternating temperatures – 16 hours at 20 °C and 8 hours at 30 °C with 750 to 1250 lux (75 to 125 foot-candles) exposure to coolwhite fluorescent illumination at least during the high-temperature period (AOSA 1999). Tests should be carried out on cellulose paper wadding or blotters in closed germination boxes. Germination for 85 lots now in storage at one nursery has averaged 72% following 8 weeks of naked stratification (Lippitt 1995).

The viability of incense-cedar seeds can also be determined by a tetrazolium test (AOSA 2000). The preparation sequence involves removal of wings from dry seeds fol-

lowed by soaking in water at room temperature for 6 to 18 hours (overnight). Shallow longitudinal cuts are then made on both ends of the seed to expose the embryo. Cut seeds are immersed in a 1% tetrazolium solution and kept in darkness for 6 to 18 hours at 30 to 35 °C. Seeds having a completely stained embryo and a completely stained endosperm are considered viable. Viability determined by the tetrazolium test reveals the seeds' maximum potential and generally is somewhat higher than indicated by a germination test.

Nursery practice and seedling development. Soil fumigation of outdoor beds to combat damping-off and other diseases may or may not be necessary before sowing incense-cedar seeds. Maintenance or replacement of endomycorrhizal fungi is of concern if beds are fumigated. Spring-sowing is now most common even though fall-sown seeds germinated earlier and more uniformly than those sown in the spring and resulting seedlings grew larger in the first season if they escaped damage by late spring frosts (Show 1930). An intermediate approach is to prepare seedbeds in the fall to facilitate early sowing in February or March. Before sowing, seeds are usually stratified naked or in a moist medium at 2 to 5 °C for 30 to 60 days (Lippitt 1995). Well-timed spring-sowings of unstratified seeds have produced satisfactory crops (Show 1930; Stein 1974), but results are less certain. Some spring-sown seeds may hold over to produce seedlings the following spring (Show 1930).

The winged seeds are usually hand-sown in rows. They should be covered about 6 to 12 mm ($^{1}/_{4}$ to $^{1}/_{2}$ in) deep (Show 1930). Burlap mulch proved satisfactory to keep seedbeds moist (Show 1930); sawdust or other mulch material and frequent sprinkler irrigation are currently used.

Incense-cedar can readily be grown in containers to plantable size in one season. Containers about 15 cm (6 in) deep with a volume of 165 to 215 cm³ (10 to 13 in³) are recommended. The seedlings may be started about February in a greenhouse and moved outdoors after 4 to 8 weeks or they may be germinated and grown entirely outdoors.

Germination is epigeal and the radical emerges from the narrow winged end of the seed (figure 4). Young seeds usually have 2, rarely 3, cotyledons (Harlow and others 1979). Leaves about 1.2 cm (0.5 in) long develop along the epicotyl (figure 5). On the first branches, awl-shaped transitional leaves grade into the normal scalelike leaves (Jepson 1910). Seedlings grow 5 to 20 cm (2 to 8 in) tall in the first season and develop a well-branched root system. Young seedlings are fairly resistant to frost and drought (Fowells and Stark 1965; Pharis 1966; Stone 1957). They are preferentially attacked by cutworms, however, and need protection from damping-off (Fowells 1940; Fowells and Stark 1965; Show

Figure 4—*Calocedrus decurrens*, incense-cedar: germinating seed with radicle and hypocotyl emerging from the winged end.

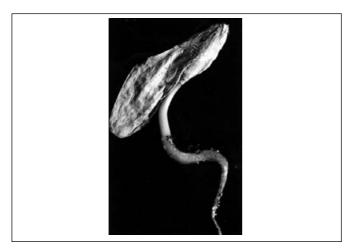
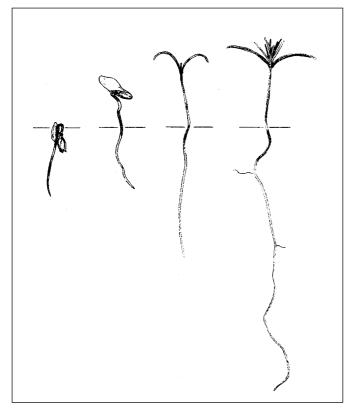


Figure 5—Calocedrus decurrens, incense-cedar: seedling development 4, 7, 10, and 17 days after germination.



1930; Stein 1963). In the north-central Sierra of California, they grew about as well unshaded as with one-fourth shade (Show 1930). In current practice, both bareroot and container seedlings are grown without shade. They should be watered regularly but not to excess. Beds may be weeded entirely by hand or with mechanical and chemical assistance.

Seedbed densities of 270 to 325 seedlings/m² (25 to 30/ft²) are satisfactory for producing 1+0 stock. Densities of

160 to 215 seedlings/m² (15 to 20/ft²) are used for 2+0 stock. Tree percents range from 20 to 75 (Show 1930; Stein 1974). Generally, 2+0 bareroot seedling stock is used for outplanting, but 1+0, 1+1, 2+1, and 1+2 transplants have also been used. Some of the target sizes now used for producing stock include 1+0 (stem caliper 3 mm and top length 13 cm), 2+0 (stem caliper 3.5 cm and top length 20 cm), and 1+1 (stem caliper 4 mm and top length 25 cm). Outplanting in the spring proved best in long-ago tests (Show 1930) and continues to be favored.

Incense-cedar also can be reproduced from cuttings started in November (Nicholson 1984), and responds better than most conifers to cell and tissue culture (Jelaska and Libby 1987).

References

AOSA [Association of Official Seed Analysts]. 1999. Rules for testing seeds. Lincoln, NE: Association of Official Seed Analysts: 126 p.

AOSA. 2000. Tetrazolium testing handbook. Lincoln, NE: AOSA. 21+ p. Betts HS. 1955. Incense-cedar (*Libocedrus decurrens*). American Woods Series. Washington, DC: USDA Forest Service. 4 p.

Britton NL. 1908. North American trees. New York: Henry Holt. 894 p. CDF [California Division of Forestry]. 1969. Seed production and test data provided. Davis, CA: Davis Headquarters Nursery.

Edlin HL. 1968. A modern sylva or a discourse of forest trees. Quarterly Journal of Forestry 62: 145–154.

Fowells HA. 1940. Cutworm damage to seedlings in California pine stands. Journal of Forestry 38: 590–591.

Fowells HA, Schubert GH. 1956. Seed crops of forest trees in the pine region of California. Tech. Bull. 1150. Washington, DC: USDA. 48 p.

Fowells HA, Stark NB. 1965. Natural regeneration in relation to environment in the mixed conifer forest type of California. Res. Pap. PSW-24. Berkeley: USDA Forest Service, Pacific Southwest Forest and Range Experiment Station. 14 p.

Furniss RL, Carolin VM. 1977. Western forest insects. Misc. Pub. 1339. Washington, DC: USDA Forest Service. 654 p.

Griffin JR, Critchfield WB. 1976. The distribution of forest trees in California. Res. Pap. PSW-82 (reprinted with supplement). Washington, DC: USDA Forest Service, Pacific Southwest Forest and Range Experiment Station.

Harlow WM, Harrar ES, White FM. 1979. Textbook of dendrology. 6th ed. New York: McGraw-Hill. 510 p.

Harrison SG, Dallimore EA. 1966. A handbook of Coniferae and Ginkgoaceae. 4th ed. London: Billings and Sons. 729 p.

Hitchcock CL, Cronquist A, Ownbey M, Thompson JW. 1969. Vascular plants of the Pacific Northwest: Part 1. Seattle: University of Washington Press. 914 p.

Jelaska S, Libby WJ. 1987. Control of morphogenesis in Calocedrus decurrens tissue culture. In: Hanover JW, Keathley DE, eds. Genetic manipulation of woody plants. Basic Life Sciences Series 44. New York: Plenum Press: 377–388.

Jepson WL. 1910. The silva of California. Berkeley: The University Press. 480 p.

Koerber TW. 1963. Leptoglossus occidentalis (Hemiptera, Coreidae), a newly discovered pest of coniferous seed. Annals of the Entomological Society of America 56: 229–234.

Lanquist KB. 1946. Tests of seven principal forest tree seeds in northern California. Journal of Forestry 44: 1063–1066.

Lippitt L. 1995. Personal communication. Davis: California Department of Forestry and Fire Protection, Lewis A. Moran Reforestation Center. Little EL Jr. 1979. Checklist of United States trees, native and naturalized.

Agric. Handbk. 541. Washington, DC: USDA Forest Service. 375 p. Longhurst WM, Leopold AS, Dasmann RF. 1952. A survey of California deer herds, their ranges and management problems. Bull. 6. Sacramento: California Department of Fish and Game. 136 p.

Martin AC, Zim HS, Nelson AL. 1951. American wildlife and plants. New York: McGraw-Hill. 500 p.

- McDonald PM. 1992. Estimating seed crops of conifer and hardwood species. Canadian Journal of Forest Research 22: 832–838.
- Mitchell JA. 1918. Incense cedar. Bull. 604. Washington, DC: USDA Forest Service. 40 p.
- Morrison ML, Dahlsten DL, Tait SM, Heald RC, Milne KA, Rowney DL. 1989. Bird foraging on incense-cedar and incense-cedar scale during winter in California. Res. Pap. PSW-195. Berkeley: USDA Forest Service, Pacific Southwest Forest and Range Experiment Station. 10 p.
- Nicholson R. 1984. Propagation notes on *Cedrus deodara* 'Shalimar' and *Calocedrus decurrens*. Plant Propagator 30(1): 5–6. Panshin AJ, De Zeeuw C, Brown HP. 1964. Textbook of wood technology.
- Panshin AJ, De Zeeuw C, Brown HP. 1964. Textbook of wood technology Vol. 1, 2nd ed. New York: McGraw-Hill. 643 p.
- Peattie DC. 1953. A natural history of western trees. Boston: Houghton Mifflin. 751p.
- Pharis RP. 1966. Comparative drought resistance of five conifers and foliage moisture content as a viability index. Ecology 47: 211–221.
- Powers RF, Oliver WW. 1990. Libocedrus decurrens Torr., incense-cedar. In: Burns RM, Honkala BH, tech coords. Silvics of North America. Volume I, Conifers. Agric. Handbk. 654. Washington, DC: USDA Forest Service: 173–180
- Rafn J. 1915. The testing of forest seeds during 25 years, 1887–1912. Copenhagen: Langkjaers Bogtrykkeri. 91 p.
- Rehder A. 1940. Manual of cultivated trees and shrubs hardy in North America. 2nd ed. New York: Macmillan. 996 p.
- Rogers DL, Harry DE, Libby WJ. 1994. Genetic variation in incense-cedar (*Calocedrus decurrens*): 1. Provenance differences in a twelve-year-old common-garden study. Western Journal of Applied Forestry 9(4): 113–117
- Sampson AW, Jespersen BS. 1963. California range brushlands and browse plants. Pub. 4010. Berkeley: University of California, Division of Agriculture and Natural Resources. 162 p.
- Sargent CS. 1961. Manual of the trees of North America (exclusive of Mexico). Volume 1, 2nd corrected edition. New York: Dover. 433 p.
- Schlosser WE, Blatner KA, Chapman RC. 1991. Economic and marketing implications of special forest products harvest in the coastal Pacific Northwest. Western Journal of Applied Forestry 6(3): 67–72.

- Schubert GH. 1954. Viability of various coniferous seeds after cold storage. Journal of Forestry 52: 446–447.
- Schubert GH, Adams RS. 1971. Reforestation practices for conifers in California. Sacramento: California Department of Conservation, Division of Forestry. 359 p.
- Show SB. 1918. The relation of germination in the greenhouse and nursery. Journal of Forestry 16: 319–328.
- Show SB. 1930. Forest nursery and planting practice in the California pine region. Circ. 92. Washington, DC: USDA. 74 p.
- Stark N. 1965. Natural regeneration of Sierra Nevada mixed conifers after logging. Journal of Forestry 63: 456–457, 460–461.
- Stein Wl. 1963. Comparative juvenile growth of five western conifers [PhD thesis]. New Haven, CT: Yale University. 194 p.
- Stein WI. 1974. Libocedrus decurrens Torr., incense-cedar. In: Schopmeyer CS, tech coord. Seeds of woody plants in the United States. Agric. Handbk. 450 Washington, DC: USDA Forest Service: 494–499.
- 450. Washington, DC: USDA Forest Service: 494–499.

 Stone EC. 1957. Dew as an ecological factor: 2. The effect of artificial dew on the survival of *Pinus ponderosa* and associated species. Ecology 38: 414–422.
- Sudworth GB. 1900. The forest nursery: collection of tree seeds and propagation of seedlings. Bull. 29. Washington, DC: USDA Division of Forestry. 63 p.
- Sudworth GB. 1908. Forest trees of the Pacific slope. Washington, DC: USDA Forest Service. 441 p.
- Tevis L Jr. 1953. Stomach contents of chipmunks and mantled squirrels in northeastern California. Journal of Mammalogy 34: 316–324.
- Tillotson CR. 1925. Growing and planting coniferous trees on the farm. Farm. Bull. 1453. Washington, DC: USDA. 38 p.
- Tourney JW, Korstian CF. 1942. Seeding and planting in the practice of forestry. 3rd ed. New York: John Wiley & Sons. 520 p.
- Van Dersal WR. 1938. Native woody plants of the United States, their erosion-control and wildlife values. Misc. Pub. 303. Washington, DC: USDA. 362 p.
- van Pelt R. 2001. Forest giants of the Pacific Coast. Seattle: University of Washington Press: 80–85.

Bignoniaceae—Trumpet-creeper family

Campsis radicans (L.) Seem. ex Bureau

common trumpet-creeper

Franklin T. Bonner

Dr. Bonner is a scientist emeritus at the USDA Forest Service's Southern Research Station, Mississippi State, Mississippi

Synonyms. Bignonia radicans L., Tecoma radicans (L.) Juss.

Other common names. trumpetvine, cowitch vine, trumpet-flower.

Growth habit, occurrence, and uses. Common trumpet-creeper—*Campsis radicans* (L.) Seem. ex Bureau, a deciduous vine—is native from Texas to Florida and north to Missouri, Pennsylvania, and New Jersey (Vines 1960). It has also been introduced into New England (Bonner 1974). The vine is sometimes used in erosion control and as an ornamental, but its greatest value is for wildlife food. Hummingbirds are common visitors to trumpet-creeper flowers.

Flowering and fruiting. The large, orange-to-scarlet, perfect flowers are 5 to 9 cm long and appear from May through September (Bonner 1974; Vines 1960). This species is largely self-sterile, but pollinates well when self and cross pollen are mixed (Bertin and Sullivan 1988). The fruit is a 2-celled, flattened capsule about 5 to 15 cm long (figure 1) that matures from September to November (Vines 1960). The capsules turn from green to gray brown as they mature, and the small, flat, winged seeds (figures 1 and 2) are dispersed chiefly by wind as the mature capsules split open on the vine from October through December (Bonner 1974; Vines 1960). Good seed crops are borne annually.

Collection and extraction. Ripe capsules should be gathered when they turn grayish brown in the fall before splitting open. Seeds can be extracted by hand-flailing. There are approximately 300,000 cleaned seeds/kg (136,000/lb) (Bertin 1990; Bonner 1974). One sample had a purity of 98%, with 52% sound seeds (Bonner 1974). The longevity of common trumpet-creeper seeds in storage is not known, but if the seeds are dried to about 10% moisture content, they should store as well as other orthodox seeds.

Germination and nursery practice. The seeds exhibit some embryo dormancy. Pretreatment is not necessary for germination, but cold, moist stratification for 60 days at 5 to

Figure I—Campsis radicans, common trumpet-creeper: fruit (top) and seed (bottom).


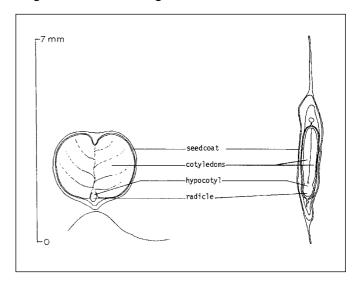


Figure 2—Campsis radicans, common trumpet-creeper: longitudinal section through a seed.



10 °C is recommended for quick and uniform germination (Bonner 1974; Dirr and Heuser 1987). Germination tests in sand have been run for 30 days at 20 °C night and 30 °C day temperatures. Four tests with stratified seeds averaged 66% germination, and germination rate was 51% in 19 days (Vines 1960). Germination is epigeal (figure 3). Seedlings can be grown in nurserybeds from either untreated seeds sown in the fall or from stratified seeds sown in the spring. Some horticultural cultivars are propagated by stem and root cuttings and layering. Softwood cuttings taken in June to September are easily rooted without hormone treatments (Dirr and Heuser 1987).

References


Bertin Rl. 1990. Effects of pollination intensity in Campsis radicans. American Journal of Botany 77: 178–187.

Bertin RI, Sullivan M. 1988. Pollen interference and cryptic self-fertility in Campsis radicans. American Journal of Botany 75: 1140-1147.

Bonner FT. 1974. Campsis radicans, common trumpetcreeper. In: Schopmeyer CS, tech. coord. Seeds of woody plants in the United States. Agric. Handbk. 450. Washington, DC: USDA Forest Service: 260-261.

Dirr MA, Heuser CWJr. 1987. The reference manual of woody plant propagation: from seed to tissue culture. Athens, GA: Varsity Press. 239 p. Vines RA. 1960. Trees, shrubs, and woody vines of the Southwest. Austin: University of Texas Press. I 104 p.

Figure 3—*Campsis radicans*, common trumpet-creeper: seedling development at I and 9 days after germination.



Fabaceae—Pea family

Caragana arborescens Lam.

Siberian peashrub

Donald R. Dietz, Paul E. Slabaugh, and Franklin T. Bonner

Drs. Dietz and Slabaugh (deceased) retired from the USDA Forest Service's Rocky Mountain Forest and Range Experiment Station; Dr. Bonner is a scientist emeritus at the USDA Forest Service's Southern Research Station, Mississippi State, Mississippi

Synonym. Caragana caragana Karst. **Other common names.** caragana, pea-tree.

Growth habit, occurrence, and use. Siberian peashrub—Caragana arborescens Lam.—is one of the most hardy small deciduous trees or shrubs planted on the northern Great Plains (George 1953; Rehder 1940). Introduced into North America in 1752 (Rehder 1940), Siberian peashrub is native to Siberia and Manchuria and occurs from southern Russia to China (Graham 1941). Varieties include the dwarf (C. a. nana Jaeg.) and Lorberg (C. a. pendula Carr.) peashrubs (Kelsey and Dayton 1942). The species readily adapts to sandy, alkaline soil and open, unshaded sites on the northern Great Plains, where it grows to heights of 7 m. It has been planted extensively for shrub buffer strips and windbreaks on farmlands and for hedges and outdoor screening in many towns and cities of the upper mid-West (Dietz and Slabaugh 1974; George 1953). It was also planted for wildlife and erosion control in the Great Lakes region (Graham 1941) and for deer-range revegetation programs in the Black Hills of South Dakota (Dietz and Slabaugh 1974). It is now considered invasive.


Flowering and fruiting. The yellow bisexual flowers appear from April to June. The fruit is a legume (pod) that measures 2.5 to 5 cm (figure 1) and contains about 6 red-dish-brown, oblong to spherical seeds 2.5 to 4.0 mm in diameter (Lindquist and Cram 1967; Ross 1931) (figures 2 and 3). Fruits change in color to amber or brown as they ripen from June to July (Rehder 1940). Seed dispersal is usually completed by mid-August in most areas on the Great Plains. Shrubs take about 3 to 5 years to reach commercial seed-bearing age, and good crops occur nearly every year (Dietz and Slabaugh 1974).

Collection of fruits. The optimum seed collection period for Siberian peashrub is less than 2 weeks—usually in July or early August. Because the fruits begin to split open and disperse the seeds as soon as they are ripe, the legumes should be gathered from the shrubs by hand as

Figure 1—*Caragana arborsecens*, Siberian peashrub: legume.



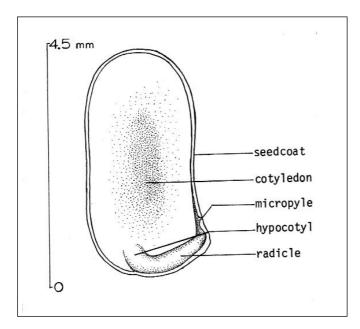
Figure 2—Caragana arborsecens, Siberian peashrub: seed



soon as the first ones begin to open (Dietz and Slabaugh 1974).

Extraction and storage of seeds. The legumes should be spread out to dry in a protected area until they pop open. The seeds can then be extracted easily by light maceration or beating. Legume fragments and other trash can be removed with aspirators, air-screen cleaners, or fanning mills. The average number of cleaned seeds per weight ranges from 28,700 to 48,500/kg (13,000 to 22,000/lb), with a purity of 97 to 100% (Dietz and Slabaugh 1974). A yield

Figure 3—Caragana arborsecens, Siberian peashrub: longitudinal section through a seed.



of 13 to 20 kg of seeds/100 kg (13 to 220 lb/100 lb) of fresh legumes has also been reported.

Seeds of Siberian peashrub, like those of other legumes, are orthodox in storage behavior. Studies in Canada have shown that the seeds remain viable for at least 5 years when stored dry at room temperatures. Germination of seedlots stored this way was 94% after 1 and 2 years and 93% after 5 years (Cram 1956). For the best long-term storage, seeds should be stored dry in polyethylene bags (or other sealed containers) at –18 to 4 °C, with a moisture content between 9.6 and 13.5% (Lindquist and Cram 1967).

Pregermination treatments and germination testing.

For a leguminous species, Siberian peashrub does not have a very impermeable seedcoat. Untreated seeds will germinate in 15 days after sowing, but the best germination (87 to 100% in 5 days) can be obtained by soaking seeds for 24 hours in cold or hot (85 °C) water (Dirr and Heuser 1987). Successful germination has also been reported after acid scarification, cold stratification for 2 weeks, or fall planting (Dietz and Slabaugh 1974; Dirr and Heuser 1987; Hamm and Lindquist 1968; Lindquist 1960). Certain pesticides, such as captan and thiram, can apparently increase germination, possibly by inhibiting seed-borne disease (Cram 1969). The official testing prescription for Siberian peashrub seeds calls for clipping or filing through the seedcoat on the cotyledon end, soaking these seeds in water for 3 hours, then germinating them for 21 days at alternating temperatures of 20/30 °C (ISTA 1993). Germination tests have also been carried out in flats of sand or perlite and in Jacobsen

germinators for 14 to 60 days at the same alternating temperatures (Dietz and Slabaugh 1974; Hamm and Lindquist 1968). Germination after 25 to 41 days averaged 45 to 72%, and 55 to 100% after 60 days (Dietz and Slabaugh 1974).

Nursery practice. Seeds of Siberian peashrub may be drilled or broadcast in late summer or spring. In a North Dakota nursery, Siberian peashrub is seeded during the last week in July or the first week in August. A cover crop of oats is seeded between the tree rows early enough to give winter protection. The shrubs are large enough to dig the following fall (Dietz and Slabaugh 1974). Many nurseries recommend drilling 80 to 160 seeds/m (25 to 50/ft) at 6, 9, or 12 mm (1 /₄ to 1 /₂ in) depth; percentages of seeds growing into seedlings have varied from 35 to 50 (Dietz and Slabaugh 1974; Lindquist and Cram 1964).

Grading seeds for size has greatly increased the percentage of plantable seedlings. To be plantable, seedlings should be 30 cm (12 in) or more in height at the time of lifting. Only 87% of the seedlings grown from seeds measuring 2.5 mm in diameter were plantable, whereas 77% of seeds measuring 4.0 mm in diameter were plantable (Lindquist and Cram 1967). Inoculation of seeds with *Rhizobium* ssp. before sowing has been recommended (Wright 1947), but other workers report no significant effect on 1+0 seedlings (Cram and others 1964). Commercial nurseries have recommended anywhere from 1+0 to 3+0 stock for outplanting (Dietz and Slabaugh 1974).

Spraying to control insects in the nursery may be necessary. Grasshoppers are especially destructive to Siberian peashrub, sometimes completely defoliating the plants (Kennedy 1968). Plants have also been extensively damaged by deer browsing.

Vegetative propagation of Siberian peashrub is also possible. Untreated cuttings taken in late July rooted 80% in sand, whereas cuttings taken earlier (May to June) responded well to indole-butyric acid (IBA) in talc (Dirr and Heuser 1987).

References

- Cram WH. 1956. Research. In: 1956 summary report of the Forest Nursery Station. Indian Head, SK: Canadian Department of Agriculture, Experimental Farms Service: 93–94.
- Cram WH. 1969. Breeding and genetics of *Caragana*. Forestry Chronicle 45(6): 400–401.
- Cram WH, Thompson AC, Lindquist CH. 1964. Nursery production investigations. In: 1964 Summary report for the tree nursery. Indian Head, SK: Canadian Department of Agriculture, Prairie Farm Rehabilitation Administration: 19–25.
- Dietz DR, Slabaugh PE. 1974. *Caragana arborescens* Lam., Siberian peashrub. In: Schopmeyer CS, tech. coord. Seeds of woody plants in the United States. Agric. Handbk. 450. Washington, DC: USDA Forest Service: 262–264.
- Dirr MA, Heuser CW Jr. 1987. The reference manual of woody plant propagation: from seed to tissue culture. Athens, GA:Varsity Press. 239 p.
- George EJ. 1953. Tree and shrub species for the northern Great Plains. Agric. Circ. 912. Washington, DC: USDA. 46 p.
- Graham EH. 1941. Legumes for erosion control and wildlife. Misc. Pub. 412. Washington, DC: USDA. 153 p.
- Hamm JW, Lindquist CH. 1968. Research for production and distribution programs: performance and propagation. In: 1968 summary report for the Tree Nursery. Indian Head, SK: Canadian Department of Agriculture, Prairie Farm Rehabilitation Administration: 12–20.
- ISTA [International Seed Testing Association]. 1993. Rules for testing seeds: rules 1993. Seed Science and Technology 21 (Suppl.): 1–259.

- Kelsey HP, Dayton WA. 1942. Standardized plant names. 2nd ed. Harrisburg, PA: J. Horace McFarland Co. 675 p.
- Kennedy PC.1968. Insects and diseases of Siberian peashrub (*Caragana*) in North Dakota, and their control. Res. Note RM-104. Ft. Collins, CO: USDA Forest Service, Rocky Mountain Forest and Range Experiment Station. 4 p.
- Lindquist CH. 1960. Notes on the moisture requirements of the stratifying media for the seed of *Caragana arborescens* Lam. Canadian Journal of Plant Science 40: 576–577.
- Lindquist CH, Cram WH. 1964. Tree improvement and propagation studies. In: 1964 summary report for the tree nursery. Indian Head, SK: Canadian Department of Agriculture, Prairie Farms Rehabilitation Administration: 15–19.
- Lindquist CH, Cram WH. 1967. Propagation and disease investigations. In: 1967 summary report for the tree nursery. Indian Head, SK: Canadian Department of Agriculture, Prairie Farms Rehabilitation Administration: 21–26.
- Rehder A. 1940. Manual of cultivated trees and shrubs. 2nd ed. New York: Macmillan. 966 p.
- Ross NM. 1931. Tree-planting on the prairies of Manitoba, Saskatchewan, and Alberta. Bull. 1, 8th ed. Ottawa: Canadian Department of Interior, Forest Service. 64 p.
- Wright PH. 1947. Caragana needs inoculation. Your Garden and Home [Toronto] 1(5): 19.

Cactaceae Cactus family

Carnegiea gigantea (Engelm.) Britton & Rose

saguaro or giant cactus

Susan E. Meyer

Dr. Meyer is a research ecologist at the USDA Forest Service's Rocky Mountain Research Station, Shrub Sciences Laboratory, Provo, Utah

Growth habit, occurrence, and use. Saguaro— Carnegiea gigantea (Engelm.) Britton & Rose—has the northernmost distribution of any of the large, columnar cacti of the tropical and subtropical Americas. Formerly regarded as a member of the genus Cereus, it is now considered the single species of its own genus, Carnegiea. It is a principal indicator species of the Sonoran Desert and is found at elevations below 1,200 m from extreme southeastern California east to south central Arizona and south into northern Sonora (Kearney and Peebles 1960; Munz 1964). Saguaro is an arborescent, sometimes branched, stem succulent that reaches 10 m in height. It is found primarily in desert upland communities with coarse, gravelly, well-drained soils.

Saguaro is an important component of the communities where it occurs, providing food and shelter to a host of desert animals. Its wood has been used for fence and hogan construction by indigenous people of the area, and its fruits provided one of their most reliable wild food sources. The sweet, fleshy fruit pulp can be eaten raw or used to make confections or jams. The nectar is reported to be a source of excellent honey (Alcorn and Martin 1974). In addition, saguaro is one of the most well-known and beloved plants in the country, recognizable at a glance by most Americans.

Flowering and fruiting. Saguaro plants normally produce fruit on a yearly basis, even if the winter has been dry (Steenbergh and Lowe 1977). They have sufficient water and energy reserves in their succulent stems to buffer fruit production from the yearly vagaries of water availability. Even plants that have been severed at the base are capable of fruit production for 2 subsequent years. Plants in the wild reach reproductive maturity at a height of about 2 m and an age of about 40 years (Steenbergh and Lowe 1983). Flowering occurs from March through May, depending on latitude and elevation, with later flowering on cooler sites. The fruit crop may be damaged or destroyed by frost during flowering. The large, fragrant, epigynous flowers are borne at the stem apices. They open in the evening, and each lasts

only until midday the following day. The flowers produce copious pollen and nectar and are pollinated primarily by nectar-feeding bats, although many other visitors take advantage of the rich resource (Hevly 1979; Steenbergh and Lowe 1977).

Fruits ripen from June through August. A single fruit contains 2,000 to 2,500 seeds. The succulent fruits usually split open while still attached to the plant, exposing the tiny seeds (figures 1 and 2) to removal by rain, but the fruits eventually fall to the ground. Many animals utilize the fruits and seeds. Larger mammals such as coyotes (*Canis latrans*) may act as dispersers, but most users, especially harvester ants (*Pogonomyrmex* spp.) and doves (*Zenaida* spp.), are consumers only. Most of the seeds are consumed before the beginning of summer rains, especially in years when fruits ripen early or initiation of the summer rainy season is delayed (Steenbergh and Lowe 1977).

Figure I—Carnegiea giganteus, saguaro: seeds.

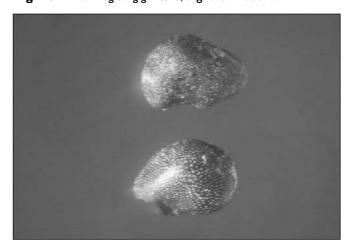
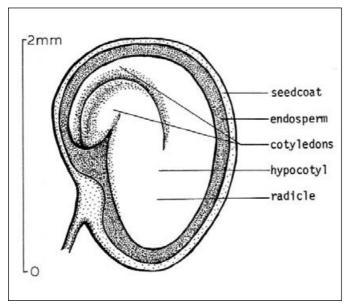


Figure 2—Carnegiea giganteus, saguaro: longitudinal section through a seed.



Seed collection, cleaning and storage. Ripe fruits turn from green to purple and can be collected by cutting with long-handled knives prior to dehiscence on the plant. The seeds can be removed from the fruits using standard procedures for fleshy fruited species, such as maceration in a macerator; forcing the fruits through an appropriately sized sieve; removing the pulp by flotation; drying the seeds and cleaning them in a fanning mill or aspirator. Extra care must be taken because of the small size of the seeds. The average number of seeds per weight is 990/g (450,000/lb) (Alcorn and Martin 1974). The seeds are usually of high quality (>95% germination of seedlots). Seeds apparently may be stored at room temperature for several years without much loss of viability, and germination values as high as 51% have been recorded, even after 10 years (Alcorn and Martin 1974).

Germination. Saguaro seeds are readily germinable when the fruits are ripe. Their germination is suppressed by the fruit pulp, but once they are washed free of the pulp they germinate freely, as long as temperatures are high (25 °C is optimum) and the seeds are exposed to light (Alcorn and Martin 1974; Steenburgh and Lowe 1977). Official testing calls for germination on moist blotter paper for 20 days at alternating temperatures of 20/30 °C, with light during the 8 hours at the higher temperature; no pretreatment is needed (AOSA 1993). In the field, seeds germinate soon after dispersal in response to adequate summer storms. Time to 50% germination of initially air-dried seeds is about 72 hours. If seedlots are first exposed to high-humidity air (without condensation) for 24 hours, they can reach 50% germination in 48 hours, an apparent adaptation for speeding germination during closely spaced summer storms (Steenbergh and Lowe 1977). Saguaro seeds do not form persistent seed banks; all viable seeds germinate soon after dispersal.

Because of apparently poor recruitment in natural stands, factors affecting survival of saguaro seedlings and young plants have been studied in some detail (Despain 1974; Nobel 1980; Steenbergh and Lowe 1969, 1976, 1977, 1983). New seedlings are highly susceptible to drought and herbivore damage, and young plants are at risk both of overheating in summer and freezing in winter. Nurse plants and other sheltering objects such as rocks greatly decrease these risks.

Nursery practice. Cleaned saguaro seeds may be surface-sown on coarse potting medium. The seedlings are highly susceptible to fungal pathogens, and care must be taken to provide good drainage and avoid overwatering (Alcorn and Martin 1974). They must be protected from freezing and also from full sunlight. Shade is probably beneficial for plants up to a meter (39 in) in height. The seedlings grow very slowly at first—only a few millimeters a year for the first several years.

References

Alcom SL, Martin SC. 1974. Cereus giganteus Engelm., saguaro. In: Schopmeyer CS, tech. coord. Seeds of woody plants in the United States. Agric. Handbk. 450. Washington, DC: USDA Forest Service: 313–314.

AOSA [Association of Official Seed Analysts]. 1993. Rules for testing seeds. Journal of Seed Technology 16(3): 1–113.

Despain DG. 1974. The survival of saguaro (*Carnegiea gigantea*) seedlings on soils of differing albedo and cover. Journal of the Arizona Academy of Science 9: 102–107.

Hevly RH. 1979. Dietary habits of two nectar and pollen feeding bats in southern Arizona and northern Mexico. Journal of the Arizona–Nevada Academy of Science 14: 13–18.

Kearney TH, Peebles RH. 1960. Arizona flora. Berkeley: University of California Press. 1085 p.

Munz PA. 1974. A flora of southern California. Berkeley: University of California Press. 1086 p.

Nobel PS. 1980. Morphology, nurse plants, and minimum apical temperatures for young *Carnegiea gigantea*. Botanical Gazette 141: 188–191.

Steenbergh WF, Lowe CH. 1969. Critical factors during the first years of life of the saguaro (*Cereus giganteus*) at Saguaro National Monument, Arizona. Ecology 50: 825–834.

Steenbergh WF, Lowe CH. 1976. Ecology of the saguaro: I.The role of freezing weather in a warm desert population. In: Research in the parks. Symp. Ser. I. Washington DC: USDI National Park Service: 49–92. Steenbergh WF, Lowe CH. 1977. Ecology of the saguaro: 2. Reproduction,

Steenbergh WF, Lowe CH. 1977. Ecology of the saguaro: 2. Reproduction, germination, establishment, growth, and survival of the young plant. Sci. Monogr. Ser. 8. Washington, DC: USDI National Park Service. 248 p.

Steenbergh WF, Lowe CH. 1983. Ecology of the saguano: 3. Growth and demography. Sci. Monogr. Ser. 17. Washington, DC: USDI National Park Service: 228 p.

Hydrangeaceae—Hydrangea family

Carpenteria californica Torr. carpenteria

Donald L. Neal

Dr. Neal retired from the USDA Forest Service's Pacific Southwest Forest and Range Experiment Station

Growth habit. Carpenteria (bush-anemone or tree-anemone)—*Carpenteria californica* Torr.—is an erect evergreen shrub that is 1 to 3 (sometimes 4 m) tall with large showy white flowers. Plants are usually multi-stemmed and about as wide as tall. The leaves are oblong—lanceolate on short petioles and placed opposite. The leaves are leathery and in response to moisture stress, they turn yellow and twist and their edges roll under. They return to normal appearance and color when moisture is available (Kottcamp 1983; Sanwo 1997).

Occurrence. The range of carpenteria is extremely limited, occurring only between 300 and 1,500 m on the west slope of the Sierra Nevada, between the San Joaquin and Kings Rivers in eastern Fresno County, California. The shrub is found in scattered stands over an area 20 by 30 km or about 60,000 ha. The total number of plants has been estimated to less than 5,000 (Clines 1995).

Most stands are in small drainages on dry rocky slopes, mixed with Digger pine (*Pinus sabiniana* Dougl. ex Dougl.), interior live oak (*Quercus wislizeni A. DC.*), chaparral whitethorn (*Ceanothus leucodermis* Greene), and other representatives of the foothill woodlands at the lower elevational limits of its range. At their upper elevational limit, carpenteria plants can be found growing with ponderosa pine (*Pinus ponderosa* P. & C. Lawson), interior live oak, and other species of the lower yellow pine zone.

About two-thirds of the existing plants occur on lands of the USDA Forest Service's Sierra National Forest, and carpenteria is classified as a sensitive plant by the Forest Service. It receives some protection on 2 areas set aside by the Sierra National Forest and 1 owned by The Nature Conservancy. Carpenteria is a threatened species under the California Endangered Species Act, and in October of 1994 it was proposed for listing as endangered under the Federal Endangered Species Act (Federal Register 1994).

Natural reproduction. Until recently, all observed natural reproduction was by stump-sprouting after fire (Stebbins 1988; Wickenheiser 1989). However, after a large wildfire in 1989, an abundance of naturally occurring

seedlings were found where mineral soil was exposed (Clines 1994) and many of them later had become established plants. In one study, hand-seeding in mineral soil after a fire produced abundant seedlings (Clines 1994). Stem layering and adventitious rooting have also been observed (Clines 1994).

Use. Carpenteria was first collected by the John C. Fremont expedition of 1845. It drew the attention of horticulturalists early and was found in gardens in the United States, England, and Europe by the early 1880s (Cheatham 1974). It is raised commercially for the garden in several California nurseries (Laclergue 1995).

Flowering and fruiting. Flowers are large (3 to 7 cm in diameter) and appear in May and June in a terminal cyme. The calyx is 5 (or 6) parted and there are 5 to 8 large white petals. The ovary is incompletely 5 (2 to 8)—celled. Up to 1,500 (2,000) ovules are attached to axile placentas that protrude into the locule (Clines 1994). The style has 5 to 7 closely grouped branches topped with numerous spreading yellow stamens. Pollination seems to be mostly outcrossing by insects but geitonogamy also produces viable seeds (Clines 1994).

Extraction and cleaning. Capsules (figure 1) can be collected by hand in July and August from native or commercially grown stands. The capsules are hard and must be cut open when collected intact. They can be found partially open on the shrubs later in the season. Each capsule may contain over 1,000 viable seeds (figure 2). Germination occurs easily without treatment and ranges from 70 to 100% (Mirov and Kraebel 1939; Clines 1994). There are 33 to 47.2 million seeds/kg (15.0 to 21.5 million/lb) (Mirov and Kraebel 1939).

Nursery practice. Carpenteria is grown in commercial nurseries both from seeds and cuttings. One common practice involves direct seeding into flats of well-drained soil. Damping-off is a problem and top dressing with perlite reduces but does not eliminate this problem. Cuttings root readily, especially those taken from the terminal few inches of the branches and treated with rooting compound.

Figure 1—Carpenteria californica, carpenteria: exterior view of fruit (**upper left**), cross section of fruit (**upper right**), exterior view of seeds in 2 planes (**bottom**).

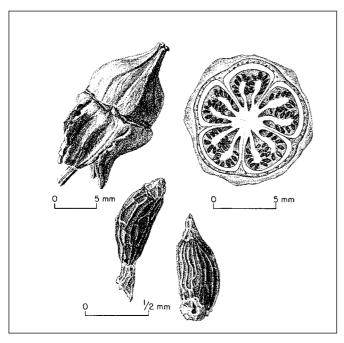


Figure 2—Carpenteria californica, carpenteria: seed.



References

Cheatham DH. 1974. Carpenteria, the mystery shrub. Fremontia I (4): 3–8. Clines J. 1994. Reproductive ecology of Carpenteria californica (Philadelphaceae) [MA thesis]. Fresno: California State University. 80 p. Clines J. 1995. Personal communication. Clovis, CA. Federal Register 1994. 59(191): 50540–50549. October 4. Kottcamp K. 1983. Water relations of Carpenteria californica [MA thesis]. Fresno: California State University. 80 p. Laclergue R. 1995. Personal communication. Auberry, CA. Mirov NT, Kraebel CJ. 1939. Collecting and handling seeds of wild plants. Pub. 5. Washington, DC: USDA Civilian Conservation Corps. 42 p. Sanwo MM. 1987. Leaf anatomy and pigment analysis of Carpenteria california [MA thesis]. Fresno: California State University. I I I p. Stebbins J. 1988. A petition to the State of California Fish and Game Commission to list tree anemone (Carpenteria californica). 8 p. Wickenheiser LP: 1989. Report to the Fish and Game Commission on

the status of tree anemone (Carpenteria californica). 19 p.

Betulaceae—Birch family

Carpinus L.

hornbeam or ironwood

Paula M. Pijut

Dr. Pijut is a plant physiologist at the USDA Forest Service's North Central Research Station, Hardwood Tree Improvement and Regeneration Center, West Lafayette, Indiana

Growth habit, occurrence, and use. The hornbeam genus—Carpinus L.—includes about 35 species of deciduous, monoecious, small to large trees, that are native to the Northern Hemisphere from Europe to eastern Asia, south to the Himalayas, and in North and Central America (Furlow 1990; Hillier 1991; Krüssmann 1984; LHBH 1976; Suszka and others 1996). Five species are considered here (table 1). Hornbeams occur mainly as understory trees in rich, moist soils on bottomlands and on protected slopes (Metzger 1990; Rudolf and Phipps 1974). European hornbeam is an important forest tree species throughout Europe (Furlow 1990). In Mexico and Central America, Carpinus tropicalis (J.D. Sm.) Lundell forms a dominant canopy component (Furlow 1990). American hornbeams, which are native to the eastern United States and Canada, are smaller trees that grow in the mixed hardwood forest understory (Furlow 1990; Metzger 1990). Several geographic races of American hornbeam exist in North America (Fernald 1935; Furlow 1990). The races are morphologically variable and difficult to distinguish on the basis of independent characters. Furlow (1987a), using multivariate analysis, analyzed this geographical variation. The northern American hornbeam species is divided into the subsp. caroliniana from along the Atlantic and Gulf Coastal Plains of the southeastern United States and the subsp. virginiana of the

Appalachian Mountains and northern interior regions to the West (Furlow 1987b). The Latin American C. tropicalis is divided into subsp. tropicalis of the highlands of southern Mexico and north Central America and subsp. mexicana of the mountains in northeastern Mexico and the trans-Mexican volcanic belt (Furlow 1987b).

The wood of hornbeams is extremely hard—hence the common name "ironwood" - and is used for making tool handles and mallet heads. It is also used to produce the high-quality charcoal used in gunpowder manufacture (Bugala 1993; Furlow 1990). Species of ornamental interest in the United States are listed in table 1. Most of the information presented in this chapter deals with European and American hornbeams, unless noted otherwise.

European hornbeam is a slow-growing tree (about 3 m over 10 years) that is pyramidal in youth but oval-rounded to rounded at maturity (Dirr 1990; Suszka and others 1996). This species is planted in the landscape as single specimen trees or as screens or hedges. It tolerates a wide range of soil and light conditions but grows and develops best in full sun on rich, moist sites with good drainage (Dirr 1990; Metzger 1990). Several cultivars produce excellent color, form, and texture. The cultivar 'Fastigiata' is the most common one in cultivation, with foliage more uniformly distributed along the branches than on other cultivars (Dirr 1990; Hillier

| Scientific name | Common name(s) | Occurrence | Height at maturity (m) | Year first cultivated |
|----------------------|---|--|------------------------|-----------------------|
| C. betulus L. | European hornbeam | Europe, Asia Minor, & SE England | 12–21 | 1800s |
| C. caroliniana Walt. | American hornbeam, musclewood, blue beech, ironwood | Nova Scotia S to Florida, W to Texas, & N to Minnesota & Ontario; also in central & S Mexico & Central America | 6–9 | 1812 |
| C. cordata Blume | heartleaf hornbeam | Japan, NE Asia, & China | 6–15 | 1879 |
| C. japonica Blume | Japanese hornbeam | Japan | 6–9 | 1895 |
| C. orientalis Mill. | Oriental hornbeam | SE Europe & SW Asia | 6–8 | 1739 |

1991; Krüssmann 1984). This cultivar is used primarily as a screen hedge because of its dense, compact, ascending branches (Dirr 1990). The bark on older trees is gray and beautifully fluted.

American hornbeam is a small, multi-stemmed, bushy shrub or single-stemmed tree with a wide-spreading, flat or round-topped crown, that grows slowly; averaging 2.5 to 3 m over a 10-year period (Dirr 1990; Metzger 1990). This species has considerable fall color variation, from yellow to orange-red, and is planted in the landscape in groups or as an understory tree (Beckett 1994; Dirr 1990). The bark on older trees is slate gray, smooth, and irregularly fluted; the overall appearance is comparable to the flexed bicep and forearm muscles—hence another common name, "musclewood" (Dirr 1990).

Heartleaf hornbeam is a small tree of rounded habit with leaves that are large with deeply heart-shaped bases, and with large, rich brown winter buds (Dirr 1990; Hillier 1991; Krüssmann 1984). The bark is slightly furrowed and scaly (Dirr 1990). The fruits are borne in cigar-shaped catkins (Dirr 1990). Japanese hornbeam is a wide-spreading small tree or large shrub with prominently corrugated leaves and with branches that radiate like the ribs on a fan (Dirr 1990; Hillier 1991). Oriental hornbeam grows as a large shrub or small tree with an overall U-shaped branching pattern (Dirr 1990). The bracts of this species are unlobed, differentiating it from European and American hornbeams (Dirr 1990). The main branches and stems are twisted, giving this species an interesting winter appearance (Dirr 1990).

Flowering and fruiting. In most species, the staminate and pistillate catkins appear in the spring concurrently as the trees are leafing out (Dirr 1990; Furlow 1990; Metzger 1990; Suszka and others 1996). The fruits are ovoid, ribbed, single-seeded nutlets (figures 1 and 2), each borne at the base of a distinctive 3-lobed involucre (bract) (Metzger 1990; Rudolf and Phipps 1974). The fruits ripen from late summer to fall. They are dispersed from fall to spring and are carried only a short distance by the wind or may be dispersed farther by birds (Rudolf and Phipps 1974). Details of flowering and seeding habits for European and American hornbeams are described in tables 2 and 3.

Collection of fruits; extraction, cleaning, and storage of seeds. Fruits harvested while they are still green (when the wings are turning yellow and are still soft and pliable) can be fall-sown for germination the following spring (Bugala 1993; Dirr 1990; Hartmann and others 1990). These seeds should not be allowed to dry out, as a hard seedcoat will develop, and they should be checked before sowing for the presence of well-developed embryos (Bugala 1993;

Figure 1—Carpinus caroliniana, American hornbeam: nutlet with involucre removed


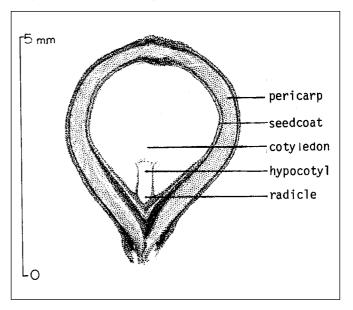


Figure 2—Carpinus caroliniana, American hornbeam: longitudinal section through a nutlet.



Leiss 1985). Green seeds can also be stratified for 3 to 4 months over winter and sown the following spring (Hartmann and others 1990).

Mature seeds (with hardened seedcoats) should be collected, spread out in thin layers in a cool, well-aerated room or shed, and allowed to dry superficially (Macdonald 1986; Rudolf and Phipps 1974; Suszka and others 1996). The bracts do not need to be removed if the seeds are to be broadcast (Macdonald 1986). They should be removed, however, from large quantities of seeds (to aid in mechanical sowing) by placing the seeds in a de-winging machine or beating the seeds in bags (Rudolf and Phipps 1974; Suszka

| Species | Location | Flowering | Fruit ripening | Seed dispersal |
|----------------|----------------|-----------|----------------|----------------|
| C. betulus | Europe & NE US | Apr–May | Aug-Nov | Nov-spring |
| C. caroliniana | NE ÚS | Mar-June | Aug-Oct | Nov-spring |

| | Minimum seed-bearing | Years between | Average no. cleaned seeds | | Preripe | Ripe |
|-------------------|----------------------|---------------|---------------------------|--------|---------|----------------|
| Species age (yrs) | large seedcrops | /kg | /lb | color | color | |
| C. betulus | 10–30 | I – 2 | 28,660 | 13,000 | Green | Brown |
| C. caroliniana | 15 | 3–5 | 66,138 | 30,000 | Green | Greenish brown |

and others 1966). The debris can be removed from seedlots by screening and fanning (Macdonald 1986). European hornbeam seeds with bracts weigh 15 to 18 kg/0.35 hl (33 to 40 lb/bu). Fruits weighing 45 kg (100 lb) yield about 23 kg (50 lb) of cleaned seed (Rudolf and Phipps 1974). The average numbers of cleaned seeds per weight of European and American hornbeam are listed in table 3.

Hornbeam seeds stratified immediately after extraction can be stored up to 2 years (Rudolf and Phipps 1974). European hornbeam seeds in nuts partially dried to 8 to 10% moisture content can be stored in sealed containers at a temperature of –3 °C for at least 5 years (Bugala 1993). Seeds of this species stored at 10% moisture content in sealed containers at 3 °C lost no viability after 14 months (Suszka and others 1969).

Pregermination treatments. Hornbeam seeds that are allowed to mature and become dry will develop a hard seedcoat. Dormancy, caused by conditions in the embryo and endosperm, may be overcome by stratification treatments (a warm period followed by a cold period). In general, 1 to 2 months of warm stratification followed by 2 to 3 months of cold stratification are necessary to break dormancy of the European hornbeam. The International Seed Testing Association (1993) prescribes 1 month of moist incubation at 20 °C, followed by 4 months at 3 to 5 °C, for laboratory testing of European hornbeam. Results of stratification treatments vary for different species of hornbeam, so several are presented in table 4. Bretzloff and Pellet (1979) reported that gibberellic acid treatment at 0.025, 0.1, and 0.5 g/liter (25, 100, and 500 ppm) generally increased germination of American hornbeam seeds stratified at 4 °C for 6, 12, or 18

weeks, compared to stratification alone. Scarification of the seedcoat plus gibberellic acid also improved germination (Bretzloff and Pellet 1979). Gordon and others (1991) and Suszka and others (1996) provide extensive information on the sampling, seed pretreatment, purity, viability, and germination testing, seedling evaluation, and storage of forest tree and shrub seeds. Specific procedures are presented for a number of species.

Germination tests. Germination percentage of stratified seeds is low, usually less than 60% and occasionally as low as 1 to 5% (Metzger 1990). Germination tests may be made on pretreated seeds in germinators, or in flats of sand, or sand plus peat (Rudolf and Phipps 1974). Viability of European and American hornbeams is best determined by using the tetrazolium test for viability (Chavagnat 1978; Gordon and others 1991; ISTA 1993; Suszka and others 1996). Details of germination test results are shown in table 5. Germination of hornbeam seeds is epigeal.

Nursery practice and seedling care. The optimum seedbed is continuously moist, rich loamy soil protected from extreme atmospheric changes (Rudolf and Phipps 1974; Suszka and others 1966). Germination of many naturally disseminated seeds is delayed until the second spring after seed dispersal (Rudolf and Phipps 1974). If germination is expected the first spring, seeds should be collected while they are still green (the wings turning yellow and still soft and pliable) and sown in the fall, or stratified immediately and sown the following spring (Bugala 1993; Dirr 1990; Hartmann and others 1990; Rudolf and Phipps 1974). Macdonald (1986) suggested collecting European hornbeam seeds in the fall, followed by extraction, stratification for 8

 Table 4—Carpinus, hornbeam:
 stratification treatments for breaking embryo dormancy

| | Warm | period | Cold p | period | |
|----------------|--------------|--------|--------------|--------|------------------------|
| Species | Temp (°C) | Days | Temp (°C) | Days | Percentage germination |
| C. betulus | 20 | 28 | 3–5 | 90–112 | NS |
| | 20 | 14 | 5 | 210 | 65 |
| | 20 | 30 | 4 | 120 | 65 |
| C. caroliniana | 20–30 | 60 | 5 | 60 | 10 |
| | _ | _ | 4.5 | 126 | 58 |
| C. orientalis | 20 | 60 | 5 | 90-120 | NS |

Sources: Allen (1995), Blomme and Degeyter (1977), Bretzloff and Pellet (1979), Bugala (1993), Rudolf and Phipps (1974), Suszka and others (1996).

NS = not stated.

Table 5—Carpinus, hornbeam: germination test conditions and results with stratified seed

| Test cond Temp (°C) | | | tions* | Germination rate | | % Germination | | Purity | Soundness |
|------------------------|-----|-------|--------|------------------|------|---------------|---------|--------|-----------|
| Species | Day | Night | Days | % | Days | Avg | Samples | (%) | (%) |
| C. betulus | 20 | 20 | 70 | 30 | 7 | 18–90 | 50 | 97 | 60 |
| C. caroliniana | 27 | 16 | 60 | 2 | 12 | I – 5 | 2 | 96 | 62 |

Source: Rudolf and Phipps (1974).

*Tests were made in sand or soil.

weeks at 18 to 21 °C and then for 8 to 12 weeks at 0.5 to 1 °C, and then spring-sowing. Seeds collected later should be partially dried, stratified, and sown the next fall or the following spring to avoid having seedbeds with germination spread out over 2 years (Rudolf and Phipps 1974). Seeds should be sown in well-prepared beds at a rate of 323 to $431/m^2$ (30 to $40/ft^2$) and covered with 0.6 to 1.3 cm (1/8 to 1_{4} in) of soil (Rudolf and Phipps 1974). Macdonald (1986) suggested sowing seeds at a rate of 250/m² (23/ft²) for lining-out stock and 150 to 250/m² (14 to 23/ft²) for rootstocks. Fall-sown beds should be mulched with burlap, pine straw, or other material until after the last frost in spring (Rudolf and Phipps 1974). The soil surface should be kept moist until after germination, and beds should shaded lightly for the first year (Rudolf and Phipps 1974). Davies (1987, 1988) demonstrated that growth of European hornbeam transplants was greatly increased by using a chemical for weed control and various synthetic sheet mulches. Black polythene sheets (125 m thick) gave the best results for controlling weeds and aiding in tree establishment (Davies 1988).

Cultivars of hornbeam may be grafted (side whip or basal whip) or budded onto seedlings of the same species (Hartmann and others 1990; Macdonald 1986; MacMillan-Browse 1974). Hornbeam can also be propagated by cuttings, but with variable success. Stem cuttings of European hornbeam 'Fastigiata' rooted when treated with 2\% (20,000) ppm) indole-3-butyric acid (IBA); American hornbeam 'Pyramidalis' with 1 and 1.6% IBA; heartleaf hornbeam (var. chinensis) with 1.6 and 3% IBA-talc; and Japanese hornbeam with 3 g/liter (3,000 ppm) IBA-talc plus thiram (Cesarini 1971; Dirr 1990; Dirr and Heuser 1987; Obdrzalek 1987). After rooting, the cuttings require a dormancy period (Dirr 1990). Placing cuttings at a temperature of 0 °C during the winter months satisfies the dormancy requirements (Dirr 1990). Stock plant etiolation and stem banding have been shown to improve the rooting of hornbeam (Bassuk and others 1985; Maynard and Bassuk 1987, 1991, 1992, 1996). Chalupa (1990) reported the successful micropropagation of European hornbeam by using nodal segments and shoot tips as initial explants. Oriental hornbeam has been established in bonsai culture (Vrgoc 1994).

References

- Allen DH. 1995. Personal communication. Sandwich, MA: F.W. Schumacher. Bassuk N, Miske D, Maynard B. 1985. Stock plant etiolation for improved rooting of cuttings. Combined Proceedings of the International Plant Propagators Society 34: 543–550.
- Beckett JL. 1994. American hornbeam (Carpinus caroliniana). Morton Arboretum 30(2): 23–25.
- Blomme R, Degeyter L. 1977. Problemen bij de kieming vanzaden van *Carpinus betulus* (Haagbeuk) [in Dutch: Problems with the germination of seeds of *Carpinus betulus*]. Verbondsnieuws voor de Belgische Sierteelt 21(13): 429–432.
- Bretzloft LV, Pellet NE. 1979. Effect of stratification and gibberellic acid on the germination of *Carpinus caroliniana* Walt. HortScience 14(5): 621–622.
- Bugala W, ed. 1993. Grab zwyczajny: *Carpinus betulus* L. In: Nasze Drzewa Lesne [in Polish: chapter summaries in English]. Monogr. Pop. 9. Kornik: Polish Academy of Sciences, Institute of Dendrology. 352 p.
- Cesarini J. 1971. Propagation of *Carpinus betulus* 'Fastigiata'. Combined Proceedings of the International Plant Propagators' Society 21: 380–382. Chalupa V. 1990. Micropropagation of hornbeam (*Carpinus betulus* L.) and
- ash (*Fraxinus excelsior* L.). Biologia Plantarum 32(5): 332–338.
- Chavagnat A. 1978. Utilisation des tests topographiques au tétrazolium pour déterminer la viabilité des semences d'arbres et d'arbustes d'ornement [in French:The use of topographical tetrazolium tests to determine the seed viability of ornamental trees and shrubs]. L'Horticulture Francaise 95: 3–6.
- Davies RJ. 1987. A comparison of the survival and growth of transplants, whips and standards, with and without chemical weed control.

 Arboricult. Res. Note 67. Surrey: UK Department of the Environment. 5 p.
- Davies RJ. 1988. Sheet mulching as an aid to broadleaved tree establishment: I. The effectiveness of various synthetic sheets compared. Forestry (Journal of the Institution of Chartered Foresters, London) 61(2): 89-105.
- Dirr MA. 1990. Manual of woody landscape plants: their identification, ornamental characteristics, culture, propagation, and uses. Champaign, IL: Stipes Publishing Co. 1007 p.
- Stipes Publishing Co. 1007 p.

 Dirr MA, Heuser CW Jr. 1987. The reference manual of woody plant propagation: from seed to tissue culture. Athens, GA: Varsity Press. 239 p.
- Fernald ML 1935. Midsummer vascular plants of southeastern Virginia. Rhodora 37: 378–413, 423–454.
- Furlow JJ. 1987a. The *Carpinus caroliniana* complex in North America: 1.A multivariate analysis of geographical variation. Systematic Botany 12(1): 21–40.
- Furlow JJ. 1987b. The Carpinus caroliniana complex in North America: 2. Systematics. Systematic Botany 12(3): 416–434.
- Furlow JJ. 1990. The genera of Betulaceae in the southeastern United States. Journal of the Arnold Arboretum 71(1): 1–67.
- Gordon AG, Gosling P, Wang BSP. 1991. Tree and shrub seed handbook. Zurich: International Seed Testing Association. 9.1–9.19.

- Hartmann HT, Kester DE, Davies FT. 1990. Plant propagation: principles and practices. Englewood Cliffs, NJ: Prentice Hall. 647 p.
- Hillier Nurseries (Winchester) Ltd. 1991. The Hillier manual of trees and shrubs. Melksham, Wiltshire, UK: Redwood Press. 704 p.
- ISTA [International Seed Testing Association]. 1993. International rules for seed testing. Rules 1993. Seed Science and Technology 21 (Suppl.): 1–259.
- Krüssmann G. 1984. Manual of cultivated broad-leaved trees and shrubs. Vol. I, A–D. Beaverton, OR:Timber Press. 448 p.
- Leiss J. 1985. Seed treatments to enhance germination. Combined Proceedings of the International Plant Propagators' Society 35: 495–499.
- LHBH [Liberty Hyde Bailey Hortorium]. 1976. Hortus third, a concise dictionary of plants cultivated in the United States and Canada. New York: Macmillan. 1290 p.
- Macdonald B. 1986. Practical woody plant propagation for nursery growers. Portland, OR: Timber Press. 669 p.
- MacMillan-Browse P. 1974. No system is foolproof in propagating horn-beam. Nurseryman and Garden Centre 159(21): 649, 651–652.
- Maynard BK, Bassuk NL. 1987. Stockplant etiolation and blanching of woody plants prior to cutting propagation. Journal of the American Society for Horticultural Science 112(2): 273–276.
- Maynard BK, Bassuk NL. 1991. Stock plant etiolation and stem banding effect on the auxin dose-response of rooting in stem cuttings of Carpinus betulus L. 'Fastigata'. Plant Growth Regulation 10: 305–311.
- Maynard BK, Bassuk NL. 1992. Stock plant etiolation, shading, and banding effects on cutting propagation of *Carpinus betulus*. Journal of the American Society for Horticultural Science 117(5): 740–744.
- Maynard BK, Bassuk NL. 1996. Effects of stock plant etiolation, shading, banding, and shoot development on histology and cutting propagation of *Carpinus betulus L. fastigata*. Journal of the American Society for Horticulural Science 121(5): 853–860.
- Metzger FT. 1990. *Carpinus caroliniana* Walt. In: Burns RM, Honkala BH, tech. coord. Silvics of North America, Volume 2, Hardwoods. Agric. Handbk. 654. Washington, DC: USDA Forest Service: 179–185.
- Obdrzalek J. 1987. Produkce mladych rostlin listnatych stromu a kvetoucich keru z letnich rizku ve foliovych krytech [in Czech, summary in English: Production of young plants of broad- leaved trees and flowering shrubs from summer cuttings in plastic houses]. Forestry Abstracts 1988. 49(8): 5003.
- Rudolf PO, Phipps H. 1974. Carpinus, hornbeam. In: Schopmeyer CS, tech. coord. Seeds of woody plants in the United States. Agric. Handbk. 450. Washington, DC: USDA Forest Service: 266–268.
- Suszka B, Müller C, Bonnet-Masimbert M. 1998. Seeds of forest broadleaves: from harvest to sowing. Paris: Institut National de la Recerche Agronomique. 294 p.
- Vrgoc P. 1994. Fraxinus rotundifolia Mill., Pinus nigra ssp. austriaca (Hoess) Vid.; Carpinus orientalis Mill. u bonsai kultur [in Croatian; figures, tables, and summary in English]. Glasnik za Sumske Rokuse 31: 135—197.

Juglandaceae—Walnut family

Carya Nutt.

hickory

Franklin T. Bonner

Dr. Bonner is a scientist emeritus at the USDA Forest Service's Southern Research Station, Mississippi State, Mississippi

Growth habit, occurrence, and use. Of the dozen or so species of hickories native to the United States, 9 are valuable for timber and the food they provide for wildlife (table 1). All are deciduous trees. Pecan and its many horticultural varieties and hybrids are widely cultivated for nuts in large plantations in the southern and southwestern United States, as well as in many other countries. The first known selections were made in 1846, and many cultivars were available by the late 19th century (Madden and Malstrom 1975). Budding and grafting have been the primary means of improvement, but new provenance studies (Grauke and

others 1990) and advanced research on the reproductive biology and genetics of pecan (Graves and others 1989; McCarthy and Quinn 1990; Yates and Reilly 1990; Yates and Sparks 1990) demonstrate the promise for future improvements in nut production and disease resistance. Shellbark and shagbark hickories have also been planted for nut production.

Flowering and Fruiting. Hickories are monoecious and flower in the spring (table 2). The staminate catkins develop from axils of leaves of the previous season or from inner scales of the terminal buds at the base of the current

| Scientific name & synonym(s) | Common name | Occurrence |
|---|--|---|
| C. alba (L.) Nutt. ex Ell. C. tomentosa (Lam. ex Poir.) Nutt. Hicoria tomentosa (Lam. ex Poir.) Raf. | mockernut hickory, bullnut, white hickory, whiteheart hickory, hognut, mockernut | S New Hampshire to S Michigan, S to E Texas & N Florida Valley to Illinois |
| C. aquatica (Mich f.) Nutt. Hicoria aquatica (Michx. f.) Britt. C. cordiformis (Wangenh.) K. Koch. | water hickory, bitter pecan swamp hickory bitternut hickory, bitternut, | Coastal plain from Virginia to S Florida & E Texas; N in Mississippi Valley to Illimois New Hampshire to Minnesota, |
| Hicoria cordiformis (Wagenh.) Britt. C. glabra (P. Mill.) Sweet Hicoria glabra (Mill.) Britt. C. microcarpa (Nutt.) Britt. | swamp hickory, pignut pignut hickory, sweet pignut, pignut, swamp hickory | S to E Texas & Georgia New Hampshire to NE Kansas, S to Arkansas & NW Florida |
| C. illinoensis (Wangenh.) K. Koch Hicoria pecan (Marsh.) Britt. C. oliviformis (Michx. f.) Nutt. C. pecan (Marsh.) Engl & Graebn. | pecan, sweet pecan, nuez encarcelada | S Indiana to SE Iowa; S to Texas & E to Mississippi & W Tennessee; Iocal to Ohio, Kentucky, & Alabama |
| C. laciniosa (Michx. f.) G. Don Hicoria laciniosa (Michx. f.) Sarg. | shellbark hickory, bigleaf shagbark hickory, big shellbark, kingnut, bottom shellbark, big shagbark hickory | Ohio & Mississippi Valleys; W New York to E Kansas, E to Georgia & Virginia; local in Louisiana, Alabama, & Virginia |
| C. myristiciformis (Michx. f.) Nutt. Hicoria myristicaeformis (Michx. f.) Britt. | nutmeg hickory, bitter water hickory, swamp hickory | Mississippi W to SE Oklahoma, S to E Texas & Louisiana; also E South Carolina & central Alabama |
| C. ovata (P. Mill.) K. Koch Hicoria alba Britt. p.p.; H. ovata (P. Mill.) Britt. | shagbark hickory, scalybark hickory, shagbark, shellbark hickory | Maine to SE Minnesota, S to E Texas & Georgia |
| C. pallida (Ashe) Engl. & Graebn. Hicoria pallida Ashe | sand hickory, pale hickory, pallid hickory | New Jersey & Illinois, S to Florida & SE Louisiana |

| Species | Flowering | Fruit ripening | Seed dispersal |
|--------------------|-----------|----------------|----------------|
| C. alba | Apr-May | Sept-Oct | Sept-Oct |
| C. aquatica | Mar-May | Sept-Nov | Oct–Dec |
| C. cordiformis | Apr-May | Sept-Oct | Sept-Dec |
| C. glabra | Apr-May | Sept-Oct | Sept-Oct |
| C. illinoensis | Mar–May | Sept-Oct | Sept-Oct |
| C. laciniosa | Apr-June | Sept-Nov | Sept-Oct |
| C. myristiciformis | Apr-May | Sept-Oct | Sept-Oct |
| C. ovata | Apr-June | Sept-Oct | Sept-Oct |
| C. þallida | Mar-Apr | Sept-Oct | Sept-Oct |

growth. The pistillate flowers appear in short spikes on peduncles terminating in shoots of the current year. Hickory fruits are ovoid, globose, or pear-shaped nuts enclosed in husks developed from the floral involucre (figure 1). Husks are green prior to maturity and then turn brown to brownish black as they ripen (Bonner and Maisenhelder 1974). The husks become dry at maturity in the fall (table 2) and split away from the nut into 4 valves along sutures. Husks of mockernut, nutmeg, shagbark, and shellbark hickories, as well as those of pecan, split to the base at maturity, usually

Figure I—Carya, hickory: nuts with husks attached and removed (the size and shape of individual nuts varies greatly within a species and may differ from the examples shown here); C. aquatica, water hickory (first row left) and C. cordiformis, bitternut hickory (first row right); C. glabra, pignut hickory (second row left) and C. myristiciformis, nutmeg hickory (second row right); C. illinoensis, pecan (third row left) and C. laciniosa, shellbark hickory (third row right); C. ovata, shagbark hickory (fourth row left) and C. alba, mockernut hickory (fourth row right).

releasing the nuts. Husks of pignut, bitternut, sand, and water hickories split only to the middle or slightly beyond and generally cling to the nuts. The nut is 4-celled at the base and 2-celled at the apex. The edible portion of the embryonic plant is mainly cotyledonary tissue (figure 2) and has a very high lipid content (Bonner 1971; Bonner 1974; Short and Epps 1976).

Collection, extraction, and storage. Hickory nuts can be collected from the ground after natural seedfall or after shaking the trees or flailing the limbs. Persistent husks may be removed by hand, by trampling, or by running the fruits through a macerator or a corn sheller. Several studies have shown that the larger nuts of pecan make larger seedlings (Adams and Thielges 1977; Herrera and Martinez 1983), so sizing of nuts may be beneficial. Shagbark and shellbark hickory trees have been known to produce 0.5 to $0.75 \, \text{hl} \, (1^{1}/_{2} \, \text{to 2 bu})$ and $0.75 \, \text{to 1.1 hl} \, (2 \, \text{to 3 bu})$ of nuts, respectively (Bonner and Maisenhelder 1974). Good crops of all species are produced at intervals of 1 to 3 years (table 3). Some typical yield data are presented in table 4.

Figure 2—*Carya ovata*, shagbark hickory: longitudinal section through the embryo of a nut with husk removed.

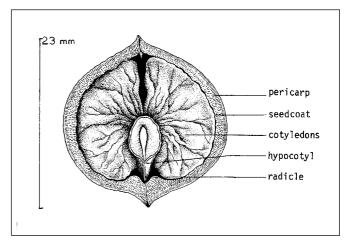


Table 3—Carya, hickory: height, seed-bearing age, seedcrop frequency, and year first cultivated **M**inimum Height at Year first seed-bearing Years between **Species** maturity (m) cultivated age (yrs) seedcrops C. alba 1766 2-3 30 25 C. aquatica 30 1800 20 1-2 C. cordiformis 15-30 1689 30 3-5 C. glabra 24-27 1750 30 1-2 C. illinoensis 34-43 1766 10-20 1–2 C. laciniosa 37 1800 40 1-2 C. myristiciformis 24-30 30 2-3 C. ovata 21-30 1911 40 1-3 C. pallida 12-30 2-3

Source: Bonner and Maisenhelder (1974).

| | | | | | | Cleaned seeds/weight | | | | |
|--------------------|---------------------------|------------------------------|-------|-------|------------|----------------------|--------------------|-----|------|--|
| | Place | Fruits/vol Seed wt/fruit vol | | | /fruit vol | Ran | ge | Ave | rage | |
| Species | collected | /hl | /bu | kg/hl | lb/bu | /kg | /lb | /kg | /lb | |
| C. alba | _ | _ | _ | _ | _ | 75–249 | 34–113 | 200 | 90 | |
| | Mississippi | 5,040 | 1,776 | 57 | 44 | 71-106 | 32 -4 8 | 79 | 36 | |
| C. aquatica | Mississippi | _ | _ | _ | _ | 305-419 | 138–140 | 360 | 164 | |
| C. cordiformis | _ | _ | _ | 51 | 40 | 275-408 | 125-185 | 344 | 156 | |
| C. glabra | _ | _ | _ | 51 | 40 | 386-496 | 175–225 | 441 | 200 | |
| | Mississippi | 10,100 | 3,552 | _ | _ | _ | _ | 143 | 65 | |
| C. illinoensis | _ | _ | _ | _ | _ | 121-353 | 55-160 | 220 | 100 | |
| | Mississippi | 20,800 | 7,330 | _ | _ | 333-384 | 151-174 | 357 | 162 | |
| | Texas | _ | _ | _ | _ | _ | _ | 311 | 141 | |
| C. laciniosa | _ | _ | _ | _ | _ | 55–77 | 25–35 | 66 | 30 | |
| C. myristiciformis | Mississippi & Arkansas | 14,500 | 5,110 | _ | _ | 207–375 | 94–170 | 273 | 124 | |
| C. ovata | _ | 17,600 | 6,200 | 38-49 | 30–38 | 176–331 | 80-150 | 220 | 100 | |
| | Wisconsin | _ | _ | _ | _ | _ | _ | 291 | 32 | |
| | Mississippi | 12,100 | 4,264 | _ | _ | _ | _ | 207 | 94 | |

Storage tests with pecan and shagbark hickory have demonstrated that the hickories are orthodox in storage behavior, that is, they should be dried to low moisture contents and refrigerated. Seedlots of nuts of both species dried to below 10% moisture and stored at 3 °C in sealed containers retained viability well for 2 years before losing half to two-thirds of their initial viability after 4 years (Bonner 1976b). The poor results after 4 years are probably due to the high lipid levels in these seeds, which places them in the sub-orthodox storage category (Bonner 1990). There are no storage data for other species of hickory, but it is reasonable to think that they can be stored in a similar fashion.

Pregermination treatments. Hickories are generally considered to exhibit embryo dormancy, although work with pecan suggests that mechanical restriction by the shell is the reason for delayed germination in that species (van Staden and Dimalla 1976). Other research with pecan has shown that there is a clinal gradient in stratification requirement. Seedlots from southern sources are practically nondormant, whereas those from northern sources require treatment for prompt germination (Madden and Malstrom 1975). The common treatment is to stratify the nuts in a moist medium at 1 to 4 °C for 30 to 150 days (table 5). Stratification of

imbibed nuts in plastic bags without medium is suitable for most species (Bonner and Maisenhelder 1974), and good results have been reported for pecans from southern sources by soaking the nuts at 20 °C for 64 hours (Goff and others 1992). There are indications that stratification should be shortened for stored nuts; this was the case in one storage test on pecan and shagbark hickory (Bonner 1976b). If cold storage facilities are not available, stratification in a pit with a covering of about 0.5 m of compost, leaves, or soil to prevent freezing will suffice. Prior to any cold stratification, nuts should be soaked in water at room temperature for 2 to 4 days with 1 or 2 water changes each day to ensure full imbibition (Eliason 1965). There is evidence that germination of pecan can be increased by treatment with gibberellins (Bonner 1976a; Dimalla and van Staden 1977), but practical applications have not been developed.

Germination tests. Official testing rules for North America (AOSA 1993) prescribe testing pecan and shagbark

hickory at alternating temperatures of 20 °C (dark) for 16 hours and 30 °C (light) for 8 hours on thick creped paper for 28 days. Stratification for 60 days as described above is also recommended. Adequate germination tests can also be made on stratified nuts in flats of sand, peat, or soil at the same temperature regime (table 5). Quick tests with tetrazolium salts can also be used with hickories (Eliason 1965).

Nursery practice. Either fall-sowing with untreated seed or spring-sowing with stratified seed may be used. Excellent results with fall-sowing have been reported for shagbark hickory, but good mulching is necessary (Heit 1942). Drilling in rows 20 to 30 cm (8 to 12 in) apart and 2 to 4 cm (³/₄ to 1 ¹/₂ in) deep with 20 to 26 nuts/m (6 to 8/ft) is recommended; about 100 seedlings/m² (10/ft²) is a good density (Williams and Hanks 1976). Mulch should remain until germination is complete. Shading is generally not necessary, but shellbark hickory may profit from shade.

Protection from rodents may be required for fall-sowings.

| Cold strati- | | Germ | Germination test conditions | | | | | Geri | mination % |
|--------------------|--------------------|------------------|-----------------------------|---------------|-------|-------------|------|------------|------------|
| Species | fication (days) | Medium | Temp Day | (°C) Night | Days | Rate (%) | Days | Avg (%) | Samples |
| C. alba | 90–150 | Sand, peat, soil | 30 | 20 | 93 | 54 | 64 | 66 | 4 |
| C. aquatica | 30–90 | Soil | 27-32 | 21 | 63 | 76 | 28 | 92 | I |
| C. cordiformis | 90 | Sand, peat, soil | 30 | 20 | 250 | 40 | 30 | 55 | 3 |
| · | 90 | Soil | 27 | 21 | 50 | 60 | 50 | 60 | I |
| C. glabra | 90-120 | Sand, peat, soil | 30 | 20 | 30-45 | _ | _ | 85 | 2 |
| C. illinoensis | 30-90 | Sand, peat | 30 | 20 | 45-60 | _ | _ | 50 | 9 |
| | 30–90 | Kimpak | 30* | 20 | 60 | 80 | 33 | 91 | 6 |
| | 30 | Soil | 32 | 21 | 35–97 | | | 75 | 2 |
| C. laciniosa | 90-120 | Sand, peat, soil | 30 | 20 | 45–60 | _ | _ | _ | _ |
| C. myristiciformis | 60-120 | Kimpak | 30* | 20 | 60 | 53 | 50 | 60 | 2 |
| C. ovata | 90-150 | Sand, peat | 30 | 20 | 4560 | 75 | 40 | 80 | 6 |
| | 60-120 | Kimpak | 30* | 20 | 60 | 65 | 35 | 73 | 2 |

Source: Bonner and Maisenhelder (1974).

References

Adams JC, Thielges BA. 1977. Research underway of pecan timber management. Louisiana Agriculture 20(2): 14–15.

AOSA [Association of Official Seed Analysts]. 1993. Rules for testing seeds. Journal of Seed Technology 16 (3): I–II3.

Bonner FT. 1971. Chemical contents of southern hardwood fruits and seeds. Res. Note SO-136. New Orleans: USDA Forest Service, Southern Forest Experiment Station. 3 p.

Bonner FT. 1974. Chemical components of some southern fruits and seeds. Res. Note SO-183. New Orleans: USDA Forest Service, Southern Forest Experiment Station. 3 p.

Bonner FT. 1976a. Effects of gibberellin on germination of forest tree seeds with shallow dormancy. In: Hatano I, Asakawa S, Katsuta M, Sasaki S, Yokoyama T, eds. Proceedings, 2nd International Symposium on Physiology of Seed Germination; 1976 October 18–30; Fuji, Japan. Tokyo: Government Forest Experiment Station: 21–32.

Bonner FT. 1976b. Storage and stratification recommendations for pecan and shagbark hickory. Tree Planters' Notes 27(4): 3–5.

Bonner FT. 1990. Storage of seeds: potential and limitations for germplasm conservation. Forest Ecology and Management 35: 35–43.

Bonner FT, Maisenhelder LC. 1974. Carya Nutt., hickory. In: Schopmeyer CS, tech. coord. Seeds of woody plants in the United States. Agric. Handbk. 450. Washington, DC: USDA Forest Service: 269–272.

Dimalla GG, van Staden J. 1977. The effect of temperature on the germination and endogenous cytokinin and gibberellin levels of pecan nuts. Zeitschrift für Pflanzenphysiologie 82: 274–280.

Eliason EJ. 1965. Treatment of forest tree seed to overcome dormancy prior to direct seeding. In: Proceedings, Direct Seeding in the Northeast—A Symposium. Exp. Sta. Bull. Amherst: University of Massachusetts: 87–90.

^{*} Daily light period was 8 hours.

- Goff WD, Brasher LR, McGuire JA. 1992. Germination of unstratified pecans is affected by exposure to high temperature and by soaking. Scientia Horticulturae 50(1/2): 159-163.
- Grauke LJ, Payne JA, Wood BW. 1990. North American pecans: a provenance study. Northern Nut Growers' Association Annual Report 80(1989): 124–131.
- Graves CH Jr, Diehl S, Thies K. 1989. Progress in breeding pecans for disease resistance. Bull. 963. Mississippi State: Mississippi Agricultural and Forestry Experiment Station. 8 p.
- Heit CE. 1942. Field germination and propagation of various hardwoods. For Invest. Note 43. Albany: New York State Conservation Department. Herrera E, Martinez D. 1983. Effect of seed size on vigor of pecan
- seedlings. Pecan Quarterly 17(1): 18-19.
- Little EL, 1979. Checklist of United States trees (native and naturalized). Agric. Handbk. 541. Washington, DC: USDA Forest Service. 375 p.
- McCarthy BC, Quinn JA. 1990. Reproductive ecology of Carya (Juglandaceae): phenology, pollination, and breeding system of two sympatric tree species. American Journal of Botany 77: 261–273.

- Madden GD, Malstrom HL. 1975. Pecans and hickories. In: Janick J, Moore JN, eds. Advances in fruit breeding. West Lafayette, IN: Purdue University Press: 420-438.
- Sargent CS. 1965. Manual of the trees of North America (exclusive of Mexico). 2nd ed., corrected and reprinted. New York: Dover Publications.
- Short HL, Epps EA Jr. 1976. Nutrient quality and digestibility of seeds and fruits from southern forests. Journal of Wildlife Management 40: 283-289
- van Staden J, Dimalla GG. 1976. Regulation of germination of pecan, Carya illinoensis. Zeitschrift für Pflanzenphysiologie 78: 66-75.
- Williams RD, Hanks SH. 1976. Hardwood nurseryman's guide. Agric. Handbk. 473. Washington, DC: USDA Forest Service. 78 p.
- Yates IE, Reilly CC. 1990. Somatic embryogenesis and plant development in eight cultivars of pecan. HortScience 25: 573-576.
- Yates IE, Sparks D. 1990. Three-year-old pecan pollen retains fertility. Journal of the American Society for Horticultural Science 115: 359-363.

Fagaceae—Beech family

Castanea P. Mill.

chestnut

Franklin T. Bonner

Dr. Bonner is a scientist emeritus at the USDA Forest Service's Southern Research Station, Mississippi State, Mississippi

Growth habit, occurrence, and use. The genus Castanea—the chestnuts—comprises 11 species of small to medium-sized deciduous trees found in southwestern and eastern Asia, southern Europe, northern Africa, and the eastern United States. Five species are covered in this chapter; only 2 are native to the United States (table 1). American chestnut formerly ranked as one of the most valuable timber species in the Appalachian region, and the nuts were an important wildlife food as well as being extensively marketed for human consumption. In the years since the chestnut blight—Cryphonectria parasitica (Murr.) Barr—was discovered in New York in 1904, the disease has spread throughout the range of the American chestnut and completely destroyed it as a commercial species. Many rootstocks still survive and send up multiple sprouts that grow to the size of a small tree (table 2) before dying. Some of these sprouts occasionally produce a few seeds, but they usually do not live long enough for significant production (Sander 1974).

Japanese, Chinese, and European chestnuts (table 1) were introduced into the United States in the 18th and 19th centuries (Anagnostakis 1990; Sander 1974). The Asian species demonstrated good resistance to the chestnut blight, and breeding programs were started as early as the 1890s to transfer the resistance to American chestnut (Jaynes 1975). Chinese chestnut, the most promising of these introductions, has been widely planted throughout the eastern United

States, mostly in orchards for nut production. Allegheny chinkapin is somewhat resistant to the blight and might be useful as a rootstock in grafting; its other good features are small size, precocity of fruiting, and heavy seedcrops (Payne and others 1994). Breeding for resistance has not been highly successful, but advances in tissue culture offer new promise (Dirr and Heuser 1987).

Flowering and fruiting. Chestnuts are monoecious, but some trees produce bisexual catkins also (Sander 1974). Unisexual male catkins, 15 to 20 cm long, appear near the base of the flowering branches. The pistillate flowers occur singly or in clusters of 2 to 3, near the end of the branches (Brown and Kirkman 1990; Sander 1974), with the female catkins at the base of the shoot (Payne and others 1994). Flowering begins in April or May in the Southeast (Hardy 1948) and in June in the Northeast (Sander 1974).

Chestnut fruits are spiny, globose burs, from 2.5 to 7.5 cm in diameter, borne singly or in spikelike clusters (Sander 1974; Vines 1960). The fruits each contain from 1 to 3 seeds (nuts); Allegheny chinkapins have 1 seed and American chestnuts (figure 1) have 3 seeds/fruit (Brown and Kirkman 1990; Sander 1974). The nuts are flattened on one side and range from light to dark brown or black in color (Brown and Kirkman 1990; Rehder 1940). Nuts of American chestnut are 12 to 25 mm wide and about 25 mm long. The exotic chestnuts bear larger nuts that are 19 to 38

| Scientific name | Common name(s) | Occurrence |
|----------------------------|--|---|
| C. crenata Siebold & Zucc. | Japanese chestnut | apan |
| C. dentata (Marsh.) Borkh. | American chestnut | S Maine to Michigan; S to S Mississippi & Georgia |
| C. mollissima Blume | Chinese chestnut | China & Korea |
| C. pumila (L.) P. Mill. | Allegheny chinkapin | Pennsylvania S to central Florida & W to E Texas & Oklahoma |
| C. sativa P. Mill. | European chestnut, Spanish chestnut | S Europe, W Asia, & N Africa |

| Table 2—Castanea, chestnut: height, year first cultivated, and seed weights | | | | | | |
|---|--------------|-----------------------|----------------------|---------|--|--|
| | Height at | Year first cultivated | Cleaned seeds/weight | | | |
| Species | maturity (m) | in US | /kg | /lb | | |
| C. crenata | 10 | 1876 | 33 | 15 | | |
| C. dentata | 20–25* | 1800 | 220–360 | 100–162 | | |
| C. mollissima† | 21 | 1853 | 50-220 | 23-100 | | |
| C. pumilla | 15 | _ | 300 | 136 | | |
| C. sativa | 21 | Pre 1880 | 33 | 15 | | |

Sources: Payne and others (1994), Sander (1974).

Figure I—*Castanea dentata*, American chestnut: fruit (bur) and nut.

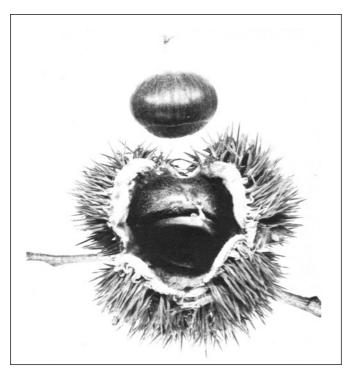
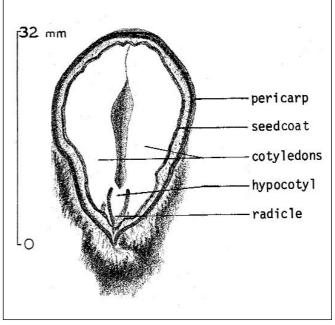


Figure 2—Castanea dentata, American chestnut: longitudinal section through a nut.



mm wide (Sander 1974). Food reserves, primarily starch, are stored in the large cotyledons (figure 2). Fresh nuts are 40 to 45% starch by weight, with very little lipid content (Jaynes 1975; Payne and others 1994; Wainio and Forbes 1941). Seeds ripen in August to October, depending on species and location (Hardy 1948; Sander 1974). Seed weights are listed in table 2.

Superior strains and hybrids. There are no identified superior strains of native chestnuts, but many cultivars and hybrids have been developed with the exotic chestnuts, primarily in Europe. The search for blight-resistant American chestnuts continues, however, with breeding, tissue culture,

and innovative budding and grafting techniques (Ackerman and Jayne 1980; ACF 2002).

Collection of fruits. Chestnuts can be picked from the trees, collected from the ground by hand, or shaken from the trees onto ground cloths. Burs of Allegheny chinkapin do not open widely, and the seeds are difficult to shake out. Some remain on the trees throughout winter (Payne and others 1994). Harvesting should begin as soon as the burs begin to split open. The nuts are intolerant of desiccation (recalcitrant) (Aldous 1972; Pritchard and Manger 1990), so collections from the ground should be done very soon after dissemination to prevent excessive drying. Frequent collection

^{*} Height refers to sprouts from living rootstocks of trees killed by the blight; before the blight this species obtained heights of 21 to 30 m.

[†] Bears large crops annually in orchards beginning at about 8 years of age.

is especially important if the weather is hot and dry, as nuts can lose viability within a week on the ground (USDA 1951). If the weather is wet, Allegheny chinkapin nuts will sometimes germinate on the trees (Payne and others 1994).

Storage of seeds. Because of their recalcitrant nature, chestnuts are normally stored no longer than 6 months (overwinter). With good care, however, storage for 18 months is not difficult, and some have been successfully stored for 3.5 years (Jaynes 1975). Immediately after collection, the nuts should be floated in water to remove trash and immature and damaged nuts. If collected from the ground in a dry condition, they should be left in water overnight to restore their naturally high moisture content. Upon removal from water, the nuts should be spread to dry in a cool, wellventilated place to remove all surface moisture. The nuts should be placed in containers that inhibit drying, such as polyethylene bags, and stored at 1 to 3 °C; however, the containers should not be airtight so that some gas exchange between nuts and the storage atmosphere is possible. Moisture content of the nuts should be about 40 to 45% during storage (Sander 1974). Too much moisture can result in loss of seeds to microorganisms (Woodruff 1963).

Pregermination treatments. Chestnut seeds are dormant and require a period of cold, moist stratification for prompt germination. In normal nursery practice, overwinter storage of fully imbibed nuts at 1 to 3 °C will satisfy the chilling requirement to overcome dormancy. For nuts that have not been stored moist, or if a deeper dormancy than usual is suspected, then stratification should be used; 1 to 3 months is the recommended period for American and Chinese chestnuts (Dirr and Heuser 1987; Jaynes 1975). If nuts are planted in the fall, stratification is not necessary, but the nuts should be kept in cold storage until planted (Sander 1974).

Chestnuts are commonly infested with the larvae of the seed weevils Curculio sayi Gyllenhall and C. caryatrypes Bohemon (Gibson 1985). A simple method to kill the larvae

is to submerge the nuts for 20 to 40 minutes in water at 49 °C (Payne and Wells 1978).

Germination tests. The standard laboratory testing procedure for European chestnut is to (1) soak the seeds in water for 24 hours; (2) cut off a third of the seed at the cupscar end; (3) remove the testa; and (4) germinate the seeds for 21 days in or on top of sand at the standard test regime of alternating 20 and 30 °C (ISTA 1993). If only constant temperatures are available, 28 °C is recommended for this species, which also has no specific light requirement of germination (Pritchard and Manger 1990). Data are lacking on other chestnut species with this procedure, but it quite likely will work for any of them. There are alternate procedures for whole nuts. Stratified nuts of Chinese chestnut have been germinated in a moist medium at 15 to 21 °C; germination reached 100% in 42 days (Berry 1960).

Nursery practice. Chestnuts may be planted in autumn or spring. Nuts that have been kept in cold storage from the time they are harvested should be planted in September or October (Sander 1974). Fall-sown beds should be mulched and protected as much as possible against rodents (Williams and Hanks 1976). Nuts for spring-planting should be stratified for 2 to 3 months.

In both fall- and spring-plantings, nuts should be sown 2 to 4 cm $({}^{3}/_{4}$ to 1 ${}^{1}/_{2}$ in) deep and spaced 7.5 to 10 cm (3 to 4 in) apart in rows 7.5 to 15 cm (3 to 6 in) apart in the nursery beds. Nuts can be either sown or drilled by hand, or broadcast mechanically (Sander 1974; Williams and Hanks 1976). Some growers recommend planting by hand so that the nuts can be placed on their sides to promote better seedling form (Jaynes 1975). European chestnuts are normally broadcast at a density of 100 nuts/m² (9 to 10/ft²) (Aldous 1972). One should expect 75 to 80% germination in beds with good seeds (Aldous 1972; Sander 1974). A study with Chinese chestnuts found that grading nuts by size had no influence on time of emergence, although larger seeds did tend to produce larger seedlings (Shepard and others 1989).

References

Ackerman WL, Jayne HT. 1980. Budding the epicotyls of sprouted chestnut seeds. HortScience 15: 186-187.

Aldous JR. 1972. Nursery practice. For. Comm. Bull. 43. London: Her Majesty's Stationery Office. 184 p.

ACF [American Chestnut Foundation]. 2002. Bennington, VT: ACF [website available at www.acf.org/

Anagnostakis SL. 1990. An historical reference for chestnut introductions into North America. Northern Nut Growers Annual Report (1989) 80: 132-143.

Berry FH. 1960. Germination of Chinese chestnut seed. Northern Nut Growers Association Annual Report 51: 40-42.

Brown CL, Kirkman LK. 1990. Trees of Georgia and adjacent states. Portland, OR: Timber Press. 292 p.

Dirr MA, Heuser CW Jr. 1987. The reference manual of woody plant propagation: from seed to tissue culture. Athens, GA: Varsity Press. 239 p.

Gibson LP. 1985. Description and key to larvae of Curculio spp. of eastern United States and Canada (Coleoptera: Curculionidae). Proceedings of the Entomological Society of Washington 87: 554–563. dy MB. 1948. Chestnut growing in the Southeast. Northern Nut

Hardy MB. 1948. Growers Association Annual Report 39: 40-50.

ISTA [International Seed Testing Association]. 1993. International rules for seed testing. Rules 1993. Seed Science and Technology 21 (Suppl.): 1 - 259

Jaynes RA. 1975. Chestnuts. In: Janik J, Moore JN, eds. Advances in fruit breeding. West Lafayette, IN: Purdue University Press: 490-503.

- Little EL, Jr. 1979. Checklist of United States trees (native and naturalized). Agric. Handbk. 541. Washington, DC: USDA Forest Service. 375 p.
- Payne JA, Wells JM. 1978. Postharvest control of the small chestnut weevil in inshell chestnuts. Journal of Economic Entomology 71: 894–895.
- Payne JA, Miller G, Johnson GP, Senter SD. 1994. *Castanea pumila* (L.) Mill.: an underused native nut tree. HortScience 29: 62, 130–131.
- Pritchard HW, Manger KR. 1990. Quantal response of fruit and seed germination rate in *Quercus robur* L. and *Castanea sativa* Mill. to constant temperatures and photon dose. Journal of Experimental Botany 41: 1549–1557.
- Rehder A. 1940. Manual of cultivated trees and shrubs hardy in North America. 2nd. ed. New York: Macmillan. 996 p.
- Sander IL. 1974. *Castanea*, chestnut. In: Schopmeyer CS, tech. coord. Seeds of woody plants in the United States. Agric. Handbk. 450. Washington, DC: USDA Forest Service: 273–275.

- Shepard E, Miller DD, Miller G. 1989. Effect of seed weight on emergence and seedling vigor of Chinese chestnut. HortScience 24: 516.
- USDA [United States Department of Agriculture]. 1951. Harvesting, treating, storing, and marketing chestnuts. Beltsville, MD: USDA Bureau of Plant Industry, Soils, and Agricultural Engineering. 4 p.
- Plant Industry, Soils, and Agricultural Engineering. 4 p.
 Vines RA. 1960. Trees, shrubs, and woody vines of the Southwest. Austin:
 University of Texas Press. 1104 p.
- Wainio WW, Forbes EB. 1941. The chemical composition of forest fruits and nuts from Pennsylvania. Journal of Agricultural Research 62: 627–635.
- Williams D, Hanks SH. 1976. Hardwood nurseryman's guide. Agric. Handbk. 473. Washington, DC: USDA Forest Service. 78 p.
- Woodroof JG. 1963. Storing and handling chestnuts. Northern Nut. Growers Association Annual Report 54: 38–40.

Casuarinaceae—Casuarina family

Casuarina Rumph. ex L.

casuarina

David F. Olson, Jr., E. Q. P. Petteys, and John A. Parrotta

Dr. Olson retired from the USDA Forest Service; Dr. Petteys is the district forester of Kauai, Hawaii Department of Lands and Natural Resources, Division of Forestry and Wildlife; Dr. Parrotta is a research program leader at the USDA Forest Service's Research and Development National Office, Arlington, Virginia

Growth habit, occurrence, and use. The genus Casuarina—the only genus in the Casuarina family—comprises about 50 species, chiefly Australian, with a few having native ranges extending from Bangladesh to Polynesia. Casuarina trees are evergreen angiosperms, resembling conifers, with thin crowns of drooping branches and leaves reduced to scales (Little 1949; Little and Wadsworth 1964). Three species of this genus have been introduced successfully into continental United States, Hawaii, and Puerto Rico (table 1) (Bailey 1949; Rockwood and others 1990). Beach she-oak, especially, is planted as a windbreak throughout its native and introduced ranges and as an ornamental in parks and gardens (Parrotta 1993; Rockwood and others 1990). It was first introduced into Hawaii in 1882 (Neal 1965). The bark has been used in tanning, in medicine, and for the extraction of dye (Parrotta 1993). The fruits are made into novelties and Christmas decorations (Little and Wadsworth 1964). The wood is hard and heavy and is difficult to work, hence the common name "ironwood." It was once heavily used for building poles and firewood but now is seldom used commercially in the United States (Parrotta 1993). Beach and gray she-oaks are considered invasive pests in southern Florida and gray she-oak in Hawaii.

Flowering and fruiting. Casuarinas are monoecious or dioecious. Minute male flowers are crowded in rings among grayish scales. Female flowers lack sepals but have pistils with small ovaries and threadlike dark red styles (Little and Wadsworth 1964). The multiple fruit is conelike, about 8 to 20 mm in diameter (figure 1), and composed of numerous individual fruits. Each fruit is surrounded by 2 bracteoles and a bract that splits apart at maturity and releases a 1-winged light brown samara (figures 2 and 3). The immature fruits of the genus are green to gray-green, becoming brown to reddish brown when ripe (Neal 1965). In warm climates, flowering and fruiting occur throughout the year. Consequently, time of seed collection varies from place to place (Little and Wadsworth 1964; Olson and Petteys 1974). In Hawaii, Florida, and Puerto Rico, the peak of the flowering period appears to be April through June, with fruiting from September through December (Magini and Tulstrup 1955; Neal 1965; Olson and Petteys 1974; Rockwood and others 1990). Minimum seed-bearing age is 2 to 5 years, and good seedcrops occur annually (Magini and Tulstrup 1955; Olson and Petteys 1974; Parrotta 1993).

Collection, extraction, and storage. The multiple fruits may be picked from the trees or shaken onto canvas or

| Scientific name(s) & synonym | Common name(s) | Occurrence (native & introduced) |
|-----------------------------------|---|--------------------------------------|
| C. cunninghamiana Miq. | river she-oak, river-oak casuarina, | Australia & New Caledonia; |
| C. tenuissima Hort. | Cunningham beefwood, ironwood | Hawaii, S US, & California |
| C. equisetifolia L. | beach she-oak, Australian pine, | Burma through Australia & Polynesia; |
| C. litorea L. | horsetail casuarina, horsetail beefwood | Hawaii, Florida, & Puerto Rico |
| Casuarina glauca Sieb. ex Spreng. | gray she-oak, longleaf casuarina, longleaf ironwood | Australia; Hawaii |

Figure 1—Casuarina cunninghamiana, river she-oak: multiple fruit.


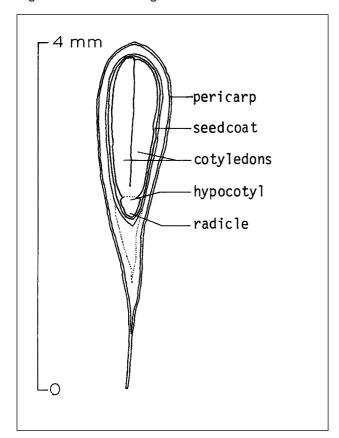


Figure 2—Casuarina cunninghamiana, river she-oak: longitudinal section through a seed.



plastic sheets. Seeds reach maximum weight and germinability 18 weeks after anthesis, or when cones change in color from green to brown (Rai 1990). The samaras, which are used as seeds, may be separated from the fruits by shaking and screening (Olson and Petteys 1974). Cones placed in trays, covered by a thin cloth, and dried under full sunlight will soon begin to release their seeds, usually within 3

Figure 3—Casuarina cunninghamiana, river she-oak: winged seeds.



days (Kondas 1990). A kilogram of fruits (about 250 cones) yields between 20 and 60 g of seeds (1 lb of cones yields 1.5 to 2.4 oz of seeds). There are about 650 to 760 seeds/g (300,000 to 350,000 seeds/lb) (Kondas 1990; Turnbull and Markensz 1990). The application of an insect repellant effective against ant predation is advisable during the drying process (Kondas 1990). Seeds do not retain their viability for more than 3 months at ambient temperatures (Kondas 1990), but appear to be orthodox in storage behavior (Jones 1967). Seeds stored at subfreezing (–7 °C) or close to freezing (3 °C) temperatures, with moisture contents ranging from 6 to 16%, retain viability for up to 2 years (Turnbull and Markensz 1990). In Hawaii, seeds have been successfully stored in sealed polyethylene bags at 1 °C (Olson and Petteys 1974).

Germination. Germination in beach she-oak is epigeal; it takes place 4 to 22 days after sowing and is optimal at 30 °C under well-lighted conditions (Parrotta 1993). Casuarina seeds are usually sown without pretreatment (Magini and Tulstrup 1955; Olson and Petteys 1974), although soaking seeds for 36 hours in a 1.5% solution of potassium nitrate reportedly enhances germination (Rai 1990). Germination ranges from 40 to 90% for fresh seeds and from 5 to 25% for seeds stored in airtight containers at 4 °C for 1 year (Parrotta 1993). Official test prescriptions for casuarina species call for a 14-day test at alternating temperatures of 20/30 °C on the top of moist blotter paper (AOSA 1993). In the Philippines, germination of seedlots collected from different trees within a single plantation ranged from 33 to 75% for fresh seeds (Halos 1983). A significant positive relationship between cone size and seed germination rate was also noted in this study.

Nursery practice. In the nursery, seeds are generally germinated in trays under full sunlight at an optimal density of 1,000 to 7,500 seeds (weighing 2 to 10 g) $/m^2$ (93 to 700 seeds/ft²), covered with about 0.5 cm of soil (Olson and Petteys 1974; Parrotta 1993). In South Africa, seedling yield averages are 18,000 plants/kg (8,200/lb) of river she-oak seeds (Magini and Tulstrup 1955). Nursery soils should be light textured, optimally sandy loams or a mixture of sand and peat moss. Seedlings are transferred from germination trays to containers when they reach a height of 10 to 15 cm (4 to 6 in), usually within 6 to 10 weeks after germination. Seedling containers measuring about 15 cm (6 in) in diameter and 20 cm (8 in) in depth are recommended. Seedlings may also be transplanted to new beds at densities of 100 to 400 seedlings/m² (9 to 37/ft²) to obtain bareroot planting

stock. Seedlings should be kept under partial shade until shortly before outplanting. Seedlings reach plantable size of 20 to 50 cm (8 to 20 in) in height in 4 to 8 months (Parrotta 1993). It is recommended that seedlings be inoculated in the nursery with pure cultures of effective strains of Frankia (a nitrogen-fixing actinomycete) or an inoculum from a nodule suspension prepared from fresh, healthy nodules collected in the field. Roots can be inoculated by dipping them into the suspension or by directly applying the suspension to the soil. Alternatively, crushed, fresh nodules, leaf litter, or soils from the vicinity of effectively inoculated trees may be incorporated directly into the nursery potting mix (Parrotta 1993).

References

- AOSA [Association of Official Seed Analysts]. 1993. Rules for testing seeds. Journal of Seed Technology 16(3): 1-113.
- Bailey LH. 1949. Manual of cultivated plants most commonly grown in the continental United States and Canada. New York: Macmillan. 1116 p.
- Halos SC. 1983. Casuarinas in Philippine forest development. In: Midgeley SJ; Turnbull, RD, Johnston RD, eds. Casuarina Ecology, Management and Utilization: Workshop Proceedings; 1990 January 15-20; Cairo, Egypt. Cairo: American University in Cairo, Desert Development Center: 102-109.
- Jones L. 1967. Effect of storage at various moisture contents and temperatures on seed germination of silk oak, Australian pine, and Eucalyptus spp. Res. Note SE-83. Asheville, NC: USDA Forest Service, Southeastern Forest Experiment Station. 4 p.
- Kondas S. 1990. Casuarina equisetifolia: a multipurpose tree cash crop in India. In: Midgeley SJ; Turnbull, RD; Johnston RD, eds. Casuarina Ecology, Management and Utilization: Workshop Proceedings; 1990 January 15-20; Cairo. Cairo: American University in Cairo, Desert Development Center: 66-76.
- Little EL Jr. 1949. Fifty trees from foreign lands. In: Yearbook of Agriculture (1949). Washington, DC: USDA: 815-832.
- Little EL Jr; Wadsworth FH. 1964. Common trees of Puerto Rico and the Virgin Islands. Agric. Handbk. 249. Washington, DC: USDA Forest Service. 548 p.

- Magini E; Tulstrup NP. 1955. Tree seed notes. For. Dev. Pap. 5. Rome: FAO. 354 p.
- Neal MC. 1965. In gardens in Hawaii. Spec. Pub. 50. Honolulu: Bishop Museum Press. 924 p.
- Olson DF Jr, Petteys EQP. 1974. Casuarina, casuarina. In: Schopmeyer CS, tech. coord. Seeds of woody plants in the United States. Agric. Handbk. 450. Washington, DC: USDA Forest Service: 278–280.
- Parrotta JA. 1993. Casuarina equisetifolia L. ex J.R. & G. Forst.: casuarina, Australian pine. Res. Note SO-ITF-SM-56. New Orleans: USDA Forest Service, Southern Forest Experiment Station. 11 p.
- Rai RSV. 1990. Seed management in Casuarina equisetifolia. In: Midgeley SJ; Turnbull, RD, Johnston RD, eds. Casuarina Ecology, Management and Utilization: Workshop Proceedings; 1990 January 15-20; Cairo. Cairo: American University in Cairo, Desert Development Center: 78-84
- Rockwood DL, Fisher RF, Conde LF, Huffman JB. 1990. Casuarina L. ex Adans. In: Burns RM, Honkala BH, tech. coord. Silvics of North America. Volume 2, Hardwoods. Agric. Handbk. 654. Washington, DC: US
- Department of Agriculture: 240–243.
 Turnbull JW, Martensz PN. 1990. Seed production, collection and germination in Casuarinaceae. In: Midgeley SJ; Turnbull, RD, Johnston RD, eds. Casuarina Ecology, Management and Utilization: Workshop Proceedings; 1990 January 15–20; Cairo. Cairo: American University in Cairo, Desert Development Center: 126-132.

Bignoniaceae—Trumpet-creeper family

Catalpa Scop.

Franklin T. Bonner and David L. Graney

Dr. Bonner is a scientist emeritus at the USDA Forest Service's Southern Research Station, Mississippi State, Mississippi; Dr. Graney is a research forester at the USDA Forest Service's Southern Research Station, Fayetteville, Arkansas

Growth habit, occurrence, and use. The catalpas include about 10 species of deciduous or rarely evergreen trees native to North America, the West Indies, and eastern Asia (Rehder 1940). Two deciduous species, southern catalpa and northern catalpa (table 1), are native to the continental United States and have been planted quite widely outside their native range, especially northern catalpa. Mature trees of both species attain heights of 9 to 18 m (Little and Delisle 1962; Sargent 1965). Both have been grown to some extent in Europe. Catalpas are used in shelterbelts and ornamental planting and have minor value as timber trees, mainly for posts and small poles. Haitian catalpa, or yokewood, a native of the West Indies, has also been widely planted for forestry and ornamental purposes (table 1).

Flowering and fruiting. Attractive clusters of showy, white perfect flowers with purplish and orange blotches and stripes in the throat are borne in May and June on southern and northern catalpas (Brown and Kirkman 1990; Sargent 1965). Fruits of these species ripen in October, and good crops are borne every 2 to 3 years beginning at about age 20 (Bonner and Graney 1974; Sargent 1965; Vines 1960).

Haitian catalpa flowers, which vary from white to solid rose in color, appear irregularly throughout the year. Even 6month-old seedlings flower, and abundant seed crops are borne by the age of 18 months (Francis 1993). Mature fruits are round, brown, 2-celled capsules, 15 to 75 cm long (figure 1). In late winter or early spring, the capsules of northern and southern catalpas split into halves to disperse the seeds (Sargent 1965). Each capsule contains numerous oblong, thin, papery, winged seeds 1 to 5 cm long and about 1 to 6 mm wide (figure 2). Removal of the papery outer seedcoat reveals an embryo with flat, round cotyledons (figure 3). Southern and northern catalpas are separate from each other. The most consistent identification feature is the relative thickness of the fruit walls. Northern catalpa fruit walls are considerably thicker than those of southern catalpa (Brown and Kirkman 1990).

Collection, extraction, and storage. Fruits should be collected only after they have become brown and dry. When dry enough, the seeds can be separated by light beating and shaking. Pods of northern catalpa collected in February and March had seeds of higher quality than those collected in

| Scientific name & synonym(s) | Common name(s) | Occurrence | Year first cultivated |
|--|---|---|-----------------------|
| C. bignonioides Walt. C. catalpa (L.) Karst. | southern catalpa, common catalpa, Indian-bean, catawba, cigar-tree | SW Georgia & Florida to Louisiana; naturalized to New England, Ohio, Michigan, & Texas | 1726 |
| C. longissima (Jacq.) DumCours. | Haitian catalpa, yokewood, roble de olor, chenn | Hispaniola & Jamaica; naturalized in Martinique, Guadeloupe, & the Grenadines; planted in Florida, Hawaii, & the West Indies | _ |
| C. speciosa (Warder) Warder ex Engelm. | northern catalpa, hardy catalpa, western catalpa, western Catawba-tree, Indian-bean, catawba | SW Indiana & Illinois to NE Arkansas &W Tennessee; widely naturalized in NE & SE US | 1754 |

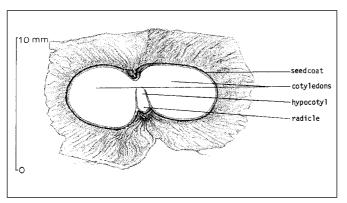
Figure I—Catalpa bignonioides, southern catalpa: capsule and leaf.



Figure 2—Catalpa speciosa, northern catalpa: seed



Figure 3—*Catalpa speciosa*, northern catalpa: longitudinal section through a seed.

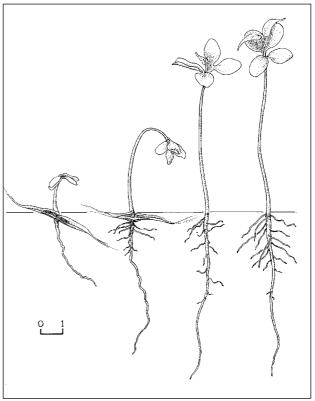


the fall (Bonner and Graney 1974). In terms of size, seeds of northern catalpa are slightly smaller than seeds of southern catalpa, and seeds of Haitian catalpa are by far the smallest of these three (table 2). Seeds of all 3 species dried to about 10% moisture content can be stored under refrigerated conditions. Successful storage for 2 years has been reported for southern catalpa (Bonner and Graney 1974) and 1 year for Haitian catalpa (Francis 1990). Long-term storage has not been studied, but this genus appears to be orthodox in storage behavior and capable of extended storage at low moisture contents and temperatures.

Germination tests. Seeds of all 3 species germinate promptly without pretreatment. Tests should be made on wet germination paper for 21 days with 20 °C night and 30 °C day temperatures. Other moist media also are satisfactory. Although northern catalpa is known to be photosensitive (Fosket and Briggs 1970), light is not necessary for germination tests (AOSA 1993). Germination in excess of 90% (25+ samples) has been obtained in about 12 days with good quality seeds of southern and northern catalpas (Bonner and Graney 1974). Francis (1993) has reported 40% germination of Haitian catalpa in 8 days on potting mix. Germination is epigeal, and the emerging 2-lobed cotyledons look like 4 leaves (figure 4).

Nursery practice. Catalpa seeds should be sown in late spring in drills at the rate of about 100/linear m (30/ft), and covered lightly with 4 mm (1/8 in) of soil or sown on the surface. A target bed density of 108 to 215 seedlings/m² (10 to 20/ft²) is recommended (Williams and Hanks 1990). Stratification or other pretreatment is not needed. A pine needle mulch has been recommended for southern catalpa (Bonner and Graney 1974). In Louisiana, this species starts germination about 12 days after March sowing and germination is about 80%. In Puerto Rico, Haitian catalpa seeds can be spread thinly on a shaded bed of moist, sterile soil or

Figure 4—*Catalpa bignonioides*, southern catalpa: seedling development at 1, 5, 8, and 20 days after germination.



| | | Wt yield of | Cleaned seeds/weight | | | | |
|-----------------|----------------|-------------|----------------------|-----------------|---------|---------|--|
| Species | Place | seeds/ | Ra | Average | | | |
| | collected | 100wt fruit | /kg | /lb | /kg | /lb | |
| C. bignonioides | Florida | _ | 32,600–40,10 | 14,800-18,200 | 36,400 | 16,500 | |
| • | | 35 | 30,900-81,600 | 14,000-37,000 | 44,100 | 20,000 | |
| C. longissima | Puerto Rico | _ | 572,000-618,000 | 259,460-280,325 | 600,000 | 272,160 | |
| C. speciosa | Minnesota | _ | 29,450-48,300 | 13,359-21,910 | _ | _ | |
| | Prairie states | 10–25 | 30,000-80,700 | 13,600-36,600 | | _ | |
| | | 25-35 | 35,300-66,150 | 16,000-30,000 | 46,300 | 21,000 | |

sand and covered lightly with sand (Francis 1990). This species can also be sown directly into containers; germination begins in about 10 days. Nematodes, powdery mildews, and the catalpa sphinx—Ceratonia catalpae (Boisduval) may give trouble in the nursery. Southern and northern catalpas are normally planted as 1+0 stock (Bonner and Graney 1974). Haitian catalpa seedlings should be ready for planting 10 to 14 weeks after sowing in containers. Untreated woody cuttings can also be used for vegetative propagation of Haitian catalpa (Francis 1990).

References

- AOSA [Association of Official Seed Analysts]. 1993. Rules for testing seeds. Journal of Seed Technology 16(3): I-I13.
- Bonner FT, Graney DL. 1974. Catalpa, catalpa. In: Schopmeyer CS, tech. coord. Seeds of woody plants in the United States. Agric. Handbk. 450. Washington, DC: USDA Forest Service: 281–283.
 Brown CL, Kirkman LK. 1990. Trees of Georgia and adjacent states.
- Portland, OR: Timber Press. 292 p.
- Fosket EB, Briggs WR. 1970. Photosensitive seed germination in Catalpa speciosa. Botanical Gazette 131(2): 167–172.
- Francis JK. 1990. Catalpa longissima (Jacq.) Dum. Cours., yokewood. Silvics Manual SO-ITF-SM-37. New Orleans: USDA Forest Service, Southern Forest Experiment Station. 4 p.
- Francis JK. 1993. Seeds of Puerto Rican trees and shrubs: second installment. Res. Note SO-374. New Orleans: USDA Forest Service, Southern Forest Experiment Station. 5 p.
- Little EL Jr. 1979. Checklist of United States trees (native and naturalized). Agric. Handbk. 541. Washington, DC: USDA Forest Service. 375 p.
- Little EL, Delisle AL. 1962. Flowering, size, growth rate and life span: forest trees, North American. In: Altman PL, Dittmer DS, eds. Biological handbook on growth. Washington, DC: Federation of American Societies for Experimental Biology: table 103.
- Rehder A.1940. Manual of cultivated trees and shrubs. 2nd ed. New York: Macmillan. 996 p.
- Sargent CS. 1965. Manual of the trees and of North America (exclusive of Mexico). 2nd ed., corrected and reprinted. New York: Dover. 934 p.
- Vines RA. 1960. Trees, shrubs, and woody vines of the Southwest. Austin: University of Texas Press. I 104 p.
- Williams RD, Hanks SH. 1976. Hardwood nurseryman's guide. Agric. Handbk. 473. Washington, DC: USDA Forest Service. 78 p.

Rhamnaceae—Buckthorn family

Ceanothus L.

Susan G. Conard and Merton J. Reed

Dr. Conard is a program leader at the USDA Forest Service's Research and Development National Office, Arlington, Virginia; Dr. Reed retired from the USDA Forest Service's Southwestern Forest and Range Experiment Station

Growth habit, occurrence, and use. Van Rensslaer and McMinn (1942) recognized 55 species of ceanothus, 25 varieties, and 11 named natural hybrids, all restricted to the North American continent. Most of them are found along the Pacific Coast of the United States, and only 2 are found east of the Mississippi River (Hitchcock and others 1961; Kearney and Peebles 1951; Munz and Keck 1968; Rowntree 1948; Sampson and Jesperson 1963; Schmidt 1993; Van Rensslaer and McMinn 1942). Forty-three species and 21 varieties are described in the most recent flora of California, which does not recognize hybrid forms (Schmidt 1993). Although hybridization appears to be common in nature, there are few named hybrids (Lentz and Dourley 1981; Schmidt 1993). Ceanothus species are mainly evergreen or deciduous shrubs, some of which may attain the height of small trees. In the West, they occur in a diversity of habitats, ranging from interior desert chaparral to moist redwood forest along the Pacific Coast (table 1). Ceanothus species are important as wildlife food and shelter, for erosion control, as hedges and shelterbelts, and in soil development and soil nitrogen regimes (Conard and others 1985; Graham and Wood 1991). Deerbrush ceanothus is rated as one of the most important summer browse species in California for deer and cattle (Sampson and Jesperson 1963), and redstem ceanothus is a key winter browse plant for deer (Odocoileu spp.) and elk (Cervus cervus) in parts of Idaho, Washington, and Oregon (Hickey and Leege 1970). All species that have been investigated bear root nodules containing a nitrogenfixing Frankia symbiont (for example, Delwiche and others 1965); species from both forest and chaparral systems have been associated with accretion of soil nitrogen over time (Binkley and Husted 1983; Binkley and others 1982; Conard and others 1985; Hellmers and Kelleher 1959; Youngberg and Wollum 1976; Youngberg and others 1979; Zavitkovski and Newton 1968; Zinke 1969).

On forest sites, ceanothus species have alternately been considered a problem because they compete with commer-

cial conifers and a benefit because of their nitrogen-fixing ability and their wildlife value (Conard and others 1985). Although there was early experimentation with planting ceanothus species for erosion control on chaparral sites (DFFW 1985) and there has been some interest in ceanothus establishment for browse or general site improvement in forest sites (Hickey and Leege 1970; Radwan and Crouch 1977), the dominant horticultural uses have continued to be for domestic, commercial, and right-of-way landscaping particularly in California and the Pacific Northwest. Ceanothus species are valued particularly for their showy flowers (they are sometimes called "California lilacs"), relatively rapid early growth, drought adaptation, and ability to tolerate landscape watering. Some species have been cultivated for many years (table 2), and the potential for hybridization has led to the development of numerous cultivars, many of which are available from commercial native plant nurseries (for example, Lentz and Dourley 1981; Perry 1992). Distribution and uses of some of the more common species are described in table 1.

Flowering and fruiting. Flowers are small, bisexual, and regular, and are borne in racemes, panicles, or umbels. The 5 sepals are somewhat petal-like, united at the base with a glandular disk in which the ovary is immersed. The 5 petals are distinct, hooded, and clawed; the 5 stamens are opposite the petals, with elongated filaments. Petals and sepals can be blue, white purple, lavender, or pink. The ovary is 3-celled and 3-lobed, with a short 3-cleft style. Fruits are drupaceous or viscid at first but soon dry up into 3-lobed capsules (figure 1) that separate when ripe into 3 parts. Seeds are smooth, varied in size among species (figures 2 and 3; table 3), and convex on one side.

Flowering and fruiting dates for several species are listed in table 2. Feltleaf ceanothus is reported to begin bearing seeds at 1 year (Van Rensslaer and McMinn 1942), deerbrush ceanothus at 3 years (McDonald and others 1998),


| Scientific name & synonym(s |) Common name | Occurrence |
|--|--|---|
| C. americanus L. | New-Jersey-tea, Jersey-tea, | Dry woods, Ontario to Manitoba, Maine to North Dakota, S to Florida & Texas |
| C. arboreus Greene C. arboreus var. glabra Jepson | feltleaf ceanothus, island myrtle, Catalina ceanothus | Larger islands of Santa Barbara Channel, California (up to 300 m on dry slopes & chaparral) |
| C. cordulatus Kellogg | mountain whitethorn, snowbush, whitethorn ceanothus | Baja California & mtns of S California, N to SW Oregon, E to Nevada (900–2,900 m on rocky ridges & ponderosa pine to red fir forests) |
| C. crassifolius Torr. | hoaryleaf ceanothus | Cis-montane southern California & Baja California (to 1,100 m on dry slopes & ridges, chaparral) |
| C. cuneatus (Hook.) Nutt. | buckbrush ceanothus, wedgeleaf ceanothus, hornbrush, buckbrush | Inner Coast Range & Sierra Nevada foothills, California into Oregon, S to Baja California (100–1,800 m in chaparral & ponderosa pine forests) |
| C. cuneatus var. rigidus (Nutt.) Hoover C. rigidus Nutt. | Monterey ceanothus | San Luis Obispo Co., N through Mendocino Co., California (up to 200 m on coastal bluffs, in closed-cone pine forests) |
| C. diversifolius Kellogg | trailing ceanothus, pinemat, Calistoga ceanothus | Westside Sierra Nevada, spotty in northern Coast Range, California (900–1,800 m, under oaks & pines) |
| C. fendleri Gray | Fendler ceanothus, buckbrush | South Dakota to New Mexico, Arizona, & Mexico (1,500 to 3,000 m, in ponderosa pine to dry Douglas-fir forests) |
| C. greggii Gray | desert ceanothus, mountain buckbrush | W Texas to S California, Utah, & N Mexico (300–2,300 m, chaparral & desert chaparral) |
| C. impressus Trel. | Santa Barbara ceanothus | Coastal areas in Santa Barbara & San Luis Obispo Cos., California (to 200 m in dry, sandy flats & slopes) |
| C. integerrimus Hook & Arn. C. andersonii Parry | deerbrush ceanothus, sweet-birch, blue bush, deer brush | N California, Oregon, Washington to S California, Arizona, & New Mexico (300–2,100 m, in ponderosa pine to western hemlock, white fir forests; chaparral in SW) |
| C. leucodermis Greene | chaparral whitethorn | S California to N Baja California (to 1,800 m in chaparral, dry slopes) |
| C. megacarpus Nutt. | bigpod ceanothus | California |
| C. oliganthus Nutt. C. hirsutus Nutt. C. divaricatus Nutt. | hairy ceanothus, jimbrush | Coast Ranges, San Luis Obispo & Santa Barbara Cos. & San Gabriel Mtns to Humboldt Co., California (to 1,300 m in chaparral) |
| C. prostratus Benth. | prostrate ceanothus, squaw-carpet, mahala mat, squaw mat | Sierra Nevada & N Coast Range S to Calaveras Co., California; higher mtns of Oregon & Washington, W Nevada (900–2,200 m, common in ponderosa & Jeffrey pine forests |
| C. sanguineus Pursh C. oreganus Nutt. | redstem ceanothus, Oregon-tea tree | N California, Oregon, Idaho, Washington, & W Montana to S British Columbia (around 1,200 m in ponderosa pine Douglas-fir/mixed conifer, western hemlock zones) |
| C. sorediatus Hook. & Arn. C. intricatus Parry C. oliganthus var. sorediatus (Hook. & Arn.) Hoover | jimbrush ceanothus, jimbrush | Coast Range in Los Angeles & Riverside Cos., Parry to Humboldt Co., California (150–1,000 m, in chaparral) |
| C. thyrsiflorus Eschsch. C. thyriflorus var. repens McMinn | blueblossom, wild lilac | Coastal mountains Santa Barbara Co., California, to Douglas Co., Oregon (from sea level to 600 m in coast redwood, mixed-evergreen, Douglas-fir forest, & chaparral |
| C. velutinus Dougl. ex Hook. | snowbrush ceanothus, mountain balm, sticky-laurel, tobacco brush | Coast Ranges, British Columbia to Marin Co., California, Siskiyou Mtns, Sierra Nevada/Cascade axis E to SW Alberta, Montana, South Dakota, & Colorado (to 3,000 m, in many forest types, ponderosa pine to subalpine) |
| C. velutinus var. hookeri (M.C. Johnston) C. velutinus var. laevigatus Torr. & Gray | varnish-leaf ceanothus, Hooker ceanothus, snowbrush | Same as above, but more common near coast |

Jesperson (1963), Schmidt (1993).

Figure 1—Ceanothus, ceanothus: capsules of C. americanus, New-Jersey-tea (**top**) and C. velutinus, snowbrush (**bottom**).

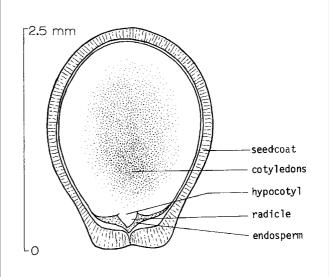


Figure 2—Ceanothus, ceanothus: seeds of C. americanus, New-Jersey-tea; C. arboreus, feltleaf ceanothus; C. cordulatus, mountain whitethorn; and C. crassifolius (top, left to right); C. cuneatus, buckbrush ceanothus; C. impressus, Santa Barbara ceanothus; C. integerrimus, deerbrush ceanthosus; and C. oliganthus, hairy ceanothus (middle, left to right); C. prostratus, prostrate ceanothus; C. sorrediatus, jimbrush ceanothus, C. thyrsiflorus, blueblossom; and C. velutinus, snowbrush ceanothus (bottom, left to right).



hoaryleaf ceanothus at 5 years (Everett 1957), desert ceanothus at 6 to 8 years (Zammit and Zedler 1992), and snowbrush ceanothus at 6 to 10 years (McDonald and others 1998). Thus it appears that most species can be expected to begin producing seeds by about 5 to 10 years of age. Fendler ceanothus has been reported to bear good seedcrops annually (Reed 1974). However, in hoaryleaf ceanothus, desert ceanothus, chaparral whitethorn, and other species,

Figure 3—*Ceanothus americanus*, New-Jersey-tea: longitudinal section through a seed.



both annual seed production and the amount of seeds stored in the soil may be quite variable (Conard and others 1985; Keeley 1977, 1987b; Zammit and Zedler 1988).

Collection, extraction, and storage. Several useful points on collecting ceanothus seeds have been described (Van Rensslaer and McMinn 1942; Emery 1988). Seeds should be collected only from vigorous plants, as weak, diseased plants do not produce sound seeds. To obtain plants similar to mature specimens, seeds should be collected in single-species stands in the wild or from isolated garden plants. Because many species hybridize freely, asexual propagation is the only certain way of maintaining species or varieties free from hybridization (Lenz and Dourley 1981). As the capsules split, ripe seeds are ejected with considerable force, such that about two-thirds of the seeds fall outside the shrub canopy, to distances up to 9 m (Evans and others 1987). Therefore, a common method of seed collection is to tie cloth bags—preferred to paper—securely over clusters of green seedpods. It is also possible to cut seedpod clusters before capsules have split, but the degree of maturity of the seeds is critical, as few prematurely collected seeds will germinate. Seeds that contain milky or gelatinous substances are not mature enough to harvest (Emery 1988). Green seeds should be air-dried at 29 to 38 °C.

If necessary, the seeds can be separated from capsule fragments by screening and blowing (Reed 1974), or seeds can be passed through a mill and floated (Plummer and others 1968). Average number of cleaned seeds per weight ranges from 90,000 to over 350,000/kg (41,000 to

 Table 2—Ceanothus, ceanothus:
 phenology of flowering and fruiting, height, and year of first cultivation
 Height at Year first Fruit-ripening **Species Flowering** maturity (m) cultivated C. americanus May-July Aug-early Oct 0.5 - 11713 3-9 1911 C. arboreus Feb-Aug May-early Oct C. cordulatus 0.6 - 2.5California May-June July-Sept Oregon June-July Aug-Sept 1927 1.2 - 3C. crassifolius Jan-June May-June 1 - 4.51848 C. cuneatus Mar-June Apr-July C. cuneatus var. rigidus 1 - 2.11847 Dec-Apr May-June C. diversifolius Spring 0.3 or less 1941 June-July C. fendleri (Arizona) Apr-Oct Aug-Dec 0.2 - 11893 C. greggii (Arizona*) Mar-Apr 0.6 - 1.8July C. impressus Feb-Apr June C. integerrimus June-Aug 1-5.5 1850 Apr-Aug July-Aug C. leucodermis C. oliganthus Feb-Apr May-June 1.2 - 7.5C. prostratus Apr-June July .05-.15 C. sanguineus 1812 June-July Apr-June 1.5–3 C. sorediatus May-July 1-5.5 Mar-Apr C. thyrsiflorus Jan-June Apr-July 1.2-8 1837 C. velutinus 1853 0.6 - 2.4California June-Aug July-Aug N Idaho† May 20-July 25 July 15-Aug I June 25-July 15 Aug 10-Sept 10 W Montana‡ SW Oregon July-Sept May-July Utah Aug I-Aug 30

Sources: Evans and others (1987), Furbush (1962), Hitchcock (1961), Hubbard (1958), Kearney (1951), McMinn (1964), Mirov and Kraebel (1939), Plummer and others (1968), Reed (1974), Rowntree (1948), Sampson and Jesperson (1963), Swingle (1939), Van Dersal (1938), Van Rensslaer (1942).

Elevations: * 900–1,500 m. † 700 m. ‡ 1,650 m.

178,000/lb), depending on the species (table 3). Adequate information on long-term storage is not available, but the seeds are apparently orthodox in storage behavior. Dry storage at around 4.5 °C should be satisfactory. Quick and Quick (1961) reported good germination in seeds of a dozen ceanothus species that had been stored for 9 to 24 years, with no apparent effect of seed age on viability. Seeds are apparently long-lived in litter; viable seeds of snowbrush ceanothus have been found in the surface soil of forest stands that were between 200 to 300 years old (Gratkowski 1962).

Germination. The long-term viability of seeds of ceanothus species apparently results from a strong seed coat dormancy, which in nature is typically broken by fire but may occasionally be broken by solar heating or mechanical scarification, such as from forest site preparation activities (Conard and others 1985). Germination of ceanothus seeds generally increases with increasing fire intensity (Conard and others 1985; Moreno and Oechel 1991), although at very high intensities, soil temperatures may be high enough to kill substantial numbers of seeds, resulting in decreased germination (Lanini and Radosevich 1986). In varnish-leaf

ceanothus, Gratkowski (1962) observed that when seeds were exposed to drying conditions at normal air temperature, the hilum (the attachment scar on the seed, through which the radicle would normally emerge) functioned as a one-way hygroscopic valve that allowed moisture to pass out but prevented moisture uptake by the seeds. Heat caused a permanent, irreversible opening of the hilar fissure, which rendered the seed permeable to water. However, the seedcoat itself remained impermeable to moisture even after heating. This mechanism likely accounts for the abundant germination of ceanothus species that often occurs after fire on both chaparral and forest sites (Conard and others 1985).

In the laboratory, germination has been induced by soaking in hot water or heating in an oven, with or without a subsequent period of cold stratification (table 4). The typical pattern is that germination increases with the temperature of heat treatments up to a maximum, at which point seed mortality begins to occur. Seed germination and mortality are a function of both temperature and length of exposure, but for most species these optima are poorly defined. For hoaryleaf ceanothus, for example, maximum germination was obtained after heat treatments of 10 minutes to 1 hour at

C. velutinus

Table 3—Ceanothus, ceanothus: thousands of cleaned seeds per weight Range **Average** /lb /lb **Species** /kg /kg **Samples** 5 C. americanus 212-291 96-132 247 112 C. arboreus 106-110 48-50 108 49 2 311-396 141-179 C. cordulatus 166 4 366 3 C. crassifolius 73-143 33-65 117 53 3 49 C. cuneatus 80-123 36-56 108 C. cuneatus var. rigidus 159 72 C. diversifolius 185 84 23 51 C. greggii C. imbressus 245 IIII70 128-179 58-81 154 2 C. integerrimus 62-73 148 67 2 C. oliganthus 137-161 C. prostratus 82-98 37-45 90 41 3 287 2 C. sanguineus 282-291 128-132 130 2 C. sorediatus 267-269 121-122 C. thyrsiflorus 106-400 48-181

Sources: Emery (1964), Hubbard (1958), Mirov and Kraebel (1939), Plummer and others (1968), Quick (1935), Quick and Quick (1961), Reed (1974), Swingle (1939).

207

61-152

70 to 80 °C. At higher temperatures, germination dropped off increasingly rapidly with duration of treatment, until at 100 °C there was a linear decrease in germination with times over 5 minutes (Poth and Barro 1986). In the wild, this range of time and temperature optima gives the advantage of allowing dormancy to be broken at a range of soil depths as a function of fire temperature and residence times. Quick and Quick (1961) reported that germination of mountain whitethorn and, to a lesser extent, deerbrush ceanothus began to drop off rapidly after a few seconds to several minutes in boiling water. Although "steeping" treatments at cooler temperatures (for example, 70 to 95 °C) were also found effective on several species (Quick 1935; Quick and Quick 1961), many investigators have continued to use treatments of boiling water (table 4). Dry heat treatments may be less damaging at higher temperatures than wet heat (table 4), although careful comparisons have not been made. In place of hot water treatments, seeds can also be immersed in sulfuric acid for 1 hour (Reed 1974).

135-335

Seeds of species found at high elevations also require cold stratification for good germination (Quick 1935; Van Rensslaer and McMinn 1942). Although some lower-elevation species from chaparral sites can germinate reasonably well without this cold treatment, their germination rates generally increase with stratification (table 4). Cold stratification is accomplished by storing seeds in a moist medium for periods of 30 to 90 days at temperatures of 1 to 5 °C. In

general, longer periods of cold stratification are more effective than short ones. For example, Radwan and Crouch (1977) observed increasing germination of redstem ceanothus as cold stratification was increased from 1 to 3 or 4 months; no germination occurred without stratification. Similar patterns were observed by Quick and Quick (1961) for deerbrush ceanothus (increased germination up to 2 months of stratification) and Bullock (1982) for mountain whitethorn (increased germination up to 3 months). In lieu of cold stratification, a chemical treatment with gibberellin and thiourea was used to induce germination of buckbrush ceanothus (Adams and others 1961). Treatment with potassium salts of gibberellin also sucessfully replaced cold stratification in germination tests on redstem ceanothus seeds (Radwan and Crouch 1977). Following chemical treatments, seeds may then be germinated or dried again and stored (Adams and others 1961). Although emphasis has been on more natural methods of stimulating germination, seeds of snowbrush ceanothus and other species can be germinated quite successfully with acid scarification followed by a gibberellin treatment (Conard 1996).

94

5

Specific germination test conditions have not been well defined for most species of ceanothus. Sand or a mixture of sand and soil has been used as the moisture-supplying medium in most of the reported germination tests (Emery 1964; Quick 1935; Reed 1974), but filter paper has also been used successfully (Keeley 1987a). Diurnally alternating tempera-

Table 4—Ceanothus, ceanothus: pregermination treatments and germination test results

| | Prege | ermination t | reatments | | | |
|--------------------------|--------------|----------------|--------------------------|-----------------------|------------|-------------|
| | Hot wat | er soak | Cold | | Germi | nation rate |
| Species | Temp (°C) | Time* (min) | stratification (days) | Germination test days | Avg (%) | Samples |
| C. americanus | _ | 0 | 90 | 50 | 65 | 4 |
| | 77–100 | ttc | 60 | 30 | 32 | I |
| C. arboreus | 71–91 | ttc | 0 | 40-112 | 90 | 3+ |
| C. cordulatus | 90 | ttc | 94 | 35 | 74 | 4 |
| | 85 | ttc | 94 | 35 | 90 | 4 |
| | 80 | ttc | 94 | 35 | 74 | 4 |
| C. crassifolius | 71 | ttc | 90 | 21–90 | 76 | 1+ |
| | 71 | ttc | 0 | 90 | 48 | + |
| C. cuneatus | 71 | ttc | 90 | 21–90 | 92 | + |
| | 120† | 5 | 30 | 21 | 28 | 3 |
| | 100 | 5 | 30 | 21 | 38 | 3 |
| | 70 | 60 | 30 | 21 | 3 | 3 |
| | _ | 0 | 30 | 21 | 10 | 3 |
| C. cuneatus var. rigidus | 71 | ttc | 0 | 60-112 | 85 | 2+ |
| C. diversifolius | 77-100 | ttc | 60 | 60 | 61 | + |
| C. fendleri | _ | 0 | 0 | _ | 16 | _ |
| C. greggii | 100 | I | 30–60 | 17 | 51 | _ |
| C. impressus | 77–100 | ttc | 60 | 30 | 73 | + |
| C. integerrimus | 85 | ttc | 56 | _ | 100 | 1 |
| • | 71 | ttc | 90 | 20 | 85 | + |
| C. leucodermis | 120† | 5 | 30 | 21 | 68 | 3 |
| | 100 | 5 | 30 | 21 | 50 | 3 |
| | 70 | 60 | 30 | 21 | 47 | 3 |
| | _ | 0 | 30 | 21 | 7 | 3 |
| C. megacarpus | 120† | 5 | 30 | 21 | 88 | 3 |
| 5 1 | 100 | 5 | 30 | 21 | 53 | 3 |
| | 70 | 60 | 30 | 21 | 54 | 3 |
| | _ | 0 | 30 | 21 | 6 | 3 |
| C. oliganthus | 71 | ttc | 0 | 70 | 62 | 1+ |
| C. prostratus | 100 | 0.5 | 115 | _ | 92 | _ |
| , | 77-100 | ttc | 90 | 30 | 71 | 1+ |
| C. sanguineus | 100 | I | 120 | 32 | 97 | 3 |
| • | 100 | 5 | 120 | 32 | 92 | 3 |
| | 100 | 15 | 120 | 32 | 41 | 3 |
| | 100 | I–5 | 0 | 32 | 0 | 3 |
| C. sorediatus | 100 | 5 | 90 | 30 | 100 | 1+ |
| | 100 | 5 | 0 | 30 | 38 | i |
| C. thyrsiflorus | 71 | ttc | 90 | 60 | 83 | i+ |
| | 7 i | ttc | 0 | 60 | 73 | i |
| C. velutinus | 90 | ttc | 63–84 | | 82 | i |
| | 71 | ttc | 90 | 30 | 70 | 2+ |

Sources: Emery (1964), Keeley (1987a), Mirov and Kraebel (1939), Quick (1935), Quick and Quick (1961), Radwan and Crouch (1977), Reed (1974), Van Dersal (1938).

* ttc = "time to cool" (to room temperature) varied from several hours to overnight.

tures of 30 °C in light and 20 °C in darkness have been effective, but constant temperatures of 10 °C (Reed 1974) and 24.5 °C (Emery 1988) also have been suitable for germination. A need for light has not been reported (Keeley 1991), and at least 1 species (deerbrush ceanothus) appears to germinate significantly better in the dark (Keeley 1987a). Germination rates resulting from selected pregermination treatments are listed in table 4 for 19 species.

The genus includes both species that sprout vegetatively following fire (sprouters) and species that are killed by fire and reproduce only from seeds (obligate seeders). Obligate seeders appear to have overall higher germination following heat treatment and to tolerate higher temperatures and longer periods at high temperature without damage to seed viability (Barro and Poth 1987). Germination test results suggest that eastern species may not be dependent on fire to

[†] Results reported here are for dry heat treatments, with germination in the dark; see Keeley (1987) for data on light germination.

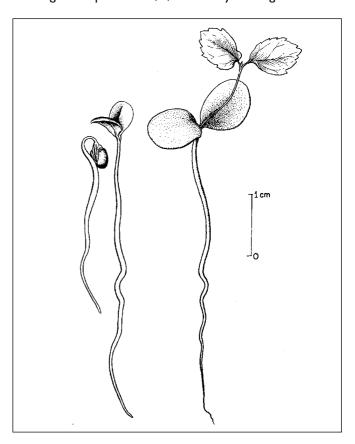
stimulate germination. For western species, however, some level of heat treatment, followed by stratification, will typically enhance germination. Although there has certainly been considerable variability in test results (table 4), a 5- to 10-minute dry heat treatment at 100 °C or a steeping treatment starting with 85 °C water, followed by several months of cold stratification, should effectively stimulate germination in most species.

Nursery practice. Seeding has been done in flats containing a medium of 5 parts loam, 4 parts peat, and 3 parts sand (Van Rensslaer and McMinn 1942). Leaf-mold may be substituted for the peat, but the peat is preferred because it is comparatively free of fungi. Sand is needed for drainage, a higher proportion being used in the seeding than in the potting medium. Seedlings are sensitive to sowing depth. In a trial by Adams (1962), deerbrush and buckbrush ceanothuses emerged best when sown at depths of 12 to 25 mm ($^{1}/_{2}$ to 1 in), and shading favored emergence of the first 2 species. However, some germination and emergence occurred at sowing depths ranging from 6 to 64 mm ($^{1}/_{4}$ to $2^{1}/_{2}$ in). Many species are sensitive to damping off, so for safety soil should be sterilized (Van Rensslaer and McMinn 1942). In California, seeding is usually done in November to January. Germination is epigeal (figure 4). Although all species of Ceanothus apparently fix nitrogen symbiotically, there has apparently been little or no research into the efficacy of or need for seed inoculation with Frankia to ensure nodulation of seedlings after outplanting. This is not likely to be a problem on soils where *Ceanothus* species are present, as nodulation appears to occur readily (Conard 1996) but may be of concern for horticultural uses of the genus.

Seedling care. When several sets of leaves have formed, the seedlings can be carefully planted into 2- or 3-inch (5- or 7.6-cm) pots. A good potting medium is 5 parts loam, 3 parts peat or leaf mold, and 1 part sand (Van Rensslaer and McMinn 1942). Care must be taken not to place the seedlings too deep in the soil, with root crowns should be just below the soil surface. Seedlings are susceptible to stem rot, and the loss will be greater if young plants are kept in moist soil that covers the root crown. The root development should be examined from time to time. When a loose root system has formed on the outside of the ball, the plant is ready for shifting to a larger pot or gallon can. It is best to discard potbound plants rather than to carry them along.

Planting stock of most common western ceanothus species is now available from commercial nurseries or botanic gardens, and numerous hybrids and cultivars have

Figure 4—*Ceanothus americanus*, New-Jersey- tea: seedling development at 1, 5, and 15 days after germination.



been developed for the nursery trade. Cultural notes on some of the commonly available species (table 1) and cultivars (Brickell and Zuk 1997) follow:

- feltleaf ceanothus—*C. arboreus*—which can attain a height of 5 to 8 m and has pale blue flowers, grows best in coastal areas or with partial shade in areas with hot, dry summers.
- Fendler ceanothus—C. fendleri—up to 2 m tall with pale, bluish-white flowers, has been propagated from seeds sown in the spring and from cuttings in autumn. It grows best in light, well-drained soils and can tolerate cold.
- Carmel ceanothus—*C. griseus* var. *horizontalis* McMinn—a spreading, low-growing (to 1 m) variety, is used as ground cover and for slope stabilization. It performs best in mild coastal regions but will do well in partial shade in drier areas with adequate watering. Several named varieties are available.
- prostrate ceanothus—*C. prostratus*—a spreading, prostrate groundcover with small blue flower clusters, usually is propagated by layering. It is best if grown within its native range (for example, ponderosa pine zone of Sierra Nevada) and does not grow well at low elevations.

- Monterey ceanothus—*C. cuneatus* (Nutt.) Hoover var. rigidus cv. Snowball—a white-flowered cultivar, 1 to 1.5 m tall, recommended for coastal areas from southern California to the Pacific Northwest. Summer water should be restricted. It is a good bank and background plant.
- Sierra blue -C. cyaneus Eastw. a medium to large shrub (to 6 m) with showy blue flowers, is a relatively fast grower that will tolerate hot, dry environments with some supplemental summer water.
- blueblossom—C. thyrsiflorus—a large shrub (2 to 7 m tall) with showy deep blue flowers, is a native of

coastal forests. It grows well in its native range (Pacific coastal mountains) and needs shade from afternoon sun on dry inland sites, but requires little summer water once established.

There are many more ceanothus varieties that are excellent candidates for a range of domestic, commercial, or right-of-way landscaping situations. Although they are typically not widely available at retail nurseries, many native plant nurseries within the native range of ceanothus have wide selections. Additional information can be found in Kruckeberg (1982), Lenz and Dourley (1981), Perry (1992), Schmidt (1980), and the Sunset Western (1995) and National (1997) Garden Books, among others.

References

- Adams L.1962. Planting depths for seeds of three species of ceanothus. Res. Note PSW-194. Berkeley, CA: USDA Forest Service, Pacific Southwest Forest and Range Experiment Station. 3 p.
- Adams L, Stefanescu E, Dunaway Dl. 1961. Gibberellin and thiourea break seed dormancy in California ceanothus. Res. Note PSW-178. Berkeley, CA: USDA Forest Service, Pacific Southewest Forest and Range Experiment Station. 4 p
- Barro SC, Poth M. 1987. A possible advantage for the obligate seeding strategy in Ceanothus [unpublished manuscript on file]. Riverside, CA: USDA Forest Service, Pacific Southwest Research Station, Forest Fire Laboratory.
- Binkley D, Cromack K Jr, Fredriksen RL. 1982. Nitrogen accretion and availability in some snowbrush ecosystems. Forest Science 28(4): 720-724.
- Binkley Ď, Husted L. 1983. Nitrogen accretion, soil fertility, and Douglas-fir nutrition in association with redstem ceanothus. Canadian Journal of Forest Research 13: 122-125
- Brickell C, Zuk JD. 1997. American Horticultural Society A-Z encyclopedia of garden plants. New York: DK Publishing: 239-241.
- Bullock S. 1982. Reproductive ecology of Ceanothus cordulatus [MA thesis]. Fresno: California State University
- Conard SG. 1996. Unpublished data. Washington, DC: USDA Forest Service, Research and Development.
- Conard SG, Jaramillo AE, Cromack K Jr, Rose S, comps. 1985. The role of the genus Ceanothus in western forest ecosystems. Gen. Tech. Rep. PNW-182. Portland, OR: USDA Forest Service, Pacific Northwest Forest and Range Experiment Station. 72 p.
- Delwiche CC, Zinke Pl, Johnson CM. 1965. Nitrogen fixation by Ceanothus. Plant Physiology 40(6): 1045-1047.
- DFFW [Department of Forester and Fire Warden]. 1985. Emergency revegetation in Los Angeles County 1919-1984. Los Angeles: County Fire Department. 93 p.
- Emery DE. 1964. Seed propagation of native California plants. Leaflets of the Santa Barbara Botanical Garden 1(10): 90-91.
- Emery DE. 1988. Seed propagation of native California plants. Santa Barbara, CA: Santa Barbara Botanical Garden. 115 p.
- Evans RA, Biswell HH, Palmquist DE. 1987. Seed dispersal in Ceanothus cuneatus and C. leucodermis in a Sierran oak-woodland savanna. Madroño 34(4): 283-293.
- Everett PC. 1957. A summary of the culture of California plants at the Rancho Santa Ana Botanic Garden 1927-1950. Claremont, CA: Rancho Santa Ana Botanic Garden. 223 p.
- Franklin J, Halpern C, Smith B, Thomas T. 1985. The importance of Ceanothus species in U.S. forest ecosystems. In: Conard SG, Jaramillo AE, Cromack K Jr, Rose S, comps. The role of the genus Ceanothus in western forest ecosystems. Gen. Tech. Rep. PNW-182. Portland, OR: USDA Forest Service, Pacific Northwest Forest and Range Experiment Station:
- Furbush PB. 1962. Feed from brush: an evaluation of some important California browse plants. California Department of Conservation, Division of Forestry, 24 p.

- Graham R, Wood H. 1991. Morphologic development and clay redistribution in lysimeter soils under chaparral and pine. Soil Science Society of America Journal 55: 1638-1646.
- Gratkowski HJ. 1962. Heat as a factor in germination of seeds of Ceanothus velutinus var. laevigatus T. & G. [PhD thesis]. Corvallis: Oregon State University
- Hellmers H, Kelleher JM. 1959. Ceanothus leucodermis and soil nitrogen in southern California mountains. Forest Science 5: 275-278.
- Hickey, WO, Leege TA. 1970. Ecology and management of redstem ceanothus: a review. Wildlife Bull. 4. Boise: Idaho Department of Fish and
- Hitchcock CL, Cronquist A, Owenbey M, Thompson JW. 1961. Vascular plants of the Pacific Northwest: 3. Saxifragaceae to Ericaceae. Seattle: University of Washington Press. 614 p.
- Hubbard RL. 1958. Hot water and thiourea break dormancy of wedgeleaf ceanothus seed. Res. Note PSW-143. Berkeley, CA: USDÁ Forest Service, Pacific Southwest Forest and Range Experiment Station. 4 p.
- Kearney TH, Peebles R. 1951. Arizona flora. Berkeley: University of California. 1032 p.
- Keeley JE. 1977. Seed production, seed populations in soil, and seedling production after fire for two congeneric pairs of sprouting and nonsprouting chaparral shrubs. Ecology 58: 820-829
- Keeley JE. 1987a. Role of fire in seed germination of woody taxa in California chaparral. Ecology 68(2): 434-443.
- Keeley JE. 1987b. Fruit production patterns in the chaparral shrub Ceanothus crassifolius. Madrono 34(4): 273-282.
- Keeley JE. 1991. ley JE. 1991. Seed germination and life history syndromes in the California chaparral. Botanical Review 57(2): 81–116.
- Kruckeberg AR. 1982. Gardening with native plants of the Pacific Northwest. Seattle: University of Washington Press. Lanini WT, Radosevich SR. 1986. Response of three conifer species to site
- preparation and shrub control. Forest Science 32: 61-77.
- Lenz LW, Dourley J. 1981. California native trees and shrubs for garden and environmental use in southern California and adjacent areas. Claremont, CA: Rancho Santa Ana Botanic Garden. 232 p.
- McDonald PM, Laurie WD, Hill R. 1998. Early growth characteristics of planted deerbrush and greenleaf manzanita seedlings. Res. Note PSW-422. Albany, CA: USDA Forest Service, Pacific Southwest Research Station. 6 p.
- McMinn HE. 1964. An illustrated manual of California shrubs. Berkeley: University of California Press: 278-320.
- Mirov NT, Kraebel CJ. 1939. Collecting and handling seeds of wild plants.
- For. Pub. 5. Washington, DC: Civilian Conservation Corps. 42 p. Moreno JM, Oechel WC. 1991. Fire intensity effects on germination of shrubs and herbs in southern California chaparral. Ecology 72(6): 1993-2004
- Munz PA, Keck DD. 1968. A California flora with supplement. Berkeley: University of California Press: 977-984.
- Perry B. 1992. Landscape plants for western regions, an illustrated guide to plants for water conservation. Claremont, CA: Land Design Publishing.

- Poth M, Barro SC. 1986. On the thermodynamics of heat survival by seeds [unpublished manuscript on file]. Riverside, CA: USDA Forest Service, Pacific Southwest Research Station, Forest Fire Laboratory.
- Plummer AF, Christensen DR, Monsen SB. 1968. Restoring big-game range in Utah. Pub. 68-3. Salt Lake City: Department of Natural Resources, Division of Fish and Game. 182 p.
- Quick CR. 1935. Notes on the germination of ceanothus seeds. Madroño 3.135-140
- Quick CR, Quick AS. 1961. Germination of ceanothus seeds. Madroño 16: 23-30.
- Radwan MA, Crouch GL. 1977. Seed germination and seedling establishment of redstem ceanothus. Journal of Wildlife Management 41(4): 760-766.
- Reed MJ. 1974. Ceanothus L., ceanothus. In: Schopmeyer CS, tech. coord. Seeds of woody plants in the United States. Agric. Handbk. 450. Washington, DC: USDA Forest Service: 284-290.
- Rowntree L. 1948. Flowering shrubs of California. Stanford, CA: Stanford University Press: 23-86.
- Sampson AW, Jespersen BS. 1963. California range brushlands and browse plants. Manual 33. Berkeley: University of California Agricultural Experiment Station, Extension Service: 102-112.
- Schmidt CL. 1993. Ceanothus. In: Hickman JC, ed. The Jepson manual: higher plants of California. Berkeley: University of California Press: 932-938.
- Schmidt MG. 1980. Growing California native plants. Berkeley: University of California Press. 366 p.
- Sunset Western Garden Book. 1995. Ceanothus. Menlo Park, CA: Sunset Publishing Corp.: 212–214.
- Sunset National Garden Book. 1997. Ceanothus. Menlo Park, CA: Sunset Publishing Corp.: 235.

- Swingle CF, comp. 1939. Seed propagation of trees, shrubs and forbs for conservation planting. SCS-TP-27. Washington, DC: USDA Soil Conservation Service. 198 p.
- Van Dersal WR. 1938. Native woody plants of the United States: their erosion-control and wildlife values. Misc. Pub. 303. Washington, DC: USDA. 362 p.
- Van Rensslaer M, McMinn HE. 1942. Ceanothus. Berkeley, CA: Gillick Press. 308 p.
- Youngberg CT, Wollum AG II. 1976. Nitrogen accretion in developing Ceanothus velutinus stands. Soil Science Society of America Journal 40(1):
- Youngberg CT, Wollum AG II, Scott W. 1979. Ceanothus in Douglas-fir clearcuts: nitrogen accretion and impact on regeneration. In: Proceedings, Symbiotic Nitrogen Fixation in the Management of Temperate Forests Conference; 1979 April 2–5; Corvallis, OR. Corvallis: Oregon State University. 224-233.
- Zammit CA, Zedler PH. 1988. The influence of dominant shrubs, fire, and time since fire on soil seed banks in mixed chaparral. Vegetatio 75: 175-187.
- Zammit CA, Zedler PH. 1992. Size structure and seed production in evenaged populations of Ceanothus greggii in mixed chaparral. Journal of Ecology 81: 499-511
- Zavitkovski J, Newton M. 1968. Ecological importance of snowbrush (Ceanothus velutinus) in the Oregon Cascades. Ecology 49(6): 1134-1145.
- Zinke PJ. 1969. Nitrogen storage of several California forest soil-vegetation systems. In: Proceedings, Symposium on Biology and Ecology of Nitrogen; 1967 November 28–December 1. Washington, DC: National Academy of Sciences: 40-53.

Pinaceae—Pine family

Cedrus Trew

cedar

Paula M. Pijut

Dr. Pijut is a plant physiologist at the USDA Forest Service's North Central Research Station, Hardwood Tree Improvement and Regeneration Center, West Lafayette, Indiana

Growth habit, occurrence, and use. The genus of true cedars—Cedrus—consists of 4 (or fewer) closely related species of tall, oleoresin-rich, monoecious, coniferous, evergreen trees, with geographically separated distributions (Arbez and others 1978; Bariteau and Ferrandes 1992; Farjon 1990; Hillier 1991; LHBH 1976; Maheshwari and Biswas 1970; Tewari 1994; Vidakovié 1991). The cedars are restricted to the montane or high montane zones of mountains situated roughly between 15°W and 80°E and 30 to 40°N (Farjon 1990). This discontinuous range is composed of 3 widely separated regions in North Africa and Asia (Farjon 1990): the Atlas Mountains of North Africa in northern Morocco and northern Algeria; Turkey, the mountains on Cyprus, and along the eastern border of the Mediterranean Sea in Syria and Lebanon; the Hindu Kush, Karakoram, and Indian Himalayas. The 4 species of cedars (table 1) are so closely related that habitual characteristics help differentiate the species (Farjon 1990). Isozyme analysis of cedar diploid tissue raises questions about the separation of Atlas cedar and cedar of Lebanon into 2 distinct species, because no distinguishing gene marker was detected (Panetsos and others 1992). There is disagreement as to the exact taxonomic status of the various cedars, with some authors suggesting that they be reduced to only 2 species: deodar cedar and cedar of Lebanon. In this writing, we will examine all 4 species.

The cedars are both valuable timber trees and quite striking specimen plants in the landscape. The wood of cedar of Lebanon is fragrant, durable, and decay resistant; and on a historical note, the ancient Egyptians employed cedar sawdust (cedar resin) in mummification (Chaney 1993; Demetci 1986; Maheshwari and Biswas 1970). Upon distillation of cedar wood, an aromatic oil is obtained that is used for a variety of purposes, from scenting soap to medicinal practices (Adams 1991; Chalchat and others 1994; Maheshwari and Biswas 1970; Tewari 1994).

Atlas cedar is a large tree that grows rapidly when young and is closely related to cedar of Lebanon. The Atlas cedar is distinguished by a taller crown, less densely arranged branchlets, bluish green leaves (needles) that vary from light green to silvery blue, smaller cones, and smaller

| Scientific name | Common name | Occurrence | Height at maturity (m) | Year first cultivated |
|--|------------------|---|---------------------------|-----------------------|
| C. atlantica (Endl.) G. Manetti ex Carriere | Atlas cedar | In Algeria on Mts. Babor & Tababort & in Hodna Mtns; in Morocco in Rif Mtns (at 1,370–2,200 m); planted in US | 9–40 | Before 1840 |
| C. breviifolia (Hook. f.) A. Henry | Cyprian cedar | Two separate locations on Mt Paphos in western Cyprus (at 900–1,525 m) | 8–24 | 1879 |
| C. deodara (Roxb. ex D. Don) G. Don F. | deodar cedar | E Afghanistan (Hindu Kush), NW Pakistan (Karakoram), NW India (Kashmir & Gharwa Himalaya), rare in Nepal (1,700–3,000 m in western range & 1,300–3,300 m in eastern range); planted in US | 15–50 Il | 1831 |
| C. libani A. Rich. | cedar of Lebanon | In S Turkey (Taurus Mtns), also Syria (Djebel el Ansiriya) & Lebanon (Djebel Loubnan); disjunct relict population in N Turkey near Black Sea (at 1,300–3,000 m); planted in US | | Pre-1650 |

seeds (table 2) (Dirr 1990; Farjon 1990; Hillier 1991; Loureiro 1990, 1994). Young trees appear stiff, with an erect leader and a pyramidal overall shape; with maturity this species assumes a flat-topped habit with horizontally spreading branches (Dirr 1990). Atlas cedar is hardy in USDA zones 6 to 9, with several beautiful cultivars that differ in color and characteristic habit (Dirr 1990; Hillier 1991; Vidakovié 1991). Of special note is 'Glauca' (f. glauca), with very blue to silvery blue leaves, which is a spectacular specimen tree (Dirr 1990; Hillier 1991).

Cyprian cedar is a rare species that grows slowly but eventually develops into a medium-sized tree. This species is distinguished from cedar of Lebanon only by its habitual form and shorter leaves (table 2) and the broad and umbrella-shaped crown on older specimens (Farjon 1990; Hillier 1991; Vidakovié 1991).

Deodar cedar is an excellent specimen tree. The deodar cedar is broadly pyramidal when young, with gracefully pendulous branches (Dirr 1990; Tewari 1994). It is distinguished from the other species by its drooping leader and longer leaves (table 2) (Hillier 1991). Multi-stemmed crowns occasionally evolve from the higher branches turned erect, but the crown seldom becomes flat-topped, remaining conical or pyramidal (Farjon 1990). Deodar cedar is hardy in USDA zones 7 to 8, but young trees are prone to injury from frosts and cold wind (Dirr 1990). There are many cultivars of deodar cedar, but 2 worth mentioning are 'Kashmir' and 'Shalimar'. The former is winter-hardy—it tolerates cold winters to -30 °C—with silvery blue-green foliage (Dirr 1990; Vidakovié1991). The latter displays good bluegreen leaf color and is the hardiest cultivar planted in the United States (Dirr 1990; Koller 1982).

Cedar of Lebanon is a majestic tree with innumerable historical and biblical references. It has a thick, massive trunk and wide-spreading branches; it is pyramidal when young but develops a flat-topped crown and horizontally tiered branches when mature (Chaney 1993; Dirr 1990; Farjon 1990; Hillier 1991). The dark green foliage, stiff habit, and rigidly upright cones (table 2) give this tree its splendor for landscape specimen planting. The morphologi-

cal differences between cedar of Lebanon and Atlas cedar are small and not entirely constant (Farjon 1990; Maheshwari and Biswas 1970). Cedar of Lebanon is hardy in USDA Zones 5 to 7 (Dirr 1990; Dirr and others 1993). A geographical form—*C. libani* ssp. *stenocoma* (Schwarz) Davis—differs from the typical Lebanon cedar in having a broadly columnar habit and needle and cone characteristics that are intermediate between Atlas cedar and cedar of Lebanon; it is also more cold-hardy (Hillier 1991; Vidakovié 1991). There are also several dwarf cultivars of cedar of Lebanon that are of interest for use in the landscape (Hillier 1991; Vidakovié 1991).

Flowering and fruiting. The male flowers of cedar are erect catkins, up to 5 cm in length, whereas the female flowers are erect, cone-like inflorescences, 1 to 1.5 cm long, surrounded by needles at the base (Vidakovié 1991). Male and female strobili of the true cedars are borne (usually) on the same tree, but on separate branches (Farjon 1990; Maheshwari and Biswas 1970; Rudolf 1974). The male cones are solitary, grow more or less erect from the short shoots, and bear abundant yellow pollen (Farjon 1990; Maheshwari and Biswas 1970). Depending upon the altitude, locality, and weather, the pollen is shed late in the year (September through November), relating to the late development of the female strobilus (Farjon 1990; Maheshwari and Biswas 1970). The female cones are borne singly at the tips of the dwarf shoots, stand erect, and are less abundant than the male cones (Farjon 1990; Maheshwari and Biswas 1970). Although pollination takes place in the fall, the cones do not mature until the second year, requiring about 17 to 18 months for full development (Farjon 1990; Maheshwari and Biswas 1970; Rudolf 1974).

The mature, barrel-shaped cones (figure 1) are resinous and characterized by numerous closely appressed, very broad scales, each containing 2 seeds (table 2) (Rudolf 1974). The scales are attached to the persistent rachis with a narrowed, petiolate base and dismember from it by abscission at maturity, as in fir (*Abies*) (Farjon 1990; Rudolf 1974). The irregularly triangular mature seed is rather soft and oily, with resin vesicles present on each side of the seed,

| | Cone characteristics | | | Seed size | | Leaf characteristics | |
|---------------|----------------------|----------------|---------------|----------------|---------------|----------------------|------------------|
| Species | Ripe color | Length (cm) | Width (cm) | Length (mm) | Width (mm) | Length (cm) | No. in whorls |
| C. atlantica | Light brown | 5–8 | 3–5 | 8–13 | 4–6 | I-2.5 | 20–45 |
| C. brevifolia | Light brown | 5–10 | 3–6 | 8–14 | 5–6 | 0.5-1.6 | 15–20 |
| C. deodara | Reddish brown | 7–13 | 5–9 | 10–15 | 5–7 | 2-6.0 | 20-30 |
| C. libani | Grayish brown | 8–12 | 3–6 | 10–14 | 4–6 | I-3.5 | 20-40 |

and it has a membranous, broad wing that is several times larger than the seed (figures 2 and 3) (Farjon 1990; Rudolf 1974). Seeding habits of the various species are given in table 3. Commercial seed bearing of deodar cedar begins from 30 to 45 years of age, and good seedcrops are borne every 3 years, with light crops in the intervening years (Doty 1982; Maheshwari and Biswas 1970; Rudolf 1974; Tewari 1994; Toth 1979).

Collection of fruits; extraction, cleaning, and storage of seeds. Cones should be collected directly from the trees, before the cones turn brown, or cone-bearing twigs may be cut from standing or felled trees just before ripening is complete (Dirr and Heuser 1987; Rudolf 1974; Singh and others 1992). One cubic meter (28.38 bu) of cones weighs from 12.2 to 15.9 kg (27 to 35 lb) and yields about 1.4 kg (3 lb) of cleaned seeds (Rudolf 1974). Cones should be allowed to dry until the scales loosen and the seeds can be removed (Dirr and Heuser 1987; Macdonald 1986; Toth 1980a). It is important to avoid any more drying than is absolutely necessary, because the seeds may be killed. Cones of cedar may be soaked in warm water for 48 hours to encourage them to disintegrate (Rudolf 1974; Macdonald 1986). Freezing moist cones (as a last resort) will also force the scales to open up (Macdonald 1986). After the cone scales are dry, they can be placed in a cone shaker to remove the seeds (Rudolf 1974), and seeds can be separated from the debris by fanning or sieving (Macdonald 1986). Seeds are de-winged by simply rubbing them in a dry cloth (Macdonald 1986), for resin from the resin pockets in the

Figure I—Cedrus libani, cedar of Lebanon: mature cone.




wings can make de-winging with bare hands difficult (Macdonald 1986). Purity of commercially cleaned seed has been 85 to 90% (table 4).

Even though cedar seeds are orthodox in storage behavior, they are very oily and do not keep well under many storage conditions (Allen 1995; Rudolf 1974). If cedar seeds are dried below a critical level, they will not imbibe water in a way that will allow the food reserves to be used by the embryo (Macdonald 1986). Cedar seeds have retained viability for 3 to 6 years when dried to a moisture content of less than 10%, placed in sealed containers, and held at temperatures of -1 to -5 °C (Erkuloglu 1995; Rudolf 1974).

Pregermination treatments. Cedar seeds exhibit little or no dormancy and will germinate without pretreatment. However, variable degrees of dormancy may be observed within a single lot of seeds (Dirr and Heuser 1987). Seeds should be stratified at 3 to 5 °C for 2 weeks (6.5 weeks for Cyprian cedar) to give more uniform germination (Allen 1995; Rudolf 1974). Thapliyal and Gupta (1980) found that 9 °C was a better temperature for stratification than 3 °C. Deodar cedar and cedar of Lebanon seeds are prone to damping-off disease and thus should be treated with an appropriate fungicide (Mittal 1983).

Germination tests. The AOSA (1993) prescribes germination tests of stratified seeds (14 days) on top of blotters for 3 weeks at 20 °C for all cedars (see also Toth 1980a). ISTA (1993) rules, however, specify diurnally alternating

Figure 2—*Cedrus libani*, cedar of Lebanon: seeds with membranous wing attached.



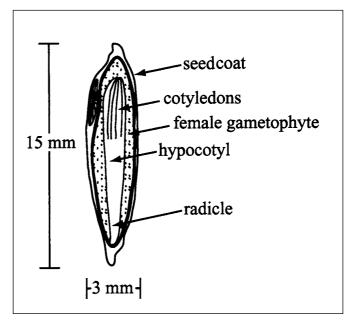
temperatures of 20 °C (night) and 30 °C (day) for a period of 4 weeks. Tests may also be made in sand flats (Rudolf 1974). Deodar cedar seeds stratified at 4 °C in moist sand for 30 days showed 45% germination versus 11% without stratification (Dirr and Heuser 1987). Thapliyal and Gupta (1980) also found that the percentage of germination without stratification to vary from 16 to 69%. Singh and others (1992) found that seeds from larger cones exhibited higher germination (66%) in Himalayan cedar. Singh and others (1997) also found that there were significant differences between tree-diameter classes in fresh and dry weight of seeds and also in germination in the laboratory and in the nursery. Germination of cedar seed is epigeal (figure 4).


Nursery practice and seedling care. Deodar cedar seeds should be sown in the fall (or in spring) at a rate of 200 to 250 seeds/m² (19 to 23/ft²), in drills 10 to 15 cm (4 to 6 in) apart for lining-out stock and for root stocks (Macdonald 1986; Rudolf 1974). Chandra and Ram (1980) recommend sowing deodar seeds at a depth of 1 cm (0.4 in); further increase in depth results in decreased germination. Al-Ashoo and Al-Khaffaf (1997) reported that the best treatment for germination of cedar of Lebanon seeds was a 1.5-cm (0.6-in) sowing depth, with a covering medium of clay or alluvial soil. In northern areas, fall-sown beds should be mulched over winter, the mulch removed early in the spring, and the bed racks covered with burlap on critical spring nights to prevent freezing (Heit 1968). Cedar seeds can be sown in containers in the fall, transplanted into other

| Table 3 —Cedrus, cedar: phenology of flowering and fruiting | | | | | |
|--|------------------------|------------------|-------------------|--|--|
| Species | Flowering | Cone ripening | Seed dispersal | | |
| C. atlantica | June-Sept | Sept-Oct | Fall-spring | | |
| C. deodara | Sept-Oct | Sept-Nov | Sept-Dec | | |
| C. libani | June–Sept | Aug-Oct | Fall-spring | | |
| Sources: Rud | olf (1974),Vidakovic (| 1991). | | | |

| | Avg <u>cleaned</u> | | Commercial | |
|-----------------------------|-----------------------|-------|-----------------|--|
| Species | /kg | /lb | seed purity (%) | |
| C. atlantica | 13,900 | 6,300 | 89 | |
| C. brevifolia | 13,000 | 5,890 | _ | |
| C. deodara | 8,150 | 3,700 | 85 | |
| C. libani | 11,700 | 5,300 | 87 | |
| C. libani ssp. stenocoma | 17,600 | 8,000 | _ | |

Figure 3—Cedrus brevifolia, Cyprian cedar: longitudinal section through a seed (**top**) and exterior view of a de-winged seed (**bottom**).

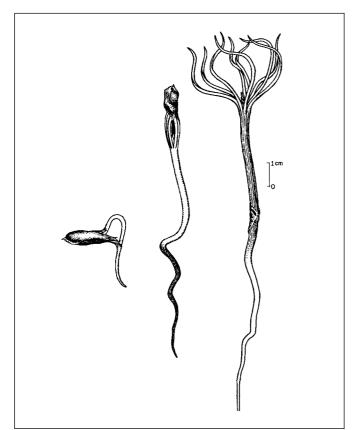




containers during the winter, and kept in shaded beds in the summer to produce $^{1}/_{2}$ - to 1 $^{1}/_{2}$ -year-old planting stock (Rudolf 1974). The size of the propagation container, growth media, transplanting date, and handling of seedlings is important in container or field grown stock (Appleton and Whitcomb 1983; Burger and others 1992; Doty 1982; Guehl and others 1989; Puxeddu and Alias 1991; Toth 1980b).

Deodar cedar 'Shalimar' can be propagated by collecting cuttings in late fall to early winter; 67% of such cuttings given a quick dip in 5 g/liter (5,000 ppm) indole-3-butyric acid (IBA) solution and placed in a sand–perlite medium with bottom heat (Nicholson 1984) rooted. Shamet and Bhardwaj (1995) reported 69% rooting of deodar cedar cut-

Figure 4—*Cedrus libani*, cedar of Lebanon: seedling development at 1, 4, and 8 days after germination.



tings treated with 0.5% indole-3-acetic acid-talc or 1% naphthaleneacetic acid-activated charcoal, both supplemented with 10% captan and 10% sucrose. However, cuttings taken from Atlas cedar and cedar of Lebanon are difficult to root, although some rooting may occur on cuttings taken in late winter and treated with 8 g/liter (8,000 ppm) IBA-talc (Dirr and Heuser 1987). Cultivars of cedar species are more routinely propagated by grafting (Blomme and Vanwezer 1986; Dirr and Heuser 1987; Hartmann and others 1990; Lyon 1984; Macdonald 1986; Richards 1972). Two reports have been published on the in vitro culture of deodar cedar (Bhatnagar and others 1983; Liu 1990). A method for in vitro propagation of cedar of Lebanon through axillary bud production, a study of bed dormancy in vitro, and detection of genetic variation of in vitro-propagated clones has also been described (Piola and Rohr 1996; Piola and others 1998, 1999).

References

Adams RP. 1991. Cedar wood oil: analyses and properties. Modern Methods of Plant Analysis 12: 159–173.

Al-Ashoo JA, Al-Khaffaf RS. 1997. Effect of sowing depth and covering medium on the germination and germination energy of *Cedrus libani* Loud. seeds [in Arabic, summary in English]. Dirasat Agricultural Sciences 24(1): 112–118.

Allen DH. 1995. Personal communication. Sandwich, MA: F.W. Schumacher Co.

Appleton BL, Whitcomb CE. 1983. Effects of propagation container size and transplanting date on the growth of tree seedlings. Tech. Pub. R8-4. USDA Forest Service, Southern Region: 41–46.

Arbez M, Ferrandes P, Uyar N. 1978. Contribution à l'étude de la variabilité géographique des *Cèdres* [in French, summary in English: Contribution to the study of the geographic variability of the genus *Cedrus*]. Annales des Sciences Forestières 35(4): 265–284.

AOSA [Association of Official Seed Analysts]. 1993. Rules for testing seeds.

Journal of Seed Technology 16(3): 1-113.

Bariteau M, Ferrandes P. 1992. Les cèdres. In: Gallais A, Bannerot H, ed. Amelioration des especes vegetales cultivees: objectifs et criteres de selection [in French: Cedars: improvement of cultivated plant species]. Paris: 732–743, 750.

Bhatnagar SP, Singh MN, Kapur N. 1983. Preliminary investigations on organ differentiation in tissue cultures of *Cedrus deodara* and *Pinus roxburghii*. Indian Journal of Experimental Biology 21(9): 524–526.

Blomme R, Vanwezer J. 1986. Het enten van koniferen [in Dutch: The grafting of conifers]. Verbondsnieuws voor de Belgische Sierteelt. 30(9): 469, 471–473.

Burger DW, Svihra P, Harris R. 1992. Treeshelter use in producing containergrown trees. HortScience 27(1): 30–32.

Chalchat JC, Garry RP, Michet A, Benjilali B. 1994. Essential oil components in sawdust of *Cedrus atlantica* from Morocco. Journal of Essential Oil Research 6(3): 323–325.

Chandra JP, Ram A. 1980. Studies on depth of sowing deodar (*Cedrus deodara*) seed. Indian Forester 106(12): 852–855.

Chaney WR. 1993. Cedrus libani, cedar of Lebanon. Arbor Age 13 (1): 26–27

Demetci EY. 1986. Toros sediri (*Cedrus libani* A. Richard) odununun bazi fiziksel ve mekanik özellikleri üzerine arastirmalar [in Turkish; summary in English: Studies on the some physical and mechanical properties of cedar (*Cedrus libani* A. Richard) wood]. Teknik Bülten Serisi 180. Ormancilik Arastirma Enstitüsü Yayinlari. 60 p.

Dirr MA. 1990. Manual of woody landscape plants: their identification, ornamental characteristics, culture, propagation, and uses. Champaign, IL: Stipes Publishing Company. 1007 p.

Dirr MA, Heuser Jr ČW. 1987. The reference manual of woody plant propagation: from seed to tissue culture, Athens, GA:Varsity Press. 239 p.

Dirr MA, Lindstrom OM, Lewandowski R, Vehr MJ. 1993. Cold hardiness estimates of woody taxa from cultivated and wild collections. Journal of Environmental Horticulture 11(4): 200–203.

Doty JC. 1982. Seedling production: Cedrus deodara. Combined Proceedings of the International Plant Propagators Society 31: 61–63.

Erkuloglu OS. 1995. Kayin, goknac ve sedir tohumlarini: uzun sure saklama olanaklari uzerine arastirmalar [in Turkish, summary in English: Possiblities for long-term storage of beech, fire and cedar seeds]. Ic Anadolu Ormancilik Arastirma Enstitusu Dergisis 77: 45–87.

Farjon A. 1990. Pinaceae: drawings and descriptions of the genera Abies, Cedrus, Pseudolarix, Keteleeria, Nothotsuga, Tsuga, Cathaya, Pseudotsuga, Larix, and Picea. Königstein, Germany: Koeltz Scientific Books. 330 p.

Guehl JM, Falconnet G, Gruez J. 1989. Caractéristiques physiologiques et survie après plantation de plants de *Cedrus atlantica* élevés en conteneurs sur différents types de substrats de culture [in French, summary in English: Physiological characteristics and field survival of *Cedrus atlantica* seedlings grown on different container growth media]. Annales des Sciences Forestieres 46: I–14.

- Hartmann HT, Kester DE, Davies FT. 1990. Plant propagation: principles and practices. Englewood Cliffs, NJ: Prentice Hall. 647 p.
- Heit CE. 1968. Propagation from seed: 16. Testing and growing Cedrus species. American Nurseryman 128(6): 12-13, 87-94.
- Hillier Nurseries (Winchester) Ltd. 1991. The Hillier manual of trees and shrubs. Melksham, Wiltshire: Redwood Press Ltd. 704 p.
- ISTA [International Seed Testing Association]. 1993. International rules for seed testing. Rules 1993. Seed Science & Technology 21 (Suppl.): 1–259. Koller GL. 1982. Introducing Cedrus deodara 'Shalimar'. Arnoldia 42(4):
- 153-157. LHBH [Liberty Hyde Bailey Hortorium]. 1976. Hortus third: a concise dictionary of plants cultivated in the United States and Canada. New York: Macmillan. 1290 p.
- Liu M. 1990. Deodara cedar. In: Chen Z, Evans DA, Sharp WR, Ammirato PV, Söndahl MR, eds. Handbook of plant cell culture, Volume 6, Perennial crops. New York: McGraw-Hill. 506 p.
- Loureiro AM. 1990. Cultura da Cedrus atlantica (Endl.) Carr. [in Portuguese, English summary: Silviculture of Cedrus atlantica]. Série Didáctica 5. Universidade de Trás-os-Montes e Alto Douro, Ciéncias Aplicadas. 61 p.
- Loureiro A[M]. 1994. Algumas notas sobre a cultura de Cedrus atlantica (Endl.) Carr. [in Portuguese, summary in English: Some notes on the culture of Cedrus atlantica]. Informacao Florestal 5: 8-11.
- Lyon L. 1984. Winter grafting of cedar, spruce, and ornamental cherry. Combined Proceedings of the International Plant Propagator's Society 33: 54-55.
- Macdonald B. 1986. Practical woody plant propagation for nursery growers. Portland, OR: Timber Press. 669 p.
- Maheshwari P, Biswas C. 1970. Cedrus. Bot. Monogr. 5. New Delhi: Council of Scientific and Industrial Research. 112 p.
- Mittal RK. 1983. Studies on the mycoflora and its control on the seeds of some forest trees: I. Cedrus deodara. Canadian Journal of Botany 61: 197-201
- Nicholson R. 1984. Propagation notes Cedrus deodara 'Shalimar' and Calocedrus decurrens. Plant Propagator 30: 5-6.
- Panetsos KP, Christou A, Scaltsoyiannes A. 1992. First analysis on allozyme variation in cedar species (Cedrus sp.). Silvae Genetica 41(6): 339-342.
- Piola F, Rohr R. 1996. A method to overcome seed and axillary bud dormancy to improve Cedrus libani micropropagation. Plant Tissue Culture and Biotechnology 2(4): 199-201.
- Piola F, Label P, Vergne P, von Aderkas P, Rohr R. 1998. Effects of endogenous ABA levels and temperature on cedar (Cedrus libani Loudon) bud dormancy in vitro. Plant Cell Reports 18: 279-283.

- Piola F, Rohr R, Heizmann P. 1999. Rapid detection of genetic variation within and among in vitro propagated cedar (Cedrus libani Loudon) clones. Plant Science 141(2): 159-163.
- Puxeddu M, Alias S. 1991. Prove sperimentali sull'impiego di diversi tipi di postime di cedro dell'Atlante (Cedrus atlantica Manetti) in Sardegna [in Italian; English summary: Experimental trials on use of different nurserystock of Cedar of Atlas (Cedrus atlantica Manetti) in Sardinia]. Monti e Boschi 42(2): 44-48.
- Richards M. 1972. Bare root grafting of Cedrus. Plant Propagator 18(2): 8. Rudolf PO. 1974. Cedrus, cedar. In: Schopmeyer CS, tech. coord. Seeds of woody plants in the United States. Agric. Handbk. 450. Washington, DC: USDA Forest Service: 291-294.
- Shamet GS, Bhardwaj SD. 1995. Vegetative propagation of deodar, spruce, and silver-fir using stem cutting under intermittent mist. Van Vigyan 33(2): 80-84.
- Singh V, Bana OPS, Sah VK. 1997. Effect of tree diameter classes on seed yield, germination and early seedling growth in Himalayan cedar (*Cedrus deodara* Royale ex D. Don). Journal of Hill Research 10(2):77–81.

 Singh V, Sah VK, Singh AK. 1992. Effect of cone diameter on seed yield,
- moisture content and germination in Himalayan cedar (Cedrus deodara Royle ex D. Don). Indian Journal of Forestry 15(4): 335-338.
- Siniscalco C. 1995. Propagazione tramite innesto di piante selezionate di cedro (Cedrus atlantica (Endl) Carr) [in Italian, summary in English: Grafting propagation of cedar: selected plants (Cedrus atlantica)]. Monti e Boschi 46(3): 18-20.
- Tewari DN. 1994. A monograph on deodar (Cedrus deodara (Roxb.) G. Don). Dehra Dun, India: International Book Distributors. 212 p.
- Thapliyal RC, Gupta BN. 1980. Effect of seed source and stratification on the germination of deodar seed. Seed Science and Technology 8: 145-150.
- Toth J. 1979. Le Cedre: I. De la floraison a la recolte des cones [in French: Cedar: I. From flowering to harvesting of cones]. La Forét Privée 130: 32-38.
- Toth I. 1980a. Le Cedre: 2. La Graine: dissémination, extraction, qualité, germination, conservation [in French: Cedar: 2.The seed: dissemination, extraction, quality, germination, preservation]. La Forét Privée 131: 78–84.
- Le Cedre: 3. Élevage des plants en pépinière, reboisement, régénération naturelle [in French: Cedar: 3. Growing plants in the nursery, reforestation, natural regeneration]. La Forét Privée 132: 41-47.
- Vidakovié M. 1991. Conifers: morphology and variation [1st edition published in 1982 in Croatian; revised and expanded edition published in 1991 in English]. Zagreb: Graficki Zavod Hrvatske. 754 p.

Celastraceae—Bittersweet family

Celastrus scandens L.

American bittersweet

G.W. Wendel, Jill R. Barbour, and Robert P. Karrfalt

Dr. Wendel retired from the USDA Forest Service's Northeastern Forest Experiment Station; Ms. Barbour is a germination specialist at and Mr. Karrfalt is director of the USDA Forest Service's National Seed Laboratory, Dry Branch, Georgia

Other common names. climbing bittersweet, shrubby bittersweet.

Growth habit, occurrence, and use. American bittersweet is a deciduous climbing or twining shrub of eastern North America (Brizicky 1964; Fernald 1950) that occurs in thickets, in stands of young trees, along fence rows, and along streams, usually in rich soil. It occurs naturally from southern Quebec; west to southern Manitoba; and south to Oklahoma and central Texas, Arkansas, Tennessee, northern Alabama, and western North Carolina (Brizicky 1964). Some authors (Fernald 1950; USDA FS 1948) reported it in Louisiana, New Mexico, Georgia, and Mississippi, but its occurrence has not been verified in Georgia, Louisiana, or Mississippi (Brizicky 1964).

The plant is valuable for ornamental purposes and game food and cover; the bark has been used for medicinal purposes (USDA FS 1948). Among the animals and birds feeding on American bittersweet are the bobwhite quail (*Colinus virginianus*), ruffed grouse (*Bonasa umbellus*), ringneck pheasant (*Phasianus colchicus*), eastern cottontail (*Silvilagus floridanus*), fox squirrel (*Sciurus niger*), and various songbirds (Van Dersal 1938). It was introduced into cultivation in 1736 (USDA FS 1948).

By 1970, oriental or Asiatic bittersweet—*C. orbiculatus* Thunb.—had become naturalized on at least 84 sites from Georgia to Maine and west to Iowa (McNab and Meeker 1987), occupying many of the same sites as American bittersweet. It is listed as an invasive plant by the United States Government (USDA NRCS 1999). In some locales, the species is found mainly along fence lines, resulting from the germination of seeds contained in the droppings from frugivorous birds (McNab and Meeker 1987). The stem, leaves, and berries of oriental bittersweet are reported to be toxic for human consumption (McNab and Meeker 1987).

Flowering and fruiting. The small greenish, polygamodioecious or dioecious flowers open from May to June and are borne in raceme-like clusters at the end of branches (Brizicky 1964; Fernald 1950). Hymenopterous insects, especially bees, seem to be the main pollinators, although wind may also be involved (Brizicky 1964). Seeds are about 6.3 mm long and are borne in bright orange to red, fleshy arils, 2 of which are usually found in each of the 2 to 4 cells composing the fruit, a dehiscent capsule (figure 1). The yellow to orange capsules ripen from late August to October. They split open soon thereafter, exposing the seeds covered with showy red arils (figures 2 and 3). Good seedcrops are borne annually and may persist on the bushes throughout much of the winter (USDA Forest Service 1948). In Pennsylvania, only 1 seedcrop failure was reported in a 14-year period (Musser 1970). Sunlight is reported necessary for abundant fruiting to occur (Musser 1970).

Collection of fruit. The ripe fruits should be collected as soon as the capsules separate and expose the arils, or from about mid-September as long as they hang on the vines (USDA FS 1948), but rarely later than December (Van Dersal 1938). In Pennsylvania, the fruits are collected from late October through November (Musser 1970).

Figure I—*Celastrus scandens*, American bittersweet: fruiting branch.



Extraction and storage of seeds. Collected fruits should be spread out in shallow layers and allowed to dry for 2 or 3 weeks (USDA FS 1948). In Pennsylvania, the fruits are allowed to air-dry for 1 week in shallow trays (Musser 1979). The seeds are then removed from the capsules by flailing or running the fruits through a hammermill or macerator with water (Musser 1970; USDA FS 1948). Then the seeds are allowed to dry for another week and the chaff is separated by windmilling (Musser 1979). The dried arils are left on the seeds (USDA FS 1948) except when seeds are to be stored.

American bittersweet has 4 to 8 seeds/fruit. On the basis of 10 samples, the number of seeds per weight ranged from 26,000 to 88,000/kg (12,000 to 40,000/lb) with an average of 57,000/kg (26,000/lb). Average purity was 98% and average soundness 85% (USDA FS 1948).

In Pennsylvania, the seeds usually are sown in the fall soon after collection and extraction or stored in cloth bags until used (Musser 1970). For longer storage periods, viability has been retained for 4 to 8 years by cleaning the fleshy material from the seeds, air-drying the seeds at low humidity, and then storing them in sealed containers at a temperature between 1 and 3 °C (Heit 1967).

Pregermination treatments. Seeds of American bittersweet have a dormant embryo and thus require afterripening for germination. There is also some evidence that the seedcoat may have an inhibiting effect on germination (Hart 1928; USDA FS 1948). Good germination is obtained

Figure 2—*Celastrus scandens*, American bittersweet: seeds with aril removed.


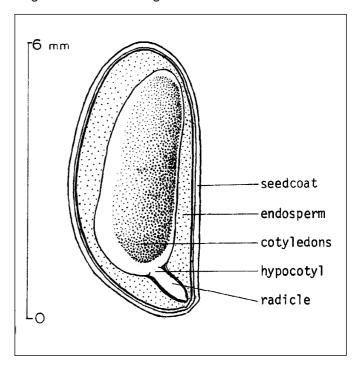


Figure 3—*Celastrus scandens*, American bittersweet: longitudinal section through a seed.

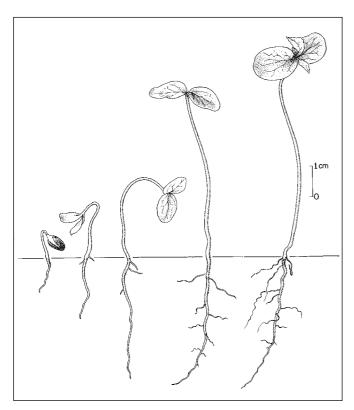


by fall-sowing or by stratification in moist sand or peat for 2 to 6 months at 5 °C (Heit 1968; Musser 1970; USDA FS 1948). Three months of cold stratification has resulted in good germination for American bittersweet (Dirr and Heuser 1987). It seems to make little difference whether cleaned seeds or dried fruits are sown; however, it appears that both cleaned seeds and fruits should be dried at room temperature for 2 to 3 weeks before they are sown (USDA FS 1948).

Germination tests. On the basis of 6 tests, using stratified seedlots in sand flats, at temperatures alternating from 10 to 25 °C, germinative capacity was found to range from a low of 9 to a high of 80% in 30 days, with an average of 47%. Potential germination varied from 9 to 93% (USDA FS 1948). Seedlots of oriental bittersweet showed 100% germination after 3 months of cold stratification (Dirrand Heuser 1987). Germination of American bittersweet is epigeal (figure 4).

A good estimate of germination can be obtained by the excised embryo method (Heit and Nelson 1941). The seeds are soaked until plump; seedcoats are removed and the embryos excised. The excised embryos are placed on moistened filter paper in covered petri dishes. A room temperature of 21 to 22 °C appears to be most satisfactory. Viable embryos will either show greening of the cotyledons, remain perfectly white in color but grow larger, or exhibit radicle elongation. Embryos exhibiting such characteristics can be counted as being from healthy seeds, capable of germinating

Figure 4—*Celastrus scandens*, American bittersweet: seedling development at 1, 2, 5, 10, and 30 days after germination.



with proper afterripening treatment. Five to 20 days are required to secure approximate germination by the excised embryo method.

Nursery practice. In Pennsylvania, good results have been obtained by sowing cleaned seeds in the first fall after collection and extraction. The seeds are broadcast on seedbeds and firmed in with a roller; then covered with a mixture of 1 part of sand to 2 parts of sawdust. The beds are covered with shade until germination occurs. Germination usually begins about 20 days after conditions become favorable (Musser 1970).

Another practice is to stratify cleaned or dried seeds in the pulp in January, and then sow them in the early spring. Young seedlings are somewhat susceptible to damping-off (USDA FS 1948). About 6,600 usable plants can be produced per kilogram of seeds (3,000/lb) (Van Dersal 1938). Propagation by root cuttings, layers, or stem cuttings is also sometimes practiced (Sheat 1948).

References

Brizicky GK. 1964. The genera of Celastrales in the southeastern United States. Journal of the Arnold Arboretum 45: 206–234.

Dirr MA, Heuser CW Jr. 1987. The reference manual of woody plant propagation from seed to tissue culture. Athens, GA:Varsity Press. 239 p. Fernald ML.1950. Gray's manual of botany. 8th ed. New York: American Book Co. 1632 p.

Hart HT. 1928. Delayed germination in seed of *Peltandra virginica* and *Celastrus scandens*. Puget Sound Biology Sation Publication 6: 255–261. Heit CE.1967. Propagation from seed: 11. Storage of deciduous tree and

shrub seeds. American Nurseryman 126(10): 12–13, 86–94. Heit CE.1968. Thirty-five years' testing of tree and shrub seed. Journal of Forestry 66: 632–634.

Heit CE, Nelson C. 1941. Approximate germination tests of dormant seeds by excising embryos. Proceedings of the Association of Official Seed Analysts 194: 87–89. McNab W, Meeker H, Meeker M. 1987. Oriental bittersweet: a growing threat to hardwood silviculture in the Appalachians. Northern Journal of Applied Forestry 4: 174–177.

Musser EG. 1970. Personal communication. Harrisburg: Pennsylvania Fish and Game Commission.

Sheat WG. 1948. Propagation of trees, shrubs, and conifers. London: Macmillan. 479 p.

USDA FS [USDA Forest Service]. 1948. Woody-plant seed manual. Misc. Pub. 654. Washington, DC: USDA Forest Service. 416 p.

USDA NRCS [USDA Natural Resources Conservation Service]. 1999. The PLANTS database. Baton Rouge, LA: National Plant Data Center.

Van Dersal WR. 1938. Native woody plants of the United States: their erosion-control and wildlife values. Misc. Pub. 303. Washington, DC: USDA. 362 p.

Ulmaceae—Elm family

Celtis L.

hackberry

Franklin T. Bonner

Dr. Bonner is a scientist emeritus at the USDA Forest Service's Southern Research Station, Mississippi State, Mississippi

Growth habit, occurrence, and use. The genus *Celtis*—hackberry—is a large, widespread genus that includes about 70 species of shrubs and trees in the Northern Hemisphere. The 3 species listed in table 1 are all medium to large deciduous trees.

Flowering and fruiting. The small, greenish flowers of all 3 species appear in the spring as the new leaves emerge (table 2). These species are polygamo-monoecious (Krajicek and Williams 1990; Kennedy 1990; Vines 1960). Hackberry fruits are spherical drupes 6 to 13 mm in diameter with a thin pulp enclosing a single bony nutlet (figures 1–3). Good seedcrops are borne practically every year, and the fruits persist on the branches into winter (Bonner 1974; Krajicek and Williams 1990; Kennedy 1990). Other fruit and seed data (Little 1950; Preston 1947; Rehder 1940; Swingle 1939) are presented in tables 2 and 3.

Collection of fruits. Mature fruits can be picked by hand from trees as late as midwinter. Collection is much easier after all leaves have fallen (Bonner 1974). Limbs of sugarberry can be flailed to knock the fruits onto sheets spread under the trees. Fruits collected early in the season should be spread to dry to avoid overheating and molding (Williams and Hanks 1976). Fruits collected later in the season, unless the collection is done in wet, rainy weather, usually do not require additional drying (Bonner 1974).

Extraction and storage. Twigs and trash can be removed by screening or fanning, and the fruits can be depulped by wet or dry maceration. If wet maceration is used, the seeds will have to be dried for storage. If they are to be planted immediately, drying is not necessary. The pulp on dried fruits can be crushed and the resulting debris removed by washing on a screen under water pressure (Williams and Hanks 1976).

| Scientific name & synonym | Common name(s) | Occurrence | | |
|------------------------------|------------------------------------|--|--|--|
| C. laevigata Willd. | sugarberry, sugar hackberry, | Maryland & Virginia to Florida & Texas; | | |
| C. mississippiensis Spach | hackberry, sugarberry, palo blanco | N to Kansas, Texas, Illinois, & Kentucky | | |
| C. laevigata var. reticulata | netleaf hackberry, hackberry, | Washington & Colorado S to W Texas, | | |
| (Torr.) L. Benson | western hackberry, palo | S California, & central Mexico | | |
| C. reticulata Torr. | • | | | |
| C. occidentalis L. | common hackberry, hackberry, | New England to North Dakota; S to NW | | |
| C. crassifolia Lam. | sugarberry, northern hackberry | Texas & N Georgia | | |

| Species | Flowering | Fruit ripening | Seed dispersal |
|------------------------------|-----------|----------------|----------------|
| C. laevigata | Apr-May | Sept-Oct | Oct–Dec |
| C. laevigata var. reticulata | Mar–Apr | Late fall | Fall-winter |
| C. occidentalis | Apr–May | Sept-Oct | Oct-winter |

Figure I—*Celtis*, hackberry: fruits (**left**) and seeds (**right**) of *C. laevigata*, sugarberry (**top**) and *C. laevigata* var. reticulata, netleaf hackberry (**bottom**).


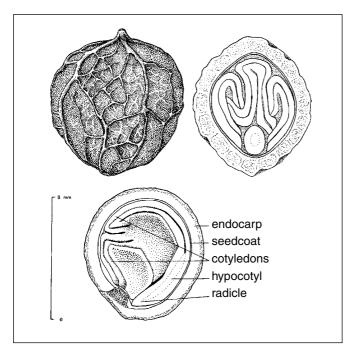
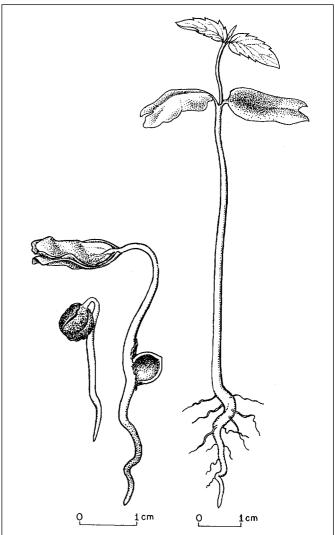


Figure 2—Celtis occidentalis, common hackberry: exterior view of seed (**top left**) and transverse section (**top right**) and cross section (**bottom**) of a seed.



Removal of the pulp may not be absolutely necessary, but it has been reported to aid germination of all 3 species (Bonner 1974; Vines 1960). Seed yield data are listed in table 4. Dry fruits or cleaned seeds store equally well in sealed containers at 5 °C. Dried fruits of hackberry were stored in this manner for 5 $^{1}/_{2}$ years without loss of viability (Bonner 1974), proving that they are orthodox in storage behavior.

Figure 3—*Celtis laevigata*, sugarberry: seedling development at 1, 2, and 5 days after germination.



Pregermination treatments. Hackberry seeds exhibit dormancy that can be overcome with stratification at 5 °C in moist media. Sugarberry, common hackberry, and netleaf hackberry all should be stratified for 90 to 120 days (Bonner 1974, 1984). In the southernmost part of sugarberry's range, no pretreatment was required for timely germination, but depulping prior to sowing was very beneficial (Vora 1989). Fermenting the fruits for 3 days at room temperature and then depulping before stratifying gave excellent results for common hackberry (Bonner 1974).

Germination tests. Germination test recommendations for treated seeds are the same for all 3 species (table 5). Untreated seeds should be tested for 90 days (Bonner 1974). Because of the long periods necessary for germination tests, rapid estimates of viability are very useful in this genus. Tetrazolium chloride staining works well with sugarberry. Incubation of clipped and imbibed seeds in a 1% solution for 24 hours at 26 °C has given good results (Bonner 1984).

Table 3—Celtis, hackberry: height, seed-bearing age, and fruit color Minimum Height at Year first seed-bearing Fruit color **Species** maturity (m) cultivated age (yrs) **Preripe** 18-24 1811 15 C. laevigata Green Dark orange to red C. laevigata var. reticulata 9-14 1890 Orange-red or yellow C. occidentalis 9-40 1656 Orange-red Dark reddish purple Source: Bonner (1974).

| | | | | Cleaned seed | ls/weight | |
|------------------------------|---------------|-------|--------------|--------------|-----------|-------|
| | Fruits/weight | | Range | | Average | |
| Species | /kg | /lb | /kg | /lb | /kg | /lb |
| C. laevigata | 4,850 | 2,200 | 8,150–15,600 | 3,700–7,080 | 13,200 | 6,000 |
| C. laevigata var. reticulata | _ | _ | 5,150-14,500 | 2,340-6,600 | 10,500 | 4,870 |
| C. occidentalis | 4,520 | 2,050 | 7,700-11,900 | 3,500-5,400 | 9,500 | 4,300 |

| Germinative test conditions * Temp (°C) | | | Germination | on rate | Germination % | | |
|---|-----|-------|-------------|---------|---------------|-----|---------|
| Species | Day | Night | Days | (%) | Days | Avg | Samples |
| C. laevigata | 30 | 20 | 60 | 30–50 | 25–30 | 55 | 6+ |
| C. laevigata var. reticulata | 30 | 20 | 60 | _ | _ | 37 | 7 |
| C. occidentalis | 30 | 20 | 60 | 39 | 37 | 47 | 7 |

Nursery practice. Both fall-sowing of untreated seeds and spring-sowing of stratified seeds are satisfactory. Seeds may be broadcast or drilled in rows 20 to 25 cm (8 to 10 in) apart and covered with 13 mm ($\frac{1}{2}$ in) of firmed soil. Beds should be mulched with straw or leaves held in place with

* Media used: sand, a sand-peat mixture, or a sandy loam soil.

bird screens until germination starts. Germination is epigeal (figure 4). These species can be propagated by cuttings (Bonner 1974), and grafting and budding success has been reported for common hackberry and sugarberry (Williams and Hanks 1976).

- Bonner FT. 1974. Celtis, hackberry. In: Schopmeyer CS, tech. coord. Seeds of woody plants in the United States. Agric. Handbk. 450. Washington, DC: USDÁ Forest Service: 298-300.
- Bonner FT. 1984. Germination tests for sugarberry (Celtis laevigata Willd.). AOSA Newsletter 58(2): 24-26.
- Kennedy HE Jr. 1990. Celtis laevigata Willd., sugarberry. In: Burns RM, Honkala BH, tech. coord. Silvics of North America. Volume 2. Hardwoods. Agric. Handbk. 654. Washington, DC: USDA Forest Service: 258-261.
- Krajicek JE, Williams RD. 1990. Celtis occidentalis L., hackberry. In: Burns RM, Honkala BH, tech. coord. Silvics of North America. Volume 2. Hardwoods. Agric. Handbk. 654. Washington, DC: USDA Forest Service: 262-265
- Little EL Jr. 1950. Southwestern trees, a guide to the native species of new Mexico and Arizona. Agric. Handbk. 9. Washington, DC: USDA Forest Service. 109 p.

- Little EL Jr. 1979. Checklist of United States trees (native and naturalized). Agric. Handbk. 541. Washington, DC: USDA Forest Service. 375 p.
- Preston RJ Jr. 1947. Rocky Mountain trees. 2nd ed. Ames: Iowa State College Press. 285 p.
- Rehder A. 1940. Manual of cultivated trees and shrubs. 2nd ed. New York: Macmillan. 996 p.
- Swingle CF, comp. 1939. Seed propagation of trees, shrubs, and forbs for conservation planting. SCS-TP-27. Washington, DC: USDA Soil Conservation Service. 198 p.
- Vines RA. 1960. Trees, shrubs, and woody vines of the Southwest. Austin: University of Texas Press. I 104 p.
- Vora RS 1989 Seed germination characteristics of selected native plants of the lower Rio Grande Valley, Texas. Journal of Range Management 42:
- Williams RD, Hanks SH. 1976. Hardwood nurseryman's guide. Agric. Handbk. 473. Washington, DC: USDA Forest Service. 78 p.

Rubiaceae—Madder family

Cephalanthus occidentalis L.

buttonbush

Franklin T. Bonner

Dr. Bonner is a scientist emeritus at the USDA Forest Service's Southern Research Station Mississippi State, Mississippi

Other common names. common buttonbush, honeyballs, globe-flowers.

Growth habit, occurrence, and use. Buttonbush is a deciduous shrub or small tree that grows on wet sites from New Brunswick to Florida, west to southern Minnesota, Kansas, southern New Mexico, Arizona, and central California. It also occurs in Cuba, Mexico, and Central America (Little 1979). In the southern part of its range, buttonbush reaches heights of 4.5 to 6 m at maturity (Maisenhelder 1958), but it is shrubby in other areas. The seeds are eaten by many birds, and the tree has some value as a honey plant (Van Dersal 1938). Cultivation as early as 1735 has been reported (Vines 1960).

Flowering and fruiting. The perfect, creamy white flowers are borne in clusters of globular heads and open from June to September (Vines 1960). There is good evidence that buttonbush is largely self-incompatible (Imbert and Richards 1993). The fruiting heads (figure 1) become reddish brown as they ripen in September and October. Single fruits are 6 to 8 mm long (figure 2). Each fruit is composed of 2 or occasionally 3 or 4 single-seeded nutlets (figure 3) that separate eventually from the base (Bonner 1974b).

Collection and extraction. Collection can begin as soon as the fruiting heads turn reddish brown. Many heads disintegrate after they become ripe, but some persistent through the winter months. When the heads are dry, a light flailing will break them into separate fruits. Data from 4 samples of scattered origin showed 295,000 fruits/kg (134,000/lb), with a range of 260,000 to 353,000 (118,000 to 160,000). Purity in these seed lots was 96% (Bonner 1974b). The number of seeds per weight is about twice the number of fruits. Longevity of buttonbush seeds in storage is not known, but they appear to be orthodox in nature and thus easy to store. The principal storage food in the seeds is carbohydrate (Bonner 1974a).

Figure 1—Cephalanthus occidentalis, common buttonbush: fruiting heads.





Figure 2—Cephalanthus occidentalis, common buttonbush: single fruits.



Germination tests. Buttonbush seeds germinate promptly without pretreatment. Germination is epigeal (figure 4). Results with 2 test methods on seed from Louisiana (DuBarry 1963) and Mississippi (Bonner 1974b) were as follows:

| | Louisiana | Mississippi |
|----------------------|-----------|---------------|
| Medium | Water | Blotter paper |
| Temperature (°C) | 24–34 | 30 |
| Light | Yes | No |
| Test duration (days) | 30 | 10 |
| Germination (%) | 86 | 78 |
| No. of samples | 4 | 4 |

Figure 3—Cephalanthus occidentalis, common buttonbush: longitudinal section through the 2 nutlets of a single fruit.

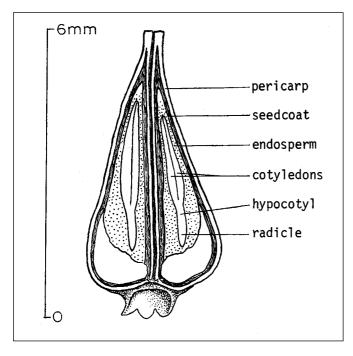
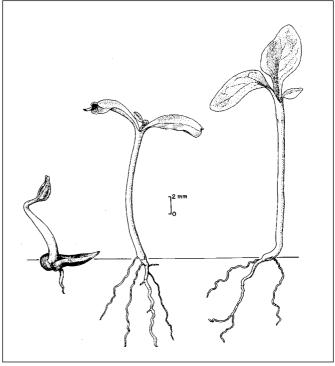


Figure 4—Cephalanthus occidentalis, common buttonbush: seedling development at 1, 23, and 40 days after germination.



References

Bonner FT. 1974a. Chemical components of some southern fruits and seeds. Res. Note SO-183. New Orleans: USDA Forest Service, Southern Forest Experiment Station. 3 p.

Bonner FT. 1974b. *Cephalanthus occidentalis* L., common buttonbush. In: Schopmeyer CS, tech. coord. Seeds of woody plants in the United States. Agric. Handbk. 450. Washington, DC: USDA Forest Service: 301–302.

DuBarry AP, Jr. 1963. Germination of bottomland tree seed while immersed in water. Journal of Forestry 61: 225–226.

Imbert FM, Richards JH. 1993. Protandry, incompatibility, and secondary pollen presentation in *Cephalanthus occidentalis* (Rubiaceae). American Journal of Botany 80: 395–404.

Little EL Jr. 1979. Ćhecklist of United States trees (native and naturalized). Agric. Handbk. 541. Washington, DC: USDA Forest Service. 375 p.

Maisenhelder LC. 1958. Understory plants of bottomland forests. Occ. Pap. 165. New Orleans: USDA Forest Service, Southern Forest Experiment Station. 26 p.
 Van Dersal WR. 1938. Native woody plants of the United States: their ero-

Van Dersal WR. 1938. Native woody plants of the United States: their erosion-control and wildlife values. Misc. Pub. 393. Washington, DC: USDA. 362 p.

Vines RA. 1960. Trees, shrubs, and woody vines of the Southwest. Austin: University of Texas Press. 1104 p.

Fabaceae—Pea family

Ceratonia siliqua L.

Wayne D. Shepperd

Dr. Shepperd is a principal silviculturist at the USDA Forest Service's Rocky Mountain Research Station, Fort Collins, Colorado

Growth habit. Ceratonia siliqua L.—carob, St. John's bread, or locust—is a small to medium-sized broadleaf, evergreen tree that may grow to 20 m in height under ideal climatic conditions (Catarino 1993) but usually reaches heights of 8 to 15 m (Goor and Barney 1968). Carob is thought to be a tropical plant that has adapted well to Mediterranean climates by utilizing its deep rooting habit and xerophilous leaves to avoid water stress (Catarino 1993). The deep taproot's penetration into moist regions of the soil profile effectively lengthens the active growth period for carob leaves during the Mediterranean dry season (Rhizopoulou and Davies 1991).

Occurrence. Carob is native to the eastern Mediterranean from the southern coast of Asia Minor to Syria (Goor and Barney 1968; Griffiths 1952; Karschon 1960). It has been cultivated for thousands of years as a forage crop on a wide variety of soils in Asian, European, and North African countries along the coast of the Mediterranean Sea (Bailey 1947; Catarino 1993). Carob's sensitivity to low temperatures limits its area of distribution (Catarino 1993). Since its introduction to the United States in 1854, carob has done well only in the warm subtropical climates (southern Florida, the Gulf States, New Mexico, Arizona, and southern California) where annual rainfall is not below 30 to 35 cm (Bailey 1947; Coit 1951, 1962).

Use. Carob legumes (pods) are commonly used as animal feed or ground into flour and mixed with other cereals for human consumption. The legumes are rich in protein and sugar and are a highly nutritious livestock feed, comparable to barley and superior to oats (Bailey 1947; Coit 1962). However, the high sugar content (< 50%) is offset by a high tannin content (16 to 20%) that inhibits protein assimilation (Catarino 1993). Techniques are currently being developed to enzymatically separate and extract the phenolic tannin compounds to increase utilization (Catarino 1993). Legumes are also used in making health foods (as a chocolate "substitute"), carob syrup, and medicines such as laxatives and diuretics (Binder and others 1959; Coit 1951, 1962). In

addition, they can be used as a cheap carbohydrate source for ethanol production, yielding 160 g of ethanol/kg of dry legumes (Roukas 1994). The annual production of carob legumes is 340,000 to 400,000 metric tons (374,800 to 441,000 tons), with Greece, Spain, Italy, and Portugal being primary producers (Roukas 1994; Catarino 1993).

Carob seeds are extremely hard, but the endosperm contains 30 to 40% by weight of galactomanane polysaccharides collectively known as carob-, or locust-bean gum (Catarino 1993). The compound is a valuable stabilizing and thickening additive used in the food processing, pharmaceutical, textile, paper, and petroleum industries.

The adaptability, ease of cultivation, and aesthetic appeal of carob also make it a desirable landscape plant (Catarino 1993). It is chiefly valuable in the United States as an ornamental evergreen but has been used to some extent in environmental plantings (Toth 1965).

Flowering and fruiting. The flowers, borne in small, lateral, red racemes, are polygamo-trioecious (Loock 1940). Nearly all cultivated species are dioecious, although flowers of both sexes may possess vestigial components of the other sex. Rarely, plants will possess both male and female flowers on the same stalk or completely hermaphroditic flowers (Catarino 1993). Flowers bloom from September to December in California, depending on the variety and the weather (Bailey 1947; Coit 1951).

The fruit is a coriaceous, indehiscent legume 10 to 30 cm long, 6 to 20 mm thick, filled with a sweet, pulpy substance bearing 5 to 15 obovate, transverse, brown, bony seeds about 6 mm wide (figures 1 and 2) (Bailey 1947; Coit 1951). Legumes ripen, turn dark brown, and begin to fall from September to November (California), depending on the variety and the weather (Bailey 1947; Coit 1951, 1962). Natural seedlings appear in Greece in November, even though temperatures do not favor shoot growth (Rhizopoulou and Davies 1991). Plants begin to bear fruit when 6 to 8 years old, and crops are abundant every second year (Bailey 1947). Average annual yield per tree at maturity

Figure I—Ceratonia siliqua, carob: seed.

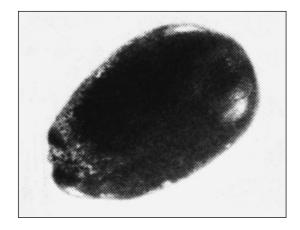
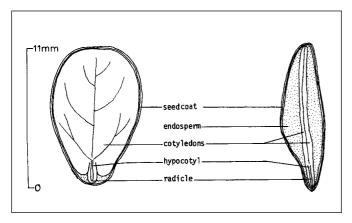


Figure 2—Ceratonia siliqua, carob: longitudinal sections through a seed.



is about 90 to 113 kg (200 to 250 lbs) of fruit (Coit 1951, 1962).

Collection of fruits. Fruits may be collected on the ground, or the ripe legumes may be shaken from the trees onto canvas sheets (Coit 1951). Legumes shaken from the tree should be allowed to remain on the ground for 2 to 3 days until completely dry (Coit 1962). Because of their high sugar content, legumes are likely to become moldy and quickly infested with a small scavenger worm—

Paramycelios transitella Walker—if wet weather occurs during the harvesting season (Coit 1951, 1961, 1962). Because the worms infect the legumes while they are still attached to the tree, it is advisable to limit collections to dry years.

Extraction and storage of seed. Seeds are easily extracted after the legumes have been air-dried for a few days (Coit 1951; Goor and Barney 1968). If the legumes are

to be stored for a time before extracting the seeds, they should be fumigated with an acceptable substitute for methyl bromide, which was recommended by Coit (1962) but is scheduled to be removed from use in the future. One kilogram (2.2 lb) of legumes yields about 50 to 140 g (1.8 to 4.9 oz) of cleaned seeds (Binder and others 1959). Cleaned seeds average 4,400 to 5,500 seeds/kg (2,000 to 2,500 seeds/lb) (Alexander and Shepperd 1974; Goor and Barney 1968). Soundness appears to be relatively high (<80% for 2 samples) (Alexander and Shepperd 1974). Seeds have remained viable for as long as 5 years when stored dry at low temperatures in sealed containers (Goor and Barney 1968).

Pregermination treatments. Seeds sown from recently ripened legumes germinate well without pretreatment (Rhizopoulou and Davies 1991), but if the seeds dry out they become very hard and do not readily imbibe water (Coit 1951). The best treatments to overcome seedcoat impermeability are soaking in concentrated sulfuric acid (H₂SO₄) for 1 hour and then in water for 24 hours, or alternatively, soaking for 24 hours in water that has first been brought to a boil and then allowed to cool (Goor and Barney 1968; Karschon 1960). Mechanical scarification is also effective in increasing the rate of water absorption with small lots of seeds (Coit 1951).

Germination tests. Germination tests have been run in moist vermiculite for 34 days at 21 °C. The germination rate was 66% for 16 days and the percentage germination was 80% (Alexander and Shepperd 1974).

Nursery practice. Seeds should be scarified by acid or hot water treatment and sown immediately afterwards in sterile soil or vermiculite under partial shade (Coit 1962; Karschon 1960). Seeds can be sown in either the spring or fall (Goor and Barney 1968). Seedlings have also been grown at 14 to 17 °C greenhouse temperatures with a 12-hour photoperiod of natural light supplemented with 250-W metal halide lamps (Rhizopoulou and Davies 1991). Seedlings develop a single deep taproot with a few small lateral roots less than 1.0 cm in length (Rhizopoulou and Davies 1991). Because the long taproot is easily injured, seeds should be sown in flats, pots, or containers so that seedlings can be outplanted with the original rooting medium intact (Coit 1951; Loock 1940). An alternate practice is to soak the legumes in water for 2 to 3 days and then plant without removing the seeds, but the germination rate is usually low (Coit 1951).

- Alexander RR, Shepperd WD. 1974. Ceratonia siliqua L., carob. In: Schopmeyer CS, tech. coord. Seeds of woody plants in the United States. Agric. Handbk. 450. Washington, DC: USDA Forest Service: 303–304.
- Bailey LH. 1947. Standard cyclopedia of horticulture. 2nd ed. New York: Macmillan. 717–718.
- Binder RJ, Coit JE, Williams KT, Brekke JE. 1959. Carob varieties and composition. Food Technology 13: 213–216.
- Catarino F. 1993. The carob tree: an exemplary plant. Naturopa 1993(73): 14-15.
- Coit JE. 1951. Carob or St. Johnsbread. Journal of Economic Botany 5(1): 82-96.
- Coit JE. 1961. Carob varieties. Fruit Varieties and Horticultural Digest 15(4): 75-77.
- Coit JE. 1962. Carob culture in the semiarid southwest. Vista, CA: J. Eliot Coit. 6 p.

- Goor AY, Barney CW. 1968. Forest tree planting in arid zones. New York: Ronald Press. 409 p.
- Griffiths C. 1952. Locust kernel gum. Food 21: 58-59.
- Karschon R. 1960. Studies in nursery practice for carob (Ceratonia siliqua L.). Leafl. 14. llanot: Israel Department of Forestry. 8 p. [Forestry Abstracts 22: 3017, 1961]. Loock EEM. 1940. The carob or locust tree (*Ceratonia siliqua L.*). Journal
- South African Forestry Association 4: 78–80 [Forestry Abstracts 34.27: 12.2, 1941].
- Rhizopoulou S, Davies WJ. 1991. Influence of soil drying on root development, water relations and leaf growth of Ceratonia siliqua L. Oecologia 88(1): 41–47.
 Roukas T. 1994. Solid-state fermentation of carob pods for ethanol produc-
- tion. Applied Microbiology and Biotechnology 41(3): 296-301.
- Toth J. 1965. The forest aspect of a plantation in the Sahara. Revue Forestiere Francaise 17: 674-695 [in French; Forestry Abstracts 27: 3883,

Fabaceae—Pea family

Cercis L. redbud

Valerie A. Banner and William I. Stein

Ms. Banner is a general biologist and Dr. Stein is a forest ecologist emeritus at the USDA Forest Service's Pacific Northwest Research Station, Corvallis, Oregon

Growth habit, occurrence, and uses. The genus Cercis L.—redbud—includes 8 species of trees and shrubs; 2 are indigenous to North America, 5 to China, and 1 to an area from southern Europe eastward to Afghanistan (Little 1979; Robertson and Lee 1976). Eastern redbud is widely distributed from southernmost Canada to central Mexico, spans about 24 degrees of longitude and 23 degrees of latitude, and has at least 1 well-defined variety, Texas redbud (table 1). This species shows clinal variation and substantial differences in morphological, dormancy, and hardiness characteristics associated with climatic and geographic conditions (Donselman 1976; Donselman and Flint 1982; Raulston 1990). California redbud also has variable characteristics (Smith 1986) within its much more restricted range in the southwestern United States. About 15 cultivars of eastern redbud have been developed and cultivars of other redbuds also are propagated (Raulston 1990).

Redbuds are deciduous, small- to medium-sized trees or shrubs with unarmed slender branchlets that lack terminal buds. Eastern redbud typically is a straight-trunked tree up to 12 m tall (table 2); the tallest on record reaches 13.4 m (AFA 1996). Although they also reach tree size, California and Texas redbuds are more commonly described as multiple-stemmed shrubs. California redbud grows from 2 to 6 m

tall; the tallest one on record is 8.8 m and the tallest Texas redbud is about the same (AFA 1996). Eastern redbud occurs on many soils in moist open woodlands, flood plains, river thickets, and borders of small streams, whereas the variety, Texas redbud, often inhabits drier locations, primarily paleozoic limestone formations such as xeric pastures, hills, outcrops, and bluffs (Hopkins 1942). California redbud is unevenly distributed at elevations of 70 to 1,524 m along foothill streams, flats, draws, low slopes and canyons and on dry gravelly and rocky soils (Chamlee 1983; Jepson 1936; Sudworth 1908).

Redbuds are valued particularly for their showy buds and flowers that appear before the leaves (Clark and Bachtell 1992; McMinn and Maino 1937). They exhibit cauliflory-flowering directly along older branches and trunks—which is rare among temperate species (Owens and Ewers 1991) and contributes greatly to flowering showiness. Flowers typically are a deep reddish purple (magenta) but vary among localities (Coe 1993; Smith 1986) and species (table 3). Some white ones occur naturally, and cultivars have been developed for particular flower and leaf colors (Raulston 1990). Ornamental uses are extensive within each species' indigenous range and several species have proven hardy more extensively (McMinn and Maino 1937;

| Scientific name & synonym | Common name(s) | Occurrence |
|---|---|---|
| C. canadensis L. | eastern redbud, redbud, Judas-tree | Connecticut W to S Ontario, Michigan, Iowa, & E Nebraska; S to Texas & central Mexico; E to Florida |
| C. canadensis var. texensis (S.Wats.) M. Hopkins | Texas redbud | S Oklahoma to SE New Mexico & Texas |
| C. canadensis var. mexicana (Rose) M. Hopkins | Mexican redbud | E-central Mexico |
| C. orbiculata Greene C. occidentalis Torr. ex Gray var. orbiculata (Greene) Tidestrom | California redbud, Arizona redbud, western redbud | Utah, Nevada, California, & Arizona |

Table 2—Cercis, redbud: growth habit, height, legume color, and size Legume size Seed Height at Width Length diameter Growth habit **Species** maturity (m) Legume color (mm) (cm) (mm) 7-12 5-10 C. canadensis Tree or shrub Reddish brown 8-18 4-5 C. canadensis Shrub or tree 4-10 6-10 8-25 4-5 var. texensis Reddish brown C. orbiculata Shrub or tree 2-6 Reddish purple, dull 4_9 13-25 3-4 red, to reddish brown Sources: Fernald (1950), Hopkins (1942), Hosie (1969), Jepson (1936), McMinn (1939), Munz and Keck (1959), Sargent (1933).

| Species | Flowering | Flower color | Fruit ripening |
|---------------|-----------|-----------------------------|-------------------|
| C. canadensis | Mar-May | Magenta-purplish pink | July-early autumn |
| C. canadensis | · | | |
| var. texensis | Mar-Apr | Magenta pink | Aug-Sept |
| C. orbiculata | Feb–May | Magenta pink-reddish purple | July-Sept |

Robertson 1976). Where redbuds are numerous, they provide valued bee pasture in early spring (Magers 1970). The buds, flowers, and legumes (pods) of redbuds are edible and have been used in salads or batter (Coe 1993). Native Californians used the roots and bark of California redbud in basketry (Coe 1993; Jepson 1936); remedies for diarrhea and dysentery were also made from the astringent bark (Balls 1962).

Redbuds also are used for borders, erosion control, windbreaks, and wildlife plantings. Eastern redbud is browsed by white-tail deer (*Odocoileus virginiana*) and the seeds are eaten by birds, including bobwhite (*Colinus virginianus*) (Van Dersal 1938). California redbud is moderately important as fall and spring browse for deer but has been rated only fair to poor for goats and poor or useless for other livestock (Sampson and Jespersen 1963).


Two fungal diseases affect the flowering and attractiveness of eastern redbud—verticillium wilt (*Verticillium* sp.) and botryosphaeria canker (*Botryosphaeria dothidea* (Moug.:Fr.) Ces. & De Not.)—by causing die-back of branches. The canker has become more common and destructive in the eastern United States, appearing to attack trees that are under stress (Geneve 1991a; Raulston 1990; Vining 1986).

Flowering and fruiting. Flowering occurs from February to May, varying somewhat by species and location (table 3). The bisexual redbud flowers are brilliant pink to

reddish purple and develop on older wood from dormant axillary buds laid down 1 to several years earlier (Owens and Ewers 1991). The flowers are borne sessile or on short, thin pedicels in umbel-like clusters densely covering the branches and trunk. Flowers of California redbud are somewhat larger than those of eastern redbud (Hopkins 1942; Robertson 1976). Eastern redbud begins flowering in 3 to 4 years from seed when trees are 1.5 to 2 m tall, and trees in open or semi-open locations flower most abundantly (Clark and Bachtell 1992; Raulston 1990). Pollination is usually done by long- and short-tongued bees (Robertson 1976). Crops of legumes are produced abundantly by both eastern and California redbud but seed set is more variable (Hopkins 1942; Jepson 1936).

Redbud fruits are pendulous, flattened legumes (figure 1) 4 to 10 cm long (table 2). The generic name *Cercis* (Greek *kerkis*, weaver's shuttle) apparently alludes to the shape of the legume (Robertson and Lee 1976). The legumes of California redbud are somewhat wider and shorter than those of eastern redbud. Legumes of eastern redbud contain 4 to 10 seeds each; those of California redbud only a few (Hopkins 1942; Robertson 1976). Legume color varies from lustrous reddish brown to dull red and turns tan or brown as the fruits mature and dry in July or later. Some legumes open and release their seeds in autumn, but many remain closed for most of the winter. Seeds are released from legumes on the tree or on the ground when the legume

Figure I—Cercis canadensis, eastern redbud: 4 to 10 seeds (**left**) are in each legume (**right**).



sutures open or the walls decay (Robertson 1976). The seeds are dispersed by wind, birds, and animals, with the proportions carried by each varying by location.

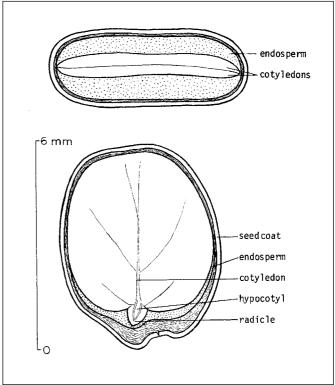
Redbud seeds are somewhat flattened, oval to rounded, and hard (figures 1 and 2). Those of eastern redbud are 4 to 5 mm in diameter; those of California redbud are slightly smaller (table 2). The light tan to dark brown seedcoats are thin but made up of thick-walled cells impermeable to water (Afanasiev 1944). At maturity the embryo is straight, well-developed, and surrounded by endosperm (figure 2).

Collection, extraction, and storage. Legumes can be collected any time after they turn tan or brown. Although legumes remain closed on trees for lengthy periods, prompt collection is prudent to minimize the substantial seed losses that might occur from insects or other factors (Afanasiev 1944). Legumes can be picked by hand or loosened by flailing or shaking the branches and caught on ground cloths. Collected legumes should be temporarily stored and transported in loosely woven sacks.

If legumes are not fully dry when collected, they should be spread thinly and dried until brittle in the sun, under shelter, or in a kiln at 38 to 41 °C. The legumes can be threshed manually or in a variable speed, modified seed separator, hammermill, or grinder. Seeds are separated from the chaff by screening and fanning. Nearly 100% purity is readily obtainable in cleaning the smooth redbud seeds (Lippitt 1996).

After thorough air-drying, seeds can be stored in cloth bags or in closed glass, metal, or fiberboard containers. Because of their impermeable seedcoats, redbud seeds should store dry reasonably well at room temperature or in cool or cold storage, but little storage experience has been reported. Zins (1978) obtained substantial germination from an eastern redbud seedlot stored for 13 years in a glass jar at

Figure 2—Cercis canadensis, eastern redbud: the flattened seed in transverse section (above) and longitudinal section (below).



-25 °C. Seeds of California redbud have been stored satisfactorily for 12 years or more under the same conditions as many conifers at a moisture content of 5 to 9% and temperature of -18 °C (Lippitt 1996).

Seeds of California redbud average about half again as heavy as those of eastern redbud but seed weight varies widely among lots for both species (table 4).

Pregermination treatments and germination tests.

Redbud seeds generally require pregermination treatment to overcome dormancy attributable both to a hard, impermeable seedcoat and to some demonstrated, but not fully identified, embryo dormancy (Afanasiev 1944; Geneve 1991b; Hamilton and Carpenter 1975; Heit 1967a7b; Jones and Geneve 1995; Profumo and others 1979; Rascio and others 1998; Riggio-Bevilacqua and others 1985; Tipton 1992; Zins 1978). Test results indicate that the level of dormancy varies by species, seed source, seedlot, age of seeds, and perhaps other factors. Given such variable dormancy, pretreatment might involve using the one demonstrated to be most broadly applicable, or determining sufficiently the nature of dormancy in local lots and applying a customized pretreatment.

Three pretreatments have proven satisfactory for over-coming redbud's seedcoat impermeability—mechanical scarification, immersion in sulfuric acid, or in hot water (table 5). In comparison tests, the acid treatment has generally produced more consistent or slightly better results (Afanasiev 1944; Liu and others 1981), but good imbibition of water has resulted after all 3 treatments. Acid treatment involves immersing redbud seeds in concentrated sulfuric acid for 15 to 90 minutes at room temperature followed by thorough washing in water (Afanasiev 1944; Frett and Dirr 1979; Liu and others 1981). Length of treatment required can be determined on a small sample; if immersion is too short, seedcoats remain impermeable, if too long, the seeds are damaged. Well-rinsed, acid-scarified seeds can be placed

immediately in stratification or surface-dried and stored several months until sown by hand or seeder (Heit 1967a).

Abrading, clipping, or piercing the seedcoat to expose the endosperm and allow ready entry of water (Hamilton and Carpenter 1975; Riggio-Bevilacqua and others 1985; Zins 1978) can be done easily for small test lots but not as readily in quantity. Immersing small or large quantities of seeds in hot or boiling water can be done easily, but results have been more variable than for acid treatment—sometimes reasonably good (Fordham 1967; Mirov and Kraebel 1939), other times poor to mediocre (Afanasiev 1944; Liu and others 1981). Hot water treatment clearly makes redbud seedcoats permeable but may cause internal damage. Better calibration of time–temperature effects appears needed—

| | | Seed wt/ Cleaned seeds/wt | | | | | | |
|---------------|--------------|---------------------------|-------|--------|--------|---------------|---------------|---------|
| | Seeds/I00 wt | legum | e vol | Av | erage | Rar | nge | |
| Species | of legumes | kg/hl | lb/bu | /kg | /lb | /kg | /lb | Samples |
| C. canadensis | 20–35 | _ | _ | 39,570 | 17,950 | 30,870–55,100 | 14,000–25,000 | 18 |
| C. orbiculata | 44 | 2.10 | 1.64 | 27,460 | 12,455 | 20,950-40,100 | 9,500-18,169 | 24 |

| | Scarifi | cation | Stra | tification | Germinatio | n test cond | litions | | |
|---------------|--------------------------------|---------------|-------|--------------|--------------|--------------|---------|--------------------|---------|
| Species | Treat- ment | Time (min) | Days | Temp (°C) | Medium | Temp (°C) | Days | Germination (%) | Samples |
| C. canadensis | H ₂ SO ₄ | 45 | Var. | 5 | Peat | _ | 48 | 77 | 2 |
| | $H_2^{\overline{2}}SO_4$ | 45 | Var. | 5 | Peat | _ | 107 | 78 | 2 |
| | $H_2^{-}SO_4$ | 30 | 42 | 5 | Cotton | 21 | 8 | 97 | 2 |
| | H ₂ SO ₄ | 25-30 | 35–91 | 3–7 | Cotton | _ | _ | 88-100 | 7† |
| | $H_2^{-}SO_4$ | 30 | 60 | 5 | Sand | 20-30 | 30 | 80 | 2 |
| | Mech. | _ | 60 | 5 | Peat-perlite | 25 | 24 | 90 | 5 |
| | H_2SO_4 | 30 | 60 | 5 | Peat-perlite | 25 | 24 | 88 | 5 |
| | Mech | _ | _ | _ | Peat-perlite | 25 | 24 | 82 | 5 |
| | H_2SO_4 | 30 | _ | _ | Peat-perlite | 25 | 24 | 91 | 5 |
| | H ₂ SO ₄ | 15-60 | 60 | 5 | Vermiculite | 18–21 | 42 | 87 | 3 |
| | $H_2^{\overline{2}}SO_4$ | 30–90 | 60 | 5 | Soil | 20-27 | 14 | 67–72 | 12 |
| | | _ | 0 | 1 | Paper | 20-30 | 28 | 43 | 1 |
| | _ | _ | 28 | 1 | Paper | 20-30 | 28 | 83 | - 1 |
| C. canadensis | H_2SO_4 | 62 | 35 | 5 | Paper | 21 | 14 | 95 | 25‡ |
| var. texensis | $H_2^{\Sigma}SO_4^{\top}$ | 62 | 35 | 5 | Paper | 28 | 14 | 100 | 81‡ |
| . orbiculata | Heat§ | Overnight | _ | _ | Vermiculite | _ | 118 | 38 | l' |
| | Heat | 9 | _ | _ | Vermiculite | _ | 118 | 52 | |
| | H_2SO_4 | 60 | 90 | 2–4 | Cotton | _ | 10 | 84 | |

Sources: Afanasiev (1944), Flemion (1941), Frett and Dirr (1979), Hamilton and Carpenter (1975), Heit (1967a), Liu and others (1981), Roy (1974), Tipton (1992), USDA FS (1948, 1996), Williams (1949).

- st Only the better results for each test series are listed. In several studies, only full seeds were tested.
- † Best results from a set of tests on each of 7 seedlots.
- $\ensuremath{\ddagger}$ Test combinations used to develop a response surface.
- § Moist heat applied by immersing seeds in 82 °C water that cooled gradually.
- // Dry heat applied in oven at 121 °C.

whether to dip the seeds for 15 or more seconds in boiling water or immerse them overnight in 60 to 88 °C water that cools gradually. Application of dry heat also appears to have promise (Williams 1949).

After scarification, cold stratification is generally required to overcome some degree of internal dormancy and maximize seed germination. Germination differences between unstratified and cold-stratified seeds range from none (Hamilton and Carpenter 1975), to fractional differences in the response of excised embryos (Geneve 1991b), up to major differences for intact seeds (Afanasiev 1944; Fordham 1967; Frett and Dirr 1979; Geneve 1991b). Stratification of eastern redbud for 28 to 60 days at 1 to 7 °C has proven satisfactory (table 5) and 90 days for California redbud (Heit 1967a; Van Dersal 1938). Up to a point, seed response improves with longer stratification, and extended stratification generally does no harm. Seeds should be sown promptly after stratification; drying out for more than 6 days at room temperature reduced germination of eastern redbud seeds (Afanasiev 1944).

A pretreatment and germination test protocol has not yet been specified for redbud seeds due perhaps to extensive variability in seedlot characteristics, length of time required, and low demand for a standard test. Pretreated seeds of eastern redbud will germinate at temperatures of 1 to 38 °C; Afanasiev (1944) concluded 8 days at 21 °C was most satisfactory. Texas redbud seeds germinate at 24 to 31 °C and 28 °C was optimum (Tipton 1992). Germination test methods currently used for many species - 14 to 28 days at alternating temperatures of 20 and 30 °C—seem to nicely bracket conditions that yielded high germination from pretreated redbud seeds (table 5).

Viability of redbud seeds is most easily and rapidly determined by a tetrazolium (TZ) test or a growth test of excised embryos. The TZ test is the only method prescribed by the International Seed Testing Association; preparation and evaluation procedures to use are listed in a published handbook (Moore 1985). In brief, the seeds are cut at the distal end of the cotyledons either dry or after overnight soaking in water at room temperature. Soaking in a 1% TZ solution follows for 6 to 24 hours at 35 °C. The embryos are then cut longitudinally, and the staining pattern of cotyledons, hypocotyl, and radicle evaluated. A growth test of excised embryos requires making the seedcoats permeable with acid, hot water, or mechanical scarification; soaking the seeds overnight, excising the embryos, and incubating them for 4 to 6 days on moist filter paper at 20 °C (Flemion 1941; Geneve 1991b). Viability determined by tetrazolium or

excised embryo test reveals that the seeds' maximum potential and generally is higher than indicated by a germination test (Flemion 1941; Hamilton and Carpenter 1975; USDA FS 1996).

Nursery practice. Redbuds are propagated most readily from seeds sown either in the fall or spring. Fall-sown seeds may or may not be scarified, and stratification occurs naturally in the seedbeds (Lippitt 1996; Raulston 1990). In one reported instance, immature seeds of eastern redbud collected, extracted, and sown before the seedcoats hardened yielded 90% germination the following spring (Titus 1940). When seeds need to be scarified for either fall- or springsowing—acid treatment for 15 to 60 minutes, rinsing, and a 24-hour soak in water; a boiling water dip for 15 seconds or more followed by a 24-hour soak in cooler water; or immersion overnight in 88 °C hot water that gradually cools—can be generally used to overcome seedcoat dormancy (Frett and Dirr 1979; Heit 1967b; Lippitt 1996; Raulston 1990; Robertson 1976; Smith 1986). After scarified seeds have imbibed water, they may need to be sorted to separate those not swollen and still impermeable for further treatment. When necessary, seeds are stratified at 1 to 5 °C for 30 to 90 days. Stratification requirements are uncertain for 2 reasons: variability among seedlots and the unknown stratification effect produced by low temperature storage of the seeds.

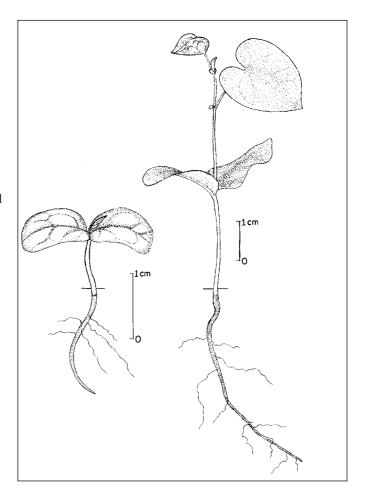
Surface-dried seeds are drill- or broadcast-sown and covered 0.6 to 2.5 cm (0.2 to 1 in) deep with soil, sand, sawdust, or bark. Some nurseries fumigate, then reinoculate before sowing seedbeds. Presence of an endomycorrhizal fungus is important; inoculation with Glomus fasciculatum (Thaxter) Gerdemann and Trappe has increased first-season growth of eastern redbud as much as 72% (Maronek and Hendrix 1978). Mulching of fall-sown beds can be beneficial but the mulch must be removed when germination starts. Germination is epigeal (figure 3).

Seedling return from nursery sowings is very variable. For eastern redbud, an average of 2,425 usable seedlings (range 617 to 7,055) were produced per kilogram of seeds (1,100 usable seedlings/lb, range 280 to 3,200/lb) (Roy 1974). Germination is fairly consistent year to year for California redbud, averaging 54 to 60% (Lippitt 1996). Under favorable conditions, seedling height growth of eastern redbud can be rapid: about 0.5 m (20 in) in reinoculated soil (Maronek and Hendrix 1978), 1 m (40 in) or more under an intensive nitrogen fertilizer schedule, and about 2 m (80 in) if started in January in a greenhouse under longday conditions and transplanted outdoors after the danger from frost is over (Raulston 1990).

Redbud seedlings are also produced in pots and tube containers in both greenhouses and shadehouses where production practices and growth conditions can be closely controlled. To gain the benefits of natural stratification, containers may be sown in the fall and overwintered in shadehouses. Treatments to prevent botrytis are necessary soon after late February germination of California redbud (Lippitt 1996). Seedlings suitable for outplanting—15 to 30 cm (6 to 12 in)—can be produced readily in one season (Clark and Bachtell 1992; Lippitt 1996).

Redbuds are relatively difficult to propagate vegetatively, but that must be done to produce the desired cultivars. Redbud cultivars are generally budded or grafted. Fieldgrown stock is easier to bud then container-grown stock, and summer budding is much more successful then winter budding (Raulston 1990). Much effort and some progress has been reported on reproducing redbud from stem cuttings (Tipton 1990) and tissue cultures (Bennett 1987; Geneve 1991a; Mackay and others 1995).

Figure 3—Cercis orbiulata, California redbud: young seedlings grow rapidly: first leaf stage (**left**) and about I month old (**right**).



References

Abrams L. 1944. Illustrated flora of the Pacific States. Volume 2, Polygonaceae to Krameriaceae. Stanford, CA: Stanford University Press. 635 p.

Afanasiev M. 1944. A study of dormancy and germination of seeds of *Cercis canadensis*. Journal of Agricultural Research 69(10): 405–420. AFA [American Forestry Association]. 1996. 1996–97 National register of

big trees. American Forests 102(1): 20–51.
Balls EK. 1962. Early uses of California plants. Berkeley: University of

Balls EK. 1962. Early uses of California plants. Berkeley: University of California Press. 103 p.

Bennett L. 1987. Tissue culturing redbud. American Nurseryman 166(7): 85–91.

Chamlee H. 1983. The redbud in southern California. Fremontia 10(4): 27. Clark R, Bachtell KR. 1992. Eastern redbud (*Cercis canadensis* L.). Morton Arboretum Quarterly 28(1): 6–10.

Coe FW. 1993. Redbuds and Judas trees. Pacific Horticulture 54(2): 37–41. Donselman HM. 1976. Variation in native populations of eastern redbud (*Cercis canadensis* L.) as influenced by geographic location. Proceedings of the Florida State Horticultural Society 89: 370–373.

Donselman HM, Flint HL. 1982. Genecology of eastern redbud (*Cercis canadensis*). Ecology 63(4): 962–971.

Fernald ML. 1950. Gray's manual of botany. 8th ed. New York: American Book Company. 1632 p.

Flemion F. 1941. Further studies on the rapid determination of the germinative capacity of seeds. Contributions from Boyce Thompson Institute 11: 455–464.

Fordham AJ. 1967. Hastening germination of some woody plant seeds with impermeable seed coats. Combined Proceedings of the International Plant Propagators' Society 17: 223–230.

Frett JL, Dirr MA. 1979. Scarification and stratification requirements for seeds of *Cercis canadensis* L., (redbud), *Cladrastis lutea* (Michx. F.) C. Koch (yellowwood), and *Gymnocladus dioicus* (L.) C. Koch (Kentucky coffee tree). Plant Propagator 25(2): 4–6.

Geneve RL. 1991a. Eastern redbud (*Cercis canadensis* L.) and Judas tree (*Cercis siliquastrum* L.). Biotechnology in Agriculture and Forestry 16: 142–151.

Geneve RL. 1991b. Seed dormancy in eastern redbud (*Cercis canadensis*).

Journal of the American Society for Horticultural Science 116(1): 85–88.

Hamilton DF, Carpenter PL. 1975. Regulation of seed dormancy in *Cercis*

canadensis L. Journal of the American Society for Horticultural Science 100(6): 653–656.

Heit CE. 1967a. Propagation from seed: 6. Hardseededness: a critical factor: American Nurseryman 125(10): 10–12, 88–96.

Heit CE. 1967b. Propagation from seed: 8. Fall planting of fruit and hardwood seeds. American Nurseryman 126(4): 12–13, 85–90. Hopkins M. 1942. *Cercis* in North America. Rhodora 44: 193–211.

Hosie RC. 1969. Native trees of Canada. 6th ed. Ottawa: Canadian Forestry Service, Department of Fisheries and Forestry. 380 p. Jepson WL. 1936. A flora of California. Volume 2, Capparidaceae to Cornaceae. Berkeley: University of California. 684 p.

- Jones RO, Geneve RL. 1995. Seedcoat structure related to germination in eastern redbud (Cercis canadensis). Journal of the American Society for Horticultural Science 120(1): 123-127.
- Lippitt L. 1996. Personal communication. Davis: California Department of Forestry and Fire Protection, Lewis A. Moran Reforestation Center.
- Little EL Jr. 1979. Checklist of United States trees, native and naturalized. Agric. Handbk. 541. Washington, DC: USDA Forest Service. 375 p.
- Liu NY, Khatamian H, Fretz TA. 1981. Seed coat structure of three woody legume species after chemical and physical treatments to increase seed germination. Journal of the American Society for Horticultural Science
- Mackay WA, Tipton JL, Thompson GA. 1995. Micropropagation of Mexican redbud, Cercis canadensis var. mexicana. Plant Cell, Tissue and Organ Culture 43: 295-297.
- Magers AW. 1970. Honey plants of the Missouri Valley. American Bee Journal 110(1): 94.
- Maronek DM, Hendrix JW. 1978. Mycorrhizal fungi in relation to some aspects of plant propagation. Combined Proceedings of the International Plant Propagators' Society 28: 506-514
- McMinn HE. 1939. An illustrated manual of California shrubs [1970 printing]. Berkeley: University of California Press. 663 p. McMinn HE, Maino E. 1937. An illustrated manual of Pacific Coast trees.
- Berkeley: University of California Press. 409 p.
- Mirov NT, Kraebel CJ. 1939. Collecting and handling seeds of wild plants. Forestry Pub. 5. Washington, DC: USDA Forest Service, Civilian Conservation Corps. 42 p.
- Moore RP, ed. 1985. Handbook on tetrazolium testing. Zurich: International Seed Testing Association. 99 p.
- Munz PA, Keck DD. 1959. A California flora. Berkeley: University of California Press. 1681 p. [with 1968 supplement, 224 p]. Owens SA, Ewers FW. 1991. The development of cauliflory in redbud,
- Cercis canadensis (Fabaceae). Canadian Journal of Botany 69: 1956-1963.
- Profumo P, Gastaldo P, Martinucci R. 1979. On the inhibitory action of endosperm on germination of Cercis siliquastrum seeds. Experientia 35(11): 1452–1453.
- Rascio N, Mariani P, Dalla Vecchia F, La Roccha N, Profumo P, Gastaldo P. 1998. Effects of seed chilling or GA₃ supply on dormancy breaking and plantlet growth in Cercum siliquastrum L. Plant Growth Regulation 25(1): 53-61.
- Raulston JC. 1990. Redbud. American Nurseryman 171(5): 39–51.

- Riggio-Bevilacqua L, Roti-Michelozzi G, Serrato-Valenti G. 1985. Barriers to water penetration in Cercis siliquastrum seeds. Seed Science and Technology 13: 175-182.
- Robertson KR. 1976. Cercis: the redbuds. Arnoldia 36(2): 37–49.
- Robertson KR, Lee YT. 1976. The genera of Caesalpinioideae (Leguminosae) in the southeastern United States: 8. Cercis Linnaeus. Journal of the Arnold Arboretum 57: 48-53.
- Roy DF. 1974. Cercis L., redbud. In: Schopmeyer CS, tech. coord. Seeds of woody plants in the United States. Agric. Handbk. 450. Washington, DC: USDA Forest Service: 305-308.
- Sampson AW, Jespersen BS. 1963. California range brushlands and browse plants. Publ. 4010. Oakland: University of California, Division of Agriculture and Natural Resources. 162 p.
- Sargent CS. 1933. Manual of the trees of North America (exclusive of Mexico). 2nd ed. Cambridge, MA: Riverside Press. 910 p.
- Smith N. 1986. Growing natives: more from the chaparral. Fremontia 14(3): 34-35.
- Sudworth GB. 1908. Forest trees of the Pacific slope. Washington, DC: USDA Forest Service. 441 p.
- Tipton JL. 1990. Vegetative propagation of Mexican redbud, larchleaf goldenweed, littleleaf ash, and evergreen sumac. HortScience 25(2): 196-198.
- Tipton JL. 1992. Requirements for seed germination of Mexican redbud, evergreen sumac, and mealy sage. Hortscience 27(4): 313-316.
- Titus GR. 1940. So-called 2-year seeds germinated first year. American Nurseryman 72(11, Dec.1): 22.
- USDA FS [ÚSDA Forest Service]. 1948. Woody-plant seed manual. Misc. Pub. 654. Washington, DC: USDA FS. 416 p.
- USDA FS. 1996. Unpublished data. Dry Branch, GA: USDA Forest Service, National Tree Seed Laboratory.
- Van Dersal WR. 1938. Native woody plants of the United States: their erosion-control and wildlife values. Misc. Pub. 303. Washington, DC: USDA.
- Vining D. 1986. Redbud. Horticulture 64(4): 26–29. Williams M. 1949. Germination of redbud seeds. Journal of the California Horticultural Society 10(2): 70-72.
- Zins ME. 1978. A study of seed viability and imbibition in eastern redbud (Cercis canadensis L.). Plant Propagator 24(2): 4-6.

Rosaceae—Rose family

Cercocarpus Kunth

mountain-mahogany

Stanley G. Kitchen

Mr. Kitchen is a botanist at the USDA Forest Service's Rocky Mountain Research Station, Shrub Sciences Laboratory, Provo, Utah

Growth habit, occurrence, and use. The mountain-mahoganies—genus *Cercocarpus*—are 8 to 10 species of moderately to intricately branched shrubs or small trees that are endemic to dry coastal and interior mountains of the western United States and Mexico (Stutz 1990). Leaves are generally persistent and stems are unarmed. Two of the most widely distributed and utilized species are described here (table 1).

Curlleaf mountain-mahogany populations demonstrate considerable variability in height (Davis 1990; Stutz 1990). In some areas, the species occurs as a medium-statured shrub of 1 to 2 m. More commonly, it is a small tree of 4 to 10 m at maturity. Trunk diameter of mature trees measures 30 to 100 cm (Johnson 1970). Schultz and others (1990) estimated the mean age of trees in central and western Nevada stands to be 352 years. Mean plant age in Utah stands (85 years) is less than that in Nevada stands but greater than that in Oregon and Montana stands (Davis 1990).

True mountain-mahogany is a deciduous shrub of 1 to 5 m. Both species occur as components of mixed communities and as dominants in extensive stands and are important cover and browse species for wildlife, especially big game (Davis 1990). When burned, true mountain-mahogany resprouts from the crown, resulting in relatively rapid stand

recovery following fire. Recovery of curlleaf mountain-mahogany stands following fire is from seed only and can be extremely slow. Because they are long-lived, produce an extensive root system, and survive well on dry steep slopes, mountain-mahogany plants play an important role in erosion control. Nitrogen fixation in root nodules has been described for both curlleaf (Lepper and Fleschner 1977) and true mountain-mahoganies (Hoeppel and Wollum 1971), suggesting a significant role by these species in improving fertility in otherwise infertile soils. The wood of curlleaf mountain-mahogany is extremely dense and heavy and has had limited use, primarily as fuel wood (Johnson 1970).

Geographic races and hybrids. Two distinct subspecies or varieties of curlleaf mountain-mahogany occur in the western United States (Stutz 1990). Although considerable overlap in distribution exists, *C. ledifolius* ssp. *ledifolius* (formerly ssp. *intercedens*) has a more northeastern distribution, whereas the distribution of ssp. *intermontanus* is centered to the west of its sister taxon. In northern Idaho, northern Wyoming, and southern Montana, ssp. *ledifolius* is the only mountain- mahogany taxon present (Stutz 1990). The leaves of ssp. *ledifolius* plants differ from those of ssp. *intermontanus* in being narrower, more strongly involute, and densely pubescent ventrally. The leaves of ssp. *intermontanus* are broadly elliptic and glabrous. Habit of ssp.

| Scientific name (c) | Camman nama(a) | Occurrence |
|---|---|--|
| Scientific name(s) | Common name(s) | Occurrence |
| C. ledifolius Nutt. | curlleaf mountain-mahogany, curlleaf cercocarpus, curlleaf mahogany, desert mahogany | Washington & Oregon E to Montana & Wyoming, S to Arizona, California, & Mexico (Baja) |
| C. montanus Raf. C. betuloides Nutt. C. parvifolius Nutt. C. flabellifolius Rydb. | true mountain-mahogany, mountain cercocarpus, birchleaf cercocarpus, birchleaf mountain-mahogany, alderleaf mountain-mahogany, blackbrush, deerbrush, tallowbrush | Oregon E to South Dakota S to Mexico, incl. parts of Wyoming, Colorado, Nebraska, Kansas, Texas, New Mexico, Arizona, Utah, & California |

ledifolius is more shrubby (or less tree-like) than that of ssp. intermontanus, especially in its northern distribution. Although it is treated as a separate species, littleleaf mountain-mahogany—C. intricatus Wats.—is taxonomically and phenotypically close to curlleaf mountain-mahogany spp. ledifolius. It is distinguished by its smaller leaves and stature, fewer stamens, and shorter style on mature fruits (Stutz 1990). The evolutionary processes that produced little-leaf mountain-mahogany are still proceeding and intermediates between the 2 taxa are common.

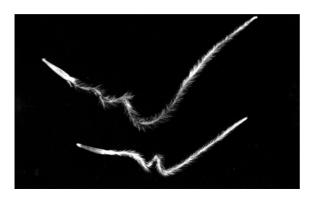
As reflected in its taxonomy, true mountain-mahogany is also quite variable across its range. *C. montanus* ssp. *montanus* has the most widespread distribution (Stutz 1990). Separate taxa have been described for parts of the Pacific Coast (ssp. *betuloides* Nutt.) and in the Southwest (ssp. *paucidentatus* S. Wats and *argenteus* Rydb). *Cercocarpus mexicanus* Hendrickson, *C. rzedowski* Hendrickson, and *C. fothergilloides* Kunth. are closely related Mexican species.

Inter-specific hybrids are common between curlleaf and true mountain-mahoganies (Stutz 1990). Fertility in hybrids of true mountain-mahogany and curlleaf mountain-mahogany ssp. *ledifolius* is good in contrast to the low fertility encountered in hybrids of true mountain-mahogany × curlleaf mountain-mahogany spp. *intermontanus* (Stutz 1990). Hybrids between true and littleleaf mountain-mahoganies are rare.

Flowering and fruiting. Small perfect flowers bearing no petals are borne individually or in small clusters. Flowering for these wind-pollinated shrubs occurs some time between late March and early July depending on latitude, elevation, and aspect. Fruits are cylindrical achenes bearing a single seed and are distinguished by a 3- to 10-cm plumose style that facilitates wind dispersal (figure 1). Ripened fruits disperse from July through October. Abundant fruit production occurs at 1- to 10-year intervals (Plummer and others 1968); however, a high percentage of nonviable (empty) fruits is not uncommon. Plants may reach reproductive maturity in 10 to 15 years (Deitschman and others 1974).

Fruit collection. Fruit maturation within a stand is generally somewhat asynchronous. Because of this and because fruits will not dislodge before they are fully ripe, harvests are most productive when delayed until the fruits on a majority of plants ripen. Optimal timing for harvest varies between July and September. Delays may result in diminished or lost harvests due to wind dispersal. Fruits of several plants must be examined for fill and insect damage before starting collection. Ripe, dry mountain-mahogany fruits are easily shaken from branches onto tarps or hand-

Figure I—*Cercocarpus*, mountain-mahogany: achenes with feathery style; the size of the achene varies greatly within each species.



held hoppers using a beating stick. During harvest and handling, short hairs dislodge from the fruits. These hairs cause considerable discomfort to eyes and skin, thus the cowboy epithet of "hell feathers" (Plummer and others 1968). Fruits may collect in harvestable depths on the ground during years of superior production. However, collections from ground accumulations are often of poor quality due to the removal of viable seeds by rodents.

Cleaning and storage. Highest purity values are obtained by removing most broken branches from fruits during collection. For large collections, empty fruits, styles, and fine hairs are best removed using a variable-speed debearder and a 9.5-mm (#2) screen fanning mill (figure 2). Hammermilling causes excessive breakage and should not be used. Minimum standards accepted by the Utah Division of Wildlife Resources for both species are purity values of 95%, and viability values of 85% (Jorgensen 1995).

Cleaned-fruit sizes differ by species, ecotype, and year of collection. In one study, average number of fruits per weight for curlleaf (8 collections) and true mountainmahoganies (10 collections) was 106,000 and 88,000/kg (48,000 and 40,000/lb), respectively (Kitchen and others 1989a&b). These fruit weights were either equivalent to or somewhat heavier than those previously reported (Deitschman 1974). Curlleaf and true mountain-mahogany fruits stored under warehouse conditions experienced no significant loss of viability during 15 and 7 years, respectively (Stevens and others 1981).

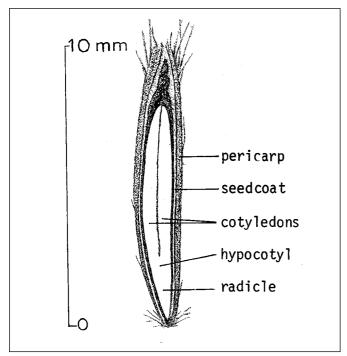
Germination. Reported germination responses to moist chilling for curlleaf mountain-mahogany range from no response after 12 weeks (Young and others 1978), to good germination with 4 weeks (Heit 1970). In most of these studies, interpretation of results is difficult because fruit fill percentage was not determined. Dealy (1975) reported 20% germination in response to 60 days of moist

Figure 2—*Cercocarpus montanus*, true mountain-mahogany: achenes with styles removed (cleaned seeds).



chilling (4 °C) followed by 30 days at 20 °C for a 2-year old Oregon source that had tested 78% viable. He also observed germination during extended chilling (75 to 270 days). Kitchen and Meyer (1990) found the length of wet chilling (1 to 2 °C) required to make 90% of viable seeds germinable at 15 °C ranged from 6 to 10 weeks for 6 fresh collections from Utah, Idaho, and Nevada. They observed that cold-temperature germination began at about 8 weeks. Chemical treatments that have provided limited success in breaking dormancy with curlleaf mountain-mahogany seeds include: gibberellins (GA₃), thiourea, hydrogen peroxide,

Figure 3—Cercocarpus ledifolius, curlleaf mountainmahogany: longitudinal section through an achene.

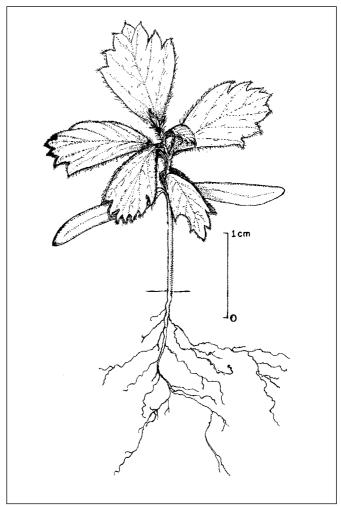


and sulfuric acid (Dealy 1975; Stidham and others 1980; Young and others 1978).

Some collections of true mountain-mahogany seeds have tested largely nondormant (Deitschman and others 1974). More typically, 2 to 12 weeks of moist chilling are required to break dormancy (Kitchen and Meyer 1990). Kitchen and Meyer (1990) found that cold-temperature germination (1 to 2 °C) for 9 Colorado and Utah collections began after 7 to 10 weeks of moist chilling.

Consistent estimations of embryo viability using standard TZ (tetrazolium) staining procedures are difficult to obtain for both species (Kitchen and others 1989a, 1989b). This is because the embryo is held tightly in the cylindrical pericarp and is difficult to extract for staining and examination (figure 3). Technical experience with mountainmahogany TZ evaluations appears to be a major factor in accuracy of test results.

Figure 4— *Cercocarpus montanus*, true mountainmahogany: seedling with primary leaves and well-developed secondary leaves.



Nursery and field practice. Curlleaf and true mountain-mahoganies were first cultivated in 1879 and 1872, respectively (Deitschman and others 1974). Bareroot and container nursery stock are commercially available for both species, generally as 1- or 2-year-old stock. Unless nondormant collections are used, cleaned fruits are either prechilled or fall-sown. Seedbeds should be kept moist until seeds have germinated (Deitschman and others 1974). Deep-rooting containers filled with a minimum of 0.2 liter (13 in³) standard potting mix is recommended for container stock production (Landis and Simonich 1984). With optimum rearing conditions a minimum of 4 to 6 months is required to develop an adequate root system. Figure 4 illustrates a seedling with well-developed secondary leaves. Direct seeding of mountain-mahogany should be carried out in fall or early winter in conjunction with seedbed preparations that minimize competition to first-year seedlings (Plummer and others 1968).

- Davis JN. 1990. General ecology, wildlife use, and management of the mountain mahoganies in the Intermountain West. In: Johnson KL, ed. The genus Cercocarpus. Proceedings, 5th Utah Shrub Ecology Workshop; 1988 July 13–14; Logan, UT. Logan: Utah State University: 1–13.
- Dealy JE. 1975. Ecology of curlleaf mountain-mahogany (Cercocarpus ledifolius Nutt.) in Oregon and adjacent areas [PhD dissertation]. Corvallis: Oregon State University, 162 p.
- Deitschman GH, Jorgensen KR, Plummer AP. 1974. Cercocarpus H. B. K., cercocarpus (mountain-mahogany). In: Schopmeyer CS, tech. coord. Seeds of woody plants in the United States. Agric. Handbk. 450. Washington, DC: USDA Forest Service: 309-312.
- Heit CE, 1970. Germination characteristics and optimum testing methods for twelve western shrub species. Proceedings, Association of Official Seed Analysts 60: 197-205
- Hoeppel RE, Wollum AG II. 1971. Histological studies of ectomycorrhizae and root nodules from Cercocarpus montanus and Cercocarpus paucidentatus. Canadian Journal of Botany 49: 1315-1318.
- Johnson CM. 1970. Common native trees of Utah. Spec. Rep. 22. Logan: Utah State University, Cooperative Extension Service. 109 p.
- Jorgensen KR. 1995. Personal communication. Ephraim, UT: Utah Division of Wildlife Resources.
- Kitchen SG, Meyer SE, Wilson GR, Stevens R. 1989a. Addition of Cercocarpus ledifolius—curlleaf mountain-mahogany—to the rules. Association of Official Seed Analysts Newsletter 63: 26-28.
- Kitchen SG, Meyer SE, Wilson GR, Stevens R. 1989b. Addition of Cercocarpus montanus—true mountain-mahogany—to the rules. Association of Official Seed Analysts Newsletter 63: 28-30.

- Kitchen SG, Meyer SE. 1990. Seed dormancy in two species of mountainmahogany (Cercocarpus ledifolius and Cercocarpus montanus). In: Johnson KL, ed. The genus Cercocarpus. Proceedings, 5th Utah Shrub Ecology Workshop; 1988 July 13–14; Logan, UT. Logan: Utah State University:
- Landis TD, Simonich EJ. 1984. Producing native plants as container seedlings. In: The challenge of producing native plants for the Intermountain area. Proceedings, Intermountain Nurseryman's Association Conference; 1983 August 8-11; Las Vegas, NV. Gen. Tech. Rep. INT-168. Ogden, UT: USDA Forest Service, Intermountain Research Station: 16-25.
- Lepper MG, Fleschner M. 1977. Nitrogen fixation by Cercocarpus ledifolius (Rosaceae) in pioneer habitats. Oecologia (Berl.) 27: 333-338.
- Plummer AP, Christensen DR, Monsen SB. 1968. Restoring big-game range in Utah. Pub. 68-3. Utah Division of Fish and Game. 183 p.
- Schultz BW, Tueller PT, Tausch RJ. 1990. Ecology of curlleaf mahogany in western and central Nevada: community and population structure. Journal of Range Management 43: 13-20.
- Stevens R, Jorgensen KR, Davis JN. 1981. Viability of seed from thirty-two shrub and forb species through fifteen years of warehouse storage. Great Basin Naturalist 41: 274–277.
- Stidham ND, Ahring RM, Powell J, Claypool PL. 1980. Chemical scarification, moist prechilling, and thiourea effects on germination of 18 shrub species. Journal of Range Management 33: 115-118.
- Stutz HC. 1990. Taxonomy and evolution of Cercocarpus in the western United States. In: Johnson KL, ed. The genus Cercocarpus. Proceedings, 5th Utah Shrub Ecology Workshop; 1988 July 13–14; Logan, UT. Logan: Utah State University: 15-25
- Young JA, Evans RA, Neal DL. 1978. Treatment of curlleaf cercocarpus seeds to enhance germination. Journal of Wildlife Management 42: 614-620.

Rosaceae—Rose family

Chamaebatia foliolosa Benth.

bearmat

Arthur W. Magill and Susan E. Meyer

Dr. Magill retired from USDA Forest Service's Pacific Southwest Forest and Range Experiment Station; Dr. Meyer is a research ecologist with the USDA Forest Service's Rocky Mountain Research Station, Shrub Sciences Laboratory, Provo, Utah

Other common names. southern bearmat, mountainmisery, Sierra mountain-misery, San Diego mountainmisery, bearclover, tarweed, and running-oak.

Growth habit, occurrence, and use. Two varieties of this species—*Chamaebatia foliolosa* Benth.—are recognized. The typical variety, bearmat, is an evergreen shrub, 15 to 60 cm tall, that grows between 600 and 2,100 m elevation on the western slopes of the Sierra Nevada in California. It occurs in open ponderosa pine (*Pinus ponderosa* Dougl. ex Laws.) and in California red fir (*Abies magnifica* A. Murr.) forests (Munz and Keck 1963). Southern bearmat—*C. foliolosa* var. *australis* Brandg.—grows to a height of nearly 2 m on dry slopes in the chaparral type from San Diego County to Baja California.

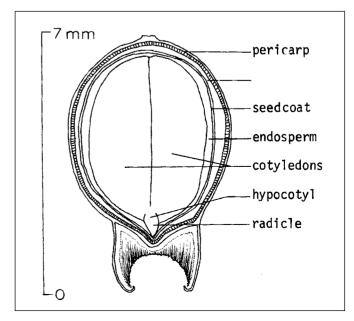
The typical variety is normally regarded as a pest because it inhibits the establishment and growth of trees (Adams 1969; Dayton 1931). From an aesthetic viewpoint, the plants can provide attractive ground cover, but their glutinous leaves are highly aromatic (Bailey 1928; McMinn 1959). It is useful for watershed stabilization and is a potential landscape plant (Magill 1974).

Flowering, seed production, and seed use. Bearmat produces perfect flowers throughout its range from May through July; southern bearmat flowers from November through May (McMinn 1959). The fruits are brown achenes about 5 mm in length (figures 1 and 2). Seeds require from 1 to 3 months of moist stratification at temperatures ranging from 1 to 5 °C before they will germinate (Emery 1964; Magill 1974). In the nursery, seeds should be sown in spring (Bailey 1928).

Figure I—Chamaebatia foliolosa, bearmat: achene (**left**) and extracted seed (**right**).



Figure 2—*Chamaebatia foliolosa*, bearmat: longitudinal section through an achene.



- Adams RS. 1969. How to cure mountain misery. Sacramento: California Division of Forestry, 23 p.
 Bailey LH. 1928. The standard cyclopedia for horticulture. New York:
- Macmillan. 3639 p.
 Dayton WA. 1931. Important western browse plants. Misc. Pub. 101.
 Washington, DC: USDA. 214 p.
- Emery D. 1964. Seed propagation of native California plants. Santa Barbara Botanical Garden Leaflet 1(10): 81–96.
- McMinn HE. 1959. An illustrated manual of California shrubs. Berkeley: University of California Press. 663 p. Magill AW. 1974. *Chamaebatia foliolosa* Benth., bearmat. In: Schopmeyer CS,
- tech. coord. Seeds of woody plants in the United States. Agric. Handbk. 450. Washington, DC: USDA Forest Service: 315.

 Munz PA, Keck DD. 1963. A California flora. Berkeley: University of
- California Press. 1681 p.

Rosaceae—Rose family

Chamaebatiaria millefolium (Torr.) Maxim.

Nancy L. Shaw and Emerenciana G. Hurd

Dr. Shaw is a research botanist at the USDA Forest Service's Rocky Mountain Research Station, Boise, Idaho; Dr. Hurd retired from the USDA Forest Service's Rocky Mountain Research Station

Other common names. desert sweet, fern-bush, desert-sweet.

Synonyms. Spiraea millefolium Torr., Sorbaria millefolium Focke, Basilima millefolium Greene, Chamaebatiaria glutinosa Rydb., and Spiraea glutinosa Fedde (Davis 1952; Hitchcock and others 1961; Peck 1961; Young and Young 1986).

Growth habit, occurrence and use. Fernbush— Chamaebatiaria millefolium (Torr.) Maxim.—the only species in its genus, is endemic to the Great Basin, Colorado Plateau, and adjacent areas of the western United States. It is an upright, generally multistemmed, sweetly aromatic shrub 0.3 to 2 m tall. Bark of young branches is brown and becomes smooth and gray with age. Leaves are leathery, alternate, simple, bipinnatisect, stipulate, and more or less clustered near the ends of the branches. Foliage and young branches are viscid and pubescent, with simple and stellate hairs that are sharp-pointed or glandular-capitate. Southern populations are more or less evergreen (Phillips 1949), whereas northern populations are largely deciduous, retaining a few leaves near the branch tips through winter and initiating leaf development in early spring (Hitchcock and others 1961; Kirkwood 1930).

Fernbush is distributed east of the Cascade and Sierra Nevada Mountains from Deschutes Co., Oregon, to southern California and eastward across southern Oregon and Idaho, Nevada, Utah, northern Arizona, and New Mexico (Hitchcock and others 1961; Phillips 1949; Welsh and others 1987; Young and Young 1992). Fernbush is often present as an early successional species on cinder cones and basalt lava flows but is also found on soils derived from limestone and granite (Eggler 1941; Everett 1957; Merkle 1952). It occurs in cracks and fissures of rock outcrops and on well-drained soils of dry, rocky, gravelly canyons and mountain slopes at elevations ranging from 900 to 3,400 m (Albee and others 1988; Hickman 1993). Fernbush grows in isolated populations or as an associated species in sagebrush scrub

(*Artemisia* spp.), sagebrush, northern juniper, mountain brush, aspen, limber pine, ponderosa pine, spruce–fir, and western bristlecone pine communities (Hickman 1993; Munz and Keck 1959; Welsh and others 1987).

Fernbush is occasionally browsed by mule deer (*Odocoileus hemionus*), sheep, and goats, but only rarely by cattle (Mozingo 1987; van Dersal 1938). Native Americans used a tea made from its leaves for treatment of stomach aches (Mozingo 1987).

Unlike its namesake genus—Chamaebatia Benth., bearmat or mountain misery—fernbush is not nodulated by nitrogen-fixing actinomycetes (McArthur and Sanderson 1985). Plants are cyanogenic (Fikenscher and others 1981). The species is a very rare host of juniper mistletoe—Phoradendron juniperinum Engelm. (Hawksworth and Mathiasen 1978)

First cultivated in 1878 (Rehder 1940), fernbush has long been recognized as an attractive ornamental because of its profuse and conspicuous inflorescences of white- to cream-colored flowers, long flowering season, and aromatic, fernlike foliage (Bailey 1902; Hitchcock and others 1961; Phillips 1949; Young and Young 1986). It is used effectively in mass plantings, xeriscapes, screens, and hedges when planted in full sun. Specimen plants provide color and texture accents (Phillips 1949).

Genetic variation, hybridization, and origin.

McArthur (1984) and McArthur and others (1983) described *Chamaebatiaria* and other monotypic western North American genera of the Rosaceae as showing little variation compared to larger genera such as *Rosa* (rose) or *Cercocarpus* (mountain-mahogany). Typical of shrubby western North American members of subfamily Spiraeoideae, fernbush has x = n = 9 chromosomes (McArthur and Sanderson 1985). Hybridization of fernbush with other species has not been reported.

Chamaebatiaria (subfamily Spiraeoideae) was named for its morphologic resemblance to *Chamaebatia* (subfamily

Rosoideae). McArthur and Sanderson (1985) suggest that shrubby Spiraeoideae and Rosoideae of western North America may be rather closely related based on similarities in morphologic and other characteristics of the 2 groups. Wolfe and Schorn (1989) and Wolfe and Wehr (1988) discuss evidence from Paleogene montane floras of the Rocky Mountains indicating the possible divergence of Chamaebatiaria and Chamaebatia from a common Eocene ancestor. They suggest both lines adapted to progressively drier post-Eocene conditions than the mesic coniferous forest environment inhabited by the ancestor.

Flowering and fruiting. The showy, white, insectpollinated flowers develop in profuse, terminal, leafybracteate panicles up to 20 cm in length. Flowers are complete, regular, and about 0.8 to 1.5 cm in diameter. The calyx consists of 5 persistent green sepals. A glandular disk lining the hypanthium bears 5 petals and numerous stamens. Pistils are 5 (rarely 4), ovaries superior, and styles free. The ovaries are more or less connate below in flower, but separate in fruit. The pubescent, coriaceous, few-seeded follicles dehisce along the ventral suture and upper half of the dorsal suture (figure 1). Seeds are erect, yellowish to brownish, linear to narrowly fusiform, and somewhat flattened at each end (figure 2). The outer layer of the soft thin seedcoat is ridged, giving the body of the seed a 3-angled appearance; the inner layer is thin and translucent.

A fleshy endosperm layer adheres to the seedcoat. The embryo is linear-oblong with 2 flat cotyledons and occupies

Figure I—*Chamaebatiaria millefolium*, fernbush: follicle.



Figure 2—*Chamaebatiaria millefolium*, fernbush: seeds.

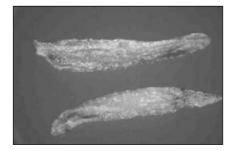
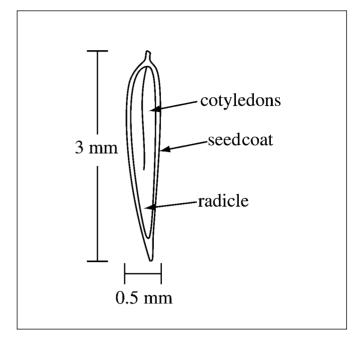


Figure 3—Chamaebatiaria millefolium, fernbush: longitudinal section through a seed.



the central portion of the seed (figure 3). Germination is epigeal (Hickman 1993; Hitchcock and others 1961; Hurd 1995; Kirkwood 1930; Welch and others 1987).

Irrigated plants may begin flowering during the second growing season (Shaw 1995). Plants flower from June to September (Hitchcock and others 1961; Phillips 1949) with irrigation prolonging the flowering season (Shaw 1995). Fruits ripen from August to October.

Collection of fruits, seed extraction, cleaning, and **storage.** Fruits are harvested by clipping or stripping inflorescences when they are dry and brown, but before follicles open. Seeds can also be collected by briskly shaking or beating the inflorescences once the follicles begin dehiscing. Most follicles open during air-drying, releasing the seeds. Debris may then be removed with screens or a seed blower. Larger collections may be cleaned using air-screen machines. For 2 Idaho seedlots produced with irrigation, the number of seeds per seed weight averaged 3,700,000/kg (1,700,000/lb) (Hurd 1995). Storage requirements and seed longevity have not been determined, but the seeds are probably orthodox in storage behavior.

Pregermination treatments and germination and viability tests. Fresh seeds are nondormant, whereas stored seeds require 1 to 3 months of chilling to relieve dormancy (McDorman 1994; Phillips 1949; Young and Young 1986, 1992). The optimum temperature range for germination of southwestern populations is 18 to 26 °C (Phillips 1949).

Fernbush germination has received little study. Shaw (1995) examined the germination of 3 seed collections. Nampa, ID, and Sun Valley, ID, collections were harvested from irrigated plantings of seeds from a single unknown source. The third collection was from an irrigated Sante Fe, NM, planting of seeds from a western New Mexico source. All 3 collections were cleaned and held in dry storage for 4 to 5 months before testing. Total germination percentage of the Sante Fe, NM, and Sun Valley, ID, seed collections (but not the Nampa, ID, seed collection) was greater when untreated seeds were incubated at 20/10 °C (8 hours/16 hours) than at 15 °C for 28 days. A 28-day wet chilling at 3 to 5 °C (table 1) improved the total germination percentage of all seed collections when they were subsequently incubated at either 15 °C or 20/10 °C for 28 days.

Viability of fernbush seeds may be tested as follows: first, the seeds are soaked in water at room temperature for 1 hour, then the water is drained away. A horizontal slit should be made across the center of each seed without cutting it in half. Seeds are then submerged in a 1% solution of 2,3,5-triphenyl tetrazolium chloride for 6 hours at room temperature. Evaluate as described by Peters (2000) for Rosaceae III. The embryos may be read in place. The

endosperm of viable seeds is living and will stain red (Hurd 1995).

Nursery practice. Nursery plantings should be made in late fall or early winter. As an alternative, artificially wetchilled seeds may be planted in early spring. Fernbush seeds are small and must be sown on the soil surface or with a very light covering of sand or soil. Seedlings develop rapidly with irrigation and reach an adequate size for lifting after 1 growing season (Shaw 1995).

Seeds for production of container stock should be wetchilled before planting. Survival of germinants moved from seeding flats to production containers is low (Everett 1957). Better establishment is obtained by sowing seeds directly into containers and thinning to 1 seedling per container. Developing seedlings are easily moved from small to larger containers (Phillips 1949). Seedlings should be grown in a well-drained medium.

Direct seeding. Seeds should be planted in fall or early winter. Seedlings emerge in spring from seeds naturally dispersed in late summer on rough or mulched soil surfaces (Mackie 1995; McDorman 1994; Shaw 1995). Naturally occurring seedlings generally establish where vegetative competition is limited (Shaw 1995).

| | | | Cold, | % Gern | nination‡ | | Seed |
|----------------|------------------|--------------|----------------------|-----------------|--------------------|------------------|------------------|
| Source | Elevation (m) | Origin | wet chill (days)* | 15 °C Incub† | 20/10 °C Incub† | Seed fill (%) | viability (%) |
| Nampa, ID | 831 | Unknown§ | 0 28 | 3 72 | l 65 | 100 100 | 96 96 |
| Sun Valley, ID | 1,773 | Unknown§ | 0 28 | 12 33 | 20 44 | 100 100 | 86 86 |
| Santa Fe, NM | 2,134 | W New Mexico | 0 28 | 9 58 | 22 60 | 100 100 | 85 85 |

^{*} Chilling temperature = 3 to 5 °C.

- Albee BJ, Schultz LM, Goodrich S. 1988. Atlas of the vascular plants of Utah. Occ. Pub. 7. Salt Lake City: Utah Museum of Natural History. 670 p.
- Bailey LH. 1902. Cyclopedia of American horticulture. Volume 4, R–Z. New York: Macmillan: 1686 p.
- Davis RJ. 1952. Flora of Idaho. Provo, UT: Brigham Young University Press. 836 p.
- Eggler WA. 1941. Primary succession on volcanic deposits in southern Idaho. Ecological Monographs 3: 277–298.
- Everett PC. 1957. A summary of the culture of California plants at the Rancho Santa Ana Botanic Garden. Claremont, CA: Rancho Santa Ana Botanic Garden. 223 p.
- Fikenscher LH, Hegnauer R, Ruijgrok HWL. 1981. Distribution of hydrocyanic-acid in Cormophyta: 15. New observations on cyanogenesis in Rosaceae. Planta Medica 41: 313–327.
- Hawksworth FG, Mathiasen RL. 1978. Hosts of juniper mistletoe at Walnut Canyon National Monument, Arizona, USA. Great Basin Naturalist 38: 89.
- Hickman JC, ed. 1993. The Jepson manual higher plants of California. Berkeley: University of California Press. 1400 p.
- Hitchcock CL, Cronquist A, Ownbey M, Thompson JW. 1961. Vascular plants of the Pacific Northwest: 3. Saxifragaceae to Ericaceae. Seattle: University of Washington Press. 614 p.
- Hurd EG. 1995. Unpublished data, 1994–1995. Boise, ID: USDA Forest Service, Intermountain Research Station.

[†] Incub = incubation time = 28 days; seeds were exposed to 8 hours of light (PAR = 350 M m/sec) each day with temperatures of either constant 15 °C or 8 hours of 20 °C and 16 hours of 10 °C. In the alternating temperature regime, plants were exposed to light during the high-temperature period.

[‡] Based on the percentage of viable seeds to germinate normally

[§] The Nampa and Sun Valley, ID, plants were grown from the same unknown seed source.

- Kirkwood JE. 1930. Northern Rocky Mountain trees and shrubs. Stanford, CA: Stanford University Press. 340 p.
- Mackie F. 1995. Personal communication. Sun Valley, ID.
- McArthur ED. 1984. Natural diversity of western range shrubs. In: Cooley JL, Cooley JH, eds. Proceedings, Workshop on Natural Diversity in Forest Ecosystems; 1982 November 29-December 1; Athens, GA. Athens: University of Georgia, Institute of Ecology: 193-209.
- McArthur ED. Sanderson SC. 1985. A cytotaxonomic contribution to the western North American rosaceous flora. Madroño 32: 24-28.
- McArthur ED, Stutz HC, Sanderson SC. 1983. Taxonomy, distribution, and cytogenetics of Purshia, Cowania, and Fallugia (Rosoideae, Rosaceae). In: Tiedemann AR, Johnson KL, comps. Proceedings, Symposium on Research and Management of Bitterbrush and Cliffrose in Western North America; 1982 April 13-15; Salt Lake City, UT. Gen. Tech. Rep. INT-152. Ogden, UT: USDA Forest Service, Intermountain Forest and Range Experiment Station: 4-24.
- McDorman W. 1994. Unpublished data. Ketchum, ID: High Altitude Gardens.
- Merkle J. 1952. An analysis of a pinyon-juniper community at Grand Canyon, Arizona. Ecology 33: 375-384.
- Mozingo HN. 1987. Shrubs of the Great Basin. Reno: University of Nevada Press. 342 p.
- Munz PA, Keck DD. 1959. A California flora. Berkeley: University of California Press. 1681 p.

- Peck ME. 1961. A manual of the higher plants of Oregon. 2d ed. Portland, OR: Binfords & Mort. 936 p.
- Peters J. 2000. Tetrazolium testing handbook. Contrib. 29. Las Cruces, NM: Association of Official Seed Analysts. unpaged.
- Phillips J. 1949. Southwestern landscaping with native plants. Santa Fe: Museum of New Mexico Press. 140 p.
- Rehder, A. 1940. Manual of cultivated trees and shrubs. New York: Macmillan, 996 p.
- Shaw NL. 1995. Unpublished data, 1992-1995. Boise, ID: USDA Forest Service, Intermountain Research Station.
- Van Dersal WR. 1938. Native woody plants of the United States: their erosion control and wildlife values. Misc. Pub. 303. Washington, DC: Civilian Conservation Corps. 362 p.
- Welsh SL, Atwood ND, Higgins LC, Goodrich S, eds. 1987. A Utah flora. Great Basin Naturalist Memoirs 9: 1-894.
- Wolfe JA, Shorn HE. 1989. Paleoecologic, paleoclimatic, and evolutionary significance of the Oligocene Creede flora, Colorado. Paleobiology 15: 180-198.
- Wolfe JA, Wehr W. 1988. Rosaceous Chamaebatiaria-like foliage from the Paleogene of western North America. Aliso 12: 177-200.
- Young JA, Young CG. 1986. Collecting, processing and germinating seeds of
- wildland plants. Portland, OR: Timber Press. 236 p. Young JA, Young CG. 1992. Seeds of woody plants in North America. Portland, OR: Dioscorides Press. 407 p.

Cupressaceae—Cypress family

Chamaecyparis Spach

white-cedar

Franklin T. Bonner

Dr. Bonner is a scientist emeritus at the USDA Forest Service's Southern Research Station, Mississippi State, Mississippi

Growth habit, occurrence, and use. The genus Chamaecyparis occurs naturally on the Atlantic and Pacific Coasts of North America and in Japan and Taiwan. Three species are native to North America, 2 to Japan, and 1 to Taiwan (Sargent 1965). The North American species (table 1) are long-lived evergreens that attain large size. Port-Orford-cedar, the largest, has reached diameters of more than 1 m and heights of near 70 m in old-growth stands (Zobel 1990a). Branching is distinctive, with manybranched twigs and small paired scalelike leaves arranged in fernlike sprays. Another common name is "false cypress" (Little 1979); they are not true cedars (*Cedrus* spp.). Because of their somber beauty and variety of form, whitecedars are often used for ornamental plantings, hedges, and windbreaks (Rehder 1940). They produce valuable timber, the wood being sought for poles, posts, construction timbers, specialty items, and other uses where durability is desired. Atlantic white-cedar wood is especially popular for boats, outdoor furniture, posts, and utility poles (Kuser and Zimmerman 1995).

Geographic races and hybrids. Two geographic races of Atlantic white-cedar have been proposed: var. *henryae* (Li) Little in Georgia, Florida, Alabama, and Mississippi and var. *thyoides* in the area from South

Carolina to Maine (Little 1966). Great variation exists within the genus, and numerous horticultural selections have been made of the 3 North America species as well as the Asian ones (Dirr and Heuser 1987; Harris 1990; Little and Garrett 1990; Zobel 1990a). Both interspecific and intergeneric crosses have been successful with certain of the cedars. Alaska-cedar and 2 of the Asian species have been crossed (Yamamoto 1981), and Alaska-cedar has also been crossed with several species of Cupressus (Harris 1990). The most well-known of these crosses is with Monterey cypress (*Cupressus macrocarpa* Hartw. ex Gord.) to produce the widely planted Leyland cypress (*Cupressocyparis* × *leylandii*).

Flowering and fruiting. White-cedars are monoecious. Their tiny inconspicuous yellow or reddish male pollen-bearing flowers and greenish female flowers are borne on the tips of branchlets (Harris 1974). Staminate flowers of Atlantic white-cedar, for example, are about 3 mm long, and the pistillate flowers are approximately 3 mm in diameter (Little and Garrett 1990). Pollination occurs generally from March to May, and cones ripen in September to October. Cones are slow to open fully, and seed dispersal occurs from fall into the following spring (table 2). Cones of Port-Orford-cedar and Atlantic white-

| Scientific name & synonym(s) | Common name(s) | Occurrence |
|--|--|--|
| C. lawsoniana (A. Murr.) Parl. Cupressus lawsoniana A. Murr. | Port-Orford-cedar, false cypress, Lawson cypress, Oregon-cedar, Port-Orford white-cedar | SW Oregon (Coos Bay) S to NW California (Klamath River) |
| C. nootkatensis (D. Don.) Spach Cupressus nootkatensis D. Don | Alaska-cedar, yellow-cedar, Alaska yellow-cedar, Nootka yellow-cypress, Sitka cypress, yellow cypress | Pacific Coast region from Prince William Sound, Alaska, SW to W British Columbia & W Washington, & S in Cascade Mtns to W & NW & SW British Columbia to California; local in NE Oregon |
| C. thyoides (L.) B.S.P. Cupressus thyoides L | Atlantic white-cedar, white-cedar, swamp-cedar, southern white-cedar | Narrow coastal belt from S Maine to N Florida, W to S Mississippi |

| Table 2—Chamaecyparis, white-cedar: phenology of flowering and fruiting | | | | | |
|---|----------------|-----------|---------------|----------------|--|
| Species | Location | Flowering | Cone ripening | Seed dispersal | |
| C. lawsoniana | Oregon | March | Sept-Oct | Sept–May | |
| C. nootkatensis | Pacific Coast | Apr-May | Sept-Oct* | Oct-spring | |
| C. thyoides | Atlantic Coast | Mar-Apr | Sept-Oct | Oct 15–Mar 1 | |

Sources: Harris (1974), Little (1940).

cedar mature the same year that they are pollinated, whereas cones of Alaska-cedar, in most of the species' range, take a second year to complete maturation (Harris 1974, 1990). In the extreme southern portion of the range of Alaska-cedar, cones may mature in only 1 year (Owens and Molder 1975). This condition even occurs on trees from more northern origins or from higher elevations when established in seed orchards in warm, southern, coastal sites (El-Kassaby and others 1991). The seeds from these 1-year cones are of size and germination quality equal to seeds from 2-year cones.

The white-cedars bear cones at an early age -5 to 20 years for Port-Orford-cedar (Zobel 1990a) and 3 to 5 years for Atlantic white-cedar (Little and Garrett 1990). Sprays of gibberellin (primarily GA₃) will induce flowering in even younger seedlings of Port-Orford-cedar and Alaska-cedar (Owens and Molder 1977; Pharis and Kuo 1977). The use of GA₃ and supplemental pollination on container-grown Port-Ordford-cedar trees 4 to 6 years from rooting or grafting has shown good potential to produce a large amount of seeds in a short period (Elliott and Sniezko 2000). Mature cones are 6 to 12 mm in diameter, spherical, and are borne erect on branchlets (figure 1). Cones have from 6 to 12 scales, each bearing from 1 to 5 seeds with thin marginal wings (figures 2 and 3) (Harris 1974). The average number of seeds per cone is 7 for Alaska-cedar (Harris 1990) and 8 for Atlantic white-cedar, but less than a third of these seeds may be filled. With controlled crosses in a seed orchard, Port-Orford-cedar averaged as high as 8.6 filled seeds per cone (Elliott and Sniezko 2000). Cone ripeness is normally determined by their exterior color (table 3).

Seedcrops of both western white-cedars can be damaged by larvae of the seedworm *Laspeyresia cupressana* (Kearfott) feeding on seeds in the cones. Larvae of the incense-cedar tip moth—*Argyresthia libocedrella* Busck—mine the cones and seeds of Port-Orford-cedar and can destroy practically the entire seedcrop (Hedlin and others 1980).

Collection of cones. Cones may be collected by hand or raked from the branchlets of standing or felled trees. As

Figure I—Chamaecyparis nootkatensis, Alaska-cedar: mature cones.


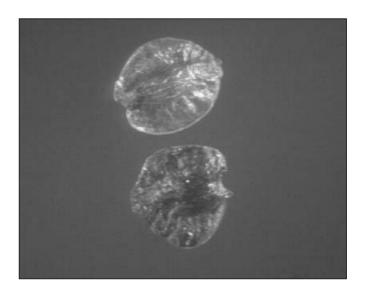


Figure 2—Chamaecyparis thyoides, Atlantic white-cedar: seeds.

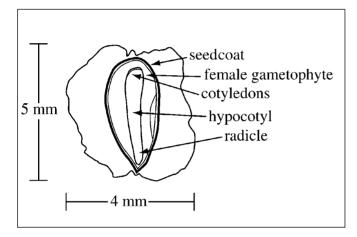


with many species, cone production is usually less in dense stands, although local conditions cause much variation (Zobel 1979), and open stands should be favored in collections from natural stands. In a North Carolina study,

^{*} Cones require 2 years to reach maturity in the northern part of the range.

| Species | Height at maturity (m) | Year first cultivated | Minimum 'seed-bearing age (yrs) | fears between large seedcrops | Color of ripe cones |
|-----------------|------------------------------|-----------------------|---------------------------------|-------------------------------------|---|
| C. lawsoniana | to 73 | 1854 | 5–20 | 3–5 | Greenish yellow to red brown |
| C. nootkatensis | to 53 | 1851 | _ | 4 or more | Yellow brown to red brown |
| C. thyoides | 12–27 | 1727 | 3–20 | I or more | Greenish with glaucous bloom to bluish purple & glaucous, finally red brown |

Figure 3—Chamaecyparis lawsoniana, Port-Orford cedar: longitudinal section through a seed.



8- to 10-year-old plantations of Atlantic white-cedar produced good seedcrops that were easy to collect (Bonner and Summerville 1999). When collecting cones of Alaska-cedar in the northern part of the range, precautions are needed to limit the collection to mature, second-year cones. The smaller, greenish-blue, immature, first-year cones are often present on the same branches with the yellow-brown mature cones (Harris 1974).

Extraction, cleaning, and storage of seeds. Cones of white-cedars may be dried by spreading them in the sun or in a warm room, or they may be kiln-dried at temperatures below 43 °C (Harris 1974). Over 90% of the seeds can be recovered from cones of Atlantic white-cedar dried at 35 to 40 °C if 2 or 3 cycles of drying, interspersed with re-wetting of the cones, are used (Bonner and Summerville 1999). Each time the cones are redried, they open a little more. Mature cones of all white-cedars open when dried properly, and their seeds may be extracted by gentle shaking or tumbling. The thin-coated seeds of all species are easily injured and de-winging should not be attempted (Harris 1974).

Cleaning seeds of white-cedars to high purity values is difficult because the small, scalelike leaves are similar to the seeds in size and weight. For seedlots of Atlantic white-cedar, large trash can be removed with round-hole screens, and small trash can be blown off with any number of pneumatic cleaners or seed blowers. These same blowers can be used to upgrade Atlantic white-cedar seedlots by removing many of the empty seeds that occur naturally in this species. Separation is not absolute, of course, and many smaller filled seeds will be lost. With care, however, purities above 90% and filled seed percentages close to 90% can be obtained (Bonner and Summerville 1999). Similar data on the other 2 species are not available. Numbers of cleaned seeds per weight are listed in table 4.

Seeds of the white-cedars are orthodox in storage behavior. They should be stored at or below freezing at a seed moisture content of 10% or below (Allen 1957; Harris 1974). Seeds of Port-Orford-cedar from several origins stored at –15 °C lost no germination capacity over an 11-year period (Zobel 1990b). There are no comparable storage data for Alaska-cedar or Atlantic white-cedar, but the latter species is known to survive at least 2 years of similar storage without loss of viability (Bonner and Summerville 1999). Atlantic white-cedar seeds will also survive for at least 2 growing seasons in natural seedbeds (Little 1950).

Pregermination treatments and germination tests. ermination of white-cedar species is reported to be

Germination of white-cedar species is reported to be extremely variable and usually low, but this is due primarily to the naturally low percentages of filled seeds and the failure of seed managers to remove these empty seeds from the seedlots. Port-Orford-cedar germinates readily in the laboratory without pretreatment, and cold stratification does not appear to even improve germination rate (Zobel 1990b). Alaska-cedar exhibits a dormancy that can be somewhat overcome by warm incubation followed by cold stratification, but optimum schedules have not been determined (Harris 1990). In laboratory testing of germination, stratifi-

| Table 4 —Chamaecyparis, white-cedar: seed yield dat | Table | 4 —Chamaec | vbaris, white | -cedar: se | ed vield dat |
|--|-------|-------------------|---------------|------------|--------------|
|--|-------|-------------------|---------------|------------|--------------|

| | | Cleaned seeds/weight | | | | | | | |
|-----------------|----------|----------------------|-----------------|-----------|---------|--|--|--|--|
| | Seed wt/ | Rang | ge | Average | | | | | |
| Species | cone wt | /kg | /lb | /kg | /lb | | | | |
| C. lawsoniana | 20 | 176,400-1,323,000 | 80,000–600,000 | 463,000 | 210,000 | | | | |
| C. nootkatensis | _ | 145,500–396,900 | 66,000-180,000 | 238,140 | 108,000 | | | | |
| C. thyoides* | 20 | 926,100-1,102,500 | 420,000-500,000 | 1,014,300 | 460,000 | | | | |

Sources: Harris (1974), Korstian and Brush (1931), Swingle (1939).

cation of 21 days at 3 to 5 °C has been recommended (ISTA 1993). In nursery sowing, however, environmental conditions are seldom as favorable as those in the laboratory, so longer pretreatments are usually beneficial. One promising pretreatment schedule is moist stratification for 30 days at alternating temperatures of 20 and 30 °C, followed by 30 days at 5 °C (Harris 1974). The beneficial effect of warm incubation suggests that many of the seeds are not quite fully matured, and the incubation period enhances maturation in the same manner as warmer temperatures were shown to speed up cone ripening (Owens and Molder 1975).

Atlantic white-cedar has a variable dormancy also, although probably not as deep as that of Alaska-cedar. Some lots will germinate completely in the laboratory without any pretreatment (table 5). Recent tests with samples from North Carolina indicate that maximum germination in 28 days at good rates requires 4 weeks of moist stratification at 3 °C. Official test prescriptions (ISTA 1993) call for 90 days of stratification at 3 °C for germination within the same time period. Extremely slow germination has been reported in nursery beds in New Jersey (Little 1950), so some stratification would certainly be recommended. Germination is epigeal.

Nursery practice. For all 3 species of North American white-cedars, spring-sowing of stratified seeds is recommended. Port-Orford-cedar has the least dormancy and may only require 30 days of cold stratification. In England this species is normally not stratified at all (Aldous 1972). Alaska-cedar and Atlantic white-cedar have deeper levels of dormancy, and more extended pretreatments are necessary. Warm incubation at alternating temperatures, followed by cold stratification (as described in the previous section), has been recommended for both of these species (Dirr and Heuser 1987). Seeds from the more southern sources of Atlantic white-cedar seem to be not so dormant, and 30 to 60 days of cold stratification alone may be sufficient. Experience with Port-Orford-cedar in western nurseries suggests covering the sown seeds with 3 to 6 mm ($^{1}/_{10}$ to 1/4 in) of soil and calculating sowing rates to produce 320 to 530 seedlings/m² (30 to 50/ft²). One kilogram (2.2 lb) of Port-Orford-cedar seeds should produce about 284,000 plantable seedlings (Harris 1974). Shading the seedbeds until midseason of the first year may also be beneficial. For field planting, 2+0 stock is commonly used in the western United States, although 2+1 transplants are favored for Port-Orford-cedar in England (Harris 1974). For Atlantic white-cedar, 2+0 seedlings are used in New Jersey and 1+0 seedlings in North Carlina (Kuser and Zimmerman 1995).

All white-cedars can be propagated vegetatively and are commonly produced this way for the ornamental market. Port-Orford-cedar cuttings should be taken between September and April, treated with indole butyric acid (IBA) powder (3,000 to 8,000 ppm), and placed in peat or perlite with mist and bottom heat (Dirr and Heuser 1987). Zobel (1990a) suggests taking cuttings from tips of major branches from lower branches of young trees. Alaska-cedar cuttings need 8,000 or more ppm of IBA, and cuttings should be taken in late winter to early spring (Dirr and Heuser 1987). After 4 years, growth of outplanted rooted cuttings was equal to that of seedlings in British Columbia (Karlsson 1982). Atlantic white-cedar cuttings taken in mid-November and treated with auxins also root very well (Dirr and Heuser 1987). With auxins and bottom heat in mistbeds, 90% rooting can be expected. Early comparisons show that growth of seedlings and stecklings (rooted cuttings) to be about the same (Kuser and Zimmerman 1995).

^{* 1.64} kg (3.46 lb) of seeds were obtained from 1 bushel of cones (Van Dersal 1938).

Table 5—Chamaecyparis, white-cedar: stratification periods and germination test conditions and results

| | | | | lest results | | | | | | |
|-----------------|------------|-----------------|-----|--------------|-------|------|--------|----------|-----------|---------|
| | | Test conditions | | | | Germ | | | | |
| | Stratifica | tion (days) | Tem | p (°C) | | Germ | energy | capacity | Soundness | |
| Species | Warm* | Cold† | Day | Night | Days | (%) | Days | (%) | (%) | Samples |
| C. lawsoniana | 0 | 0 | 30 | 20 | 28 | 44 | 14 | 48 | 48 | 9 |
| | 0 | 0 | 30 | 20 | 60 | 24 | 34 | 52 | _ | 60 |
| C. nootkatensis | 58 | 30 | 30 | 20 | 22 | 10 | П | 12 | 51 | 1 |
| | 0 | 30–90 | 30 | 20 | 41 | 0 | _ | 0 | 57 | 3 |
| | 0 | 0 | 30 | 20 | 28-55 | 0 | _ | 0 | 54 | 8 |
| C. thyoides | 0 | 0 | 30 | 20 | 60 | _ | _ | 84 | _ | П |
| | 0 | 90 | 30 | 20 | 28 | _ | _ | _ | _ | _ |

Source: Harris (1974).

References

- Aldhous JR. 1972. Nursery practice. For: Comm. Bull. 43. London: Forestry Commission. 184 p.
- Allen GS. 1957. Storage behavior of conifer seeds in sealed containers held at 0 °F., 32 °F., and room temperature. Journal of Forestry 55: 278–281.
- Bonner FT, Summerville KO. 1999. Production and quality of Atlantic white-cedar seed in coastal North Carolina. In: Shear TH, Summerville KO, eds. Symposium, Atlantic white-cedar: Ecology and Management. 1997 August 6–7; Newport News, VA. Gen. Tech. Rep. SRS-27. Asheville, NC: LISDA Forest Service Southern Research Station, 76–79
- NC: USDA Forest Service, Southern Research Station. 76–79.

 Dirr MA, Heuser CW Jr. 1987. The reference manual of woody plant propagation: from seed to tissue culture. Athens, GA: Varsity Press. 239 p.
- Elliott L, Sniezko RA. 2000. Cone and seed production in a Port-Orford-cedar containerized orchard. In: Hansen EM, Sutton W, eds. *Phytophthora* diseases of forest trees. IUFRO WP7.02.09. Proceedings, 1st International Meeting on *Phytophthoras* in Forest and Wildland Ecosystems. 1999 Auugust 30–September 3; Grants Pass, OR. Corvallis: Oregon State University: 105–106.
- El-Kassaby YA, Maze J, MacLeod DA, Banerjee S. 1991. Reproductive cycle plasticity in yellow cedar (*Chamaecyparis nootkatensis*). Canadian Journal of Forestry Research 21: 1360–1364.
- Harris AS. 1974. Chamaecyparis Spach, white-cedar. In: Schopmeyer CS, tech. coord. Seeds of woody plants in the United States. Agric. Handbk. 450. Washington, DC: USDA Forest Service: 316320.
- Harris AS. 1990. *Chamaecyparis nootkatensis* (D. Don) Spach, Alaska-cedar. In: Burns RM, Honkala BH, tech. coord. Silvics of North America. Volume 1, Conifers. Agric. Handbk. 654. Washington, DC: USDA Forest Service: 97–102.
- Hedlin AF, Yates HO III, Tovar DC, Ebel BH, Koerber TW, Merkel EP. 1980.

 Cone and seed insects of North American conifers. FAO North

 American Forestry Commission, Study Group on Forest Insects and

 Diseases Ottawa: Canadian Forestry Service, 122 p.
- Diseases. Ottawa: Canadian Forestry Service. 122 p.
 ISTA [International Seed Testing Association]. 1993. International rules for seed testing. Rules 1993. Seed Science and Technology 21 (Suppl.): 1–259.
- Karlsson I. 1982. Propagation of Alaska yellow cedar (Chamaecyparis nootkatensis [D. Don] Spach.) by rooted cuttings for production planting. Proceedings of the International Plant Propagators' Society 31(1981): 112–116.
- Korstian CF, Brush WD. 1931. Southern white cedar: Agric. Tech. Bull. 251. Washington, DC: USDA. 75 p.
- Kuser JE, Zimmerman GL. 1995. Restoring Atlantic white-cedar swamps: techniques for propagation and establishment. Tree Planters' Notes 46(3): 78–85.
- Little EL jr. 1966. Varietal transfers in *Cupressus* and *Chamaecyparis*. Madroño 18(6): 161–167.

Little EL Jr. 1979. Checklist of United States trees (native and naturalized). Agric. Handbk. 541. Washington, DC: USDA Forest Service. 375 p.

T- -4 --- --- |4-

- Little S Jr. 1940. Seed fall of Atlantic white-cedar. Tech. Note 26.

 Philadelphia: USDA Forest Service, Allegheny Forest Experiment Station.
- Little S¹Jr. 1950. Ecology and silviculture of white-cedar and associated hardwoods in southern New Jersey. Yale University School of Forestry Bulletin 56: 1–103.
- Little S Jr, Garrett PW. 1990. Chamaecyparis thyoides (L.) B.S.P., Atlantic white-cedar. In: Burns RM, Honkala BH, tech. coord. Silvics of North America. Volume 1, Conifers. Agric. Handbk. 654. Washington, DC: USDA Forest Service: 103–108.
- Ouden PD. 1965. Manual of cultivated conifers. The Hague: Martinus Nijhoff. 526 p.
- Owens JN, Molder M. 1975. Pollination, female gametophyte, and embryo and seed development in yellow cedar (*Chamaecyparis nootkatensis*).
- Canadian Journal of Botany 53: 186–199.

 Owens JN, Molder M. 1977. Cone induction in yellow cypress (*Chamaecyparis nootkatensis*) by gibberellin A₃ and the subsequent development of seeds within the induced cones. Canadian Journal of Forest Research 7: 605–613.
- Pharis RP, Kuo CG. 1977. Physiology of gibberellins in conifers. Canadian Journal of Forest Research 7: 299–325.
- Rehder A. 1940. Manual of cultivated trees and shrubs hardy in North America. 2nd ed. New York: Macmillan. 996 p.
- Sargent CS. 1965. Manual of the trees of North America (exclusive of Mexico). 2nd ed., corrected and reprinted. New York: Dover. 934 p.
- Swingle CF, comp. 1939. Seed propagation of trees, shrubs, and forbs for conservation planting. SCS-TP-27. Washington, DC: USDA Soil Conservation Service. 198 p.
- Van Dersal WR. 1938. Native woody plants of the United States: their erosion-control and wildlife values. Misc. Pub. 303. Washington, DC: USDA. 362 p.
- Yamamoto C. 1981. [in Japanese, English summary: Possibilities of interspecific hybridization between *Chamaecyparis lawsoniana* and some other *Chamaecyparis* species]. Journal of the Japanese Forestry Society 63: 311–319.
- Zobel DB. 1979. Seed production in forests of *Chamaecyparis lawsoniana*. Canadian Journal of Forest Research 9: 327–335.
- Zobel DB. 1990a. Chamaecyparis lawsoniana (A. Murr.) Parl., Port-Orfordcedar. In: Burns RM, Honkala BH, tech. coord. Silvics of North America. Volume 1, Conifers. Agric. Handbk. 654. Washington, DC: USDA Forest Service: 88–96.
- Zobel DB. 1990b. Effects of low temperature, seed source, and seed age on germination of *Chamaecyparis lawsoniana*. Canadian Journal of Forest Research 20: 1053–1059.

 $^{^{\}ast}$ At alternating temperatures of 30 and 20 °C.

[†] At 5 °C.

[‡] Seeds were exposed to light during the warm period.

[§] A constant temperature of 20 °C is also suitable (ISTA 1993).

Bignoniaceae—Trumpet-creeper family

Chilopsis linearis (Cav.) Sweet

desert-willow

Arthur W. Magill, Carol Miller, and Jane E. Rodgers

Dr. Magill retired from USDA Forest Service's Pacific Southwest Forest and Range Experimental Station; Ms. Miller was a propagationist at the USDI National Park Service Joshua Tree National Park Center for Arid Lands Restoration and Native Plant Nursery, Twentynine Palms, California; Ms. Rodgers, is a restoration ecologist at the Point Reyes National Seashore Point Reyes Station, California

Synonyms. C. saligna D. Don, C. linearis var. originaria Fosberg, C. linearis var. glutinosa (Engelm.) Fosberg, C. linearis var. arcuata Fosberg.

Other common names. false-willow, *jano*, floweringwillow, desert catalpa, catalpa-willow.

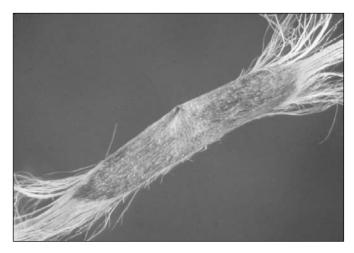
Growth habit, occurrence, and use. Desert-willow grows along dry washes and streams in the desert between 450 and 1,500 m of elevation from southern California through southern Utah to western Texas and southward into Mexico and Lower California. It is a deciduous shrub or small tree that attains heights of 3 to 7.5 m or occasionally more. Growth can be rapid, up to 1 m annually (Munz 1979). The plant is useful for wildlife cover, erosion control, restoration, stream stabilization, and ornamental plantings in arid regions (McMinn 1959; Bainbridge and Virginia 1989; Munz 1959). Seed pods and flowers are edible, but the major use for Native American people was the wood (for house frames, granaries, and bows) and the fibrous bark (for weaving nets, shirts, and breechclouts) (Bainbridge and Virginia 1989).

Flowering and fruiting. Desert-willow produces perfect flowers between April and August throughout its range (Magill 1974; McMinn 1959). The fruit is a 2-celled capsule about 6 mm in diameter and from 10 to 30 cm long. It ripens from late summer to late fall (Afanasiev 1942) and persists through winter (Little 1950). The numerous lightbrown oval seeds are about 8 mm long and have a fringe of soft white hairs on each end (figures 1 and 2).

Collection, extraction, and storage. Seedpods can be hand-picked after late September and through the winter months. Care must be taken not to pick unripened fruits the fruits on a tree may mature unevenly because of their long flowering period (Engstrom and Stoeckeler 1941). Seed extraction simply requires that the pods be spread out, dried, beaten lightly, and shaken, and then the seeds screened out. Each 45 kg (100 lb) of dried pods should produce 14 to 23 kg (30 to 50 lb) of clean seeds, which number from 88,200 to 282,240/kg (40,000 to 128,000/lb) and average 189,130/kg (86,000/lb) (Magill 1974). Commercial seedlots have averaged 92% in purity and 87% in soundness (Magill 1974). These seeds are orthodox in storage behavior, so cold, dry storage conditions are recommended for storage. Seeds have been successfully propagated after 4 years of refrigerated storage at 7 °C (CALR 1993).

Germination. Desert-willow seeds are not dormant, but storage for several days in wet sand or between wet blotter paper will speed germination. In germination tests 1,000 seeds were placed in a sand or water medium for 21 to 60 days with a night temperature of 20 °C and a day temperature of 30 °C (Engstrom and Stoeckeler 1941; Magill 1974). Germination averaged 14 to 60% in 9 to 30 days and germinative capacity ranged from 26 to 100% (Magill 1974). Average germination using blotter paper is 80% (CALR 1993).

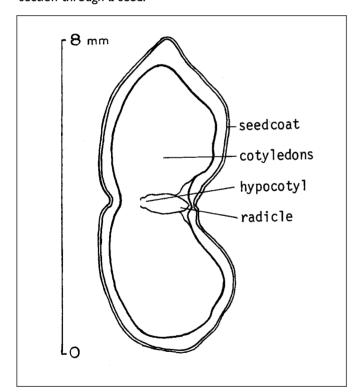
Figure I—Chilopsis linearis, desert-willow:



Nursery field practice and seedling care. Desertwillow seeds may decay unless sown in spring soon after the soil warms up. Sowing depth should be 6 mm ($^{1}/_{4}$ in). A ratio of seven times as many viable seeds as the desired number of usable seedlings is required to grow nursery stock (Magill 1974). Damping-off can be a problem.

Desert-willow may also be propagated from cuttings (Magill 1974); cuttings should be handled carefully and allowed to produce an extensive rootball before transplanting. Mature plants grown in ~57-liter (15-gal) pots and 0.8-m (30-in) tubes have been successfully outplanted as windbreaks and for desert restoration at Joshua Tree National Park (CALR 1993).

Figure 2—*Chilopsis linearis*, desert-willow: longitudinal section through a seed.



- Afanasiev M. 1942. Propagation of trees and shrubs by seed. Circ. C-106. Oklahoma Agricultural Experiment Station. 43 p.
- Bainbridge DA, Virginia RA. 1989. Restoration in the Colorado Desert: Species Notes. Unpublished manuscript prepared for the California Department of Transportation.
- [CALR] Center for Arid Lands Management. 1993. Seed test data filed 1989–1993. Twentynine Palms, CA: USDI National Park Service, Joshua Tree National Park.
- Engstrom HE, Stoeckeler JH. 1941. Nursery practice for trees and shrubs suitable for planting in the Prairie-Plains. Misc. Pub. 434. Washington, DC: USDA Forest Service. 159 p.
- Little EL Jr. 1950. Southwestern trees: a guide to the native species of New Mexico and Arizona. Agric. Handbk. 9. Washington, DC: USDA Forest Service. 190 p.
- Magill AW. 1974. Chilopsis linearis, desertwillow. In: Schopmeyer CS, tech. coord. Seeds of woody plants in the United States. Agric. Handbk. 450. Washington, DC: USDA Forest Service: 321–322.
- McMinn HG. 1959. An illustrated manual of California shrubs. Berkeley: University of California Press. 663 p.
- Munz PA, Keck DD. 1959. A California flora. Berkeley: University of California Press. 1681 p.
- Munz PA. 1979. A California flora. Berkeley: University of California Press. 1905 p.

Pyrolaceae—Shinleaf family

Chimaphila Pursh chimaphila

Don Minore

Dr. Minore retired from the USDA Forest Service's Pacific Northwest Research Station

Growth habit, occurrence, and use. Taxonomists sometimes differ when classifying plants in the genus *Chimaphila* (Blake 1914; Camp 1939; Hitchcock and others 1959; Stapf 1930; Takahashi 1987; Traulau 1981; Wordsdell and Hill 1941), but there are at least 4 clearly defined species (table 1). All have a chromosome number (2n) of 28 (Haber and Cruise 1974), and all occur in the Northern Hemisphere (table 1). Pipsissewa, the most widespread species, has been divided into 5 geographically delimited subspecies: *C. umbellata* ssp. *occidentalis* (Rydb.) Hult. in western North America; ssp. *acuta* (Rydb.) Hult. in Arizona and New Mexico; ssp. *mexicana* (DC) Hult. in Mexico; ssp. *cisatlantica* (Blake) Hult. in eastern North America; and ssp. *umbellata* in Europe and Asia (Takahashi 1987).

The chimaphilas are low, usually creeping, evergreen subshrubs (Krüssmann 1984) with alternate leaves that are crowded near the summit of each year's annual growth, giving the appearance of being whorled on the short shoots ("pseudo-whorls"). Those shoots produce annual growth rings (Copeland 1947) and are connected by elongate rhizomes that are as much as 2.5 m long. The rhizomes are slender (not more than a few millimeters in diameter) and yellow or brown. They bear distant buds that are subtended

by small scales and associated with single roots. The leaves may persist as long as 7 years in pipsissewa and 8 years in little pipsissewa (Copeland 1947).

Chimaphila leaves are purported to have antibacterial properties. They contain taraxerol, beta-sitosterol, ursolic acid, nonacosane, hentriacontane, isohomoarbutin, renifolin, arbutin, avicularin, hyperoside, several flavonoids, and a compound called chimaphilin (Lucia 1991; Sheth and others 1967; Trubachev and Batyuk 1968; Walewska 1971). Chimaphilin has a quinone structure similar to that of 1,4-naphthoquinone (DiModica and others 1953), and it may be responsible for the medicinal properties attributed to the chimaphilas. The boiled leaves are taken as a liver remedy (Altschul 1973). The plants also have been used as diuretics and to treat rheumatism and fever (Krüssmann 1984). Large quantities of pipsissewa are now being harvested for use as flavoring in a popular beverage.

Flowering and fruiting. Striped pipsissewa usually flowers in its third growing season, but flowering may be delayed in pipsissewa and little pipsissewa until 7 or 8 annual pseudo-whorls of leaves have been produced (Copeland 1947). Flowers are choripetalous, pentacyclic, pentamerous, actinomorphic, and protogynous (Holm 1927; Pyykko

| Scientific name | Common name(s) | Distribution | | |
|---|--|--|--|--|
| C. japonica Miq. | Japanese chimaphila | Japan, Korea, China, & Taiwan | | |
| C. maculata (L.) Pursh | striped pipsissewa, striped prince's-pine, spotted wintergreen | Maine & New Hampshire to Ontario, Michigan & Illinois S to Georgia, Alabama, & Tennessee | | |
| C. menziesii (R. Br. ex D. Don) Spreng. | little pipsissewa, little prince's-pine | British Columbia, Montana, & Washington S through Oregon & California to Mexico | | |
| C. umbellata (L.) W. Bart. | pipsissewa, prince's-pine | North America from Alaska to Mexico & from Ontario & New Brunswick to Georgia; Europe (incl. Scandinavia), Eurasia, Japan, & West Indies | | |

1968). They have 5-parted calyxes, 5 petals, 10 stamens, 5-chambered ovaries, and short thick styles with wide, 5-pointed stigmas (Krüssmann 1984). The ovary is superior, and there is a well-developed, collar-like disk at the base of the pistil that secretes nectar. Placentation is central-axile, with a massive, 2-lobed placenta intruding into each locule (Pyykko 1968). Those placentae are beset with numerous minute ovules (Copeland 1947). The 1 to 3 (little pipsissewa and Japanese chimaphila) or 2 to 6 (striped pipsissewa and pipsissewa) flowers are borne in pendulous, terminal inflorescences (Krüssmann 1984; Ohwi 1965). In pipsissewa those inflorescences are corymbs; in striped and little pipsissewas, they are cyme-like clusters (Copeland 1947). Flowers are pink or white and slightly fragrant.

Chimaphila pollen grains are packed into polyads composed of indefinite numbers of tetrads (Knudsen and Olesen 1993; Takahashi 1986). Pollination is by insects. In pipsissewa, bumble bees are the most important pollinators but the flowers also are visited by staphylinid beetles (Barrett and Helenurm 1987; Knudsen and Olesen 1993), and there is a small amount of self-pollination (Barrett and Helenurm 1987). Differences in the flower preferences of the bumble bee species involved may help to prevent interbreeding between pipsissewa and striped pipsissewa during a short overlap in flowering periods where these inter-fertile species grow together (Standley and others 1988).

An average pipsissewa flower produces 308,800 pollen grains and 5,587 ovules—a pollen to ovule ratio of 58 (Barrett and Helenurm 1987). In central New Brunswick, Canada, anthesis occurs over a 30-day period in July (Helenurm and Barrett 1987). In the Pacific Northwest, pipsissewa flowers may be found from June until August (Hitchcock and others 1959). The fruits matured in about 70 days in New Brunswick, where an average fruit weighed 23 mg, and fruit set was 75% for both self-pollinated and cross-pollinated flowers (Barrett and Helenurm 1987).

The chimaphila fruit is a 5-celled, loculicidally dehiscent capsule that contains very large numbers of tiny seeds (Barrett and Helenurm 1987; Copeland 1947; Pyykko 1968) that sift out of the capsule openings to be borne away by the wind. The embryos of those seeds develop no distinct parts during seed development, but they eventually absorb all of the endosperm except a single layer of cells. The inner integumental cells die and remain in existence as more or less shriveled empty spaces at the ends of the seeds (Copeland 1947). The seedcoat consists only of the outer cell layer of the integument, which loses protoplasm and tannin to become transparent (Pyykko 1968). Although the inner periclinal walls of those transparent testa cells are

smooth or slightly pitted in all species, intraspecific differences occur in pipsissewa (Takahashi 1993).

Chimaphila seeds are characterized by very small size, few cells, and little differentiation (figure 1). Each contains a central ellipsoidal mass consisting of an embryo covered by a single layer of endosperm cells, surrounded by a transparent seedcoat that is hollow and shriveled at each end. Ripe seeds are 0.6 to 0.9 mm long and 0.1 mm wide. There are about 1,500,000 seeds/g (42,524,250/oz) (Minore 1994).

Collection and storage of seeds. Seeds can be collected in the field by tapping recently dehisced capsules to dislodge the tiny seeds, which can then be captured in a jar or plastic bag as they drift downward. Recently dehisced capsules may be difficult to find, however, because mature capsules often are not open or have already lost their seeds. Mature closed capsules can be collected, dried, and macerated to recover the seeds. Unfortunately, this latter procedure creates debris that is difficult to separate from the seeds, and seed maturity is not assured. Optimal storage conditions and seed longevity are unknown.

Figure I—*Chimaphila umbellata*, pipsissewa: seeds (0.1 mm wide and ~ 0.7 mm long, at center) with central embryo and elongate, transparent seedcoat.



Pregermination treatments; germination tests; and nursery practice. Chimaphila seeds have not been sown and germinated successfully. Forest soil that had been sifted to remove debris and rhizome material and then stored outdoors all winter produced pipsissewa seedlings in the spring, however, indicating that there are viable seeds in the soil seed bank and that extensive stratification may be necessary (Wilson 1994). No formal pregermination treatments or germination tests are known. Chimaphila seedlings are seldom found in nature (Holm 1927). Therefore, most natural regeneration may be accomplished by the spread of rhi-

zomes. Cultivation attempts often fail (Kruckeberg 1982), but division of the rhizome has been recommended as a suitable method of propagation (Bailey and Bailey 1976). The chimaphilas may be partial root parasites (Kruckeberg

1982). If they are, special practices that include an unknown host may be needed to achieve successful large-scale nursery production.

- Altschul SVR. 1973. Drugs and foods from little-known plants. Notes in Harvard University Herbaria. Cambridge, MA: Harvard University Press. 366 p.
- Barrett SCH, Helenurm K. 1987. The reproductive biology of forest herbs: I. Breeding systems and pollination. Canadian Journal of Botany 65(10): 2036–2046.
- Blake SF. 1914. A new *Chimaphila* from San Domingo. Journal of Botany (British and Foreign) 52: 169.
- Camp WH. 1939. Studies in the Ericales: 4. Notes on *Chimaphila, Gaultheria* and *Pernettya* in Mexico and adjacent regions. Bulletin of the Torrey Botanical Club 66: 7–28.
- Copeland HF. 1947. Observations on the structure and classification of the Pyroleae. Madroño 9(3): 65–102.
- DiModica G, Tira S, Borello É. 1953. Su sostanze estratte da *Chimaphila corymbosa* Pursh: struttura delia Chimafillina. Gazetta Chimica Italia 83(6): 393–401 [Biological Abstracts 28: 679, Ref. 6848].
- Fernald ML. 1950. Gray's manual of botany. 8th ed. New York: American Book Co. 1632 p.
- Haber E, Cruise E. 1974. Generic limits in the Pyrolideae (Ericaceae).
 Canadian Journal of Botany 52(4): 877–883.
 Helenurm K, Barrett SCH. 1987. The reproductive biology of forest herbs:
- Helenurm K, Barrett SCH. 1987. The reproductive biology of forest herb 2. Phenology of flowering and fruiting. Canadian Journal of Botany 65(10): 2047–2056.
- Hill AW, ed. 1962. Index Kewensis plantarum phanerogamarum: supplementum septimum. Oxford, UK: Oxford University Press. 260 p.
- Hitchcock CL, Cronquist A, Ownbey M, Thompson JW. 1959. Vascular plants of the Pacific Northwest: 4. Ericaceae through Campanulaceae. Seattle: University of Washington Press. 510 p.
- Holm T. 1927. The flower of *Chimaphila*. Rhodora 29(337): 1–6. Knudsen JT, Olesen JM. 1993. Buzz-pollination and patterns in sexual traits
- in North European Pyrolaceae. American Journal of Botany 80(8): 900–913.
- Kruckeberg AR. 1982. Gardening with native plants of the Pacific Northwest: an illustrated guide. Seattle: University of Washington Press. 252 p.
- Krüssmann G. 1984. Manual of cultivated broad-leaved trees and shrubs. Volume I, A–D. Beaverton, OR:Timber Press. 448 p.
- LHBH [Liberty Hyde Bailey Hortorium]. 1976. Hortus third: a concise dictionary of plants cultivated in the United States and Canada. Revised. New York: Macmillan. 1290 p.
- Lucia F. 1991. Prince's pine medicinal action traced to specific chemical compounds. In Good Tilth 1991 (August): 6.

- Minore D. 1994. Unpublished data. Corvallis, OR: Pacific Northwest Research Station.
- Nordal I, Wischmann F. 1989. *Chimaphila umbellata* in Norway. Blyttia 47(4): 183–188 [Biological Abstracts 89(10): AB-133, ref. 1010031.
- Ohwi J. 1965. Flora of Japan. Washington, DC: Smithsonian Institution. 1067 p.
- Prain D, ed. 1921. Index Kewensis plantarum phanerogamarum: supplementum quintum. Oxford, UK: Oxford University Press. 277 p.
- Pryykko M. 1968. Embryological and anatomical studies on Finnish species of the Pyrolaceae. Annales Botanica Fennica 5(3): 153–165.
- Rose R, Chachulski CEC, Haase DL. 1996. Propagation of Pacific Northwest native plants: a manual Volume 2, first ed. Corvallis: Oregon
- State University Nursery Technology Cooperative. 73 p.
 Sheth K, Catalfomo P, Sciuchetti LA, French DH. 1967. Phytochemical investigation of the leaves of *Chimaphila umbellata* var. occidentalis. Lloydia 30(1): 78–83.
- Standley LA, Kim SS, Hjersted IM. 1988. Reproductive biology of two sympatric species of *Chimaphila*. Rhodora 90(863): 233–244.
- Stapf O. 1930. Index Londinensis, Volume I, The Royal Horticultural Society of London, Royal Botanic Gardens, Kew. Oxford, UK: Clarendon Press. 547 p.
- Takahashi H. 1986. Pollen polyads and their variation in *Chimaphila* (Pyrolaceae). Grana 25(3): 161–169 [Biological Abstracts 83(11): AB-112, ref. 104628].
- Takahashi H. 1987. On the infraspecific variation of *Chimaphila umbellata* (L.) W. Barton (Pyrolaceae). Acta Phytotaxonomica et Geobotanica 38: 82–96 [Biological Abstracts 85(7): AB-122; ref. 65184].
- Takahashi H. 1993. Seed morphology and its implications in Pyroloideae. International Journal of Plant Sciences 154(1): 175–186.
- Traulau H , ed. 1981. Index Holmiensis: a world index of plant distribution maps. Volume 5, Dicotyledonae. Berlings Arlöv: Swedish Natural Science Council. 258 p.
- Trubachev AA, Batyuk VS. 1968. Flavonoidy *Chimaphila umbellata*. Khimiya Prirodnykh Soedinenii (Tashkent) 4(5): 320–321 [Biological Abstracts 51: 2746, ref. 28428].
- Walewska E. 1971. Glukozydy fenolowe w rodzinie Pyrolaceae: I. Herba Polonica 17(3): 242–247 [Biological Abstracts 54(11): 6122, ref. 62908]
- Wilson MG. 1994. Personal communication. Portland, OR.
- Wordsdell WC, Hill AW. 1941. Index Londinensis, Supplement for the years 1921–35: I. A-H, The Royal Horticultural Society of London, Royal Botanic Gardens, Kew. Oxford, UK: Clarendon Press. 497 p

Oleaceae—Olive family

Chionanthus virginicus L. white fringetree

John D. Gill, Franz L. Pogge, and Franklin T. Bonner

Dr. Gill and Mr. Pogge retired from the USDA Forest Service's Northeastern Forest Experiment Station; Dr. Bonner is a scientist emeritus at the USDA Forest Service's Southern Forest Experiment Station, Mississippi State, Mississippi

Other common names. old-man's-beard, flowering-ash, grandfather-graybeard.

Growth habit, occurrence, and uses. White fringe-tree—Chionanthus virginicus L.—occurs on rich, well-drained soils of streambanks, coves, and lower slopes but is most abundant in the understory of pine—hardwood forests, especially on moist, acid, sandy loam soils (Goodrum and Halls 1961). It develops best in semi-open situations but is moderately shade-tolerant, being found occasionally in dense understories. Though widely distributed, it usually is a minor part of the total vegetation. White fringetree is a relatively short-lived shrub or small tree and may attain 11 m in height (Rehder 1940). Its range is from southern Pennsylvania and Ohio south to central Florida and westward through the Gulf Coast region to the Brazos River in Texas and to northern Arkansas (Brown and Kirkman 1990).

Fringetrees are planted as ornamentals throughout the South and elsewhere beyond their natural range. The bark is used as a tonic, diuretic, and astringent; it is also used to reduce fever. In Appalachia, a liquid of boiled root bark is applied to skin irritations (Krochmal and others 1969). Twigs and foliage are preferred browse for deer (*Odocoileus* spp.) in the Gulf Coastal Plain but are less preferred in the Piedmont and mountains. Browsing is least in winter. The species is only moderately resistant to browsing, and plants may die when more than a third of the annual growth is removed. The date-like fruits are eaten by many animals, including deer, turkey (*Meleagris gallopovo*), and quail (*Callipepla* spp.). Cattle may eat the foliage (Goodrum and Halls 1961). The date of earliest known cultivation is 1736 (Rehder 1940).

Flowering and fruiting. White fringetree's flowering habit is polygamo-dioecious, although it is functionally dioecious (Brown and Kirkman 1990; Gleason 1963). The white, fragrant flowers are borne in pendant axillary panicles 10 to 25 cm long that appear from March to June, depending on latitude (Brown and Kirkman 1990; Gill and

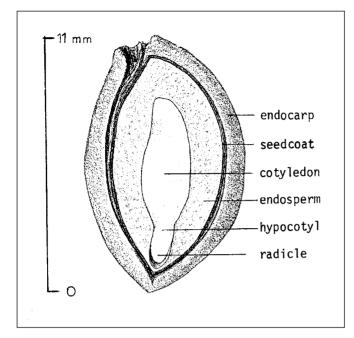
Pogge 1974). The fruit is a dark blue to purple ovoid drupe about 2 cm long (figure 1). It is usually single-seeded (figures 1 and 2); rarely 2- or 3-seeded. Fruits ripen and drop from the trees in July in eastern Texas and as late as October in the northern part of the range (Lay 1961; Van Dersal 1938). Seeds are dispersed beyond the immediate vicinity of the tree by birds and rodents. Plants first produce seeds at 5 to 8 years of age. In eastern Texas, they produced some fruit each year; no seedcrop failure occurred (Lay 1961).

Collection, extraction, and storage. The fruits should be collected from the branches after they have turned purple and before birds remove them, which should be August in the South and September and October in the North (Dirr and Heuser 1987). The pulpy pericarp should be removed by maceration with either mechanical macerators for large lots or kitchen blenders for small lots, or by rubbing the fruits over hardware cloth fine enough to retain the seeds. The pulp may then be washed away. The seeds contain about 40% moisture when they are shed and must be dried to at least 22% if they are to be stored at low temperatures (Carpenter and others 1992). There have been no long-term storage tests of white fringetree seeds reported,

Figure I—*Chionanthus virginicus*, white fringetree: fruit (drupe, **left**) and seed (**right**).



Figure 2—*Chionanthus virginicus*, white fringetree: longitudinal section through a seed.

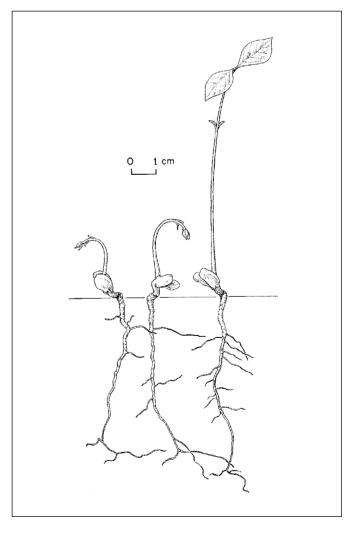


although seeds have remained viable in cold stratification for 1 to 2 years (Gill and Pogge 1974). It is not known if these seeds are orthodox or recalcitrant. There are about 1,400 fruits/kg (630/lb); 1 kg of fruits yielded 330 g of seeds and 1 lb yields 5 1/4 oz. The average number of seeds per weight is 4,000/kg (1,800/lb) with a range of 2,420/kg to 4,410 (1,100 to 2,000/lb) (Gill and Pogge 1974; Swingle 1939; VanDersal 1938).

Germination. Natural germination usually occurs in the second spring after seedfall, the results of an apparent double dormancy or combined dormancy in the seeds. Fringetree seeds first need a period of warm temperatures, commonly 3 to 5 months, during which the radicle develops while the shoot remains dormant. Subsequently, cold exposure during winter overcomes the shoot dormancy (Flemion 1941; Schumacher 1962). In the wild, these temperature exposures occur during the first summer and second winter after seedfall. In a test with 2 seedlots, seeds were held at 20 °C for 1 or more months; stratified at 5 °C for 1 month or more; then sown in flats and held at 20 to 30 °C for 1 year. Germination was about 40% (Gill and Pogge 1974). Good germination (80%) can also be obtained with removal of the hard endocarp; soaking in 1,000 ppm solution of gibberellin (GA₃) for 6 hours; then germinating at 25 °C (Carpenter and others 1992). No official test methods have been prescribed, and the embryo excision method has been recommended for quick viability estimates (Barton 1961; Flemion 1941; Heit 1955). Germination is hypogeal (figure 3).

Nursery practice. Seeds may be sown in either fall or spring. Seeds can be sown soon after they are cleaned, but no later than mid-October in the northern part of the range (Heit 1967). Drills should be set 20 to 30 cm (8 to 12 in) apart and the seeds covered with 6 to 12 mm ($^{1}/_{4}$ to $^{1}/_{2}$ in) of firmed soil. Beds should be covered with burlap or mulched with straw or leaf mulch until after the last frost the following spring. If spring-sowing is desired, then seeds should be given 3 months of warm storage, then 3 months of cold stratification (Dirr and Heuser 1987). As an alternative for the amateur gardener, seeds can be sown under glass, in boxes with standard compost, during February–March (Sheat 1948). Propagation by layering, grafting, or budding onto ash seedlings is sometimes practiced, but the species is almost impossible to root (Dirr and Heuser 1987).

Figure 3—*Chionanthus virginicus*, white fringetree: seedling development at 1, 4, and 7 days after germination.



References

- Barton LV. 1961. Seed preservation and longevity. Plant Science Monographs. London: Leonard Hill Ltd. 216 p.
- Brown CL, Kirkman LK. 1990. Trees of Georgia and adjacent states. Portland, OR: Timber Press. 292 p.
- Carpenter WJ, Ostmark ER, Sheehan TJ. 1992. Recommendations for germinating fringetree *Chionanthus virginicus* L. seed. Proceedings of the Florida State Horticultural Society 104: 337–340 [Seed Abstracts 1995; 18(5): 1542].
- Dirr MA, Heuser CW Jr. 1987. The reference manual of woody plant propagation: from seeds to tissue culture. Athens, GA:Varsity Press. 239 p.
- Flemion F. 1941. Further studies on the rapid determination of the germinative capacity of seeds. Contributions of the Boyce Thompson Institute 11: 455–464.
- Gill JD, Pogge FL. 1974. *Chionanthus virginicus* L., fringetree. In: Schopmeyer CS, tech. coord. Seeds of woody plants in the United States. Agric. Handbk. 450. Washington, DC: USDA Forest Service: 323–325.
- Gleason HA. 1963. The new Britton and Brown illustrated flora of the northeastern United States and adjacent Canada. 3 vol. New York: Hafner Publishing.
- Hafner Publishing.
 Goodrum PD, Halls LK. 1961. Fringetree. In: Halls LK, Ripley TH, eds. Deer browse plants of southern forests. New Orleans: USDA Forest Service, Southern and Southeastern Forest Experiment Stations: 10–11.

- Heit CE. 1955. The excised embryo method for testing germination quality of dormant seeds. Proceedings of the Association of Official Seed Analysts 1955: 108–117.
- Heit CE. 1967. Propagation from seed: 8. Fall planting of fruit and hardwood seeds. American Nurseryman 126 (4): 12–13, 85–90.
- Krochmal A, Walters RS, Doughty RM. 1969. A guide to medicinal plants of Appalachia. Res. Pap. NE-138. Upper Darby, PA: USDA Forest Service., Northeastern Forest Experiment Station. 291 p.
- Lay DW. 1961. Fruit production of some understory hardwoods. Southeastern Association of Game and Fish Commissions Proceedings 15: 30–37.
- Rehder A. 1940. Manual of cultivated trees and shrubs. 2nd ed. New York: Macmillan. 996 p.
- Schumacher FW. 1962. How to grow seedlings of trees and shrubs. 2nd ed. Sandwich, MA: F.W. Schumacher. 14 p.
- Sheat W.G. 1948. Propagation of trees, shrubs and conifers. London: Macmillan. 479 p.
- Swingle CF, comp. 1939. Seed propagation of trees, shrubs and forbs for conservation planting. SCS-TP-27. Washington, DC: USDA Soil Conservation Service. 187 p.
- Van Dersal WR. 1938. Native woody plants of the United States: their erosion-control and wildlife values. Misc. Pub. 303. Washington, DC: USDA. 362 p.

Fagaceae—Beech family

Chrysolepis Hjelmqvist

chinquapin

Philip M. McDonald

Dr. McDonald is a research silviculturist at the USDA Forest Service's Pacific Southwest Research Station, Redding, California

Synonyms. The 2 species of *Chrysolepis* found in the United States are distinct from their Asian relatives in the genus *Castanopsis* and were placed by Hjelmqvist (1948) in their current genus. This genus was accepted in Hickman's extensive and long-researched flora of California (1993). These American species, which have a floral morphology that is intermediate between *Castanopsis* and *Lithocarpus*, represent the ancient condition of the family Fagaceae (McKee 1990). The common name also has changed throughout the years. Early workers called the species "chinquapin." Later, it became "chinkapin" but more recently it was changed back to "chinquapin" (Hickman 1993; Keeler-Wolf 1988).

Occurrence and growth habit. In North America, the genus *Chrysolepis* consists of 2 species and 1 variety (Hickman 1993), all located in the Pacific Coast region. Giant chinquapin—*Chrysolepis chrysophylla* var. *chrysophylla* (Dougl. ex. Hook) Hjelmqvist—is a tree that ranges from southwestern Washington southward to San Luis Obispo County in the Cascade, Klamath, and Coastal Mountains of California. A remnant stand also exists in El Dorado County in the north central Sierra Nevada. This species achieves its best form from Marin County, California, northward (Griffin and Critchfield 1972) to Lane County, Oregon. Giant chinquapin also has a shrub form—*C. chrysophylla* var. *minor* (Benth.) Munz, often called "golden chinquapin"—that is found throughout the range of its taller brethren.

The second species—*C. sempervirens* (Kellogg)
Hjelmqvist—which is always a shrub, has the common name "bush chinquapin." This species is found from the Cascade Mountains of southern Oregon westward in the Siskiyou Mountains of northern California, and southward along the east-facing slopes of the north Coast Range and the west-facing slopes of the Sierra Nevada, San Jacinto, and San Bernardino Mountains (McMinn 1939). Throughout its range, the habitat is characterized as being of low quality with shallow, rocky, and often droughty soils. In

western Siskiyou County, California, and in other places where the ranges of the 2 shrub forms overlap, hybridization probably occurs (Griffin and Critchfield 1972).

Giant chinquapin is often found as a single tree or in groves; it rarely occupies extensive areas. This shadetolerant tree is rarely found in a dominant position; it is more often found in intermediate and codominant crown positions. Pure stands are uncommon and rarely exceed 10 ha (McKee 1990). In the Klamath Mountains of northern California, giant chinquapin shows a distinct preference for mesic conditions, with highest basal areas occurring on north-facing slopes or in mesic canyon bottoms (Keeler-Wolf 1988). In general, best growth is achieved in moist environments with deep and infertile soils (Zobel and others 1976). The shrub forms occupy a plethora of topographic/ edaphic sites over an elevational range that varies from 300 to 3,000 m. The shrub forms can be quite extensive and achieve greatest coverage in the extreme environments of xeric sites at higher elevations. Here they dominate, with their area corresponding to the extent of past disturbance. The amount of time that they dominate also can be lengthy, given a lack of seed source for inherently taller competitors. Over a long time span, however, disturbance is necessary for the continued presence of chinquapin. Because of its wide ecological amplitude, chinquapin is part of many associations that include most of the forest-zone conifers and hardwoods on the Pacific Coast. A general pattern for all the species and varieties is that they are at their competitive best on infertile soils (McKee 1990).

Chinquapins are vigorous sprouters and most trees originate as root crown sprouts. The sprouts grow rapidly and outstrip natural conifer seedlings for several years. Mature trees tend to have straight boles and narrow crowns. The largest trees may reach over 33 m in height and 1 to 1.2 m in girth (Sudworth 1908). For shrubs, var. *minor* tends to be stiff and upright in exposed areas and semiprostrate in shaded environments. Bush chinquapin is stiff and upright in all environments.

Use. The light, fairly hard, and strong wood of chinquapin has been used for veneer, paneling, cabinets, furniture, turned products, pallets, and fuel (EDA 1968).

Flowering and fruiting. The flowers of giant chinquapin, which bloom from June through midwinter, and the flowers of the shrubs, which bloom throughout the summer, are unisexual, with staminate and pistillate flowers being borne on the same plant. The staminate flowers are borne in groups of 3 in the axils of bracts, forming densely flowered, erect cylindrical catkins 2.5 to 7.6 cm long; 1 to 3 pistillate flowers are borne in an involucre, usually at the base of the staminate catkins or borne in short separate catkins. At the time of peak blooming in June, each tree is covered with erect creamy white blossoms, which provide a pleasing contrast to the more somber foliage (Peattie 1953).

The fruit consists of 1 to 3 nuts (figures 1 and 2) enclosed in a spiny golden brown bur. The nuts mature in fall of the second year (Hickman 1993). The minimum seed-bearing age (from root crown sprouts) is 6 years (McKee 1990). Giant chinquapin trees have been reported as producing seeds at 40 to 50 years of age but probably do so before this age (McKee 1990). Controversy exists over seed productivity. Sudworth (1908) reported that the tree form is an abundant seeder, but Peattie (1953) noted that although flowering is abundant, fruiting is "strangely shy." Insects, squirrels, and birds often consume most of a given crop. Indeed, Powell (1994) observed tree squirrels (*Sciurus* spp.) cutting burs of large chinquapins during a bumper seed year. By late fall, the ground beneath the trees was covered with burs.

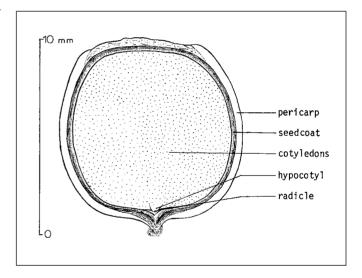
Collection, extraction, and storage. Because of heavy predation by many animals, collectors should handpick the burs in late summer or early fall, after they ripen but before they open (Hubbard 1974). The collected burs should be spread out to dry in the sun or in a warm room. After drying, the nuts can be separated from the burs mechanically. The following number of nuts per weight have been recorded (Hubbard 1974; McMinn 1939):

| | Nuts/kg | Nuts/lb |
|-------------------------------------|-------------|-------------|
| giant chinquapin | 1,826-2,420 | 830-1,100 |
| (C. chrysophylla var. chrysophylla) | | |
| golden chinquapin | 1,540 | 700 |
| (C. chrysophylla var. minor) | | |
| bush chinquapin | _ | 2,640 1,200 |
| (C. sempervirens) | | |

Figure I—Chrysolepsis chrysophila var. chrysophila, giant chinquapin: nut.



Figure 2—*Chrysolepsis*, chinquapin: longitudinal section through a seed.

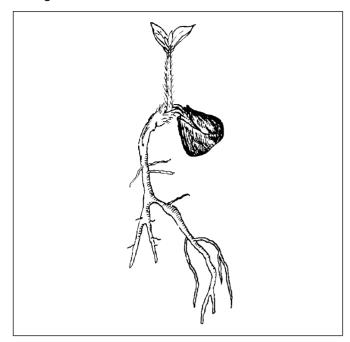


When stored in sealed containers at 6 °C, chinquapin seeds retain their viability well for at least 2 years and probably longer. Viability of 1 sample of giant chinquapin seeds stored in this manner dropped only from 50 to 44% in 5 years (Hubbard 1974).

Pregermination treatments. Mirov and Kraebel (1937) found that no stratification was needed.

Germination. Germination of untreated seeds of giant chinquapin in 3 tests ranged from 14 to 53% (Hubbard 1974)—the poorest of all hardwoods in the Klamath Mountains provenance of southwestern Oregon and northern California (McDonald and others 1983). Mirov and Kraebel (1937) found highest germination values for giant chinquapin to be 50% in 24 days and for bush chinquapin was 30% in 16 days. Germination is hypogeal (figure 3) and best in peat.

Figure 3—*Chrysolepsis*, chinquapin: seedling at 1 month after germination



Nursery practice. Little is known about raising chinquapins in nurseries. In a study at the Rancho Santa Ana Botanic Gardens in California, the 3 native species were raised in pots. Some survived through 1 or more potting stages, but none survived after outplantings (Hubbard 1974). Propagation by layering, grafting, or budding is feasible (Hubbard 1974).

Seedling care. Natural regeneration of giant chinquapin usually is sparse or totally lacking. Powell (1994) noted that not a single seedling was present on ground covered with burs beneath large seed trees. McKee (1990) also inferred that regeneration was lacking in environments of deep litter and dense understory vegetation. Sudworth (1908) noted that regeneration was best if seeds were covered, apparently by eroded soil. Keeler-Wolf (1988) found sexually reproduced seedlings and saplings to average about 19/ha (7/ac) in the Klamath Mountains but only in shaded mesic environments. In the Oregon Cascade Mountains, McKee (1990) noted that chinquapin reproduction occurred in light leaf mulch in partial shade, with plantlets that were 15 to 45 cm tall at ages 4 to 12. For bush chinquapin in the northern Sierra Nevada on 10 study areas over a 10-year period, not 1 seedling was found. Although tiny plants looked like seedlings, a gentle tug showed that they were connected to parent-plant root systems. The number of new sprouts averaged over 39,000/ha (16,000/ac) 6 years after site preparation by bulldozer bared the ground (McDonald and others 1994).

Altogether, this evidence suggests that for both natural and artificial regeneration, best seedling care will be achieved with covered seeds in partially shaded, moist conditions. Seedling growth in this environment, however, is unknown.

References

EDA [Economic Development Administration]. 1968. The Hoopa Valley Reservation hardwood study report. Washington, DC: U.S. Department of Commerce: 154 p.

Griffin JR, Critchfield WG. 1972. The distribution of forest trees in California. Res. Pap. PSW-82. Berkeley, CA: USDA Forest Service, Pacific Southwest Forest and Range Experiment Station: 118 p.

Hickman JC, ed. 1993. The Jepson manual: higher plants of California. Berkeley: University of California Press. 1400 p.

Hjelmqvist H. 1948. Studies on the floral morphology and phylogeny of the Amentiferae. Botanical Notes Supplement 2(1): 1–171.

Hubbard RL. 1974. Castanopsis (D.Don) Spach, chinkapin. In: Schopmeyer CS. tech. coord. Seeds of woody plants in the United States. Agric. Handbk. 450. Washington, DC: USDA Forest Service: 276–277.

Keeler-Wolf T. 1988. The role of *Chrysolepis chrysophylla* (Fagaceae) in the *Pseudotsuga*–hardwood forest of the Klamath Mountains of California. Madrono 35(4): 285–308.

McDonald PM, Abbott CS, Fiddler GO. 1994. Response of young ponderosa pines, shrubs, and ferns to three release treatments. Western Journal of Applied Forestry 9(1): 24–28.

McDonald PM, Minore D, Atzet T. 1983. Southwestern Oregon–northern California hardwoods. In: Burns RM, tech. comp. Silvicultural systems for the major forest types of the United States. Agric. Handbk. 445. Washington, DC: USDA Forest Service: 29–32.

McKee A. 1990. Castanopsis chrysophylla (Dougl.) A. DC, giant chinkapin. In: Burns RM, Honkala BH, tech. coords. Silvics of North America. Vol. 2, Hardwoods. Agric. Handbk. 654. Washington, DC: USDA Forest Service: 234–239.

McMinn HE. 1939. An illustrated manual of California shrubs. Berkeley: University of California Press. 663 p.

Mirov NT, Kraebel CJ. 1937. Collecting and propagating the seeds of California wild plants. Res. Note 18. Berkeley: USDA Forest Service, California Forest and Range Experiment Station. 27 p.

Peattie DC. 1953. A natural history of western trees. Boston: Houghton-Mifflin. 751 p.

Powell C. 1994. Personal communication. Big Bar, CA: USDA Forest Service.

Sudworth GB. 1908. Forest trees of the Pacific slope. Washington, DC: USDA Forest Service: 441 p.

Zobel DB, McKee A, Hawk GM, Dyrness CT. 1976. Relationships of environment to composition, structure, and diversity of forest communities of the central western Cascades of Oregon. Ecological Monographs 46: 135–156.

Asteraceae-Aster family

Chrysothamnus Nutt.

Susan E. Meyer

Dr. Meyer is a research ecologist at the USDA Forest Service's Intermountain Research Station, Shrub Sciences Laboratory, Provo, Utah

Growth habit, occurrence, and use. Members of the rabbitbrush genus—*Chrysothamnus* spp.—are among the best-known of western shrubs (Johnson 1987; McArthur and Welch 1986; McArthur and others 2004, 1979). The genus is endemic to western North America and is made up of 16 species (Anderson 1986; McArthur and Meyer 1987). It has recently been partially subsumed under the new genus *Ericameria*, formerly an infraspecific taxon within the related genus *Haplopappus* (Anderson 1995; USDA NRCS 2001). Because the durability of this nomenclatural change has yet to be demonstrated, the decision here is to follow the traditional nomenclature (table 1).

Rabbitbrush commonly occurs on sites of natural or human disturbances such as washes, drainage-ways, and quarries; they may also occur as subdominants in later seral vegetation. Their conspicuous golden flowers are a familiar sight in autumn along roadsides throughout the West. Three of the species-rubber rabbitbrush, Parry rabbitbrush, and green rabbitbrush—are widespread, polymorphic taxa made up of multiple subspecies, whereas the remainder are taxonomically simpler and more restricted in distribution. Rubber rabbitbrush is made up of 22 subspecies, many of which are ecologically distinctive. Its more ecologically specialized subspecies are restricted to dunes, rock outcrops, shale badlands, alkaline bottomlands, or montane riparian communities. Most of the widely distributed subspecies are also broad in their ecological requirements but tend to be commonest on disturbed ground. Common garden studies have shown that marked ecotypic differentiation occurs within subspecies for such traits as growth form, growth rate, cold and drought hardiness, competitive ability, flowering time, achene weight, and germination patterns (McArthur and others 1979; Meyer 1997; Meyer and others 1989). Such ecotypic variation is to be expected in other widely distributed species as well. It is therefore important to consider ecotype as well as species and subspecies when selecting seed sources for artificial seeding projects.

Species, subspecies, and populations of rabbitbrush also vary widely in their palatability to livestock and wildlife. Certain unpalatable taxa such as threadleaf rubber rabbitbrush tend to increase on abused rangeland, and considerable energy has been invested in control methods (Whisenant 1987). A tendency to resprout after herbicide spraying, chopping, or burning, combined with an ability to reestablish from seeds, can make rabbitbrush difficult to eradicate (Young and Evans 1974).

Basin and mountain whitestem rubber rabbitbrush races are highly palatable as winter forage for deer (Odocoileus spp.), sheep, and cattle, and have been included in seeding mixes for the rehabilitation of big game winter range for over 30 years (Monsen and Stevens 1987). Other species and subspecies also provide winter forage for wildlife and livestock (McArthur and others 2004). Rabbitbrushes are extensively used for mined-land rehabilitation in the West (Romo and Eddleman 1988). Thousands of pounds of wildland-collected seed are bought and sold annually (McArthur and others 2004; Monsen and others 2004, 1987). Rabbitbrushes may be seeded as pioneer species on harsh mine disturbances for erosion control and site amelioration and often invade such sites on their own (Monsen and Meyer 1990). They can act as nurse plants to facilitate establishment of later seral species, as they generally offer little competition to perennial grasses or later seral shrubs (Frischknecht 1963).

Rabbitbrushes have potential uses in landscape plantings, especially with the recent emphasis on xeriscaping. Rubber rabbitbrush has also been examined as a commercial source of natural rubber and other plant secondary metabolites such as resins (Weber and others 1987).

Flowering and fruiting. The perfect yellow disk flowers of rabbitbrushes usually occur in groups of 5 in narrowly cylindrical heads subtended by elongate, often keeled bracts. The heads are numerous and are clustered in often flat-topped terminal or lateral inflorescences that can be

| Taxon & species | Common name(s) | Geographic distribution | Habitat |
|--|--|-------------------------------------|---|
| SECTION CHRYSOTHAMNUS | | | |
| C. linifolius Greene | spearleaf rabbitbrush, | Colorado Plateau N | Deep alkaline soils; lo |
| Ericameria linifolia (Greene) L.C.Anders. | alkali rabbitbrush | to Montana | to mid-elevation |
| C. viscidiflorus (Hook.) Nutt. E. viscidiflora (Hook.) L.C. Anders. | green rabbitbrush | Intermountain | Wide amplitude |
| C. v. ssp. lanceolatus (Nutt.) Hall & Clements E. viscidiflora spp. lanceolata (Nutt.) L.C. Anders. | Douglas rabbitbrush | Intermountain | Montane |
| C. v. ssp. viscidiflorus (Hook.) Nutt. E. viscidiflora (Hook.) L.C. Anders. | low rabbitbrush | Intermountain | Low to mid-elevation |
| SECTION NAUSEOSI* | | | |
| C. nauseosus (Pallas ex Pursh) Britt. E. nauseosa (Pallas ex Pursh) Nesom & Baird | rubber rabbitbrush | W North America | Wide amplitude |
| C. n. ssp. albicaulis (Nutt.) Hall & Clements | mountain whitestem rubber rabbitbrush | Mostly Intermountain Rocky Mtn | Mostly coarse soils; mid-elevation |
| C. n. ssp. hololeucus (Gray) Hall & Clements | basin whitestem rubber rabbitbrush | Mostly Great Basin | Mostly coarse soils; low to mid-elevation |
| C. n. ssp. consimilis (Greene) Hall & Clements E. nauseosa ssp. consilimus (Greene) Nesom & Baird | threadleaf rubber rabbitbrush | Mostly Great Basin | Mostly fine soils; low to mid-elevation |
| C. n. ssp. graveolens (Nutt.) Piper | green rubber rabbitbrush | W Great Plains; Colorado Plateau | Wide amplitude; low to mid-elevation |
| C. n. ssp. salicifolius (Rydb.) Hall & Clements | willowleaf rubber rabbitbrush | N Utah | Montane |
| C. parryi (Gray) Greene E. parryi (Gray) Nesom & Baird | Parry rabbitbrush | Scattered;W US | Mostly montane |
| SECTION PUNCTATI* | | | |
| C. teretifolius (Dur. & Hilg.) Hall E. teretifolia (Dur. & Hilg.) | Mojave rabbitbrush, lepson green rabbitbrush | Mojave Desert | Rocky washes; hot desert |

quite showy. Flowering occurs from late July through October, with higher elevation populations flowering earlier. The fruits ripen in September in the mountains but may not be ripe until December in warm desert populations. There may be considerable variation in flowering and fruiting phenology within populations and even on individual plants (Meyer 1997). Each flower has the potential of producing a single narrowly cylindrical achene that is completely filled by the elongate embryo (figures 1 and 2). The achene is topped with a ring of pappus hairs that aid in dispersal by wind. The pappus may also be involved in orienting and anchoring the achene during seedling establishment (Stevens and others 1986). Fully ripened fruits are easily detached from the plant by wind under dry conditions. Abundant flowering occurs most years, but fill is variable. Sometimes there is considerable damage by noctuid moth larvae during seed development. The damaged fruits remain attached to the plant, creating the appearance of an abundant harvest after all the sound fruits have dispersed.

Seed collection, cleaning, and storage. Dry, calm conditions are best for the harvest of rabbitbrush seeds. Fully ripe fruits are fluffy and easily detachable, and they may be stripped or beaten into shoulder hoppers, bags, or boxes. Seed fill must average 30 to 50% in order to attain purities high enough for commercially profitable harvest. On favorable upland sites, harvestable crops occur in 4 of 5 years (Monsen and Stevens 1987). The purity of the bulkharvested material is usually near 10%. Seeds are often moist at harvest and must be dried before cleaning.

Rabbitbrush seeds are difficult to clean. The elongate achenes are brittle and easily damaged in most mechanical cleaning equipment. Using flail-type cleaners such as barley debearders results in less damage than using hammermills. After initial cleaning, the material can be fanned and screened in a fanning mill to achieve the desired purity. Cleaning removes sticks and large debris, separates the achenes from the inflorescences, detaches the pappus from the achenes, and removes unfilled fruits and other fine debris.

Figure I—*Chrysothamnus*, rabbitbrush: achenes with pappi intact of *C. viscidiflorus*, Douglas rabbitbrush (**left**) and *C. nauseosus*, rubber rabbitbrush (**right**).


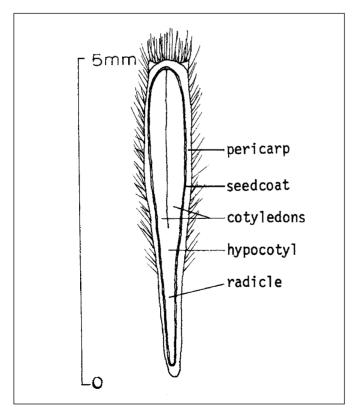


Figure 2—Chrysothamnus viscidiflorus spp. lancedatus, Douglas rabbitbrush: longitudinal section through an achene.



These steps are necessary to raise purities to 20% or higher and to make it possible to use conventional seeders (Monsen and Stevens 1987).

Achene weight varies substantially among species, subspecies, and populations of rabbitbrush (table 2). In rubber rabbitbrush, weight is correlated with habitat; the largest achenes come from plants that are specialized for growing on dune and badland habitats, and the smallest come from populations on temporarily open saline bottoms (Meyer 1997). There is a ninefold difference in achene weight among populations of rubber rabbitbrush, and other species also show achene weight variation (table 2). This makes it important to consider achene number per unit weight explicitly when calculating seeding rates.

Rabbitbrush seeds are not long-lived in warehouse storage. Substantial loss of viability may occur within 3 years, and storage beyond 3 years is not recommended (Monsen and Stevens 1987; Stevens and others 1981). Seeds should be retested immediately before planting so that seeding rates can be based on current values for pure live seed. Rabbitbrush seedlots with initially low vigor and viability values tend to lose their remaining viability more quickly in storage (Meyer and McArthur 1987). Because of late ripening dates, rabbitbrush seeds are usually held for a year (until the following autumn) before planting. Careful attention to moisture content (7 to 8% is probably near optimum) and storage at low temperature may prolong storage life, but data to substantiate this are lacking.

Germination. Germination requirements for rabbitbrush vary both among and within species. Rubber rabbitbrush germination is best understood (Khan and others 1987; McArthur and others 1987; Meyer and McArthur 1987; Meyer and Monsen 1990; Meyer and others 1989; Romo and Eddleman 1988). Seeds are usually nondormant at high incubation temperatures (30 °C) even when recently harvested, but display variable levels of dormancy at the intermediate temperatures characteristic of autumn seedbeds. Seeds of early-ripening high-elevation collections are most likely to be dormant or slow to germinate at autumn temperatures, whereas seeds of late-ripening warmdesert collections germinate completely and rapidly over a wide temperature range. The conditional dormancy of recently dispersed seeds is removed through moist chilling, so that all seeds are nondormant in the field by late winter. Germination rate at near-freezing temperature is even more closely tied to habitat. Collections from montane sites may

| | | Cleaned seeds | * (x 1,000)/seed weight | <u> </u> |
|-----------------------|-----|---------------|-------------------------|----------|
| | | Mean | | ınge |
| Species | /kg | /lb | /kg | /lb |
| Section Chrysothamnus | | | | |
| C. linifolius | 1.8 | 0.8 | _ | _ |
| C. viscidiflorus | 1.8 | 0.8 | 1.5–2.0 | 0.7-0.9 |
| ssp. lanceolatus | 1.8 | 0.8 | 1.1-2.2 | 0.5-1.0 |
| | 1.8 | 0.8 | _ | _ |
| ssp. viscidiflorus | 1.5 | 0.7 | 1.1–2.2 | 0.5-1.0 |
| SECTION NAUSEOSI | | | | |
| C. nauseosus | 1.7 | 0.8 | 1.5-2.0 | 0.7-0.9 |
| ssp. albicaulis | 1.1 | 0.5 | 0.9-1.4 | 0.4-0.6 |
| · | 1.5 | 0.7 | _ | _ |
| ssp. hololeucus | 1.3 | 0.6 | 1.1–1.5 | 0.5-0.7 |
| | 1.5 | 0.7 | _ | _ |
| ssp. consimilis | 1.5 | 0.7 | 0.9–2.4 | 0.4–1.1 |
| | 1.7 | 0.8 | _ | _ |
| ssp. graveolens | 1.3 | 0.6 | 0.9–1.1 | 0.4-0.5 |
| ssp. salicifolius | 0.9 | 0.4 | 0-9-1.1 | 0.4-0.5 |
| C. parryi | 0.9 | 0.4 | _ | _ |
| SECTION PUNCTATI | | | | |
| C. teretifolius | 1.3 | 0.6 | _ | _ |

require more than 100 days to germinate to 50% at 3 °C, whereas warm desert collections may reach 50% germination in as few as 5 days. These germination features act in concert with seasonal patterns of temperature and precipitation in each habitat to ensure complete germination in mid to late winter. Germination is often completed just before the snow melts, with little or no carryover of seed between years. The ecotypic variation in germination phenology results in reduced emergence and survival when seed-source habitat is not matched to planting site habitat (Meyer 1990; Meyer and Monsen 1990).

Preliminary data for Intermountain and Mojave Desert populations of other species of rabbitbrush suggest that they share the same basic habitat-correlated germination patterns. Information on germination response to temperature for 6 collections of green rabbitbrush indicates that it differs from rubber rabbitbrush in having 25 °C rather than 30 °C as an optimum germination temperature and in showing some dormancy even at this optimal temperature (table 3) (Meyer 1997). Habitat-correlated germination responses at autumn

and winter temperatures were similar for the 2 species and also for collections of Parry, spearleaf, and Mojave rabbitbrushes.

Evaluation of the seed quality for rabbitbrush is not without pitfalls. Reasonably repeatable purity values are obtained when only filled achenes are included as pure seed (Meyer and others 1989). Germination tests for rubber rabbitbrush should be carried out at alternating temperatures of 20 to 30 °C or a constant 25 °C for 28 days (Meyer and others 1989). This procedure is the only one listed in the official testing rules for this genus (AOSA 1993). Seedlots from low and middle elevations should complete germination within 14 days, whereas seedlots from high elevations may still show some dormancy even after 28 days, making posttest viability evaluation essential. Tests at 30 °C are not recommended, even though relative germination percentage (that is, percentage of viable seeds germinating) may be higher because there are indications that 30 °C is more stressful to marginally viable seeds.

Tetrazolium viability testing of rabbitbrush seeds is also somewhat problematical. The embryos must be removed from the achene prior to immersion in the stain because of poor penetration of the stain, even with piercing or cutting of the achene wall. The process of removal often damages the embryo, making the staining patterns hard to interpret. We frequently obtained higher viability estimates from germination tests than from tetrazolium evaluation for these species (Meyer 1997).

Nursery and field practice. Rabbitbrush species are easily propagated as container stock (Deitschman and others 1974). Seeds are sown directly into containers that provide depth for root development, sometimes after a short wet chill to ensure uniform emergence (Long 1986). The seedlings grow rapidly and are ready for outplanting in 3 to 4 months, after a hardening period. They may be outplanted in fall or spring, whenever moisture conditions are optimal. Bareroot propagation of rabbitbrush has also been successful. In spite of considerable among-lot and among-plant variation in seedling size, transplants survive quite well. Fall-seeding in nursery beds is recommended. Plants require

less water than most other shrubs and should not be overwatered or fertilized excessively (Monsen 1966).

Rabbitbrushes are among the easiest shrubs to establish from direct seeding, and most plantings on wildland sites use this method. Minimal seedbed preparation is required. Surface planting onto a firm but roughened seedbed in late fall usually results in adequate stands. This planting may be accomplished through aerial seeding; hand-broadcasting; or seeding with a thimble seeder, seed dribbler, browse seeder, or a drill with the drop tubes pulled so that the seed is placed on the disturbed surface behind the disk furrow openers (McArthur and others 2004). Seeds should not be planted too deeply. One millimeter of soil coverage is sufficient. Seeding rates of about 20 to 30 live seeds/m² (2 to 3/ft²) are usually adequate. This is equivalent to about 200 g/ha (ca 3 oz/ac) on a pure live seed basis for a seedlot that averages 1.5 million seeds/kg (680,400/lb). If the seedlot is cleaned to high purity, it may be necessary to dilute it with a carrier such as rice hulls in order to achieve uniform seeding rates. Seedlings emerge in early spring, and young plants grow rapidly, often producing seeds in their second growing season.

Table 3—Chrysothamnus, rabbitbrush: germination percentage (as percentage of total viable seeds) after 28 days at 15 °C or at 25 °C, and days to 50% of total germination during 20 weeks at 3 °C for some common species and subspecies

| | Germination percentage <u>at 15 °C</u> | | Germin | Germination percentage at 25 °C | | Days to 50% germination at 3 °C | | nation | |
|-----------------------|--|--------|--------|---------------------------------|--------|---------------------------------|------|--------|-----|
| Species | Mean | Range | No. | Mean | Range | No. | Mean | Range | No. |
| SECTION CHRYSOTHAMNUS | | | | | | | | | |
| C. linifolius | _ | _ | _ | _ | _ | _ | 21 | _ | ı |
| C. viscidiflorus | | | | | | | | | |
| ssp. lanceolatus | 37 | 29-49 | 3 | 64 | 58–70 | 3 | 60 | 35–82 | 5 |
| ssp. viscidiflorus | 58 | 31–98 | 3 | 68 | 40–96 | 3 | 60 | 35–82 | 5 |
| Section Nauseosi | | | | | | | | | |
| C. nauseosus | | | | | | | | | |
| ssp. albicaulis | 37 | 29-45 | 2 | 85 | 78–92 | 2 | 41 | 9–88 | 2 |
| ssp. hololeucus | 75 | 17–97 | 8 | 91 | 74–96 | 8 | 21 | 7–70 | 12 |
| ssp. consimilis | 70 | 26–96 | 6 | 91 | 80-100 | 6 | 33 | 5-108 | 17 |
| ssp. graveolens | 76 | 28-100 | 7 | 91 | 58-100 | 7 | 33 | 10-105 | 17 |
| ssp. salicifolius | 25 | 9–55 | 6 | 65 | 44-92 | 6 | 89 | 60-100 | 6 |
| C. parryi | _ | _ | _ | _ | _ | _ | 34 | 12–54 | 4 |
| SECTION PUNCTATI | | | | | | | | | |
| C. teretifolius | | _ | | _ | _ | _ | 5 | 5 | - 1 |

Sources: Meyer (1997), Meyer and McArthur (1987), Meyer and others (1989).

References

- Anderson LC. 1986. An overview of the genus Chrysothamnus. In: McArthur ED, Welsh BL, comp. Proceedings, Symposium on the Biology of Artemisia and Chrysothamnus. Gen. Tech. Rep. INT-200. Ogden, UT: USDA Forest Service, Intermountain Forest and Range Experiment Station: 29-45.
- Anderson LC. 1995. The Chrysothamnus-Ericameria connection. Great Basin Naturalist 55: 84-88.
- AOSA [Association of Official Seed Analysts]. 1993. Rules for testing seeds. Journal of Seed Technology 16(3): 1-113.
- Belcher E. 1985. Handbook on seeds of browse-shrubs and forbs. Tech. Pub. R8-TP8. Atlanta: USDA Forest Service, Southern Region. 246 p.
- Deitschman GH, Jorgensen KR, Plummer AP. 1974. Chrysothamnus, rabbitbrush. In: Schopmeyer CS, ed. Seeds of woody plants in the United States. Agric. Handbk. 450. Washington DC: USDA Forest Service: 326-328
- Frischknecht NC. 1963. Contrasting effect of big sagebrush and rabbitbrush on the production of crested wheatgrass. Journal of Range Management 16: 70-74.
- Johnson KL. 1987. The genus Chrysothamnus. In: Proceedings, 4th Utah Shrub Ecology Workshop. Logan: Utah State University. 59 p.
- Khan MA, Sankhla N, Weber DJ, McArthur ED. 1987. Seed germination characteristics of Chrysothamnus nauseosus ssp. viridulus (Astereae, Asteraceae). Great Basin Naturalist 47: 220–226. Long LE. 1986. Container nursery production of *Artemisia* and
- Chrysothamnus species. In: McÁrthur ED, Welch BL, comps. Proceedings, Symposium on the Biology of *Artemisia* and *Chrysothamnus*. Gen. Tech. Rep. INT-200. Ogden, UT: USDA Forest Service, Intermountain Forest and Range Experiment Station: 395-396.
- McArthur ED, Meyer SE. 1987. A review of the taxonomy and distribution of Chrysothamnus. In: Johnson KL, ed. Proceedings, 4th Útah Shrub Ecology Workshop. The genus Chrysothamnus. Logan: Utah State University: 9–18.
- McArthur ED, Stevens R, Shaw NL. 2004. Composite shrubs. In: Monsen SB, Stevens R, eds. Restoring western ranges and wildlands. Ogden, UT: USDA Forest Service, Rocky Mountain Research Station.
- McArthur ED, Welch BL, comps. 1986. Proceedings, Symposium on the Biology of Artemisia and Chrysothamnus. Gen. Tech. Rep. INT-200. Ogden, UT: USDA Forest Service, Intermountain Forest and Range Experiment
- McArthur ED, Meyer SE, Weber DJ. 1987. Germination rate at low temperature: rubber rabbitbrush population differences. Journal of Range Management 40: 530-533.
- McArthur ED, Blauer AC, Plummer AP, Stevens R. 1979. Characteristics and hybridization of important Intermountain shrubs: 3. Sunflower family. Res. Pap. INT-220. Ogden, UT: USDA Forest Service, Intermountain Forest and Range Experiment Station: I-82.
- Meyer SE. 1990. Seed source differences in germination under snowpack in northern Utah. In: Munkshower F, ed. 5th Billings Symposium on Disturbed Land Reclamation. Volume 1. Pub. 9003. Bozeman: Montana State University, Reclamation Research Unit: 184-191.
- Meyer SE. 1997. Écological correlates of achene mass variation in Chrysothamnus nauseosus (Asteraceae). American Journal of Botany 84: 47 Í-477.

- Meyer SE, McArthur ED. 1987. Studies on the seed germination biology of rubber rabbitbrush. In: Johnson KL, ed. The genus Chrysothamnus. Proceedings, 4th Utah Shrub Ecology Workshop. Logan: Utah State University: 19-26.
- Meyer SE. Monsen SB. 1990. Seed-source differences in initial establishment for big sagebrush and rubber rabbitbrush. In: McArthur ED, Romney EM, Smith SD, Tueller PT, comps. Proceedings, Symposium on Cheatgrass Invasion, Shrub Die-off and Other Aspects of Shrub Biology and Management. Gen. Tech. Rep. INT-276. Ogden, UT: USDA Forest Service, Intermountain Research Station: 200-208.
- Meyer SE, McArthur ED, Jorgensen GL. 1989. Variation in germination response to temperature in rubber rabbitbrush (Chrysothamnus nauseosus: Asteraceae) and its ecological implications. American Journal of Botany 76: 981-991.
- Meyer SE, Wilson GR, Stevens R. 1989. Proposed rule for Chrysothamnus nauseosus. Association of Official Seed Analysts Newsletter 63(1): 30–32.
- Monsen SB. 1996. Unpublished data on file. Provo. UT: USDA Forest Service, Rocky Mountain Research Station.
- Monsen SB, Meyer SE. 1990. Seeding equipment effects on establishment of big sagebrush on mine disturbances. In: Munkshower F, ed. Fifth Billings Symposium on Disturbed Land Rehabilitation. Volume 1. Pub. 9003. Bozeman: Montana State University, Reclamation Research Unit: 192-199.
- Monsen SB, Stevens R. 1987. Seed and seeding characteristics of rabbitbrush. In: Johnson KL, ed. The genus Chrysothamnus. Proceedings, 4th Utah Shrub Ecology Workshop. Logan: Utah State University: 41–49 p.
- Romo JT, Eddleman LE. 1988. Germination of green and gray rabbitbrush and their establishment on coal mined land. Journal of Range Management 41: 491-494.
- Stevens R, Jorgensen KR, Davis JN. 1981. Viability of seed from thirty-two shrub and forb species through fifteen years of warehouse storage. Great Basin Naturalist 41: 274-277.
- Stevens R, Jorgensen KR, Davis JN, Monsen SB. 1986. Seed pappus and placement influences on white rubber rabbitbrush establishment. In: McArthur ED, Welch BL, comps. Proceedings, Symposium on the Biology of Artemisia and Chrysothamnus. Gen. Tech. Rep. INT-200. Ogden, UT: USDA Forest Service, Intermountain Forest and Range Experiment Station: 353-357.
- USDA NRCS [USDA National Resources Conservation Service]. 2001. The PLANTS database, version 3.1. Baton Rouge, LA: National Plant Data Center [http://plants.usda.gov].
 Weber DJ, Hegerhorst DR, Davis TD, McArthur ED. 1987. Potential uses of
- rubber rabbitbrush. In: Johnson KL, ed. The genus Chrysothamnus. Proceedings, 4th Utah Shrub Ecology Workshop. Logan: Utah State University: 27–34.
- Whisenant S. 1987. Improving herbicidal control of rubber rabbitbrush. In: Johnson KL, ed. The genus Chrysothamnus. Proceedings, 4th Utah Shrub Ecology Workshop. Logan: Utah State University: 35–40.
- Young JA, Evans RA. 1974. Population dynamics of green rabbitbrush in disturbed big sagebrush communities.

Fabaceae—Pea family

Cladrastis kentukea (Dum.-Cours.) Rudd

yellowwood

David F. Olson, Jr., R. L. Barnes, and Jill R. Barbour

Drs. Olson and Barnes retired from the USDA Forest Service's Southeastern Forest Experiment Station; Ms. Barbour is a germination specialist at the USDA Forest Service's National Tree Laboratory, Dry Branch, Georgia

Synonym. Cladrastis lutea (Michx. f.) K. Koch **Other common names.** Kentucky yellowwood, virgilia, American yellowwood.

Growth habit, occurrence, and use. Yellowwood— Cladrastis kentukea (Dum.-Cours.) Rudd-is a small deciduous tree that attains a height of 12 to 18 m at maturity (Sargent 1965). The native range of yellowwood is restricted; it extends from western North Carolina into eastern and central Tennessee, northern Alabama, Kentucky, southern Illinois, and Indiana; it also occurs in the glades country of southwestern Missouri and in central and northern Arkansas. Locally, it grows on limestone cliffs in rich soils, and its greatest abundance is in Missouri and in the vicinity of Nashville, Tennessee. The wood is hard, close-grained, and bright yellow, turning to light brown on exposure to light; commercially, it is a substitute for walnut in gunstocks and a source of clear yellow dye. Yellowwood is hardy as far north as New England and is often planted for its ornamental value. It was introduced into cultivation in 1812 (Olson and Barnes 1974).

Flowering and fruiting. The fragrant, perfect, white, showy flowers bloom in June, usually in alternate years, and the fruit ripens in August or September of the same year (Bailey 1949; Radford and others 1964; Sargent 1965). The fruit is a legume (pod), 7.5 to 10 cm long (figure 1) (Fernald 1950), that falls and splits open soon after maturing. The seeds are dispersed by birds and rodents. Each legume contains 4 to 6 short, oblong, compressed seeds with thin, dark brown seedcoats and without endosperm (figure 2). Weights of seeds in legumes containing 2 to 4 seeds decreased from the base of the legume to the style (Harris 1917). Good seedcrops are produced generally in alternate years.

Collection of fruits. The legumes may be collected soon after maturity by handpicking them from trees or by shaking or whipping them onto outspread canvas or plastic sheets. Legumes turn brown and split open easily at maturity.

Extraction and storage of seeds. After the legumes are allowed to dry, they can be opened by beating them in sacks or running them through a macerator. The seeds may

be separated from the legume remnants with screens or air separators.

Cleaned seeds average about 24,900 to 32,200/kg (11,300 to 14,600/lb). Average purity and soundness of seeds from commercial sources have been, respectively, 82 and 67% (Olson and Barnes 1974). Seeds of yellowwood are orthodox in storage behavior and may be stored dry in sealed containers at 5 °C (Olson and Barnes 1974). For overwinter storage, seeds may be stratified in sand or a mixture of sand and peat (Olson and Barnes 1974), or they may be dried and sown the following spring (Wyman 1953).

Pregermination treatments. Natural germination of yellowwood is epigeal (figure 3) and takes place in the spring following seedfall. Dormancy is chiefly caused by an impermeable seedcoat and to a lesser degree by conditions in the embryo (Burton 1947). Burton (1947) found that shaking yellowwood seeds for 20 minutes at 400 strokes per minute made 82% of the seed permeable to water. A successful dormancy-breaking treatment is sulfuric acid scarification for 30 to 60 minutes (Heit 1967). Dormancy may be overcome also by stratification in sand or sand and peat for 90 days at 5 °C or by scarification and storage for 30 days (Olson and Barnes 1974).

An early method of overcoming dormancy includes soaking the seeds in water that is nearly at the boiling point (Jenkins 1936). The water should be preheated to 71 to 100 °C at the time the seeds are immersed; the heating element is then removed and the seeds are allowed to soak and cool for 12 to 24 hours in water (Heit 1967).

Germination tests. There are no official test prescriptions for yellowwood. Germination has been tested on pretreated seeds in sand or sand and peat flats in 30 to 42 days at 20 to 30 °C (Olson and Barnes 1974) and on moist filter paper medium for 24 days at 0, 25, and 50 °C (Rivera and others 1937). Acid-treated seeds germinated from 51 to 67% in 11 days; final germination ranged from 56 to 67% (Olson and Barnes 1974). Acid treatment for 0, 30, 60, and 120 minutes produced 5, 41, 92, and 96% germination, respectively (Frett and Dirr 1979).

Figure I—Cladrastis kentukea, yellowwood: legumes




Figure 2—Cladrastis kentukea, yellowwood: longitudinal section (left) and exterior view of a seed (right).

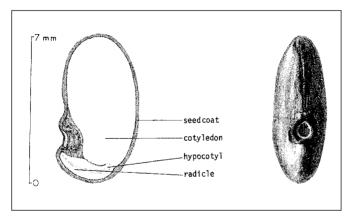
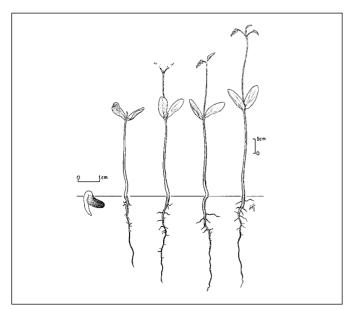


Figure 3—Cladrastis kentukea, yellowwood: seedling development at 1, 6, 10, 16, and 20 days after germination.



Applying hydrostatic pressure to yellowwood seeds increased their permeability in the region of the hilum and greatly increased the speed of germination (Rivera and others 1937). Pressures of 68,950 kN/m² (10,000 lb/in²) applied for 10 minutes at 0 °C, 1 minute at 25 °C, and 1 minute at 50 °C resulted in 100% germination within 24 days (Rivera and others 1937). At 206,850 kN/m² (30,000 lb/in²) of pressure for 1 minute or 5 minutes at 25 °C, 100% of the seeds germinated by the 12th day. However, a 20-minute exposure to a pressure of 68,950 kN/m² (10,000 lb/in²) at 50 °C proved injurious to the seeds, with 15.5% of the seeds appearing soft and dead (Rivera and others 1937).

Nursery practice. Seeds may be sown in autumn or spring. Beds should be well prepared and drilled with rows 20 to 30 cm (8 to 12 in) apart, and the seeds covered with about 6 mm (1 / $_{4}$ in) of firmed soil. Untreated seeds may be sown in autumn and the seedbeds should be mulched and protected with bird or shade screens until after late frosts in spring. Side boards simplify mulching and screening. Stratified seeds or dry-stored seeds that have been treated to break dormancy are used for spring-sowing. If seeds were soaked in hot water at 49 °C for 24 to 36 hours until swollen and then surface-dried and planted in the nursery, they germinated readily in the spring (Dirr and Heuser 1987). Shading of seedlings is unnecessary.

References

Bailey LH. 1949. Manual of cultivated plants most commonly grown in the continental United States and Canada. Rev. ed. New York: Macmillan. 1116 p.

Barton LV. 1947. Special studies on seed coat impermeability. Contributions of the Boyce Thompson Institute 14: 355–362.

Dirr MA, Heuser CW Jr. 1987. The reference manual of woody plant propagation from seed to tissue culture. Athens, GA: Varsity Press. 239 p. Fernald ML. 1950. Gray's manual of botany. 8th ed. New York: American Book Co. 1632 p.

Frett JL, Dirr MA. 1979. Scarification and stratification requirements for seeds of *Cercis canadensis* L. (redbud), *Cladrastis lutea* (Michx. f.) K. Koch (yellowwood), and *Gymnocladus dioicus* (L.) K. Koch. (Kentucky coffeetree). Plant Propagator 25(2): 4–6.

Harris JÁ. 1917. The weight of seeds as related to their number and position. Torreya 17: 180–182.

Heit CE. 1967. Propagation from seed: 6. Hard-seededness—a critical factor. American Nurseryman 125(10): 10–12, 88–96.

Jenkins EM. 1936. Seed practices in nursery. American Nurseryman 63(11): 9–11

Olson DF Jr, Barnes RL. 1974. *Cladrastis lutea*, yellowwood (Michx. f.) K. Koch. In: Schopmeyer CS, tech. coord. Seeds of woody plants in the United States. Agric. Handbk. 450. Washington, DC: USDA Forest Service: 329–330.

Radford AE, Ahles HE, Bell CR. 1964. Guide to the vascular flora of the Carolinas. Chapel Hill: University of North Carolina Book Exchange. Rivera R, Popp HW, Dow RB. 1937. The effect of high hydrostatic pressure upon seed germination. American Journal of Botany 24: 508–513.

Sargent CS. 1965. Manual of the trees of North America. 2nd ed., corrected and reprinted. New York: Dover 934 p.

Wyman D. 1953. Seeds of woody plants. Arnoldia 13: 41-60.

Ranunculaceae—Buttercup family

Clematis L.

clematis

John C. Zasada and Paul O. Rudolf

Dr. Zasada retired from the USDA Forest Service's North Central Forest Research Station; Dr. Rudolf (deceased) retired from the USDA Forest Service's North Central Forest Experiment Station

Growth habit, occurrence, and use. The genus Clematis includes more than 200 species of climbing vines, and erect or ascending perennial herbs (sometimes woody) widely that are distributed through the temperate regions, chiefly in the Northern Hemisphere (Rehder 1940). Clematis is subdivided into 3 sections—Flammula (western and eastern virgin's-bowers), Atragene (western blue clematis and C. occidentalis (C.L. Hitchc.) Pringle), and Viorna (traveler's-joy). The taxonomy and distribution of section Atragene are described by Pringle (1971). Many horticultural varieties are grown for ornamental purposes (Dirr 1990; Lloyd 1977; Markham 1935). The 8 species included here (table 1) are also useful for erosion control, ground cover, and wildlife food (Bailey 1939; Dirr 1990; Fernald 1950; Rehder 1940; Van Dersal 1938).

Species occupy different site types within their range. In Wisconsin, for example, eastern virgin's-bower was found in 13 community types but was most abundant in the wet alder thicket community. Rock clematis is present in 2 communities and most abundant in northern dry mesic forests (Curtis 1959). Western species seem to be more common on drier well-drained sites than species native east of the Mississippi (table 1).

Geographic races. Two varieties of western virgin's-bower—*C. ligusticifolia* var. *californica* Wats. and var. *brevifolia* Nutt.—are separated geographically within the species' range (Vines 1960). These and a variety of eastern virgin's-bower—*C. virginiana* var. *missouriensis* (Rydb.) Palmer & Steyrm.—may be geographic races. Wild plants intermediate between Drummond clematis and western virgin's-bower may be of hybrid origin (Vines 1960). Several hybrids of Italian clematis are known (Rehder 1940).

Flowering and fruiting. There are both monoecious and dioecious species. Eastern virgin's-bower and western virgin's-bower (section Flammula) are dioecious, but their female flowers have non-functional stamens. Species in the sections Atragene and Viorna are monoecious (Fernald 1950). Flower size differs significantly among species, for example, eastern virgin's-bower flowers occur in clusters (panicles) containing several flowers, and their sepals are about 0.5 cm in diameter, whereas rock clematis flowers are borne singly, and their sepals are about 4 cm. Fruits are borne in heads of 1-seeded achenes with persistent feathery styles. Achenes (figures 1 and 2) are produced annually (Rudolf 1974) and are dispersed by wind in late summer or fall. Some species have been shown to produce viable seeds the first year after sowing (neoteny) (Beskaravainya 1977).

| Scientific name & synonym(s) | Common name(s) | Occurrence |
|---|---|--|
| C. columbiana (Nutt.) Torr. & Gray | rock clematis, mountain clematis, | Quebec to Manitoba, S to New England, |
| C. verticillaris var. columbiana (Nutt.) Gray | purple clematis | West Virginia, Ohio, Wisconsin, & |
| C. drummondii Torr. & Gray | Drummond clematis, Texas | NW Iowa Central & E Texas, Arizona & in |
| | virgin's-bower, graybeard | Mexico on dry, well-drained soils |
| C. flammula L. | plume clematis | Mediterranean region to Iran |
| C. pallasii J. F. Gmel. | • | - |
| C. ligusticifolia Nutt. | western virgin's-bower, | British Columbia & North Dakota S |
| C. brevifolia Howell | western clematis, traveler's-joy | to New Mexico & California |
| C. pauciflora Nutt. | rope-vine | California on dry, well-drained sites |
| C. virginiana L. | eastern virgin's-bower, | Maine to Georgia to Louisiana to |
| C. catesbyana Pursh | Virginia virgin's-bower, eastern clematis | Kansas in low woods & along streambanks |
| C. vitalba L. | traveler's-joy, old-man's-beard | S Europe, N Africa, & the Caucasus Mtns. |
| C. viticella L. | Italian clematis, vine-bower | S Europe & W Asia |

Dates of flowering and fruiting are listed in table 2. Effects of day length and temperature on flowering and flowerbud development were reported by Goi and others (1975). Other characteristics of 8 common species are presented in table 3.

Collection of fruits and extraction and storage of seeds. Fruits are brown when ripe and may be gathered from the plants by hand, dried, and shaken to remove the seeds from the heads. Other characteristics of ripeness are when the styles have become feathery (figure 1) and the achene appears shrunken and separates easily from the head (Stribling 1986). Large quantities of fruits may be collected by means of a vacuum seed harvester, run dry through a hammermill to break up the heads, and fanned to remove debris (Plummer and others 1968).

Numbers of cleaned seeds per unit weight are listed for 7 species in table 4. Limited data for eastern virgin's-bower, traveler's-joy, and Italian clematis indicate that, in seeds not freed from the styles, purity runs from 90 to 95% and soundness about 85% (Rafn and Son 1928; Rudolf 1974). For hammermilled seeds of western virgin's-bower, a purity of 20% is acceptable in Utah (Plummer and others 1968) because separation of the broken styles from the seed is difficult and expensive. Viability of dry seeds of this species has been maintained for 2 years without refrigeration (Plummer and others 1968).

Germination. Clematis seeds have dormant or immature embryos (Dirr 1990; Dirr and Heuser 1987). Some species and hybrids may germinate over a period of from months to years (Lloyd 1977). Dirr (1990) and Dirr and Heuser (1987) also indicate that requirements for germination vary among the taxa.

Prechilling at 1 to 5 °C in moist sand, peat, or a mixture of the two for 60 to 180 days has been used to promote germination in some species (Dirr and Heuser 1987; Fordham 1960; Hartmann and others 1990; Heit 1968). Field-sowing responses of traveler's-joy and Italian clematis (Blair 1959) indicate that warm plus cold stratification may be needed. The presence of an immature embryo in Italian clematis suggests that the warm stratification allows the embryo to mature, which allows germination to occur (Clark and others 1989). Germination of seeds of *Clematis microphylla* F. Muell. ex Benth. was improved by removing the pericarp or by exposing them to a cycle of wetting and drying (Lush and others 1984). Germination of seeds of traveler's-joy collected and sown in November was lower and germination rate lower than that of seeds collected and sown in February (Czekalski 1987).

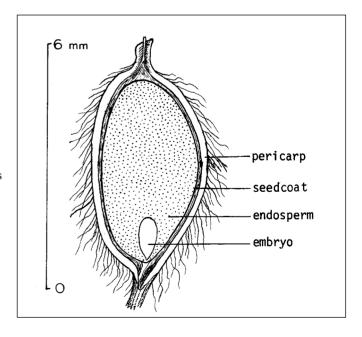
Germination tests can be run on pretreated seed in sand flats or germinators for 40 to 60 days at 20 °C (night) to 30 °C (day) (Rudolf 1974). Test results available for 4 species are shown in table 5.

Nursery practice. Only a few species are propagated from seeds because of unacceptable variation in form and

Figure I—Clematis virginiana, eastern virgin's-bower: I achene with complete style (upper left) and 2 achenes with styles removed (lower right).



Figure 2—Clematis virginiana, eastern virgin's-bower: longitudinal section through an achene.



flowering that detracts from their value as ornamentals (Evison 1977; Lloyd 1977). The most appropriate sowing schedule is based on species and winter conditions and will vary with geographic location. General recommendations

| Table 2—Clematis, | , clematis: phenology of flowe | ring and fruiting | | |
|-------------------|--------------------------------|-------------------|----------------|--|
| Species | Location | Flowering | Fruit ripening | |
| C. columbiana | _ | May–June | July-Aug | |
| C. drummondii | SW US | Mar-Sept | Aug-Oct | |
| C. flammula | _ | Aug-Oct | Aug-Oct | |
| C. ligusticifolia | California | Mar-Apr | May-Aug | |
| , | Texas | Mar–Sept | Aug-Nov | |
| | Colorado & Utah | May-Aug | Oct–Dec | |
| C. pauciflora | California | Mar–Apr | May–July | |
| C. virginiana | _ | July–Sept | July-Sept | |
| · · | Minnesota | June–July | Aug-Sept | |
| C. vitalba | NE US | July-Sept | July-Sept | |
| | France | June-July | Sept-Oct | |
| C. viticella | NE US | June-Aug | June-Aug | |

Sources: Fernald (1950), Loiseau (1945), McMinn (1951), Mirov and Kraebel (1939), Radford and others (1964), Rehder (1940), Rosendahl (1955), Rydberg (1922), Van Dersal (1938), Vines (1960).

| Species | Length at maturity (m) | Year first cultivated | Flower color |
|-------------------|------------------------|-----------------------|--------------|
| C. columbiana | 2.8 | 1797 | Purple |
| C. drummondii | _ | _ | White |
| C. flammula | 3.1 –4 .6 | 1509 | White |
| C. ligusticifolia | 0.9–12.3 | 1880 | White |
| C. þauciflora | _ | Before 1935 | White |
| C. virginiana | 3.7–6.2 | 1726 | Creamy white |
| C. vitalba | 10.2 | Long cultivated | White |
| C. viticella | 4.6 | 1597 | Purplish |

Sources: Fernald (1950), McMinn (1951), Rehder (1940), Rosendahl (1955), Vines (1960).

| | | Cleaned seeds/weight | | | |
|-------------------|----------------------|----------------------|------------------|----------|----------|
| | Place | Range | | Ave | rage |
| Species | collected | /kg | /lb | /kg | /lb |
| C. columbiana | Minnesota | _ | _ | 141,440 | 64,000 |
| C. flammula | Europe | _ | _ | 55,250 | 25,000 |
| C. ligusticifolia | California | _ | _ | 205,530 | 93,000 |
| , | Utah | 663,000-724,880* | 300,000-328,000* | 696,150* | 315,000* |
| C. pauciflora | California | _ | _ | 187,850 | 85,000 |
| C. virginiana | Baraga Co., Michigan | 402,220-446,420 | 182,000-202,000 | 424,320 | 192,000 |
| C. vitalba | Europe | _ | _ | 707,200† | 320,000 |
| C. viticella | Europe | 48,620-103-870 | 22,000-47,000 | 59,670 | 27,000 |

Sources: Mirov and Kraebel (1939), Rafn & Son (1928), Rudolf (1974).

are to sow untreated seeds in the fall soon after collection or to sow in the spring using seeds stratified over winter (Bailey 1939). Untreated fall-sown seeds of traveler's-joy and Italian clematis have germinated the following fall (Blair 1959). Stribling (1986) recommends the following schedule for propagating Armand clematis—*C. armandii* Franch—in central California: store seeds collected in late May in a refrigerator until September; soak in cold water for

^{*} Styles removed.

[†] Styles presumably removed.

Table 5—*Clematis*, clematis: germination test results for stratified seeds

| Species | Test duration (days) | Germination capacity (%) | #Tests |
|-------------------|-------------------------|--------------------------|--------|
| C. drummondii | 40 | 76 | 1 |
| C. ligusticifolia | 200 | 11–84 | 8 |
| C. pauciflora | _ | 36 | I |
| C. virginiana | 60 | 32 | I |

Sources: Mirov and Kraebel (1939), Plummer and others (1968), Rudolf (1974),

24 hours and treat with a fungicide; stratify for up to 180 days at 1 to 5 °C in sealed plastic trays; and sow in March or April.

Vegetative propagation is a common practice and used exclusively to propagate most of the popular species and varieties. Procedures for vegetative propagation from cuttings, grafting, and division are discussed by Dirr and Heuser (1987), Evison (1977), Lloyd (1977), and Markham (1935).

References

- Bailey LH. 1939. The standard cyclopedia of horticulture. New York: Macmillan. 3639 p
- Beskaravainya MA. 1977. Neoteny in some clematis species [abstract]. Byulleten Gosudarstvennogo Nikitskogo Botanicheskogo Šada 32:
- Blair FM. 1959. Raising from seed large-flowered clematis. Garden Journal 9(1): 11, 14–15, 29.
- Clark WS, Beattie DJ, Arteca RN. 1989. A growth inhibitor in Clematis viticella L. seeds. Journal of Plant Physiology 134: 492-495.
- Curtis JT. 1959. The vegetation of Wisconsin. Madison: University of Wisconsin Press, 657 pp.
- Czekalski M. 1987. Seed germination capacity and seedling morphology in Clematis vitalba [abstract]. Prace Komisji Naukowe Rolniczych i Komisji Naukowe Lesnych [published 1991] 63:15-20.
- Dirr MA. 1990. Manual of woody landscape plants: their identification, ornamental characteristics, culture, propagation, and uses. Champaign, IL: Stipes Publishing. 1007 p.
- Dirr MA, Heuser CW Jr. 1987. The reference manual of woody plant propagation: from seed to tissue culture. Athens, GA: Varsity Press. 239 p.
- Evison RJ. 1977. Propagation of clematis. Proceedings of the International Plant Propagator's Society 27: 436-440.
- Fernald ML. 1950. Gray's manual of botany. New York: American Book Co. 1632 p.
- Fordham A. 1960. Propagation of woody plants by seed. Arnoldia 20: 33_40
- Goi M, Senda Y, Ihara Y. 1975. Studies on flowering behavior in clematis: 1. The flowering behavior of Clematis jackii cv Comtesse de Bouchaud
- [abstract]. Kagawa Daigaku Nogakuba Gakujutsu Hokoku 26: 94–100. Hartmann HT, Kester DE, Davies FT Jr. 1990. Plant propagation: principles and practice. 5th ed. Edgewood Cliffs, NJ: Prentice Hall. 647 p.
- Heit CE. 1968. Thirty-five years' testing of tree and shrub seed. Journal of Forestry 66(8): 632-634.
- Lloyd C. 1977.
- Lloyd C. 1977. Člematis. London: Collins. 208 p. Loiseau J. 1945. Les arbres et la forêt. Paris. 204 p.
- Lush WM, Kaye PE, Grooves RH. 1984. Germination of Clematis microphylla seeds following weathering and other treatments. Australian Journal of Botany 32(2): 121-129.
- Markham É. 1935. Clematis. New York: Charles Scribner. 116 p.

- Matlack GR. 1987. Diaspore size, shape, and fall behavior in wind-dispersed plant species. American Journal of Botany 74(8): 1175-1160.
- McMinn HE. 1951. An illustrated manual of California shrubs. Berkeley: University of California Press. 663 p.
- Mirov NT, Kraebel CJ. 1939. Collecting and handling seeds of wild plants. For Pub. 5. Washington, DC: USDA Civilian Conservation Corps. 42 p.
- Plummer AP, Christensen DR, Monsen SB. 1968. Restoring big-game range in Utah. Pub. 68-3. Salt Lake City: Utah Division of Fish and Game. 182 p.
- Pringle JS. 1971. Taxonomy and distribution of Clematis, sect. Atragene (Rannunculaceae), in North America. Brittonia 23: 361–393.
- Radford AE, Ahles HE, Bell CR. 1964. Guide to the vascular flora of the Carolinas. Chapel Hill: University of North Carolina Book Exchange.
- Rafn J, & Son. [circa 1928]. Skovfrökontoret's Fröanalyser Gennem 40 Aar, 1887–1927. Copenhagen: Udfört paa Statsfrökontrollen i Köbenhavn. 5 p.
- Rehder A. 1940. Manual of cultivated trees and shrubs hardy in North America. New York: Macmillan. 996 p.
- Rosendahl CO. 1955. Trees and shrubs of the upper Midwest. Minneapolis: University of Minnesota Press. 411 p.
- Rudolf PO. 1974. Clematis L., clematis. İn: Schopmeyer CS, tech. Coord. Seeds of woody plants in the United States. Agric. Handbk. 450. Washington, DC: USDA Forest Service: 331–334.
- Rydberg PA. 1922. Flora of the Rocky Mountains and adjacent plains, Colorado, Utah, Wyoming, Montana, Saskatchewan, Alberta, and neighboring parts of Nebraska, South Dakota, and British Columbia. New York: New York Botanical Garden. 1143 p.
- Stribling IL. 1986. Clematis armandii propagation by seed. Plant Propagation 32(2): 10-11.
- Swingle CF. 1939. Seed propagation of trees, shrubs, and forbs for conservation planting. SCS-TP-27. Washington, DC: USDA Soil Conservation Service, 198 p.
- Van Dersal WR. 1938. Native woody plants of the United States: their erosion-control and wildlife values. Misc. Publ. 303. Washington, DC: USDA.
- Vines RA. 1960. Trees, shrubs, and woody vines of the Southwest. Austin: University of Texas Press. I 104 p.

Clethraceae—White alder family

Clethra L.

sweet pepperbush, summersweet

Jason J. Griffin and Frank A. Blazich

Dr. Griffin is assistant professor at Kansas State University's Department of Horticulture, Forestry, and Recreation Resources, Manhattan, Kansas; Dr. Blazich is alumni: distinquished graduate professor of plant propagation and tissue culture at North Carolina State University's Department of Horticultural Science, Raleigh, North Carolina

Growth habit, occurrence, and uses. The genus *Clethra* L. comprises about 30 species native to eastern Asia, eastern North America, and Madeira (Huxley 1992; LHBH 1976). Of those, cinnamon-bark clethra and sweet pepperbush are native to eastern North America, occurring from southern Maine to Florida and west to Texas (LHBH 1976). Some taxonomists consider woolly summersweet to be a separate species in this same range, but others consider it to be a variety of sweet pepperbush (Huxley 1992; Kartesz 1994; Radford and others 1968). Japanese clethra, a native of Japan, is commonly cultivated in North America (Koller 1974). Specific geographic regions of occurrence differ among these species (table 1).

North American species of *Clethra* are deciduous shrubs or small trees with heights ranging from 3 to 10 m in their natural settings (Krüssmann 1984). Species generally grow as rounded, multi-stemmed plants that can be shaped easily into attractive small trees (Bir 1992b).

Valued for fragrant, late summer blooms and exfoliating, cinnamon-colored bark, cinnamon-bark clethra can be useful in the landscape as a specimen plant (Bir 1992b; Koller 1974) or as a hedge (Huxley 1992). Plants also fit nicely into shrub borders and are effective particularly along the edge of water (Dirr 1994). Adaptability to unfavorable environments make summersweets ideal selections for adverse planting sites. The species discussed herein perform well in both full sun and dense shade, while tolerating soil conditions ranging from drought-prone (once established) to saturated (Bir 1992b). Sweet pepperbush also has been cultivated successfully in coastal regions where it tolerates salt mist (but not salt spray), which frequently damages other plants (Bir 1993).

Geographic races and hybrids. Naturally occurring summersweets are quite variable. Although the exfoliating bark of cinnamon-bark clethra is typically cinnamon-red in color, variations of pink, chartreuse, gold, and mahogany

| Scientific name & synonym(s) | Common name (s) | Occurrence |
|---|--|--|
| C. acuminata Michx. | cinnamon-bark clethra, mountain sweetpepperbush | Cliffs & mountain woods of SE Appalachian Plateau & inner Piedmont |
| C. alnifolia L. C. alnifolia var. paniculata (Ait.) Rehd. C. paniculata Ait. C. tomentosa Lam. C. alnifolia var. pubescens Ait. C. alnifolia var. tomentosa (Lam.) Michx. | sweet pepperbush, summersweet, coastal sweetpepperbush | North American coastal plain, Maine to Texas, with extensions into the Carolina Piedmont; acid swamps & low moist woods |
| C. barbinervis Sieb. & Zucc. C. canescens Forbes & Hemsl. C. kawadana Yanagita C. barbinervis var. kawadana (Yanagita) Hara C. repens Nakai | Japanese clethra, Asiatic sweet pepperbush | Hills & mountains of Japan & Korea |
| C. tomentosa Lam. C. alnifolia var. pubescens Ait. C. alnifolia var. tomentosa (Lam.) Michx. | woolly summersweet | Swamps & coastal plain of North Carolina to N Florida & Alabama |

have been observed (Bir 1992b). The majority of named selections have originated from sweet pepperbush. Inflorescences of this species normally form erect racemes (LHBH 1976). However, inflorescences occur occasionally as branched panicles (Everett 1981), in which case the plants are often classified as C. alnifolia var. paniculata (Ait.) Rehd. or C. paniculata Ait. (Everett 1981; Huxley 1992; LHBH 1976). Dirr (1994) cited many cultivars in detail. Some of the more outstanding selections include C. alnifolia 'Compacta', a compact, 1.0- to 1.2-m-tall selection with lustrous, dark green foliage; 'Creel's Calico', the only variegated selection; 'Fern Valley Late Sweet', a late-flowering, almost columnar selection; and 'Hummingbird', unquestionably the most popular selection, which grows to a height of 0.8 to 1.0 m, with lustrous, dark green foliage that is covered by fragrant white flowers in mid to late summer. Of the pink-flowering forms, 'Pink Spires' and 'Rosea' are most common (Dirr 1994). These cultivars frequently are indistinguishable and may in fact be the same clone. 'Ruby Spice' occurred as a bud sport on 'Rosea' and is distinguished by deeper pink flowers that do not fade in late season. Another pink selection, 'Fern Valley Pink', produces inflorescences that can reach lengths of 20 to 25 cm for a spectacular floral display.

Flowering and fruiting. Fragrant white flowers, about 1 cm in diameter, are borne on upright or horizontally held terminal racemes or panicles, to 15 cm long (Huxley 1992), arising from the axils of leaves (Everett 1981). Flowering begins in July (with the exception of woolly summersweet, which flowers in August) and lasts to September (Krüssmann 1984), making summersweets excellent selections for late summer color. Pollination of perfect flowers most likely occurs by bees, which can be a nuisance if plants are located near walks or sitting areas (Bir 1992b; Dirr 1994; Koller 1974). Fruits are subglobose, 3-valved capsules, ranging from 2.5 to 5.0 mm in length with a persisting style and calvx (figure 1) (Huxley 1992). Upon maturation, capsules split to release many seeds. Seeds are quite small and irregularly angled, and dispersal is presumably by wind (figures 2 and 3) (Sleumer 1967). Sweet pepperbush in New Jersey averaged 6 to 17 seeds per capsule from 3 collection sites, with total seed production per plant ranging from 1,348 to 7,920 (Jordan and Hartman 1995).

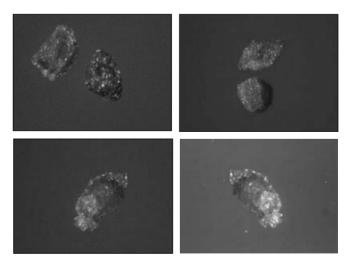
Collection of fruits, seed extraction, cleaning, and storage. It appears that seeds do not mature until long after leaf abscission, November in North Carolina (Bir 1992a). Thus, collecting and sowing seeds before maturation may result in poor or no germination. Once seeds have matured, capsules can be collected before they open and

Figure I—*Clethra*, sweet pepperbush: fruits (capsules) of *C. acuminata*, cinnamon-bark clethra (**top**); *C. alnifolia*, sweet pepperbush (**bottom**).





Figure 2—Clethra, sweet pepperbush: seeds of C. acuminata, cinnamon-bark clethra (**top left**); C. alnifolia, sweet pepperbush (**top right**); C. barbinervis, Japanese clethra (**bottom left**); and C. tomentosa, woolly summersweet (**bottom right**).

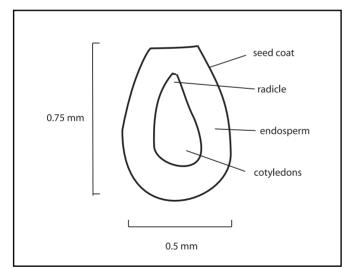


allowed to dry until they split. Seeds can then be shaken from the capsules and cleaned (Dirr 1994; Dirr and Heuser 1987). There are no reports of long-term storage, but seeds can be stored successfully for short periods at low temperatures (5 °C) and moisture contents (Bir 1992a; Dirr and Heuser 1987). The seeds are therefore apparently orthodox in storage behavior.

Pregermination treatments and germination testing. Jordan and Hartman (1995) reported up to 58% germination with New Jersey sources of sweet pepperbush after 5 months of stratification at 0 to 2 °C in the dark. Their germination regime was 16 hours of light at 30 °C and 8 hours in the dark at 15 °C. Other reports, however, suggest that no pretreatments are required and that germination occurs readily if seeds are sown immediately following collection (Bir 1992a; Dirr and Heuser 1987).

For successful germination seeds should be treated similar to those of azalea (Rhododendron L.) (Bir 1992a&b; Dirr and Heuser 1987). In general, when mature seeds are sown on the surface of a germinating medium and placed under mist at 24 °C, germination occurs within 2 weeks and is complete within 1 month (Bir 1992b).

Figure 3—*Clethra alnifolia*, sweet pepperbush: section of a seed.



Nursery practice. When seedlings are grown in a typical azalea growing medium of 3 parts pine bark to 1 part peat (vol/vol)—amended with 4.2 kg/m³ (7.0 lb/yd³) dolomitic limestone and fertilized following recommendations for azaleas—seedlings grow well, filling a 3.8-liter (1-gal) pot by the end of a growing season (Bir 1992b). Although naturally occurring as an understory species, seedlings of cinnamon-bark clethra show no symptoms of stress when grown in full sun and are visually no different than seedlings maintained under 50% shade (Bir 1992b). The species is well adapted to dry soils once established. However, if seedlings are exposed to drought conditions before a sufficient root system has developed, high mortality can be expected (Bir 1992b).

Asexual propagation of species of summer-sweet is very easy and is widely used for propagation of particular cultivars. Species listed in table 1 are propagated readily by stem cuttings taken during the summer, as well as by root cuttings taken during December and January (Dirr and Heuser 1987).

References

Bir RE. 1992a. Growing and propagating showy native woody plants. Chapel Hill: University of North Carolina Press. 192 p.

Bir RE. 1992b. Native spice. American Nurseryman 175(3): 51-52, 54-59. Bir RF, 1993. Clethra. Fine Gardening 43(30): 52-54.

Dirr MA. 1994. Confessions of a Clethra-phile. Nursery Manager 10(11): 14-21.

Dirr MA, Heuser CW Jr. 1987. The reference manual of woody plant propagation: from seed to tissue culture. Athens, GA: Varsity Press. 239 p.

Everett TH, ed. 1981. The New York Botanical Garden illustrated encyclopedia of horticulture. Volume 3. New York: Garland Publishing: 705-1058.

Huxley A, ed. 1992. The new Royal Horticultural Society dictionary of gardening Volume 1. New York: Stockton Press. 815 p.

Jordan RA, Hartman JM. 1995. Safe sites and the regeneration of Clethra alnifolia L. (Clethraceae) in wetland forests of central New Jersey. American Midland Naturalist 133: 112-123.

Kartesz JT. 1994. A synonymized checklist of the vascular flora of the United States, Canada, and Greenland. 2nd ed. Volume 1. Portland, OR: Timber Press. 622 p.

Koller G. 1974. Shrub profiles: Clethra barbinervis. Morris Arboretum Bulletin 25(1): 23.

Krüssmann G. 1984. Manual of cultivated broad-leaved trees & shrubs. Volume 1. Portland, OR: Timber Press. 624 p.

LHBH [Liberty Hyde Bailey Hortorium]. 1976. Hortus third: a concise dictionary of plants cultivated in the United States and Canada. 3rd ed. New York: Macmillan Publishing Co. 1290 p.

Ohwi J. 1984. Flora of Japan. Washington, DC: Smithsonian Institution.

1067 p. Radford AE, Ahles HE, Bell CR. 1968. Manual of the vascular flora of the Carolinas. Chapel Hill: University of North Carolina Press. 1183 p.

Sleumer H. 1967. Monographia Clethracearum. Botanische Jahrbücher für Systematik, Pflanzengeschichte und Pflanzengeographie 87(1): 36–116. Small JK. 1933. Manual of the southeastern flora. Chapel Hill: University of North Carolina Press. 1554 p

Rosaceae—Rose family

Coleogyne ramosissima Torr.

blackbrush

Burton K. Pendleton

Dr. Pendleton is a research plant ecologist at the USDA Forest Service's Rocky Mountain Research Station, Forestry Sciences Laboratory, Albuquerque, New Mexico

Blackbrush-Growth habit, occurrence, and use. Coleogyne ramosissima Torr.—grows in the transition zone between warm and cold deserts of southern California, southern Nevada, southern Utah, northern Arizona, and southwestern Colorado. It is found at elevations of 760 to 1,980 m. Ranging from 0.3 to 1.2 m in height, blackbrush forms almost monotypic stands in the lower Mojave-Great Basin ecotone, bounded by creosote bush (Larrea tridentata (Sesse & Moc.) ex DC. Coville.) communities at low elevations and by juniper-big sagebrush (Artemesia tridentata Nutt.) communities at higher elevations. In the eastern part of its range, blackbrush is bordered by Sonoran communities on the south and by big sagebrush, juniper, and mixed shrub communities of the Colorado Plateau in the north. Distribution of blackbrush is limited by soil depth, temperature extremes, and moisture availability.

Blackbrush occurs as a landscape dominant over much of its range and forms a major vegetational component of national and state parks in Utah, Nevada, and California. Blackbrush provides significant year-round forage for desert bighorn sheep (*Ovis canadensis*) and is eaten by mule deer (*Odocoileus hemionus*) in winter. Foliage may be grazed by domestic goats and sheep in spring, but receives minimal use by cattle. Blackbrush provides habitat to many small mammals, and its seeds are eaten by both rodents and birds.

Blackbrush, although a monotypic genus, occurs over a wide geographic and elevational range. Differences in plant size and germination characteristics suggest ecotypic variability. Use of locally adapted seed collection sites should improve chances for successful propagation and establishment.

Flowering and fruiting. Flowers are perfect, apetalous, with yellow sepals 4.5 to 6.5 mm in length; however, rare individuals with 1 to 4 yellow petals can be found in most populations (Welsh and others 1987). Flowering occurs from late March through early May, each population flowering for 2 to 3 weeks (Bowns and West 1976), with

individual plants lasting some 7 to 10 days. Flowering is induced by fall and winter rains, and the timing and degree of flowering varies significantly from year to year (Beatley 1974). Ripe achenes are reddish brown in color (figure 1). The fruit is an ovate glabrous achene, somewhat curved in shape, and 4 to 8 mm long (figure 2). Blackbrush is windpollinated (Pendleton and Pendleton 1998).

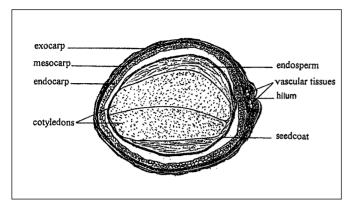
Blackbrush is mast-fruiting: the size of the seedcrop is related to plant resource reserves. The mast crop comprises almost all of the seed production at low-elevation sites, whereas some seeds are produced in the more mesic higher-elevation sites in all but the driest intermast years. Periods between mast seedcrops often exceed 5 years. Late frosts can reduce or eliminate flowering and fruit production.

Seed collection, cleaning, and storage. The ripe seeds readily separate from the floral cup. Natural seed-fall is correlated with rain showers, which dislodge the achenes from the floral cup. The fruit ripens between late May and the third week of July, depending upon elevation and year-to-year variation. Harvesting is accomplished by beating the branches with a stick or board. Fruits can be collected onto a tarp spread under the shrub or into a basket or hopper (Nord

Figure I—Coleogyne ramosissima, blackbrush: fruits with and without pubescence.



Figure 2—*Coleogyne ramosissima*, blackbrush: longitudinal section of achene with seed (drawing courtesy of Dr. Emerencia Hurd, retired, USDA Forest Service, Boise, ID).



1962). Seed collections contain a significant amount of debris and cleaning is required. Seeds can be cleaned in a fanning mill or with a gravity separator (Monsen 2004). A portion of the achenes are retained within the floral cup. These can be removed with a barley de-bearder or through use of a rubbing board.

Viability of cleaned seeds is generally high, and the incidence of insect damage is extremely low. Twenty-four collections from Utah and Nevada populations ranged in viability from 74 to 98%. Nineteen collections had viability percentages greater than 85%. The number of cleaned seeds per weight averages 60,000/kg (27,000/lb), with a range of 47,500 to 68,000/kg (21,500 to 31,000/lb).

Seeds of blackbrush are long-lived and orthodox in storage behavior; they can be stored in a cool dry location for long periods without loss of viability (table 1). Germination tests on seeds collected in Washington County, Utah, showed no loss in viability after 10 and 15 years. Plants were produced from this seedlot 12 years after collection.

However, the vigor of older seeds (10+ years) in field plantings has not been determined.

Germination. Fresh blackbrush seedlots are 68 to 95% dormant and remain dormant in laboratory storage for the first year after collection (table 1). Seed dormancy increases with increasing elevation of the seed source. Five-year-old seeds are essentially nondormant and will readily germinate at cool temperatures (–15 °C) (Pendleton and others 1995). Stratification of fresh seeds for 4 to 6 weeks at 1 °C will produce rapid maximum germination of all collections when seeds are removed from chill and placed at temperatures between 5 and 25 °C. Under field conditions, seeds are nondormant by October, and germination can occur at this time given proper moisture conditions and cool soil temperatures. Field germination typically occurs during the winter and early spring (figure 3) (Meyer and Pendleton 2002).

Nursery and field practice. Container stock can readily be produced from seeds. However, both stratified and unstratified seeds will germinate and emerge over a long period of time (up to 1 year). The most efficient method to synchronize germination and produce uniform-aged plants is to plant germinated seeds. Fresh seeds should be stratified between moist blotter paper for 6 weeks at 1 °C. When seedlots are removed from 1 °C and kept at room temperature, more than 75% will germinate in 24 to 48 hours. Seed collections 3 years old or older, stratified for 3 to 4 weeks, produce similar results. Germinated seeds, with radicals 2 to 10 mm (0.1 to 0.4 in) long, should be planted about 2 cm (0.8 in) deep in a well-draining soil mix. However, using a soil medium that retains moisture often leads to problems with damping-off diseases. Under experimental greenhouse conditions, blackbrush responds positively to inoculation with arbuscular mycorrhizal fungi (Pendleton and Warren

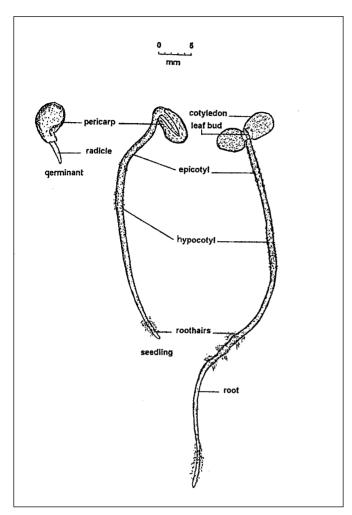
| | Percent g | ermination† | |
|----------------------|-----------|-------------|-------------|
| Seed age | Range | Mean | Collections |
| Fresh | | | |
| Stratified | 5–32 | 17.6 | 10 |
| Nonstratified | 84–98 | 91.8 | 10 |
| l year | | | |
| Stratified | 0–13 | 6.5 | 10 |
| Nonstratified | 85–95 | 92.0 | 10 |
| Nonstratified years | 85–95 | 92.0 | 10 |
| Nonstratified | 82–96 | 90 | 6 |

Source: Pendleton and Meyer (2002)

^{*} Stratification was a moist chilling for 4 weeks at 1 °C.

[†] Germination tests done on wet blotter paper with a 12-hour alternating temperature regime of 5 and 15 °C; mean percent viability of these collections > 90%.

Figure 3—*Coleogyne ramosissima*, blackbrush: germination and seedling development (courtesy of Dr. Emerencia Hurd, retired, USDA Forest Service, Boise, ID).



1996). Addition of mycorrhizal inoculum to the planting medium should be considered. Optimal growing temperature for seedling growth is about 20 °C (Wallace and others 1970; Wallace and Romney 1972). Warmer conditions result in slow growth and plants that enter dormancy. Greenhouse-grown plants are susceptible to aphid infestation, but blackbrush is tolerant of standard control methods.

When seeds are not available, plants can be produced from stem cuttings. About half of the cuttings taken from current-year growth (June or September) and treated with 0.8% indole butyric acid (IBA) or commercial rooting hormone produced roots (Hughes and Weglinski 1991).

Outplanted container stock, whether produced from seeds or cuttings, should be protected from herbivory by tree tubes or diamond netting. Container stock has successfully been outplanted at Joshua Tree National Monument in California (Holden 1994) and on a natural-gas pipeline right-of-way in Arches National Park in Utah.

A limited number of attempts to establish blackbrush through seeding have been reported. In general, these attempts have had poor success (Monsen 2004). Factors that may have been responsible include low moisture levels during the germination season, lack of sufficient seeds, seeding at a less than optimal time, weed competition, herbivory, and seed theft by rodents. Seed availability is a major limiting factor in blackbrush reestablishment. Mast crops of seeds occur infrequently (5- to 10-year periods) and should be collected and stored for future use. Blackbrush seeds maintain good viability when stored for these time periods.

Insufficient work has been done to firmly determine the seeding rates and seedbed conditions necessary to establish blackbrush stands from seeds, but experimental work and reported successful seedings do offer some guidelines. Rodent-cached seeds are found at depths of 1 to 3 cm (0.4 to 1.2 in), suggesting that conventional seeders should be set to this planting depth. Because blackbrush does exhibit ecotypic variation, locally collected seeds should be used. Seeding should be done in the late summer or fall. Germination and emergence occurs as early as November (Graham 1991) and, more typically, January to March (Bowns and West 1976; Meyer and Pendleton 2002).

Spring seedings have also been attempted. Blackbrush was included in seed mixes used in experimental restoration plantings at the Nevada Test Site in southern Nevada. The seedings were conducted during March 1993. Although no blackbrush seedlings emerged that spring, some seedlings were observed during subsequent springs (USDoE 1994). An experimental spring-seeding conducted in southeastern Utah in March 1992 included stratified and unstratified seeds from 4 populations. Of the stratified seedlots, 12.5% emerged during spring 1992; of the unstratified seedlots, <1%. During spring 1993, an additional 16% of the stratified and 62% of the unstratified seedlots emerged. Lots of stratified seeds produced half as many seedlings as unstratified seeds from March 1992 through May 1993 (Pendleton and Meyer 2002). Blackbrush will form a short-term seedbank during drought conditions, but most, if not all, seeds will germinate when moisture is adequate for winter germination.

As with all dryland and desert species, successful establishment from seeds depends on the availability of moisture during the germination and establishment periods. Spring and early summer precipitation is not the norm for Mojave and Sonoran blackbrush communities, a fact that makes blackbrush seeding establishment in these areas difficult, especially in lower-elevation sites.

References

- Beatley JC. 1974. Phenological events and their environmental triggers in Mojave desert ecosystems. Ecology 55: 856-863.
- Bowns JÉ, West NE. 1976. Blackbrush (Coleogyne ramosissima Torr.) on southwestern Utah rangelands. Res. Rep. 27. Logan: Utah Agricultural Experiment Station.
- Graham T. 1991. Unpublished data. Moab, UT: USDI Geological Survey, Forest and Range Ecosystem Science Center.
- Holden MK. 1994. Mojave plant information. Newsletter of the Mojave
- Native Growers Association (Summer): 2–5. Hughes H, Weglinski E. 1991. Blackbrush, *Coleogyne ramosissima*, propagation and revegetation of disturbed sites. In: Plumb GE, ed. 15th annual report, University of Wyoming, National Park Service Research Center: 67–74.
- Meyer SE, Pendleton BK. 2002. Regeneration biology of blackbrush (Coleogyne ramosissima: Rosaceae): 2. Field germination and establishment experiments [in review].
- Monsen SB. 2004. Coleogyne ramosissima. In: Monsen SB, Stevens R, eds. Restoring western ranges and wildlands. Gen. Tech. Rep. RM-136. Shaw NL. Fort Collins, CO: USDA Forest Service, Rocky Mountain Research Station.
- Nord EC. 1962. Bitterbrush seed harvesting: when, where, and how. Journal of Range Management 16: 258-260.
- Pendleton BK, Meyer SE. 2002. Unpublished data. Provo, UT: USDA Forest Service, Rocky Mountain Research Station.
- Pendleton BK, Meyer SE. 2002. Regeneration biology of blackbrush (Coleogyne ramosissima: Rosaceae): I. Habitat-correlated variation in seed germination responses [in review].

- Pendleton BK, Meyer SE, Pendleton RL. 1995. Blackbrush biology: insights after three years of a long-term study. In: Roundy BA, McArthur ED, Haley JS, Mann DK, comps. Proceedings, Wildland Shrub and Arid Land Restoration Symposium. Gen. Tech. Rep. INT-315. Ogden, UT: USDA Forest Service, Intermountain Forest and Range Experiment Station: 223-227
- Pendleton BK, Pendleton RL. 1998. Pollination biology of Coleogyne ramosissima (Rosaceae). Southwestern Naturalist 43: 376–380.
- Pendleton RL, Warren SD. 1996. The effects of cryptobiotic soil crusts and VA mycorrhizal inoculation on growth and nutrient content of five rangeland plant species. In: West NE, ed. Rangelands in a Sustainable Biosphere: Proceedings, 5th International Rangeland Congress. Denver: Society for Range Management: 436-437.
- USDoE [United States Department of Energy]. 1994. Unpublished data. Las Vegas, NV.
- Wallace A, Romney EM. 1972. Radioecology and ecophysiology of desert plants at the Nevada test site. Oak Ridge, TN: US Atomic Energy Commission, Technical Information Service.
- Wallace A, Romney EM, Ashcroft RT. 1970. Soil temperature effects on growth of seedlings of some shrub species which grow in the transitional area between the Mojave and Great Basin deserts. BioScience 20: 1158-1159.
- Welsh SK, Atwood ND, Goodrich S, Higgins LC, eds. 1993. A Utah flora. 2nd ed. Great Basin Naturalist Memoirs 9. Provo, UT: Brigham Young University. 986 p.

Fabaceae—Pea family

Colutea L.

bladder-senna

Paula M. Pijut

Dr. Pijut is a research plant physiologist at the USDA Forest Service, North Central Research Station's Hardwood Tree Improvement and Regeneration Center, West Lafayette, Indiana

Growth habit, occurrence, and use. The genus Colutea—the bladder-sennas—includes about 26 species of deciduous shrubs or small trees, with a distribution ranging from the Mediterranean region and southeastern Europe to northwest Africa and the western Himalayas (Browicz 1963, 1967; Hillier 1991; Krüssmann 1984; LHBH 1976). The 3 taxa of interest in the United States are common bladdersenna (C. arborescens L.), C. orientalis Mill., and $C. \times$ media Willd. (table 1). Bladder-senna species are cultivated in temperate climates primarily for ornamental purposes but may also be used for erosion control (Krüssmann 1984). In Spain, the potential use of common bladder-senna as a forage crop has been investigated because of its ligneous nature and summer utility (Allue Andrade 1983a). Antifungal compounds have been isolated from root bark of common bladder-senna (Grosvenor and Gray 1998). The bladder-sennas are very distinct shrubs, and the common name is derived from their large, inflated legumes (pods).

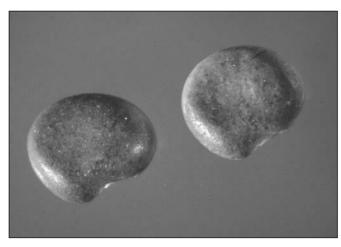
Common bladder-senna is a vigorous shrub of bushy habit, with medium to fast growth. It prefers a sunny location (Dirr 1990) but is easily grown in almost any soil type (except waterlogged). The cultivar 'Bullata' is a dwarf form with dense habit (about $\frac{1}{3}$ to $\frac{1}{2}$ the size of the species at maturity) whose 5 to 7 leaflets are small, rounded, and somewhat bullate (Dirr 1990; Krüssmann 1984). The cultivar 'Crisp' is a low-growing form with leaflets that are sinuate (Dirr 1990; Krüssmann 1984). Colutea orientalis is a rounded shrub with attractive glaucous leaflets (Hillier 1991; Krüssmann 1984). Colutea × media is a recognized as a hybrid (C. arborescens \times C. orientalis), with bluish green foliage, that originated before 1790 (Dirr 1990; Krüssmann 1984).

Flowering and fruiting. The papillionaceous flowers are about 2 cm in length, bloom from May to July (with scattered blossoms into September), and occur in axillary, long-stalked racemes (Dirr 1990; Krüssmann 1984; LHBH 1976). The pea-shaped flowers of common bladder-senna are yellow, the standard petal having red markings; the flowers of C. orientalis are a reddish brown or copper color; and those of C. media range in color from the typical yellow to those which blend through markings or tints of copper, pink, or reddish brown (Krüssmann 1984; LHBH 1976). The fruit is a inflated, bladder-like legume, 6 to 7.6 cm long and 2.5 to 3.8 cm wide, that varies in color from lime green to tints of pink or bronze and is very ornamental (Dirr 1990; Krüssmann 1984). Fruits mature from July to September (Dirr 1990) and each legume contains several small seeds (figure 1) (Rudolf 1974). The legumes of C. orientalis dehisce at the tip.

Collection of fruits; extraction, cleaning, and storage of seeds. Ripe legumes can be harvested from the shrubs in late summer or fall and then spread in a shed (with good air circulation) to dry (Rudolf 1974). The legumes are threshed to remove the seeds and the debris is fanned out (Rudolf 1974). Bladder-sennas average 74,956 seeds/kg (34,000/lb) (Allen 1995). Dry seeds stored at 5 °C in glass

| | | Flowers/ | Height at | Year first |
|-----------------|----------|----------|--------------|------------|
| Scientific name | Leaflets | raceme | maturity (m) | cultivated |
| arborescens | 9–13 | 6–8 | 1.8–4.5 | 1570 |
| orientalis | 7–11 | 2–5 | 2 | 1710 |
| C. x media | 11–13 | Varies | 1.8-3.0 | 1809 |

Figure I—*Colutea* arborescens, common bladder-senna: seeds.



containers will be viable for 1 to 3 years, depending upon the species. Like most genera in Fabaceae, this genus is orthodox in storage behavior. Seeds can be stored in liquid nitrogen without a significant loss in germination percentage (Gonzalez-Benito and others 1994; Iriondo and others 1992).

Pregermination treatments. Bladder-senna seeds do not germinate readily unless the impermeable seedcoat is ruptured by mechanical or chemical scarification.

Soaking the seeds in concentrated sulfuric acid for 30 to 60 minutes, before sowing in nursery beds, results in good germination (Dirr 1990; Dirr and Heuser 1987). Steeping seeds in water that was initially brought to 88 °C and then allowed to cool 24 hours also results in good seed germination (Allue Andrade 1983b; Dirr 1990; Dirr and Heuser 1987).

Germination tests. Pretreated bladder-senna seeds can be tested in germinators at 20 °C night and 30 °C day for 30 days (Rudolf 1974).

Nursery practice and seedling care. Untreated seeds may be sown in the fall, but scarified seeds are required for spring-sowing (Allen 1995; Dirr and Heuser 1987). Seedlings germinate within 1 to 2 weeks and grow rapidly. Bladder-senna species may also be propagated by cuttings. In England, 29% of half-ripened cuttings taken in early November rooted without treatment; the cuttings failed to respond to naphthaleneacetic acid (NAA); and 73% rooted after treatment with 0.1 g/liter (100 ppm) indole-3-butyric acid (IBA) solution for 18 hours (Dirr 1990; Dirr and Hesuer 1987). Summer softwood cuttings should be treated with about 1 to 3 g/liter IBA solution (1,000 to 3,000 ppm) or talc formulation (Dirr and Heuser 1987). Bladder-senna plants develop a thin, rangy root system that makes transplanting difficult. Growing plants in containers is the preferred production method.

References

Allen DH. 1995. Personal communication. Sandwich, MA: F.W. Schumacher Co.

Allue Andrade JL. 1983a. Aspectos ecologicos, fenologicos y biometricos de Colutea arborescens L. [in Spanish, with English summary: Ecological, phenological, and biometric aspects of Colutea arborescens L.]. Anales del Instituto Nacional de Investigaciones Agrarias Seria Forestal 7: 111–127.

Allue Andrade JL. 1983b. Morfoligia, clases, atributos, dificultades y tratamientos en la produccion y germinacion de las semillas de *Colutea arborescens* L. [in Spanish, English summary: Morphology, types, attributes, difficulties and treatments in production and germination of seeds of *Colutea arborescens* L.]. Anales del Instituto Nacional de Investigaciones Agrarias Seria Forestal 7: 129–154

Browicz K. 1963. The genus *Colutea* L.: a monograph. Monographiae Botanicae 14: 1–136.

Browicz K. 1967. A supplement to the mongraph of the genus *Colutea* L. Arboretum Kornickie 12: 33–43.

Dirr MA. 1990. Manual of woody landscape plants: their identification, ornamental characteristics, culture, propagation, and uses. Champaign, IL: Stipes Publishing Company. 1007 p.

Dirr MA, Heuser CW. 1987. The reference manual of woody plant propagation: from seed to tissue culture. Athens, GA: Varsity Press. 239 p.

Gonzalez-Benito ME, Caze-Filho J, Perez C. 1994. Cryopreservation of seeds of several legume species. Plant Varieties and Seeds 7: 23–27.

Grosvenor PW, Gray DO. 1998. Coluteol and colutequinone B, more antifungal isolavonoids from *Colutea arborescens*. Journal of Natural Products 61(1): 99–101.

Hillier Nurseries (Winchester) Ltd. 1991. The Hillier manual of trees and shrubs. Melksham, Wiltshire, UK: Redwood Press. 704 p.

Iriondo JM, Perez C, Perez-Garcia F. 1992. Effect of seed storage in liquid nitrogen on germination of several crop and wild species. Seed Science and Technology 20: 165–171.

Krüssmann G. 1984. Manual of cultivated broad-leaved trees and shrubs. Volume 1, A–D. Beaverton, OR: Timber Press. 448 p.

LHBH [Liberty Hyde Bailey Hortorium]. 1976. Hortus third: a concise dictionary of plants cultivated in the United States and Canada. New York: Macmillan. 1290 p.

Rudolf PO. 1974. Colutea arborescens L., bladder-senna. In: Schopmeyer CS, tech. coord. Seeds of woody plants in the United States. Agric. Handbk. 450. Washington, DC: USDA Forest Service: 335.

Cornaceae—Dogwood family

Cornus L.

dogwood

Kenneth A. Brinkman and Victor Vankus

Dr. Brinkman retired from the USDA Forest Service's North Central Experiment Station; Mr. Vankus is a botanist at the USDA Forest Service's, National Seed Laboratory, Dry Branch, Georgia

Growth habit, occurrence, and use. About 40 species of dogwood—Cornus L.—are native to the temperate regions of the Northern Hemisphere, and 1 is found in Peru. Most species are deciduous trees or shrubs (2 are herbs) useful chiefly for their ornamental qualities—flowers, fruit, foliage, or color of twigs. Many varieties have been developed for a number of the species for their landscape or horticultural value. The wood of flowering dogwood, the most commercially important species in the United States, is hard and heavy and was used extensively by the textile industry earlier in the 20th century for shuttle blocks. Today the species is widely known due to its popular use as an ornamental landscape tree. Some species produce edible fruits (Edminster 1950; Edminster and May 1951), and the bark of others contains a substitute for quinine. Roots and bark of several species have long been known to have medicinal properties that can be used to fight fevers. Distribution data and chief uses of 17 species of present or potential importance in the United States are listed in table 1.

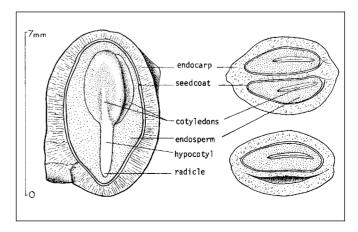
Flowering and fruiting. The small, perfect flowers—white, greenish white, or yellow in color—are borne in terminal clusters in the spring. In flowering and Pacific dogwoods, the clusters are surrounded by a conspicuous enlarged involucre of 4 to 6 white or pinkish petal-like, enlarged bracts. Fruits are globular or ovoid drupes 3 to 6 mm in diameter, with a thin succulent or mealy flesh containing a single 2-celled and a 2-seeded bony stone (figures 1 and 2). However, in many stones, only 1 seed is fully developed, but larger stones generally have 2 developed seeds. The fruits ripen in the late summer or fall (table 2). Data on minimum seed-bearing age and fruiting frequency are limited (table 3). Stones are dispersed largely by birds and animals.

Collection of fruits. Dogwood fruits should be collected when the fruit can be squeezed and the stone will pop out. To reduce losses to birds, fruits should be collected as soon as they are ripe by stripping or shaking them from the branches. Short ladders may be useful for collecting fruits from the taller species, but ordinarily this can be done from the ground. Fruits of flowering dogwood should not be collected from isolated trees because these seem to be self-ster-

Figure I—Cornus, dogwood: cleaned seeds of C. alternifolia, alternate-leaf dogwood (top left); C. amomum, silky dogwood (top center); C. sericea ssp. orientalis, California dogwood (top right); C. drummondii, roughleaf dogwood (middle left); C. florida, flowering dogwood (middle center); C. nuttallii, Pacific dogwood (middle right); and C. racemosa, gray dogwood (bottom).



Figure 2—*Cornus sericea*, red-osier dogwood: longitudinal section through an embryo of a stone (**left**); transverse section of a stone containing 2 embryos (**right top**) and transverse section of a stone containing I embryo (**right bottom**).



| Scientific name & synonym(s) | Common name(s) | Occurrence |
|--|---|---|
| C. alba L. | Tatarian dogwood | Siberia to Manchuria & North Korea |
| C. tatarica Mill. C. alternifolia L. f. | altamata last damira ad | Noveformalism des CE Monitoho C to |
| | alternate-leaf dogwood, | Newfoundland to SE Manitoba, S to |
| Swida alternifolia (L.f.) Small C. amomum P. Mill. | blue dogwood, pagoda dogwood | Missouri & E Arkansas, E to Georgia |
| | silky dogwood, kinnikinnik, red-willow | Maine to Indiana, S to Georgia & Florida |
| C. canadensis L. Chamaepericlymenum canadense(L.) Aschers & Graebn. Cornella canadensis (L.) Rydb. | bunchberry, bunchberry dogwood, dwarf cornel | S Greenland to Alaska, S to Maryland, W to South Dakota, New Mexico, & California |
| C. controversa Hems. | giant dogwood | Japan, China, & Nepal |
| C. drummondii C.A. Mey. | roughleaf dogwood | S Ontario, Ohio, & Kentucky, W to |
| C. priceae Small | | Nebraska, S to Texas & Mississippi |
| C. florida L. Cynoxylon floridum (L) Raf. ex. B.D. Jackson | flowering dogwood, dogwood | E United States |
| C. kousa Hance | Japanese dogwood, kousa dogwood | Japan & Korea |
| C. macrophylla Wall. | bigleaf dogwood | Japan, China, & Nepal |
| C. mas L. | cornelian-cherry, cornelian-cherry dogwood | Central & S Europe & W Asia |
| C. nuttallii Audubon | Pacific dogwood, western | SW British Columbia, W Washington |
| ex Torr. & Gray | flowering dogwood, | & Oregon, S in mtns to S |
| | mountain dogwood | California; also in central W Idaho |
| C. officinalis Siebold & Zucc. | Japanese cornelian-cherry, Japanese cornel dogwood | Japan, Korea, & China |
| C. racemosa Lam. C. foemina ssp. racemosa (Lam.) C. circinata L'Herit. J.S. Wilson C. paniculata L'Herit. | gray dogwood, western dogwood | Maine to Manitoba, S to Florida, W to Missouri & Oklahoma |
| C. rugosa Lam. | roundleaf dogwood, | Quebec to Manitoba, S to Virginia, W to NE Iowa |
| C. circinata L'Herit. C. sanguinea L. | roundleaved dogwood, roundleaf cornel bloodtwig dogwood, common | |
| C. sanguinea L. C. sanguinea var. viridissima Dieck Swida sanguinea (L.) Opiz | dogwood, dogberry, pegwood | Europe |
| C. sericea L. | red-osier dogwood, American | Newfoundland to Alaska, S to |
| C. stolonifera Michx. | dogwood, kinnikinnik, squawbush | California, New Mexico, & Nebraska, |
| C. baileyi Coult. & Evans | 0, | in NE US from Wisconsin to New York |
| Suida stolonifera (Michx.) Rydb. | | |
| C. sericea ssp. occidentalis | western dogwood, California | S British Columbia to N Idaho. |
| (Torr.& Gray) Fosberg | dogwood, creek dogwood | S to S California |

ile, and a high percentage of the stones will be empty (Mugford 1969).

Extraction and storage of seeds. The stones can be readily extracted by macerating the fruits in water and allowing the pulp and empty stones to float away (see chapter 3 on seed processing) (Brinkman 1974; Mugford 1969). Stone yields and weights are summarized in table 4. If the fruits cannot be extracted immediately after fruits are collected, they should be spread out in shallow layers to prevent excessive heating; however, slight fermentation facilitates removal of the fruit pulp (Brinkman 1974; NBV 1946). Clean air-dried stones may be stored in sealed containers at 3 to 5 °C (Heit 1967; Mugford 1969; Sus 1925; Swingle 1939). Stones of flowering dogwood have been successfully stored at 4% moisture content at –7 °C for 7 years by the Georgia Forestry Commission with only a 1% decrease in viability (Brock 1997), thus demonstrating the orthodox

nature of seeds of this genus. Brinkman (1974) wrote that dogwood stones could be sown without extracting them from the fruit and that stones were cleaned when storage was required and that commercial seedlots may or may not have the dried fruit attached. Presently, however, all commercial lots of dogwood seeds now are cleaned (table 4) and some nursery managers report that if the stones are not cleaned, the fruits may inhibit germination (Brock 1997). After the fruits are collected and cleaned, the stones may be sown immediately or stratified for spring-planting.

Pregermination treatments. Natural germination of most species occurs in the spring following seedfall, but some seeds do not germinate until the second spring. Germination is epigeal (figure 3). Seeds of all species show delayed germination due to dormant embryos; in most species, hard pericarps also are present. Where both types of dormancy exist warm stratification for at least 60 days in a

Table 2—Cornus, dogwood: phenology of flowering and fruiting **Species** Seed dispersal **Flowering** Fruit ripening C. alba May-June Aug-Sept C. alternifolia May-July July-Sept July-Sept May-July Aug-Sept C. amomum Sept C. canadensis May-July Aug-Oct Aug C. controversa May-lune Aug-Sept Oct C. drummondii May-lune Aug-Oct Aug-winter C. florida Mar & Apr (S US)-May (N US) Sept (N US)-Oct (S US) Sept-Nov C. kousa May-June Aug-Oct C. macrophylla July-Aug C. mas Feb-March Aug-Sept April-May C. nuttallii Sept-Oct Sept-Oct C. officinalis Feb-Mar Sept July-Oct C. racemosa late May-July Sept-Oct May-July C. rugosa Aug-Sept Aug-Sept C. sanguinea May-lune May-July, June-Aug (N US) July-Oct Oct-winter C. sericea C. sericea ssp. occidentalis Apr-Aug July-Nov

Sources: Asakawa, (1969), Billington (1943), Brinkman (1974), Dirr (1990), Fernald (1950), Forbes (1956), Holweg (1964), Gordon and Rowe (1982), Lakela (1965), McMinn (1951), Ohwi (1965), Rehder (1940), Rosendahl (195), Rydberg (1932), Steyermark (1963), Van Dersal (1938), Vimmerstedt (1965), Weaver (1976), Wyman (1947).

| Species | Height at maturity (m) | Year first cultivated | Min seed- bearing age (yrs) | Years between large seedcrops | Ripe fruit color |
|-----------------------|------------------------------|-----------------------|-----------------------------------|-------------------------------------|--------------------------------|
| C. alba | 3 | 1741 | _ | <u> </u> | Bluish white |
| C. alternifolia | 5–8 | 1760 | _ | _ | Dark blue |
| C. amomum | 3 | 1658 | 4–5 | l | Pale blue or bluish white |
| C. canadensis | 0.3 | _ | _ | _ | Bright red or scarlet |
| C. controversa | 9–18 | 1880 | _ | _ | Red or purple to blue-black |
| C. drummondii | 8–14 | 1836 | | | White |
| C. florida | 6–12 | 1731 | 6 | I-2 | Dark red |
| C. kousa | 8 | 1875 | _ | 2 | Rose red pinkish |
| C. macrophylla | 8–11 | 1827 | _ | _ | Reddish purple to purple black |
| C. mas | 8 | Ancient | _ | _ | Scarlet |
| C. nuttallii | 6–24 | 1835 | 10 | 2 | Bright red to orange |
| C. officinalis | 6–9 | 1877 | _ | _ | Red |
| C. racemosa | 4 | 1758 | _ | _ | White |
| C. rugosa | 3 | 1784 | _ | _ | Light blue to white |
| C. sanguinea | 2–5 | _ | _ | _ | Black |
| C. sericea | 3–6 | 1656 | _ | _ | White or lead colored |
| C. sericea ssp. occid | lentalis 5 | _ | _ | _ | White |

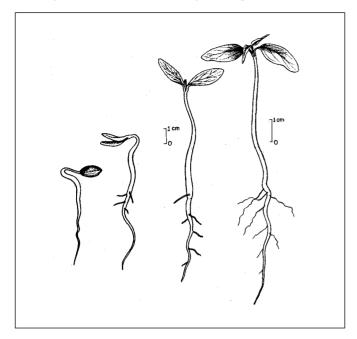
Sources: Dirr (1990), Fernald (1950), Gordon and Rowe (1982), McMinn (1951), Rehder (1940), Weaver (1976).

moist environment followed by a longer period at a much lower temperature is required (table 5). A more complicated procedure has been recommended for cornelian-cherry by Tylkowski (1992). The warm phase of treatment is at alternating temperatures (15/25 °C) on 24-hour cycles for 18 weeks, then a cold phase at 3 °C for 15 to 18 weeks or until the first germination is observed. Immersion in concentrated sulfuric acid for 1 to 4 hours or mechanical scarification can be used in place of warm stratification for most species. Soaking stones in gibberellic acid for 24 hours also has been successful for roughleaf (Furuta 1960) and flowering dog-

woods (Litvinenko 1959). In species having only embryo dormancy, this can be broken by low-temperature stratification.

Germination tests. Official testing rules for dogwoods call for germination tests for some species, but rapid tests, such as tetrazolium (TZ) staining or excised embryos, are also recommended (AOSA 1993; ISTA 1993). Flowering and western dogwoods can be tested on the top of moist blotters or creped paper for 28 days at alternating temperatures of 30 °C (day) and 20 °C (night). Excised embryo testing is an alternate method for flowering dogwood, and TZ is an alternate method for western dogwood (AOSA 1993). TZ

Figure 3—Cornus florida, flowering dogwood: seedling development at 2, 4, 8, and 31 days after germination.



staining is recommended for the European species Cornelian-cherry and bloodtwig dogwood (ISTA 1993). The seeds must be soaked in water for 48 hours, then cut transversely on the ends and soaked for another 6 hours. The TZ incubation should be for 48 hours in a 1% solution; presence of any unstained tissues is cause to consider the seeds non-viable (ISTA 1993).

Germination tests using 400 properly pretreated seeds per test can be performed using sand, soil, paper, or blotters, but long stratification periods of 3 to 5 months are usu-

ally required. The same diurnally alternated temperatures of 30/20 °C appear to be satisfactory for all species (table 6), although Heit (1968a) recommended 30 and 10 °C for silky dogwood. Estimating the viability of dogwood seed lots by TZ staining is the common practice at the USDA Forest Service's National Seed Laboratory and at other seed testing facilities. In many cases, this is the preferred testing method of seed collectors and dealers, nursery managers, and seed testing laboratories. TZ tests performed by trained personnel will provide accurate, reliable data that are comparable to field germination. A TZ test only takes a few days to conduct as compared to a germination test, which requires several months of stratification before the germination period. The quicker TZ test will provide nursery managers with more time to secure different seedlot for either fall-sowing or stratification if the first seedlot is substandard or dead. Excised embryos also have been used (Flemion 1948; Heit 1955).

Nursery practices. Best results for most species are obtained when freshly collected stones are sown in the fall as soon after cleaning as possible (Heit 1968a; Stevenson 1969). Seeds of most species will germinate the following spring. Seeds of species that require a warm-cold pretreatment (table 6) can be planted in the summer but should be left in the ground until the second spring because many will not germinate the spring following planting (Murphy 1997). Dry-stored stones probably should be soaked in water and sown before October (Heit 1968a). Fruits collected too late for fall-sowing should be cleaned, stored over winter and spring, stratified in summer and sown in the fall (NBV 1946; Shumilina 1949). An alternate procedure is to stratify the seeds at about 4 °C for 3 to 4 months during the winter

| Table 4—Cornus | , dogwood: s | seed yield data | | | | | |
|-------------------------|--------------------|--------------------|-----------------|----------------|---------|--------|---------|
| | | | | Cleaned stones | /weight | | |
| | Stones/fruit wt | | Ra | ange | Average | | _ |
| Species | kg/100 kg | lbs/100 lb | /kg | /lb | /kg | /lb | Samples |
| C. alba | _ | _ | 27,900–40,900 | 12,700–18,600 | 33,000 | 15,000 | 33 |
| C. alternifolia | _ | _ | 13,000-20,500 | 5,900-9,300 | 17,600 | 8,000 | 6 |
| C. amomum | 15–18 | 17–20 | 22,400-30,800 | 10,200-14,000 | 26,800 | 12,200 | 6 |
| C. canadensis | _ | _ | 129,800-169,400 | 59,000-77,000 | 147,400 | 67,000 | 2 |
| C. drummondii | 16-24 | 18–27 | 18,900-46,200 | 8,600-21,000 | 34,500 | 15,700 | 5 |
| C. florida | 17 -4 1 | 19 -4 6 | 7,300-13,600 | 3,300-6,200 | 9,900 | 4,500 | П |
| C. kousa | _ | _ | 14,300-18,300 | 6,500-8,300 | 21,300 | 9,700 | 3 |
| C. mas | 13 | 15 | 3,500-7,500 | 1,600-3,400 | 5,000 | 2,300 | 22 |
| C. nuttallii* | - 11 | 12 | 8,800-13,400 | 4,000-6,100 | 10,300 | 4,700 | 4 |
| C. racemosa | 16–22 | 18–25 | 22,400-33,700 | 10,200-15,300 | 28,600 | 13,000 | - 11 |
| C. rugosa | _ | _ | _ | _ | 41,800 | 19,000 | 1 |
| C. sanguinea | _ | _ | 16,100-26,000 | 7,300-11,800 | 20,200 | 9,200 | 70 |
| C. sericea | 13–18 | 15-20 | 30,400-58,700 | 13,800-26,700 | 40,700 | 18,500 | 9 |
| C. sericea ssp. occiden | ntalis — | _ | _ | _ | 73,500 | 33,400 | ı |

Sources: Asakawa (1969), Brinkman (1974), Edminster (1947), Forbes (1956), Gordon and Rowe (1982), Gorshenin (1941), Heit (1969), Mirov and Kraebel (1939), Mugford (1969), NBV (1946), Stevenson (1969), Swingle (1930).

^{* 0.036} cubic meters (1 bu) of fruit clusters weighed 15 kg (33 lb) and yielded 2 kg (4 lb) of stones (Brinkman 1974).

and sow them in the spring (Goodwin 1948; Shumilina 1949; Sus 1925). Seeds in nurserybeds should be covered with 6 to 13 mm ($^{1}/_{4}$ to $^{1}/_{2}$ in) of soil (Brinkman 1974; Heit 1968b; Mugford 1969; NBV 1946; Stevenson 1969). Seeds sown in the fall should be mulched during the winter with 13 to 25 mm ($\frac{1}{2}$ to 1 inch) of sawdust (Heit 1968a; Mugford 1969; Stevenson 1969).

| | Warm perio | Co | ld period | | |
|-----------------|--------------------------------|------------|------------|--------------|------------------|
| Species | Medium | Temp (C°) | Days | Temp (C°) | Duration (days) |
| C. alba | _ | _ | _ | 5 | 90–120 |
| C. alternifolia | Sand, peat, or mix | 30–20 | 60 | 5 | 60 |
| C. amomum* | "Moist" Sand, peat, or moss | _ | _ | 3–5 5 | 21–28 90–120 |
| C. canadensis† | — Sand, peat, or mix | 25 | — 30–60 | _ | 60–90 120–150 |
| C. controversa | _ ′' | _ | 60–90 | _ | 60–90 |
| C. drummondii‡ | Sand | 21–27 — | I 30–60 | 5 — | 30 30–60 |
| C. florida | Sand | _ | _ | 5 | 120 |
| C. kousa | Sand, peat, or vermiculite | _ | _ | I – 5 | 40-120 |
| C. macrophylla | <u> </u> | _ | 90-150 | _ | 90 |
| C. mas | Soil or vermiculite | 20–30 | 120 | I–I3 | 30–120 |
| C. nuttallii§ | Peat | _ | _ | 3 | 90 |
| C. officinalis | _ | 15-22 | 120-150 | _ | 90 |
| C. racemosa | Sand | 20-30 | 60 | 5 | 60, 120 |
| C. rugosa | Soil | _ | _ | Outdoors | Overwinter |
| C. sanguinea | _ | _ | 60 | _ | 60–90 |
| C. sericea // | Sand Sand | _ | _ | 2–5 5 | 60–90 60-90 |
| | | | | | |

Sources: Billington (1943), Brinkman (1974), Dirr and Heuser (1987), Emery (1988), Guan and others (1989), Goodwin (1948), Gordon and Rowe (1982), Heit (1967, 1968b), Jack (1969), Nichols (1934), Ohwi (1965), Pammel and King (1921), Peterson (1953), Soljanik (1961), Swingle (1939),

^{//} Seeds were soaked for I hour in sulfuric acid before stratification (Brinkman 1974).

| Table 6—Cornus, dogwood: germination test conditions and results | | | | | | | | |
|--|---|-------|------------|------------------|----------------|---------------|---------------|--|
| Species | Germination test <pre>conditions*</pre> | | | Germination rate | | Germination % | | |
| | Daily light (hrs) | Days | Amt (%) | Days | Average (%) | Samples | Purity (%) | |
| C. alba | _ | _ | _ | _ | _ | _ | _ | |
| C. alternifolia | 8 | 60 | 8 | 50 | 10 | 2 | 63 | |
| C. amomum | 8–24 | 14-28 | 86† | - 11 | 70 | 6 | 91 | |
| C. canadensis | _ | 60–90 | 6 | 26 | 16 | 5 | 90 | |
| C. drummondii | 8 | 50 | 14 | 34 | 25 | 3 | 89 | |
| C. florida | 8 | 60 | 14-45 | 15-20 | 35 | 7 | 97 | |
| C. kousa | _ | 30 | _ | | 85 | 2 | _ | |
| C. macrophylla | _ | _ | _ | _ | _ | _ | _ | |
| C. mas | _ | _ | _ | | 57 | 6 | 95 | |
| C. nuttallii | 8–24 | 47 | 57 | 16 | 81 | 2 | 100 | |
| C. racemosa | 8 | 60 | 22-30 | 14 | 20 | 8 | 83 | |
| C. rugosa | 8 | 60+ | 8 | 15 | 46 | 4 | 95 | |
| C. sericea | _ | 60–90 | 35 | 13–18 | 57 | 18 | 99 | |

Sources: Adams (1927), Asakawa (1969), Brinkman (1974), Heit (1968a&b, 1969), McKeever (1938), Nichols (1934), Peterson (1953), Soljanik (1961), Swingle (1939), Titus (1940).

^{*} Seeds were soaked for 3 hours in water at room temperature before stratification (Heit 1968b).

[†] Seeds were soaked for I hour in sulfuric acid before stratification (Dirr and Heuser 1987).

[‡] Seeds were mechanically scarified before stratification (Brinkman 1974).

[§] Seeds were soaked for 4 hours in sulfuric acid before stratification (Emery 1988).

^{*}Temperatures were 30 °C for 8 hours and 20 °C for 16 hours each day. Sand was the medium used on all listed species. Additional tests were made on wet paper in germinators with seeds of C. amomum, C. kousa, and C. nuttallii (Brinkman 1974; Heit 1969). †One test.

References

- Adams J. 1927. The germination of the seeds of some plants with fleshy fruits. American Journal of Botany 14: 415–428.
- AOSA [Association of Official Seed Analysts]. 1993. Rules for testing seeds. Journal of Seed Technology 16(3): 1-113.
- Asakawa S. 1969. Correspondence, June 17 and November 27, 1969. Tokyo: Japanese Ministry of Agriculture and Forestry.
- Billington C. 1943. Shrubs of Michigan. Cranbrook Institute of Science Bulletin 20: 1–249.
- Brinkman KA. 1974. Cornus. L. dogwood. In: Schopmeyer CS, tech. coord. Seeds of woody plants in the United States. Agric. Handbk. 450. Washington, DC: USDA Forest Service: 503–504.
- Brock S. 1997. Personal communication. Macon: Georgia Forestry Commission.
- Dirr MA. 1990. Manual of woody landscape plants: their identification, ornamental characteristics, culture propagation and uses. Champaign, IL: Stipes Publishing Co.
- Dirr MA, Heuser CW. 1987. The reference manual of woody plant propagation: from seed to tissue culture. Athens, GA: Varsity Press. 239 p.
- Edminster FC. 1947. The ruffed grouse: its life story, ecology and management. New York: Macmillan. 385 p.
- Edminster FC. 1950. Use of shrubs in developing farm wildlife habitat. North American Wildlife Conference Transactions 15: 519-550.
- Edminster FC, May RM. 1951. Shrub plantings for soil conservation and wildlife cover in the Northeast. Circ. 887. Washington, DC: USDA. 68 p.
- Emery D. 1988. Seed propagation of native California plants. Santa Barbara, ĆA: Santa Barbara Botanic Garden. 115 p.
- Fernald ML. 1950. Gray's manual of botany. 8th ed. New York: American Book Co. 1632 p.
- Flemion F. 1948. Reliability of the excised embryo method as a rapid test for determining the germinative capacity of dormant seeds. Contributions of the Boyce Thompson Institute 15(4): 229–242.
- Forbes RD, ed. 1956. Forestry handbook, Sect. 9. New York: Ronald Press: 28-31.
- Furuta T. 1960. Alabama study evaluates production methods, polyethylene packing. Florist Exchange 135(1): 22-24, 26-27, 29-30, 32.
- Goodwin RH. 1948. How to grow dogwood from seed. Plants and Gardens 4(4): 236-238.
- Gordon AG, Rowe DCF. 1982. Seed manual for trees and shrubs. For. Comm. Bull. 59. London: United Kingdom Forestry Commission. 132 p.
- Gorshenin NM. 1941. Agrolesomelioratsiya [in Russian: Agro-forest melioration]. 392 p.
- Guan KL, Fan X, Zhen G. 1989. [in Chinese: Causes of seed dormancy of Cornus officinalis and conditions for germination]. Plant Physiology Communications 5: 24-27 [Seed Abstracts 1992; 15(12): 3972].
- Heit CE. 1955. The excised embryo method for testing germination quality of dormant seed. Proceedings of the Association of Official Seed Analysts 45: 108-117.
- Heit CE. 1967. Propagation from seed: 11. Storage of deciduous tree and shrub seeds. American Nurseryman 126(10): 12-13, 86-94.
- Heit CE. 1968a. Propagation from seed: 15. Fall planting of shrub seeds for successful seedling production. American Nurseryman 128(4): 8-10, 70-80.
- Heit CE. 1968b. Thirty-five years' testing of tree and shrub seed. Journal of Forestry 66: 632-634.
- Heit CE. 1969. Correspondence, Feb. 14. Geneva, NY: Cornell University, New York State Agricultural Experiment Station Department of Seed Investigations.
- Holweg AW. 1964. Some shrubs and vines for wildlife food and cover. New York Conservation 19(2): 22-27.
- ISTA [International Seed Testing Association]. 1993. Rules for testing seeds: rules 1993. Seed Science and Technology 21 (Suppl.): 1-259.

- Jack RA. 1969. Personal communication. Silverton, OR: Silver Falls Nursery. Lakela O. 1965. A flora of northeastern Minnesota. Minneapolis: University of Minnesota Press. 541 p.
- Litvinenko SN. 1959. The Ukrainian gibberellin, an effective growth stimulant. Doklady Akademii Nauk SSSR Seriya Biologiya 126: 1368–1370.
- McKeever DG. 1938. The effect of various methods of treatment on germination of seeds of some plants valuable for game and erosion purposes [unpublished MS thesis]. Moscow, ID: University of Idaho.132 p.
- McMinn HE. 1951. An illustrative manual of California shrubs. Berkeley: University of Califfornia Press. 663 p.
- Mirov NT, Kraebel CJ. 1939. Collecting and handling seeds of wild plants. For. Pub. 5. Washington, DC: USDA Civilian Conservation Corps. 42 p.
- Mugford D. 1969. Personal communication. Licking, MO: Missouri Conservation Department, George White Nursery.
- Murphy K. 1997. Personal communication. Planis, MT: Lawyer Nursery. NBV [Nederlandsche Boschbouw Vereeniging]. 1946. Boomzaden: Handleiding inzake het oogsten, behandelen, bewaren en uitzaaien van boomzaden. Wageningen, The Netherlands: Ponsen and Looijen. 171 p.
- Nichols GE. 1934. The influence of exposure to winter temperatures upon seed germination in various native American plants. Ecology 15: 364-373.
- Ohwi J. 1965. Flora of Japan. Washington, DC: Smithsonian Institution. 1067 p.
- Pammel LH, King CM. 1921. Studies in the germination of some woody plants. Proceedings of the Iowa Academy of Science 28: 273-282.
- Peterson RA. 1953. Comparative effect of seed treatments upon seedling emergence in seven browse species. Ecology 34: 778-785.
- Rehder A. 1940. Manual of cultivated trees and shrubs hardy in North America. New York: Macmillan. 996 p.
- Rosendahl CO. 1955. Trees and shrubs of the Upper Midwest. Minneapolis: University of Minnesota Press. 411 p.
- Rydberg PA. 1932. Flora of the prairies and plains of Central North America. New York: New York Botanical Garden. 969 p.
- Shumilina ZK. 1949. Podgotovka posevu semyan drevesnykh i kustarnikovykh porod. Vses. Nauchnoissled. Inst. Agrolesomelior., Goslesbumizdat, Moskva-Leningrad [Preparation of tree and shrub seed for sowing. Transl. TT 67-51300. 1967. Springfield, VA: USDC CFSTI. 36 p.]
- Soljanik I. 1961. Proizvodnja sadnica od nedozrelog sumskog semena [in Croation]. II p. Savez. Inz. Teh. Sum. Drvne Ind. Sad. Beograd [English transl. for USDA, 1968: Producing seedlings from unripe forest seed.].
- Stevenson H. 1969. Personal communication. Elsberry, MO: Forrest Keeling Nursery.
- Steyermark JA. 1963. Flora of Missouri. Ames: Iowa State University Press. 1728 p. Sus NI. 1925. Pitomnik [in Russian:The forest nursery]. 227 p.
- Swingle CF, comp. 1939. Seed propagation of trees, shrubs, and forbs for conservation planting. SCS-TP27. Washington, DC: USDA Soil Conservation Service. 198 p.
- Titus GR. 1940. So-called 2-year seeds germinated first year. American Nurseryman 72(11): 22.
- Tylkowski T. 1992. Thermal conditions for the after-ripening and germination of Cornelian cherry (Cornus mas L.) seeds. Arboretum Kornickie 36: 165-172
- Van Dersal WR. 1938. Native woody plants of the United States: their erosion-control and wildlife values. Misc. Pub. 303. Washington, DC: USDA.
- Vimmerstedt JP. 1965. Flowering dogwood (Cornus florida L.). In: Silvics of forest trees of the United States. Agric. Handbk. 271. Washington, DC: USDA Forest Service: 162-166.
- Weaver RE. 1976. The cornelian cherries. Arnoldia 36(2): 50-56.
- Wyman D. 1947. Seed collecting dates of woody plants. Arnoldia 7(9): 53-56.

Betulaceae—Birch family

Corylus L.

Jill Barbour and Kenneth A. Brinkman

Ms. Barbour is a germination specialist at USDA Forest Service's National Seed Laboratory, Dry Branch, Georgia; Dr. Brinkman retired from the USDA Forest Service's North Central Forest Experiment Station

Other common names. Filbert, hazelnut.

Growth habit, occurrence, and use. The hazels—Corylus L.—include about 15 species of large, deciduous shrubs (rarely small trees) that occur in the temperate parts of North America, Europe, and Asia. Some species are grown for their nuts or for ornament, and most species provide food for wildlife. In this country, 4 species have present or potential value for wildlife, shelterbelt, or environmental plantings (table 1). For many years, European hazel has been cultivated for the commercial production of its edible nutmeats, known as hazelnuts or filberts, mostly in Europe but to some extent in the United States, especially in the Willamette Valley of Oregon. Years of first cultivation for other species are as follows: American hazel (1798), beaked hazel (1745), and California hazel (1910).

Flowering and fruiting. Male and female flowers are borne separately on 1-year-old lateral twigs of the same plant. They are formed late in the summer and open the following spring before the leaves appear (table 2). The male flowers are borne in clusters of 2 to 5 pendulous catkins, consisting only of stamens. The female flower is budlike, each flower has a single ovary with 2 styles that are strikingly red at pollination (Hora 1981). By late summer or early fall, the fertilized female flowers develop into fruits. These are round or egg-shaped, brown or dark-tan, hard-shelled

"nuts", each containing one embryo that is enclosed in a pericarp, or shell. These nuts are enclosed in an involucre (or husk) which consists of 2 more-or-less united hairy bracts (figures 1 and 2). The seeds are naturally dispersed by animals or birds. Large seedcrops are produced at irregular intervals, usually every 2 or 3 years (NBV 1946; Vines 1960).

Collection of fruits. Hazelnuts may be eaten by rodents, larger animals, or some birds even before they are fully mature. To reduce such losses, fruits should be picked as soon as the edges of the husks begin to turn brown, which may be as early as mid-August.

Extraction and storage of seeds. The fruits should be spread out in thin layers on wire-mesh screens to dry in a room with high humidity for about 1 month. A macerator can be used to separate the nut from the husk. The machine is operated without water, and the nuts and husks pour out of the spout (Horvath 1999). An aspirator or screen cleaning machine is then needed to separate the husk debris from the nut. Alternatively, a brush machine can be used to dehisce the nut in a square-wire cylinder and a vacuum to suck out the dust, with the seeds flowing out the opening in the door (Maloney 1999). Yields and number of seeds per weight vary even within the species (table 3).

| Scientific name & synonym(s) | Common name(s) | Occurrence | | |
|--|--|---|--|--|
| C. americana Walt. | American hazel, American filbert | Maine to Saskatchewan, S to Georgia; W to Missouri & Oklahoma | | |
| C. avellana L. | European hazel, European filbert, common filbert | Europe, to 1,824 m in central Alps | | |
| C. cornuta Marsh. C. rostrata Ait. | beaked hazel, beaked filbert | Newfoundland to British Columbia, S to Georgia, Missouri, & E Colorado | | |
| C. cornuta var. california Marsh. (A.DC.) Sharp | California hazel, California filbert | Coast ranges from Santa Cruz N to British Columbia | | |

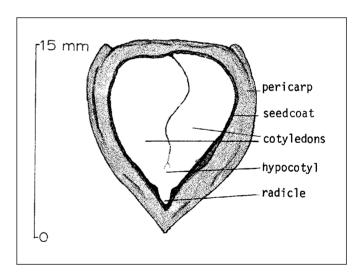
| Species | Location | Flowering | Fruit ripening | |
|-----------------|------------|-----------|----------------|--|
| C. americana | _ | Mar-May | July–Sept | |
| C. avellana | Europe | Feb-Apr | Sept-Oct | |
| C. cornuta | Tennessee | Jan-Feb | Aug-Sept | |
| var. california | California | lan–Feb | Sept-Oct | |

| | | | | | Cleaned see | ds/weight | | |
|------------------|------------|------------------|-----------|-----------|-------------|-----------|-----|---------|
| | Place of | Seed wt/fruit wt | | Range | | Average | | |
| Species | collection | kg/45 kg | lb/100 lb | /kg | /lb | /kg | /lb | Samples |
| C. americana | _ | 11–14 | 25–30 | 434–1,623 | 197–736 | 1,083 | 491 | 11 |
| C. avellana | Europe | 27 | 60 | 353-1,180 | 160-535 | 803 | 364 | 244 |
| C. cornuta | _ | _ | _ | 937-1,490 | 425-676 | 549 | 249 | 3 |
| var. californica | California | | | 882-922 | 400-418 | 410 | 186 | _ |

Figure I—Corylus cornuta var. californica, California hazel: mature fruit including husk.



Figure 2—Corylus cornuta var. californica, California hazel: longitudinal section through a fruit.



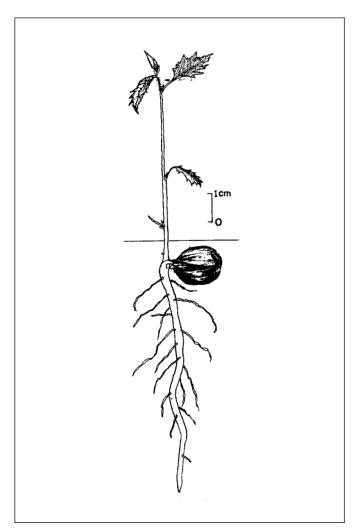
Because some dormancy is apparently induced by drying the nuts, seeds of hazel species were once thought to be recalcitrant and intolerant of any drying (Hong and Ellis 1996). Recommendations usually were to keep the hazelnuts moist after collection and store them moist over winter (stratification) before planting in the spring (Heit 1967; NBV 1946). Seeds of hazel species are now considered as orthodox in storage behavior, even though moist storage will prevent deep embryo dormancy for at least several months. Seeds of this genus will also remain viable for a year in

unsealed containers at room temperature. Most of the viability of American hazelnut and some of beaked hazelnuts (Brinkman 1974) will be retained if seeds are stored in sealed containers at 5 °C. There are no long-term storage data for hazelnuts.

Pregermination treatments. Newly harvested hazelnuts are not dormant, but inhibitors present in the testa and pericarp are carried to the cotyledons and subsequently through the cotyledonary petioles into the embryonic axis (Bradbeer 1978; Jarvis 1975). Numerous studies have been

carried out on the nature of dormancy in European hazel, with most of them concerning the balance of gibberellins and inhibitors and starch synthesis (Arias and others 1976; Bradbeer and Pinnfield 1966; Jarvis 1975; Jarvis and Wilson 1978; Jeavons and Jarvis 1984; Li and Ross 1990). Stratification remains the method used to overcome dormancy, however. Hazel seeds require 2 to 6 months of prechilling before germination will occur (Heit 1968a&b). Three months of cold stratification has proven effective (Dirr and Heuser 1987). Stratification removes the block to gibberellin biosynthesis which begins when the seed is transferred to higher temperatures (Bradbeer and others 1978). In nurseries this can be accomplished by fall-sowing or by stratifying outdoors over winter before planting. Seeds may benefit from alternations of warm and cold stratification. Freshly harvested seeds of European hazel that were warm stratified for 3 weeks followed by 3 weeks at 4 °C germinated best (Dirr and Heuser 1987).

Figure 3—Corylus cornuta var. californica, California hazel: seedling development 30 days after germination.



Germination tests. Germination is hypogeal (figure 3). The seeds have a dormant embryo and germinate slowly without pretreatment. In one experiment, unstratified seeds of American hazel germinated throughout a year (Brinkman 1974). Giberillic acid (10⁻⁴ M) applied to European hazel seeds increased the germination from 64% for the control to 86% at 20 °C (Arias and others 1976). Seedlots of this species soaked in ethanol and then 0.1% (w/v) mercuric chloride, when put in a lighted chamber germinated 70% compared to seedlots germinated in total darkness, which germinated at only 9% (Jeavons and Jarvis 1996). Results of limited tests are listed in table 4.

Viability testing by staining the seeds with tetrazolium chloride (TZ) is the preferred method of ascertaining the seed's quality (ISTA 1993). Seeds should be cracked and soaked in water for 18 hours. After 1 to 2 mm of the cotyledons is cut off at the distal ends and the seeds are split longitudinally, the embryos should be incubated for 12 to 15 hours in 1% TZ, or 18 to 24 hours in a 0.5% solution. Some unstained tissue is allowed in viable seeds, but interpretation is difficult. Standard germination tests can also be performed once the pericarp is removed and the seeds are prechilled for 2 months at 3 to 5 °C (ISTA 1993).

Nursery practice. Although spring-sowing of stratified seeds is feasible, most nurseries plant hazel seeds in the fall (Sus 1925). In Holland, seeds of European hazel are mixed with moist sand for several months before sowing in the fall (NBV 1946). In Tennessee, good results with this species were obtained by storing fresh seed dry at 3 °C until planting in October; average tree percent was 98 based on 80% viability (Zarger 1968). Two seedlots of American hazel planted in November and December gave tree percents of 63 and 48, based on 70 and 60% viability. Seeds of both species were sown 2.5 cm (1 in) deep in drills and covered with 2.5 to 3.75 cm (1 to 1.5 in) of sawdust. In this report, the seedbeds had been fumigated with methyl bromide; other fumigants are now recommended. If seedling densities are kept low, from 43 to 65/m² (4 to 6/ft²), hazel can be outplanted when 1 year old. European hazel and horticultural varieties are frequently propagated by cuttings, grafting, and tissue culture (Dirr and Heuser 1987).

Hazels are attacked by several fungi. The powdery mildew of hardwoods—*Phyllactinia guttata* (Wallr.:Fr.) Lév. (synonym Phyllactinia corylea (Pers.) P. Karst.)—will defoliate the plant. More serious attacks by the fungal parasite Nematospora coryli Peglion cause malformation of the nuts (Hora 1981). Hazelnuts are also attacked by the brown rot of pome and stone fruits—Monilinia fructigena Honey in Whetzel (synonym Sclerotinia fructigena Aderhold. ex Sacc.)—which enters through punctures caused by Balaninus nuceum, the nut weevil (Hora 1981).

Table 4—Corylus, hazel: germination test conditions and results

| | | | | | Gern | ninative | | | |
|------------------|-----------------------------|-----|--------|--------|------|----------|---------|----------|--------|
| | Germination test conditions | | | energy | | Germ | acity | | |
| | | Tem | ıp (°) | | Amt | | Average | : | Purity |
| Species | Medium | Day | Night | Days | (%) | Days | (%) | Samples | (%) |
| C. americana | Sand | 30 | 20 | 60 | 10 | 30 | 13 | 2 | 96 |
| C. avellana | Sand or germinator | 30 | 20 | 60 | _ | _ | 69 | 13 | 95 |
| C. cornuta | Sand | 30 | 20 | 60 | I | 26 | I | I | 99 |
| var. californica | Sand | 30 | 20 | 90 | _ | _ | 20 | I | 62 |

Sources: Brinkman (1974), NBV (1946), Rafn (1928), Shumilina (1949).

References

- Arias I, Williams PM, Bradbeer JW. 1976. Studies in seed dormancy: 9. The role of gibberellin biosynthesis and the release of bound gibberellin in the post-chilling accumulation of gibberellin in seeds of *Corylus avellana* L. Planta 131: 135–139.
- Bradbeer JW, Pinfield NJ. 1966. Studies in seed dormancy: 3.The effects of gibberellin on dormant seeds of *Corylus avellana* L. New Phytologist 66: 515–523.
- Bradbeer JW, Arias IE, Nirmala HS. 1978. The role of chilling in the breaking of seed dormancy in *Corylus avellana* L. Pesticide Science 9: 184–186. Brinkman KA. 1974. *Corylus* L., hazel, filbert. In: Schopmeyer SC, tech. coord.

Seeds of woody plants in the United States. Agric. Handbk. 450. Washington, DC: USDA Forest Service: 343–345.

- Dirr MA, Heuser CW Jr. 1987. The reference manual of woody plant propagation from seed to tissue culture. Athens, GA:Varsity Press. 239 p. Fernald ML. 1950. Gray's manual of botany. 8th ed. New York: American Book Co. 1632 p.
- Gorshenin NM. 1941. Agrolesomelioratsiya [in Russian: Agro-forest melioration]. 392 p.
- Heit CE. 1967. Propagation from seed: 11. Storage of deciduous tree and shrub seeds. American Nurseryman 126 (10): 12–13, 86–94.
- Heit CE. 1968a. Propagation from seed: 15. Fall planting of shrub seeds for successful seedling production. American Nurseryman 128(4): 8–10, 70–80.
- Heit CE. 1968b. Thirty-five years' testing of tree and shrub seed. Journal of Forestry 66: 632–634.
- Hong TD, Ellis RH. 1996. A protocol to determine seed storage behavior. Tech. Bull. I. Rome: International Plant Genetic Resources Institute. 62 p
- Hora B. 1981. The Oxford encyclopedia of trees of the world. Oxford, UK: Oxford University Press. 288 p.
- Horvath D. 1999. Personal communication. Topeka, IL: Mason State Nursery.
- ISTA [International Seed Testing Association]. 1993. International rules for seed testing. Seed Science and Technology 21 (suppl.): 1–288. Jarvis BC. 1975. The role of seed parts in the induction of dormancy of
- Jarvis BC. 1975. The role of seed parts in the induction of dormancy of hazel (Corylus avellana L.). New Phytologist 75: 491–494.
- Jarvis BC, Wilson DA. 1978. Factors influencing growth of embryonic axes from dormant seeds of hazel (Corylus avellana L.). Planta 138: 189–191.

- Jeavons RA, Jarvis BC. 1984. The breaking of dormancy in hazel seed by pretreatment with ethanol and mercuric chloride. New Phytologist 96: 551–554.
- Li L, Ross JD. 1990. Starch synthesis during dormancy breakage in oilseed of *Corylus avellana*. Annals of Botany 66: 507–512.
- Loiseau J. 1945. Les arbres et la foret. 204 p. Paris.
- Maloney J. 1999. Personal communication. Licking, MO: George O. White Nursery.
- Munz PA,Keck DD. 1959. A California flora. Berkeley: University of California Press. 1681 p.
- NBV [Nederlandsche Boschbouw Vereeniging]. 1946. Boomzaden: handleiding inzake het oogsten, behandelen, bewaren en uitzaaien van boomzaden [in Dutch: Tree seed: handbook on hte collection, extraction, storage, and sowing of tree seed]. Wageningen, The Netherlands: Ponsen and Looijen. 171 p.
- Rafn J & Son. [circa] 1928. Skovfrökontoret's Fröanalyser gennem 40 Aar, 1887–1927. Udfört paa Statsfrökontrollen i Köbenhavn. Copenhagen. 5 p.
- Rosendahl CO. 1955. Trees and shrubs of the Upper Midwest. Minneapolis: University of Minnesota Press. 411 p.
- Shumilina ZK. 1949. Stratifikatsiya semyan drevesnykh i kustarnikovykh porod. Vsesoyuznoe Nauchno-Issledovateľskii Institut Agrolesomelior: Goslestekhizdat, Moskva. [Stratification of seeds of trees and shrubs. Transl. OTS-60-51012, 1961. Springfield, VA: USDC CFSTI, NTIS, 64 p.]
- Sus NI. 1925. Pitomnik [in Russian: The forest nursery]. 27 p.
- Swingle CF, comp. 1939. Seed propagation of trees, shrubs, and forbs for conservation planting. TP-27. Washington, DC: USDA Soil Conservation Service. 198 p.
- Van Dersal WR. 1938. Native woody plants of the United States: their erosion-control and wildlife values. Misc. Pub. 303. Washington, DC: USDA. 362 p.
- USDA. 362 p.
 Vines RA. 1960. Trees, shrubs, and woody vines of the Southwest. Austin:
 University of Texas Press. I 104 p.
- Wappes L. 1932. Wald und Holz ein Nachschlagebuch für die Praxis der Forstwirte, Holzhändler und Holzindustriellen. Volume 1. Berlin: J. Neumann. 872 p.
- Zarger TG. 1968. Personal communication. Tennessee Valley Authority, Division of Forests & Development.

Anacardiaceae—Sumac family

Cotinus P. Mill.

smoketree or smokebush

Paula M. Pijut

Dr. Pijut is a research plant physiologist at the USDA Forest Service's North Central Research Station, Hardwood Tree Improvement and Regeneration Center, West Lafayette, Indiana

Growth habit, occurrence, and use. The genus Cotinus P. Mill—smoketree—includes 3 or 4 species of deciduous, polygamous or dioecious, small trees or shrubs, widely distributed through central and southern Europe to the Himalayas, southwest China, and the southeastern United States (Hillier 1991; Krüssmann 1984). The smoketrees are cultivated primarily for ornamental purposes. The durable wood of American smoketree has been used for fence posts (Koller and Shadow 1991; LHBH 1976) and it also yields a yellow dye that was widely used during the Civil War (Vines 1960). Common smoketree is used in Bulgarian medicine for its anti-inflammatory, antibacterial, and wound-healing properties (Tsankova and others 1993). The 2 species of interest are described in table 1.

Common smoketree is an upright, spreading, multistemmed shrub that is grown because of its many ornamental landscape qualities and its adaptability to widely divergent soils and pH ranges (Dirr 1990). Several cultivars produce a long period of midsummer floral and fruit ornamentation, showy plumose inflorescences, and vivid autumn foliage color (Dirr 1990; Hillier 1991; Koller and Shadow 1991; Krüssmann 1984). Of special note are 'Nordine Red', the hardiest of the purple-leaf smokebushes, and 'Royal Purple', a cultivar with rich maroon-red foliage and purplish red inflorescences (Dirr 1990). The foliage of this last culti-

var accumulates anthocyanin pigments in response to ultraviolet light of wavelengths between 300 and 400 nm and low temperatures (Oren-Shamir and Levi-Nissim 1997).

American smoketree is a large, upright shrub or small, round-headed tree with bluish to dark green leaves that turn a brilliant yellow, orange, red, and reddish purple color in the fall (Dirr 1990). The bark of the American smoketree is a beautiful gray to gray-brown, and scaly mature trunks (that is, with a fishlike scale effect), providing pattern and detail in the winter landscape (Dirr 1990; Koller and Shadow 1991). For a review of *Cotinus* and discussion of selected cultivars, see Tripp (1994).

Flowering and fruiting. The small, usually infertile, yellowish flowers, which bloom in June to July (April to May for American smoketree), are borne in large, terminal panicles (Krüssmann 1984). The pedicels and peduncles lengthen after flowering and are clad with fine hairs, creating the smokelike effect that gives the plant its common name (LHBH 1976). The plumelike inflorescences often persist through September (Dirr 1990). The fruit (figures 1 and 2) is a dry, reticulate drupe about 3 to 6 mm in length, light red-brown in color (ripening to near black), containing a thick, bony stone (Rudolf 1974). Seedcrops are produced annually but are often poor. The kidney-shaped drupe ripens in the fall, which is usually August to October for common

| Scientific name(s) | Common name(s) | Occurrence | Growth habit | Height (m) | Year first cultivated |
|---|---|---|-----------------|---------------|-----------------------|
| C. coggygria Scop. C. americanus Nutt. C. cotinoides (Nutt. ex Chapm.) Britt. | common smoketree, smokebush, European smoketree, Venetian sumac | Central & S Europe, Himalayas & to SW China | Shrub | 2.5–4.6 | 1656 |
| C. obovatus Raf. | American smoketree, yellowwood | Tennessee, S to Alabama & Missouri, W to Texas | Tree | 6.1–9.1 | 1882 |

Figure I—Cotinus obovatus, American smoketree: seeds.

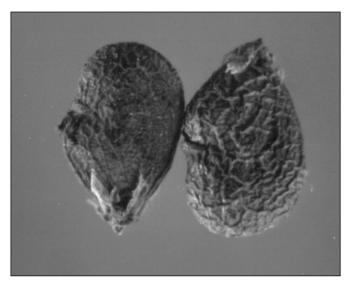
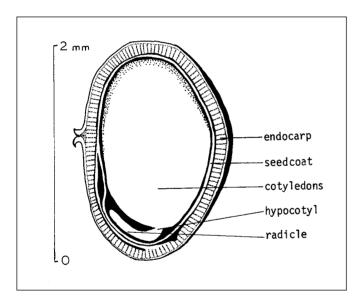


Figure 2—*Cotinus obovatus*, American smoketree: longitudinal section through a seed.



smoketree and June to September for American smoketree (Rudolf 1974).

Collection of fruits; extraction, cleaning, and storage of seeds. The fruits should be harvested by hand as soon as they are ripe (Rudolf 1974). Seeds of common smoketree that are collected green during late August–September and sown immediately can produce high germination percentages the following spring (Dirr and Heuser 1987). Seeds collected from purple-leaf forms produce a mixture of green-leaf and purple-leaf seedlings (Dirr and Heuser 1987). Dry fruits should be run through a hammermill and the debris fanned out (Rudolf 1974). The number of cleaned

seeds per seed weight for common smoketree ranges between 99,978 to 118,999/kg (45,350 to 53,978/lb) with 75% germination and 97% purity, depending upon cleaning techniques (Allen 1994). The average number of cleaned seeds per weight for American smoketree is 111,111/kg (50,400/lb) (Rudolf 1974).

Information on smoketree seed storage is limited, but the indications are strong that these seeds are orthodox in storage behavior. One report states that seeds of common smoketree can be stored dry for several years in open or sealed containers at room temperature (Heit 1967, cited by Rudolf 1974). However, the best practice is to store dry seeds in a metal or rigid plastic container that is then sealed and stored in a refrigerator at 0 to 5 °C (Macdonald 1986). Seeds stored in this manner will be viable for a number of years.

Pregermination treatments. Smoketree seeds have both a hard seedcoat and an internal dormancy, thus causing slow and irregular germination. Seeds can be stimulated to germinate more uniformly by sulfuric acid scarification followed by cold stratification (table 2). Seeds from a recent introduction (Dummer hybrids) that were acid-scarified for 3 hours (no cold stratification given) and then planted germinated in 12 days (Dirr 1990).

Germination tests. Pretreated smoketree seeds may be tested for 30 days in sphagnum flats or in seed germinators (Rudolf 1974). Average test results for 2 species are shown in table 3. Tetrazolium staining can be used for rapid estimates. Seeds should be soaked in water for 24 hours before breaking open the seed coat and staining 24 hour at 30 °C in a 1% solution (Enescy 1991).

Nursery practice and seedling care. Smoketree seeds are fall-sown without pretreatment if the fruits are slightly green (Dirr 1990; Macdonald 1986; Rudolf 1974) or with pretreatment in the spring at a rate of $430/\text{m}^2$ ($40/\text{ft}^2$) (Rudolf 1974). The seed should be covered with 6 to 9 mm ($^{1}/_{4}$ to $^{3}/_{8}$ in) of soil, and fall-sown beds should be mulched with sawdust (Rudolf 1974). Seedlings may be planted as 1+0 stock (Rudolf 1974).

Several references noted that common smoketree should be propagated by vegetative methods, because many seedlings are male plants lacking the showy flowering panicles (Dirr 1990; Dirr and Heuser 1987; Hartmann and others 1990; Macdonald 1986). In general, softwood cuttings taken in early June to July, treated with 1 to 3 g/liter (1,000 to 3,000 ppm) indole-3-butyric acid solution, and placed in a well-drained medium under mist will root in about 4 to 8 weeks (Blakesley and others 1991, 1992; Dirr 1990; Dirr and Heuser 1987; Hartmann and others 1990; Kelley and

| Table 2—Cotinus, smoketree: seed pregermination treatments | | | | | | | | |
|--|---|---------------------------|-----------|-------|--|--|--|--|
| | Scarification | Stratification treatments | | | | | | |
| Species | in H ₂ SO ₄ (min) | Moist medium | Temp (°C) | Days | | | | |
| C. coggygria | 30 | Sand | 3 | 45–60 | | | | |
| 33, 3 | 30/60 | Sphagnum moss | 5 | 90 | | | | |

Peat

Plastic bag

Sources: Dirr and Heuser (1987), Gonderman and O'Rourke (1961), Heit (1968) cited by Rudolf (1974), Stilinovic and Grbic (1988).

20/80

20/40

| Table 3 —Cotinus, smoketree: | permination test conditions and | results with pretreated seed |
|-------------------------------------|---------------------------------|------------------------------|
| Table 5 Courtas, Sillored CC. | germinación cese condicións and | ricourts with producted occu |

| | Germination test conditions | | | | | | | | |
|--------------|-----------------------------|----------|----------|----------|------------------|------|-------------|---------|----------|
| | | Tem | ıp (°C) | | Germination rate | | Germination | | Sound- |
| Species | Medium | Day | Night | Days | % | Days | % | Samples | ness (%) |
| C. coggygria | Germinator Sphagnum | 20 21 | 20 21 | 30 21 | _ | | 80 93 | 2 2 | 70 — |
| C. obovatus | Kimpak in germinator | 30* | 20 | 46 | 37 | 11 | 39 | 3 | 60† |

Source: Rudolf (1974). * With light for 8 hours.

C. obovatus

Foret 1977; Macdonald 1986; Siftar 1981). Rooted cuttings must be overwintered without disturbance and transplanted in the spring. Spellerberg (1985, 1986) reported improved shoot growth and higher rooting percentages of common smoke tree cv. 'Royal Purple' cuttings when they were taken in April from mother plants forced under glass than cuttings taken in June from outdoor-grown plants. After rooting, shoot growth was promoted by longer photoperiods, higher

carbon dioxide levels, and gibberellic acid treatments. Howard (1996) reported that rooting of 'Royal Purple" cuttings was confined to the period of active shoot growth (late May to early August), and a small benefit was noted with severe stock plant pruning. Common smoketree can also be successfully propagated by French or continuous layering (Macdonald 1986).

60-80

60

References

- Allen DH. 1994. Personal communication. Sandwich, MA: FW Schumacher Co., Inc.
- Blakesley D, Weston GD, Elliott MC. 1991. Endogenous levels of indole-3acetic acid and abscisic acid during the rooting of Cotinus coggygria cuttings taken at different times of the year. Plant Growth Regulation 10(1):
- Blakesley D, Weston GD, Elliot MC. 1992. Increased rooting and survival of Cotinus coggygria cuttings from etiolated stock plants. Journal of Horticultural Science 67(1): 33–37.
- Dirr MA. 1990. Manual of woody landscape plants: their identification, ornamental characteristics, culture, propagation, and uses. Champaign, IL: Stipes Publishing Company. 1007 p.
- Dirr MA, Heuser CW Jr. 1987. The reference manual of woody plant propagation: from seed to tissue culture. Athens, GA.: Varsity Press. 239 p
- Enescy V. 1991. The tetrazolium test of viability. In: Gordon, AG, Gosling P, Wang BSP, eds. Tree and shrub seed handbook. Zurich: International Seed Testing Association: 9, I–I9.

- Gonderman RL, O'Rourke FLS. 1961. Factors affecting the germination of Koelreuteria seed. Combined Proceedings of the International Plant Propagators Society 11: 98-109.
- Hartmann HT, Kester DE, Davies FT. 1990. Plant propagation: principles and practices. Englewood Cliffs, NJ: Prentice Hall. 647 p.
- Heit CE. 1967. Propagation from seed: 11. Storage of deciduous tree and
- shrub seeds. American Nurseryman 126 (10): 12–13, 86–94. Hillier Nurseries (Winchester) Ltd. 1991. The Hillier manual of trees and shrubs. Melksham, Wiltshire, UK: Redwood Press. 704 p.
- Howard BH. 1996. Relationships between shoot growth and rooting of cuttings in three contrasting species of ornamental shrub. Journal of Horticultural Science 71(4): 591–605.
- Kelley JD, Foret JE. 1977. Effect of timing and wood maturity on rooting of cuttings of Cotinus coggygria 'Royal Purple'. Combined Proceedings of the International Plant Propagators Society 27: 445-449.
- Koller GL, Shadow DO. 1991. In praise of the American smoke tree. Arnoldia 51(4): 55-58.
- Krüssmann G. 1984. Manual of cultivated broad-leaved trees and shrubs. Volume A-D. Beaverton, OR: Timber Press. 448 p.

[†] Purity was 96%.

- LHBH [Liberty Hyde Bailey Hortorium]. 1976. Hortus third: a concise dictionary of plants cultivated in the United States and Canada. New York: Macmillan Publishing. 1290 p.
- Macdonald B. 1986. Practical woody plant propagation for nursery
- growers. Portland, OR: Timber Press. 669 p.
 Oren-Shamir M, Levi-Nissim A. 1997. UV-light effect on the leaf pigmentation of Cotinus coggygria 'Royal Purple'. Scientia Horticulturae 71(1/2):
- Rudolf PO. 1974. Cotinus, smoketree. In: Schopmeyer CS, tech. coord. Seeds of woody plants in the United States. Agric. Handbk. 450. Washington, DC: USDA Forest Service: 346-348.
- Siftar A. 1981. Ucinek kinetina (6-furfurilaminopurin), IBA (indol maslene kisline) in fenofaz na induciranje adventivnih korenin pri zelenih potaknjencih rdecelistnega ruja (Cotinus coggygria Scop. 'Royal Purple') v pogojih meglenja [in Slovenian, with English summary: Effect of kinetin (6-furfurilamino purin), IBA (indolebutyric acid) and phenophases on induction of adventitious roots in Venetian sumach softwood cutting (Cotinus coggygria Scop. 'Royal Purple') under mist spray conditions]. Zbornik Biotehniske Fakultete Univerze E.K. v Ljubljani 37: 177–212.
- Spellerberg B. 1985. Verbesserung des Vermehrungserfolges bei Schwer vermehrbaren Laubgeholzen: I. Der Einfluss des Vermehrungsklimas auf Inhaltsstoffe und weiteres Wachtum der bewurzelten Stecklinge [in German, with English summary: Improved propagation of difficult-to-root deciduous ornamental shrubs: I. Influence of climate on carbohydrate contents and continuous growth of rooted cuttings]. Gartenbauwissenschaft 50(2): 71-77.

- Spellerberg B. 1986. Verbesserung des Vermehrungserfolges bei Schwervermehrbaren Laubgeholzen: 2. Stecktermin und wachstumsfordernde Mabnahmen fuer Austriebsleitung und anschliebende Ueberwinterungsrate der bewurzelten stecklinge. [In German, with English summary: Improved propagation of difficult-to-root deciduous ornamental shrubs. 2. Effects of date of sticking and growth stimulating treatments on bud burst and overwintering of rooted cuttings]. Gartenbauwissenschaft 51(4): 159-165.
- Stilinovic S, Grbic M. 1988. Effect of various presowing treatments on the germination of some woody ornamental seeds. Acta Horticulturae 226(1): 239–245.
- Tripp KE. 1994. Considering Cotinus. Arnoldia 54(2): 20-30.
- Tsankova ET, Dyulgerov AS, Milenkov BK. 1993. Chemical composition of the Bulgarian sumac oil. Journal of Essential Oil Research 5: 205–207.
- Vines RA. 1960. Trees, shrubs and woody vines of the Southwest. Austin: University of Texas Press. 1104 p.

Rosaceae—Rose family

Cotoneaster Medik.

cotoneaster

Paul E. Slabaugh and Nancy L. Shaw

Dr. Slabaugh (deceased) retired from the USDA Forest Service's Rocky Mountain Forest and Range Experiment Station; Dr. Shaw is a research botanist at the USDA Forest Service's Rocky Mountain Research Station, Forestry Sciences Laboratory, Boise, Idaho

Growth habit, occurrence, and use. The genus Cotoneaster includes about 50 species of shrubs and small trees native to the temperate regions of Europe, northern Africa, and Asia (excepting Japan) (Cumming 1960). Growth habits range from nearly prostrate to upright. Coldhardy types are more or less deciduous, whereas those native to warmer regions are evergreen (Heriteau 1990). Cotoneasters are valued as ornamentals for their glossy green foliage, attractive fruits, and interesting growth habits. Fall foliage color is often a showy blend of orange and red. Cotoneasters are adapted to sunny locations with moderately deep and moderately well-drained silty to sandy soils. Several hardy species are commonly used in mass plantings, hedges, shelterbelts, wildlife plantings, windbreaks, recreational areas, and along transportation corridors on the northern Great Plains, the southern portions of adjoining Canadian provinces, and occasionally in the Intermountain region and other areas (Plummer and others 1968; Shaw and others 2004; Slabaugh 1974). They require little maintenance and provide ground cover, soil stabilization, snow entrapment, and aesthetic values. Peking cotoneaster provides food and cover for wildlife (Johnson and Anderson 1980; Kufeld and others 1973; Leach 1956; Miller and others 1948). Six species used in conservation plantings are described in table 1 (Hoag 1965; Nonnecke 1954; Plummer and others 1977; Rheder 1940; USDA SCS 1988; Zucker 1966). Use of cotoneasters in some areas may be limited due to their susceptibility to fire blight (infection with the bacterium Erwinia amylovora), borers (Chrysobothris femorata (Olivier)), lace bugs (Corythucha cydonia (Fitch)), and red spiders (Oligonychus platani (McGregor)(Griffiths 1994; Krüssmann 1986; Wyman 1986).

Cotoneasters are apomictic and will, therefore, propagate true from seed (Wyman 1986). However, because of the apomictic habit, many variants occur within each species (Everett 1982). This variability has been exploited in cultivar

| Scientific name & synonym(s) | Common name(s) | Occurrence |
|--|--|--|
| C. acutifolius Turcz. C. acutifolia Turcz. C. pekinensis Zab. | Peking cotoneaster | North China; introduced from North Dakota to Nebraska & upper mid-West, S Canadian prairie provinces |
| C. apiculatus Rehd. & Wilson C. apiculata Rehd. & Wilson | cranberry cotoneaster | W China; introduced from North Dakota to Nebraska & upper mid-West |
| C. horizontalis Dcne. C. davidiana Hort. | rock cotoneaster, rockspray cotoneaster, quinceberry | W China; introduced from North Dakota to Nebraska & upper mid-West, S central Washington |
| C. integerrimus Medic. C. vulgaris Lindl. | European cotoneaster | Europe, W Asia, Siberia |
| C. Iucidus Schltdl. C. acutifolia Lindl., not Turcz. C. sinensis Hort. | hedge cotoneaster | Altai Mtns & Lake Baikal region of Asia |
| C. niger (Thunb.) Fries | black cotoneaster, | Europe to NE & central Asia, introduced from |
| C. melanocarpus Lodd. | darkseed cotoneaster | North Dakota to Nebraska |

development (Krüssmann 1986; LHBH 1976). A number of hybrids have also been developed as ornamentals.

Flowering and fruiting. Cotoneaster flowers are perfect, regular, and white to pink. They develop singly or several to many together in corymbs produced at the ends of leafy lateral branchlets. Flowers are small, but in some species attractive due to their abundance. Fruits are black or red berrylike pomes that ripen in late summer or early fall and often persist into winter (Wyman 1949) (figure 1). The fruits contain 1 to 5 seeds (Rehder 1940) (figures 2 and 3), averaging 3 for Peking, hedge, and black cotoneasters; 2 for cranberry and rock cotoneasters; and 2 or 3 for European cotoneasters (Uhlinger 1968, 1970). Phenological data are provided in table 2.

Collection of fruits. Ripe fruits are collected by hand stripping or flailing in early autumn, preferably after leaf fall. Fruit firmness and color (table 3) are good criteria of ripeness. Leslie (1954) recommends that fruits of Peking, hedge, and black cotoneasters be collected slightly green. The minimum fruit-bearing age of hedge cotoneaster is 3 years. Fruit crops are produced annually.

Extraction, cleaning, and storage of seeds. Seeds may be extracted by macerating fresh fruits and skimming off or screening out the pulp. Seeds are best cleaned while fresh, because it is difficult to remove dry fleshy material by maceration. Most empty seeds can be eliminated by floating the seedlot twice in water (Uhlinger 1968, 1970). Seeds may be removed from dried fruits by abrasion (Slabaugh 1974) and the debris separated using a 2-screen fanning machine. Number of seeds per weight for 3 species are provided in table 4. About 0.5 kg (1 lb) of cleaned seeds of European cotoneaster are obtained from 2.7 kg (6 lb) of fruits (USDA SCS 1988). Seeds of the cotoneasters are orthodox in storage behavior. Leslie (1954) and USDA SCS (1988) recommend that seeds of cotoneasters be stored dry in sealed containers in a cool place. Seeds of European cotoneaster, however, can be stored in an unheated warehouse for at least 16 years without loss of viability (Jorgensen 1996; Plummer 1968).

Pregermination treatments. Seeds of many cotoneasters exhibit double dormancy due to their hard, impermeable seedcoats and the physiological condition of their embryos. First-year germination is enhanced by acid scarification followed by warm incubation and wet prechilling (USDA SCS 1988) (table 5). Addition of a commercial compost activator to the wet prechilling medium reportedly improved emergence of spreading cotoneaster—

C. divaricatus Rehd. & Wilson (Cullum and Gordon 1994).

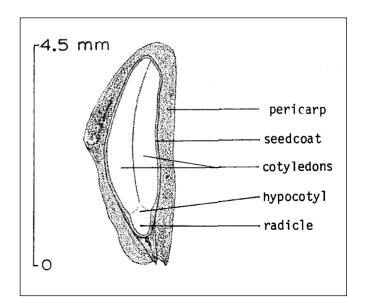
Figure I—Cotoneaster, cotoneaster: fruits.



Figure 2—*Cotoneaster*, cotoneaster: seeds (**from top to bottom**) of *C. apiculanyus*, cranberry cotoneaster; *C. horizontalis*, rock cotoneaster; *C. lucidus*, hedge cotoneaster; *C. niger*, blackcotoneaster.



Figure 3—Cotoneaster horizontalis, rock cotoneaster: longitudinal section through a seed.



| Species | Location | Flowering | Fruit ripening | Seed dispersal |
|-----------------|----------------|-----------|----------------|----------------|
| C. acutifolius | N Great Plains | May-June | Sept-Oct | Sept-winter |
| C. apiculatus | S Michigan | May-June | Aug-Sept | Fall-winter |
| C. horizontalis | _ | June | Sept-Nov | Sept-winter |
| C. integerrimus | Great Plains | May-June | Aug-Sept | _ |
| C. lucidus | North Dakota | May-June | Sept | _ |
| C. niger | _ | May-June | <u> </u> | _ |

| | Height at | Year first | | |
|-----------------|--------------|------------|----------------------|---------------------|
| Species | maturity (m) | cultivated | Flower color | Color of ripe fruit |
| C. acutifolius | 1.8–3.9 | 1883 | Pink | Black |
| C. apiculatus | 0.3-1.5 | 1910 | Pink | Scarlet |
| C. horizontalis | 0.9-1.2 | 1880 | White-pink | Light to dark red |
| C. integerrimus | 1.2-3.6 | _ | Pinkish | Red |
| C. lucidus | 1.8-2.7 | 1840 | White, tinged w/pink | Black |
| C. niger | 1.5-2.4 | 1829 | Pinkish-white | Blackish red |

| | Cleaned seeds/weight | | | | | |
|-----------------|----------------------|---------------|---------|--------|--|--|
| | Rai | nge | Average | | | |
| Species | /kg | /lb | /kg | /lb | | |
| C. acutifolus | 48,466–58,212 | 21,984–26,405 | 59,300 | 26,900 | | |
| C. horizontalis | _ | _ | 141,094 | 64,000 | | |
| C. integerrimus | | _ | 35,274 | 16,000 | | |
| C. lucidus | _ | - | 51,560 | 23,390 | | |

| | Immersion time in | Wet prechill at 4 °C | | | |
|-----------------|---|----------------------|---------------|--|--|
| Species | conc H ₂ SO ₄ (min) | Medium | Period (days) | | |
| C. acutifolius | 10–90 | Peat | 30–90 | | |
| C. apiculatus | 60–120 | Sand & peat | 60–90 | | |
| C. horizontalis | 90-180 | Peat | 90–120 | | |
| C. integerrimus | 120 | <u> </u> | 120* | | |
| C. lucidus | 5–20 | Sand & perlite | 30–90 | | |
| C. niger | 10–90 | Peat | 30–90 | | |

Sources: Dirr and Heuser (1987), Fordham (1962), Leslie (1954), McDermand (1969), Slabaugh (1974), Smith (1951), Uhlinger (1968, 1970), USDA SCS (1988).

*Wet prechilling was preceded by 90 days of warm incubation at 21 °C.

Duration of effective pretreatments varies with species, seedlot, and year due to differences in seedcoat thickness and degree of embryo dormancy. Meyer (1988), for example, found that seeds of cranberry and spreading cotoneasters scarified for 1.5 hours in concentrated sulfuric acid germinated over an increasing range of incubation temperatures as the duration of wet prechilling at 2 °C increased from 0 to 4 months. After 4 months of prechilling, germination of both species occurred at constant incubation temperatures from 4.5 to 26.5 °C. This variability in response adds to the difficulty of securing prompt, consistent germination (Uhlinger 1968, 1970).

Germination tests. Table 6 lists germination test conditions and results for 4 cotoneaster species (see table 5 for pretreatments). The effect of light on germination of seeds of Peking, hedge, and black cotoneasters varies among seedlots, but germination of black cotoneaster was generally improved by exposure to cool-white fluorescent light (Uhlinger 1968, 1970). Pretreatment with gibberellic acid partially replaced the effect of light (Uhlinger 1968, 1970).

Because of the dormancy in these seeds, the International Seed Testing Association recommends use of tetrazolium staining rather than germination tests for evaluation of seed quality (ISTA 1993). Seeds are stained by first soaking them in water for 18 hours, then removing the distal third of the seeds with a transverse cut; and finally placing the seeds in a 1.0% solution of tetrazolium chloride for 20 to 24 hours. Viable seeds usually stain completely, but seeds are considered viable if only the radicle tip and the distal third of the cotyledons are unstained (ISTA 1993).

The excised embryo method may also be used to test seed germinability of spreading cotoneaster (Smith 1951). Seeds are first scarified in sulfuric acid for 3 hours, then soaked in 27 °C tapwater for 2 days before the embryos are excised and incubated under conditions favorable for germination.

Nursery practice. Seeds of cotoneaster species may be given appropriate scarification pretreatments and seeded in midsummer to provide the warm incubation and overwinter wet-prechilling required to relieve dormancy and permit germination in the spring. Scarified seeds provided with warm incubation pretreatment in the laboratory may be fallplanted; however, scarification, warm incubation, and wet prechilling in the laboratory are required for spring-planting. A seeding rate of 250 seeds/m² (23/ft²) is recommended for producing lining-out stock of rock cotoneaster (Macdonald 1993); 100 to 130 seeds/m² (10 to 12/ft²) are recommended for European cotoneaster var. 'Centennial' (USDA SCS 1988). Seeds of this variety are planted 0.3 cm (0.1 in) deep and covered with 1.5 to 2 cm (3/5 to 4/5 in) of soil (USDA SCS 1988). European and hedge cotoneaster seedbeds may be mulched with hay or other suitable material (Hinds 1969; USDA SCS 1988). Filtered shade until August is recommended for seedlings of Peking, hedge, and black cotoneasters (Leslie 1954). For hedge cotoneaster, an average seedling yield of 30% was obtained in a North Dakota nursery (Hinds 1969). Seedlings of this species are usually ready for outplanting after 2 growing seasons.

Cotoneasters are propagated vegetatively from softwood and occasionally from hardwood cuttings (Dirr and Heuser 1987; Wyman 1986). Cuttings are taken from June to August (Dirr and Heuser 1987) and treated with 1,000 to 3,000 ppm IBA. Macdonald (1993) recommended that heel cuttings be used when evergreen species are rooted in cold frames. Cuttings, particularly those of evergreen species, root readily and are easily transplanted and overwintered. Layering and grafting are also used to obtain small numbers of plants.

Field planting. Nursery stock is generally used to establish conservation plantings. Wildland seedings of Peking cotoneaster have been only marginally successful

| | Gern | Germination test conditions | | | | Percentage germination | | |
|-----------------|-------------|-----------------------------|-----|--------|------|------------------------|-----------|--|
| | Daily | | Tem | p (°C) | | Avg | | |
| Species | light (hrs) | Medium | Day | Night | Days | (%) | Samples # | |
| C. acutifolius | 9 | Wet paper | 25 | 10 | _ | 70–80 | _ | |
| C. horizontalis | 24 | Wet paper | 27 | _ | _ | 100 | _ | |
| | 24 | Sand | 30 | 20 | 100 | 30 | 5+ | |
| C. lucidus | 9 | Wet paper | 25 | 10 | _ | 70 | _ | |
| C. niger | 9 | Wet paper | 25 | 10 | _ | 80 | _ | |

(Shaw and others 2004). Germination is erratic and seedlings grow slowly, particularly if the site is not kept weed-free.

Bareroot plantings of European cotoneaster Centennial may be established using 1+0 or 2+0 bareroot seedlings with stem diameters of 0.5 to 1.3 cm ($\frac{1}{5}$ to $\frac{1}{3}$ in) just

above the root collar (USDA SCS 1988). Seedlings should be planted in fallowed ground at 1.2- to 1.5-m (4- to 5-ft) spacings immediately after the soil thaws in spring. At least 5 years of weed control are often required. Average survival ranges from 70 to 95% (USDA SCS 1988). Fruit-producing stands are obtained in 3 to 4 years.

References

- Cullum FG, Gordon AG. 1994. Dormancy release of tree and shrub seeds using a compost activator pretreatment. Combined Proceedings of the International Plant Propagators' Society 43: 125-130.
- Cumming WA. 1960. Germination studies with Cotoneaster lucida being conducted at the Canada Experimental Farm, Morden, Manitoba. Western Canadian Society of Horticulture Report Proceedings 16: 43-44
- Dirr MA, Heuser CW Jr. 1987. The reference manual of woody plant propagation. Athens, GA: Varsity Press. 239 p.
- Everett TH, ed. 1982. The New York Botanical Garden illustrated encyclopedia of horticulture. Volume 10. New York: Garland Publishing: 893–897.
- Fordham Al. 1962. Methods of treating seeds at the Arnold Arboretum. Plant Propagators' Society Proceedings 1962: 157-163.
- Griffiths M. 1994. Index of garden plants. Portland, OR: Timber Press. 1234 p.
- Heriteau J. 1990. The National Arboretum book of outstanding garden plants. New York: Simon and Schuster. 292 p.
- Hinds LW. 1969. Personal communication. Bismarck, ND: Lincoln-Oakes Nurseries.
- Hoag DG. 1958. Hardy cotoneasters for North Dakota. Bulletin of the North Dakota Agricultural Experiment Station 20: 30-33.
- Hoag DG. 1965. Trees and shrubs for the northern plains. Minneapolis:
- Lund Press. 376 p.

 Jew A. ed. 1994. The new Royal Horticultural Society dictionary of gar-Huxley A, ed. 1994.
- ISTA [International Seed Testing Association]. 1993. Rules for testing seeds: rules 1993. Seed Science and Technology 21 (Suppl.): 1-259.
- lohnson TK, Anderson ES. 1980. Conservation planting handbook for Wyoming and Colorado. Laramie: University of Wyoming, Agriculture Extension Service. 123 p.
- Jorgensen K. 1996. Personal communication. Ephraim, UT: Utah Division of Wildlife Resources.
- Krüssman G. 1986. Manual of cultivated broad-leaved trees & shrubs. Volume 3, PRU-Z. Portland, OR: Timber Press. 510 p.
- Kufeld RC, Wallmo OC, Feddema C. 1973. Foods of the Rocky Mountain mule deer. Res. Pap. RM-111. Fort Collins, CO: USDA Forest Service, Rocky Mountain Forest and Range Experiment Station. 31 p.
- Leach HR. 1956. Food habits of the Great Basin deer herds in California. California Fish and Game 42: 243-308.
- Propagation of cotoneaster. Western Canadian Society of Leslie WR. 1954. Horticulture Report Proceedings 10:88.
- LHBH [Liberty Hyde Bailey Hortorium]. 1976. Hortus third. New York: Macmillan. 1290 p.

- McDermand J. 1969. Personal communication. Bismarck, ND: USDA Soil Conservation Service, Bismarck Plant Materials Center.
- Macdonald B. 1993. Practical woody plant propagation for nursery growers. Volume 1. Portland, OR: Timber Press. 669 p.
- Meyer MM Jr. 1988. Rest and postdormancy of seeds of Cotoneaster species. HortScience 23: 1046-1047.
- Miller HW, Ball CC, Knott NP. 1948. The comparative value of woody plants as food for upland game birds. Biol. Bull. 8. Olympia: Washington State Game Department and USDA Soil Conservation Service. 39 p.
- Nonnecke IL. 1954. A study of climatological influence on plant growth in the Lethbridge area. Western Canadian Horticultural Society Report Proceedings 10:109-113.
- Plummer AP, Christensen DR, Monsen SB. 1968. Restoring big-game range in Utah. Pub. 68-3. Salt Lake City: Utah Division of Fish and Game. 183 p.
- Plummer AP, Monsen SB, Stevens R. 1977. Intermountain range plant names and symbols. Gen. Tech. Rep. INT-38. Ogden, UT: USDA Forest Service, Intermountain Forest and Range Experiment Station. 82 p
- Rehder A. 1940. Manual of cultivated trees and shrubs. 2nd ed. New York:
- Macmillan. 996 p.
 Rosendahl CO. 1955. Trees and shrubs of the upper Midwest. Minneapolis: University of Minnesota Press. 411 p.
- Shaw NL, Monsen SB, Stevens R. 2004. Rosaceous shrubs. In: Monsen SB, Stevens R, Shaw NL, eds. Restoring western ranges and wildlands. Gen. Tech. Rep. RM-136. Provo, UT: USDA Forest Service, Rocky Mountain Research Station.
- Slabaugh PE. 1974. Cotoneaster B. Ehrh., cotoneaster. In: Shopmeyer CS, tech. coord. Seeds of woody plants in the United States. Agric. Handbk. 450. Washington, DC: USDA Forest Service: 349–352.
- Smith BC. 1951. An investigation of the rest period in the seed of the genus Cotoneaster. American Society of Horticulture Science Proceedings 57: 396-400.
- Uhlinger RD. 1968 & 1970. Personal communication. North Platte: University of Nebraska, North Platte Experiment Station.
- USDA SCS [USDA Soil Conservation Service]. 1988. 'Centennial' cotoneaster. Prog. Aid 1406. [Bismarck, ND]: USDA Soil Conservation Service, Bismarck Plant Materials Center. 6 p.
- Wyman D. 1949. Shrubs and vines for American gardens. New York: Macmillan, 442 p.
- Wyman D. 1986. Wyman's gardening encyclopedia. New York: Macmillan.
- Zucker I. 1966. Flowering shrubs. Princeton, NJ: Van Nostrand. 380 p.

Rosaceae—Rose family

Crataegus L. hawthorn, haw, thorn, thorn-apple

F. Todd Lasseigne and Frank A. Blazich

Dr. Lasseigne is executive director of the Paul J. Ciener Botanical Garden, Kernersville, North Carolina; Dr. Blazich is alumni distinguished graduate professor of plant propagation and tissue culture at North Carolina State University's Department of Horticultural Science, Raleigh, North Carolina

Growth habit, occurrence, and uses. The genus Crataegus L. is a complex group of trees and shrubs native to northern temperate zones (Mabberley 1997), mostly between latitudes 30° and 50°N (Phipps 1983). Although most species can attain tree-sized proportions, hawthorns in general do not form large trees or exist as canopy dominants in forests (Little 1980a&b). Some species are decidedly shrubby, whereas others can grow to heights of 12 m (table 1). There are about 250 currently recognized species, with most native to the New World (about 200 species), and the remainder (about 50 species) native to the Old World (Christensen 1992; Phipps and others 1990). Species native to the United States, as well as those that have been introduced and naturalized and some of those grown horticulturally, are included herein (table 1).

Historically, the taxonomy of the hawthorn genus has been rife with disagreement and confusion. The circumscriptions of species have varied widely, and authors of various floristic treatments have misidentified species that occur in regions treated in their works (Phipps 1998c). The genus has vexed so many authors that early experts on the group termed the situation "the Crataegus problem" (Eggleston 1910; Palmer 1932). Nearly 1,500 "species" were described in North America alone, mostly by W. W. Ashe, C. D. Beadle, and C. S. Sargent, from the 1890s through the 1910s (Christensen 1992; Phipps 1988; Phipps and others 1990; Robertson 1974). Palmer later reduced the number of species of hawthorns, such that only 20 to 100 were recognized, a range followed by subsequent authors (Phipps 1988). Recently, taxonomists have taken a middle approach, recognizing 100 to 200 species in North America (Kartesz 1994a&b; Phipps and others 1990), a larger number than that accepted in treatments of 20 to 30 years ago. Two primary references—Kartesz (1994a) and Phipps and others (1990)—offer the most complete survey of North American hawthorns (excluding Mexico).

Crataegus belongs to the subfamily Maloideae in the Rosaceae, a natural group of complex genera with the ability to interbreed freely (or hybridize), as they all possess the basal chromosome number of 17 (Phipps and others 1991; Robertson 1974; Robertson and others 1991). Authors have long regarded hybridization and apomixis as potential explanatory factors for the speciation phenomenon existing in hawthorns (Phipps 1988; Radford and others 1968; Vines 1960). Robertson (1974) related empirically derived data that implicated apomixis and hybridization as causes of the variation found within the genus. Specifically, he cited (1) widespread occurrence of pollen sterility; (2) cytological proof of triploidy or polyploidy in > 75% of plants observed; (3) similarity between offspring produced from triploid or pollen-sterile plants and parental plants; and (4) the ability of flowers that have stigmas removed at anthesis to set fruit.

Many authors allude to the existence of putative hybrids in New World hawthorns (Elias 1987; Harlow and others 1996; Jacobson 1996; Kartesz 1994a&b; Knees and Warwick 1995; LHBH 1976; Little 1980a&b; Phipps 1984; Vines 1960). However, despite widespread documentation of hybrid species complexes existing in Eurasia (Christensen 1992), few scientifically verified examples of hybrid species in North American hawthorns are known (Phipps 1998a). Several recent studies now demonstrate unequivocal proof that both apomixis and polyploidy are implicated in the complex variation seen in this genus in North America (Dickinson 1985; Muniyamma and Phipps 1979a&b, 1984, 1985; Phipps 1984). Apomixis and hybridization are also known in other Rosaceous genera, including Alchemilla L. (lady's-mantle), Cotoneaster Medik. (cotoneaster), Potentilla L. (cinquefoil), and *Rubus* L. (blackberries and raspberries) (Mabberley 1997).

Around the world, hawthorns are used for a wide range of purposes. Many hawthorn species are grown for their

| Scientific name & synonym(s) | Common name(s) | Occurrence | Height a maturity |
|---|--|--|-------------------|
| | | | (m) |
| C. aestivalis (Walt.) Torr. & Gray | eastern mayhaw, shining, | N Florida & SE Alabama, | 3–12 |
| C. cerasoides Sarg. | may, or apple hawthorn | N to E North Carolina | |
| C. luculenta Sarg.; C. maloides Sarg. C. x anomala Sarg. (pro sp.) | Arnold hawthorn, | Quebec & New England, | 5–10 |
| C. arnoldiana Sarg. | anomalous hawthorn | S to New York | J-10 |
| C. berberifolia Torr. & Gray | barberry hawthorn, bigtree hawthorn | Virginia to Kansas, S to Georgia & Texas | 5–11 |
| C. brachyacantha Sarg. & | blueberry hawthorn, | Arkansas to Oklahoma, S to | 6–15 |
| Engelm. | blue haw, pomette bleu | Mississippi & Texas; Georgia also | |
| C. brainerdii Sarg. | Brainerd hawthorn | Quebec to Michigan, S to New | 2–7 |
| | | England, North Carolina & Ohio | |
| C. calpodendron (Ehrh.) Medik. C. calpodendron var. hispidula (Sarg.) Palmer C. fontanesiana (Spach) Steud. | pear hawthorn, sugar or black hawthorn | Ontario to Minnesota & Kansas, S to Georgia & Texas | 4–6 |
| C. hispidula Sarg.; C. tomentosa L. C. chrysocarpa Ashe var. chrysocarpa | fireberry hawthorn, | Newfoundland to British Columbia, | 5–10 |
| C. brunetiana Sarg. C. doddsii Ramalay; C. faxonii Sarg. C. praecoqua Sarg.; C. praecox Sarg. C. rotundifolia Moench: C. sheridana A. Nelson | roundleaf or golden-fruit hawthorn | S to North Carolina & New Mexico | |
| C. coccinoides Ashe | Kansas hawthorn, Eggert thorn | Indiana to Kansas, S to Arkansas & Oklahoma | 4–7 |
| C. crus-galli L. | cockspur hawthorn, | Quebec to Michigan & | 5–10 |
| C. acutifolia Sarg.; C. bushii Sarg. C. canbyi Sarg.; C. cherokeensis Sarg. C. mohrii Beadle; C.operata Ashe; C.palmeri Sarg C. regalis Beadle; C. sabineana Ashe C. salicifolia Medik. C. signata Beadle C. subpilosa Sarg.; C. vallicola Sarg. C. warneri Sarg. | Newcastle thorn, hog-apple | Kansas, S to Florida & Texas | |
| C. dilatata Sarg. | broadleaf hawthorn, | Quebec to Michigan, S to | 4–8 |
| C. conspecta Sarg. | apple-leaf hawthorn | New York, Kentucky, & Missouri | |
| C. locuples Sarg. | | AL 1 000 W | 7 10 |
| C. douglasii Lindl. C. columbiana Howell | black hawthorn, Douglas or western black hawthorn, black thornberry | Alaska to S California, Ontario to Dakotas, S to Michigan & Nevada | 7–12 |
| C. erythropoda Ashe | cerro, chocolate hawthorn | Wyoming to Washington, | 2–6 |
| C. cerronis A. Nelson | | S to New Mexico & Arizona | |
| C. flabellata (Spach) Kirchn. | fanleaf hawthorn | Maine to Quebec to Michigan, | 4–6 |
| C. densiflora Sarg.; C. grayana Egglest. | | S to Florida & Louisiana | |
| C. flava Ait. | yellow hawthorn summer haw | Maryland & West Virginia, S to Florida & Mississippi | 5–8 |
| C. cullasagensis Ashe | | | |
| C. greggiana Egglest. | Gregg hawthorn | Texas & NE Mexico | 3–6 |
| C. harbisonii Beadle C. intricata Lange | Harbison hawthorn thicket hawthorn, entangled | Tennessee, S to Georgia & Alabama New England to Michigan to | 3–8 1–7 |
| | or Allegheny hawthorn | Missouri, S to Florida & Alabama | 2 1 |
| C. lacrimata Small | Pensacola hawthorn, weeping or sandhill hawthorn | Florida | 3–6 |
| C. laevigata (Poir.) DC. | English hawthorn, English | Central & W Europe | 2–4 |
| C. oxyacantha L., in part C. oxycanthoides Thuill. | midland or English woodland hawthorn | · | |
| C. marshallii Egglest. C. apiifolia (Marshs.) Michaux | parsley hawthorn, parsley haw | Virginia to Illinois, S to Florida & Texas | 2–8 |
| C. mollis (Torr. & Gray) Scheele | downy hawthorn, summer | Ontario to the Dakotas, | 6-12 |
| C. albicans Ashe C. arkansana Sarg. C. brachyphylla Beadle C. cibaria Beadle C. coccinea var. mollis Torr. & Gray C. invisa Sarg.; C. lacera Sarg.; C. limaria Sarg. | hawthorn red haw, turkey-apple | S to Alabama & Texas | |
| C. monogyna Jac. C. oxyacantha L. ssp. monogyna | oneseed hawthorn, single-seed or common | Europe, N Africa, & W Asia | 5–12 |

| Table I —Crataegus, hawthorn: nomenclature, occurrence, and heights at maturity (cor |
|---|
|---|

| Scientific name & synonym(s) | Common name(s) | Occurrence | Height at maturity (m) |
|--|--|--|---------------------------|
| C. nitida (Engelm.) Sarg. C. viridis var. nitida Engelm. | shining hawthorn, glossy hawthorn, & shining thorn | Ohio to Illinois, S to Arkansas | 7–12 |
| C. opaca Hook. & Arn. C. nudiflora Nutt. ex Torr. & Gray | western mayhaw, apple haw, may, or riverflat hawthorn | W Florida to Texas, N to Arkansas | 6–10 |
| C. pedicellata Sarg. var. pedicellata C. aulica Sarg.; C. caesa Ashe C. coccinea L. in part | scarlet hawthorn, Ontario hawthorn | Maine to Michigan, S to Virginia & Illinois; South Carolina & Florida also | 4–8 |
| C. persimilis Sarg. C. laetifica Sarg.; C. prunifolia Pers. | plumleaf hawthorn | New York to Ontario, S to Pennsylvania & Ohio | 7–10 |
| C. phaenopyrum (L. f.) Medik. C. cordata (Mill.) Ait. C. populifolia Walt. C. youngii Sarg. | Washington hawthorn, Virginia hawthorn, Washington thorn, hedge thorn, red haw | New Jersey to Missouri, S to Florida, Mississippi & Louisiana | 4–10 |
| C. piperi Britt. C. chrysocarpa Ashe var. piperi (Britt.) Krushke | Columbia hawthorn, | British Columbia, S to | 4–6 |
| C. columbiana auct. C. columbiana var. columbiana T.J. Howell C. columbiana Howell var. piperi (Britt.) Egg | Piper hawthorn | Idaho & Oregon | |
| C. pruinosa (Wendl. f.) K. Koch C. formosa Sarg. C. georgiana Sarg. C. lecta Sarg.; C. mackenzii Sarg. C. leiophylla Sarg.; C. porteri Britt. C. rugosa (Ashe) Kruschke; C. virella Ashe | frosted hawthorn, waxy-fruited hawthorn | Newfoundland to Wisconsin, S to West Virginia & Oklahoma | 2–8 |
| C. pulcherrima Ashe C. flava Ait., not auctt. C. opima Beadle; C. robur Beadle | beautiful hawthorn | Florida to Mississippi | 4–8 |
| C. punctata Jacq. C. fastosa Sarg. C. punctata var. aurea Ait. C. verruculosa Sarg. | dotted hawthorn, flat-topped, thicket, or large-fruited hawthorn | Quebec to Minnesota & Iowa, S to Georgia & Arkansas | 5–10 |
| C. reverchonii Sarg. | Reverchon hawthorn | Missouri to Kansas, S to Arkansas & Texas | I–8 |
| C. rufula Sarg. | rufous mayhaw | N Florida, SW Georgia, & SE Alabama | 3–9 |
| C. saligna Greene | willow hawthorn | Colorado | 4–6 |
| C. sanguinea Pall. | Siberian hawthorn | E Russia & Siberia, S to Mongolia & China | 5–8 |
| C. spathulata Michx. C. microcarpa Lindl. | littlehip hawthorn, small-fruited or pasture hawthorn | Virginia to Missouri, S to Florida to Texas | 5–8 |
| C. succulenta Schrad. ex Link C. florifera Sarg.; C. laxiflora Sarg. | fleshy hawthorn, longspine or succulent hawthorn | Nova Scotia to Montana, S to North Carolina & Utah | 5–8 |
| C. tracyi Ashe ex Egglest. C. montivaga Sarg. | Tracy hawthorn, mountain hawthorn | Texas & NE Mexico | 3–5 |
| C. triflora Chapman | three-flower hawthorn | Tennessee, S to Georgia & Louisiana | 4–6 |
| C. uniflora Münchh. C. bisculcata Ashe; C. choriophylla Sarg. C. dawsoniana Sarg.; C. gregalis Beadle | dwarf haw, one-flowered hawthorn, & dwarf thorn | New York to Missouri, S to Florida & NE Mexico | 1/2-4 |
| C. viridis L. C. amicalis Sarg. C. ingens Beadle | green hawthorn, southern or tall hawthorn, green haw, green or southern thorn | Pennsylvania to Kansas, S to Florida & Texas | 5–12 |

Sources: Beadle (1913), Brinkman (1974), Dirr (1998), Flint (1997), Foote and Jones (1989), Griffiths (1994), Jacobson (1996), Little (1980a&b), Palmer (1950, 1952), Phipps (1988, 1995, 1998a&b), Phipps and O'Kennon (1998), Phipps and others (1990), Sargent (1933), Strausbaugh and Core (1978), Tidestrom (1933), Vines (1960), Wasson (2001), Weakley (2002).

edible fruits in Asia, Central America, and various Mediterranean countries (Everett 1981; Guo and Jiao 1995; Mabberley 1997; Usher 1974). The fruits of some species contain higher concentrations of vitamin C than do oranges (*Citrus* L. spp.) (Morton 1981).

In recent years, cultivation of may have native to the southeastern United States-including eastern, western, and rufous mayhaws—has increased (Bush and others 1991; Payne and Krewer 1990; Payne and others 1990). Mayhaws are atypical among the hawthorns in their early flowering period (from late February through mid-March) and their early fruit ripening dates (May) (table 2) (Payne and Krewer 1990). At least 12 cultivars have been selected for improved fruit size, yield, and ease of harvest, and these are grown for production of jellies, juices, preserves, and wine. Vitamin contents are comparable to those found in manzanilla (Crataegus mexicana Moc. & Sesse ex DC.) (Payne and others 1990), a species used for medicinal purposes in Central America (Morton 1981). However, until propagation, production, and harvest techniques are improved, limited supplies of fruits derived from orchard-grown plants will necessitate further collection of fruit from native stands (Bush and others 1991). Other North American *Crataegus* species cultivated for fruit production are black, yellow, and downy hawthorns (Mabberley 1997; Usher 1974).

Many hawthorn taxa are grown in North America and Europe solely as ornamental plants because of their small stature, brilliant flowers in spring, and brightly colored fruits in fall (Bean 1970; Christensen 1992; Dirr 1998; Everett 1981; Flint 1997; Griffiths 1994; Jacobson 1996; Knees and Warwick 1995; Krüssmann 1984; Mabberley 1997). In the United States, the most commonly encountered hawthorn taxa in cultivation include Washington, 'Winter King', cockspur, plumleaf, and Lavalle hawthorns ($C. \times lavallei$ Henriq. ex Lav.) (Bir 1992; Dirr 1998; Everett 1981; Flint 1997). One caution, however, is necessary with regard to cultivated hawthorns. Because only a partial understanding of the taxonomy of native populations of hawthorns now exists, especially in North America, it is likely that identities of many cultivated hawthorns may be either incorrect or imprecisely defined.

Hawthorns are important for wildlife. They offer good nesting sites for birds because of their dense branching and their thorns, which deter predators (Martin and others 1961). Fruits of many species are consumed by songbirds, game birds, small mammals, and ungulates (Shrauder 1977). Hawthorns are recommended commonly by professionals as landscaping and shelterbelt plants that can attract wildlife

(Bir 1992; Elias 1987; Foote and Jones 1989; Morgenson 1999; Petrides 1988).

Flowering and fruiting. Flowers always appear after leaf emergence and are borne either in flat-topped inflorescences termed corymbs or in globular inflorescences termed umbels (Phipps 1988). Flower color is usually white, but rarely, pink-flowered variants are found in horticultural selections. From 1 to 25 flowers can be produced per inflorescence (Christensen 1992; Phipps 1988). Flowers usually contain 5 petals and 5 to 20 stamens and have a fetid odor in many species.

Hawthorn fruits are known as pomes, although the seeds and their bony endocarps are termed pyrenes, or nutlets (figures 1 and 2). Between 1 and 5 pyrenes are produced in each pome. Although most species produce flowers in spring and fruits in fall, mayhaws are notable for their early flowering and fruit ripening period. Some species drop fruits in autumn, and others have fruits that persist through winter. Timing of these events is important to horticulturists and wildlife and game managers (table 2).

Collection of fruits, seed extraction, cleaning, and storage. Mature fruits of most hawthorn species are collected readily from the ground in autumn, whereas fruits of species that tend to hold their fruits through the winter must be hand-picked from the trees (Brinkman 1974). Harvested fruits can be macerated to separate the seeds from the fleshy pericarp (Munson 1986). The macerated pericarp material can be removed by water flotation, and the seeds should then be air-dried. Seed yield data are available for only a few species, and there is considerable variability among them (table 3).

As an alternative to macerating the fruits and subsequently storing the seeds, fermenting freshly collected, undried fruits of western mayhaw for 4 or 8 days yielded 93% germination. However, fermentation periods > 8 days adversely affected seed germination (Baker 1991). Most other reports stated that acid scarification and/or cold stratification are obligatory to enhance seed germination. Fermentation treatments may prove extremely beneficial in reducing the time required to produce seedlings of hawthorns. However, further research on a wide range of hawthorns is needed before making general conclusions about the usefulness of such treatments.

After extracting, cleaning, and drying, the seeds should be stored under refrigerated conditions (Dirr and Heuser 1987; Hartmann and others 2002). All indications are that hawthorn seeds are orthodox in storage behavior, but reports on long-term seed viability during storage do not all agree.

| Species | Flowering | Fruit ripening | Color of ripe fruit* |
|--------------------|---------------|----------------|-------------------------------------|
| – C. aestivalis | Mar | May-June | Lustrous, scarlet |
| C. x anomala | May | Sept-Oct | Bright crimson |
| C. berberifolia | Mar-Apr | Oct | Orange with red face |
| C. brachyacantha | Apr–May | Aug | Bright blue with white wax |
| C. brainerdii | May-June | Sept-Oct | Red |
| C. calpodendron | May-June | Sept-Oct | Orange-red to red |
| C. chrysocarpa | May-June | Aug–Sept | Yellow to orange to crimson |
| C. coccinoides | May | Oct | Glossy, dark crimson |
| C. crus-galli | June | Oct | Dull red |
| C. dilatata | May | Sept | Scarlet with dark spots |
| C. douglasii | May | Aug-Sept | Lustrous, black to chestnut-brown |
| C. erythropoda | Apr-May | Oct | Red to wine purple, brown, or black |
| C. flabellata | May | Sept | Crimson |
| C. flava | Apr | Oct | Dark orange-brown or yellow |
| C. greggiana | Apr | Oct–Nov | Bright red |
| C. harbisonii | May | Oct | Bright red or orange-red |
| C. intricata | , May–June | Oct | Greenish or reddish brown |
| C. lacrimata | Apr | Aug | Dull yellow or orange or red |
| C. laevigata | Apr-May | Sept-Oct | Deep red |
| C. marshallii | Apr-May | Oct | Bright scarlet |
| C. mollis | May | Aug-Sept | Scarlet with large dark dots |
| C. monogyna | May | Sept-Oct | Bright red |
| C. nitida | May | Oct | Dull red covered with white wax |
| С. ораса | Feb-Mar | May | Lustrous scarlet with pale dots |
| C. pedicellata | May | Sept | Glossy, scarlet |
| C. persimilis | May-June | Oct | Bright red |
| C. phaenopyrum | May | Sept-Oct | Lustrous scarlet |
| C. þiþeri | May-June | Aug-Sept | Salmon-orange to scarlet |
| C. pruinosa | May-June | Oct-Nov | Dark purple-red |
| C. pulcherrima | Apr–May | Sept-Oct | Red |
| C. punctata | May-June | Sept-Oct | Dull red or bright yellow |
| C. reverchonii | May | Oct | Shiny or dull red |
| C. rufula | Mar-Apr | June-July | Red |
| C. saligna | May | Oct | Red to blue-black |
| C. sanguinea† | May | Aug-Sept | Bright red |
| C. spathulata | Apr-May | Sept-Oct | Red |
| C. succulenta | May-June | Sept—Oct | Bright red |
| C. tracyi | Apr–May | Sept—Oct | Orange-red |
| C. triflora | May | Oct | Red, hairy |
| C. uniflora | Apr-May | Sept-Oct | Yellow to dull red to brown |
| C. viridis | Apr-May | Sept-Oct | Bright red, orange-red, yellow |

Sources: Beadle (1913), Brinkman (1974), Dirr (1998), Everett (1981), Flint (1997), Foote and Jones (1989), Jacobson (1996), Little (1980a&b), Palmer (1950, 1952), Phipps (1988, 1998a), Phipps and O'Kennon (1998), Sargent (1933), Vines (1960).

Dirr and Heuser (1987) stated that seeds of hawthorns, in general, can remain viable for 2 to 3 years in cold storage. St. John (1982), however, noted decreased seed viability in oneseed, cockspur, plumleaf, and scarlet hawthorns after storage for 2 years and recommended that seeds be stored for no more than 1 year. Bir (1992) found decreases in seed viability of Washington hawthorn after cold storage for 1 year. However, Christensen (1992) observed that under natural conditions, seeds of Eurasian species may require from 2 to 6 years to germinate.

Pregermination treatments and germination tests.

Seeds of many hawthorns exhibit double dormancy (Hartmann and others 2002). Therefore, pregermination treatments usually consist of acid scarification followed by a period of cold stratification (Brinkman 1974; Hartmann and others 2002). Many authors also recommend periods of warm stratification for selected species (Brinkman 1974; Dirr and Heuser 1987; Morgenson 1999; St. John 1982; Young and Young 1992). Brinkman (1974) stated that "all" seeds of hawthorns exhibit embryo dormancy, therefore

^{*} Color of ripe fruit is highly arbitrary and varies in interpretation amoung authors due to lack of standardization. Accurate determinations of fruit color cannot be ascertained from herbarium specimens.

 $[\]ensuremath{\dagger}$ Plants growing in Boston, Massachusetts, not in native habitat.

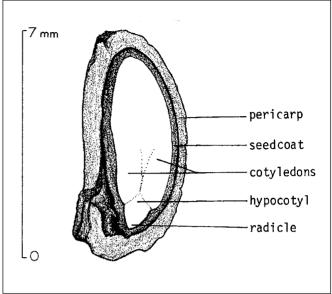
Figure 1—*Crataegus*, hawthorn: cleaned pyrenes (nutlets) of *C. crus-galli*, cockspur hawthorn (**top**), *C. douglasii*, black hawthorn (**second**), *C. mollis*, downy hawthorn (**third**), *C. phaenopyrum*, Washington hawthorn (**fourth**), *C. punctata*, dotted hawthorn (**fifth**), *C. succulenta*, fleshy hawthorn (**bottom**).



requiring cold stratification. This is reflected in the general recommendation by Hartmann and others (2002) that, following acid scarification, seeds should be stratified for 5 months at 4 °C. However, Kosykh (1972) reported that acid scarification and cold stratification for 6 months did not enhance germination of several species of hawthorns occurring in the Russian Crimea. In C. mexicana, cold stratification failed to enhance germination in seeds that were pretreated with 1 or 3 minutes of hot-water soaking at 80 °C (Felipe Isaac and others 1989). The fermentation work by Baker (1991) with western mayhaw also demonstrated high germination percentages without pretreating the seeds via acid scarification or cold stratification. Phipps (1998c) commented that hawthorns native to warm temperate climates possessed only endocarp dormancy, whereas those species native to regions with colder climates displayed embryo dormancy in addition to endocarp dormancy. In a large and geographically widely distributed group such as hawthorn, these different observations are not surprising.

Differences in endocarp thickness have been noted by several authors. Endocarp thickness in oneseed hawthorn varies not only among individual trees, but also over years (St. John 1982). Some species (for example, Washington

Figure 2—*Crataegus*, hawthorn: longitudinal section of a pyrene (nutlet).



hawthorn) lack thickened endocarps and can germinate without acid scarification (Bir 1992; Brinkman 1974; Dirr and Heuser 1987; Hartmann and others 2002). In contrast, other hawthorns exhibit highly thickened endocarps (up to 0.5 cm) and require up to 7 to 8 hours of acid scarification (Dirr and Heuser 1987) before other germination pretreatments can be imposed. Table 4 summarizes pregermination treatments that have been tested on various species of *Crataegus*.

Tipton and Pedroza (1986) studied germination requirements of Tracy hawthorn and failed to achieve germination > 54% in seeds pretreated with acid scarification for up to 4.5 hours, in combination with other pretreatments (table 4). They speculated that a combination of longer durations of acid scarification (for example, > 4.5 hours), lower germination chamber temperatures (for example, < 16 °C), shorter durations of warm stratification (for example, 0 to 60 days), and longer durations of cold stratification (for example, 100 to 322 days) might improve germination in this species. The low germination percentages observed may have been due to embryo decay caused by excessively long periods of warm stratification or high temperatures in the germination chamber, in combination with incomplete modification of the endocarp due to an inadequate duration of acid scarification. Interestingly, some seeds germinated during cold stratification before being placed into the germination chambers.

Morgenson (1999) noted differential responses of 3 hawthorns to acid scarification, as well as warm and cold stratification pretreatments. Specifically, he found that

| | | Seed wt/fruit wt | | Average cle | Average cleaned seeds/wt | |
|----------------|---------------------------|------------------|-----------|-------------|--------------------------|---------|
| Species | Provenance | kg/kg | lb/100 lb | /kg | /lb | Samples |
| C. chrysocarpa | South Dakota | | | 21,500 | 10,750 | ı |
| C. douglasii | Washington, Idaho, Oregon | 0.15 | 15.2 | 45,200 | 22,600 | 6 |
| C. phaenopyrum | _ | _ | _ | 59,600 | 29,800 | I |
| C. punctata | Minnesota | 0.11 | 11.3 | 9,400 | 4,700 | 2 |
| C. sanguinea | Russia | 0.15 | 15.0 | _ | _ | _ |
| C. succulenta | _ | _ | _ | 41,200 | 20,600 | |

although 2 hours of acid scarification did not enhance seed germination of Arnold and downy hawthorns, some beneficial effects on seed germination in fireberry hawthorn were noted, especially in combination with warm and cold stratification pretreatments. Germination of both Arnold and downy hawthorn seeds was optimized under a 60-day warm and 120-day (or more) cold stratification regime, with 37 and 51% germination occurring, respectively. For fireberry hawthorns, 90 to 120 days of warm stratification, followed by 120 to 180 days of cold stratification resulted in 18 to 27% germination. In all 3 species tested, extreme radicle elongation was observed in some treatments, for example, in all 120-day cold stratification combination treatments for fireberry hawthorns, and in some 60 and 120-day cold stratification combination treatments for Arnold and downy hawthorns.

In C. azarolus L., cold stratification treatments reduced abscisic acid (ABA) content in seeds, especially during the first 20 days, but only yielded 24% germination (Qrunfleh 1991). Work in England with oneseed, cockspur, plumleaf, and scarlet hawthorns resulted in as much as 80% germination (see table 4 for pregermination treatments) (St. John 1982). Using alternating 3-month periods of warm stratification at 21°C and cold stratification at 4 °C, seeds of oneseed hawthorn exhibited 31% germination after a warm-cold cycle and 55% after a cold-warm-cold-warm-cold cycle (Deno 1993). Utilizing these alternating cold-warm regimes with Washington hawthorn, 50% germination was attained with a warm-cold scheme, and 51% germination occurred with cold stratification only (Deno 1993). This latter result for Washington hawthorn agreed with data reported by Brinkman (1974). Studying seeds of downy hawthorn sown into old-field vegetation patches, Burton and Bazzaz (1991) noted a negative correlation between germination percentage and the quantity of plant litter on the soil surface. This suggested that seed germination in downy hawthorn may be inhibited by the presence of organic acids or allelochemicals released by decaying organic matter.

Official seed testing prescriptions are in place for only 2 species. AOSA (1993) recommends 2 hours of soaking in concentrated sulfuric acid, followed by 90 days of incubation at room temperature and then 120 days of moistprechilling for downy hawthorn. Germination should then be tested on moist blotters or creped paper at 20/30 °C for 14 days. For oneseed hawthorn, ISTA (1993) prescribes 90 days of incubation at 25 °C, followed by 9 months of moistprechilling at 3 to 5 °C. Germination is to be tested in sand at 20/30 °C for 28 days. Both organizations also allow tetrazolium staining to determine viability as an alternative to actual tests. For all hawthorn species, ISTA (1996) recommends cutting transversely one-third from the distal end of the seeds, then incubating for 20 to 24 hours in a 1% solution at 30 °C. The embryos must be excised for evaluation. Maximum unstained tissue is one-third the distal end and the radicle tip. Some germination test results are summarized in table 5.

Because hawthorns produce apomictic seeds, reports have appeared on clonal production of plants by seed propagation (Hartmann and others 2002). In western mayhaw, this phenomenon occurs widely because of the production of nucellar embryos and may be exploitable for production of superior clones (Payne and Krewer 1990; Payne and others 1990). Further study of apomixis in *Crataegus* is needed.

Nursery practice. Hawthorns are produced in nurseries utilizing both sexual and asexual propagation techniques. In horticulture, sexual propagation of hawthorns (via seeds) is important for production of large numbers of rootstocks, to which superior, clonal scions (often cultivars) are budded (Bush and others 1991; Dirr and Heuser 1987). In particular, this is necessary for rapid build-up of clonal orchards of desirable species of hawthorns (such as those with potential pomological interest), for which there are limited scion material and little knowledge of vegetative propagation by stem cuttings. Western mayhaw is a good example of such a species (Bush and others 1991). Brinkman (1974)

recommended that if controlled seed pretreatment regimes (such as stored refrigerated conditions) are not used by nurseries, seeds should be sown in early fall (versus spring) to satisfy any potential requirements for cold stratification. This may be an adequate generalization for many hawthorns, although it is important to note the aforementioned exceptions for those species (for example, those from

warm temperate climates) that will germinate either in shorter time periods without the cumbersome waiting periods involved in cold stratification or through innovative seed pretreatment techniques such as fermentation.

Research on vegetative propagation of hawthorns by stem cuttings is limited. Dirr and Heuser (1987) reported previous efforts as being "rarely successful," whereas Dirr

| | | Stratification treatments | | | | | |
|----------------|----------------------------|---------------------------|----------------|-----------|------------|--|--|
| | Scarification* Warm period | | Cold | period | | | |
| Species | (hrs) | Temp (°C) | Days | Temp (°C) | Days | | |
| C. anomala | 4.5 | _ | _ | 2–9 | 180 | | |
| | 0 | 21–27 | 30–90 | 2–9 | 90–180 | | |
| C. crus-galli | 2–3 | 21–25 | 21 | Low† | 21-135 | | |
| - | 0 | 21 | 120 | 7 | 135 | | |
| C. douglasii | 0.5–3 | _ | _ | 5 | 84-112 | | |
| C. mollis | 2 | 25 | 90 | 5 | 120 | | |
| | 0 | 30 | 21 | 10 | 180 | | |
| C. monogyna | _ | 25 | 90 | 3–5 | 270 | | |
| 6/ | 0.5–2 | 20 | 14–28 | 2–4 | 70–84 | | |
| C. pedicellata | 2 | 20 | 28 | 2–4 | 84 | | |
| C. persimilis | 4 | 20 | 14–28 | 2–4 | 70–84 | | |
| C. phaenopyrum | 0 | _ | _ | 5–10 | 135 | | |
| C. punctata | 0 | 21 | 120 | 5 | 135 | | |
| C. sanguinea | 2 | 21–25 | 21 | 5 | 21 | | |
| Ü | 0 | 20-25 | 30 | 4–7 | _ | | |
| C. succulenta | 0.5 | _ | _ | 4 | 110-140 | | |
| C. tracyi | 0, 0.5, 2.5, 4.5 | 21–27 | 0, 20, 60, 120 | 4 | 0, 20, 100 | | |

Sources: Brinkman (1974), Felipe Isaac and others (1989), Qrunfleh (1991), St John (1982), Tipton and Pedroza (1986), Young and Young (1992).

[†] Outdoor winter temperatures.

| | Germir | Germination test conditions* | | | | | |
|----------------|----------------------|------------------------------|-------|--------------------|-------------|---------|--|
| | • | Temp (°C) | | | Germination | | |
| Species | Medium | Day | Night | Days | Avg (%) | Samples | |
| C. anomala | Soil | 8 | 2 | 180 | 35 | 1 | |
| C. crus-galli | Soil | 21 | 21 | 21 | 73 | I | |
| C. douglasii | Peat or sand | 21 | 21 | 35 -4 5 | 30† | 6 | |
| C. mollis | Soil | 21 | 21 | _ | 42–50 | 3 | |
| C. phaenopyrum | Soil | 21 | 21 | _ | 71 | 2 | |
| | Peat | 5 | 5 | 135 | 92 | 1 | |
| C. punctata | Peat | 21 | 21 | 21 | 60 | I | |
| C. sanguinea | Peat | 21 | 21 | 21 | 73 | I | |
| · · | Peat | 4 | 7 | 30 | 50 | 2 | |
| C. succulenta | Soil | _ | _ | _ | 35–40 | 2 | |
| C. tracyi ‡ | Germination blotters | 16 | 16 | 28 | 0 | 2 | |

Sources: Brinkman (1974), Tipton and Pedroza (1986).

^{*} Immersion time in sulfuric acid (H₂SO₄).

^{*} Light provided ≥ 8 hours per day. For each species, seeds were pretreated as shown in table 4.

Sound seed was approximately 45% of total seeds sown.

^{‡ 16/8} hour light/dark cycle used.

(1998) and Hartmann and others (2002) make no mention of stem cutting propagation. However, 35% rooting was achieved utilizing softwood stem cuttings of 2 cultivars of western mayhaw—'Super Spur' and 'T.O. Super Berry' treated with 8,000 ppm of the potassium (K) salt of indolebutyric acid (IBA) in combination with 2,000 ppm of the K salt of naphthaleneacetic acid (NAA) (Payne and Krewer 1990). Hardwood stem cuttings of this species (no clone specified) exhibited poor rooting, with callus visible 12 weeks after sticking cuttings, and ultimately only 10% rooting occurring (Bush and others 1991). However, softwood stem cuttings taken from new growth in mid-spring (in Calhoun, Louisiana) rooted in percentages > 80% in 8 weeks under intermittent mist. No differences in rooting occurred for cuttings treated with talc formulations of 0, 3,000, or 8,000 ppm IBA (Bush and others 1991). Clearly, these latter results suggest potential for developing readily producible clonal hawthorns by stem cuttings. If so, this could reduce the importance of seed-propagated hawthorns.

Vegetative propagation of hawthorns by grafting and budding is used widely in the horticulture industry. T-budding is one of the most viable vegetative propagation procedures employed for a wide range of cultivars of hawthorns (Dirr and Heuser 1987; Hartmann and others 2002). Rootgrafting is also mentioned (Hartmann and others 2002) but rarely practiced. In the United States, Washington hawthorn is the "universal" rootstock, due to the fact that (a) seedlings are commonly available (because seeds of this hawthorn species germinate more easily than those of other species)

and (b) bark-slippage occurs over a long season (late summer to early fall) (Dirr and Heuser 1987). Cultivars budded onto Washington hawthorn can be expected to grow 0.9 to 1.2 m in the growing season following budding (Dirr and Heuser 1987). Cultivars of European species (for example, English and oneseed hawthorns) should be budded onto rootstocks of European species, whereas hawthorns native to North America should be budded onto rootstocks of North American species (Dirr and Heuser 1987; Hartmann and others 2002). Aside from these constraints, T-budded hawthorns appear to be highly compatible across many species.

Several grafting procedures are employed (rather than budding procedures) in production of plants of mayhaw. Cleft grafts for larger rootstocks or whip-and-tongue grafts for small diameter rootstocks are used widely in late winter (Payne and Krewer 1990). In Louisiana, cleft grafting is the most popular grafting method used for western mayhaw (Bush and others 1991). Other species, such as parsley, cockspur, Washington, and yellow hawthorns, also can be used as rootstocks for mayhaws (in particular, western mayhaw) due to graft compatibility (Payne and Krewer 1990).

Brinkman (1974) called for additional trials on hawthorns to acquire more knowledge on seed biology. However, little comprehensive research has been conducted in the intervening 30 years on this subject. Much work remains to be done before a comprehensive understanding of propagation of hawthorns will be possible.

References

AOSA [Association of Official Seed Analysts]. 1993. Rules for testing seeds. Journal of Seed Technology 16(3): 1–113.

Baker ML 1991. Increasing seed germination percentage of *Crataegus opaca* (mayhaw) by fermentation [abstract]. HortScience 26: 496.

Beadle CD. 1913. Crataegus L. In: Small JK, ed. Flora of the southeastern United States: being descriptions of the seed-plants, ferns and fern-allies growing naturally in North Carolina, South Carolina, Georgia, ... and Texas east of the one hundredth meridian. 2nd ed. New York: J.K. Small: 532–569.

Bean WJ. 1970. Trees and shrubs hardy in the British Isles. Volume 1, A-C. 8th ed., fully revised. London: John Murray. 845 p.

Bir RE. 1992. Growing and propagating showy native woody plants. Chapel Hill: University of North Carolina Press. 192 p.

Brinkman KA. 1974. *Crataegus* L., hawthorn. In: Schopmeyer CS, tech. coord. Seeds of woody plants in the United States. Agric. Handbk. 450. Washington, DC: USDA Forest Service: 356–360.

Burton PJ, Bazzaz FA. 1991. Tree seedling emergence on interactive temperature and moisture gradients and in patches of old-field vegetation. American Journal of Botany 78:131–149.

Bush EW, Johnson CE, Payne JT. 1991. Commercial nursery production of Crataegus opaca in Louisiana. Proceedings of the Southern Nurserymen's Association Research Conference, 36th Annual Report: 113–115. Christensen Kl. 1992. Revision of *Crataegus* Sect. *Crataegus* and Nothosect. *Crataeguineae* (Rosaceae–Maloideae) in the Old World. Systematic Botany Monographs 35: 1–199.

Deno NC. 1993. Seed germination theory and practice. 2nd ed. State College, PA: Norman C. Deno. 242 p.

Dickinson TA. 1985. The biology of Canadian weeds. 68. Crataegus crus-galli L. sensu lato. Canadian Journal of Plant Science 65: 641–654.

Dirr MA. 1998. Manual of woody landscape plants: their identification, ornamental characteristics, culture, propagation and uses. 5th ed. Champaign, IL: Stipes Publishing Company. I 187 p.

IL: Stipes Publishing Company. I 187 p.

Dirr MA, Heuser CW Jr. 1987. The reference manual of woody plant propagation: from seed to tissue culture. Athens, GA: Varsity Press. 239 p.

Eggleston WW. 1910. Sketch of the *Crataegus* problem, with special reference to work in the South Journal of the New York Botanical Garden 11:78–83.

Elias TS. 1987. The complete trees of North America: field guide and natural history. New York: Gramercy Publishing. 948 p.

Everett TH. 1981. The New York Botanical Garden illustrated encyclopedia of horticulture. Vol. 3. Cha–Di. New York: Garland Publishing: 705–1058.

Felipe Isaac OH, Gravina Telechea A, Borys MW. 1989. Interaction of provenance, high temperature, scarification and stratification on seed germination in *Crataegus pubescens* HBK. [in Spanish]. Revista Chapingo 13/16(62/63): 167–170.

- Flint HL. 1997. Landscape plants for eastern North America: exclusive of Florida and the immediate Gulf Coast. 2nd ed. New York: John Wiley and Sons. 842 p.
- Foote LE, Jones Jr. SB. 1989. Native shrubs and woody vines of the southeast: landscaping uses and identification. Portland, OR: Timber Press.
- Griffiths M. 1994. The new Royal Horticultural Society dictionary: index of garden plants. Portland, OR: Timber Press. 1234 p.
- Guo T, Jiao P. 1995. Hawthorn (Crataegus) resources in China. HortScience 30: 1132-1134.
- Harlow WM, Harrar ES, Hardin JW, White FM. 1996. Textbook of dendrology. 8th ed. New York: McGraw-Hill. 534 p.
- Hartmann HT, Kester DE, Davies Jr. FT, Geneve RL. 2002. Hartmann and Kesters' plant propagation: principles and practices. 7th ed. Upper Saddle River, NJ: Prentice Hall. 880 p.
- ISTA [International Seed Testing Association]. 1993. Rules for testing seeds: rules 1993. Seed Science and Technology 21 (Suppl.): 1-259.
- ISTA [International Seed Testing Association]. 1996. Rules amendments 1995. Seed Science and Technology 24 (Suppl.): 1–115.
- Jacobson AL. 1996. North American landscape trees. Berkeley, CA: Ten Speed Press. 722 p.
- Kartesz JT. 1994a. A synonymized checklist of the vascular flora of the United States, Canada, and Greenland. 2nd ed. Vol. I-Checklist. Portland, OR:Timber Press. 622 p.
- Kartesz JT. 1994b. A synonymized checklist of the vascular flora of the United States, Canada, and Greenland. 2nd ed. Vol. 2-Thesaurus. Portland, OR: Timber Press. 816 p.
- Knees SG, Warwick MC. 1995. Crataegus Linnaeus. In: The European garden flora: a manual for the identification of plants cultivated in Europe, both out-of-doors and under glass. Volume 4, Dicotyledons (part 2). Cambridge, UK: Cambridge University Press: 439–446.
- Kosykh VM. 1972. Germination of seeds of Crimean species of Crataegus [in Russian]. Byulleten Glavnogo Botanicheskogo Sada 84: 80-82.
- Krüssmann G. 1984. Manual of cultivated broad-leaved trees and shrubs. Volume I, A-D. Beaverton, OR: Timber Press. 448 p.
- LHBH [Liberty Hyde Bailey Hortorium]. 1976. Hortus third: a concise dictionary of plants cultivated in the United States and Canada. New York: Macmillan. 1290 p.
- Little Jr. EL. 1980a. The Audubon Society field guide to North American
- trees: eastern region. New York: Knopf. 714 p. e Jr. EL. 1980b. The Audubon Society field guide to North American Little Jr. EL. 1980b. trees: western region. New York: Knopf. 639 p.
- Mabberley DJ. 1997. The plant-book: a portable dictionary of the vascular plants. 2nd ed. Cambridge, UK: Cambridge University Press. 858 p.
- Martin AC, Zim HS, Nelson ÄL. 1961. American wildlife and plants. New
- York: Dover. 500 p. Morgenson G. 1999. Effects of cold stratification, warm-cold stratification, and acid scarification on seed germination of three Crataegus species. Tree Planters' Notes 49(3): 72-74.
- Morton JF. 1981. Atlas of medicinal plants of Middle America: Bahamas to Yucatan. Springfield, IL: Charles C. Thomas. 1420 p.
- Muniyamma M, Phipps JB. 1979a. Meiosis and polyploidy of Ontario species of Crataegus in relation to their systematics. Canadian Journal of Genetics and Cytology 21: 231–241.
- Muniyamma M, Phipps JB. 1979b. Cytological proof of apomixis in , Crataegus. American Journal of Botany 66: 149–155.
- Muniyamma M, Phipps JB. 1984. Studies in Crataegus. 11. Further cytological evidence for the occurrence of apomixis in North American hawthorns. Canadian Journal of Botany 62: 2316-2324.
- Muniyamma M, Phipps JB. 1985. Studies in Crataegus. 12. Cytological evidence for sexuality in some diploid and tetraploid species of North American hawthorns. Canadian Journal of Botany 63: 1319-1324.
- Munson RH. 1986. Extracting seeds from fleshy fruits. Plant Propagator 32(2): 14-15.
- Palmer EJ. 1932. The Crataegus problem. Journal of the Arnold Arboretum 13: 342-362.
- Palmer EJ. 1950. Crataegus L., hawthorn, red haw, thorn, pommettes (Que.), cenellier (Que.). In: Fernald ML, ed. Gray's manual of botany: a handbook of the flowering plants and ferns of the central and northeastern United States and adjacent Canada. 8th ed. New York: American Book Co.: 767-801.
- Palmer El. 1952. Crataegus L. hawthorn, haw, red haw. In: Gleason HA, ed. The new Britton and Brown illustrated flora of the northeastern United States and adjacent Canada. Volume 2, The choripetalous Dicotyledoneae, Saururaceae to Cornaceae, lizard's-tail to cotton gum. New York: New York Botanical Garden: 338-375.

- Payne IA, Krewer GW. 1990. Mayhaw: a new fruit crop for the South. In: Janick J, Simon JE, eds. Advances in new crops. Proceedings, First National Symposium on New Crops: Research, Development, Economics; 1988 October 23–26; Indianapolis, IN. Portland, OR: Timber Press: 317–321.
- Payne JA, Krewer GW, Fitenmiller RR. 1990. Mayhaws: trees of pomological and ornamental interest. HortScience 25: 246, 375.
- Petrides GA. 1988. A field guide to eastern trees: eastern United States and Canada. Boston: Houghton Mifflin. 272 p.
- Phipps JB. 1983. Biogeographic, taxonomic, and cladistic relationships between east Asiatic and North American *Crataegus*. Annals of the Missouri Botanical Garden 70: 667-700.
- Phipps JB. 1984. Problems of hybridity in the cladistics of Crataegus (Rosaceae). In: Grant WF, ed. Plant biosystematics. Toronto: Academic Press: 417-438.
- Phipps JB. 1988. Crataegus (Maloideae, Rosaceae) of the southeastern United States: I. Introduction and series Aestivales. Journal of the Arnold Arboretum 69: 401-431.
- Phipps JB. 1995. The identity of Crataegus columbiana and its relationship to C. piperi (Rosaceae). Taxon 44: 405–408.
- Phipps JB. 1998a. Synopsis of Crataegus series Apiifoliae, Cordatae, Microcarpae, and Brevispinae (Rosaceae subfam. Maloideae). Annals of the Missouri Botanical Garden 85: 475-491.
- Phipps B. 1998b. Introduction to the red-fruited hawthorns (Crataegus, Rosaceae) of western North America. Canadian Journal of Botany 76: 1863-1899.
- Phipps JB. 1998c. Personal communication.
- Phipps JB, O'Kennon RJ. 1998. Three new species of Crataegus (Rosaceae) from western North America: C. okennonii, C. okanaganensis, and C. phippsii. Sida 18: 169-191.
- Phipps JB, Robertson KR, Rohrer JR, Smith PG. 1991. Origins and evolution of subfam. Maloideae (Rosaceae). Systematic Botany 16: 303-332.
- Phipps JB, Robertson KR, Smith PG, Rohrer JR. 1990. A checklist of the subfamily Maloideae (Rosaceae). Canadian Journal of Botany 68: 2209-2269.
- Qrunfleh MM. 1991. Studies on the hawthorn (Crataegus azarollus L.): 2. Changes in abscisic acid content during cold stratification in relation to seed germination. Journal of Horticultural Science 66: 223-226.
- Radford AE, Ahles HE, Bell CR. 1968. Manual of the vascular flora of the Carolinas. Chapel Hill: University of North Carolina Press. 1183 p.
- Robertson KR. 1974. The genera of Rosaceae in the southeastern United States. Journal of the Arnold Arboretum 55: 303-332, 334-401, 611-662
- Robertson KR, Phipps JB, Rohrer JR, Smith PG. 1991. A synopsis of genera in Maloideae (Rosaceae). Systematic Botany 16: 376–394.
- Sargent CS. 1933. Manual of the trees of North America (exclusive of
- Mexico). Boston: Houghton Mifflin. 910 p. Shrauder PA. 1977. Hawthorns/*Crataegus* spp. In: Halls LK, ed. Southern fruit-producing woody plants used by wildlife. Gen. Tech. Rep. SO-16. New Orleans: USDA Forest Service Southern Forest Experiment Station: 12-18.
- St. John S. 1982. Acid treatment of seeds of Crataegus monogyna and other Crataegus species. Combined Proceedings of the International Plant Propagators' Society 32: 203-205.
- Strausbaugh PD, Core EL. 1978. Flora of West Virginia. 2nd ed. Grantsville, WV: Seneca Books. 1079 p.
- Tidestrom I. 1933. Crataegus L. In: Small JK, ed. Manual of the southeastern flora: being descriptions of the seed plants growing in Florida, Alabama, ... and Georgia. New York: J.K. Small: 637–644.
- Tipton JL, Pedroza G. 1986. Crataegus tracyi Ashe: seed germination response to scarification and stratification treatment combinations. Plant Propagator 32(1): 3-5.
- Usher G. 1974. A dictionary of plants used by man. London: Constable. 619 p.
- Vines RA. 1960. Trees, shrubs, and woody vines of the southwest. Austin: University of Texas Press. 1104 p.
- Wasson E. 2001. Trees and shrubs: illustrated A-Z of over 8500 plants.
- Willoughby, NSW, Australia: Global Book Publishing: 239–241.
 Weakley AS. 2002. Flora of the Carolinas and Virginias [website available at www.bio.unc.edu/faculty/peet/lab/PEL/weakley_flora]. Young JA,Young CG. 1992. Seeds of woody plants in North America:
- revised and enlarged edition. Portland, OR: Dioscorides Press. 407 p.

Taxodiaceae—Redwood family

Cryptomeria japonica (L. f.) D. Don sugi or cryptomeria

sugi of cryptoment

Gerald A. Walters and John K. Francis

Dr. Walters retired from the USDA Forest Service; Dr. Francis retired from the USDA Forest Service's International Institute of Tropical Forestry

Synonyms. *C. fortunei* Hooibrenk, *C. mairei* (Leveille) Nakai, *C. kawaii* Hayata, *Cupressus japonica* L. f., *Cupressus mairei* Leveille.

Other common names. Japanese cryptomeria, Japanese-cedar, goddess-of-mercy-fir, peacock-pine.

Growth habit, occurrence, and use. Cryptomeria is a monotypic genus native of Japan and China (Streets 1956). Sugi—Cryptomeria japonica [L. f.] D. Don—has been cultivated there since about 1300 A.D. for timber, shelterbelts, and environmental forestry. It was introduced to Hawaii for the same purposes about 1870 by Japanese immigrants (Carlson and Bryan 1959). An evergreen tree, it reaches heights of 36 to 46 m (Carlson and Bryan 1959; Dallimore and Jackson 1967; Troup 1921). Its wood is soft and fragrant; the red heartwood is strong and durable (Dallimore and Jackson 1967). It is used for boxes, poles, and general construction (Tsutsumi and others 1982). This species is also used for Christmas trees (Carlson and Bryan 1959; Dallimore and Jackson 1967).

Flowering and fruiting. Sugi is a monoecious species, with the male and female strobili located on different parts of the same branch. The female strobili are formed in fall and are fertilized when pollen is shed the following spring (Dallimore and Jackson 1967). Seed weight and percentage filled seeds are higher and seedling growth rate is greater when flowers are wind-pollinated (outcrossed) rather than selfed (Tabachi and Furukoshi 1983). In the native range in Japan, female cones begin to open between late January and mid-February and flower for 54 to 57 days. The male strobili begin to open about 25 days after the female strobili (Hashizume 1973). The solitary cones are globular and measure 13 to 19 mm in diameter. In Hawaii, cones ripen from July to September.

Seeds are shed during the same periods (Walters 1974). The seeds are dark brown and triangular, measuring 4 to 6 mm long and about 3 mm wide (Dallimore and Jackson 1967) (figures 1 and 2). Trees generally begin to produce seeds when 15 to 20 years old (Carlson and Bryan 1959). A 3-year-old orchard of rooted cuttings in Japan that was

sprayed with gibberellic acid produced 1,082 kg/ha of seeds (967 lb/ac) 11 months later; 46% of the seeds were sound and 45% germinated (Itoo and Katsuta 1986).

Collection, cleaning, and storage. When the cones turn from grayish brown to reddish brown, they are ripe and should be picked. Cones should be immediately spread out to finish ripening. As the cones dry, seeds fall into trays; agitation aids in seed extraction. Seeds can be separated from chaff by winnowing. The number of seeds per weight ranges from 700,000 to 1,200,000/kg (320,000 to 550,000/lb) (Walters 1974; Ohmasa 1956). The optimal moisture content for storage is 10% (Shi 1985). After drying, the seeds should be stored in sealed polyethylene bags at 2 to 5 °C (Walters 1974). A drying agent placed in the bag aids storage (Ohmasa 1956).

Germination. Sugi seed germination is considered poor to very poor (Parry 1956). In Japan, the standard of sowing—30 g/m² (0.1 oz/ft²)—is based on 30% germination (Ohmasa 1956). Sugi seeds should be soaked in cold water (0 °C) for about half a day, then put moist into plastic bags, and stored at 1 °C for 60 to 90 days before sowing (Walters 1974). Bags should be left open for adequate aeration. A mild fungicide can be added (Ohmasa 1956). Constant day/night temperature, whether high or low, adversely affects germination (RFC 1973). Germination is better in

Figure I—*Cryptomeria japonica*, sugi: seed.

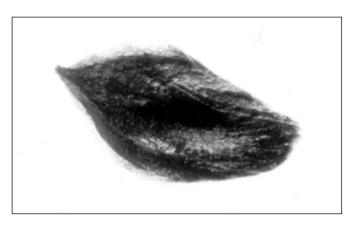
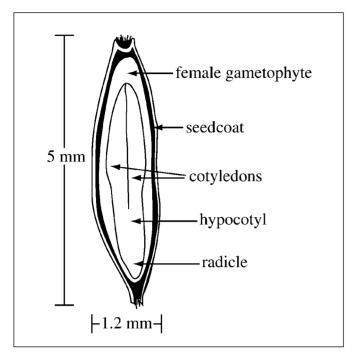


Figure 2—*Cryptomeria japonica*, sugi: longitudinal section through a seed.



seeds kept in the light than seeds kept in the dark (Chettri and others 1987). Official test prescriptions for sugi call for germination on top of moist blotters at alternating temperatures of 20 and 30 °C for 28 days; no pretreatment is necessary (ISTA 1993).

Nursery and field practice. Sugi seeds are sown in Hawaii from November to March. Sowing is by the broadcast method or by using a planter that has been adjusted to the proper seed size. The planter places seeds in rows about 15 to 20 cm (6 to 7 in) apart. Seeds are covered with 3 to 6 mm (1 to $2^{1}/_{2}$ in) of soil (Ohmasa 1956; Walters 1974). No mulch is used in Hawaii (Walters 1974), but a single layer of straw is used in Japan (Ohmasa 1956). The seedbeds are given about 75% shade for about 2 months (Walters 1974). Seedling density in the beds is about 220 to 330 seedlings/m² (20 to 30/ft²). Frost damage to seedlings in early winter can be avoided by shading or shortening the daily period of exposure to solar radiation (Horiuchi and Sakai 1978). Seedlings are outplanted as 1+0 stock in Hawaii (Walters 1974). Sugi can be started from cuttings (Carlson 1959). In an experiment in which the trees were measured after more than 26 years, there was no significant difference in any measure of growth between trees started from seeds and those started from cuttings (Yang and Wang 1984).

References

Carlson NK, Bryan LP. 1959. Hawaiian timber for the coming generations. Honolulu: Trustees of the Bernice Bishop Estate. 112 p.

Chettri R, Rai B, Basu PK. 1987. Ecological distribution of species in plant communities of the Sukhia Pokhari Forest, Darjeeling District. Environment and Ecology 5(3): 590–594.

Dallimore W, Jackson A. 1967. A handbook of Coniferae and Ginkgoaceae.

4th ed., rev. New York: St. Martin's Press. 729 p.

Hashizume H. 1973. Fundamental studies on mating in forest trees: 5 Flowering and pollination in Cryptomeria japonica. Bulletin of the Faculty of Agriculture, Tottori University 25: 81-96.

Horiuchi T, Sakai A. 1978. Deep supercooling may be important in frost avoidance mechanisms of 16 native species. In: Li PH, Sakai A. Plant cold hardiness and freezing stress: mechanisms and crop implications. St. Paul: University of Minnesota, Department of Horticulture and Landscape Architecture, 416 p.

ISTA [International Seed Testing Association]. 1993. International rules for seed testing. Rules 1993. Seed Science and Technology 21 (Suppl.):

Itoo S, Katsuta M. 1986. Seed productivity in the miniature seed orchard of Cryptomeria japonica D. Don. Journal of the Japanese Forestry Society 68(7): 284-288.

Ohmasa M. 1956. Tree planting practices in temperate Asia: Japan. For. Dev. Pap. 10. Rome: FAO. 156 p.

Parry MS. 1956. Tree planting practices in tropical Africa. For. Dev. Pap. 8. Rome: FAO. 302 p.

RFC [Rhodesia Forestry Commission]. 1973. High temperatures inhibit the germination of conifer seed. Research Newsletter of the Rhodesia Forestry Commission 7: 5–6.

Shi ZL. 1985. A study on the critical moisture content in stored seeds of Cunninghamia lanceolata and other tree species. Scientia Silvae Sinicae 21(4): 241-425.

Streets RJ. 1962. Exotic trees in the British Commonwealth. Oxford, UK: Clarendon Press. 765 p.

Tabachi K, Furukoshi T. 1983. On seedling variants derived from self-pollination of seeds of sugi, Cryptomeria japonica D. Don. Annual Report of the Kanto Forest Tree Breeding Institute (Japan) 1980/1981 (15): 195-214.

Troup RS. 1921. The silviculture of Indian trees. Volume 3. Oxford, UK: Clarendon Press. I 195 p

Tsutsumi J, Matsumoto T, Kitahara R, Mio S. 1982. Specific gravity, tracheid length, and microfibril angle of sugi (Cryptomeria japonica D. Don): seedgrown trees compared with grafts. Kyushu University Forests (Japan) 52: Ĭ 15–120

Walters GA. 1974. Cryptomeria japonica, cryptomeria. In: Schopmeyer CS, tech. coord. Seeds of woody plants in the United States. Agric. Handbk. 450. Washington, DC: USDA Forest Service: 361–362.

Yang YC, Wang SY. 1984. Studies on the growth of seed plant and vegetative plant Cryptomeria in Taiwan. Forest Products Industries (Taiwan) 3(2): 161-169.

Cupressaceae—Cypress family

Cupressus L. cypress

LeRoy C. Johnson and Robert P. Karrfalt

Mr. Johnson retired from the Pacific Southwest Forest and Range Experiment Station; Mr. Karrfalt is director of the USDA Forest Service's National Seed Laboratory, Dry Branch, Georgia

Growth habit, occurrence, and use. The true cypresses—genus *Cupressus* L.—are evergreen trees or shrubs native to the warm temperate areas of the Northern Hemisphere. The genus comprises about 15 species distributed throughout the western United States, Mexico, northern Central America, the Mediterranean region, northern Africa, and from southern Asia to Japan (Bailey 1923; Dallimore and Jackson 1967; Little 1966, 1979; Raizada and Sahni 1960; Wolf and Wagener 1948). The species native to North America are referred to as New World cypresses and those native to Europe, Africa, and Asia, as Old World cypresses (Gauseen 1968; Wolf and Wagener 1948).

Most New World cypresses are restricted in their occurrence (table 1). McNab and Sargent cypresses are often associated with serpentine soils (Griffin and Stone 1967; Hardham 1962). Arizona cypress and its subspecies are found in large stands confined mainly to north slopes, coves, benches, and canyon bottoms (Sudworth 1915). All reach their maximum sizes in moist, sheltered canyon bottoms. Of the 10 species, subspecies, and varieties native to California, none grow in large pure stands.

In the United States, cypresses are commercially propagated mainly for landscaping, Christmas trees, erosion control, windbreaks, and to a minor extent for lumber, fence-posts, fuelwood, and railroad ties. A factor limiting the widespread planting of cypresses in some parts of the United States is the cypress canker—*Seiridium cardinale* (W. Wegener) Sutton & I. Gibson—which attacks most species of cypress (Wolf and Wagener 1948). In California, this disease has eliminated some plantations of Monterey cypress. Only resistant species or strains of cypress should be planted where the cypress canker disease exists. In the South, Arizona cypress was at one time seriously considered for Christmas tree production (Goggans and Posey 1968; Grigsby 1969; Linnartz 1964; Posey and Goggans 1967), but its susceptibility to a foliage blight caused by

Cercospora sequoiae Ellis & Everh. (Hepting 1971) has eroded this interest.

In Africa and New Zealand, Mexican and Monterey cypresses are planted for lumber and pulp production (Bannister 1962; Bannister and Orman 1960; Paterson 1963). Mexican cypress has become commercially important in Ethiopia, Kenya, and Tanzania (Bergsten and Sundberg 1990). Himalayan cypress is planted for timber, fuelwood, windbreaks, and animal fodder in Asia (Von Carlowitz 1986).

Italian cypress is the most widely planted of all the cypresses. It has been cultivated since ancient times (Bailey 1923; Bolotin 1964a); its columnar form and dark green foliage make it a popular tree for planting in formal gardens, along roads, and in cemeteries. This variety is propagated by seeds or cuttings. Seeds collected from pure stands or isolated columnar form varieties will breed true (Bolotin 1964b). The unusually narrow crown results from the ascending branches, which almost parallel the main trunk (table 2).

Monterey cypress is also extensively used in landscaping in spite of its high susceptibility to cypress canker disease. The rapid growth, lush green foliage, and dense crown make it ideally suited for planting around buildings, in windbreaks, and along roadsides.

Flowering and fruiting. Cypresses are monoecious. Staminate and ovulate strobili are produced on the ends of short twigs or branchlets. The staminate strobili are 3 to 7 mm long, cylindrical or oblong, and light green or rarely red. They become yellow as pollen-shedding time nears. Ovulate strobili at time of pollination are less than 6 mm long, subglobose to cylindrical, erect, greenish, and have 6 to 12 (rarely 14) distichously arranged scales. At maturity they may be 15 to 25 mm long.

Pollen is shed in late fall, winter, and spring. Planted trees of Arizona and Guadeloupe cypresses growing in the Eddy Arboretum, Placerville, California, shed their pollen in

| Scientific name & synonym(s) | Common names | Occurrence |
|--|--|---|
| C. abramsiana C.B.Wolf C. goveniana var. abramsiana (C.B.Wolf) Little | Santa Cruz cypress | California: Santa Cruz & San Mateo Co. |
| C. arizonica Greene | Arizona cypress | Small, scattered areas in mtns of Arizona, New Mexico, S Texas, & N Mexico at 915–2,450 m |
| C. arizonica ssp. arizonica Greene C. arizonica var. glabra (Sudsworth) Little C. glabra Sudsworth | Arizona smooth cypress | Mtn areas of central Arizona |
| C. arizonica ssp. nevadensis (Abrams) E. Murray C. arizonica var. nevadensis (Abrams) Little C. macnabiana var. nevadensis (Abrams) Abrams C. nevadendsis Abrams | Piute cypress | California: Kern Co., Piute Mtns |
| C. arizonica ssp. stephensonii (C.B.Wolf) Beauchamp C. arizonica var. stephensonii (C.B.Wolf) Little C. stephensonii C. B.Wolf | Cuyamaca cypress | California: San Diego Co., Cuyamaca Mtns |
| C. bakeri Jepson C. bakeri ssp. matthewsii C.B.Wolf | Modoc cypress, Baker cypress, Siskiyou cypress | California & Oregon in Siskiyou Mtns & NE California |
| C. forbesii Jepson C. guadalupensis var. forbesii (Jepson) Little C. quadalupensis ssp. forbesii (Jepson) Beauchamp | tecate cypress | San Diego Co., California, & Baja California, Mexico |
| C. goveniana Gord. | Gowen cypress | California coast from Mendocino Co. to San Diego Co. |
| C. goveniana ssp. pygmaea (Lemmon) Bartel C. goveniana var. pygmaea Lemmon C. pygmaea (Lemmon) Sarg. | Mendocino cypress, pygmy cypress | California coast in Mendocino Co. |
| C. guadalupensis S. Wats. | Guadalupe cypress | Mexico, Guadalupe Island |
| C. lusitanica Mill. | Mexican cypress, cedar-of-Gog, Portuguese-cedar | Central Mexico, S to Guatemala & Costa Rica |
| C. macnabiana A. Murr. | MacNab cypress | N California: Sierra Nevada foothills & interior coastal range from Siskiyou to Napa Co. |
| C. macrocarpa Hartw. ex Gord. | Monterey cypress | Central California coast in Monterey Co. between Monterey & Carmel Bays; scattered on inland ridges |
| C. sargentii Jepson stands | Sargent cypress | California, in the coastal range in scattered from Mendocino Co. S to Santa Barbara Co. |
| C. sempervirens L. | Italian cypress, | Mediterranean area |
| C. sempervirens var. stricta Aiton | Mediterranean cypress | |
| C. sempervirens var. horizontalis (Mill.) Gord. | spreading Italian cypress | Mediterranean area |
| Cupressus torulosa D.Don | Himalayan cypress, | Temperate China to tropical India & |
| C. torulosa var. corneyana Carr. | surai | Queensland, Australia |

October and November (Johnson 1974). Native trees of Sargent cypress at Bonnie Doon, California, pollinate in December, and Monterey cypress at Point Cypress, California, pollinate in March (Johnson 1974).

The ovulate cones and their seeds ripen the second year, some 15 to 18 months after pollination. Mature cones (figure 1) are up to 30 mm in diameter, woody or leathery, and the peltate scales usually have a central mucro. Each cone produces 12 to 150 seeds (table 3).

Precocious cone production characterizes this genus. Male cones have developed on 1- and 2-year-old seedlings of Gowen and Mendocino cypresses, respectively (McMillan 1952). Female cone production often begins on trees younger than 10 years (Magini and Tulstrup 1955; McMillan 1952), but collectable quantities are usually not produced at such an early age. Treatment of seedlings of some species with various gibberellins can stimulate precocious flowering to a great degree. Mendocino, Mexican, and

Table 2—Cupressus, cypress: growth habit, height, cone and seed ripeness criteria Height at Year first Color ripeness criteria cultivated Cones **Species Growth habit** maturity (m) Seed C. arizonica Straight central leader 15-21 1882 Dull gray to brown, Medium to dark brown sometimes purple or deep purplish brown ssp. arizonica Straight trunk with or without 8-15 ca. 1909 Glaucous bloom Medium tan to brown turned up side branches over rich dark brown or red brown ssp. nevadensi Erect tree with pyramidal crown 6-15 1930 Rich light tan Glaucous or silver gray ssp. stephensonii Erect tree with 9-15 1900 Dull gray or brown Very dark brown straight central leader C. bakeri Single stem, narrow crown 9-15 1917 Grayish to dull brown Light tan C. forbesii Erect, irregularly 4.5-9 1927 Dull brown or gray Rich dark brown branched tree C. goveniana 6-18 1846 Shrublike to small Brown to gray brown Dull dark brown tree with single stem to nearly black Shrublike to 9-46 Weathered gray Jet black to brownish ssp. þygmaea medium-sized tree C. guadalubensis Broad crown, trunk forking 12-20 ca. 1879 Dark brown & glaucous Rich light tan C. lusitanica Dull brown Erect straight trunk 30 ca. 1670 with drooping branches C. macnabiana Brown crown lacking 6-12 1854 Brownish gray Medium brown to main trunk glaucous brown C. macrocarpa Single trunk; symmetrical in 8-27 1838 Brown Dark brown sheltered areas C. sargentii 9-23 1908 Dull brown or gray Dark brown Single stem, slender or bushy tree often glaucous C. sembervirens Columnar with branches 46 B.C. Shiny brown or grayish parallel to main trunk B.C. var. horizontalis Single stem with spreading crown 46 Shiny brown or grayish Sources: Dallimore and Jackson (1967), Raizada and Sahni (1960), Sargent (1965), Sudworth (1915), Wolf and Wagener (1948).

Arizona cypresses produced staminate strobili on seedlings 7 to 9 months old after foliar applications of gibberellin (GA₃), whereas the latter 2 species produced ovulate strobili at ages less than 24 months (Pharis and Morf 1967). Most native and planted cypresses produce an abundance of female cones. Guadelupe cypress rarely produces female cones under cultivation (Wolf and Wagener 1948), but the close relative, tecate cypress from Baja California, does (Johnson 1974). Occasional trees appear sterile, but this phenomenon is usually correlated with extremely heavy male cone production (Johnson 1974). Most cypresses have serotinous cones. Arizona and Italian cypresses open and shed their seeds when the cones ripen (Wolf and Wagener 1948). Cones on some trees within a stand will open and shed their seeds in July (Posey and Goggans 1967).

There is little information on the cone and seed insects that damage seed production in cypress. Larvae of the cypress bark moth—*Laspeyresia cupressana* Kearfott—are known to feed on maturing seeds of Gowen and Monterey cypresses and have earned the common name of "seedworm." Similar damage has been recorded on Monterey cypress from larvae of the moth *Henricus macrocarpana*

Walsingham (Hedlin and others 1980). Over a dozen microorganisms have been identified in association with cypress seeds (Mittal and others 1990), but their effects on seed production, if any, are not known.

Cypress seeds vary widely in shape and size (figures 2 and 3). Length with wings attached ranges from 2 to 8 mm; width dimensions are slightly less. Seeds are flattened or lense shaped, and the wings are tegumentary extensions of the seedcoat. Seed length within a cone of Sargent cypress ranged from 2 to 5 mm (Johnson 1974). X-ray examination of bulk collections of several species showed that the smallest seeds were hollow (Johnson 1974). This phenomenon is most likely caused by lack of pollination or abortion after pollination (Johnson 1974).

Seed color is an important criterion for determining ripeness and an aid in differentiating species (table 2). Some species and geographic sources within a species can be distinguished by seed color. Seeds of Mendocino cypress from the central coast of Mendocino Co., California, have shiny jet-black seedcoats; seeds of the Anchor Bay strain from southern Mendocino Co. have brownish black seedcoats. Seeds of Guadalupe and tecate cypresses have the same

Table 3—Cupressus, cypress: seed yield data

| | Seeds (x1,000)/weight* | | | | | | |
|-------------------|------------------------|-------------|-------|-------|---------|-------------|------------|
| | R | ange | Ave | rage | _ | | |
| Species | /kg | /lb | /kg | /lb | Samples | Scales/cone | Seeds/cone |
| C. arizonica | 387.6-103.2 | 176.2–46.9 | 182.6 | 83.0 | 77+ | 6–8 | 90–120 |
| ssp. arizonica | 210.3-65.1 | 95.6-29.6 | 121 | 55.0 | 22+ | 5–10 | 90-100 |
| ssp. nevadensis | 201.1-86.7 | 91.4-39.4 | 126.5 | 57.5 | 11+ | 6–8 | 93 |
| ssp. stephensonii | 123.2-95.0 | 56.0-43.2 | 109.1 | 49.6 | 2 | 6–8 | 100-125 |
| C. bakeri | 387.2-316.8 | 176.0-144.0 | 359.9 | 163.6 | 4 | 6–8 | 50-85 |
| C. forbesii | 112.6-84.5 | 51.2-38.4 | 98.6 | 44.8 | 2 | 6–10 | _ |
| C. goveniana | 313.3-253.4 | 142.4-115.2 | 283.4 | 128.8 | 2 | 3–5 | 90-110 |
| ssp. þygmaea | 246.4-232.3 | 112.0-105.6 | 239.4 | 108.8 | 2 | 8–10 | 130 |
| C. guadalupensis | _ | _ | 55.0 | 25.0 | I | 8-10 | >100 |
| C. lusitanica | _ | _ | 261.8 | 119.0 | I | 6-10 | 75 |
| C. macrocarpa | 356.4-100.1 | 162.0-45.5 | 167.4 | 76. I | 20 | 8–12 | 140 |
| C. macnabiana | 200.6-147.8 | 91.2–67.2 | 174.2 | 79.2 | 2 | 6–8 | 75–105 |
| C. sargentii | 147.8-98.6 | 67.2-44.8 | 123.2 | 56.0 | 2 | 6–10 | 100 |
| C. sempervirens | 149.6-118.8 | 68.0-54.0 | 137.9 | 62.7 | 9 | 8–14 | 64–280 |
| C. torulosa | 238-200 | 108–91 | 219 | 99 | _ | _ | _ |

Sources: Goggans and Posey (1968), Rafn (1915), Raizada and Sahni (1960), Tourney and Stevens (1928), Von Carlowitz (1986), Wolf and Wagener (1948).

Figure I—Cupressus goveniana, Gowen cypress: cones.



color, but seeds of Guadalupe cypress have a glaucous bloom and those of tecate cypress are shiny (Wolf and Wagener 1948).

Collection of cones. Mature cones are normally collected by hand from standing trees, usually by cutting clusters of cones with hand clippers. To ensure that the seeds are mature, only seeds from cones that matured the previous season or seeds with thoroughly darkened coats from the current season should be collected (Wolf and Wagner 1948). Goggans and others (1974) confirmed this rule in collections of Arizona cypress made in Alabama plantations. Cones that had turned gray in Alabama were over 5 years old and yielded seeds of quality not much better than immature cones. It is advisable, therefore, to collect only cones

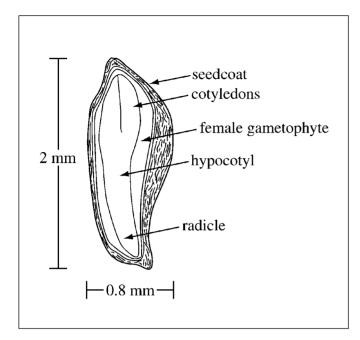
Figure 2—Cupressus, cypress: seeds of C. arizonica, Arizona cypress (upper left); C. bakeri; Modoc cypress (upper center); C. goveniana, Gowen cypress (upper right); C. goveniana ssp. pygmaea; Mendocino cypress (middle left); C. forbesii, tecate cypress (middle center); C. lusitanica, Mexican cypress (middle right); C. macnabiana, MacNab cypress (bottom left); C. macrocarpa, Monterey cypress (bottom center); and C. sargentii, Sargent cypress (bottom right).



4 years old and younger. Insect-damaged cones should not be collected because they do not readily open, and many of the seeds have been destroyed by the insects (Wolf and Wagener 1948). The time of year for collecting cones for most species is not critical if older cones are collected. Seeds of Italian cypress and some Arizona cypress sspp. are

^{*} Figures are for samples that have foreign matter (twigs, leaves, cone scales, etc.) removed but no attempt was made to separate sound from hollow and other nonviable

Figure 3—*Cupressus arizonica*, Arizona cypress: longitudinal section through a seed.



shed when the cones are mature, so they must be collected as soon as they ripen. Cone and seed color aid in determining when the seeds are ripe (table 2).

Extraction and storage of seed. Cypress cones must be dried for the seeds to be released. Cones dried at room temperature 22 °C require 1 to 2 months for the scales to separate and the seeds to fall out (Posey and Goggans 1967). The process of cone opening can be speeded up by boiling the cones for 30 to 60 seconds or cutting each cone in half. Either method hastens the process of cone opening by several weeks. Clusters of cones should be cut apart so the scales can freely separate.

Sun-drying is another good method, provided the weather is hot and dry. Ripe cones of Gowen and Monterey cypresses collected in July were stored in a refrigerator at 1 °C for 2 days, then placed in trays. The cones opened and shed their seeds within 2 weeks when sun-dried in day temperatures of 32 to 35 °C with relative humidity ranging from 20 to 39% (Johnson 1974). Case-hardening is a potential hazard when sun-drying. This problem is minimized or eliminated by storing the cones for several days in a refrigerator, which will act as a desiccator.

Seeds fall out readily from completely mature cones with little or no tumbling. Insect-attacked and immature cones keep their seeds tightly attached to the cone scales, but such seeds usually have low viability and are best discarded with the cones. De-winging is not necessary, as the seeds have minute or no wings.

The percentage of filled seeds varies widely among species and among individuals within a species (table 4). Values for Arizona cypress ranged from 10 to 29% filled seeds, whereas those for the subspecies Arizona smooth cypress ranged from 1 to 49% filled seeds (Goggans and Posey 1968). Major improvements in seed quality can result from careful cleaning that minimizes loss of good seeds. This may be done with either a well-controlled air separation or a specific gravity table. Bergsten and Sundberg (1990) reported an upgrading of a Mexican cypress seedlot from 20 to 60% filled seeds with incubate-dry-separate (IDS) techniques (see chapter 3).

Cypress seeds are orthodox in storage behavior and maintain viability very well at low temperatures and moisture contents. There are no long-term storage test data available, but seeds of 7 species of cypress retained good viability during 10 to 20 years storage at temperatures of 1 to 5 °C (Johnson 1974; Schubert 1954; Toumey and Stevens 1928).

Pregermination treatments. Seeds of most cypress species exhibit some dormancy, and treatments are required for prompt germination. Ceccherini and others (1998) reported that, for 14 species of cypress, 30 days of stratification at 20 °C stimulated seed germination of all except Guadalupe cypress, and that the greatest benefit was shown by Monterey and Arizona smooth cypresses. At the USDA Forest Service's Institute of Forest Genetics at Placerville, California, seeds were stratified for 30 days at 1 °C (Johnson 1974). Stratification for 60 to 90 days has been recommended for Monterey cypress (Von Carlowitz 1986). Goggans and others (1974) also found 30 days of prechilling effective in breaking dormancy of Arizona cypress. The stratification was supplemented slightly by first soaking the seeds in a 0.1% citric acid solution. When time was short, a 72-hour water soak gave some benefit over just a 24-hour water soak. Seeds are often heavily contaminated with mold and bacteria, but control of the mold is feasible with fungicides during stratification and germination. Local extension experts should be consulted for current treatment recommendations. Treated medium and seeds can then be stored in plastic bags, jars, or petri dishes for the duration of the stratification period. Seeds stratified in a petri dish can be germinated in the same dish.

Germination. Germination should be tested with seeds placed on the top of moist blotters. ISTA (1993) recommends alternating temperatures of 30 °C (day) for 8 hours and 20 °C (night) for 16 hours for Arizona and Monterey cypresses, and a constant 20 °C for Italian cypress. Test periods of 28 days are prescribed for Arizona and Italian cypresses and 35 days for Monterey cypress.

| Table 4– | –Cupressus, | cypress: | germination | test results | on stratified | seeds |
|----------|-------------|----------|-------------|--------------|---------------|-------|
| - | | | | | | |

| | | Germi | nation | Sour | ndness | |
|-----------------|------|---------|---------|---------|---------|--|
| | | Average | | Average | | |
| Species | Days | (%) | Samples | (%) | Samples | |
| C. arizonica | 20 | 26 | 9 | 30 | 4 | |
| ssp. nevadensis | 6 | 6 | I | 38 | 1 | |
| C. bakeri | 30 | 12 | 2 | 36 | 2 | |
| C. forbesii | 30 | 12 | 2 | 54 | I | |
| C. goveniana | 30 | 22 | 2 | 93 | 2 | |
| ssp. þygmaea | 30 | 31 | 2 | _ | _ | |
| C. macnabiana | 30 | I | I | 5 | I | |
| | _ | _ | 15 | 2 | _ | |
| C. macrocarpa | 30 | 24 | 4 | 82 | 4 | |
| • | 30 | 14 | 37 | _ | _ | |
| C. sargentii | 30 | 13 | 2 | 41 | 2 | |
| C. sempervirens | _ | _ | _ | 27 | 9 | |

Source: Johnson (1974).

Because of variable dormancy, AOSA (1998) also recommends paired tests for Arizona cypress, using unstratified and stratified (21 days) samples for each lot. Official test prescriptions have not been developed for the other cypress species, but similar conditions should be sufficient. For unstratified Himalayan cypress seeds (Rao 1988), the use of the alternating germination temperatures of 21 °C daytime and 9 °C night time gave 60% germination compared to 33% germination at constant 25 °C. Although light appears to be important, prechilling and alternating temperatures are the more significant promoters of germination. Light did not appear necessary for seeds of Arizona cypress (Goggans 1974). The seeds can be watered throughout the test with a mild solution of fungicide (the same formulation used above) with no phytotoxicity. Germination test results (table 4) have been low primarily because of the low percentages of sound seed that are common among seed lots of cypress. Good estimates of germination can be made with x-ray analysis of fresh seeds of Italian, Mexican, and Arizona cypresses (Bergsten and Sundberg 1990; Chavagnat and Bastien 1991).

Nursery practice. Fall-sowing of cypress seeds has been recommended (Johnson 1974; Wolf and Wagener

1948), but spring-sowing of stratified seeds is preferred. Germination of cypress is epigeal. Seeds should be sprinkled on the nurserybed and covered with a 4 to 5 mm (0.15 to 0.20 in) layer of soil and a light mulch. A density of 320 to $640/\text{m}^2$ (30 to $60/\text{ft}^2$) is recommended. Zeide (1977) was successful in direct seeding Italian cypress in Israel—annual precipitation, 447 mm (18 in)—in plots that were "mulched" with light colored stones of 2 to 5 cm ($^3/_4$ to 2 in) diameters. The seedlings grew out from under the stones.

Newly germinated cypress seedlings are particularly susceptible to damping-off fungus. When possible, nursery soil should be fumigated. As an added precaution, a fungicide should be used immediately after sowing and until the seedling stems become woody, which takes about 1 month's time. Cypresses can be outplanted as 1- or 2-year-old seedlings. A well-defined taproot and numerous lateral roots are formed in the first year. One-year-old seedlings of most species have only juvenile foliage.

Some species can be propagated vegetatively. Monterey cypress cuttings treated with indole-butyric acid (IBA) root well, whereas Italian cypress cuttings root well without treatment (Dirr and Heuser 1987).

^{*} Soundness was determined by x-radiography examination before stratification (Johnson 1974).

References

- AOSA [Association of Official Seed Analysts]. 1998. Rules for testing seeds. Lincoln, NE: Association of Official Seed Analysts. 123 p.
- Bailey LH. 1923. The cultivated evergreens. 434 p. New York: Macmillan. Bannister MH. 1962. Prospects for selection in the cypresses. New Zealand Journal of Forestry 8: 545–559.
- Bannister MH, Orman HR. 1960. *Cupressus Iusitanica* as a potential timber tree for New Zealand. New Zealand Journal Forestry 8: 203–217.
- Bergsten U, Sundberg M. 1990. IDS-sedimentation of *Cupressus lusitanica* seeds. In: Turnbull JW, ed. Tropical tree seed research: Proceedings, International Workshop; 1989 August 21–24; Gympie, Queensland, Australia. Canberra: Australian Centre for International Agricultural Research: 99–102.
- Bolotin M. 1964a. Contributions to the arboreal flora of Israel: Cupressus sempervirens L. La-Yaaran 14(4): 1-7.
- Bolotin M. 1964b. Segregation in progenies of Cupressus sempervirens L. La-Yaaran 14(2): 46–48.
- Ceccherini L, Raddi S, Andreoli C. 1998. The effect of seed stratification on germination of 14 *Cupressus* species. Seed Science and Technology 26: 159–168.
- Chavagnat A, Bastien JC. 1991. Determination de la qualite des graines de Cupressus sempervirens L. et Cupressus arizonica E. Greene par la radiographie aux rayons X. Seed Science and Technology 19: 139–146.
- Dallimore W, Jackson AB. 1967. A handbook of Coniferae and Ginkgoaceae. 4th ed., rev. by Harrison SG. New York: St. Martin's Press.
- Dirr MA, Heuser CW Jr. 1987. The reference manual of woody plant propagation: from seeds to tissue culture. Athens, GA: Varsity Press. 239 p.
- Gaussen H. 1968. Extant and fossil gymnosperms. Fasc. X.The Cupressaceae [in French]. Travaux du Laboratoire Forestiere de Toulouse Tome II, Sec. 1, Vol. 1, Part 2, 326 p.
- Tome II, Sec. 1, Vol. 1, Part 2, 326 p.

 Goggans J F, Posey CE. 1968. Variation in seeds and ovulate cones of some species and varieties of *Cupressus*. Circ. 160. Auburn University, AL: Auburn University Agricultural Experiment Station. 23 p.
- Goggans JF, Jones L, Lynch KD. 1974. Germination rate of Arizona cypress improved by better cone collection techniques and seed germination treatments. Tree Planters' Notes 25(1): 3–4.
- Griffin JR, Stone CO. 1967. MacNab cypress in northern California: a geographic review. Madroño 19: 19–27.
- Grigsby HC. 1969. Exotic trees unsatisfactory for forestry in southern Arkansas and northern Louisiana. Res. Note SO-92. New Orleans: USDA Forest Service, Southern Forest Experiment Station. 5 p.
- Hardham CB. 1962. The Santa Lucia *Cupressus sargentii* groves and their associated northern hydrophilous and endemic species. Madroño 16: 173–179.
- Hedlin AF, Yates HO III, Tovar DC, Ebel BH, Koerber TW, Merkel EP. 1980. Cone and seed insects of North American conifers. Ottawa: Canadian Forestry Service; Washington, DC: USDA Forest Service; and Mexico City: Secretaria de Agricultura y Recursos Hidraulicos, Mexico. 122 p.
- Hepting GH. 1971. Diseases of forest and shade trees of the United States. Agric. Handbk. 386. Washington, DC: USDA Forest Service. 658 p.
- ISTA [International Seed Testing Association]. 1993. Rules for testing seeds: rules 1993. Seed Science and Technology 21 (Suppl.): 1–259.

- Johnson LC. 1974. Cupressus, cypress. In: Schopmeyer CS, tech coord. Seeds of woody plants in the United States. Agric. Handbk. 450. Washington, DC: USDA Forest Service: 363–369.
- Linnartz NE. 1964. Arizona cypress for Christmas tree production in Louisiana. For: Note 56. Baton Rouge: Louisiana State University. 4 p.
- Little EL Jr. 1966. Varietal transfers in Cupressus and Chamaecyparis. Madroño 18: 161–192.
- Little EL Jr. 1979. Checklist of United States trees (native and naturalized). Agric. Handbk. 541. Washington, DC: USDA Forest Service. 375 p.
- McMillan C. 1952. An experimental inquiry into the edaphic restrictions of certain members of the California flora [thesis]. Berkkeley: University of California.
- Magini E, Tulstrup N.P. 1955. Tree seed notes. For: Dev. Pap. 5. Rome: FAO. 354 p.
- Mittal RK, Anderson RL, Mathur SB. 1990. Microorganisms associated with tree seeds: world checklist 1990. Info. Rep. Pl-X-96E/F. Ottawa: Canadian Forestry Service, Petawawa National Forestry Institute. 57 p.
- Paterson DN. 1963. The production of sawn timber from small cypress thinnings in Kenya. Commonwealth Forestry Review 42: 211-216.
- Pharis RP, Morf W. 1967. Experiments on the precocious flowering of western red cedar and four species of *Cupressus* with gibberellins A_3 and A_4/A_7 mixture. Canadian Journal of Botany 45: 1519–1524.
- Posey ČE, Goggans JF. 1967. Observations on species of cypress indigenous to the United States. Circ. 153. Auburn University, AL: Auburn University Agricultural Experiment Station. 19 p.
- Rafn J. 1915. The testing of forest seeds during 25 years, 1887–1912. Copenhagen: Langkjaers Bogtrykkeri. 91 p.
- Raizada MB, Sahni KC. 1960. Living Indian gymnosperms: I. Cycadales, Ginkgoales and Coniferales. Indian Forest Research 5(2): 1–150.
- Rao PB. 1988. Effects of environmental factors on germination and seedling growth in *Quercus floribunda* and *Cupressus torulosa*, tree species of central Himalaya. Annals of Botany 61: 531–540.
- Sargent CS. 1965. Manual of the trees of North America (exclusive of Mexico). 2nd corrected ed. New York: Dover: 910 p.
- Schubert GH. 1954. Viability of various coniferous seeds after cold storage. Journal of Forestry 52: 446–447.
- Journal of Forestry 52: 446–447.

 Shehaghilo IM. 1987. Some studies on the collection and extraction of
 Cupressus Iusitanica seed at Lushoto, Tanzania. In: Kamra SK, Ayling RD,
 compl. & eds. Proceedings, International Symposium of Forest Seed
 Problems in Africa; 1987 August 23–September 2; Harare, Zimbabwe.
 Umea: Swedish University of Agricultural Science: 280–286.
- Sudworth GB. 1915. The cypress and juniper trees of the Rocky Mountain region. Tech. Bull. 20. Washington, DC: U.S. Department of Agriculture. 36 p.
- Sudworth GB. 1967. Forest trees of the Pacific slope, with new foreword and changes in nomenclature. New York: Dover: 455 p.
- Toumey JW, Stevens CL. 1928. The testing of coniferous tree seeds at the School of Forestry, Yale University, 1906–1926. Bull. 21. New Haven, CT: Yale University School of Forestry. 46 p.
- Von Carlowitz PG. 1986. Multipurpose tree & shrub seed directory.
- Nairobi: International Council for Research in Agroforestry. 265 p. Wolf CB, Wagener WW. 1948. The New World cypresses. Volume 1. El Aliso, CA: Rancho Santa Ana Botanic Garden. 444 p.
- Zeide B. 1977. Germination of cypress seeds in the field. Forest Ecology and Management 1: 141–147.

Fabaceae—Pea family

Cytisus scoparius (L.) Link Scotch broom

Susan E. Meyer

Dr. Meyer is a research ecologist at the USDA Forest Service's Rocky Mountain Research Station, Shrub Sciences Laboratory, Provo, Utah

Growth habit, occurrence, and uses. The genus Cytisus comprises about 80 species native to Eurasia and North Africa. Many are cultivated as ornamentals, and several of these have become more or less naturalized in the United States, especially in California (Munz and Keck 1959). Scotch broom—*C. scoparius* (L.) Link—was planted extensively for erosion control during the first half of the century (Gill and Pogge 1974) but is now considered a serious invasive weed throughout the range of its introduction in North America, Australia, and New Zealand (Bossard 1991). It has become the dominant species on several hundred thousand hectares of coastal and cis-montane vegetation, from Santa Barbara, California, north to British Columbia. It is a drought-deciduous shrub with angled, photosynthetic stems that is able to root-sprout following fire (Bossard and Rejmanek 1994; Gonzales-Andres and Ortiz 1997). It is largely useless as a browse-plant because of its toxic foliage, a feature that may permit it to increase at the expense of more palatable species (Bossard and Rejmanek 1994; Gill and Pogge 1974). It increases in response to disturbance of native vegetation and is also a serious weed problem in pine plantations in California and New Zealand.

However, because of its beauty and exceptional summer drought-hardiness, Scotch broom is considered valuable as an ornamental shrub for low-maintenance landscapes. The species is very showy in flower and its evergreen stems add interest to winter landscapes. There are over 60 named varieties (Wyman 1986).

Flowering and fruiting. The perfect flowers are of typical pea-family form and appear on the plants in great profusion in May and June. Each flower must be "tripped" by an appropriate pollinator for fertilization to take place, so the mutualistic relationship with honey bees (*Apis mellifera* L.) and native bumble bees is essentially obligatory (Parker 1997). Other native North American insects seem to ignore its fragrant blossoms, preferring to work the flowers of


indigenous species. The result is that seed production may be severely pollinator-limited (Parker 1997). In spite of this, the plants may produce a prodigious number of seeds; the estimated mean annual production per plant was about 10,000 seeds in 2 California populations (Bossard and Rejmanek 1994). Host-specific pre-dispersal seed predators from Europe (a seed weevil and a bruchid beetle) have been introduced for biocontrol of Scotch broom in the Northwest, but so far these introductions have been largely ineffective, possibly because of asynchrony in the phenology of host and seed predator (Bravo 1980).

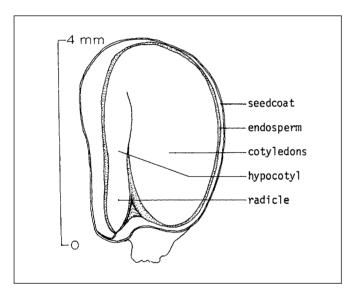
Plants reach reproductive maturity at about 4 years of age (Gill and Pogge 1974). The 5- or 6-seeded legumes (pods) ripen in August, and seeds are dispersed in September. The legumes open abruptly with a springing motion, vaulting the seeds some distance from the plant (Bossard 1991; Bossard and Rejmanek 1994). The seeds possess a strophiole or elaiosome at the hilar end (figure 1) and are secondarily dispersed by ants (Bossard 1991; Weiss 1909). At 2 California study sites, seeds were taken by mice and by ground-feeding birds, but these organisms were strictly seed predators and did not function as dispersers (Bossard 1991).

Seeds of Scotch broom have the capacity to form a persistent seed bank. Bossard (1993) found in seed retrieval experiments that 65% germinated the first year after dispersal, 20% germinated the second year, and 10% germinated the third year. About 5% of the seed population carried over for more than 3 years.

Seed collection, cleaning, and storage. After the fruits ripen but before they disperse, the legumes may be hand-stripped or picked up from beneath plants. They should be spread to dry, threshed, and screened to separate the seeds (Gill and Pogge 1974). Reported seed weights have averaged 125 seeds/g (57,500/lb) in 9 samples, and viability averaged 80% in 5 samples (Gill and Pogge 1974).

Figure I—*Cytisus scoparius*, Scotch broom: longitudinal section through a seed (**bottom**) and exterior view (**top**).





No long-term storage data are available, but the seeds are orthodox and remain viable for many years in storage.

Germination and seed testing. Scotch broom seeds have water-impermeable (hard) seedcoats and require pretreatment in order to germinate. Once the seedcoats have been made permeable, the seeds germinate well over a wide range of temperatures and do not require any further pretreatment (Bossard 1993). Mechanical and acid scarification have been used to remove hard-seededness in this species, and the official seed-testing rules call for cutting or nicking the seedcoat at the cotyledon end, then soaking in water for 3 hours (ISTA 1993). Tests should be carried out on the tops of moist paper blotters for 28 days at 20/30 °C. More recently, the effect of heat on hard-seededness in Scotch broom

has received attention. Tarrega and others (1992) report that dry-heating the seeds was as effective as mechanical scarification in terms of final percentage. Optimum time of heating varied with temperature from 1 minute at 130 °C to 15 minutes at 70 °C. Abdullah and others (1989) reported that repeated brief (3-second) immersion in boiling water resulted in complete elimination of hard-seededness, but low germination percentages indicated that some damage was occurring. They found that alternating the boiling water treatments with freezing treatments (immersion in liquid nitrogen for 15 seconds) resulted in the highest germination percentages as well as in complete removal of hard-seededness. This result was confirmed by Bossard (1993), who found that vigor of seedlings from hot/cold-treated seeds was much higher than that of seedlings from seeds subjected to dry heat only.

Nursery practice. Scotch broom is normally propagated from cuttings for ornamental planting in order to preserve varietal characters (Wyman 1986). If seed propagation is desired, seeds should be pretreated to remove hard-seededness prior to planting (Gill and Pogge 1974). The roots are delicate, and plants are more easily produced in container culture than as bareroot stock (Wyman 1986).

References

Abdullah MM, Jones RA, El-Beltagy AS. 1989. A method to overcome dormancy in Scotch broom (*Cytisus scoparius*). Environmental and Experimental Botany 29: 499–505.

Bossard CC. 1991. The role of habitat disturbance, seed predation, and ant disperal on the establishment of the exotic shrub *Cytisus scoparius*. American Midland Naturalist 126: 1–13.

Bossard CC. 1993. Seed germination in the exotic shrub *Cytisus scoparius* (Scotch broom) in California. Madroño 40: 47–61.

Bossard CC, Rejmanek M. 1994. Herbivory, growth, seed production, and resprouting of an exotic invasive shrub *Cytisus scoparius*. Biological Conservation 67: 193–200.

Bravo L. 1980. We are losing the war against broom. Fremontia 15: 27–29.
Gill JD, Pogge FL. 1974. Cytisus scoparius (L.) Lk., Scotch broom. In:
Schopmeyer CS, tech. coord. Seeds of woody plants in the United States. Agric. Handbk. 450. Washington, DC: USDA Forest Service:
370–371.

Gonzales-Andres F, Ortiz M. 1997. Phenology of species belonging to the genus *Cytisus* and allies (Genisteae: Leguminosae). Israel Journal of Plant Science 45: 59–69.

ISTA [International Seed Testing Association]. 1993. Rules for testing seeds: rules 1993. Seed Science and Technology 21 (Suppl.): 1–259.

Munz PA, Keck DD. 1959. A California flora. Berkeley: University of California Press. 1681 p.

Parker IB. 1997. Pollinator limitation of *Cytisus scoparius* (Scotch broom), an invasive exotic shrub. Ecology 78: 1457–1470.

Tarrega R, Calvo L, Trabaud L. 1992. Effect of high temperature on seed

Tarrega R, Calvo L, Trabaud L. 1992. Effect of high temperature on seed germination of two woody Leguminosae. Vegetatio 102: 139–147.

Weiss FE. 1909. The dispersal of the seeds of the gorse and the broom by ants. New Phytologist 8: 81–90.

Wyman D. 1986. Wyman's gardening encyclopedia. Expanded 2nd ed. New York: Macmillan. 1221 p

Fabaceae—Pea family

Delonix regia (Bojer ex Hook.) Raf.

flamboyan

J.A.Vozzo

Dr. Vozzo retired from the USDA Forest Service's Southern Research Station

Other common names. royal poinciana, flametree. Occurrence and growth habit. A popular ornamental throughout the tropics, flamboyan—Delonix regia (Bojer ex Hook.) Raf.—is a small to medium-sized tree, typically 7 to 16 m high and up to 60 cm in diameter (Little and Wadsworth 1964). The champion Puerto Rican flamboyan, however, is 32 m high and 105 cm in diameter (Francis 1994). It grows well in moist soil derived from limestone, where it is common and reproduces well, but it is also tolerant of well-drained and somewhat droughty conditions (Francis and Liogier 1991). The species is briefly deciduous. Flamboyan has prominent buttresses and a broad, flat crown when grown in full sun. Its shallow but spreading root system limits the sites where it may be planted. The tree is susceptible to termites, shoot borers, and heart rot (Webb and others 1984). Although the genus is reported to have 3 species, flamboyan is the most cosmopolitan. A native of Madagascar, it has been planted in nearly every country in frost-free areas and is perhaps the most important flowering ornamental tropical tree of the world (Meninger 1962).

Use. This is a beautiful tree in form, shade, and flower. The flowers are predominantly red, although yellow and orange forms are cultivated; they are relatively short-lived as cut flowers. Trees remain in flower for several weeks, however. They are often seen planted along roadsides as living fence posts or as shade trees on both sides of the road that arch over the entire road. The wood is yellow-brown, weak, brittle, and soft, with a specific gravity of about 0.3. Although the species is not a good timber source, the wood is widely used as firewood. The legume (pod) is edible (Little and Wadsworth 1964; Menninger 1962; Webb and others 1984).

Flowering and fruiting. Showy flowers follow a dry season when the tree is almost leafless. The 5-pointed calyx is hairy and borne on racemes 15 to 25 cm long. Flowers are commonly red but may be white, yellow, orange, or yellow and vary from 8 to 25 cm across. Although flowers form after the dry season and during the wet season, they persist

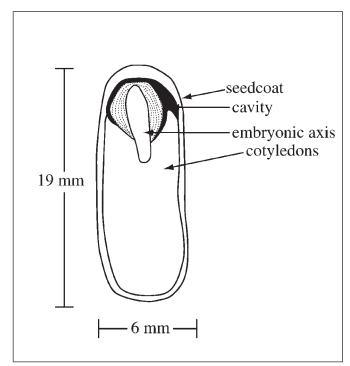
during leaf emergence so that the crown appears feathery green while the colorful flowers are dominant. The hard legumes are 35 to 50 cm long, 6 cm wide, and 5 mm thick, and they hang tenuously on trees year-round. When mature, the legumes split into 2 parts lengthwise and are dark brown to black (Little and Wadsworth 1964); seeds (figures 1 and 2) are shed at that time. There are about 4,500 seeds/kg (2,040/lb) from Puerto Rican sources (Marrero 1949), whereas Colombian sources report only 2,000 to 3,000 seeds/kg (900 to 1,360/lb) (Navarette nd).

Collection, extraction, and storage. Pruning poles should be used to collect dark brown to black legumes. Legumes open naturally on trees after about 6 months. If unopened legumes are collected, they should be dried in the sun for 1 month; then the woody legumes should be forced open and the seeds removed. Seeds are relatively loosely attached in lateral grooves inside the legume. Dry seeds store very well in either open or closed containers and do not require refrigerated storage (Francis 1994). Seeds stored for 12 months at 26 °C germinated at 60% (Marrero 1949). Webb and others (1984) reported viability after 4 years storage but do not give germination rate or percentage germination.

Figure I—Delonix regia, flamboyan: mature seed.



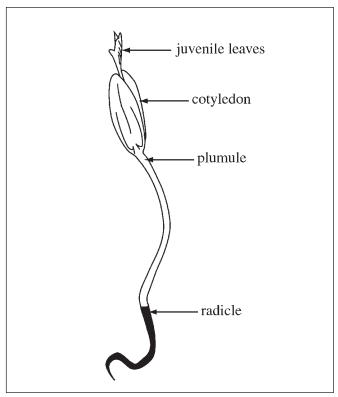
Figure 2—Delonix regia, flamboyan: longitudinal section through a seed.



Germination. Scarification—with either hot water, sulfuric acid, or abrasion—is required for germination. Millat-E-Mustafa (1989) recommends 90 °C water for 10 seconds followed by 24 hours of imbibition. A concentrated sulfuric acid soak for 0.5 to 5 hours improved germination for Duarte (1974), whereas a hot-wire scarification proved superior to other means described by Sandiford (1988). Seeds subjected to the various scarification treatments reported here had germination values superior to those of their respective controls. Within 8 days of fresh collections, expect 76% germination after 9 weeks.

Nursery practice. Seedlings (figure 3) are ready for outplanting after 3 to 4 months of growth in plastic nursery bags during the wet season. Saplings are also grown to 2 m, then "balled and burlaped" for large ornamental potted plants. Mature flowering and fruiting trees may be grown in 3 to 5 years in good sites (Francis 1994).

Figure 3—Delonix regia, flamboyan: seedling at 10 days after germination.



References

Duarte O. 1974. Improving royal poinciana seed germination. Plant Propagator 20(1): 15–16.

Francis JK. 1994. Personal communication. Rìo Piedras, PR: USDA Forest Service, International Institute of Tropical Forestry.

Francis JK, Liogier HA. 1991. Naturalized exotic tree species in Puerto Rico. Gen. Tech. Rep. SO-82. New Orleans: USDA Forest Service, Southern Forest Experiment Station. 12 p.

Little EL Jr, Wadsworth FH. 1964. Common trees of Puerto Rico and the Virgin Islands. Agric. Handbk. 249. Washington, DC: USDA Forest Service: 176–177.

Marrero J. 1949. Tree seed data from Puerto Rico. Caribbean Forester 10: 11–30

Menninger EA. 1962. Flowering trees of the world. New York: Hearthside Press. 336 p.

Millat-E-Mustafa M. 1989. Effect of hot water treatment on the germination of seed of *Albizzia lebbeck* and *Delonix regia*. Bano-Biggyan-Patrika 18(1/2): 63–64.

Navarette ÉJ. [no date]. Informacion basica y tratamientos pregerminativos en semillas forestales. Colombia: Ministerio de Agricultura, Estacion Forestal la Florida. 28 p.

Sandiford M. 1988. Burnt offerings: an evaluation of the hot-wire seed scarifier. Commonwealth Forestry Review 67(3): 285–292.

Webb DB, Wood PJ, Smith JP, Henman GS. 1984. A guide to species selection for tropical and sub-tropical plantations. Trop. For. Pap. 15, 2nd ed. Oxford, UK: University of Oxford, Commonwealth Forestry Institute: 256 p.

Papaveraceae—Poppy family

Dendromecon Benth. bushpoppy

W. Gary Johnson and Donald L. Neal

Mr. Johnson retired from the USDA Forest Service's National Seed Laboratory; Dr. Neal retired from the USDA Forest Service's Pacific Southwest Forest and Range Experiment Station

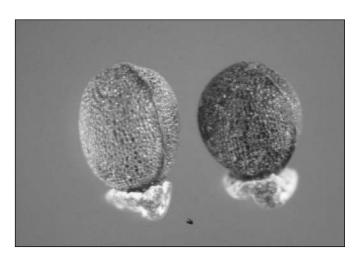
Growth habit, occurrence, and use. Bushpoppies (also known as treepoppies) are openly branched, evergreen shrubs from 0.6 to 2.5 m high, sometimes to 6 m. They have a woody base with gray or white shreddy-barked stems. The 2.5- to 10-cm-long leaves are mostly lanceolate, 3 to 8 times longer than wide (LHBH 1976). Environmental factors and shoot growth pattern affect leaf size (Bullock 1989). The 2 species considered here grow on dry chaparral slopes, ridges, and washes below 1,830 m. One species is found in California's Channel Islands and the other in the coastal range, from Sonoma County to the Sierra San Pedro Martir, Baja California, Mexico, and in the west foothills of the Sierra Nevada, from Shasta County to Tulare County (table 1). Bush-poppies rely on seed production to propagate. No lignotuber is formed on sprouts that appear after burning, so regrowth after fire is rare (Bullock 1989). The genus is useful for watershed protection (Sampson and Jespersen 1963) and for forage. Goats are especially fond of bushpoppies, and deer (Odocoileus spp.) and sheep eat the sprouts after fire.

Flowering and fruiting. Flowers are bisexual, yellow, showy, and solitary on stalks. At several locations, the shrubs first flowered in their second spring (Bullock 1989). Flowers appear in April through June and sometimes into August (Munz and Keck 1959). Bullock (1989) reports that the shrubs flower profusely from February through April in the Santa Monica Mountains. Several populations produce a

few flowers throughout the year. Fruits are linear, grooved capsules measuring 5 to 10 cm long, with 2 valves that separate incompletely at maturity. Ripe fruits (those that explode when grasped) may be collected in May, June, and July (Neal 1974). Fruits are dehiscence, scattering the seeds (figure 1) up to several meters from the shrub, and ants disperse the seeds, some below and others above the ground. Concentrations of seeds can be found around the entrances of harvester ant—*Pogonomyrmex* and *Veromessor* spp.—nests (Bullock 1989).

Collection, cleaning, and storage. The black seeds are almost spherical, 2 to 4 mm in diameter, with a slightly

Figure I—Dendromecon harfordii, island bushpoppy: seeds.



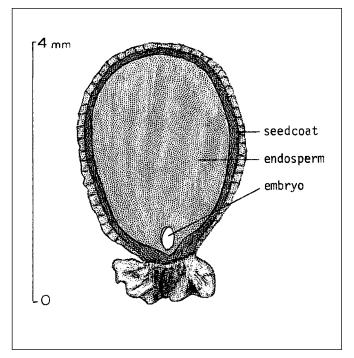
| Scientific name & synonym(s) | Common name(s) | Occurrence |
|--|--|---|
| D. harfordii Kellogg Dendromecon rigida ssp. harfordii (Kellogg) Raven D. rigida spp. rhamnoides (Greene) Thorne | island bushpoppy, Harford tree-poppy | Channel Islands, California |
| D. rigida Benth. | stiff bushpoppy, tree-poppy | Central California to N Baja California |

pitted, hard, brittle testa. The seeds are dispersed by ants; the prominent caruncle is removed and used by the ants for food. The endosperm is oily, and the minute embryo rudimentary (Berg 1966) (figure 2). The mean number of seeds per fruit ranged from 2.9 to 10.7 in 14 populations (Bullock 1989). In 2 samples of cleaned seeds, purity was 77% and soundness was 97%. There were 92,400 to 114,400 seeds/kg (42,000 to 52,000/lb) (Neal 1974). Four other samples had purities of 99.4 to 99.9%, with an average of 99.4%, and 100,300 to 106,300 seeds/kg, with an average of 103,200/kg (45,600 to 48,300/lb, average 46,900/lb) (Vivrette 1996). Bullock found that seed weights varied greatly among the 14 populations studied, ranging from 10.1 to 15.8 mg (Bullock 1989). Vivrette reported seed weights ranging from 9.38 to 9.90 mg, average 9.70 mg, on 4 samples (Vivrette 1996). Bullock's slightly heavier fresh seeds may have had attached caruncles or a higher moisture content than Vivrette's laboratory samples.

There are no reports of seed storage of these species, but they likely can be stored at low moisture contents and near-freezing temperatures.

Germination pretreatments. Bushpoppy seeds have been sown in a moist medium at temperatures alternating diurnally from 4.5 °C (night) to 21 °C (day). Germination started after 50 days at these temperatures and reached 21% at 102 days after sowing (Mirov and Krabel 1939; Neal

Figure 2—Dendromecon harfordii, island bushpoppy: longitudinal section through a seed.



1974). Vivrette reported no germination in of 9 samples tested for 21 days at 15 °C. A few seeds germinated on blotters moistened with 400 ppm GA_3 (gibberellic acid). Total viable seeds as determined by staining in tetrazolium chloride ranged from 11 to 50%, average 27% (Vivrette 1996). Emery recommended fire treatment or 1 $^{1}/_{2}$ to 2 months of stratification and stated that 3 months of stratification with a diurnal fluctuation from 8 to 21 °C may improve germination (Emery 1988).

Nursery practice. Fire-treated bushpoppy seeds give the most reliable germination in nurseries (Emery 1988; Everett 1957). Seeds to be fire-treated should be sown in the fall in a slightly moist nurserybed. The seeds should be then covered with a layer of milled peat or sand 1 to 2 times as thick as the seeds' diameter and not watered. Then, a 10- to 15-cm (4- to 6-in) layer of dry pine needles or excelsior should be placed over the bed and burned. The seedbed should be watered after it has cooled. If wooden flats are being used, 2 layers of aluminum foil will protect the wood during the burning (Emery 1988).

References

Berg RY. 1966. Seed dispersal of *Dendromecon*: its ecologic, evolutionary and taxonomic significance. American Journal of Botany 53: 61–73.

Bullock SH. 1989. Life history and seed dispersal of the short-lived chaparral shrub Dendromecon rigida (Papaveraceae). American Journal of Botany 76(10): 1506–1517.

Emery D. 1988. Seed propagation of native California plants. Santa Barbara, CA: Santa Barbara Botanical Garden. 115 p.

Everett PC. 1957. A summary of the culture of California plants at the Rancho Santa Ana Botanic Garden 1727–1950. Claremont, CA: Rancho Santa Ana Botanical Gardens. 223 p.

LHBH [Liberty Hyde Bailey Hortorium]. 1976. Hortus third: a concise dictionary of plants cultivated in the United States. New York: Macmillan. 1290 p.

Mirov NT, Kraebel CJ. 1939. Collecting and handling seeds of wild plants. For. Pub. 5. Washington, DC: USDA Civilian Conservation Corps. 42 p. Munz PA, Keck DD. 1959. A California flora. Berkeley: University of California Press. 1681 p.

Neal DL. 1974. Dendromecon rigida Benth., stiff bushpoppy. In: Schopmeyer CS, tech. coord. Seeds of woody plants in the United States. Agric. Handbk. 450. Washington, DC: USDA Forest Service: 372.

Sampson AW, Jespersen BS. 1963. California range brushlands and browse plants. Manual 33. University of California Extension Service, California Agricultural Experiment Station. 162 p.

Vivrette NJ. 1996. Personal communication. Carpinteria, CA: Ransom Seed Laboratory.

Ebenaceae—Ebony family

Diospyros L.

persimmon

David F. Olson, Jr., R. L. Barnes, and W. Gary Johnson

Drs. Olson and Barnes retired from the USDA Forest Service's Southeastern Forest Experiment Station; Mr. Johnson retired from the USDA Forest Service's National Seed Laboratory

Growth habit, occurrence, and use. Nearly 200 species of persimmons—*Diospyros* L.—are widely distributed, mostly in tropical regions. Only 2 persimmons—common persimmon and Texas persimmon—are native to the 48 contiguous states. Two others are grown in mild regions: Japanese persimmon for fruit and date-plum for root stock (table 1). Other persimmons are native to the tropical regions of the United States—*Diospyros hillebrandii* (Seem.) Fosberg and *D. sandwicensis* (A. DC.) Fosberg in Hawaii (Little and Skolman 1989) and *D. revoluta* Poir. and *D. sintenisii* (Krug & Urban) Standl. in Puerto Rico (Little and others 1974).

Common persimmon is a small to medium-sized deciduous tree, normally attaining a height of 9 to 18 m at maturity (Sargent 1965). It occurs in open woods and as an invader of old fields from Connecticut west through southern Ohio to eastern Kansas, and south to Florida and Texas (Sargent 1965). Common persimmon develops best in the rich bottom lands along the Mississippi River and its tributaries and in coastal river valleys. In these optimum habitats, common persimmon trees often attain heights of 21 to 24 m and diameters of 51 to 61 cm (Morris 1965).

In past years, persimmon wood was used extensively for weaver's shuttles, golf club heads, and other products requiring hard, smooth-wearing wood (Olson and Barnes 1974). At present, such uses have diminished because of the use of laminates and other substitute materials.

The fruits are exceedingly astringent when green, but delicious when thoroughly ripe (Harlow and Harrar1958); they are eaten by humans, animals, and birds. The common persimmon is a valuable honey plant and has been cultivated for its handsome foliage and fruit since 1629. Several varieties have been developed for fruit production (Harlow and Harrar 1958).

Texas persimmon is a shrub or small tree of south Texas and northeast Mexico, usually 1.8 to 3 m tall but sometimes reaching 12 m, with 4-cm-long leaves (Everitt 1984; LHBH 1976). The fruits are important wildlife food, but the shrub is considered as undesirable in rangelands of the Southwest (Everitt 1984).

Japanese persimmon (*kaki*) and date-plum are small persimmons from Asia grown commercially in the milder regions of the United States. Japanese persimmon grows to 14 m, with 18-cm-long leaves and large delicious fruit; many varieties are listed. Date-plum grows to 14 m, with leaves 13 cm long; it is often used as a rootstock for Japanese persimmon (LHBH 1976).

| Scientific name & synonym(s) | Common name(s) | Occurrence |
|--|---|---|
| D. kaki L.f. D. chinensis Blume | Japanese persimmon, <i>kaki,</i> keg fir, date-plum | NE Asia & Japan |
| D. lotus L. D. japonica Siebold & Zucc. | date-plum | NE Asia & Japan |
| D. texana Scheele | Texas persimmon, black persimmon | SE Texas to central & trans-Pecos Texas |
| D. virginiana L. | common persimmon, | S Connecticut to SE Nebraska, |
| D. mosieri Small | eastern persimmon | S to Gulf of Mexico |

Flowering and fruiting. Male and female flowers are borne on different plants, but a few plants have bisexual flowers. The female flowers are solitary, with 4 to many staminodes. The male flowers are in cymes or clusters with 4 to many stamens. The fruits are juicy, 1- to 10-seeded berries with enlarged, persistent calyxes at the base (LHBH 1976).

Common persimmon has small, dioecious, axillary flowers borne after the leaves from March to mid-June, depending on the latitude (Little and Delisle 1962; Morris 1965; Olson and Barnes 1974; Radford and others 1964). Flowers are most common in April and May and are pollinated by insects.

The fruits are green before ripening and may vary in color when ripe from green, yellow, orange, and yellowish brown to dark reddish purple and black (Olson and Barnes 1974; Sargent 1965) (figure 1). The fruit is a 2- to 5-cm plumlike berry, glaucous and with a conspicuous, persistent calyx, that contains 3 to 8 seeds (Olson and Barnes 1974; Sargent 1965). The fruits ripen from September to November; the flat, brown seeds, about 15 mm long, are dispersed from the time of ripening until late winter (Little and Delisle 1962; Olson and Barnes 1974; Morris 1965; Radford and others 1964) (figures 1 and 2). The seeds are disseminated by birds and animals that feed on the fruits, and to some extent, by overflow water in low bottom lands (Morris 1965).

Seed bearing may begin at age 10, but the optimum seed-bearing age is 25 to 50 years (Little and Delisle 1962; Morris 1965; Olson and Barnes 1974). Good seedcrops are borne about every 2 years, with light crops in intervening years (Olson and Barnes 1974).

Figure 1—Diospyros virginiana, common persimmon: mature fruit and a single seed.


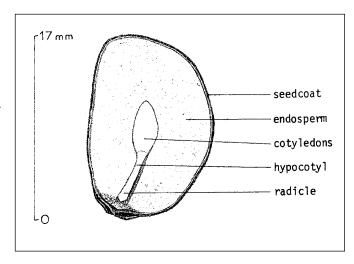


Figure 2—Diospyros virginiana, common persimmon: longitudinal section through a seed.



The small Texas persimmon flowers have 5 lobes. The black, globe-shaped fruits are 2.5 cm in diameter and have dark flesh (LHBH 1976). Animals and birds eat the fruits and disseminate the seeds (Everitt 1984).

Japanese persimmon flowers are yellowish white, about 2 cm long. Male flowers have 16 to 24 stamens and female flowers have 8 staminodes. The orange to reddish fruits are variable in shape, to 7.6 cm in diameter, with orange flesh (LHBH 1976).

Date-plum flowers are reddish to greenish, 7.5 mm long, with 4 lobes. Male flowers have 16 stamens. The small, yellow, globe-shaped fruits are 12.5 mm in diameter and turn blackish as they ripen (LHBH 1976).

Collection of fruits; extraction and storage of seeds.

The fruits of common persimmon may be collected by picking them or shaking them from the trees as soon as they are ripe and soft in texture. They may also be picked from the ground after natural fall. If the fruits have started to dry, they should be softened by soaking in water (Myatt and others 1988). The seeds are easily removed by running the fruits with water through a macerator and allowing the pulp to float away or by rubbing and washing the pulp through 6.4-mm (1 /₄-in) mesh hardware cloth (Olson and Barnes 1974). For small quantities, ripe fruits can be placed in plastic bags and left until the pulp turns to juice, which can then be drained away before drying the seeds (Dirr and Heuser 1987).

After being cleaned, the seeds should be spread out to dry for a day or two. Spreading the seeds on screens to dry is common (Myatt and others 1988). Prolonged storage requires thorough drying. After the seeds are dried, they should be passed over a 9.9-mm (#25) screen on an air-

screen cleaner to remove trash and twigs. Use of a gravity table with high air may also be necessary (Myatt and others 1988). The seeds can then be safely stored in sealed dry containers at 5 °C (Engstrom and Stoeckler 1941).

One hundred kilograms (220 pounds) of fruit of the common persimmon will yield 10 to 30 kg (22 to 66 lbs) of cleaned seeds (Olson and Barnes 1974); the number of seeds per weight ranges from 1,460 to 3,880/kg (665 to 1,764/lb), with an average of 2,640 seeds/kg (1,200/lb) (table 2) (Aroeira 1962; Engstrom and Stoeckler 1941; Olson and Barnes 1974). Seedlots of 96% purity and 90% soundness have been obtained (Olson and Barnes 1974).

Japanese persimmon has about 3,400 seeds/kg (1,550/lb). Seeds stored at 0 °C at 45% moisture content retained the greatest viability after 18 months. Viability decreased rapidly as the seeds were dried, regardless of the speed of drying, with almost no germination at moisture contents below 10% (Kotobuki 1978). Date-plum has about 8,910 seeds/kg (4,040/lb).

Pregermination treatments. Natural germination of common persimmon usually occurs in April or May, but 2-to 3-year delays have been observed (Blomquist 1922; Olson and Barnes 1974). The main cause of the delay is the seed covering, which caps the radical, restricts the embryo, and causes a decrease in water absorption (Blomquist 1922). After removal of this cap, 100% germination was secured with mature seeds collected in the autumn (Blomquist 1922). Seed dormancy also can be broken by stratification in sand or peat for 60 to 90 days at 3 to 10 °C (Aroeira 1962; Crocker 1930; Olson and Barnes 1974; Thornhill 1968). Sulfuric acid scarification for 2 hours proved to be less effective in breaking dormancy than did stratification (Aroeira 1962).

Japanese persimmon does not have strong dormancy. Oh and others (1988) have shown that, although stratification was not essential, it improved germination. Rate of germination of date-plum seeds increased as the stratification length increased to 10 weeks (Oh and others 1988). No pretreatment is needed to germinate Texas persimmon seeds (Vora 1989).

Germination tests. Germination of stratified common persimmon seeds was tested in sand or peat flats at diurnally alternating temperatures of 20 to 30 °C. Germinative energies ranging from 54 to 94% were obtained in 20 to 34 days; and germinative capacities at 60 days varied from 62 to 100% (Olson and Barnes 1974). Payne achieved 90% uniform germination on common persimmon and date-plum by stratifying the seeds for 60 to 90 days in wet vermiculite after lightly dusting them with a fungicide. Scratching the seedcoat can shorten the stratification period (Payne 1996).

Fresh Japanese persimmon seeds taken from ripe fruits and sown immediately germinate best. Germination ranged from 20 to 77% in a study of 18 cultivars with fresh seeds sown immediately (Dirr and Heuser 1987). Date-plum seeds germinated best without light at alternating 18 to 30 °C with 10 weeks stratification at 5 °C. Germination of seeds stratified for 2 weeks was increased by treating them with 500 ppm gibberellin (GA₃) (Oh and others 1988). Fresh Texas persimmon seeds sown immediately after extraction germinated 33%. Germination was reduced with all other treatments (Dirr and Heuser 1987).

The tetrazolium chloride staining test is often used to estimate the viability of common persimmon and date-plum seeds due to the long stratification period needed to overcome dormancy. Clipping the radicle end of a seed with toenail clippers and soaking the seed for several days in water or 500 ppm GA₃ will soften it. Then it should be cut lengthwise to expose the embryo and storage tissue for staining.

Nursery practice. Common persimmon seeds may be fall-sown or stratified and sown in the spring. In Missouri, fall-sowing at a depth of 5 cm (2 in) is the normal practice, and seedbeds are mulched. Steavenson (Olson and Barnes 1974) reported a tree percent of 50%; an average tree percent of 25 to 33% is easily attainable. Seedlings of this

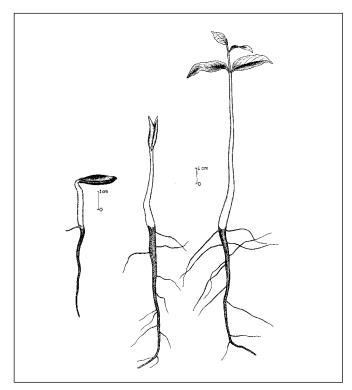
| Table 2—Diospyros, persimmon: seed yield data | | | | | | | | | |
|---|-------------|-------------|-------------------|-------|---------|--|--|--|--|
| | | | | | | | | | |
| | Range | | veight Average | | | | | | |
| Species | /kg | /lb | /kg | /lb | Samples | | | | |
| D. kaki | 3,015–3,790 | 1,370–1,720 | 1,550 | 3,400 | 2 | | | | |
| D. lotus | _ | _ | 8,910 | 4,040 | 1 | | | | |
| D. virginiana* | 1,460–3,880 | 665-1,765 | 2,640 | 1,200 | _ | | | | |

Source: Olson and Barnes (1974).

* Seed weight to fruit weight ratio (in kilograms/100 kg or pounds/100 lb) = 10 to 30.

species have a strong taproot (figure 3) and should be field-planted at the end of the first season. Root wrenching will cause the seedlings to form a compact, fibrous root system (Myatt and others 1988).

Figure 3—*Diospyros virginiana*, common persimmon: seedling development at 4, 6, and 8 days after germination.



References

- Aroeira JS. 1962. Dormencia e conservacao de sementes de algumas plantas frutiferas. Experientiae 2: 541–609.
- Blomquist HL. 1922. Dormancy in seeds of persimmon. Elisha Mitchell Scientific Society Journal 38: 14.
- Crocker W. 1930. Harvesting, storage, and stratification of seeds in relation to nursery practice. Boyce Thompson Institute Professional Paper 1: 114–120.
- Dirr M, Heuser C Jr. 1987. The reference manual of woody plant propagation: from seed to tissue culture. Athens, GA:Varsity Press. 239 p.
- Engstrom HE, Stoeckler JH. 1941. Nursery practice for trees and shrubs suitable for planting on the prairie-plains. Misc. Pub. 434. Washington, DC: USDA. 159 p.
- Everitt JH. 1984. Germination of Texas persimmon seed. Journal of Range Management 37: 189–192.
- Harlow WM, Harrar ES. 1958. Textbook on dendrology. New York: McGraw-Hill. 561 p.
- Kotobuki K. 1978. Seed storage of Japanese persimmon, Diospyros kaki. In: Long term preservation of favourable germ plasm in arboreal crops. Ibaraki-Ken, Japan: Fruit Tree Research Station, Ministry of Agriculture and Forestry: 36–42.
- LHBH [Liberty Hyde Bailey Hortorium]. 1976. Hortus third: a concinse dictionary of plants cultivated in the United States and Canada. New York: Macmillan. 1290 p.
- Little EL Jr, Delisle AL. 1962. Time periods in development: forest trees, North America. In: Biological handbook on growth. Washington, DC: Federation of American Societies for Experimental Biology: table 104.

- Little EL Jr, Skolmen RG. 1989. Common forest trees of Hawaii (native and introduced). Agric. Handbk. 679. Washington, DC: USDA Forest Service. 321 p.
- Little EL Jr, Woodbury RO, Wadsworth FH. 1974. Trees of Puerto Rico and the Virgin Islands. 2nd volume. Agric. Handbk. 449. Washington, DC: USDA Forest Service. 1024 p.
- Morris RC. 1965. Common persimmon (Diospyros virginiana L). In: Silvics of forest trees of the United States. Agric. Handbk. 271. Washington, DC: USDA Forest Service: 168–170.
- Myatt A, Huffman G, Odell J Jr. 1988. Seed processing manual. Washington, OK: Oklahoma Department of Agriculture, Forestry Division.
- Oh JH, Kim SK, Ahn HK. 1988. Studies on seed germination of Diospyros species. Journal of the Korean Society for Horticultural Science 29(4): 297–303.
- Olson DF Jr, Barnes RL. 1974. *Diospyros virginiana* L., common persimmon. In: Schopmeyer CS, tech. coord. Seeds of woody plants in the United States. Agric. Handbk. 450. Washington, DC: USDA Forest Service: 373–375.
- Payne JA. 1996. Personal communication. Byron, GA: USDA Agricultural Research Service.
- Radford AE, Ahles HE, Bell CR. 1964. Guide to the vascular flora of the Carolinas. Chapel Hill: University of North Carolina Book Exchange.
- Sargent CS. 1965. Manual of the trees of North America. 2nd ed., corrected and reprinted. New York: Dover. 934 p.
- Thornhill HB. 1968. Propagation of woody ornamentals by seeds. American Nurseryman 127(6): 18, 86–89.
- Vora RS. 1989. Seed germination characteristics of selected native plants of the lower Rio Grande Valley, Texas. Journal of Range Management 42(1): 36–40.

Thymelaeaceae—Mezereum family

Dirca palustris L.

eastern leatherwood

John C. Zasada, David S. Buckley, Elizabeth Ann Nauertz, and Colleen F. Matula

Dr. Zasada retired from the USDA Forest Service's North Central Research Station; Dr. Buckley is an ecologist and Ms. Nauertz is a biological technician at the USDA Forest Service's North Central Research Station, Grand Rapids, Minnesota; Ms. Matula is a botanist at the USDA Forest Service's Ottawa National Forest, Bessemer Ranger District, Bessemer, Michigan

Growth habit, occurrence, and use. Eastern leatherwood—Dirca palustris L.—is also known as moosewood, rope-bark, and wicopy. Its natural distribution extends from New Brunswick to Ontario in the north and from northern Florida to Louisiana in the south (Fernald 1950). Within this range, the distribution is restricted to very specific site conditions. It is found almost exclusively in mesic, relatively rich hardwood forests or mixed conifer-hardwood forests (Alban and others 1991; Curtis 1959; Fernald 1950; Ferrari 1993; Jones 2000; Kotar and others 1988; Meeker and others 1993; Neveling 1962; Rooney 1996; Soper and Heimberger 1982; Voss 1985; Weir-Koetter 1996). In aspen ecosystems across the upper Great Lakes region, leatherwood is present in stands with a relatively high aspen site index and a significant northern hardwood component (Alban and others 1991). In Ontario, the northern limit of distribution is similar to that of beech (Fagus grandifolia Ehrh.) and sugar maple (Acer saccharum Marsh.)(Soper and Heimberger 1982). The distribution of plants on a particular site can vary from apparently random to aggregated (Jones 2000). Forests in which leatherwood is common are characterized by a dense overstory that permits relatively little light to reach the forest floor during the growing season. It is often the only true understory shrub in these stands; the other woody understory species are tolerant to mid-tolerant trees—for example, sugar maple, ironwood (Ostrya virginiana (Mill.) K. Koch.), white ash (Fraxinus americana L.), eastern hemlock (Tsuga canadensis (L.) Carr.), and balsam fir (Abies balsamea (L.) Mill.)—having the capacity to grow into the overstory (Alban and others 1991; Buckley 1996; Ferrari 1993; Jones 2000).

Western leatherwood—*D. occidentalis* Gray—is very similar to eastern leatherwood (Neveling 1962). Its distribution is limited to the wooded hills of the San Francisco Bay region (Vogelman 1953). Flower descriptions and morphological comparisons of the 2 species are provided by Vogelman (1953). A related species in the Thymelaeaceae—*Daphne mezereum* L.—is an introduced species that has

become established in some areas. The information presented here is for eastern leatherwood; some of it may also apply to western leatherwood.

In its natural habitat, eastern leatherwood reaches a height of 3 to 4 m and basal diameters of 5 to 10 cm. Crown width and depth of larger plants can be as much as 2 to 3 m; the largest crown volumes that we have measured are in the range of 15 to 25 m³. Crown architecture can be fairly complex, with frequent branching and numerous apical growing points (figure 1). The largest individuals that we have observed are in old-growth northern hardwood forests where logging is prohibited and in older hardwood stands managed under a single-tree selection system. The maximum age attained by leatherwood is not known, but 30- to 50-year-old plants occur in older hardwood forests.

Figure I—Dirca palustris, eastern leatherwood: mature forest-grown plant in full flower, with plant about 1.3 m tall.



Annual height growth varies considerably (Jones 2000). On mature plants, elongation of an individual apical meristem ranges from 1 to 25 cm, but cumulative annual growth over the many apical meristems comprising the crown may be 0.5 to 1 m or more. Complete removal or reduction of canopy cover to less than 50% seems to reduce the frequency of leatherwood, but more work is needed to understand effects of disturbance on the survival, growth, and reproduction of leatherwood. This reduction, however, may be more the result of physical damage during harvesting than to the change in the physical environment resulting from harvesting. In plants that have had branches completely or partially separated, callus growth covers the wound relatively quickly, giving wounded stems a distinct appearance. The flexible nature of the stem and branches is the result of a relatively low level of lignification in the wood (Neveling 1962). The specific gravity of the wood is 0.41, ranking it among the least dense woods of deciduous broadleafed species, comparable to poplar and basswood species (Alden 1995; Neveling 1962).

There is poor sprouting in leatherwood after the main stem is cut or broken. Layering of branches has been observed, but usually it does not occur, even on branches in good contact with an apparently suitable substrate layer. Seedling regeneration seems to be the most common way that the species is maintained in forests.

The only current documented use of eastern leatherwood is for landscaping. Even for this, it is not used to the extent possible, particularly in more northern areas (for example, in the northern Great Lakes region and northern New England), where the choice of plants is limited by climate. Although leatherwood provides a very early flowering, medium-sized shrub for these northern areas (Esson 1949), unfortunately its leaves are often infected by a rust and leaf miners in mid-summer, turning yellow prematurely and falling early. It can be planted and does best in moist, shaded areas. If the plant is naturally present in areas where development is planned, efforts should be made to protect it and provide conditions that favor growth, as older plants provide interesting form and structure to managed landscapes such as yards and gardens (del Tredici 1991; Dirr 1990). The plant appears to be browsed very little by deer (Odocoileus spp.), even in forests where other woody plants are repeatedly and severely browsed throughout the year (Weir-Koetter 1996). The lack of browsing could be due to the plants' diuretic qualities (Meeker and others 1993); the stem also contains large quantities of calcium oxalate crystals (Holm 1921). Ramsewak and others (1999) have described novel phenolic glycosides in leatherwood. The

strong pliable bark (the source of the common name) was used by Ojibwa for making bowstrings, baskets, and fishing lines (Holm 1921; Meeker and others 1993; Weir-Koetter 1996). The wood is very easy to slice with a sharp knife.

Flowering and fruiting. Leatherwood is monoecious. The pale yellow, fragrant flowers are perfect and borne in clusters of 2 to 7 (figures 1 and 2) (Neveling 1962; Soper and Heimberger 1982; Vogelman 1953; Zasada and others 1996). The buds from which flowers develop are small and conical, with 4 distinct dark, silky scales that persist after flowering (figure 2). Clusters of 3 flowers are most common in northern Wisconsin-Michigan; clusters of 4 are somewhat less common, and clusters of 5 to 7 uncommon or rare. Mature plants commonly produce 300 to 1,500 flowers; the greatest number we observed on a plant was about 4,500 flowers (Zasada and others 1996). [Note: in the following discussion, we refer to unpublished data on fruits and seeds collected on or in the vicinity of the Ottawa National Forest in Michigan's Upper Peninsula and the Nicolet and Chequamegon National Forests in northern Wisconsin.]

Flowering occurs in April–May, 2 to 3 weeks before the overstory leafs out and generally before the spring ephemeral species flower. In 1994 and 1995 in northern Wisconsin-Michigan, fairly average years in terms of spring weather, pollination was mostly completed by May 11–15. In 1996, a relatively cold, wet spring, flowering began on May 14 on warm, south-facing aspects and several days later on north aspects. Flower buds opened as late as May 25 and some

Figure 2—*Dirca palustris*, eastern leatherwood: 3-flower cluster, subtending structures are silky bud scales.



anthers still contained pollen in early June. Flower parts drop quickly if pollination/fertilization is not successful but remain attached to developing fruits for a longer period (figure 3). Fruits ripen in June and July, with one report of ripening as late as September–October (Vogelman 1953). About 1 month (mid-June) after the first flowers appear in northern Wisconsin–Michigan, 75% of seeds contained embryos that filled 80% or more of the seed; 5% of the seeds were less than 50% filled. When fully ripe, the endosperm is a minor component of the seed (figure 4) (Neveling 1962; Zasada and others 1996). The outermost fleshy portion of the fruit cannot be separated easily from the seed coat until mid-late June.


Immature fruits are green and change to a very light green; some fruits are almost white when they fall from the plant. There are some reports that fruits turn reddish when mature (McVaugh 1941; Meeker and others 1993; Neveling 1962). However, McVaugh (1941) summarized the literature and concluded that although the reddish fruit color can be observed in dried herbarium specimens, his own and other's observations led to the conclusion that mature fruits are light to yellowish green. We found no evidence in the 8 stands studied in Wisconsin and Michigan that fruits were reddish in color when mature. The fleshy outer fruit wall (figure 5) of naturally dispersed fruits turns black within about 24 hours in some fruits, but in others it remains light green for several days.

Each flower has the potential to produce 1 single-seeded fruit, and hence fruits can be in clusters of 3 to 7 if all flow-

Figure 3—*Dirca palustris*, eastern leatherwood: fully developed but immature fruits. Flower parts are still attached to some fruits. Fruit length varies from 6.5 to 15 mm in the northern Wisconsin–Michigan area where fruits were collected.



Figure 4—*Dirca palustris*, eastern leatherwood: ripe fruits collected shortly after dispersal.



ers produce fruits. Fruits with 2 seeds were observed, but they were very rare. Clusters with 1 to 3 fruits were most common, as many flowers do not produce fruits. Clusters of more than 4 fruits are uncommon or rare. Number of flowers, fruit set, and number of fruits per cluster varies annually and among stands in the same year (table 1).

The fruit (figure 3) is a drupe and described as "bilaterally symmetrical, somewhat spindle-shaped...circular in cross-section at the widest point...and (having) a narrow, slightly elevated ridge...from the base of the style down the whole length of the fruit" (McVaugh 1941). Fruits are reported as 9 to 12 mm long for Ontario populations (Soper and Heimberger 1982), 12 to 15 mm long by 7 mm wide (Vogelman 1953) for Michigan and Indiana populations, and 12.5 to 15 mm long (McVaugh 1941) for New York populations. Average dimensions for fruits from 6 northern Wisconsin–Michigan populations were 8.5 to 9.5 mm long by 5.5 to 6.5 mm wide. Range in length was from 6.5 to 15.0 mm and width 4.5 to 7.5 mm for these latter populations (Zasada and others 1996). The fresh weight of individual fruits containing fully developed seeds varied from 0.08 to 0.23 g. Moisture content of whole fruits was 100 to 175% (dry weight basis) for dispersed fruits and those about to be dispersed.


Individual seeds, with their fleshy coats removed (figure 4), were 5.5 to 8.5 mm long and 3.5 to 5.0 mm wide for northern Wisconsin–Michigan populations. Fresh seed weight varied from 0.04 to 0.08 g and percentage moisture content was 40 to 55% (dry weight basis; seeds dried to a constant weight at 65 °C) for seeds collected from the ground shortly after dispersal; individual seeds on plants

Table I—Dirca palustris, eastern leatherwood: flowering and fruit production in 2 forest types in northern Wisconsin

| | | -flower rs/shrub† | % cluster w/I–3 | % of al | l clusters with | fruits | Fruit | ts/plant |
|-----------------|------|----------------------|--------------------|---------|-----------------|--------|-------|----------|
| Stand type* | Mean | Range | fruits | l fpc | 2 fpc | 3 fpc | Mean | Range |
| Hardwood forest | : | | | | | | | |
| 1995 | 153 | 5–515 | 23 | 22 | 48 | 30 | 40 | 0-386 |
| 1995 | 198 | 21-695 | _ | _ | _ | _ | 194 | 13-840 |
| 1996 | _ | _ | 55 | 20 | 41 | 19 | _ | |
| Pine forest | | | | | | | | |
| 1995 | 59 | 0-255 | 2 | 0 | 77 | 23 | 3 | 0-45 |
| 1995 | 85 | 0-325 | _ | 14 | 57 | 29 | _ | |
| 1996 | _ | _ | 23 | _ | _ | _ | 36 | 0–260 |

Note: fpc = fruits per cluster; these populations did not have 4-flower or 4-fruit clusters in the 2 years of observation.

Figure 5—*Dirca palustris*, eastern leatherwood: seeds with fleshy outer fruit wall removed. All seeds have a light-colored area along which the ovular trace is located; the 2 seeds in the center are positioned to show this area.



from which seeds were being dispersed but still firmly attached to the peduncle had moisture contents of 100 to 125% (Zasada and others 1996). Mature seeds are dark brown-black with a well-developed lighter longitudinal strip (figure 5). The strip is the point of attachment of the seed to the fruit wall in the area of the elevated ridge, which is a noticeable aspect of the shape of the fruit; the ovular trace is attached to the seed in this strip (figures 3 to 6) (McVaugh 1941; Neveling 1962).

Embryo length varied from 4 to 6 mm and from 2 to 4 mm in width in the Wisconsin–Michigan populations. At maturity, the embryo fills 95% or more of the seed; a small cavity develops at both poles of the seed (figure 6). Multiple embryos, all poorly developed, occurred in less than 0.5% of

the seeds (Zasada and others 1996).

The general anatomical features of a seed are illustrated in figure 6. The ovular trace and the pore through which it passes are an interesting feature of the seed (Neveling 1962). The pore appears filled with a fibrous material in seeds that have fallen from the plant. The black, stony seed-coat does not appear to completely seal the pore, even at maturity.

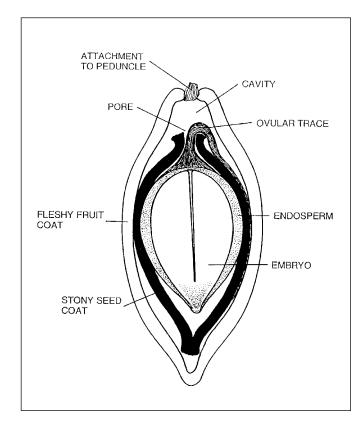
Collection of fruits; extraction and storage of seeds. Fruits ripen in June and July. McVaugh (1941) observed that dispersal for plants in New York was completed by the following dates during a 3-year period—June 20, July 1-3, and later than July 7. In northern Wisconsin-Michigan populations, fruits have been observed on plants as late as July 16, but as observed by McVaugh (1941), dispersal was completed by July 1 in some years. The seeds disappear fairly quickly once they are fully mature but are fairly obvious on the soil surface for several days after dispersal (Dirr and Heuser 1987; McVaugh 1941; Nevling 1962; Soper and Heimberger 1982). During windy periods, deposition rates were as high as 27 fruits/m²/hr under 1 shrub. Timing of fruit abscission and fruit drop vary among plants in a stand, among branches within a plant and among fruits in a cluster (Zasada and others 1996). In an area where dispersal was followed on a daily basis, seeds from the entire population were dispersed over about a 2-week period; some plants shed all of their seeds in 2 to 3 days, whereas others dispersed seeds over a 6- to 8-day period.

Birds do not seem to be a critical factor in seed removal, but they do consume some seeds and may be more important than our observations suggest. They may remove entire fruits, but, in some cases, they remove only the seed, leaving the fleshy fruit coat attached to the plant. Although the level of fruit use by rodents after dispersal is not known, it seems that this might be an important way in which seeds are

^{*} Based on 15 randomly selected shrubs in each stand.

[†] To obtain total number of flowers, multiply by 3.

Figure 6—Dirca palustris, eastern leatherwood: generalized longitudinal section of mature seed, based on Neveling (1962) and Buckley (1996).



removed from the seed pool. Remnants of the black, stony seedcoat are fairly common under plants about 1 month after dispersal.

If seeds are needed, we recommend keeping a close watch on shrubs with fruits and collecting the fruits soon as they are ripe. Once some fruits fall naturally, all fruits have fully developed seeds. Embryo development is easily checked by cutting seeds longitudinally; those that are fully developed will appear as in figure 6.

Fruits can be picked by hand from the plant. However, when fully ripened, they readily fall when the plant is shaken and could be collected from the ground. Because each fruit contains only 1 seed, the number of seedlings desired (plus additional seeds as insurance against poor germination) will determine the number of fruits required. Based on cutting tests, 90 to 100% of developed fruits contained seeds with apparently viable embryos.

The pulp can be removed by hand or mechanically. When the seeds are fully mature, a cavity, with the exception of the attachment between the ovular trace and fruit

wall, develops between the fleshy fruit wall and the hard inner seed coat, making it fairly easy to hand-clean small quantities of seeds. The stony seedcoat is easily broken with the pressure of a fingernail and the seed can be squashed by squeezing between the thumb and forefinger with moderate pressure. Consequently, any type of mechanical cleaning must be done with care.

No information was found on the best ways to handle fruits or store seeds. Seeds remain viable in the forest floor from the time of dispersal until they germinate in the spring (del Tredici 1984), suggesting that storage for at least 8 to 10 months is possible. Seeds are exposed to a fairly wide range of temperature and moisture conditions between dispersal and germination.

Detailed information on the effects of Germination. environmental conditions on germination was not found. del Tredici (1984) used a number of standard methods to stimulate gemination, but untreated seeds planted in a nursery bed soon after they were collected were the only ones that produced seedlings (67% germination). Dirr and Heuser (1987) reported that both cleaned and uncleaned (fleshy fruit wall removed) seeds produced seedlings. In controlled environment studies, a seedlot was observed to produce germinants over at least a 3-year period (Zasada and others 1996).

Nursery. Based on the limited information available, we recommend planting seeds soon after collection with and without the fleshy fruit wall in order to provide the range of conditions under which seeds appear to germinate naturally; seeds sown this way will germinate the next spring (del Tredici 1984; Dirr and Heuser 1987). Dirr and Heuser (1987) reported finding a number of young plants under a mature plant growing in a landscaped area, indicating that it might be possible to obtain some small seedlings from these situations. The growth rate of seedlings under open conditions is not documented. In its natural habitat, seedlings grow to a height of 20 to 30 cm in 5 to 10 years.

There has been little or no success in stimulating rooting in stem cuttings (Dirr and Heuser 1987). Layering occurs under natural conditions, suggesting that air-layering is a potential option for propagating leatherwood. However, Hendricks (1985) reported that air-layered stems did not produce roots or callus during an 8-week period. Our observations of layering of branches and the main stem under natural conditions suggest that it might take longer than 8 weeks for rooting to occur.

References

- Alban DH, Perala DA, Jurgensen MF, Ostry ME, Probst JR. 1991. Aspen ecosystems properties in the upper Great Lakes. Res. Pap. NC-300. St. Paul: USDA Forest Service, North Central Forest and Range Experiment Station. 47 p.
- Alden HA. 1995. Hardwoods of North America. Gen. Tech. Rep. FPL-83. Madison, WI: USDA Forest Service, Forest Products Laboratory. 136 p.
- Curtis JT. 1959. The vegetation of Wisconsin. Madison: University of Wisconsin Press. 657 p.
- Buckley DS. 1996. Unpublished data. Rhinelander, WI: USDA Forest Service, North Central Research, Forestry Sciences Laboratory.
- del Tredici P. 1991. Propagating leatherwood: a lesson in humility. Arnoldia 51 (4): 62–66.
- Dirr MA, Heuser CW Jr. 1987. The reference manual of woody plant propagation: from seed to tissue culture. Athens, GA: Varsity Press. 239 p.
- Dirr MA. 1990. Manual of woody landscape plants: their identification, ornamental characteristics, culture, propagation, and uses. Champaign, IL: Stipes Publishing. 1007 p.
- Esson JG. 1949. Leatherwood for early spring bloom. Journal of the New York Botanical Gardens 50: 57–59.
- Fernald ML 1943. The fruit of *Dirca palustris*. Rhodora 45: 117–119.
- Fernald ML. 1950. Gray's manual of botany. 8th ed. New York: American Book Co. 1632 p.
- Ferrari JB. 1993. Spatial patterns of litterfall, nitrogen cycling, and understory vegetation in a hemlock-hardwood forest [PhD thesis]. St. Paul: University of Minnesota. 180 p.
- Hendricks DR. 1985. Air layering native woody plants. Proceedings of the International Plant Propagators' Society 34: 528–531.

- Holm T. 1921. Dirca palustris L.: a morphological study. American Journal of Science 2: 177–182.
- Jones C. 2000. Growth and establishment of eastern leatherwood (*Dirca palustris*) in relation to forest management history [MS thesis]. Edwardsville: Southern Illinois University. 75 p.
- Kotar J, Kovach JA, Locey CT. 1988. Field guide to forest habitat types of northern Wisconsin. Madison: University of Wisconsin, Department of Natural Resources.
- McVaugh R. 1941. The fruit of eastern leatherwood. Castanea 6: 83–86. Meeker JE, Elias JE, Heim JA. 1993. Plants used by the Great Lakes Ojibway. Odanah, WI: Great Lakes Indian and Wildlife Commission. 440 p.
- Neveling Ll. 1962. The Thymelae[a]ceae in the southeastern United States. Journal of the Arnold Arboretum 43: 428–434.
- Ramsewak RS, Nair MG, DeWitt DL, Mattson WG, Zasada JC. 1999. Phenolic glycosides from *Dirca palustris*. Journal of Natural Products 62: 1558–1561.
- Rooney SC. 1996. Personal communication. Houlton, ME: Consulting botanist.
- Soper JH, Heimberger ML. 1982. Shrubs of Ontario. Toronto: Royal Ontario Museum. 495 p.
- Vogelman H. 1953. A comparison of *Dirca palustris* and *Dirca occidentalis* (Thymelaeaceae). Asa Gray Bulletin 2(1): 77–82.
- Voss EG. 1985. Michigan flora. Part 2, Dicots. Bull. 59. Ann Arbor: University of Michigan, Cranbrook Institute of Science. 724 p.
- Weir-Koetter C. 1996. Of moosewood and blue beech. Better Forests (Winter 1996): 20–21.
- Zasada JC, Buckley D, Nauertz E. 1996. Unpublished data. Rhinelander, WI: USDA Forest Service, North Central Research Experiment Station, Forestry Sciences Laboratory

Fabaceae—Pea family

Ebenopsis ebano (Berl.) Barneby & Grimes

Texas-ebony

Franklin T. Bonner

Dr. Bonner is a scientist emeritus at the USDA Forest Service's Southern Research Station, Mississippi State, Mississippi

Pithecellobium flexicaule (Benth.) Synonyns. Coult., P. ebano (Berl.) C.H. Muller, Mimosa ebano Berl., Acacia flexicaulis Benth.

Other common names. ebony blackbead, ape's earring.

Growth habit, occurrence, and use. *Ebenopsis* is a small genus, with only 2 species found in the United States. Texas-ebony occurs in Mexico and southern Texas and is the most valuable tree in the Rio Grande Valley. The species was formerly placed in the genus Pithecellobium; nomenclature of these species is discussed briefly in the Pithecellobium chapter of this book. The wood of Texasebony is used for furniture and fence posts, and the seeds can be used as a coffee substitute (they are boiled when green or roasted when ripe) (Vines 1960).

Flowering and fruiting. Texas-ebony flowers are yellow or cream-colored umbels about 4 cm in length borne in paniculate clusters on the end of twigs. They appear from June to August (Vines 1960). The legumes (pods) turn from green to dark brown or black as they mature in the fall. They are flat, about 13 cm long, and 2.5 cm wide (figure 1). The legumes are also indehiscent and may remain on the trees for a year or more. The seeds are reddish brown, beanshaped, and about 1.5 cm long (figures 2 and 3). Weights range from 1,550 to 1,990 seeds/kg (700 to 900/lb) (Walters and others 1974).

Collection, extraction, and storage. Legumes are usually picked by hand from the trees and air-dried in the sun. Seeds can be extracted by hand-flailing or by using mechanical macerators. Legume fragments can by removed with screens. There are no long-term storage data for Texasebony, but it is a typical hardseeded legume with orthodox storage behavior. Storing seeds for several years should be easy at low moisture contents (<10%) and temperatures of 2 to 5 °C (Walters and others 1974).

Figure I— *Ebenopsis ebano*, Texas-ebony: legume.

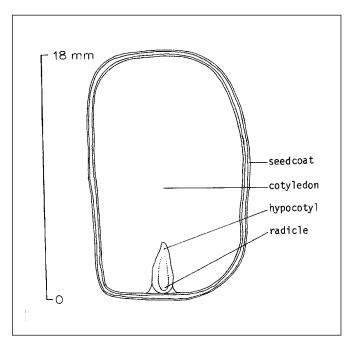


Figure 2— Ebenopsis ebano, Texas-ebony:



Germination. The seedcoats of Texas-ebony are very hard, and few seeds will germinate without scarification. Soaking in sulfuric acid for 30 to 150 minutes has yielded germination of 78 to 88% (Alaniz and Everitt 1978; Vora 1989). This wide variation in soaking times suggests considerable variation in hardness of the seedcoats. In such cases, time trials should be carried out with small samples to choose the optimum soaking period for a given seedlot. Official seed testing organizations do not include Texasebony in their prescriptions for testing, but alternating temperatures of 15 and 30 °C have been quite successful following acid scarification (Alaniz and Everitt 1978).

Figure 3— *Ebenopsis ebano*, Texas-ebony: longitudinal section through a seed.



Nursery practice. There is little information on nursery practices for Texas-ebony. Nurserybed densities of 160 to 215/m² (15 to 20/ft²) appear to be suitable for raintree (*Albizia saman* (Jacq.) F. Muell.), a similar species (Walters and others 1974), and the same is suggested for Texas-ebony. Optimum planting depth in a greenhouse was reported to be 1 cm (0.4 in) (Alaniz and Everitt 1978). Direct seeding in old fields in Texas was improved by mulching the seeds with a commercial straw blanket (Vora and others 1988), and either mulching or shading would seem to be beneficial in nursery beds in that region.

References

Alaniz MA, Everitt JH. 1978. Germination of Texas ebony seeds. Journal of the Rio Grande Valley Horticultural Society 32: 95–100. [Horticultural Abstracts 49(12): 9556; 1979].

Little EL, Jr. 1979. Checklist of United States trees (native and naturalized).

Agric. Handbk. 541. Washington, DC: USDA Forest Service. 375 p.

Vines RA, 1960. Trees, shrubs, and woody vines of the Southwest, Austin:

Vines RA. 1960. Trees, shrubs, and woody vines of the Southwest. Austin: University of Texas Press. I 104 p.

Vora RS. 1989. Seed germination characteristics of selected native plants of the lower Rio Grande Valley, Texas. Journal of Range Management 42: 36–40. Vora RS, Schumacher RW, Labus Z. 1988. Planting seeds of four south Texas native species under mulch cover: Texas Journal of Science 40: 456–458.

Walters GA, Bonner FT, Petteys EQP. 1974. *Pithecellobium Mart.*, blackbead. In: Schopmeyer CS, Tech. Cord. Seeds of woody plants in the United States. Agric. Handbk. 450. Washington, DC: USDA Forest Service: 639–640.

Elaeagnaceae—Oleaster family

Elaeagnus L. elaeagnus

David F. Olson, Jr., and Jill R. Barbour

Dr. Olson retired from the USDA Forest Service's Southeastern Forest Experiment Station; Ms. Barbour is a germination specialist at the USDA Forest Service's National Seed Laboratory, Dry Branch, Georgia

Growth habit, occurrence, and use. The genus *Elaeagnus* includes about 40 species of shrubs and trees, but there are only 3 species that are valuable for planting and for which reliable information is available (table 1). Although these deciduous trees and shrubs are grown often as ornamentals, they also produce edible fruits and serve as a source of wildlife food and as honey plants. Russian-olive is grown widely and has escaped from cultivation in many river lowland areas, particularly in the Great Plains, where it was extensively planted for shelterbelts (Olson 1974). In many areas, it has become invasive.

Flowering and fruiting. The fragrant, small, perfect flowers are borne in late spring (table 2) and are pollinated by insects (Mowry 1971). The fruit is a dry and indehiscent achene that is enveloped by a persistent fleshy perianth and hence is drupaceous (Jack 1969) (figures 1–3). The color of ripe fruit varies with the species (table 3). Seeds are often

distributed by birds following consumption of the ripe fruits (Turcek 1961).

Collection of fruits; extraction and storage of seeds. Ripe fruits are collected by picking them from the plants by hand or by beating or stripping them from the branches onto canvas or plastic sheets, usually from September to December (Olson 1974). Fruits may be spread out to dry or run through a macerator with water and the pulp floated off or screened out (Heit 1968; Olson 1974). Accordingly, commercial seedlots may consist of either dried fruits or cleaned stones. Dried fruits or cleaned stones at a moisture content from 6 to 14% can be stored successfully in sealed containers at 1 to 10 °C (Heit 1967; Mickelson 1968; Olson 1974; Peaslee 1969). Under ordinary storage conditions, seeds of silverberry remain viable for 1 to 2 years and those of Russian-olive up to 3 years (Olson 1974). The number of cleaned seeds (stones) per weight and other important yield

| Scientific name & synonym(s) | Common name(s) | Occurrence |
|---|---|--|
| E. angustifolia L. E. hortensis Bieb. | Russian-olive, oleaster, narrow-leafed oleaster | S Europe, W & Central Asia; Pacific Northwest to Minnesota, S through Great Plains to Mexico |
| E. commutata Bernh. ex Rydb. E. argentea Pursch, non Moench | silverberry, wolfberry | Quebec to Yukon, S to New Mexico, E to Nebraska |
| E. umbellata Thunb. E. crispa Thunb. | autumn-olive, autumn elaeagnus | China, Korea, & Japan; Maine to New Jersey & Pennsylvania, W to SW Minnesota, occasionally S to South Carolina |

| Species | Location | Flowering | Fruit ripening | Seed dispersal | Seed size (mm) |
|-----------------|---------------------------|-----------|----------------|----------------|----------------|
| E. angustifolia | _ | June | Aug-Oct | All winter | 12–13 |
| E. commutata | Black Hills, South Dakota | June–July | Aug-Sep | Sep-Nov | 8–9 |
| E. umbellata | _ | May-June | Aug-Oct | Sep-Nov | 6–8 |

Figure I—Elaeagnus angustifolia, Russian-olive: fruit.




Figure 2—*Elaeagnus*, elaeagnus: achenes with fleshy perianth removed of *E. angustifolia*, Russian-olive (**left**) and *E. commutata*, silverberry (**right**).


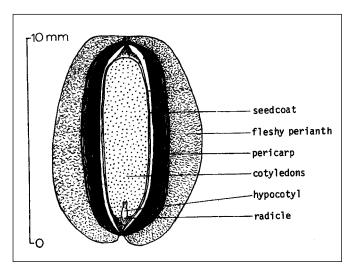


Figure 3—*Elaeagnus angustifolia*, Russian-olive: longitudinal section through an achene enclosed in the fleshy perianth.



data are presented in table 4. From 4.5 kg (10 lb) of fruit, about 0.45 kg (1 lb) of cleaned seeds can be extracted. Fresh fruits of Russian-olive lost about 16 to 20% of their initial weight when air dried. The number of dried fruits per weight ranged from 3,970 to 9,900/kg (1,800 to 4,500/lb), with an average of 6,400/kg (2,900/lb). Purity of commercial seedlots for all 3 species has been high, ranging from 95 to 100% (Mickelson 1968; Olson 1974; Zarger 1968).

Pregermination treatments. Several pregermination treatments have been tested to overcome embryo dormancy in elaeagnus seeds. The most effective treatment is cold stratification at 1 to 10 °C for 10 to 90 days (Carroll 1971; Heit 1967, 1968; Lingquist and Cram 1967; Molberg 1969; Olson 1974). Stratification for less than 60 days is less effective than for longer periods (Carroll 1971). Intact autumn-olive seeds stratified at 5 °C from 2 to 6 weeks germinated less than 50% after 12 weeks at 25 °C, whereas seeds stratified for 10 to 14 weeks germinated completely in 12 weeks (Hamilton and Carpenter 1976). Allan and Steiner (1965) found that a 24-hour water soak followed by 45 days at 2 to 3 °C was sufficient to break dormancy in seeds of autumn-olive.

Russian-olive stones sometimes exhibit hard-seededness, and then should be soaked for $^{1}/_{2}$ to 1 hour in sulfuric acid before germinating (Heit 1967). The optimum length of after-ripening for Russian-olive was reached at 12 weeks (Hogue and LaCroix 1970). Belcher and Karrfalt (1979) found that snipping off 2 mm at the radicle end, after 7 days of water soaking, resulted in 96% germination. Snipping 2 mm at the cotyledon end only resulted in 50% germination. When 2 mm was snipped off both ends of the seeds, however, germination was 100%.

Seeds of Russian-olive that were not given a cold treatment but were soaked in Ethrel (2-chloroethyl phosphonic acid) germinated significantly better than seeds soaked in distilled water (Hamilton 1972). Concentrations of 300 and 600 ppm of Ethrel gave the maximum germination of 100 and 90%, respectively (Hamilton 1972). Germination was not further stimulated by giving the seeds 45 days of cold treatment before soaking in Ethrel (Hamilton 1972).

Gibberillic acid (GA₃) applied to autumn-olive seeds at concentrations of 500 and 900 ppm decreased the time of cold stratification and increased the total germination percentage (Hamilton and Carpenter 1976). A coumarin-like inhibiting substance was found in all parts of the dormant and fully chilled seeds of Russian-olive (Hamilton and Carpenter 1976). Gibberillic acid at concentrations of 100 and 500 ppm and kinetin at 100 ppm appear to reverse the action of the inhibitor (Hamilton and Carpenter 1976).

Silverberry seeds, with endocarps removed, reached 85 to 100% germination within 10 days (Corns and Schraa

| | Height at Year first | | Minimum seed-bearing | Years between large | Fruit ripeness criteria | | |
|-----------------|----------------------|-----------------|----------------------|------------------------|-------------------------|--|--|
| Species | maturity (m) | cultivated | age (yr) | seedcrops | Preripe color | Ripe color | |
| E. angustifolia | 46–9 | Long cultivated | ≥3 | 3 | Whitish to silvery | Silver-gray outer; emon-yellow inside | |
| E. commutata | 1.8 –4 .6 | 1813 | _ | I – 2 | Silvery green | Silver | |
| E. umbellata | 0.9-3.7 | 1830 | 6 | _ | Silvery, with | Red-pink brown scales | |

| Table 4—Elae | agnus, elaeagnus: s | seed yield data | | | | | |
|-----------------|----------------------|-----------------|---------------|--------|--------|---------|--|
| | Cleaned seeds/weight | | | | | | |
| | Seed wt/fruit | Ra | ange | Ave | rage | | |
| Species | wt ratio | /kg | /lb | /kg | /lb | Samples | |
| E. angustifolia | 15–60 | 7,650–15,400 | 3,470–6,990 | 11,380 | 5,160 | 15 | |
| E. commutata | _ | 5,950-10,140 | 2,700-4,600 | 8,380 | 3,800 | 5 | |
| E. umbellata | 5–10 | 46,525–84,670 | 21,100–38,400 | 62,180 | 28,200 | 30 | |

Sources: Belcher and Washburn (1965), Carroll (1971), Harrington (1954), Heit (1970), Hinds (1967), McDermand (1969), Mickelson (1968), Molberg (1969), Mowry (1971), Olson (1974), Schumacher (1968), Zarger (1968).

1962). After intact seeds were stratified at 5 °C for periods of 40 to 110 days, the germination ranged from 23 to 75%, respectively (Corns and Schraa 1962). Supplemental treatments such as hot water soaks, gibberillic acid, and potassium nitrate (KNO₃) soaks did not affect the germination of silverberry (Corns and Schraa 1962).

Germination tests. Some germination test results on stratified seeds are listed in table 5. Germination is epigeal. Silverberry had the best total germination (95 to 96%) and speed of germination after 60 to 90 days of stratification at 4 °C (Morgenson 1990). Seeds of silverberry used for strip mine reclamation yielded the highest germination (80%) after a 2-day warm (50 °C) water soak (Fung 1984). Results for autumn-olive seeds indicated that the optimum germination was achieved with cold stratification at 5 °C for 16 weeks and a night/day temperature of 10/20 °C (Fowler and Fowler 1987). Tests on excised embryos of Russian-olive have been completed in a very short time (Heit 1955). Belcher and Karrfalt (1979) found that it took 1 hour to completely excise the embryo from the seed and it resulted in 100% germination after 3 days incubation at 20 to 30 °C. Viability testing with 2,3,5-triphenyl tetrazolium chloride stain yielded 86% viable seeds for Russian-olive and 68 % viable seeds for autumn-olive (Olson 1974). Rules of the International Seed Testing Association (ISTA 1993) call for the use of tetrazolium staining for elaeagnus. Seeds should be soaked in water for 18 hours, then cut transversely at

both ends to open the embryo cavity. After 48 hours of soaking in 1% tetrazolium chloride, the seeds should be cut longitudinally to expose the embryos. The radicle tips and as much as one-third of the distal cotyledons can be unstained, and the seeds still considered viable. A secondary procedure calls for longitudinal cuts at the beginning.

Nursery practice. Seeds may be sown 13 to 25 mm (1/2) to 1 in) deep in the late summer or fall without stratification, or in the spring after 10 to 90 days of cold stratification (Baker 1969; Growl 1968; Hinds 1967; Jack 1969; McDermand 1969; Mickelson 1968; Molberg 1969; Olson 1974; Zarger 1968). July seeding after 90 days of stratification gave excellent germination of Russian-olive in southeast Saskatchewan (Cram and Elliott 1966). In Michigan, autumn-olive is seeded by broadcasting 1.7 kg of fresh fruit/ 10 m^2 of bed area (1 lb/25 ft²) (Carroll 1971). At the Los Lunas Plant Material Center, Russian-olive is sown at a rate of 200 seeds, or 40 g (1.4 oz) of clean seeds/m, which yields 150 usable plants. In areas with a large population of mice, the pulp should be removed and cleaned seeds used for sowing (Carroll 1971). Russian-olive seedlings are susceptible to damage from rabbits and must be protected if these rodents are a problem.

Soil splash, which coats the pubescent leaves of newly emerged seedlings, is an important cause of mortality, and consequently, nursery beds should be mulched to cover the soil and prevent rain spattering (Carroll 1971; Growl 1968;

Table 5—Elaeagnus, elaeagnus: germination test conditions and results for stratified seedlots*

| Germ | ination te | est conditio | ns | Germina | tive | | |
|--------|---|---|---|--|--|--|---|
| | Temp | (°C) | | energy | y | Germinat | ve capacity |
| Medium | Day | Night | Days | Amt (%) | Days | Average | Samples |
| Sand | 30 | 20 | 60 | 7–76 | 10–32 | 7–79 | 32 |
| Sand | _ | _ | 21-40 | _ | _ | 54-90 | 11 |
| Moss | _ | | 28 | 27 | 10 | 30 | I |
| Kimpak | 30 | 20 | 28 | | | 68 | 19 |
| Sand | 30 | 20 | 50 | 52 | 13 | 60 | |
| Kimpak | 30 | 20 | 28 | | | 41 | 57 |
| | 30 | 10 | _ | _ | _ | 93 | _ |
| | Medium Sand Sand Moss Kimpak Sand Kimpak | Medium Day Sand 30 Sand — Moss — Kimpak 30 Sand 30 Kimpak 30 Kimpak 30 | Medium Temp (°C) Day Night Sand 30 20 Sand — — Moss — — Kimpak 30 20 Sand 30 20 Kimpak 30 20 Kimpak 30 20 | Medium Day Night Days Sand 30 20 60 Sand — — 21–40 Moss — — 28 Kimpak 30 20 28 Sand 30 20 50 Kimpak 30 20 28 | Medium Temp (°C) energy Sand 30 20 60 7–76 Sand — — 21–40 — Moss — — 28 27 Kimpak 30 20 28 28 Sand 30 20 50 52 Kimpak 30 20 28 | Medium Temp (°C) Days Energy Sand 30 20 60 7-76 10-32 Sand — — 21-40 — — Moss — — 28 27 10 Kimpak 30 20 28 28 28 Sand 30 20 50 52 13 Kimpak 30 20 28 | Medium Temp (°C) energy Germination Sand 30 20 60 7-76 10-32 7-79 Sand — — 21-40 — — 54-90 Moss — — 28 27 10 30 Kimpak 30 20 28 68 Sand 30 20 50 52 13 60 Kimpak 30 20 28 41 41 |

Sources: Belcher and Washburn (1965), Heit (1968), Molberg (1969), Olson (1974).

Seeds were stratified for 10 to 90 days at 1.1 to 10 °C.

Hinds 1967; Mickelson 1968; Molberg 1969; Olson 1974; Zarger 1968). A seedling density of 130 to 320/m² (12 to 30/ft2) is desirable (Baker 1969; Molberg 1969; Zarger 1968). Stock usually is field planted as 1+0 or 2+0 seedlings, and grows well in most soils, including limestone or alkaline soils (Stoeckeler 1946).

References

- Allan PF, Steiner WF. 1965. Autumn olive for wildlife and other conservation uses. Leaflet 458. Washington, DC: USDA.
- Baker LA. 1969. Correspondence. Elkton, OR: Dwight L. Phipps Forest
- Belcher EW, Karrfalt RP. 1979. Improved methods for testing the viability of Russian olive seed. Journal of Seed Technology 4(1): 57-64.
- Borell AE. 1962. Russian-olive for wildlife and other conservation uses. Leafl. 517. Washsington, DC: USDA. 8 p.
- Carroll DA. 1971. Personal communication. East Lansing, MI: USDA Soil Conservation Service, Rose Lake Plant Materials Center.
- Corns WG, Schraa RJ. 1962. Dormancy and germination of seeds of silverberry (Eleagnus commutata Bernh). Canadian Journal of Botany 40: 1051-1055
- Cram WH, Thompson AC, Elliott T. 1966. Nursery cultural investigations: 1966 summary report for the tree nursery. Indian Head, SK: Canada Department of Agriculture, Prairie Farms Rehabilitation Administration. 35 p.
- Crowl JM. 1968. Personal communication. Earlington, KY: Kentucky Reclamation Association.
- Fernald ML. 1950. Gray's manual of botany. 8th ed. New York: American Book Co. 1632 p.
- Fowler LJ, Fowler DK. 1987. Stratification and temperature requirements for germination of autumn olive (Elaeagnus umbellata) seed. Tree Planters' Notes 38(1): 14-17.
- Fung MYP. 1984. Silverberry seed pretreatment and germination techniques. Tree Planters' Notes 35(3): 32-33.
- Hamilton DF, Carpenter PL. 1976. Regulation of seed dormancy in *Eleagnus* angustifolia by endogenous growth substances. Canadian Journal of Botany 54: 1068-1073.
- Hamilton DF, Carpenter PL. 1976. Factors influencing low-temperature after-ripening in seed of Eleagnus umbellata Thunb. Journal of the American Society of Horticultural Science 10(2): 171-175.
- Harrington HD. 1954. Manual of the plants of Colorado. Denver: Saga
- Books. 666 p. Heit CE. 1955. The excised embryo method of testing germination quality of dormant seed. Proceedings of the Association of Official Seed Analysts 45: 108-117.
- Heit CE. 1967. Propagation from seed: 8. Fall planting of fruit and hardwood seeds. American Nurseryman 126(4): 12-13, 85-90.
- Heit CE.1967. Propagation from seed: 11. Storage of deciduous tree and shrub seeds. American Nurseryman 126(10): 12-13, 86-94.
- Heit CE. 1968. Personal communication. Geneva, NY: New York State Agricultural Experiment Station.

- Heit CE.1967. Propagation from seed: 6. Hard-seededness—a critical factor. American Nurseryman 125(10): 10-12, 88-96.
- Heit CE.1968. Propagation from seed: 15. Fall planting of shrub seeds for successful seedling production. American Nurseryman 128 (4): 8-10, 70-80.
- Heit CE. 1970. Personal communication. Geneva, NY: Cornell University, New York State Agricultural Experiment Station.
- Hinds LW. 1967. Personal communication. Bismarck, ND: Lincoln-Oakes Nurseries.
- Hogue EJ, LaCroix LJ. 1970. Seed dormancy of Russian olive (Eleagnus angustifolia L.). Journal of the American Society of Horticultural Science 95(4): 449-452.
- Hora B.1981. The Oxford encyclopedia of trees of the world. Oxford: Oxford University Press. 288 p.
- ISTA [International Seed Testing Association]. 1993. Rules for testing seeds: rules 1993. Seed Science and Technology 21 (Suppl.): 1–259.
- lack RA 1969. Personal communication. Silverton, OR: Silver Falls Nursery. Lawrence GHM.1951. Taxonomy of vascular plants. New York: Macmillan. 823 p.
- Lindquist CH, Cram WH. 1967. Propagation and disease investigations: summary report for the tree nursery. Indian Head, SK: Canadian Department of Agriculture, Prairie Farm Rehabilitation Administration.
- McDermand J. 1969. Personal communication. Bismarck, ND: USDA Soil Conservation Service, Bismarck Plant Materials Center.
- Mickelson AS. 1968. Personal communication. Jonesboro, IL: Union State Tree Nursery.
- Molberg JM. 1969. Personal communication. Bottineau, ND: North Dakota School of Forestry.
- Morgenson G. 1990. Pregermination treatment and stratification of silverberry seed. Tree Planters' Notes 41(1): 24–25.
- Mowry CE. 1971. Personal communication. Elsberry, MO: USDA Soil Conservation Service.
- Müller H. 1883. The fertilization of flowers. Thompson DW, transl. & ed. London: Macmillan.
- Olson DF Jr. 1974. Elaeagnus L., elaeagnus. In: Schopmeyer CS, tech. coord. Seeds of woody plants in the United States. Agric. Handbk. 450. Washington, DC: USDA Forest Service: 376-379.
- Peaslee AR. 1969. Personal communication. Lakin, WV: Clements State Tree Nursery.
- Radford AE, Ahles HE, Bell CR. 1964. Guide to the vascular flora of the Carolinas. Chapel Hill: University of North Carolina Book Exchange. 383 p.
- Rehder A. 1940. Manual of cultivated trees and shrubs. 2nd ed. New York: Macmillan. 996 p.
- Schumacher FW. 1968. Personal communication. Sandwich, MA Small JK. 1933. Manual of the southeastern flora. New York: J.K. Small. 1554 p.
- Stoeckeler JH. 1946. Alkali tolerance of drought-hardy trees and shrubs in the seed and seedling stage. Minnesota Academy of Science Proceedings 14: 79-83.
- Turcek FJ. 1961. Ökologische Beziehungen der Vögel und Gehölze. Bratislava: Verlag der Slowakische Akademie der Wissenschaften.
- Zarger TG. 1968. Personal communication. Norris, TN: Tennessee Valley Authority.

Asteraceae—Aster family

Encelia Adans.

encelia

Jane E. Rodgers and Carol Miller

Ms. Rodgers is at the USDI Point Reyes National Seashore, Point Reyes, California; Ms. Miller was a vegetation specialist at the USDI Joshua Tree National Park's Center for Arid Lands Restoration and Native Plants Nursery, Twentynine Palms, California

Other common names. brittlebush, bush-sunflower. Growth habit, occurrence and uses. The brittlebush genus—*Encelia*—includes 14 species of low branching shrubs native to western America. The plants are suffrutescent, often with a pungent odor (Benson and Darrow 1954). Ray flowers (sometimes absent) are yellow, usually conspicuous when present, and produce neither pollen or fertile seeds. Disk flowers are yellow or purple (Benson and Darrow 1954). Species frequently hybridize, especially in disturbed areas. Species commonly found in the southwestern United States are listed in table 1.

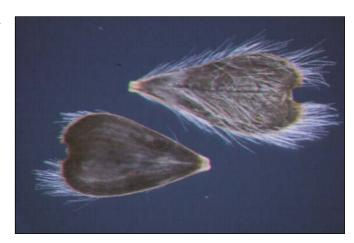
The brittle wood secretes a clear resin used by Native Americans as a glue. In some parts of Mexico, the resin has been burned as incense for religious ceremonies (Benson and Darrow 1954). The Cahuilla of the southwestern United States have used gum from this plant as a medicine; the gum was heated and applied to the chest to relieve pain (Bean and Saubel 1972).

Flowering and fruiting. Flowering can begin in February and continue through July, weather conditions permitting. Most encelia flowerheads are yellow or a brown- or yellow-purple. The achenes are densely compressed, obovate or wedge-shaped, with edges that are long-ciliate and faces that are glabrous or short-hairy (figures 1 and 2) (Jepson 1993).

Collection, extraction, and storage. Timing of seed collection is critical, as the achenes are easily blown from

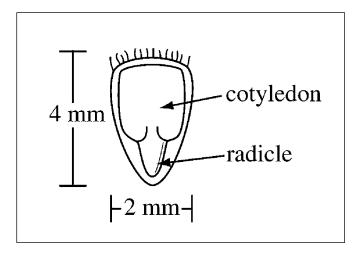
the plant after maturity (Kay and others 1977). Seeds may be hand-harvested and stored successfully for several years. Cleaning is difficult, for seeds are often mixed with dry flower and plant parts of similar size and weight. Studies on long-term storage of seeds of rayless encelia and Acton brittlebush showed good germination after 4 and 14 years, respectively (Kay and others 1988). Seeds of both species that were stored under 4 conditions (–15 °C, 4 °C, room temperature, and warehouse temperatures) also showed significantly poorer germination rates in the warehouse after 3 years. Storage conditions studied by Padgett and others (1999) showed that seedlots stored for 6 months in a stan-

Figure I—Encelia farinosa, brittlebush: achenes.



| Scientific name | Common names | Occurrence |
|--|------------------------------------|---|
| E. californica Nutt. | California brittlebush | Coastal California scrub to Baja California |
| E. farinosa Gray ex Torr. | brittlebush, incienso, goldenhills | Deserts of SW Utah, Arizona, & NW Mexico |
| E. frutescens (Gray) Gray | rayless encelia, green brittlebush | Deserts of S Nevada, W Arizona, & Baja California |
| E. virginensis À. Nels. | Virgin River encelia, brittlebush | E Mojave to SW Virgin River, Utah, & NW Arizon |
| E. virginensis var. actonii (Elmer) B.L. Turner | Acton brittlebush | SW Ćalifornia, SW Nevada to N Baja California |

Figure 2— *Encelia farinosa*, brittlebush: longitudinal section through a seed.



dard refrigerator held at about 5 to 10 °C exhibited 2 to 3 times greater germination percentages than those stored at room temperature.

Pregermination treatment and germination tests.

No seed treatment is necessary (Emery 1988). Some research has been done to test dormancy in encelias, especially in brittlebush. At Joshua Tree National Park (JTNP), germination of brittlebush was tested with direct sowing and with the following seed treatments: 24 hours of cold water soaking, 6 hours of cold water soaking, and 24 hours of leaching, with all seeds sown on moist blotter paper (CALR 1993). Results showed very low germination rates (<1%). Research at the University of California at Riverside (UCR) has shown that the most significant cause of poor germination is lack of viable embryos in nearly half of the seeds tested for viability and germination behavior (Padgett and others 1999). Pre-soaking appears critical, and gibberellic acid (GA) has enhanced germination rates 2 to 3-fold (Padgett and others 1999). Treatment tests subjected seeds to warm water soaking for 30 minutes, followed by soaking in 100 ppm GA in water for 30 minutes. These treated seeds were then sown on or in 3 different media: UCR soil mix, vermiculite, and germination paper. All seeds were incubated in low light at 25 to 30 °C. Two general trends were observed: seed treatment with gibberellic acid for 30 minutes significantly increases germination rates, and sowing into vermiculite followed by transplantation into sterile potting medium appears to be the best method for seedling germination and survival. The vermiculite is pre-soaked, and misted every 2 days to avoid drying out. Seeds sown into the UCR soil mix had severe damping-off problems, and results

from the germination paper are thus far inconclusive. From the vermiculite, seedlings were successfully transplanted to larger containers and maintained in greenhouse conditions.

Work with Acton brittlebrush has correlated temperature and germination rates (Kay and others 1997):

Temperature (°C) 2 5 10 15 20 25 30 40 **Germination (%)** 0 1 47 65 55 5 7 0

Seeds were collected in late June 1973, yielding 1.96 kg of material of 24% purity. Cleaned seeds were 86% pure and had a pure fruit weight of 477,000 achenes/kg (216,721/lb). Emergence testing of encelia seedlots planted at 1-cm depth over a 10-day period showed a total emergence of 57%. Emergence at a 2-cm ($^{3}/_{4}$ in.) depth was somewhat reduced and delayed, whereas no plants emerged from a 4-cm ($^{1}/_{2}$ in) depth (Kay 1975).

Nursery practice. Both cuttings and seedlings of brittlebush and Virgin River encelia have been successfully planted into 76-cm (30-in) tall and 15.2-cm (6-in) diameter tubes at JTNP using a mixture of sand, perlite, and mulch with a slow-release fertilizer. Both species were also grown in 3.8-liter (1-gal) pots, 15.1-liter (4-gal) pots, and plant bands, with the greatest outplanting success being the 76-cm (30-in) tubes or "tall pots" (CALR 1993). Plants in the nursery require a hardening-off period of 1 to 2 weeks and may be subject to aphid predation. Seedlings must be transplanted with care, for branches break off easily (CALR 1993).

References

Bean LJ, Saubel KS. 1972. Temalpakh (from the earth): Cahuilla Indian knowledge and usage of plants. Morongo Indian Reservation, CA: Malki Museum Press. 225 p.

Benson L, Darrow RA. 1954. The trees and shrubs of the southwestern deserts. Tuscon: University of Arizona Press. 437 p.

CALR [Center for Arid Lands Restoration]. 1993. Seed test data filed 1989–1993. Twentynine Palms, CA: National Park Service, Joshua Tree National Park.

Emery DE. 1988. Seed propagation of native California plants. Santa Barbara, CA: Santa Barbara Botanical Garden. 115 p.

Jepson WL. 1993. The Jepson manual of higher plants of California. Hickman JC, ed. Berkeley: University of California Press. 1400 p.

Kay BL. 1975. Test of seeds of Mojave Desert shrubs. Prog. Rep. BLM Contract 53500-CT4-2(N). 24 p.
Kay BL, Brown CR, Graves WL. 1977. Virgin River encelia. Mojave Reveg.

Kay BL, Brown CR, Graves WL. 1977. Virgin River encelia. Mojave Reveg. Notes 4. Davis: University of California Department of Agronomy and Range Science.

Kay BL, Graves WL, Young JA. 1988. Long-term storage of desert shrub seed. Mojave Reveg. Notes 23. Davis: University of California Department of Agronomy and Range Science.

Padgett P. Vazquez L, Allen EB. 1999. Seed viability and germination behavior of the desert shrub *Encelia farinosa*. Madroño 46(3): 126–133

Fabaceae—Pea family

Enterolobium cyclocarpum (Jacq.) Griseb.

guanacaste or earpod-tree

John K. Francis

Dr. Francis retired from the USDA Forest Service's International Institute of Tropical Forestry

Growth habit, occurrence, and use. At maturity, the fast-growing guanacaste is a huge, spreading tree with feathery, bipinnately compound leaves. The trunks of opengrown trees are short and thick, tipped with an inverse coneshaped crown; trunks of trees growing in closed stands have much longer boles. Guanacaste grows in both acid and alkaline soils (Bauer 1982) in forests and savannas from central Mexico (23°N) through Central America to about the Equator in northern Brazil (Little and others 1974; Pennington and Sarukhan 1968). However, the species has been widely planted in tropical and subtropical areas, including Puerto Rico, the U.S. Virgin Islands, Florida, and Hawaii (Francis 1988). Guanacaste is recommended for planting in areas that receive from 750 to 2,000 mm of mean annual precipitation (Bauer 1982; Fournier and Herrera 1977). Dry seasons of 1 to 6 months are normal in the native range (Bauer 1982; Janzen 1983). Guanacaste is principally used as an ornamental and shade tree in parks, estates, and broad avenues. It is also valued as a pasture shade tree, especially in Central America. Cattle, horses, and goats feed heavily on its sweet legumes (pods). The heartwood has a rich brown color and is in demand for cabinetry, furniture, crafts, and construction (Chudnoff 1984; Guridi 1980).

Flowering and fruiting. Small white flowers are borne in clusters or heads at the base of leaves (Little and others 1974; Pennington and Sarukhan 1968). Flowering takes place in March and April during the regrowth of new leaves after the leafless dry season (Hughes and Styles 1984; Janzen 1983). There is no indication in the literature as to the age at which flowers first appear; however, trees in a 26-year-old plantation in Puerto Rico had not yet flowered. The fruits are shiny, dark brown legumes that curve around one edge, giving them a shape that resembles a human ear (figure 1). Legumes are 7 to 12 cm in diameter and contain 8 to 18 seeds (Holdridge and Poveda 1975; Janzen 1983; Pennington and Sarukhan 1968); they mature the year they are formed and fall in March and April.

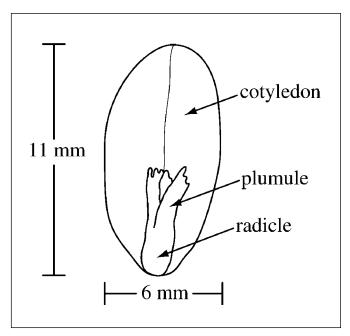
Collection, cleaning, and storage. Seeds can be collected in quantity by picking up the legumes after they have fallen to the ground. They can be separated by macerating the legumes and then washing them to remove the sticky syrup or by picking the seeds from the tough legumes with the point of a knife (Francis 1988). One thousand to a few thousand seeds are produced per tree. The 1.3- to 1.9-cm (1 /₂- to 3 /₄-in) seeds (figure 2) number 1,100/kg (500/lb) (Janzen 1983; Neal 1965). The seeds store well according to Bauer (1982).

Germination. Without scarification, a moderate percentage of the seeds germinate over a span of several

Figure I—Enterolobium cyclocarpum, guanacaste: seeds and legume.



Figure 2—Enterolobium cyclocarpum, guanacaste: longitudinal section through a seed.



months. Scarified seeds in most kinds of soil germinate in 3 to 7 days. Germination values of 79 and 84% were observed in tests in Puerto Rico (Francis and Rodríguez 1993) and Costa Rica (Salazar 1985). A seed can be scarified by nicking it on a grindstone, by cracking it with a pair of pliers, or by immersing it briefly in boiling water. In nature, seeds are scarified and disseminated primarily when the legumes are eaten by domestic and wild ungulates or when they are nicked by rodents (Janzen 1983). Germination is epigeal (Francis 1988).

Nursery practice. Seeds may be sown in nursery beds, germination trays, or directly in pots. They should be covered with about 1 cm (.4 in) of soil or potting mix. Seedlings develop rapidly in full sunlight, reaching plantable size of about 0.5 m (20 in) in about 6 months (Francis 1988). The seedlings are very drought hardy and generally, good survival at outplanting can be obtained with potted seedlings and stump plants (Bauer 1982). A test of container seedlings in southeastern Mexico yielded an average of 77% survival (Beroni and Juarez 1980).

References

Bauer J. 1982. Especies con potential para la reforestación en Honduras, resumenes. Tegucigalpa, Honduras: Corporación Hondureña de Desarrollo Forestal. 42 p.

Bertoni VR, Juarez VM. 1980. Comportamento de nueve especies forestales tropicales plantadas en 1971 en el campo experimental "El Tormento". Revista Ciencia Forestal 25(5): 4–39.

Chudnoff M. 1984. Tropical timbers of the world. Agric. Handbk. 607. Washington, DC: USDA Forest Service. 466 p.

Fournier LA, Herrera de Fournier ME. 1977. La sucesción ecologica como un metodo eficaz para la recuparación del bosque de Costa Rica. Agronomía Costarricense 1(1): 23–29.

Francis JK. 1988. Enterolobium cyclocarpum (Jacq.) Griseb., guanacaste, earpod tree. Res. Note SO-ITF-SM-15. New Orleans: USDA Forest Service, Southern Forest Experiment Station. 4 p.

Francis JK, Rodríguez A. 1993. Seeds of Puerto Rican trees and shrubs: second installment. Res. Note SO-374. New Orleans: USDA Forest Service, Southern Forest Experiment Station. 5 p.

Guridi LI. 1980. La madera en las artisanías del estado de Michoacana. Boletín Divulgativo 50. Distrito Federal, México: Instituto Nacional de Investigaciones Forestales. 128 p. Holdridge, LR, Poveda LR. 1975. Arboles de Costa Rica. Volume 1. San José, Costa Rica: Centro Científico Tropical. 546 p.

Hughes CE, Styles BT. 1984. Exploration and seed collection of multiple-purpose dry zone trees in Central America. International Tree Crops Journal 3: 1–31.

Janzen DH. 1983. Costa Rican natural history. Chicago: University of Chicago Press. 816 p.

Little EL Jr, Woodbury RO, Wadsworth FH. 1974. Trees of Puerto Rico and the Virgin Islands, Volume 2. Agric. Handbk. 449. Washington, DC: USDA Forest Service. 1024 p.

Neal MC. 1965. In gardens of Hawaii. Spec. Pub. 50. Honolulu: Bernice P. Bishop Museum. 924 p.

Pennington TD, Sarukhan J. 1968. Manual para la identificatión de campo de los principales árboles tropicales de Mexico. Distrito Federal, México: Instituto Nacional de Investigaciones Forestales. 413 p.

Salazar R. 1985. Tícnicas de producción de leña en fincas pequeñas. Turrialba, Costa Rica: Centro Agronómico de Investigaciones y Enseñanza. 459 p.

Ephedraceae—Ephedra family

Ephedra L.

ephedra or Mormon-tea

Susan E. Meyer

Dr. Meyer is a research ecologist at the USDA Forest Service's Rocky Mountain Research Station, Shrub Sciences Laboratory, Provo Utah

Growth habit, occurrence, and uses. The genus Ephedra-known in much of North America as Mormontea—comprises about 40 shrubby species that are found throughout the arid and semiarid regions of the Northern Hemisphere. Ephedras are gymnosperms that are characterized by their greatly reduced, bractlike leaves and their evergreen, broomlike photosynthetic stems. They are common plants in the semiarid region of western North America (table 1) and are often locally codominant with creosotebush (Larrea tridentata (Sessé & Moc. ex DC.) Coville), blackbrush (Coleogyne ramosissima Torr.), shadscale saltbush (Atriplex confertifolia (Torr. & Frem.) S. Wats.), and various species of sagebrush (Artemisia spp.). Species of ephedra are often the dominant vegetation on sand hills at middle elevations, where they perform an important role as sandbinders. They provide a significant source of browse for domestic livestock, especially sheep, and for wild ungulates such as mule deer (Odocoileus hemionus) and pronghorn antelope (Antilocapra americana). The seeds provide food for rodents and birds. The twigs, especially those of green Mormon-tea, are used to make a reputedly refreshing tea, although ephedrine, the pharmaceutically active compound found in the Old World species E. sinica Stapf., has not been detected in any North American species. Ephedras are

attractive and interesting plants, with considerable potential for landscape use, and green Mormon-tea can now be readily obtained from commercial nurseries.

Flowering and fruiting. Ephedras are dioecious, with male and female cones occurring on separate plants. The cones are borne singly or in pairs or whorls at the branch nodes. The seeds are borne singly or in pairs in the axils of the female cone scales. The inner cone scales are modified to enclose the seed and form integuments that mimic the angiosperm pericarp. Flowering usually takes place in March through May, and seeds ripen from June through September, depending on elevation and species. The plants are wind-pollinated. Ephedra plants do not flower every year; their reproductive pattern could be described as mast fruiting, where most individuals in the population flower synchronously in a year with ample rainfall, and large quantities of seeds are produced. The population does not flower again for several years, whether or not a high-rainfall year occurs. The seedcrop may be damaged by late frosts, late spring drought, or infestations of pentatomid bugs.

The distribution of male and female ephedra plants is not random; individuals on dry slopes are overrepresented by males, whereas those growing on run-on surfaces are 4 times as likely to be females as males (Freeman and others

| Scientific name | Common name(s) | Habit | Habitat | Distribution |
|------------------------|---|--|---|--|
| E. nevadensis S. Wats. | Nevada Mormon-tea, gray Mormon-tea, gray ephedra, gray Nevada joint-fir | Sprawling, gray-green, leaves in pairs, bases | Creosote bush shrub- land to pinyon-juniper woodlands | W US |
| E. torreyana S. Wats. | Torrey Mormon-tea, Torrey ephedra, Torrey's joint-fir | Sprawling, gray-green, leaves in whorls of 3, bases gray | Creosote bush shrub to pinyon-juniper woodlands | Colorado Plateau, Chihuahuan Desert |
| E. viridis Coville | green Mormon-tea, Brigham tea, green ephedra, Mormon-tea | Erect, broomlike, bright green, leaves in pairs, bases black | Blackbrush shrub land to mountain brush | W US |

1976). The genetic basis for sex differentiation in *Ephedra* is not known, but the spatial arrangement of males and females functions to maximize reproductive output, as it places males where their pollen can be easily wind-dispersed early in the season and females where they are more likely to have resources later in the season to ripen a seedcrop.

North American ephedra species fall into 2 groups characterized by differences in seed size and dispersal ecology (table 2). The large-seeded species (for example, green and Nevada Mormon-teas) are dispersed by scatter-hoarding rodents such as kangaroo rats (*Dipodomys* spp.), which deposit them in shallowly buried caches and later return to eat most of the seeds or sprouts. The cone scales in these species are small. In small-seeded species (for example, Torrey Mormon-tea) the outer cone scales are large and membranous, and the intact cones are often seen windrowed at some distance from adult plants. The seeds are apparently wind-dispersed, as they have long, awnlike points that probably make them unattractive to rodents. Cones with seeds intact may remain on the surface for many months.

Fruit collection, cleaning, and storage. seeds (figures 1-3) are easily collected when fully ripe by beating the branches over a hopper or pan; in mast years, large quantities can be collected in a short time. The collection window is narrow and crops must be watched carefully, as ripe seeds can be dislodged by wind or rain in a single day. Seed fill is usually high (table 2), but it is a good idea to check fill in the field before harvesting, as late drought can prevent filling of seeds that otherwise look normal. After the seeds are thoroughly dried, they may be broken free of the cone scales in a barley de-bearder if necessary and then cleaned in an air-screen cleaner (fanning mill). The seeds are usually long-lived in warehouse storage if initially of high quality, and storage times of 15 years may result in little viability loss (Stevens and others 1981). In a warehouse storage experiment, seedlots stored from 10 to 20 years had an average viability of 80% (n = 3), whereas seedlots stored from 20 to 30 years had an average viability of 31% (n = 12). The vigor of the older lots was low, however, as evi-

Figure I—Ephedra nevadensis, Nevada Mormon-tea:



denced by their low germination in response to chilling (<5% for lots >20 years old). It is doubtful whether seedlots >20 years old could be field-seeded successfully. The ability to remain highly viable for many years (orthodox storage behavior) facilitates stockpiling of ephedra seeds collected in mast years for use over the period when few seeds are produced.

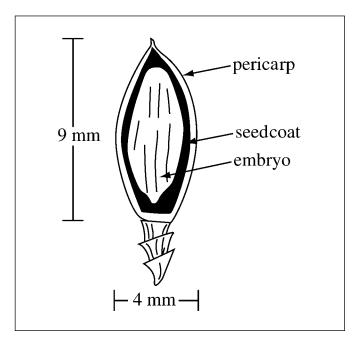
Seed germination and testing. Ephedra seeds are sometimes dormant at harvest, but this dormancy usually disappears through after-ripening after a few months in storage (Kay and other 1977). The dormancy also disappears after short periods (2 to 4 weeks) of chilling; this chilling also hastens the subsequent germination of nondormant seeds (Kay and others 1977; Meyer and others 1988). In experiments with 6-month-old seedlots, 7-day germination for unchilled seeds at 10 to 20 °C was 10% for 1 lot of green Mormon-tea, 49 to 54% for 2 lots of Nevada Mormon-tea, and 95 to 100% for 3 lots of Torrey Mormontea. The 7-day germination after 2 weeks of chilling at 1 °C was over 90% for all seedlots. Germination is generally highest at temperatures of 15 to 20 °C, except in more dormant lots, which show higher percentages of germinatation in temperature regimes that include a temperature in the chilling range (Young and others 1977). Germination is suppressed by higher temperatures, which probably prevent the

| | | Seed we | eight | | | |
|---------------|---------|-------------|-------|-------|-------------|------|
| | Range | | Mean | | % viability | |
| Species | /g | /oz | lg | /oz | Range | Mean |
| E. nevadensis | 33–57 | 935–1,615 | 43 | 1,220 | 84–94 | 89 |
| E. torreyana | 108-128 | 3,060-3,630 | 118 | 3,345 | 76–91 | 83 |
| E. viridis | 28-62 | 790-1,760 | 47 | 1,330 | 46-100 | 89 |

Figure 2—Ephedra viridis, Torrey Mormon-tea: seeds (outer) and cone (center) with single seed.



Figure 3—Ephedra nevadensis, Nevada Mormon-tea: longitudinal section through a seed.



otherwise nondormant seeds from precocious summer germination. Ephedra seeds germinate readily during prolonged chilling. Kay and others (1977) reported 76% germination during a 30-day stratification at 2 °C for a Mojave desert collection of Nevada Mormon-tea. In chilling experiments with the 6 seedlots mentioned above, weeks to 50% germination at 1 °C varied from 6 to 7 weeks for the Torrey Mormon-tea collections and from 8 to 9 weeks for collections of the other 2 species. All viable seeds germinated during chilling within 12 weeks.

Official rules for testing green Mormon-tea call for a 4-week test at 15 °C, with the option of a 4-week prechill for

more dormant lots (AOSA 1993; Meyer and others 1988). Ungerminated seeds should be scored for viability using tetrazolium staining, which is also an acceptable substitute for a germination test. Seeds should be allowed to imbibe water, then clipped or slit on the cotyledon end and immersed in 1% tetrazolium solution for 8 hours. Seeds are then bisected longitudinally for evaluation.

Nursery and field practice. Large-seeded species of ephedra have been successfully established from direct seeding using drilling or with a seed dribbler or thimble seeder. If seeds are distributed aerially, a method for covering them with soil must be provided, as the seeds must be planted for successful establishment. Seedlings emerge and establish quickly and can withstand considerable drought once established. Emergence is best from depths of 1 to 2 cm (4/10 to 8/10 in) (Kay and others 1977). Emergence in green Mormon-tea is epigeal and the seedlings resemble those of conifers, whereas emergence in Nevada Mormon-tea is reported to be hypogeal (Kay and others 1977). Late-fallseedings have been successful in the northern part of the range, where most effective precipitation comes in winter; whereas early-summer-seedings are recommended in the southern part of the range, where rainfall comes in the summer.

Ephedra planting stock may be produced either in bareroot or container culture. Plants do best in a coarse well-drained medium. Roots are fragile, so stock must be handled very carefully to avoid damage. The root systems of container stock are often too small to bind the root plug together, and those of bareroot stock are also usually poorly developed, resulting in low root–shoot ratios. Outplanting success rates are generally quite low (<50%).

References

AOSA [Association of Official Seed Analysts]. 1993. Rules for testing seeds. Journal of Seed Technology 16(3): 11–13.

Belcher E, ed. 1985. Handbook on seeds of browse shrubs and forbs.Tech. Pub. R8-TP8. Atlanta: USDA Forest Service, Southern Region. 246 p. Freeman DC, Klikoff LG, Harper KT. 1976. Differential resource utilization by the sexes of dioecious plants. Science 193: 597–599.

Kay BL, Ross CM, Graves WL, Brown CR. 1977. Gray ephedra and green ephedra. Mojave Reveg. Notes 19. Davis: University of California, Department of Agronomy and Range Science. 8 p.

Meyer SE. 1995. Unpublished data. Provo, UT: USDA Forest Service, Rocky Mountain Research Station.

Meyer SE, Kitchen SG, Wilson GR, Stevens R. 1988. Proposed rule: *Ephedra viridis* green mormon tea. Association of Official Seed Analysts Newsletter 62(1): 18–19.

Monsen SB. 1995. Unpublished data. Provo, UT: USDA Forest Service, Rocky Mountain Research Station.

Stevens R, Jorgensen KR, Davis JN. 1981. Viability of seed from thirty-two shrub and forb species through fifteen years of warehouse storage. Great Basin Naturalist 41: 274–277.

Welsh SL, Atwood ND, Higgins LC, Goodrich S. 1987. A Utah flora. Great Basin Naturalist Memoirs: I–894.

Young JA, Evans RA, Kay BL. 1977. Ephedra seed germination. Agronomy Journal 61: 209–211.

Ericaceae—Heath family

Epigaea repens L.

trailing-arbutus

Franklin T. Bonner

Dr. Bonner is a scientist emeritus at the USDA Forest Service's Southern Research Station, Mississippi State, Mississippi

Other common names. mayflower, ground-laurel, gravel weed, mountain-pink, winter-pink, crocus, gravel plant.

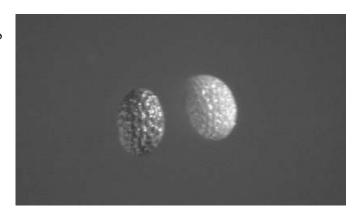
Growth habit, distribution, and use. Trailing-arbutus is an evergreen, prostrate, creeping shrub that grows in patches up to 60 cm in diameter (Bailey 1949). It is found growing in woodlands on acid, sandy soils from Florida to Mississippi, north to New England, southeast to New York, Pennsylvania, West Virginia, and Ohio. The variety glabrifolia Fern. ranges north from the higher parts of the Appalachian Mountains to Newfoundland, Nova Scotia, and Labrador and west to Saskatchewan (Fernald 1950). Although it is difficult to grow, trailing-arbutus has been planted as an ornamental since 1736 (Barrows 1936; Lemmon 1935). In some parts of its range it has become locally rare (Clay 1983). The blossoms are quite fragrant, and the fruits are sometimes eaten by small game. An infusion of the above-ground parts was used by the Cherokees to treat diarrhea in children (Jacobs and Burlage 1958).

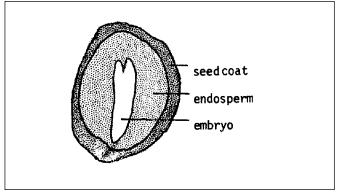
Flowering and fruiting. The flowers are spicy smelling, pink to white in color, and bloom from March to May, although specimens have been known to bloom as early as January at low elevations in the southern part of its range (Stupka 1964). Flowering usually begins when plants are 3 years old (Steffek 1963). Flowering is normally dioecious, but perfect flowers may occasionally be found (Bailey 1949; Barrows 1936; Fernald 1950). Double-flowered forms and fall-blooming forms have been reported (Fernald 1950). The fruit is a 5-lobed, hairy, dehiscent capsule about 6 mm in diameter (Bailey 1949; Fernald 1950; Steffek 1963). The seeds are embedded in a sticky, white, fleshy pulp within the capsule (Barrows 1936; Clay 1983; Steffek 1963). A sample of 155 wild fruits contained an average of 241 (range: 29 to 415) tiny, shiny, brown, hard seeds per capsule (figures 1 and 2). In June and July, as the capsules ripen, the sutures split open and many of the seeds are ejected with some force (Blum and Krochmal 1974). As the sutures begin splitting, ants will commonly enter the fruits and rapidly remove all seeds (Clay 1983).

Collection of fruits; extraction and storage of seeds.

Capsules should be collected after they are mature and before they eject their seeds. Small collections of capsules can be air-dried in open containers until seeds are ejected. The empty capsules can be separated by screening. One sample of cleaned seeds contained 22,700 seeds/g (643,750/oz) (Blum and Krochmal 1974). Storing seeds for more than 1 year is not recommended, but short-term storage at room temperature or in a refrigerator is satisfactory (Barrows 1936).

Figure I— *Epigea repens*, trailing-arbutus: seeds (**top**) and longitudinal section through a seed (**bottom**).





Germination tests. Germination is epigeal and has been reported to require no pretreatment (Blum and Krochmal 1974). To secure complete germination on moist filter paper in petri dishes; however, Lincoln (1980) found it necessary to stratify seeds for 30 days at 5 to 8 °C and then germinate them at alternating temperatures of 15 to 25 °C or 20 to 30 °C with light at the higher temperature. This procedure yielded germination values of 92 and 90%, respectively.

Nursery and field practice. The seeds of trailingarbutus are so small that sowing in small pots or trays filled with acid soil, sand, and peat moss or leaf mold mixtures is recommended (Blum and Krochmal 1974). The seeds should be scattered on top of the mixture, and the container should be covered with a glass plate or plastic bag to maintain a high humidity. With this method, germination takes place over a period of 22 to 66 days, with most germination occurring in 30 days (Barrows 1936). There are other reports of good germination within 3 to 5 weeks of time (Dirr and Heuser 1987).

When the seedlings have 3 to 5 leaves above the cotyledons, they may be transplanted to individual pots. High humidity should be maintained until the plants are well established (Barrows 1936). In 1 year, the plants develop into rosettes about 10 cm (4 in) in diameter (Blum and Krochmal 1974). Plants will tolerate a fairly wide range of acidity. Wild plants in Connecticut grew on soils ranging in pH from 7.67 to 4.65, but the larger plants occurred on the more acid soils (Barrows 1936; Coville 1911; Lemmon 1935; Steffek 1963).

Trailing-arbutus thrives best in association with mycorrhizal fungi. Including soil that was collected near healthy wild plants in soil mixtures will introduce the necessary fungus (Barrows 1936; Coville 1911, 1915). The mycorrhizal fungus also appears to be essential for propagation from cuttings (Barrows 1936). Stem cuttings taken in August have given 94% rooting in a sand-peat mixture without any treatment (Dirr and Heuser 1987).

References

- Bailey LH. 1949. Manual of cultivated plants. New York: Macmillan. 851 p. Barrows FL. 1936. Propagation of Epigaea repens L.: 1. Cuttings and seeds. Contributions of the Boyce Thompson Institute 8: 81–97.
- Blum BM, Krochmal A. 1974. Epigaea repens L., trailing-arbutus. In: Schopmeyer CS, tech. coord. Seeds of woody plants in the United States. Agric. Handbk. 450. Washington, DC: USDA Forest Service: 380-381.
- Clay K. 1983. Myrmecochory in the trailing arbutus (Epigaea repens L.). Torrey Botanical Club Bulletin 110: 166–169.
- Coville FV. 1911. The use of acid soil for raising seedlings of the mayflower, Epigaea repens. Science 33(853): 711-712.
- Coville FV. 1915. The cultivation of the mayflower. National Geographic Magazine 27: 518-519.
- Dirr MA, Heuser CW Jr. 1987. The reference manual of woody plant propagation. Athens, GA: Varsity Press. 239 p.

- Fernald ML. 1950. Gray's manual of botany. 8th ed. New York: American Book Co. 1632 p.
- Jacobs ML, Burlage HM. 1958. Index of plants of North Carolina with reputed medicinal uses. Chapel Hill, NC. 322 p.
- Lemmon RS. 1935. The trailing arbutus in home gardens. Horticulture 13: 101-102.
- Lincoln WC Jr. 1980. Laboratory germination of Epigaea repens, mayflower or trailing arbutus. AOSA Newsletter 54(1): 72-73.
- Steffek EF. 1963. Wild flowers and how to grow them. 5th ed. New York: Crown. 192 p.
- Stupka A. 1964. Trees, shrubs, and woody vines of the Great Smoky Mountains National Park. Knoxville: University of Tennessee Press.

Asteraceae—Aster family

Ericameria parishii (Greene) Hall

Parish goldenweed

Raymond D. Ratliff and Franklin T. Bonner

Dr. Ratliff retired from the USDA Forest Service's Pacific Southwest Forest and Range Experiment Station; Dr. Bonner is a scientist emeritus at the Southern Research Station, Mississippi State, Mississippi

Synonyms. Haplopappus parishii (Greene) Blake, Aplopappus parishii (Greene) Blake, Bigelovia parishii Greene, Chrysoma parishii Greene.

Other common names. Parish goldenrod, Parish goldenbush, Parish heathgoldenrod.

Growth habit, occurrence, and uses. An erect shrub, Parish goldenweed has a mature height of 1 to 2.5 m (Jepson 1951). Plants 15 years old have attained heights of 2 m and crown spreads of 1.2 m (Everett 1957). Parish goldenweed occurs in the lower parts of the chaparral belt between 460 and 2,130 m of elevation in the mountains of southern California and Baja California (Munz and Keck 1959). Frequently, it is found on outwash fans and exposed hillsides. The primarily value of this species is for erosion control on dry slopes (Ratliff 1974). Since the final writing of this manual, several sections of the genus *Chrysothamnus* (see table 1) have been transferred to the genus *Ericameria*.

Flowering and fruiting. Parish goldenweed will flower and bear seeds at 2 years of age and produce seeds each year thereafter (Everett 1957). Flowering takes place from July to October (Munz and Keck 1959), and ripe seeds may be collected in October and November (Mirov and Kraebel 1937). The fruit of Parish goldenweed is a single-seeded achene (figure 1) that is handled as a seed. The achenes are about 2 mm long (figure 2), and there are about 3,600 cleaned achenes/g (101,900/oz) (Mirov and Kraebel 1937).

Collection, cleaning, and storage. Achenes are usually collected by hand and separated from their bristles by rubbing and blowing (Ratliff 1974). There are no known studies of storage, but the seeds are probably orthodox and can be easily stored at low temperatures and moisture contents.

Figure I—*Ericameria parishii*, Parish goldenweed: achene with pappus removed.


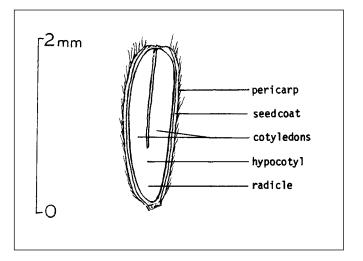


Figure 2—*Ericameria parishii*, Parish goldenweed: longitudinal section through an achene.



Germination. Parish goldenweed seeds are not dormant, and no pretreatments are required to stimulate germination (Emery 1964). Seeds sown on sand began germinating in 4 days, and a maximum of 95% was obtained (Mirov and Kraebel 1937). Germination is, however, usually much lower (about 20%) because of a high percentage of defective seeds (Ratliff 1974). Parish goldenweed may also be propagated by cuttings (Jepson 1951).

References

- Emery D. 1964. Seed propagation of native California plants. Santa Barbara Botanical Garden Leaflet 1(10): 81–96.
- Everett PC. 1957. A summary of the culture of California plants at the Rancho Santa Ana Botanic Garden 1927–1950. Claremont, CA: Rancho Santa Ana Botanic Garden. 223 p.
- Jepson WL. 1951. A manual of the flowering plants of California. Berkeley: University of California Press. 1025 p.
- Mirov NT, Kraebel CJ. 1937. Collecting and propagating the seeds of California wild plants. Res. Note 18. Berkeley, CA: USDA Forest Service, California Forest and Range Experiment Station. 27 p.
- Munz PA, Keck DD. 1959. A California flora. Berkeley: University of California Press. 1681 p.
- Ratliff RD. 1974. Haplopappus parishii, Parish goldenweed. In: Schopmeyer CS, tech. coord. Seeds of woody plants in the United States. Agric. Handbk. 450. Washington, DC: USDA Forest Service: 445.

Polygonaceae—Buckwheat family

Eriogonum Michx.

wild-buckwheat, buckwheatbrush

Susan E. Meyer

Dr. Meyer is a research ecologist at the USDA Forest Service's Rocky Mountain Research Station, Shrub Sciences Laboratory, Provo, Utah

Growth habit, occurrence, and uses. The North American genus Eriogonum—wild-buckwheat, also buckwheatbrush—is made up of about 200 species of annual and perennial herbs and shrubs, most of which are found in the West. About half are woody, at least at the base. The habit of the woody species may be either (a) truly shrubby, (b) subshrubby, with annual renewal of upper shoots, or (c) pulvinate (mat-forming), with the woody shoots condensed into an above-ground caudex. The usually evergreen leaves are borne alternately and may be predominantly basal or borne along the stems. There may be whorls of leaves on the flowering stalks. The leaves are usually tomentose, at least below, and the stem nodes are often tomentose as well. The often-flat-topped inflorescences are usually borne above the leafy part of the plant and are conspicuous and characteristic even after seed dispersal.

Most plant communities in the West contain at least 1 species of woody wild-buckwheat (table 1). Some species are widely distributed and of wide ecological amplitude (for example, sulfurflower buckwheat brush), whereas others are narrowly restricted geographically and often edaphically as well (for example, pretty buckwheat brush). Wild-buckwheat species are often important pioneer plants after natural disturbance, and their presence may facilitate the establishment of later-successional species. This makes them useful for erosion control and for revegetation of anthropogenically disturbed sites such as mined land and highway rightsof-way (Ratliff 1974; Zamora 1994). Some species are important as browse plants for wild ungulates, particularly in the early spring when their evergreen habit makes them more highly nutritive than many other spring browse species (Tiedemann and Driver 1983; Tiedemann and others 1997). Some wild-buckwheat species are important bee plants. In California, Mojave buckwheatbrush has been rated third in importance for honey production, exceeded only by 2 native Salvia species (Kay and others 1977). Many wild-buckwheat species also have tremendous potential as easily grown, drought-tolerant ornamentals. Their interesting forms and leaf textures combined with masses of showy,

long-lasting flowers make them excellent candidates for home xeriscapes. Named varieties that have been released are 'Sierra' sulfurflower wild-buckwheat (Stevens and others 1996) and 'Umatilla' snow wild-buckwheat (Tiedemann and others 1997).

Flowering and fruiting. The small, usually perfect flowers of wild-buckwheat are borne in clusters within cuplike or cylindrical involucres that are variously solitary or arrayed in capitate, cymose, or paniculate inflorescences. Each flower consists of a perianth with 9 stamens inserted at its base and a superior 1-celled and 1-seeded ovary. The perianth is made up of 6 fused segments in 2 whorls of 3. The ovary ripens in fruit into a usually 3-angled achene (figures 1 and 2). This achene is held more or less tightly within the perianth, depending on the species. For example, in snow wild-buckwheat the achenes fall free of the perianth at dispersal, whereas in Shockley wild-buckwheat the woolly perianth with the achene enclosed is the dispersal unit. The ovule within the seed is anatropous, so that the radicle end is pointing outward and upward. This makes it possible for germination and emergence to take place with the perianth still attached.

Wild-buckwheat species may flower at any time from early spring to fall, depending on species and habitat. Within a given habitat, species may bloom in succession. For example, at mid-elevation in central Utah, cushion wild-buckwheat blooms in spring, followed by James wild-buckwheat in early to midsummer, and finally by lace buckwheatbrush in late summer and fall. The bloom time for any species usually lasts well over a month, and the plants are almost as showy in fruit as in flower. The flowers are insect-pollinated.

Seed collection, cleaning, and storage. The window of opportunity for seed collection of wild-buckwheats is often rather wide, as the fruits usually persist on the plant for 2 to 3 weeks after maturity (Stevens and others 1996). When achenes are mature, the perianths dry and often change color, turning brown or rusty. At this point, the achenes can be harvested by hand-stripping or by beating them into hop-

| Table 1— Eriogonum, wild-buckwheat: habit, habitat, and | heat: habit, habitat, and geographic range | | |
|---|--|------------------------------------|--------------------------------------|
| | | | |
| Species | Common name(s)* | Habitat | Range |
| SHRUBS | | | |
| E. corymbosum Benth. | lace buckwheatbrush, | Desert shrub, pinyon juniper, | Colorado Plateau, Uinta Basin, & |
| , | buckwheatbrush, crisp-leaf buckwheat | mostly on shales | adjacent areas |
| E. fasciculatum Benth. | Mojave buckwheatbrush, California | Warm desert shrub, coastal sage | Mojave & Colorado Deserts & |
| | buckwheatbrush, flat-top buckwheatbrush | scrub, chaparral, pinyon-juniper | coastal & cismontane S California |
| E. heermannii Dur. & Hilg. | Heermann buckwheatbrush, | Warm desert shrub, mostly | Mojave Desert |
| | molecule model plant | on rock outcrops | |
| SUBSHRUBS | | | |
| E. brevicaule Nutt. | shortstem wild-buckwheat | Open, barren hills, mountain | Central Rocky Mtns of Wyoming, |
| | | brush to alpine | Utah & Idaho |
| E. heracleoides Nutt. | Wyeth wild-buckwheat, | Sagebrush—grassland to | N Rocky Mtns from BC to central Utah |
| | parsnipflower buckwheat | aspen & Douglas-fir | |
| E. jamesii Benth. | James wild-buckwheat | Desert shrub to mountain | S Rocky Mtns S into N Mexico |
| | | brush & ponderosa pine | |
| E. niveum Dougl. ex Benth. | snow wild-buckwheat, snow eriogonum | Sagebrush—grassland | Columbia River Plateau |
| E. umbellatum Torr. | sulfurflower wild-buckwheat, | Sagebrush—grassland to spruce—fir | Widespread in W North America |
| | sulfur wildbuckwheat | | |
| PULVINATE/ MAT-FORMING | | | |
| E. bicolor M.E. Jones | pretty buckwheatbrush | Cold desert shrub, on Mancos Shale | Central Utah |
| E. ovalifolium Nutt. | cushion wild-buckwheat, | Wide range, from cold desert | Widespread, W North America |
| | roundleaf buckwheat | to alpine | |
| E. shockleyi S.Wats. | Shockley wild-buckwheat, | Desert shrub to pinyon–juniper | Idaho & Colorado to SE |
| | mat buckwheat | | California, Arizona, & New Mexico |
| | | | |

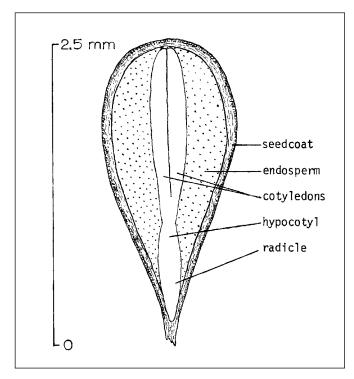
Source: Meyer and Paulsen (2000).

Note: The genus *Eriogonum* is not that of the true, domesticated buckwheat, hence the common names of wild-buckwheat and buckwheatbrush.

Figure I—*Eriogonum fasciculatum*, Mojave buckwheatbrush: achene in calyx (**left**) and achene without calyx (**right**).



Figure 2—*Eriogonum fasciculatum*, Mojave buckwheatbrush: longitudinal section through a seed excised from an achene.



pers or other containers. Combine harvesting has proven successful for sulfurflower wild-buckwheat in seed production fields (Stevens and others 1996). The harvested material will include achenes, perianths, involucres, and inflorescence branches. After the material is dried thoroughly, it may be threshed in a barley de-bearder and cleaned with a fanning mill. Species with tightly held achenes may require hand-rubbing through screens or on a rubbing board, which is also an alternative cleaning method for small seedlots of any species. The material should not be handled too rough-

ly, as the radicle end of the achene is often slender and easily damaged. Achene weights vary both among and within species but are usually in the range of 350 to 1,360/g (10,000 to 39,000/oz) (table 2). Seed quality is also variable (table 2).

There are few published reports of viability evaluation beyond germination percentages obtained without pretreatment, which may underestimate viability if there is a dormant fraction. Stevens and others (1996) report that viabilities of >90% may be expected from sulfurflower and Wyeth wild-buckwheats in an agronomic setting if seeds are harvested when fully mature; these values are comparable to those for wild-collected lots of many species (table 2). Insects may damage 10 to 35% of the fruits prior to harvest, but damaged seeds are normally eliminated in cleaning. Post-harvest damage from insect infestations is also possible (Stevens and others 1996). There is little information on maintenance of viability during storage for species of wildbuckwheat. Stevens and others (1996) report high viability for sulfurflower and Wyeth wild-buckwheats during 10 to 15 years in warehouse storage, which would indicate orthodox storage behavior. Other species are perhaps comparable.

Seed germination and testing. Germination is epigeal (figure 3). Seedlots of many species of wild-buck-wheats contain at least a fraction that will germinate without any pretreatment (tables 2 and 3) (Young 1989). The size of this fraction depends on species and on the particular lot involved. Stevens and others (1996) report that seeds of sulfurflower and Wyeth wild-buckwheats lose dormancy during short periods of dry storage, and Mojave buckwheat-brush seeds are also reported to dry after-ripen (Kay and others 1977). Dormant seeds of most species we have examined lose dormancy during chilling at 1 °C for periods of 8 to 12 weeks (table 3).

To date there are no formal procedures for evaluating the seed quality of wild-buckwheat species, and tetrazolium (TZ) staining is probably the procedure most commonly employed. To evaluate using TZ, achenes are soaked overnight in water, clipped through both pericarp and seed coat at the cotyledon end (the wide end or hilum), and placed in 1% TZ solution for several hours at room temperature. Achenes are bisected longitudinally for evaluation (Belcher 1985).

Field seeding and nursery practice. Wild-buck-wheats are generally readily established from direct seeding (Ratliff 1974; Stevens and others 1996; Tiedemann and Driver 1983; Zamora 1994). They establish best when seeded at a depth of 2 to 5 mm ($^{1}/_{16}$ to $^{3}/_{16}$ in), either by drilling or by broadcasting followed by covering (for example, raking). Seeding should take place before the season of maximum precipitation, which is generally fall or early winter in

E. jamesii

Table 2—Eriogonum, wild-buckwheat: achene weights and typical viability percentages Achenes/weight **Viability Species** /g /lb % Test SHRUBS E. corymbosum 900 410,000 93 Post-chilling cut test 2.000 900,000 4-34 Germination %, no pretreatment E. fasciculatum 1.330 600,000 236,000-490,000 520-1.085 20-46 Germination %, no pretreatment E. heermannii 300,000 95 660 Post-chilling cut test SUBSHRUBS E. brevicaule 700 320,000 84 Post-chilling cut test E. heracleoides 350 160,000 95 Post-chilling cut test

87

Post-chilling cut test

| jaee | | | | |
|-----------------------|-------------|-----------------|-------|--------------------------------|
| E. niveum | 1,290-1,360 | 585,000-620,000 | 52-72 | Germination %; no pretreatment |
| E. umbellatum | 470 | 213,000 | 86 | Post-chilling cut test |
| | 265 | 120,000 | _ | _ |
| PULVINATE/MAT-FORMING | | | | |
| E. bicolor | 960 | 436,000 | 47 | Post-chilling cut test |
| E. ovalifolium | 990 | 450,000 | 95 | Post-chilling cut test |
| E. shockleyi | 750 | 340,000 | 86 | Post-chilling cut test |

141,000

160,000

Sources: Belcher (1985), Kay and others (1977), Meyer and Paulsen (2000), Stevens and others (1996), Tiedemann and Driver (1983).

310

350

^{*} Post-chilling cut tests (AOSA 1996) are considered accurate for recently harvested seedlots; however, tetrazolium staining (TZ) is required for seedlots stored for more than 2 years.

| | | | Germinat | ion* (% of total | viable seeds) | |
|-----------------|---------|----------|----------|------------------|---------------|----------|
| Species | Samples | No chill | 4 weeks | 8 weeks | 12 weeks | 16 weeks |
| E. brevicaule | 2 | 3 | 28 | 65 | 86 | 96 |
| E. corymbosum | 3 | 28 | 79 | 100 | 100 | 100 |
| E. heracleoides | 3 | 4 | П | 30 | 55 | 77 |
| E. jamesii | 2 | 54 | 79 | 91 | 94 | 100 |
| E. ovalifolium | 2 | 22 | 74 | 98 | 98 | 100 |
| E. umbellatum | 4 | 7 | 30 | 74 | 99 | 100 |

Source: Meyer and Paulsen (2000).

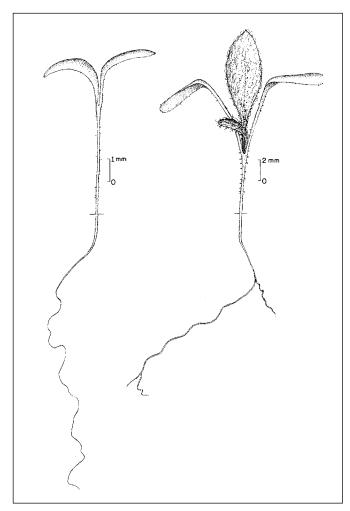
northern rainfall regions and midsummer in southern rainfall regions. Most wild-buckwheats are early seral and do not compete well with heavy stands of perennial grasses. Wild-buckwheats planted for field seed production are reported to reach 30 to 50% of maximum production, 200 to 400 kg/ha (180 to 360 lb/ac), the second year after planting (Stevens and others 1996).

Most species of wild-buckwheat are also easily propagated in a nursery setting. Shaw (1984) reported that Wyeth wild-buckwheat may be successfully produced as 1+0 bareroot stock. Because of the taprooted habit, plants must be

lifted carefully. Other woody wild-buckwheats could probably be produced as bareroot stock, but no published information is available. Wild-buckwheats may also be produced as container stock; book planters or tube containers such as those used for producing conifer seedlings are most appropriate. Nondormant lots may be direct-sown, whereas seedlots requiring chilling may be sown as chilled seed or as young germlings (Landis and Simonich 1984). Seedlings of many species grow rapidly and should not be held in small containers for more than a few months. Many species flower the first year and may even form flowering stalks while still in small tube containers.

 $^{^{*}}$ Germination percentage determined after 0 to 16 weeks of chilling at 1 $^{\circ}$ C followed by 4 weeks of incubation at 10/20 $^{\circ}$ C

Figure 3—Eriogonum fasciculatum, Mojave buckwheatbrush: very young seedling (**left**) and older seedling (**right**).



References

- AOSA [Association of Official Seed Analysts]. 1996. Rules for testing seeds. Journal of Seed Technology 16(3): 1–113.
- Belcher E, ed. 1985. Handbook on seeds of browse-shrubs and forbs. Tech. Pub. R8-TP8. Atlanta: USDA Forest Service, Southern Region. 246 p.
- Kay BL, Ross CM, Graves WL. 1977. California buckwheat. Mojave Reveg. Notes 5. Davis: University of California, Department of Agronomy and Range Science. 4 p.
- Landis TĎ, Simonich EJ. 1984. Producing native plants as container seedlings. In: Murphy PM, comp. The challenge of producing native plants for the intermountain area. Proceedings, Intermountain Nurseryman's Association 1983 Conference; 1983 August 8–11; Las Vegas, NV. Gen. Tech. Rep. INT-168. Ogden, UT: USDA Forest Service, Intermountain Forest and Range Experiment Station: 16–25.
- Meyer SE, Paulsen A. 2000. Chilling requirements for seed germination of ten Utah species of wild buckwheat (*Eriogonum Michx.: Polygonaceae*). Native Plants Journal 1: 18–24.
- Ratliffe RD. 1974. Eriogonum fasciculatum Benth., California buckwheat. In: Schopmeyer CS, tech. coord. Seeds of woody plants in the United States. Agric. Handbk. 450. Washington, DC: USDA Forest Service: 382–383.
- Shaw NL. 1984. Producing bareroot seedlings of native shrubs. In: Murphy PM, comp. The challenge of producing native plants for the intermountain area. Proceedings, Intermountain Nurseryman's Association 1983 Conference; 1983 August 8–11; Las Vegas, NV. Gen. Tech. Rep. INT-168. Ogden, UT: USDA Forest Service, Intermountain Forest and Range Experiment Station: 6–15.
- Stevens R, Jorgensen KR, Young SA, Monsen SB. 1996. Forb and shrub seed production guide for Utah. Logan: Utah State University Extension Service. 51 p.
- Tiedemann AR, Driver CH. 1983. Snow eriogonum: a native halfshrub to revegetate winter game ranges. Reclamation and Revegetation Research 2: 31–39.
- Tiedemann AR, Lambert SM, Carlson JR, Perry CJ, Shaw NL, Welch BL, Driver CH. 1997. 'Umatilla' snow buckwheat for rangeland restoration in the interior Pacific Northwest. Rangelands 19(3): 22–25.
- Young JA. 1989. Germination of seeds of sulphur flower: Journal of Seed Technology 13: 31–38.
- Zamora BA. 1994. Use of *Eriogonum* for reclamation. Hortus Northwest 5(1): 9–11, 47.

Myrtaceae—Myrtle family

Eucalyptus L'Her. eucalyptus

Stanley L. Krugman and Craig D. Whitesell

Dr. Krugman retired from the World Bank and from the USDA Forest Service's Washington Office; Dr. Whitesell retired from the USDA Forest Service's Pacific Southwest Research Station

Growth habit, occurrence, and use. The genus *Eucalyptus* comprises more than 523 species and 138 varieties, and new species and varieties are still being described (Blakely 1955; Johnston and Marryatt 1965; Penford and Willis 1961). Some are very tall trees, whereas others are woody shrubs (Jacobs 1979). Eucalypts are mainly native to Australia, but a few species are also native to the Philippines, New Guinea, and Timor (Hall and others 1963). Eucalypts are among the most widely cultivated forest trees in the world for ornamental use, shade, soil and site protection, wood production, and pulp making (Chippendale and others 1969). They are planted in southern Europe, the Middle East, Africa, India, Pakistan, China, North and South America—especially in Brazil, Uruguay, Chile, and Argentina (Jacobs 1979; Penford and Willis 1961).

This genus was first introduced into the United States with plantings in California and the Hawaiian Islands about 1853 (LeBarron 1962; Penford and Willis 1961). Eucalypts have also been planted, but to a limited extent, in Arizona, Florida, Georgia, Mississippi, and Texas (Geary and others 1983; Hunt and Zobel 1978; Metcalf 1961). About 250 species have been introduced into the United States and most of them are grown in California and Hawaii as ornamentals because of their decorative flowers and pleasing shapes (Jacobs 1979). Bluegum eucalyptus has been the most extensively planted eucalyptus in the United States, mainly in California, for the last 100 years (Metcalf 1961). It was initially grown for timber production but now is rarely used for this purpose. However, it is still widely used for fuel, shelterbelts, windbreaks, and has promise as a lowcost source of hardwood fiber (Krugman 1970). Among the other species that are promising for California conditions are river redgum, manna, mountain-gum, shining, and rosegum eucalyptuses (Ledig 1989). A number of other species are still being tested in California for their general landscape value (Hamilton 1979). In Florida, rosegum, robust, and river redgum eucalyptuses have been widely tested and are

most promising as a source of wood fiber (Geary and others 1983; Uhr 1976). In Hawaii, several species, including rosegum, robust, red-ironbark, saligna, and bluegum eucalyptuses, have been planted as windbreaks and for watershed protection, as well as for timber and biofuel production (LeBarron 1962; Whitesell and others 1992). There are numerous other species that hold promise for future fiber production, windbreaks, and for environmental forestry purposes (Fujii 1976; King and Krugman 1980) (table 1).

Geographic races and hybrids. Many eucalypts have an extensive natural distribution, and members of the same species often grow under very different environmental conditions (Boden 1964; Eldridge 1978; Hall and others 1963; Jacobs 1979). Although detailed scientific information as to the development of geographic races is lacking for most species, there is considerable genetic variation in those species with wide natural distribution and it can be assumed that numerous races do exist (Jacobs 1979; Miles 1990). For planting eucalypts in the United States, geographic origin must be considered in selecting a suitable seed source from species with extensive natural ranges, such as the widely grown river redgum eucalyptus (Eldridge 1975; Karschon 1967; Pryor and Byrne 1969). As a general rule, seed source selection should at least be based on a knowledge of the absolute minimal and maximal temperatures under which the species grows in its native range (Zon and Briscoe 1911). Differential low temperature tolerance has been demonstrated for different sources of broadleaf sallee (E. camphora R.T. Baker) and brown-barrel, lemon-gum, and manna eucalyptuses (Boden 1964; Hunt and Zobel 1978). Precipitation appears to be of less importance, but must also be considered in selecting the proper seed source.

Under natural conditions, hybridization between species of the same subgeneric group will take place. It is relatively common in some cases, for example, brown-barrel × narrow peppermint eucalyptus (*E. fastigata* × *radiata* Seibert ex DC.) and robusta × rosegum eucalyptuses (Boden 1964;

| Scientific name & synonym(s) | Common name(s) | Natural range | Extension |
|---|--|--------------------------------------|---|
| E. camaldulensis Dehnhardt E. rostrata Schldl. | river redgum eucalyptus, red-gum, long-beak eucalyptus | Australia | California, Hawaii, & Arizona |
| E. citriodora Hook. | lemon-gum eucalyptus, lemon eucalyptus, lemon-gum | Central & N Queensland, Australia | California & Hawaii |
| E. dalrympleana Maiden | mountain-gum eucalyptus, white-gum, dalrymple eucalyptus | SE Australia | California & Hawaii |
| E. delegatensis R.T. Baker E. gigantea Hook. f. | alpine-ash eucalyptus, delegate eucalyptus | SE Australia | California |
| E. fastigata H. Deane & Maiden | brown-barrel eucalyptus, cuttail eucalyptus | SE Australia | California |
| E. glaucescens Maiden & Blakey | tingiringy-gum | SE Australia | California |
| E. globulus Labill. | bluegum eucalyptus , bluegum, Tasmania bluegum, Tasmanian blue eucalyptus | SE Australia | California, Hawaii, & Arizona |
| E. grandis W. Hill ex Maiden | rosegum eucalyptus, tooler eucalyptus. | E Australia | California, Florida, & Hawaii |
| E. microcorys F. Muell. | tallowwood eucalyptus | E Australia | California |
| E. nitens (H. Deane & Maiden) Maiden | shining eucalyptus, silver-top shining-gum | SE Australia | California & Hawaii |
| E. obliqua L'Her. | messmate stringybark eucalyptus | SE Australia | California |
| E. paniculata Sm. | gray ironbark eucalyptus, ironbark | E Australia | California & Hawaii |
| E. pilularis Sm. | blackbutt eucalyptus | E Australia | California & Hawaii |
| E. regnans F. Muell. | mountain-ash eucalyptus, swamp-gum giant eucalyptus | SE Australia | California |
| E. robusta Sm. E. miltiflora Poir. | robusta eucalyptus, swamp-mahogany, beakpod eucalyptus | E Australia | California, Florida, Hawaii, & West Indies |
| E. rudis Sm. | desert eucalyptus, moitch eucalyptus, desert-gum | W Australia | California & Florida |
| E. saligna Sm. | saligna eucalyptus, Sidney bluegum eucalyptus, flooded-gum | E Australia | California & Hawaii |
| E. sideoxylon A. Cunningham | red ironbark eucalyptus, mulga ironbark eucalyptus, red-ironbark | SE Australia | California & Hawaii |
| E. viminalis Labill. | manna eucalyptus, ribbon eucalyptus, white-gum, ribbongum | SE Australia | California & Hawaii |

Jacobs 1979; Penford and Willis 1961; Pryor 1979). A number of hybrids have been described, but their value for planting in the United States must still be demonstrated. When grown under plantation conditions outside their natural habitat, species hybridization will occur more often, and seed collections from small plantations of closely related species should be discouraged if hybrid seeds are not desired (Boden 1964).

Flowering and fruiting. The flower clusters develop enclosed within an envelope formed by 2 bracteoles—small leafy structures. These bracteoles split and are shed during development, revealing the flower buds (Boland and others 1980; Penford and Willis 1961). The perfect flowers are white, yellow, or red, often in axillary umbels, corymbose,

or paniculate clusters (Blakely 1955). In a few cases, the flowers develop singly as with bluegum eucalyptus, but most often they are in 5- to 10-flowered axillary umbels as with river redgum and manna eucalyptuses (Blakely 1955). Sepals and petals are united to form a cap in the bud, which drops off at anthesis. The stigma is receptive within a few days after the cap drops (Barnard 1967) and pollination is mainly carried out by insects. The ovary has 3 to 6 locules with many ovules. There is a wide range in flowering times for the eucalypts (King and Krugman 1980). In California, some species such as manna eucalyptus may flower all year; other species, such as river redgum and gray ironbark eucalyptuses, flower in the spring; tingiringy-gum and mountaingum eucalyptus in the summer; rosegum eucalyptus in the

fall; and tallowwood eucalyptus in winter (table 2) (King and Krugman 1980; Krugman 1970, 1974).

The fruit is a hemispherical, conical, oblong, or ovoid hard woody capsule 6 to 25 mm in diameter, that is loculicidally dehiscent at the apex by 3 to 6 valves (Blakely 1955; Boland and others 1980). The seeds are numerous and extremely small in most species (table 3; figure 1). The size of fertile seeds within a given seed collection varies widely. Usually only a few seeds are fertile in a single capsule, and capsule size may influence seed size (Blakely 1955). When

more than 1 seed ripens in a locule, the seeds are variously shaped and angular (figure 1). When solitary, the seed will be ovate or orbicular-compressed (Blakely 1955). The seedcoat is most often thin and smooth, but it can be ribbed, pitted, or sculptured in various ways (Blakely 1955; Penford and Willis 1961). Usually the seedcoat is black or dark brown in color as in manna eucalyptus or pale brown as with alpine-ash eucalyptus (table 3).

The embryo consists of bipartite or 2-lobed cotyledons that are folded or twisted over the straight radicle (Blakely

Table 2—Eucalyptus, eucalyptus: height at maturity and phenology of flowering and fruiting of trees grown in California Height at **Species** maturity (m) **Flowering** Fruit ripening Seed dispersal E. camaldulensis 18-36 Feb-Apr July-Oct Begins 8-9 months after flowering E. citriodora 24-39 Nov-Jan May-Aug E. dalrympleana 18-36 June-Aug Aug-Oct Oct-Nov E. delegatensis 30-83 Apr-June Apr-July May-July E. fastigata 18-60 Apr-May July-Aug E. glaucescens 4-12 July-Aug May-Sept Nov-Feb E. globulus 45-54 Nov-Apr Oct-Mar Oct-Mar 42-54 E. grandis Sept-Nov E. microcorys 30-45 Dec-Feb May-June 30-90 Apr-July May-June E. nitens Apr-July E. obliqua 15-75 May-Aug E. paniculata 24-42 Feb-May E. pilularis 36-60 Dec-Mar Jan-April All year 52-105 E. regnans Apr-July June-Sept E. robusta 24-27 Jan-Mar E. rudis 9-15 Jan-Mar E. saligna Oct-Dec 15 - 45Apr-June E. sideroxylon 12-30 June-Sept 15-45 12 months after flowering 20-22 months after flowering E. viminalis All year Source: Krugman (1970).

| | Seed : | size (mm) | | |
|------------------|-----------|-----------|---------------------|------------------------|
| Species | Length | Width | Seed color | Chaff color |
| E. camaldulensis | 0.75-1.75 | 0.5–1.0 | Yellow-brown | Yellow-brown to orange |
| E. citriodora | 4.25 | 2.5 | Black | Brownish red |
| E. delegatensis | 1.25-3.75 | 1.0-1.75 | Pale brown or brown | Pale brown or brown |
| E. fastigata | 1.25-3.25 | 0.5-1.25 | Pale brown or brown | Pale brown or brown |
| E. glaucescens | 1.25-2.5 | 1.0-1.75 | Black or dark brown | Pale red-brown |
| E. globulus | 2.25 | 1.75 | Dark brown | Brownish red |
| E. nitens | 1.25-2.5 | 1.0-1.75 | Black or dark brown | Pale red-brown |
| E. obliqua | 1.0-2.0 | 0.75-1.25 | Dark brown | Orange-brown or brown |
| E. regnans | 1.25-2.5 | 0.5-1.25 | Pale brown or brown | Pale brown or brown |
| E. robusta | 1.5 | 0.75 | Dark brown | Brownish red |
| E. saligna | 1.25 | 1.0 | Black | Brownish red |
| E. sideroxylon | 1.0-2.0 | 0.75-1.5 | Dark brown or black | Orange-brown |
| E. viminalis | 1.25-2.5 | 1.5 | Black or dark brown | Pale red-brown |

1955; Krugman 1974). There is no endosperm (Blakely 1955; Krugman 1974) (figure 2). Fruits ripen at various times during the year, depending on the species (table 2). Dispersal is largely by wind within a month or two after ripening for most species, for example, bluegum and shining eucalyptuses. For other species, such as manna eucalyptus, dispersal may not take place until 10 months after ripening (table 2). Good seeds are produced by most species by 10 years of age (Grose 1969). For mature trees the interval between large seedcrops is from 2 to 5 years.

Collection of fruits. Collecting mature eucalyptus fruits should present no serious problems, other than reaching the fruit in very tall trees, because for most species there is a relatively long interval between seed ripening and opening of the capsule (table 2). However, it is important to take care to collect only well-developed, closed capsules, because capsules at different stages of maturity—as well as buds, flowers, and empty capsules—will be found on a single branch (Boland and others 1980; Krugman 1974). The capsules should be spread in a thin layer to permit rapid drying and to prevent mold formation (Boland and others 1980;

Figure I—Eucalyptus, eucalyptus: seeds (from left to right) of E. camaldulensis, river redgum eucalyptus; E. delegatensis, alpine-ash eucalyptus; and E. fastigata, brown-barrel eucalyptus (top). E. grandis, rosegum eucalyptus; E. microcorys, tallowwood eucalyptus; E. nitens, shining eucalyptus (second row). E. obliqua, messmate stringybark eucalyptus; E. paniculata, gray ironbark eucalyptus; and E. pilularis, blackbutt eucalyptus (third row). E. regnans, mountain-ash eucalyptus, E. robusta, robusta eucalyptus; and E. rudis, desert eucalyptus (fourth row). E. saligna, saligna eucalyptus; E. sideroxylon, red ironbark eucalyptus; and E. viminalis, manna eucalyptus (bottom row).

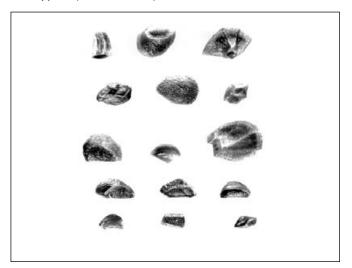
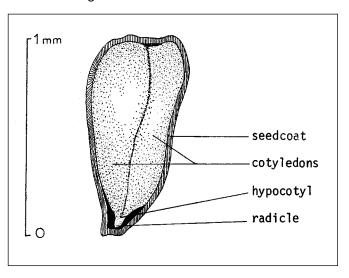


Figure 2—Eucalyptus rudis, desert eucalyptus: longitudinal section thorough a seed.



Grose and Zimmer 1958b). The most common method is to air-dry the capsules for a few hours to a few days, depending on the maturity of the capsules (Boland and others 1980; Grose and Zimmer 1958b). Drying temperatures should not exceed 37.7 °C for prolonged periods, because high temperature may strengthen the dormancy of species such as alpine-ash, brown-barrel, shining, and mountain-ash eucalyptuses and tingiringy-gum (Grose 1969; Grose and Zimmer 1958b). Capsules can also be kiln-dried for relatively short periods (Boland and others 1980; Grose 1969). Fruit drying schedules for some of the common species are listed in table 4.

Extraction and cleaning. Once the capsules are open, they should be vigorously shaken to remove the seeds. Shaking is especially important if the capsules are somewhat immature, because viable seeds may not have separated completely from the capsule's placenta. Thus, unless the capsules are shaken, only infertile seeds will be extracted (Boland and others 1980; LeBarron 1962). When examined, immature capsules may appear empty after the aborted seeds are removed, because viable seeds are normally attached at the base of the capsule (LeBarron 1962). Viable seeds are extracted along with the unfertilized or aborted ovules, which are known collectively as "chaff" (Boland and others 1980; Grose and Zimmer 1958b). Large impurities such as the remains of twigs, capsules, and leaves can be removed by screening. Smaller impurities can be removed by specific-gravity separators such as the one used in the air-column method (Boland and others 1980; Grose 1969). For a few species, viable seeds can be separated from the remaining chaff by employing sieves of the appropriate mesh size (Boland and others 1980). Because viable seeds and chaff of

| Species | Air-drying | | Kiln-drying | |
|------------------|--------------|----------------|--------------|---------------|
| | Temp (°C) | Time (days) | Temp (°C) | Time (hrs) |
| E. camaldulensis | 32 | I | 59 | 3 |
| E. delegatensis | 32 | 3 | 59 | 6 |
| E. globulus | 21 | 5 | _ | _ |
| E. obliqua | 32 | 3 | 59 | 5 |
| E. regnans | 32 | 3 | 59 | 6 |
| E. sideroxylon | 21 | 4 | _ | _ |
| E. viminalis | 21 | 6 | _ | _ |

most species cannot be separated by the usual methods, commercial seed suppliers sell chaff along with the fertile seeds. The proportion by weight of chaff to viable seeds is in the range of 5:1 to 30:1 (Grose and Zimmer 1958b). For some species, such as mountain-ash eucalyptus, the seeds and chaff are identical in size and color; for others, such as river red-gum eucalyptus, the seeds and chaff are similar in color but different in size (table 3). For most species, there are some differences in color and size, so that viable seeds can be separated from chaff to some extent if necessary. Because of their very small size, seeds of eucalyptus species are normally sold by weight with the chaff. The average number of viable seeds plus chaff per weight ranges from 770/g (21,900/oz) for river redgum eucalyptus to 35/g for blackbutt eucalyptus (1,000/oz) (table 5). There may be as many as 2,100 seeds/g (59,500/oz) for river redgum eucalyptus or as few as 7 seeds/g (200/oz) for blackbutt eucalyptus.

Storage. Eucalyptus seeds are orthodox in storage behavior. They should be stored in air-tight containers that are as completely filled as possible to reduce the amount of air (Boland and others 1980). Prior to storage, the seeds should be treated to kill insect pests, by either fumigation or placing paradichlorbenzene crystals in the container (Boland and others 1980).

Eucalypts seeds have germinated after 30 years of storage at room temperature, but the germination was very low (Penford and Willis 1961). Most seeds can be successfully stored for periods up to 10 years in air-tight containers at moisture contents of 4 to 6% and temperatures of 0 to 5 °C (Boland and others 1980; Grose 1969; Grose and Zimmer 1958b). It should be possible to store these seeds successfully for even longer at temperatures below 0 °C (Krugman 1970).

Pregermination treatments. Most eucalyptus seeds need no pretreatment to ensure adequate germination if fresh seeds are used (Boland and others 1980; Grose and Zimmer

1958b). A few species—such as tingiringy-gum and alpineash, brown-barrel, shining, and mountain-ash eucalyptuses—are normally dormant at the time of collection and will require pretreatment. Stratification of moist seeds stored in a plastic bag at temperatures of 3 to 5 °C for a period of 3 weeks will break the dormancy of these 5 species, except for alpine-ash eucalyptus, which should be stratified for 4 weeks (Boland and others 1980; Grose 1969). Longer stratification periods of 6 to 8 weeks are often recommended.

Dormancy between different seedlots of the same species can vary considerably. In addition, different methods of extraction and storage can induce dormancy in nondormant seed or strengthen primary dormancy in normally dormant seeds (Krugman 1970). If the seeds fail to germinate after the recommended shorter stratification periods, then a longer period should be tried before the seeds are considered nonviable. Because most seeds are stored before they are used, stratification for 3 to 4 weeks at a temperature of 3 to 5 °C is recommended for all eucalyptus seeds to ensure faster and more uniform germination (Hinkle 1968; Krugman 1970).

In a few cases, chemicals have been employed to overcome seed dormancy. The germination of unstratified and dormant seeds of alpine-ash, brown-barrel, and mountainash eucalyptuses was improved by germinating the seeds in a solution of gibberellic acid (Bachelord 1967). However, not all seedlots of the same species responded to gibberellic acid (Krugman 1970).

Germination tests. Standard methods for testing germination in other seeds are not used for eucalyptus seeds because of their small size and the presence of so much chaff, which can exceed the weight of viable seeds. Instead, samples for germination are of equal weight, not number (Boland and others 1980; Grose and Zimmer 1958b; ISTA 1993; Turnbull and Doran 1987). Such methods as the excised-embryo and tetrazolium tests are impractical (Boland and others 1980; Grose and Zimmer 1958b). The

Table 5—Eucalyptus, eucalyptus: seed yield data Viable seeds/(weight of seeds + chaff) Range **Average Species** /g /oz /g /oz Samples # 65-2,100 1,800-59,500 770 21,900 E. camaldulensis 41 15 E. citriodora 80-220 2,200-6,200 140 4,000 E. dalrympleana 65-285 1,800-8,100 195 5,500 7 E. delegatensis 40-125 1,100-3,500 75 2,100 13 E. fastigata 90-210 2,500-5,900 150 4,300 6 E. glaucescens 40-120 1,000-3,000 35 2,000 2 10 E. globulus 20-70 500-9,100 2,500 150 E. grandis 200-1,200 5,600-34,000 700 20,000 13 E. microcorys 530-900 1,500-25,600 85 6,800 22 E. nitens 230-550 6,600-15,700 385 10,900 7 E. obliqua 20-160 500-4,500 85 2,400 18 75 8 E. paniculata 65-340 1,800-9,600 5,000 E. pilularis 7-85 200-2,400 35 1.000 28 E. regnans 20-530 600-15,000 315 8,900 П 220-700 E. robusta 6,200-20,000 390 11,000 12 9 600 E. rudis 270-1,100 7,600-31,000 17,000 9 E. saligna 85-915 2,400-26,000 460 13,000 65-440 1,800-12,500 E. sideroxylon 240 6,800 16 265-445 E. viminalis 7,500-12,600 350 10,000 6

Sources: Grose and Zimmer (1958b), Larsen (1965).

International Seed Testing Association (1993) recommends a sample unit of 0.10 to 1.0 g of seeds, depending on the species. Seeds are placed on 1 or more layers of moist paper and germinated at a constant temperature of 15 to 35 °C, depending on the species (Grose 1969; Scott 1972). Some species may require alternating temperatures of 20 °C for 16 hours and 30 °C for 8 hours (ISTA 1993). The tests are normally conducted under lights, although lights are not necessary for all species. Recommendations for individual species are listed in table 6. Official rules (ISTA 1993) provide recommendations for many more species. Immature seeds of mountain-ash eucalyptus should be tested under lights (Penford and Willis 1961).

If an approximate estimate of viability is desired, a known weight of dry seeds can be soaked in water and then squashed systematically. All seeds that show a firm white embryo can be recorded as viable (Grose and Zimmer 1958b).

Soundness of eucalyptus seeds is highly variable. Seeds collected from individual trees of bluegum eucalyptus in California showed from 2 to 80% germination after 30 days (Krugman 1970). Germination of from 11 to 98% has been reported for other species (table 7).

Nursery practice. On the United States mainland, eucalyptus seeds are rarely sown directly in the nursery, a practice once common in Hawaii. The most common practice for growing eucalyptus seedlings is to germinate the

| Table 6 —Euc conditions | alyptus, eucalyptu | s: germina | ation test |
|-----------------------------------|----------------------------|--------------|------------|
| Species | Daily light exposure (hrs) | Temp (°C) | Days |
| E. camaldulensis | 24 | 35 | 14 |
| E. citriodora | 0 | 25 | 14 |
| E. dalrympleana | 24 | 25 | 14 |
| E. delegatensis† | 0 | 20 | 14 |
| E. fastigata‡ | 0 | 25 | 14 or 21 |
| E. glaucescens‡ | 24 | 20 | 14 or 21 |
| E. globulus | 24 | 25 | 14 |
| E. grandis | 0 | 25 | 14 |
| E. microcorys | 24 | 20§ | 28 |
| E. nitens‡ | 24 | 20 | 14 or 21 |
| E. obliqua | 0 | 20 | 14 |
| E. paniculata | 24 | 20§ | 28 |
| E. pilularis | 0 | 20 | 14 |
| E. regnans‡ | 24 | 25 | 21 |
| E. robusta | 24 | 20 | 28 |
| E. rudis | 24 | 35 | 14 |
| E. saligna | 24 | 25 | 28 |
| E. sideroxylon | 24 | 20 | 14 |
| E. viminalis | 24 | 25 | 14 |

Sources: Grose (1969), ISTA (1966, 1993).

^{*} Seeds germinated on 2 layers of moist, filter paper in a petri dish (Grose 1969).

[†] Prechilled for 28 days at 3.3 to 5 °C (Grose 1969).

[‡] Prechilled for 21 days at 3.3 to 5 °C (Grose 1969).

[§] Treated at 20 °C for 16 hours, then 30 °C for 8 hours.

| pecies | % Germination | Duration (days) |
|----------------|---------------|-----------------|
| E. citriodora | 51 | 15 |
| E. grandis | 98 | 29 |
| E. microcorys | 76 | 24 |
| E. þilularis ´ | П | 29 |
| E. robusta | 84 | 18 |
| | 100 | 21 |
| E. sideroxylon | 69 | 49 |

seeds in small pots, boxes, or wooden flats. Commonly used containers are wooden flats or plastic containers 45 to 50 cm (18 to 20 in) long and 40 to 50 cm (16 to 20 in) wide, and 10 to 12.5 cm (4 to 5 in) deep with good bottom drainage (Hinkle 1968; Jacobs 1955). The planting medium should be porous, friable, and light textured, such as a light, sandy loam (Hinkle 1968; Holmes and Floyd 1969; Willan 1985). The medium must permit good drainage and should not cake or become hard on the surface after watering. Because of possible weed and disease problems, the soil should be sterilized. Various mixtures are also used, with the most common consisting of equal parts (by volume) of sand, soil, and organic matter. The flats are filled to a depth of 7.5 to 10 cm (3 to 4 in) and the soil surface is leveled.

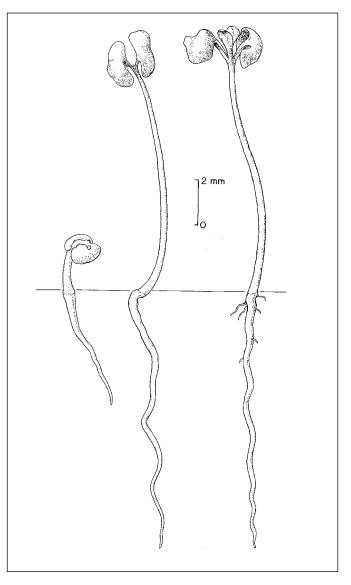
Because of their small size, the seeds are mixed with a little sand, and the mixture then is spread evenly over the soil surface (Hinkle 1968; Jacobs 1955; Penford and Willis 1961). The seeds are covered with 3 mm of fine sand, peat, or sphagnum moss to prevent surface drying.

A newer method to ensure more precision in sowing eucalyptus seeds is to coat them and form a mini-pellet (Geary and Millier 1982; Willan 1985). The seed dressing is usually an inert material serving as a sticker on which other materials can be added. One successful method involves a coating of fine silica sand filler and a polyvinyl alcohol binder (Geary and Millier 1982). In addition, fungicides and insecticides can also be added.

Enough seeds should be sown to raise between 500 and 2,000 plants/flat (table 8). Depending on seed size, this should represent about 7 g (1 /₄ oz) of seed/flat (Krugman 1970). The flats should be well watered and drained just before planting and should be protected from wind, heavy rains, and excessive heat. The emerging seedlings may require protection from birds and rodents in some locations.

| Seedlings produced/seed weight | | | | |
|--------------------------------|-----|-------|--|--|
| Species | /g | /oz | | |
| E. camaldulensis | 175 | 5,000 | | |
| E. citriodora | 60 | 1,700 | | |
| E. glaucescens | 99 | 2,830 | | |
| E. globulus | 28 | 800 | | |
| E. microcorys | 7 | 180 | | |
| E. paniculata | 6 | 160 | | |
| E. robusta | 14 | 400 | | |
| E. viminalis | 111 | 3,160 | | |

Figure 3—*Eucalyptus*, eucalyptus: seedling development for manna eucalyptus at I day (**left**) and 8 days (**center**) and desert eucalyptus at 42 days (**right**).



Seedling care. Germination is epigeal (figure 3), begins in 7 to 10 days, and is completed in 3 to 4 weeks (Boland and others 1980; Jacobs 1955; Krugman 1974). Because the seeds are small and the seedlings very delicate, overhead watering should be with a fine spray and care must be taken to maintain adequate soil moisture.

When the seedlings are about 6 to 8 weeks old and have developed 2 pairs of leaves and a third pair is just visible above the cotyledons, they can be transplanted into suitable containers for further growth (Hinkle 1968; Jacobs 1955).

In transplanting, the seedlings should be lifted by the tip of a sturdy leaf, and not by the soft delicate stem. A dibble should be used to protect the fibrous root system. Prior to lifting, the seedlings should be hardened off by exposure to the open air away from full sunlight and strong winds for a few days to a week. A variety of different containers, from JiffyTM pots to tin cans, have been used with success (Holmes and Floyd 1969; Jacobs 1955). The containers should be large enough to permit the development of strong plants, but small enough to permit ease of transportation. Tubes should be at least 4 cm (1.5 in) in diameter and 15 to 30 cm (6 to 12 in) long (Jacobs 1955). When metal tubes are employed, they are made so that they can be readily opened in the field and then later cleaned and reused. After transplants are placed in containers, care must be taken to prevent damage to them. Seedlings should be well watered and shaded from full sunlight. Fine gravel can be placed on the surface of the container to restrict slime molds. After several weeks the transplants can be placed in the open so that they can become hardy. They should be ready for outplanting in 4 to 5 months, depending on the species and growing conditions (Jacobs 1955).

Because of the rapid growth of eucalyptus seedlings, care must be taken lest they become pot-bound. Seedlings should not be permitted to grow in small containers for extended periods before outplanting.

Seeds can be sown directly in a standard 1.2-m-wide (4-ft-wide) nurserybed. The soil should be first fumigated to kill weed seeds and pathogens, then watered well and drained before sowing. Because seeds are small, even distribution is difficult when they are broadcast sown. Seeds should be sown in narrow strips or rows, covered with a thin layer of sand or peat, and watered thoroughly (Penford and Willis 1961). Under very hot conditions the nursery beds should be shaded. Young eucalyptus seedlings need a great amount of light, so only moderate shade is recommended. If bareroot stock is desired, the seedlings are left in the beds for about 6 to 12 months. More commonly, the seedlings are lifted after 5 to 10 weeks and planted in individual containers. Because of differences in seed size and purity among species seedlots, the variation in number of seedlings produced, by a given weight of seeds, will vary widely (Zon and Briscoe 1911).

Vegetative propagation. Vegetative propagation by rooting and grafting has been successful in some of the eucalypts. The following species have been rooted successfully: lemon-gum, red-ironbark, river redgum, mountain-ash, robust, desert, mountain-gum, blue-gum, rosegum, and manna eucalyptuses (Blomstedt and others 1991; Jacobs 1979; Linnard 1969; Penford and Willis 1961). But in the main, only shoots with juvenile leaves have been rooted, and these most often from trees younger than 5 years (Jacobs 1979; Penford and Willis 1961). Eucalyptus can also be propagated by grafting. At the present time, vegetative propagation appears to be a practical method for producing eucalypts in large numbers only in countries where labor is inexpensive, for example, Brazil (Jacobs 1979). The production of possibly useful cultivars is both difficult and expensive, for cuttings from mature eucalyptus trees do not readily root (Chippendale and others 1969).

References

- Bachelord EP. 1967. Effects of gibberellic acid, kinetin, and light on the germination of dormant seeds of some eucalypt species. Australian Journal of Botany 15: 393–401.
- Barnard RC. 1967. Some garden eucalypts. Australian Plants 4(30): 69–70, 71–72.
- Blakely WF. 1955. A key to the eucalypts. 2nd ed. Canberra: Forest and Timber Bureau. 359 p.
- Blomstedt C, Cameron J, Whiteman P, Chandler SF. 1991. Micropropagation of juvenile *Eucalyptus regnans* (mountain ash). Australian Journal of Botany 39(2): 179–186.
- Boden RW. 1964. Hybridization in eucalyptus. Indian Forester 90(9): 581–586.
- Boland DJ, Brooker MIH, Turnbull JW. 1980. Eucalyptus seed. Sydney, Australia: Hogbin Poole Pty. Ltd. 191p.
- Chippendale GM, Johnston, RD, Kelly S. 1969. Eucalypts. Melbourne, Australia: Thomas Nelson (Australia), Ltd. 82 p.

- Eldridge KG. 1975. An annotated bibliography of genetic variation in Eucalyptus camaldulensis. Trop. For. Pap. 8. Oxford, UK: Oxford University, Department of Forestry. 59 p.
- Eldridge KG. 1978. Genetic improvement of eucalypts. Silvae Genetica 27(5): 205–209.
- Floyd AG. 1964. Germination test methods for tree seeds. Tech. Pap. 7. Sydney, Australia: Commonwealth Forestry. 15 p.
- Fujii DM. 1976. The Nuuanu eucalyptus planting: growth, survival, stand development after 64 years. Res. Note PSW-318. Berkeley, CA: USDA Forest Service, Pacific Southwest Forest and Range Experiment Station. 5 p.
- Ganguli BN. 1966. Application of Czabator's approach to germination studies of *Eucalyptus*. Science and Culture 32(9): 466–468.
- Geary TF, Millier WF. 1982. Pelleting small volumes of eucalyptus seeds for precision sowing. South African Forestry Journal 121:79–83.

- Geary TF, Meskimen GF, Franklin EC. 1983. Growing eucalypts in Florida for industrial wood production. Gen. Tech. Rep. SE-23. USDA Forest Service, Southeastern Forest Experiment Station. 43 p.
- Grose RJ. 1969. Personal communication. Melbourne, Australia: Commonwealth Forestry.
- Grose RJ, Zimmer WJ. 1958a. A description of the seeds of 70 Victorian eucalypts. Bull. 8. Melbourne, Australia: Commonwealth Forestry. 24 p.
- Grose RJ, Zimmer WJ. 1958b. The collection and testing of seed from some Victorian eucalypts with results of viability tests. Bull. 10. Melbourne, Australia: Commonwealth Forestry. 14 p.
- Hall N, Johnston RD, Marryatt R. 1963. The natural occurrence of the eucalypts. Leafl. 65, 2nd ed. Canberra, Australia: Forestry and Timber Bureau. 122 p.
- Hamilton WD. 1979. The landscape eucalyptus tree: an evaluation study 1971–1978. Journal of Arboriculture 5(9): 210–216.
- Hinkle EH. 1968. Eucalyptus in Taiwan. Quarterly Journal of Chinese Forestry 1(2): 87–98.
- Holmes DA, Floyd AG. 1969. Nursery techniques for raising eucalypts in Jiffy pots on the New South Wales north coast. Res. Note 22. Sydney, Australia: Commonwealth Forestry. 15 p.
- Hunt R, Zobel B. 1978. Frost-hardy eucalyptus grow well in the Southeast. Southern Journal of Applied Forestry 2(1): 6-10.
- ISTA [International Seed Testing Association]. 1966. International rules for seed testing. Proceedings of the International Seed Testing Association 31(1): 52–106.
- ISTA [International Seed Testing Association]. 1993. International rules for seed testing: rules 1993. Seed Science and Technology 21 (Suppl.): 1–259.
- Jacobs MR. 1955. Growth habits of the eucalypts. Canberra, Australia: Forestry and Timber Bureau. 262 p.
- Jacobs MR. 1979. Eucalypts for planting. For. Ser. II. Rome: FAO. 677 p. Johnston RD, Marryatt R. 1965. Taxonomy and nomenclature of eucalypts. Leafl. 92. Canberra, Australia: Forestry and Timber Bureau. 24 p.
- Karschon R. 1967. Ecotypic variation in Eucalyptus camaldulensis Dehn. In: Contributions on eucalypts in Israel. [National University Institute of Agricultural, Ilanot, and Land Development Authority]: Kiriat Hayim III: 35–53.
- King JP, Krugman SL. 1980. Tests of 36 *Eucalyptus* species in northern California. Res. Pap. PSW-152. Berkeley, CA: USDA Forest Service, Pacific Southwest Forest and Range Experiment Station: 6 p.
- Krugman SL. 1970. Observations recorded 1965–1970. Berkeley, CA: USDA Forest Service, Pacific Southwest Forest and Range Experiment Station. I I p.

- Krugman SL. 1974. Eucalyptus, eucalyptus. In: Schopmeyer CS, tech. coord. Seeds of woody plants in the United States. Agric. Handbk. 450. Washington, DC: USDA Forest Service: 384–392.
- Larsen E. 1965. Germination of *Eucalyptus* seed. Leafl. 94. Canberra, Australia: Forestry and Timber Bureau. 16 p.
- LeBarron RK. 1962. Eucalypts in Hawaii: a survey of practices and research programs. Misc. Pap. 64. Berkeley, CA: USDA Forest Service, Pacific Southwest Forest and Range Experiment Station. 24 p.
- Ledig FT. 1989. Improvement of eucalypts for fuel and fiber in California. In:
 Pereira JS, Landsberg JJ, eds. Biomass production by fast growing trees.
 Proceedings, NATO Advanced Research Workshop, Series E. Dordrecht,
 The Netherlands: Kluwer Academic Publishers: 23 I –245.
- Linnard W. 1969. Cultivation of eucalypts in the USSR. Forestry Abstracts 30(2): 199–209.
- Metcalf W. 1961. Progress with eucalypts in North America [unpublished office report]. Section A, United States mainland. National Report, 2nd World Eucalyptus Conference, Brazil: 1–18.
 Miles M. 1990. Principles of species and clonal selection for farm forestry.
- Miles M. 1990. Principles of species and clonal selection for farm forestry. California Eucalyptus Grower 5(1): 8, 9, 11.
- Penford AR, Willis JL. 1961. The eucalypts: botany, cultivation, chemistry, and utilization. New York: Interscience Publishers. 55 I p.
- Pryor ID. 1979. Reproductive habits of the eucalypt. Unasylva 30(119/120): 42–46.
- Pryor LD, Byrne OR. 1969. Variation and taxonomy in Eucalyptus camaldulensis. Silvae Genetica 18(3): 64–71.
- Scott L. 1972. Viability testing of eucalpt seeds. Leafl. 116. Camberra, Australia: Forestry and Timber Bureau. 24 p.
- Toyama S, Moromizato S. 1957. Breeding of eucalyptus trees (report 1): characteristics of eucalyptus seed [in Japanese]. Government Forest Experiment Station (Tokyo) Bulletin 103: 1–24.

 Turnbull JW, Doran JC. 1987. Germination of Australian native plant seed.
- Turnbull JW, Doran JC. 1987. Germination of Australian native plant seed In: Langkamp PJ, ed. Melbourne, Australia: CSIRO, Division of Forest Research: 46–57, 186–198.
- Uhr SC. 1976. Eucalypt: the wonder tree. American Forests 82(10): 42–43, 59–63.
- Whitesell CD, DeBell DS, Schubert TS, Strand RF, Crabb TB. 1992. Short-rotation management of eucalyptus: guidelines for plantations in Hawaii. Gen.Tech. Rep. PSW- 137. Albany, CA: USDA Forest Service Pacific Southwest Research Station. 30 p.
- Willan, RL. 1985. A guide to forest seed handling. For Pap. 20/2. Rome:
- Zon R, Briscoe JM. 1911. Eucalypts in Florida. Bull. 87. Washington, DC: USDA Forest Service. 47 p.

Celastraceae—Bittersweet family

Euonymus L.

euonymus, spindletree

John C. Zasada and Paul O. Rudolf

Dr. Zasada retired from the USDA Forest Service's North Central Forest Research Station; Dr. Rudolf (deceased) retired from the USDA Forest Service's North Central Forest Experiment Station

Growth habit, occurrence, and use. The genus *Euonymus* includes about 170 species of deciduous or evergreen shrubs and small trees, sometimes creeping or climbing, native to North and Central America, Europe, Asia, Madagascar, and Australia (Krüssmann 1960; Rehder 1940). The majority of species are native to east Asia from 52°N latitude to the Tropics (Nikolaeva 1967). Because of their attractive fruits and foliage, the euonymus species are planted widely for ornamental purposes. Winged spindletree, described by Dirr (1990) as "one of the finest landscape plants for American gardens," has brilliant red foliage in the fall (it is commonly known as burning-bush) and prominent corky wings on the stem that add variety to the winter landscape. Euonymus species show a large amount of variability: for example, Dirr (1990) listed about 70 cultivars recognized

by horticulturists. At least one of these introduced species—European spindletree—has become naturalized and is considered invasive in the Northeast; other species do not appear to be as aggressive (Dirr 1990; Fernald 1950; Gleason and Cronquist 1963; Voss 1985). The deciduous and evergreen euonymus used as ornamentals in Britain have been described by Lancaster (1981). They also have value for wildlife food, shelterbelts, and minor wood products; at least 1 species is a source of gutta (Nikolaeva 1967). Eight species that have been used for conservation plantings are described in tables 1 and 2.

The 3 native species (table 1) described by Fernald (1950) occur in sites generally described as "rich" and with a mesic to wet soil water regime. In Wisconsin, eastern wahoo is most common in southern wet forests that are

| Scientific name & synonym(s) | Common name(s) | Occurrence |
|---|---|---|
| E. alata (Thunb.) Sieb. Celastris alatus Thunb. | winged spindletree, winged euonymus, corkbush, burning-bush | Central China, Manchuria, E Siberia, Korea, Japan, & Sakhalin |
| E. americana L. | American strawberry-bush, bursting-heart, hearts-a-bustin, brook euonymus | New York to Illinois to Texas to Florida |
| E. atropurpurea Jacq. | eastern wahoo, burning-bush, wahoo | W New York to S Ontario, central Michigan & Minnesota, SE North Dakota, S to NW Nebraska, central Kansas, & E Texas, E to Arkansas, Tennessee, & N Alabama |
| E. bungeana Maxim. | winterberry euonymus | N China, Manchuria, & Korea |
| E. europaea L. | European spindletree, European euonymus | Europe to W Asia (to 900 m in mtns) |
| E. hamiltoniana spp. maackii (Rupr.) Komarov | Maack euonymus | N China & Korea |
| E. obovata Nutt. | running strawberry-bush, running euonymus | W New York & S Ontario to central Michigan, Illinois, S to West Virginia, Kentucky, & Missouri |
| E. verrucosa Scop. | warty-bark euonymus, warty spindletree | S Europe & W Asia |

Table 2— *Euonymus*, euonymus: height and year first cultivated

| Species | Height at maturity (m) | Year first cultivated |
|------------------------------|---------------------------|-----------------------|
| E. alata | 0.9-3.1 | 1860 |
| E. americana | 0.9-1.8 | 1697 |
| E. atropurpurea | 1.8-6.2 | 1756 |
| E. bungeana | 4.0-6.2 | 1883 |
| E. europaea | 3.1–7.1 | Long ago |
| E. hamiltoniana ssp. maackii | 1.5-5.2 | 1880 |
| E. obovata | 0.3-0.6 | 1820 |
| E. verrucosa | 0.9-2.2 | 1763 |

Sources: Dirr (1990), Fernald (1950), Lancaster (1981), Rehder (1940).

dominated by silver maple (*Acer saccharinum* L.), black willow (*Salix nigra* Marsh.), and other trees characteristically found on wet sites (Curtis 1959); in Michigan, it is described as a floodplain species (Voss 1985). European spindletree, the naturalized exotic, is generally found on moist to wet sites, and floodplains in central Europe where it occurs naturally (Lee and others 1991). Historically, the roots, bark, and seeds were used for medicinal purposes with the warning that products of each may be poisonous to some individuals (Foster and Duke 1990; Snow and Snow 1988).

Flowering and fruiting. The usually perfect flowers, borne in clusters, bloom in the spring. The fruit, which ripens in late summer or fall, is a 4- to 5-celled (occasionally 2- to 3-celled) capsule that is usually lobed and sometimes winged (figure 1). Ostrobuka and Bencat (1987) found that winged spindletree pollen germinated in sucrose concentrations of 15, 20, and 25%, with 20% giving best results. Each fruit cell contains 1 or 2 seeds enclosed in a fleshy, usually orange aril (figure 2). Natural seed dispersal usually occurs soon after the fruits are fully ripe. Seed dispersal of European spindletree is primarily by birds, with robins (Erithacus rubecula) being a principal disperser in Britain. Some species ingest the entire aril, whereas others carry it to a perch and remove the pulp and drop the seeds (Snow and Snow 1988). Fruits of European spindletree have some of the highest lipid and protein contents reported for plants (Snow and Snow 1988). The flowering and fruiting habits of 8 species are summarized in tables 3 and 4.

Fruits are generally available annually. Flower bud differentiation occurs from early June to mid-August and weather conditions during this period will affect fruit production potential (Tomita and Uematsu 1978).

The fruit of European spindletree contains 1 to 5 seeds. Dry weight of the fruit is 0.17 g, with the seed accounting for about 45% of the dry weight. At maturity the water con-

Figure I—*Euonymus*, euonymus: top views of open capsules of *E. americana*, American strawberry-bush (**left**) and *E. atropurpurea*, eastern wahoo (**right**).





Figure 2—Euonymus americana, American strawberrybush: seeds enclosed in their fleshy arils.



tent is about 50% (fresh weight basis) (Lee and others 1991; Nielsen and Iroquoian 1988). Lee and others (1991) described the seeds of European spindletree as poisonous and little used by birds; however, Snow and Snow (1988) document a substantial use of fruits by birds, stating that the seeds are not consumed.

Collection of fruits. Seeds may be collected in late summer or fall by picking the ripe fruits from the bushes or trees by hand or by shaking them onto an outspread canvas. They should then be spread out to dry for several days in a warm room but need not be completely dry to be cleaned (Myatt and others 1991).

Extraction and storage of seeds. Seeds can be processed with a macerator (Stein and others 1974). The plate on the separator should be set slightly larger than the seeds and adjusted as necessary to prevent too many seeds from being lost with the pulp (Myatt and others 1991).

Smaller seedlots can be extracted by beating the fruits in a canvas bag and then rubbing them through a coarse, round-hole grain screen. The fruits may be macerated in water and the seeds extracted by flotation (Rudolf 1974). Following dry extraction, the chaff can be removed by

| Species | Location | Flowering | Fruit ripening |
|-----------------|---------------------|------------|----------------|
| E. alata | New England & Japan | May-June | Sept–Oct |
| E. americana | Carolinas | May-June | Sept-Oct |
| E. atropurpurea | _ | May-June | Sept-Oct |
| E. bungeana | NE US | June | Sept-Oct |
| E. europaea | NE US & Europe | May-June | Aug-Nov |
| E. hamiltoniana | · | , , | Ţ. |
| ssp. maackii | NE US | June | Oct |
| E. obovata | _ | April–June | Aug-Oct |
| E. verrucosa | NE US & Germany | May-June | Aug-Oct |

Sources: Fernald (1950), Lancaster (1981), Radford and others (1964), Rehder (1940), Sus (1925), Snow and Snow (1988), Voss (1985), Wappes (1932), Wyman (1947).

| | _ | | Color | | |
|-----------------|---|-----------------------------------|-----------------------------|--------------------|----------------|
| Species | Fruit form | Flower | Ripe fruit | Seed | Aril |
| E. alata | Divided nearly to base in 4 separate pods (sometimes 1–3) | Yellowish | Reddish-purplish | Brown* | Orange-red |
| E. americana | 3- to 5-lobed | Reddish green- greenish purple | Pink-rose | Yellowish white | Scarlet |
| E. atropurea | Smooth, deeply 3- to 4-lobed, 4-celled | Purple | Pink-purple | Light brown | Scarlet |
| E. bungeana | Deeply 4-lobed & 4-angled | Yellowish | Yellowish– pinkish white | Whitish or pinkish | Orange |
| E. europaea | Smooth, 4-lobed, 3 to 5-celled | Yellowish green | Rose red-pink† | White | Orange |
| E. hamiltoniana | | | | | |
| ssp. maackii | 4-lobed | Yellowish | Pink | Red | Orange |
| E. obovata | Usually 3-lobed | Greenish purple | Crimson | Tan | Orange-scarlet |
| E. verrucosa | Deeply 4-lobed | Brownish | Yellowish red | Black | Orange-red‡ |

Sources: Bailey (1939), Dirr (1990), Fernald (1950), Rehder (1940), Snow and Snow (1988).

- * Black, in one variety.
- † Whitish, in one variety.
- ‡ Seed not wholly covered by aril.


winnowing. The pulpy arils can be removed (figure 3) by rubbing the seeds through coarse-mesh wire cloth after they have dried several weeks, but this is difficult to do without breaking the relatively thin seedcoats (Lee and others 1991) and injuring the seeds. If the arils (which are sometimes oily) are not removed, the seeds may not store as well. As a result, commercial seeds are treated rather gently in extraction and seedlots usually contain seeds with parts of the arils still attached, along with completely clean seeds (figure 4).

The numbers of seeds per weight cleaned to this variable degree are shown in table 5. Forty-five kilograms (100 lb) of ripe fruits will yield about 4.5 to 9.1 kg (10 to 20 lb) and an average of 7.1 kg (16 lb) of cleaned seeds, based upon data for American strawberry-bush, eastern wahoo, European spindletree, and warty-bark euonymus (Gorshenin 1941; Rudolf 1974; Swingle 1939).

Seed weights can vary significantly within a population. Nielsen and Iroquoian (1988) reported that the variation in the dry weight of 1,000 seeds ranged from about 28 to 40 g among 8 individual European spindletree plants. Mature seeds from different positions in the plant varied significantly in seed weight; seeds from the top and shaded parts of the crown were 5% greater and 7% less than mean seed weight, respectively (Nielsen and Iroquoian 1988).

Seeds of European spindletree and warty-bark euonymus can be kept satisfactorily for 2 years in ordinary dry storage (Gorshenin 1941; Sus 1925), or in dry cold storage in sealed containers at 1 to 2 °C (Heit 1967). However, more recent Russian reports have shown high viability maintained for at least 7 years under moist conditions at constant temperatures, either warm (15 to 20 °C) or cold (Nikolaeva 1967). Any drying in storage reduced viability (Nikolaeva

Figure 3—*Euonymus*, euonymus: seeds with arils removed of *E. americana*, american strawberry-bush (**top**); *E. atropurpurea*, eastern wahoo (**middle**); and *E. obovata*, running euonymus (**bottom**).



1967). Moist cold storage may be the most practical and effective way of retaining high viability of euonymus seeds for extended periods (table 6).

Pregermination treatments. Seeds of most euonymus species have dormant embryos. Cold stratification is adequate to break dormancy for some species, but warm stratification followed by a cold period is needed for maximum germination for other species (table 7) (Dirr 1990; Dirr and Heuser 1987; Nikolaeva 1967; Singh 1985; Yu and others 1976). The length of the warm period should be adjusted, depending on the temperature used for cold stratification. For example, Nikolaeva (1967) suggests a 2- to 3month period of warm stratification if cold stratification is at 0 to 3 °C. Table 7 provides the range of temperatures for warm and cold stratification that have been effective for breaking dormancy. Nikolaeva (1967) provides a thorough discussion of the effects of temperature, water availability, seed maturation, and storage alone and in combination on germination. There may also be some variation in germination among European spindletree seeds formed under different climatic conditions (Dawidowicz-Grezgorzewska and Beranger-Novat 1989).

Variation in dormancy can be significantly different among plants. Nielsen (1988), for example, reported that germination of European spindletree seeds collected from 10 different plants varied from 0 to 30% following stratification

| | | | Cleaned se | eds/weight | | |
|-----------------|------------------------------|----------------|---------------|------------|--------|---------|
| | | Ra | nge | Ave | rage | |
| Species | Place collected | /kg | /lb | /kg | /lb | Samples |
| E. alata | NE US | 41,110–69,620 | 18,600–31,500 | 55,250 | 25,000 | 2+ |
| E. americana | Durham Co., North Carolina | 63,300-100,113 | 30,000-45,300 | 77,571 | 35,100 | 3+ |
| E. atropurpurea | Carver Co., Minnesota; Cole | | | | | |
| | Co., Missouri; & rangewide | 19,227-88,400 | 8,700-40,000 | 37,349 | 16,900 | 8 |
| E. bungeana | US | _ | _ | 29,835 | 13,500 | + |
| E. europaea | Russia, Netherlands, & NE US | 18,785-35,360 | 8,500-16,000 | 29,393 | 13,300 | 32+ |
| E. obovata | Clinton Co., Michigan | _ | _ | 49,725 | 25,500 | ı |
| E. verrucosa | Russia | 35,950-58,870 | 16,300-26,700 | 45,084 | 20,400 | 10+ |

| | Seed storag | e conditions | |
|------------------|---------------|--------------|---------------------|
| Species | Seed moisture | Temp (°C) | Viable period (yrs) |
| E. atropurpurea* | Air-dry | -1.1-3.3 | _ |
| E. europaea | Dry | _ | I–2 |
| | Moist | 15–20 or 2.8 | 7 |
| E. obovatas* | Air-dry | 1.1–3.3 | _ |
| E. verrucosa | Air-dry | 20 | 2 |
| | Moist | 15-20 or 2.8 | 7 |

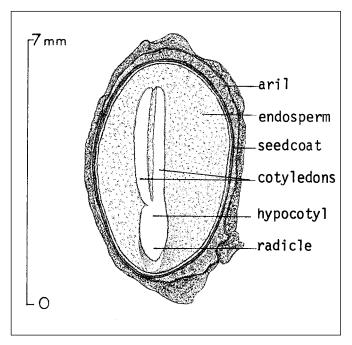
Sources: Gorshenin (1941), Heit (1967), NBV (1946), Nikolaeva (1967), Rudolf (1974), Sus (1925), Swingle (1939).

^{*} Seed stored in closed containers.

| | Moisture-holding | Warm p | Warm period | | Cold period | |
|------------------------------|-----------------------------|-----------|-------------|-----------|-------------|--|
| Species | medium | Temp (°C) | Days | Temp (°C) | Days | |
| E. alata | Sand or peat | _ | 0 | 0–10 | 90–100 | |
| E. americana | Perlite-peat mix | _ | 0 | 5 | 139 | |
| E. atropurpurea | Sand | 20-30 | 60 | 5 | 60 | |
| | Sand | _ | 0 | 2.8-5 | 60-180 | |
| E. bungeana | Sand, peat, or filter paper | _ | 0 | 2.8-10 | 61-120 | |
| E. europaea | Sand, peat, or filter paper | 20–25 | 60–90 | 32–50 | 60-120 | |
| · | | _ | _ | 2.8-5 | 60-120 | |
| E. hamiltoniana ssp. maackii | Sand or filter paper | _ | 0 | 0–10 | 60–90 | |
| E. obovata | Sand | _ | 0 | 2.8-5 | 60-150 | |
| E. verrucosa | Sand or filter paper | 15–20 | 60–90 | 0–10 | 120-150 | |

Sources: Heit (1968a), Nikolaeva (1967), Rudolf (1974), Shumailina (1949), Swingle (1939).

Figure 4—Euonymus europaea, European spindletree: longitudinal section through a seed.



at 4 to 6 °C. This variation may have been significantly different if seeds had been subjected to warm stratification before cold stratification (table 7) (Nikolaeva 1967).

The morphological changes that occur during pretreatment are important indicators of the adequacy of the pregermination treatment. An increase in seed volume, cracking of the seedcoat, and protrusion of the tip of the hypocotyl occur during warm stratification or warm stratification hastens these changes when seeds are moved to cold stratification. Completeness of germination depends on these changes in seed morphology (Nikolaeva 1967).

There seems to be little information on the natural germination pattern of euonymus seeds. Untreated seeds of

European spindletree germinated mainly in the second year after sowing (Lee and others 1991), suggesting that the alternation of warm and cold stratification also regulates germination under field conditions. Although birds are important in the dispersal of European spindletree seeds, the seeds may (which can cause some degree of scarification) or may not pass through the digestive tract of birds, depending on the species taking the seeds (Snow and Snow 1988).

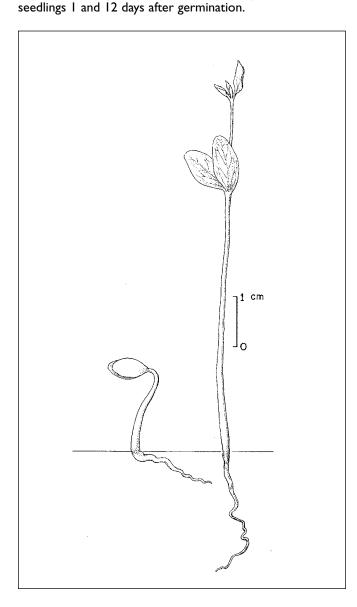
Germination tests. Germination is epigeal (figure 5). Germination tests on stratified seeds can be run in sand flats, germinators, or petri dishes. ISTA (1993) recommends 45 days of stratification at 3 to 5°C, then a 28-day test at 20/30 °C for European spindletree. Viability can also be estimated by the embryo excision method (Heit 1966) or tetrazolium staining (ISTA 1993). Germination test conditions are summarized in table 8.

X-radiography has been used to assess viability in fresh European spindletree seeds. However, stored seeds should be stained with tetrazolium to determine viability (Smirnova and Tikhomirova (1980).

Nursery practice. Seedlings can be grown in containers or nurserybeds. For best results, cleaned euonymus seeds should be sown in the fall soon after collection, before the seeds have dried out (Heit 1968a&b; NBV 1946). If sowing after seeds have been collected is not feasible, stratified seeds can be planted (table 6) early the next spring or the next fall (NBV 1946). Details for most species are lacking, but for European spindletree, recommendations are to sow the seeds 6 mm (½ in) deep at a density to produce 422 seedlings/m² (40/ft²) of nurserybed (NBV 1946). The beds should be mulched with pine straw (NBV 1946). Tree percentages range from about 10% for winterberry euonymus to 20% for eastern wahoo and 25% for European spindletree (Swingle 1939).

| | Ge | Germination test conditions | | | Avg germ | | | |
|------------------------------|----------------------------|-----------------------------|--------|------|----------|--------|----------|---------|
| | | Temp | o (°C) | | capacity | Purity | Sound- | |
| Species | Medium | Day | Night | Days | (%) | (%) | ness (%) | Samples |
| E. americana | Filter paper | 21.1 | 21.1 | 14 | 15 | _ | _ | I |
| E. atropurpurea | Sand flats | 30 | 20 | 61 | 40 | 75 | 88 | 2 |
| E. bungeana | Germinator | 10 | 0 | 60 | 20 | _ | _ | I |
| E. europaea | Sand flats, germinators | 25 | 20 | 60 | 71 | 75 | 96 | 22+ |
| E. hamiltoniana ssp. maackii | Germinators | 20 | 15 | 60 | 75 | _ | _ | 3+ |
| E. verrucosa | Sand flats, | | | | | | | |
| | filter paper | 20 | 12 | 60 | 70 | 75 | 96 | 7+ |

Figure 5—Euonymus europaea, European spindletree:



References

Bailey LH. 1939. The standard cyclopedia of horticulture. New York: Macmillan 3639 p.

ris JT. 1959. The vegetation of vyisconsin Press. 657 p. munities. Madison: University of Wisconsin Press. 657 p. Oktober 1965. With the Company of the Comp Curtis JT. 1959. The vegetation of Wisconsin: an ordination of plant com-

Dawidowicz-Grzegorzewska A, Beranger-Novat N. 1989. studies on development in mature seeds: embryos of Euonymus europea L. dormant or cultured at +25 °C. Journal of Experimental Botany 40: 913-918.

Dirr MA. 1990. Manual of woody landscape plants: their identification, ornamental characteristics, culture, propagation, and uses. Champaign, IL: Stipes Publishing Co. 1007 p.

Dirr MA, Heuser CW Jr. 1987. The reference manual of woody plant propagation: from seeds to tissue culture. Athens, GA: Varsity Press. 239 p. Fernald ML. 1950. Gray's manual of botany. New York: American Book Co. 1632 p.

Foster S, Duke JA. 1990. A field guide to medicinal plants: eastern and central North America. New York: Houghton Mifflin. 366 p.

Gleason HA, Cronquist A. 1963. Manual of vascular plants of northeastern United States and adjacent Canada. Boston: Willard Grant Press. 810 p.

Gorshenin NM. 1941. Agrolesomelioratsiya [Agro-forest melioration]. Moscow. 392 p.

Heit CE. 1966. Propagation from seed: 2. Testing extremely dormant seeds. American Nurseryman 124(10): 10, 11, 38, 40.

Heit CE. 1967. Propagation from seed: 11. Storage of deciduous tree and shrub seeds. American Nurseryman 126(10): 12-13, 86-94.

Heit CE. 1968a. Propagation from seed: 15. Fall planting of shrub seeds for successful seedling production. American Nurseryman 128(4): 8-10, 70 - 80

Heit CE. 1968b. Thirty-five years' testing of tree and shrub seeds. Journal of Forestry 66(8): 632-634.

ISTA [International Seed Testing Association]. 1993. International rules for seed testing: rules 1993. Seed Science and Technology (suppl.): 1–259.

Krüssman G. 1960. Handbuch der Laubgehölze. Volume 1 and Volume 2. 495 & 608 p.

Lancaster R. 1981. An account of Euonymus in cultivation and its availability in cultivation. Plantsman 3: 133-166.

Lee WG, Grubb PJ, Wilson JB. 1991. Patterns of resource allocation in fleshy fruits of nine European tall shrubs. Oikos 61: 307–315. Myatt A, Huffman G, Odell J. 1991. Seed processing manual. Stillwater:

Oklahoma Department of Agriculture, Forestry Division, Forest Restoration Center. I p.

NBV [Nederlandsche Boschbouw Vereeniging]. 1946. Boomzaden: handleiding inzake heto ogsten, behandelen, bewaren en uitzaaien van boomzaden. Wageningen, the Netherlands: Ponsen and Looijen. 171 p. Nielsen KK. 1988. Dormancy in seeds from different positions on individual

plants. Acta Horticulturae 226(I): 255-261.

Nielsen KK, Ericksen EN. 1988. Dry weight and moisture content in seeds from different positions in individual plants. Acta Horticulturae 226(II): 525-528.

- Nikolaeva MG. 1967. Fiziologiya glubokogo pokoya semyan. Akad. Nauk SSSR., Bot. Inst. V. L. Komarova. Izdatel'stvo "Nauka," Leningrad. [Physiology of deep dormancy in seeds. Transl. TT 68-50463, 1969. Springfield, VA: USDC CFSTI. 220 p.]
- Ostrolucka MG, Bencat F. 1987. Pollen viability of some introduced woody species in the in-vitro conditions. Lesnictvi 33: 789–810.
- Radford AE, Ahles HE, Bell CR. 1964. Guide to the vascular flora of the Carolinas. Chapel Hill: University of North Carolina Book Exchange. 383 p.
- Rehder A. 1940. Manual of cultivated trees and shrubs hardy in North America. New York: Macmillan. 996 p.
- Rudolf PO. 1974. Euonymus, euonymus. İn: Schopmeyer CS, tech. coord. Seeds of woody plants in the United States. Agric. Handbk. 450. Washington, DC: USDA Forest Service: 393–397.
- Washington, DC: USDA Forest Service: 393–397.

 Shumilina ZK. 1949. Podgotovka posevu semyan drevesnykh I kustarnikovykh porod. Vsesoyuznyi Nauchno-issledovateľskii Inst.

 Agrolesomelior, Goslesbumizdat, Moskva-Leningrad [Preparation of tree and shrub seed for sowing. Transl. TT 67-51300, 36 p., 1967. CFSTI, U.S. Dept. Commerce, Springfield, VA].
- Singh CP. 1985. A comparison between low temperature and gibberellic acid removed dormancy of *Euonymous europaeus* L. embryos with respect to seedling growth and development [abstract]. Phyton 45: 143–148.
- Smirnova NG, Tikhomirova NI. 1980. Combined use of X-ray and the tetrazolium method for assessing seed viability [in Russian, English abstract]. Byulleten Glavnogo Botanicheskogo Sada 117: 81–85.

- Snow B, Snow D. 1988. Birds and berries: a study of an ecological interaction. Calton, Scotland: T & AD Poyser: 268 p.
- Stein WI, Slabaugh PE, Plummer AP. 1974. Harvesting, processing, and storage of fruits and seeds. In: Schopmeyer CS, tech. coord. Seeds of woody plants in the United States. Agric. Handbk. 450. Washington, DC: USDA Forest Service: 98–125
- Sus NI. 1925. Pitomnik [in Russian:The forest nursery.] Moscow. 227 p. Swingle CF, comp. 1939. Seed propagation of trees, shrubs, and forbs for conservation planting. SCS-TP-27. Washington, DC: USDA Soil Conservation Service. 198 p.
- Tomita H, Uematsu J. 1978. Studies on the flowering in some potted ornamental trees and shrubs: 2. On the time of flower bud differentiation and flower bud development in 6 species [in Japanese, English abstract]. Bulletin of the Saitama Horticultural Experiment Station 7: 55–63.
- Voss EG. 1985. Michigan flora: 2. Dicots. Cranbrook Institute of Science Bulletin 59: 1–724.
- Wappes L. 1932. Wald und Holz ein Nachschlagebuch für die Praxis der Forstwirte, Holzhändler und Holzindustriellen. Volume 1. Berlin: J. Neumann. 872 p.
- Wyman D. 1947. Seed collecting dates of woody plants. Arnoldia 7(9): 53–56.
- Yu TY, Yeam DY, Kim YJ. [1976]. Studies on seed propagation in ornamental plants: I. The chilling requirement of Euonymus alatus, Euonymus japonicus, Pyracantha coccinea, and Thuja occidentalis seeds for germination. Journal of the Korean Society of Horticultural Science 17: 164–168.

Fagaceae—Beech family

Fagus L.

beech

Franklin T. Bonner and William B. Leak

Dr. Bonner is a scientist emeritus at the USDA Forest Service's Southern Research Station, Mississippi State Mississippi; Dr. Leak is a silviculturist at the USDA Forest Service's Northeastern Research Station Durham, New Hampshire

Growth habit, occurrence, and use. The beeches the genus Fagus—includes 10 species of medium-sized, deciduous trees native to the temperate regions of the Northern Hemisphere (Rehder 1940). Only 1 species, American beech, is native to North America, although another, the European beech, has been widely planted as an ornamental in the Northeast (table 1). Some authorities have argued that there are separate northern and southern species of American beech, but this view is not widely supported (Tubbs and Houston 1990). Beeches that grow in northeastern Mexico are now classified as a variety of American beech—F. grandifolia var. mexicana (Martinez) (Little 1965). There is some evidence of geographic races of European beech in that species' native range (Rudolf and Leak 1974). Beech wood is used for flooring, furniture, veneer, plywood, ties, charcoal, and many specialty products. The trees are highly valued for ornamental plantings, and the mast is widely utilized by numerous birds and animals (Tubbs and Houston 1990).

Flowering and fruiting. Beech flowers are monoecious. The minute male and female flowers appear in the spring when the leaves are about one-third grown (table 2). The staminate flowers occur in densely clustered, drooping heads 8 mm wide, whereas the pistillate flowers are generally paired on stout stalks about 2.5 cm long (Brown and Kirkman 1990). Flowers of European beech are quite vulnerable to late spring frosts (Matthews 1955). The fruit is a prickly bur approximately 2 cm long, which opens soon after maturity in the fall (figure 1).

Each fruit contains 2 or 3 yellowish-brown or chestnutbrown, unevenly triangular nuts, 1 to 1.5 cm long (figures 2) and 3). Times of flowering, fruiting, and seed dispersal for the 2 species are listed in table 2. Natural seed dispersal is chiefly by gravity and by animals such as rodents and blue jays (Cyanocitta cristata) (Johnson and Adkisson 1985; Tubbs and Houston 1990). Information on height at maturity, minimum seed-bearing age, and interval between good seedcrops is shown in table 3.

| Table I—Fagus, beech | : nomenclature and occurrence | |
|---|---|---|
| Scientific name | Common name | Occurrence |
| F. grandifolia Ehrh. F. sylvatica L. | American beech, beech European beech | Nova Scotia to S Ontario & N Michigan, S to N Florida & E Texas Europe; planted in NE US |
| Source: Little (1979). | | |

| Species | Flowering | Fruit ripening | Seed dispersal |
|----------------|-----------|----------------|------------------------|
| F. grandifolia | March–May | Sept–Nov | Sept-Nov (after frost) |
| F. sylvatica* | Apr-May | Sept-Oct | Oct-Nov (after frost) |

Dates are similar for western Europe and the northeastern United States.

Figure I—Fagus grandifolia, American beech: nuts enclosed in a partially opened husk.



Figure 2—Fagus sylvatica, European beech: nut.


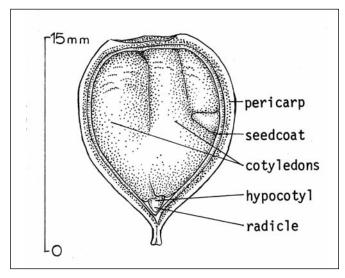


Figure 3—*Fagus grandifolia*, American beech: longitudinal section through a seed.



Long-term studies of seed production of European beech in England show widespread variation among trees and crop years (Harmer 1994). A positive correlation between size of the seedcrop and air temperature and amount of sunshine in July has also been recorded (Matthews 1955). A study in Hungary found that production of viable seeds was increased 3.5 times by fertilization of the stand with 200 kg/ha of N and 240 kg/ha of P₂O₅ (Fuhrer and Pall 1984). Predispersal destruction of seeds in Sweden by a moth—Cydia fagiglandana Z.—was found to range from 3 to 38% of the total crop, depending on crop size (Nilsson and Wastljung 1987). Studies in New England documented higher losses in American beech from insects, rodents, and birds combined (Gruber and Leak 1992; Leak and Gruber 1993). Records of seed production by American beech have shown that there is a great amount of natural variation, but no geographic or elevational patterns (Gysel 1971; Sain and Blum 1981; Stalter 1982). Like many other species, the better producers in any particular year will usually produce good seedcrops in other years (table 3) (Grisez 1975).

Collection and extraction. Beech nuts may be raked from the ground after they have fallen or shaken from the trees onto canvas or plastic sheets after the fruits open naturally (table 2). There is some evidence that seeds of European beech caught by nets suspended above the ground have less fungal infection than seeds raked from the ground (Dubbel 1989). Closed fruits also can be picked in the fall from trees recently felled in logging operations. Seed maturity is indicated by a completely brown fruit, and care should be taken to ensure that the seeds are fully mature when collecting unopened fruits. After the fruits are stripped from the branches, they should be spread to dry in a thin layer until they open and the seeds (also called nuts) can be shaken out. The seeds can be separated from empty fruits, leaves, and other large trash by screening. European beech seeds collected in Germany are sometimes separated from leaves, twigs, and fruit capsules with a tractor-mounted cleaning machine at the collection sites (Gottfriedsen 1991). Data on seed yields and weights are given in table 4.

In a good seed year, in France, a 150-year-old European beech high forest yielded 50 hl/ha (57 bu/ac) of seeds, whereas in Germany, a beech forest yielded 900 to 1,680 kg/ha (800 to 1,500 lb/ac) of seeds (Rudolf and Leak 1974).

Storage and pregermination treatments. Seeds of European beech can be stored for at least 6 years without loss of viability by drying the seeds to a moisture content of 8 to 10% at room temperature and holding them in sealed containers at temperatures from -5 to -15 °C (Muller and

Table 3—Fagus, beech: height, seed-bearing age, and seedcrop frequency **M**inimum Years between Height at Year first seed-bearing large seedcrops maturity (m) cultivated Location **Species** age (yrs) Time F. grandifolia 21 - 371800 40 2-3 Wisconsin 4-5 F. sylvatica 20-30 Long ago 40-80* 5-8 Mtn areas 9-12 Great Britain 3-10 15-20

Source: Rudolf and Leak (1974).

^{* 40} to 50 years for open-grown trees and 60 to 80 years for trees in stands.

| | | | | | | Cleaned see | eds/weight | | |
|--|----------------|----------------|---------|-----------|-------------|------------------|------------|-------|----------|
| | Fruit v | vt/vol | Seed wt | fruit vol | Ran | ge | Aver | age | |
| Species | kg/hl | lb/bu | kg/hl | lb/bu | /kg | /lb | /kg | /lb | Samples |
| F. grandifolia | | _ | 12 | 9 | 2,850–5,110 | 1,290–2,320 | 3,500 | 1,600 | 10 |
| F. sylvatica Fresh fruits Air-dried fruits | 50–53 39–45 | 39–41 30–35 | _ | _ | 4,000–6,200 | 1,800–2,800 — | 4,630 | 2,100 | 24+ — |

Bonnet-Masimbert 1982; Suszka 1974). Poulsen (1993) recommends that drying should be done at temperatures below 20 °C. This behavior would seem to put beeches into the orthodox class of storage behavior, although there is evidence that beeches fit somewhere between the orthodox and recalcitrant classes (Gosling 1991) or in the sub-orthodox class (Bonner 1990). The high lipid content of 40.7% reported for kernels of European beech (Prasad and Gulz 1989) would seem to support the sub-orthodox classification. The seeds are basically orthodox, however, and 5 years of storage is long enough for operational storage. There are no comparable data for American beech, but there are no reasons to suspect that this species cannot be treated in the same way. Beech seeds require cold stratification (prechilling) for prompt germination, and current practices with European beech have combined stratification and storage into a coordinated procedure. The first step is to determine how much stratification is needed to overcome dormancy (Suszka and Zieta 1977). Samples of fresh seeds are brought to maximum moisture content or mixed with moist sand and stored at 3 °C until about 10% of the seeds have started germination (radicles are visible). This period is assumed to be the amount of time required to overcome dormancy in that particular lot. The remainder of the seeds are

adjusted to a moisture content of 28 to 30% and prechilled in plastic containers (without media) at 4 °C for this amount of time, plus 2 more weeks. At this level of moisture, dormancy is overcome, but germination does not begin (Muller and Bonnet-Masimbert 1983). The seeds are then brought to room temperature, or no higher than 20 °C (Poulsen 1993), without heating, dried to a moisture content of 8%, and stored in sealed containers at –5 °C (Muller and Bonnet-Masimbert 1989). The effect of stratification is retained, and germination is prompt when the seeds are sown. Moisture level is the key to successful stratification. Treatment without media can lead to excessive seed moisture; it should not exceed 30% (Muller and Bonnet-Masimbert 1983).

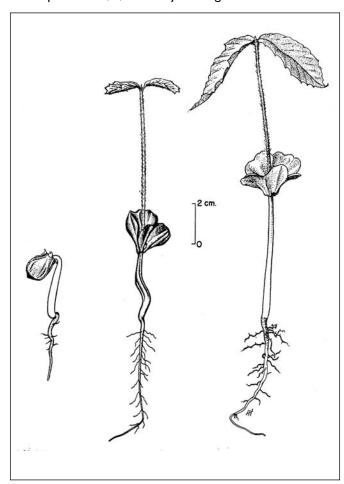
Long-term storage of beech seeds for germplasm conservation may be possible with cryopreservation techniques. Intact seeds may not survive the temperatures of liquid nitrogen (–196 °C) (Ahuja 1986), but excised embryos have survived the same conditions for at least 24 hours (Jorgensen 1990).

Germination testing. The prescribed testing method for European beech is to germinate stratified seeds on the top of moist blotters at 3 to 5 °C. Test duration varies according to degree of dormancy (see above) but may run up to 24 weeks, which includes 140 days of stratification at

the same 3 to 5 °C (Suszka 1975). Some laboratories also test stratified beech seeds with the common alternating regime of 30 °C (day) and 20 °C (night) with acceptable results (table 5). Because of the lengthy tests, viability estimation by tetrazolium staining is recommended as an alternate method (ISTA 1993). Both tetrazolium and indigo carmine staining (Suszka 1991) are commonly used in Europe. North American testing rules (AOSA 1993) do not include either of these beech species, but the same methods should work for both. Germination is epigeal (figure 4).

Nursery practice. Beech seeds can be sown in the fall as soon after collection as possible, or stratified seeds can be sown in the spring. In the stratification/storage procedure described earlier for European beech, seeds can be removed from storage and planted at any time in the spring without additional treatment. This procedure eliminates the uncertainty over when to start stratification in time for springsowing and is favored by nurserymen in Europe (Gosling 1991). Sowing density should be 700 viable seeds/m² (65/ft²) for European beech, which, on the average, should produce about 325 seedlings/m² (30/ft²) (Aldhous 1972). Seeds should be covered with 12 mm ($\frac{1}{2}$ in) of soil. Fallsown beds should be mulched until midsummer and given special protection against rodents (Rudolf and Leak 1974). Some seedbeds may require half-shade until past mid-summer. Vegetative propagation by cuttings is very difficult, but some successes have been reported for stem cuttings taken in late summer. Grafting is more common for ornamental selections (Dirr and Heuser 1987).

Figure 4—Fagus grandifolia, American beech: seedling development at 2, 5, and 7 days after germination.



| | | Te | st condition | s | _Germinat | ion rate | |
|----------------|-----------------|-------------|--------------|--------|-----------|----------|-------------|
| | Cold strati- | | Tem | p (°C) | Amount | Period | Germination |
| Species | fication (days) | Medium | Day | Night | (%) | (days) | (%) |
| F. grandifolia | 90 | Sand | 30 | 20 | 84–47 | 85 | _ |
| F. sylvatica | 42 | Sand, paper | 30 | 20 | _ | _ | 81 |
| F. sylvatica | | | | | | | |
| Fresh seeds | 140 | Sand + peat | 1 | I | 56-120 | 100 | |
| Stored seeds | 150 | Sand + peat | 5 | 5 | 60-110 | 100 | _ |

References

- Ahuja MR. 1986. Short note: storage of forest tree germplasm in liquid nitrogen (-196 °C). Silvae Genetica 35: 249-251.
- Aldhous JR. 1972. Nursery practice. Bull. 43. London: Forestry Commission. 184 p.
- AOSA [Association of Official Seed Analysts]. 1993. Rules for testing seeds. Journal of Seed Technology 16(3): 1-113
- Bonner FT. 1990. Storage of seeds: potential and limitations for germplasm conservation. Forest Ecology and Management 35: 35–43.

 Brown CL, Kirkman LK. 1990. Trees of Georgia and adjacent states.
- Portland, OR: Timber Press. 292 p. Dirr MA, Heuser CW Jr. 1987. The reference manual of woody plant propagation: from seed to tissue culture. Athens, GA: Varsity Press. 239 p.
- Dubbel V. 1989. Die Bedeutung des Bodenkontaktes für die Qualität des Buchensaatgutes. Forst und Holz 44(19): 512-516 [Seed Abstracts 15(4):
- Fuhrer E Jr, Pall M. 1984. Aspekte der Auswahl von Buchensaatgutbeständen: Möglichkeiten der Erhöhung des Samenertrages durch Düngung. Zentralblatt für das Gesamte Forstwesen 101:33–48 [Seed Abstracts 7: 1923; 1984].
- Gosling PG. 1991. Beechnut storage: a review and practical interpretation of the scientific literature. Forestry 64: 51-59.
- Gottfriedsen D. 1991. Bucheckernernte mit SilvaSat. Forst und Holz 46(9): 256-257 [Seed Abstracts 17(3): 942; 1994].
- Grisez TJ. 1975. Flowering and seed production in seven hardwood species. Res. Pap. NE-315. Upper Darby, PA: USDA Forest Service, Northeastern Forest Experiment Station. 8 p.
- Gruber RE, Leak WB. 1992. Seed fall in an old-growth northern hardwood forest. Res. Pap. NE-663. Upper Darby, PA: USDA Forest Service, Northeastern Forest Experiment Station. II p.
- Gysel LW. 1971. A 10-year analysis of beechnut production and use in Michigan. Journal of Wildlife Management 35: 516-519.
- Harmer R. 1994. Natural regeneration of broadleaved trees in Britain: 2. Seed production and predation. Forestry 67: 275–286.
- ISTA [International Seed Testing Association]. 1993. International rules for
- seed testing. Rules 1993. Seed Science & Technology 21 (Suppl.): 1–259. Johnson WC, Adkisson CS. 1985. Dispersal of beech nuts by blue jays in fragmented landscapes. American Midland Naturalist 113(2): 319-324.
- Jorgensen J. 1990. Conservation of valuable gene resources by cryopreservation in some forest tree species. Journal of Plant Physiology 136: 373-376.
- Leak WB, Gruber RE. 1993. Six-year beechnut production in New Hampshire. Res. Pap. NE-677. Upper Darby, PA: USDA Forest Service, Northeastern Forest Experiment Station. 6 p.

- Little EL, Jr. 1965. Mexican beech, a variety of Fagus grandifolia. Castanea 30: 167-170.
- Little EL, Jr. 1979. Checklist of United States trees (native and naturalized). Agric. Handbk. 541. Washington, DC: USDA Forest Service. 375 p.
- Matthews JD. 1955. The influence of weather on the frequency of beech mast years in England. Forestry 28: 107-116.
- Muller C, Bonnet-Masimbert M. 1982. Long term storage of beechnuts: results of large scale trials. In: Wang BSP, Pitel JA, eds. Proceedings, International Symposium on Forest Seed Storage; 1980 September 23–27; Chalk Řiver, ON. Ottawa: Environment Čanada, Canadian Forestry Service,: 178-183.
- Muller C, Bonnet-Masimbert M. 1983. Amélioration de la germination des faines (Fagus sylvatica) par prétraitement en présence de polyéthylène glycol. Annales des Sciences Forestieres 40: 157-164.
- Muller C, Bonnet-Masimbert M. 1989. Breaking dormancy before storage: an improvement to processing of beechnuts (Fagus sylvatica L.). Seed Science & Technology 17: 15–26. Nilsson SG, Wastljung U. 1987. Seed predation and cross-pollination in
- mast-seeding beech (Fagus sylvatica) patches. Ecology 68: 260–265.
- Poulsen KM. 1993. Predicting the storage life of beech nuts. Seed Science and Technology 21: 327–337. Prasad RBN, Gulz PG. 1989. Composition of lipids of beech (Fagus sylvati-
- ca L.) seed oil. Zeitschrift für Naturforschung [Section C, Biosciences] 44: 735-738.
- Rehder A. 1940. Manual of cultivated trees and shrubs hardy in North
- America. 2nd ed. New York: Macmillan. 996 p. Rudolf PO, Leak WB. 1974. Fagus L., beech. In: Schopmeyer CS, tech. coord. Seeds of woody plants in the United States. Agric. Handbk. 450. Washington, DC: USDA Forest Service: 401–405.
- Sain RE, Blum KE, 1981. Seedling production in the high-elevation beech (Fagus grandifolia Ehrh.) forests of the Great Smoky Mountains National Park. Castanea 46: 217–224.
- Stalter R. 1982. Production of viable seed by the American beech (Fagus grandifolia). Bulletin of the Torrey Botanical Club 109: 542-544.
- Suszka B. 1974. Storage of beech (Fagus sylvatica L.) seeds for up to 5 winters. Arboretum Kornickie 19: 105-128.
- Suszka B. 1975. Cold storage of already after-ripened beech (Fagus sylvatica L.). Arboretum Kornickie 20: 299-315.
- Suszka B. 1991. The indigo carmine test. In: Gordon AG, Gosling P, Wang BSP, eds. Tree and shrub seed handbook. Zurich: ISTA: 10,1-10,9.
- Suszka B, Zieta L. 1977. A new presowing treatment for cold-stored beech (Fagus silvatica L.) seed. Arboretum Kornickie 22: 237–255.
- Tubbs CH, Houston DR. 1990. Fagus grandifolia Ehrh., American beech. In: Burns RM, Honkala BH, tech. coords. Silvics of North America. Volume 2, Hardwoods. Agric. Handbk. 654. Washington, DC: USDA Forest Service: 325-332.

Rosaceae—Rose family

Fallugia paradoxa (D. Don) Endl. ex Torr.

Apache-plume

Susan E. Meyer

Dr. Meyer is a research ecologist at the USDA Forest Service's Rocky Mountain Research Station, Shrub Sciences Laboratory, Provo, Utah

Growth habit, occurrence, and use. The genus Fallugia contains a single species — Apache-plume, F. paradoxa (D. Don) Endl. ex Torr.—found throughout the southwestern United States and northern Mexico. It occurs mostly on coarse soils on benches and especially along washes and canyons in both warm and cool desert shrub communities and up into the pinyon-juniper vegetation type. It is a sprawling, much-branched shrub from 1 to 2.5 m in height that can root-sprout to produce extensive patches (Shaw and Monsen 1983). It has white to straw-colored, flaking or scaly bark and fascicles of small wedge-shaped leaves that are deeply divided into 3 to 7 lobes and are rusty-tomentose on the undersides. Apache-plume is reported to be evergreen in the warmer portions of its range (Shaw and Monsen 1983). It can be an important browse plant for both domestic and wild ungulates on some ranges and is also valuable for erosion control (Deitschman and others 1974). It is somewhat fire-tolerant, with the ability to resprout after burning (Shaw and Monsen 1983). Because of its handsome habit and showy flowers and fruits, it is used extensively for landscape plantings in the Southwest. It is hardy in areas far north of its natural range (Deitschman and others 1974; Shaw and Monsen 1983) and has potential for use in revegetation or as an ornamental over a wide geographic area.

Flowering and fruiting. Apache-plume has large, white, 5-petaled, roselike flowers borne singly or in small groups on elongate peduncles. In spite of the typical rose appearance, most plants of Apache-plume have been found to be functionally dioecious or sometimes monoecious (Blauer and others 1975). Each flower has a set of both stamens and pistils, but one or the other fails to develop completely, resulting in functionally unisexual flowers. The male flowers have numerous stamens, whereas the female flowers have 20 to 30 separate pistils borne on a hypanthium. These develop into hairy achenes with long, plumose styles. The clusters of styles are shining-pink and very showy in fruit, giving the plant its name.

Apache-plume flowers mostly in late spring to early summer, and flowers are usually not damaged by late frosts (Shaw and Monsen 1983). Summer rains may extend the season of flowering. The flowers are insect-pollinated and attract a wide variety of colorful insects (Blauer and others 1975). The single-seeded achenes (figures 1–3) ripen in midsummer and are detached and dispersed by wind. Good seedcrops are generally produced every 2 to 3 years (Deitschman and others 1974).

Seed collection, cleaning, and storage. The window of opportunity for harvest of Apache-plume is generally quite short because ripe fruits do not persist on the plants. When the achenes turn from greenish to reddish and the pink color of the styles starts to fade, the fruits may be collected by stripping or beating them into a hopper or other container or with a vacuum-harvester. Achenes comprise only 15 to 20% of collected material by weight. Unless the plumes are removed by chopping or rubbing or with a barley de-bearder or similar device, the collected material remains in a thick, entangled mass that cannot be handled or seeded. Once the styles are broken up, the material can be cleaned in a conventional fanning mill.

The seeds are held tightly within the achene and cannot be threshed out, so the achene is considered to be the seed

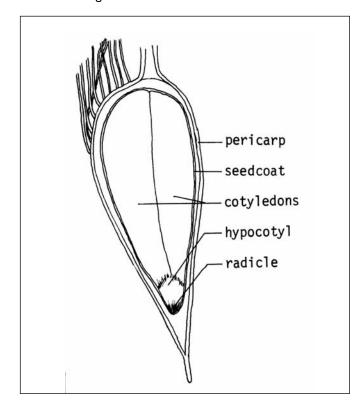
Figure I—Fallugia paradoxa, Apache-plume: achene with style (tip broken).



Figure 2—Fallugia paradoxa, Apache-plume: achene with style removed.



Figure 3—Fallugia paradoxa, Apache-plume: section through an achene.



unit. Reported weights are 925 to 1,280 achenes/g (420,000 to 580,000/lb) (Deitschman and others 1974; Belcher 1985; Link 1993). Fill is sometimes quite low—for example, Link (1993) reported 30 to 40%—and unfilled fruits cannot be detected or removed in cleaning; it is therefore a good practice to check fill in the field before harvest. Seeds of Apache-plume apparently are orthodox in storage behavior, but they have a more limited shelf life in warehouse storage than those of related genera. Serious loss of viability commences after as little as 3 years, even if seeds are held at optimum moisture content (7 to 12%) (Belcher 1985; Deitschman and others 1974; Link 1993).

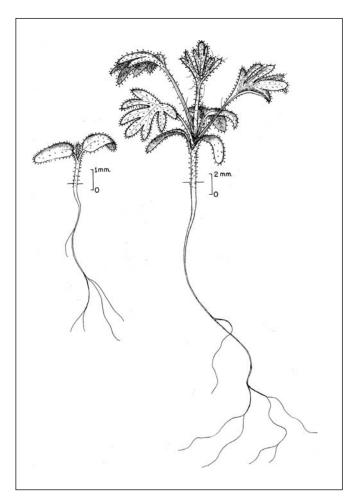
Germination and seed testing. Most workers report that seeds of Apache-plume germinate readily without pretreatment, at least when freshly harvested (Belcher 1985; Deitschman and others 1974; Link 1993; Veit and Van Auken 1993). Veit and Van Auken (1993) reported better germination for a seedlot from west Texas at lower light levels and with the styles removed, the latter possibly because of better seed-substrate contact. They also found that germination was better at higher incubation temperatures (85% at 20 to 25 °C vs. 51% at 5 to 10 °C after 60 days), in contrast to the results of Deitschman and others (1974), who reported that seeds of 2 lots from central Utah germinated to 60 and 73% (that is, to maximum viability) during 60 days at 0 to 3 °C. These differences may represent ecotypic differentiation between northern populations that emerge in response to winter precipitation and southern populations that emerge in response to summer rains. Chilling-responsive secondary dormancy that is induced during dry storage (Link 1993) may also represent an adaptive response, in that seeds that do not germinate in response to summer rains may develop a short chilling requirement that prevents them from germinating too late in the fall.

Belcher (1985) recommends 14 days of testing at 20 or 22 °C for evaluating the viability of Apache-plume seeds and states that 30 days of chilling at 3 to 5 °C may be helpful for some lots. Viability may also be evaluated using tetrazolium (TZ) staining. Achenes are soaked overnight in water, clipped at the cotyledon end, immersed for several hours in 1% TZ solution, and bisected longitudinally for evaluation (Belcher 1985).

Field seeding and nursery practice. Although Apache-plume has been successfully established via directseeding in the fall or spring in the northern part of its range and during summer rains in the southern part (Deitschman and others 1974), it is somewhat difficult to establish this way. Despite of their small size, the seeds must be covered in order for seedlings to establish, but planting them too deep can also prevent establishment. Veit and van Auken (1993) reported maximum emergence from seeds planted 1 to 2 mm $(^{3}/_{64}$ to $^{5}/_{64}$ in) deep in greenhouse trials, whereas planting depths of 3 to 6 mm ($\frac{1}{8}$ to $\frac{1}{4}$ in) have been recommended for seeding into nursery beds (Deitshman and others 1974). The seedlings are quite drought hardy but do not survive in competition with an understory of annual grass weeds or perennial grasses. Young seedlings are depicted in figure 4.

Apache-plume plants can be readily produced from seeds in either bareroot or container systems. They grow rapidly with irrigation, often flowering their first growing

Figure 4—Fallugia paradoxa, Apache-plume: seedling with primary leaves only (**left**); seedling with primary and secondary leaves (**right**).



season. For bareroot production, seeding into a firm seedbed prior to the season of most dependable moisture is recommended. When grown in the North, the seedlings are deciduous and can be safely lifted and transplanted once they lose their leaves. The stems are brittle and the roots often poorly developed, necessitating careful handling. For container production, direct-sowing without pretreatment is the usual practice, though some workers prefer to chill or cold-stratify the seeds for 30 days, either before or after planting, to ensure rapid and complete germination (Link 1993). A well-drained growing medium is required. Container-grown plants tend to be evergreen and must be hardened off carefully to minimize transplant losses.

References

- Blauer AC, Plummer AP, McArthur ED, Stevens R, Giunta BC. 1975. Characteristics and hybridization of important Intermountain shrubs: I. Rosaceae. Res. Pap. INT-169. Ogden, UT: USDA Forest Service, Intermountain Forest and Range Experiment Station. 35 p.
- Deitschman GH, Jorgensen KR, Plummer AP. 1974. Fallugia paradoxa (Don) Endl., Apache-plume. In: Schopmeyer CS, tech. coord. Seeds of woody plants in the United States. Agric. Handbk. 450. Washington, DC: USDA Forest Service: 406–408.
- Belcher E, ed. 1985. Handbook on seeds of browse-shrubs and forbs. Tech. Publ. R8-TP8. Atlanta: USDA Forest Service, Southern Region. 246 p.
- Link E, ed. 1993. Native plant propagation techniques for national parks: interim guide. East Lansing, MI: USDA Soil Conservation Service, Rose Lake Plant Materials Center: 240 p.
- Shaw NL, Monsen SB. 1983. Phenology and growth habits of nine antelope bitterbrush, desert bitterbrush, stansbury cliffrose, and apache-plume accessions. In: Tiedemann AR, Johnson KL, comp. Proceedings, Research and Management of Bitterbrush and Cliffrose in Western North America; 1982 April 13–15; Salt Lake City, UT. Gen. Tech. Rep. INT-152. Ogden UT: USDA Forest Service, Intermountain Forest and Range Experiment Station: 55–69.
- Veit V, Van Auken OW. 1993. Factors influencing the germination of seeds of Fallugia paradoxa (Rosaceae). Texas Journal of Science 45: 326–333.

Rutaceae—Rue family

Flindersia brayleyana F. Muell.

Queensland-maple

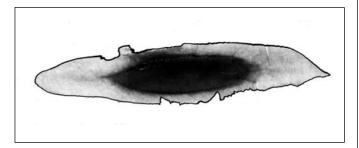
Herbert L. Wick and John A. Parrotta

Dr. Wick retired from the USDA Forest Service's Pacific Southwest Forest and Range Experiment Station; Dr. Parrotta is a research leader at the USDA Forest Service's Research and Development National Office, Arlington, Virginia

Synonym. Flindersia chatawaiana F.M. Bailey. Growth habit, occurrence, and use. Queenslandmaple (Flindersia brayleyana F. Muell.)—also known as Brayley flindersia, maple-silkwood, red-beech, and silkwood—is a native of Queensland, Australia, that was introduced to Hawaii in 1935 (Francis 1951; Wick 1974). It is a broadleaf, tropical hardwood tree that attains a height of 20 to 30 m at maturity. Queensland-maple ranks with mahogany, walnut, cedar, and blackwood as one of the best cabinet timbers of the world and is one of the most valuable species on the Australian market. The sapwood is pink and the heartwood a lustrous pale brown, often with interlocked and wavy grain (Little and Skolmen 1989). The heartwood is also used for veneer, plywood, and laminated panels and doors (Boas 1947). It is a medium-dense wood with an average specific gravity of 450 to 540 kg/m³. Plantings in Hawaii have not, as yet, been commercially harvested.

Flowering and fruiting. Queensland-maple has small (3 mm long), white, fragrant, 5-petaled bisexual flowers that generally form large panicles from August to September. The fruit is a cylindrical, hard-shelled, warty, 5-valved dehiscent capsule, about 6 cm long and 2.5 cm in diameter (Little and Skolmen 1989). In Hawaii, it generally ripens from June to July and releases its several flat, winged seeds (measuring 5 by 1 cm) from July through September (figures 1 and 2) (Little and Skolmen 1989; Neal 1965; Wick

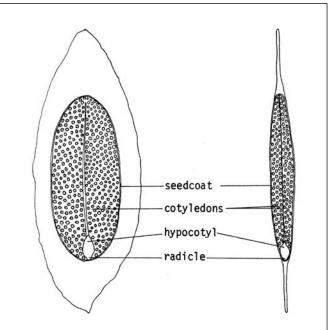
Figure I—Flindersia brayleyana, Queensland-maple: seed.



1974). A tree usually starts bearing seeds at 8 years of age and produces an abundant crop annually (Wick 1974).

Collection, extraction, and storage. When the capsules turn from green to brown, they are ripe and should be picked. In Hawaii, the capsules are picked from felled or standing trees. The fruits are spread on trays for air-drying or are oven-dried. As the capsules dry, they open, releasing the seeds. In Hawaii, there are between 9,800 and 11,700 seeds/kg (4,400 to 5,300 seeds/lb), or an average of about 10,500 seeds/kg (4,800 seeds/lb) (Wick 1974). In Queensland, Swain (1928) reported a range of 6,600 to 11,000 seeds/kg (3,000 to 5,000 seeds/lb). In Hawaii, the seeds are stored in airtight containers at 2 °C. The seeds do not store well and lose their viability within a year. Because seeds are easily damaged, they must be handled gently. The seeds are also very sensitive to chemicals used in storage or fumigation (Wick 1974).

Figure 2—Flindersia brayleyana, Queensland-maple: longitudinal section through two planes of a seed.



Germination. In Hawaii, good germination was obtained without any pregermination treatment (Wick 1974). In a test in Queensland, germination rates were 70% in 7 days and 90% in 20 days (Swain 1928).

Nursery and field practice. In Hawaii, Queenslandmaple seeds are sown as soon as they are collected, at a rate of 150 to $200/\text{m}^2$ (14 to $18/\text{ft}^2$) and at a sowing depth of 0.6 to 1.2 cm ($^{1}/_{4}$ to $^{1}/_{2}$ in). Young seedlings should be provided overhead shade for about the first 2 months. Seedlings may be outplanted as 1+0 seedlings (Wick 1974).

References

- Boas JH. 1947. The commercial timbers of Australia, their properties and use. Melbourne, Australia: Council of Scientific and Industrial Research. 344 p.
- Francis WD. 1951. Australian rain-forest trees. Melbourne, Australia: Commonwealth of Australia Forestry and Timber Bureau. 469 p.
- Little EL Jr, Skolmen RG. 1989. Common forest trees of Hawaii. Agric. Handbk. 679. Washington, DC: USDA Forest Service. 321 p.
- Neil MC. 1965. In gardens in Hawaii. Spec. Pub. 50. Honolulu: Bishop
- Museum Press, 924 p. Swain EHF. 1928. The timbers and forest products of Queensland. Brisbane, Australia: Queensland Forest Service. 500 p.
- Wick HL. 1974. Flindersia, Queensland-maple In: Schopmeyer CS, tech. coord. Seeds of woody plants in the United States. Agric. Handbk. 450. Washington, DC: USDA Forest Service: 409-410.

Rhamnaceae—Buckthorn family

Frangula P. Mill.

buckthorn

Andrew Youngblood

Dr. Youngblood is a research forester at the USDA Forest Service's Pacific Northwest Research Station La Grande, Oregon

Growth habit, occurrence, and use. The buckthorn genus—Frangula—and the closely related genus Rhamnus have until recently been treated as a single genus (Rhamnus) consisting of more than 125 species of evergreen or deciduous shrubs and trees with alternate branches and simple leaves with prominent pinnate veins (Hickman 1993). Kartesz and Gandhi (1994), however, used floral morphology and leaf venation, as well as anatomical features of xylem vessels, to support segregation of Frangula. Under their treatment, Frangula species lack winter bud scales, the pinnate leaf nerves are almost straight rather than arcuate, and thorns are absent. Both Rhamnus and Frangula are native to the temperate region of North America, Europe, and Asia and also occur in the Neotropics and southern Africa as shrubs and trees up to 1.5 m dbh and over 60 m tall (Johnston and Johnston 1978; Krüssmann 1985). The common name, buckthorn, is probably misapplied and is based on European species of Rhamnus that are thorny (Mozingo 1987; USDA 1937). At least 16 species and subspecies are distributed within the United States (table 1) (USDA NRCS 2001).

Glossy buckthorn, which is native to Europe, North Africa, and western Europe, also is naturalized in northeastern and central United States and southern Canada, where it grows to a height of 6 m and is often used for hedges. The fruits are eaten by American robins (*Turdus migratorius*), Bohemian waxwings (*Bombycilla garrulus*), cedar waxwings (*B. cedrorum*), rose-breasted grosbeaks (*Phencticus ludovicianus*), and starlings (*Sturnus vulgaris*). Dispersal of seeds by birds and subsequent germination and establishment represents a rapidly increasing problem; for example, this non-native invasive shrub has replaced natural open and semi-open wetland communities in southern Ontario (Catling and Porebski 1994).

Beechleaf buckthorn is a low-growing shrub with dark green leaves found in rock crevices, hanging gardens, and desert shrub communities in the Southwest (Welsh and others 1990).

Within North America, the largest assemblage of Frangula species in the genus is in the West, especially California and northern Mexico. Six subspecies of California buckthorn are recognized (Kartesz and Gandhi 1994), yet the extent to which published seed handling characteristics apply equally within this complex is unknown. California buckthorn is an evergreen shrub that reaches maximum heights of 2 to 6 m. The fruits were gathered historically by Native Americans for culinary as well as medicinal purposes and are a preferred food of birds and bears (Conrad 1987). California buckthorn var. californica, which was introduced on Mauna Kea on the island of Hawaii in 1940 to provide food for introduced game birds, is now well established and shows signs of becoming an invasive pest (Conrad 1996). Regeneration of California buckthorn is primarily by stump-sprouting after fire (Keeley 1981; Martin 1982; Conrad 1987).

Carolina buckthorn, native to eastern North American, is a deciduous shrub or small tree with maximum height of about 10 m. It often occurs over basic rock in moist deciduous woods (Radford and others 1968).

Cascara, or Pursh buckthorn, native to the coniferous forest zone in northwestern United States and British Columbia, is a deciduous tall shrub or tree that grows to a height of 12 m. The bark of cascara is harvested for its cathartic properties. According to Heiser (1993), cascara is northern North America's principal wild plant in terms of the number of drug products and the cascara derivative is considered the world's most widely used cathartic. The Spanish common name cascara sagrada means "holy bark" and may be derived from its use by Franciscan missionaries in California (Arno and Hammerly 1977). The low-growing and spreading variety arbuscula occurs on serpentine slopes in the Wenatchee Mountains of Washington and may tolerate open and dry sites (Kruckeberg 1982). Cascara regenerates primarily by stump-sprouting after fire (Leege 1979). It is an alternate host for crown rust—Puccinia coronata Corda which causes yellow leaf spot in the aecial stage; economic

| Table I—Frangula, buckthorn: nomencla | ature and occurrence | |
|--|---|--|
| Scientific name & synonym(s) | Common name(s) | Occurrence |
| F. alnus P. Mill. Rhamnus frangula L. R. frangula L. var. angustifolia Loud. | glossy buckthorn | Europe, W Asia, & N Africa: naturalized in Nova Scotia, S Quebec & S Ontario to Minnesota, S to Illinois, Ohio, Tennessee, West Virginia, W to Colorado, & Wyoming |
| F. betulifolia (Greene) V. Grub. ssp. betulifolia R. betulifolia Greene | beechleaf buckthorn, birchleaf buckthorn | Nevada, Utah, Arizona, New Mexico, Texas, & Mexico |
| F. betulifolia (Greene) V. Grub. ssp. obovata (Kearney & Peebles) Kartesz & Gandhi | obovate buckthorn | Nevada, Arizona, & New Mexico |
| F. californica (Eschsch.) Gray ssp. californica R. californica Eschsch. | California buckthorn | California; naturalized on the Island of Hawaii |
| F. californica (Eschsch.) Gray ssp. crassifolia (Jepson) Kartesz & Gandhi | California buckthorn | California |
| F. californica (Eschsch.) Gray ssp. cuspidata (Greene) Kartesz & Gandhi R. californica Eschsch. ssp. cuspidata (Greene) C.B. Wolf R. tomentella Benth. ssp. cuspidata (Greene) J.O. Sawyer | California buckthorn | California |
| F. californica (Eschsch.) Gray ssp. occidentalis (T.J. Howell) Kartesz & Gandhi R. californica (Eschsch.) ssp. occidentalis (T.J. Howell) C.B. Wolf R. californica (Eschsch.) ssp. occidentalis (T.J. Howell) Jepson | California buckthorn | Serpentine soils of SW Oregon & N California |
| F. californica (Eschsch.) Gray ssp. tomentella (Benth.) Kartesz & Gandhi R. californica Eschsch. ssp. tomentella (Benth.) C.B. Wolf R. tomentella Benth. | California buckthorn | California |
| F. californica (Eschsch.) Gray ssp. ursina (Benth.) Kartesz & Gandhi R. californica Eschsch. ssp. ursina (Greene) C.B. Wolf R. tomentella Benth. ssp. ursina (Greene) J.O. Sawyer | California buckthorn | California, Nevada, Arizona, & New Mexico |

damage by crown rust is confined to heavy damage in fields of oats grown in close proximity to plant communities containing cascara (Ziller 1974).

Red buckthorn is a low-growing deciduous shrub with reddish branchlets found on dry open slopes in chaparral and montane zones of California and Nevada.

The earliest know cultivation of species native to North America includes 1727 for Carolina buckthorn and the mid-1800s for California buckthorn and cascara (Krüssmann 1985).

Flowering and fruiting. The inconspicuous perfect flowers are either borne in small umbels or fascicles or are solitary. The flowers are bisexual and mostly 5-merous. White to greenish white petals (brown in beechleaf buckthorn) are equal to the sepals in number and alternating, or

lacking. There are 5 stamens. The ovary has 2 or 3 cells. When Orme and Leege (1980) followed phenological changes in cascara in northern Idaho for 3 years, they found that flowering occurred in late May to mid-June and that fruits began developing 1 week later.

Fruits are drupaceous, the berrylike pulpy mesocarp embedding 2 or 3 smooth-sided stones (Johnston and Johnston 1978; Kartesz and Gandhi 1994) (figure 1). Fruits, which are generally black or reddish black, average 5 mm in diameter for Carolina buckthorn, 10 mm for cascara, 12 mm for red buckthorn, and up to 15 mm for California buckthorn. Dispersal is mostly by birds. Cascara begins to produce fruit when it is 5 to 7 years old (Hubbard 1974); comparable information for other species is lacking. Good seedcrops for all species are likely to occur in most years.


| Scientific name(s) | Common name(s) | Occurrence |
|--|--|---|
| F. caroliniana (Walt.) Gray R. caroliniana Walt. R. caroliniana Walt. var. mollis Fern. | Carolina buckthorn, yellow buckthorn, yellowwood | New Jersey S to Florida, W to Missouri, Kentucky, Arkansas, & Texas |
| F. purshiana (DC.) Cooper R. purshiana DC. | cascara, cascara sagrada, Pursh buckthorn, chittam, coffeetree | British Columbia, Washington, Oregon, N California, also N Idaho & W Montana |
| F. rubra (Greene) V. Grub. ssp. modocensis (C.B. Wolf) Kartesz & Gandhi R. rubra Greene ssp. modocensis C.B. Wolf | Modoc buckthorn | California |
| F. rubra (Greene) V. Grub. ssp. nevadensis (A. Nels.) Kartesz & Gandhi R. rubra Greene ssp. nevadensis (A. Nels) C.B. Wolf | Nevada buckthorn | Nevada |
| F. rubra (Greene) V. Grub. ssp. obtusissima (Greene) Kartesz & Gandhi R. rubra Greene ssp. obtusissima (Greene) C.B. Wolf | obtuse buckthorn | California & Nevada |
| F. rubra (Greene) V. Grub. ssp. rubra R. rubra Greene | red buckthorn, Sierra buckthorn, coffeeberry | California & Nevada |
| F. rubra (Greene) V. Grub. ssp. yosemitana (C.B. Wolf) Kartesz & Gandhi R. rubra Greene ssp. yosemitana C.B. Wolf | Yosemite buckthorn | California |

Figure I—Frangula purshiana, cascara: fruit



Collection, extraction, and storage. Fruits can be collected from the shrubs and trees when ripe; collecting fruits about 2 weeks before they are fully ripe may limit losses to birds (Hubbard 1974). Fruits can be run through a macerator with water soon after collecting and full seeds can be cleaned of other material by repeated decantation (Radwan 1976). Seeds typically are small, rounded, with one slightly flattened side, and a terminal knob (figure 2). Seeds may contain relatively little endosperm (figure 3). Data on yield of seeds are scant and based on limited samples: yields are about 11 seeds/g (312/oz) for California buckthorn and 6 seeds/g (170/oz) for cascara (Piper 1986).

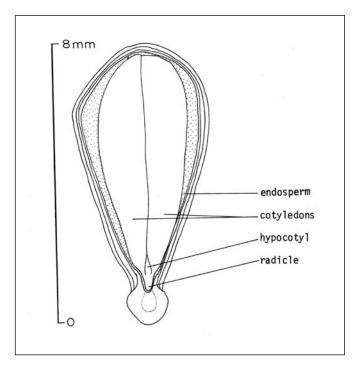
Figure 2—*Frangula*, buckthorn: seeds of *F. alnus*, glossy buckthorn (**top**); *F. californica*, California buckthorn (**left**); and *F. purshiana*, cascara (**right**).



Seed storage guidelines have not been developed for *Frangula* species, but it appears that seeds can be stored adequately for several years if they are kept in sealed containers at low temperatures (Hubbard 1974). Seeds of California buckthorn are relatively short lived (< 9 months) if allowed to dry to room conditions (Keeley 1987).

Pregermination treatment. Fresh seeds of California buckthorn apparently have no innate germination require-

Figure 3—*Frangula californica*, California buckthorn: longitudinal section through a seed.



ments (Hubbard 1974; Keeley 1981, 1987). During laboratory tests involving 1 month of stratification at 5 °C, however, more than 75% of the total germination occurred after 7 days of incubation at 23 °C in the dark. Germination increased to 90% when seeds were incubated with an initial heat treatment of 100 °C for 5 minutes and then placed on soil containing 0.5 g powdered charred wood (charate) of the chaparral shrub chamise—*Adenostoma fasciculatum* Hook. & Arn. This treatment is designed to simulate conditions after a chaparral fire (Keeley 1987). Seeds of cascara germinated best when stratified in the dark for 112 days at 5 °C, then incubated for 28 days at 30 °C for 10 hours under

cool-white fluorescent light followed by 14 hours of darkness at 20 °C (Radwan 1976). Dormant seeds responded favorable to applications of 500 ppm of potassium gibberellate (K-GA₃) when light was available during germination and may represent a practical alternative to artificial cold stratification for breaking dormancy (Radwan 1976). Clean seeds of glossy buckthorn have been treated with sulfuric acid (H₂SO₄) for 20 minutes to break dormancy; the acid treatment should be done carefully because soaking the seeds of other buckthorns was harmful (Hubbard 1974).

There are no officially prescribed germination tests procedures for buckthorns. Viability tests by tetrazolium staining have been suggested for European species (Enescu 1991). Seeds should be soaked in water for 24 hours, cracked open in a vise, then re-soaked overnight. Staining should take place in a 1% tetrazolium solution for 24 hours at 30 °C (Dirr 1990). To be considered viable, the embryos must be completely stained, with the exception of the extreme third of the distal ends of the radicle and cotyledons.

Nursery and field practice. Detailed nursery techniques have not been developed for most *Frangula* species. The available information suggests that for most of the species, the seeds should be sown in the spring at a depth of 10 to 40 mm (0.4 to 1.6 in) after they have been treated to break dormancy (Hubbard 1974). In contrast, cascara seeds may germinate faster and produce more vigorous plants when seeds are sown at a depth of 3 mm (0.1 in) (Radwan 1976). Germination is epigeal, with thick, straight cotyledons (Kartesz and Gandhi 1994). Cascara has also been propagated by cuttings, and glossy buckthorn by grafting (Hubbard 1974).

References

- Arno SF, Hammerly RP. 1977. Northwest trees. Seattle, WA: The Mountaineers. 222 p.
- Catling PM, Porebski ZS. 1994. The history of invasion and current status of glossy buckthorn, Rhamnus frangula, in southern Ontario. Canadian Field-Naturalist 108: 305–310.
- Conrad CE. 1987. Common shrubs of chaparral and associated ecosystems of southern California. Gen. Tech. Rep. PSW-99. Berkeley, CA: USDA, Forest Service, Pacific Southwest Forest and Range Experiment Station.
- Conrad CE. 1996. Personal communication. Honolulu: Institute of Pacific Islands Forestry.
- Dirr MA. 1990. Manual of woody landscape plants: their identification, ornamental characteristics, culture, propagation and use. Champaign, IL: Stipes Publishing Co. 1007 p.
- Enescu V. 1991. The tetrazolium test of viability. In: Gordon AG, Gosling P, Wang BSP, eds. Tree and shrub seed handbook. Zurich: International Seed Testing Association: 9.1–9.19.
- Heiser CB, Jr. 1993. Ethnobotany and economic botany. In: Flora of North America north of Mexico. Volume 1, Introduction. New York: Oxford University Press: 199–206.
- Hickman JC, ed. 1993. The Jepson manual: higher plants of California. Berkeley: University of California Press. 1400 p.
- Hubbard RL. 1974. Rhamnus, buckthorn. In: Schopmeyer CS, tech. coord. Seeds of woody plants in the United States. Agric. Handbk. 450. Washington, DC: USDA Forest Service: 704-708.
- Johnston MC, Johnston LA. 1978. Flora Neotropica. Monograph 20. New York: New York Botanical Garden. 96 p.
- Kartesz, JT, Gandhi, KN. 1994. Nomenclatural notes for the North American Flora. XIII. Phytologia 76: 441-457.
- Keeley JE. 1981. Reproductive cycles and fire regimes. In: Mooney HA, Bonnicksen TM, Christensen NL [and others], tech. coords.: Proceedings, Fire Regimes and Ecosystem Properties Conference; 1978 December II-I5; Honolulu, Hl. Gen. Tech. Rep. WO-26. Washington, DC: USDA Forest Service: 231-277.

- Keeley JE. 1987. Role of fire in seed germination of woody taxa in California chaparral. Ecology 68: 434-443.
- Kruckeberg AR. 1982. Gardening with native plants of the Pacific Northwest. Seattle: University of Washington Press. 252 p.
- Krüssmann G. 1985. Manual of cultivated broad-leaved trees and shrubs. Volume III. Portland, OR: Timber Press. 510 p.
- Leege TA. 1979. Effects of repeated prescribed burns on northern Idaho elk browse. Northwest Science 53: 107-113.
- Martin BD. 1982. Vegetation responses to prescribed burning in Cuyamaca Rancho State Park, California. In: Conrad CE, Oechel WC, tech. coords. Proceedings, Symposium on Dynamics and Management of Mediterranean-type Ecosystems; 1981 June 22–26; San Diego, CA. Gen. Tech. Rep. PSW-58. Berkeley, CA: USDA Forest Service, Pacific Southwest Forest and Range Experiment Station: 617.
- Mozingo H. 1987. Shrubs of the Great Basin: a natural history. Reno: University of Nevada Press. 342 p.
- Orme ML, Leege TA. 1980. Phenology of shrubs on a north Idaho elk range. Northwest Science 54: 187–198.
- Piper JK. 1986. Seasonality of fruit characters and seed removal by birds. Óikos 46: 303-310.
- Radford AE, Ahles HE, Bell CR. 1968. Manual of the vascular flora of the Carolinas. Chapel Hill: University of North Carolina Press. 1183 p.
- Radwan MA. 1976. Germination of cascara seed. Tree Planters' Notes 27: 20-23.
- USDA FS [USDA Forest Service]. 1937. Range plant handbook. Washington, D.C.
- USDA NRCS [USDA Natural Resources Conservation Service]. 2001. The PLANTS Database, Version 3.1 [available at http://plants.usda.gov]. Baton Rouge, LA: USDA NRCS, National Plant Data Center.
- Welsh SL, Atwood ND, Goodrich S, Higgins LC, eds. 1993.
- Provo, UT: Brigham Young University Press. 986 p.
 Ziller WG. 1974. The tree rusts of western Canada. Pub. 1329. Victoria, BC: Department of the Environment, Canadian Forestry Service. 272 p.

Theaceae—Tea family

Franklinia alatamaha Bartr. ex Marsh.

Franklin tree

Jason J. Griffin and Frank A. Blazich

Dr. Griffin is assistant professor at Kansas State University's Department of Horticulture, Forestry, and Recreation Resources, Manhattan, Kansas; Dr. Blazich is alumni distinguished graduate professor of plant propagation and tissue culture at the North Carolina State University's Department of Horticultural Science, Raleigh, North Carolina

Synonyms. *Gordonia alatamaha* (Bartr. ex Marsh.) Sarg.; *Gordonia pubescens* L'Hér.

Other common names. franklinia, lost camellia, lost gordonia.

Growth habit, occurrence, and uses. Franklin tree—Franklinia alatamaha Bartr. ex Marsh.—was discovered by Bartram in 1765 on 0.8 to 1.2 ha of sandhill bogs near the mouth of the Altamaha River in Georgia, but the species has not been found in a native setting since 1803. Currently, it exists only in cultivation in USDA Hardiness Zones 5–9 (Everett 1981; Jacobson 1996; Wildman 1996). Franklin tree is a deciduous small tree or large multi-stemmed shrub reaching a height of 9 m (LHBH 1976). Upright spreading branches with leaves clustered at the tips give the plant a tightly rounded exterior appearance and its open interior reveals striated bark that adds year-round interest (Elias 1989; Wildman 1996).

Valued for ornamental characteristics, Franklin tree produces large, showy white flowers appearing from July to the first frost of autumn (Elias 1989; Schneider 1988; Wildman 1996). Lustrous dark green leaves turn "a blazing red in fall" before abscising to reveal an attractive smooth gray bark that is broken by lighter colored fissures (Wildman 1996). These attributes clearly make the species a superb specimen tree or small flowering tree in a mixed planting.

Flowering and fruiting. Perfect flowers, 7 to 9 cm in diameter, appear in July and are borne solitary in the axils of the leaves. Each flower consists of a 1.3-cm-diameter center, filled with golden yellow stamens, surrounded by 5 white petals (1 remains cupped). Flowering persists until the first frost (Elias 1989). Seeds are produced in 1.3- to 2.0-cm-diameter, 5-valved, subglobose, dehiscing, woody capsules that split alternately from above and below (figure 1) (LHBH 1976). Capsules persist through the winter, providing an excellent feature for identification (Wildman 1996). Each cell of a capsule contains 6 to 8 wingless seeds, 12- to 14-mm-long, that are angled due to mutual pressure during

Figure I—Franklinia alatamaha, Franklin tree: capsules after seed release.



development (figures 2 and 3) (Sargent 1949; Small 1933).

Collection of fruits, seed extraction, cleaning, and storage. Capsules should be collected in October to November, before they split, and then allowed to dry and open indoors. Seeds can then be shaken from the capsules and sown immediately (Dirr and Heuser 1987). Currently, no information regarding long-term storage of seeds of Franklin tree has been published.

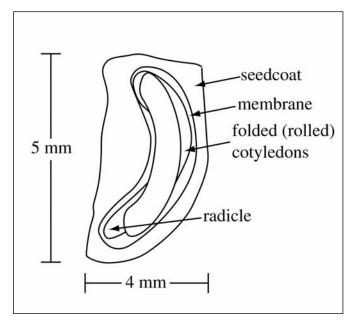
Pregermination treatments. Seeds that are collected when the capsules split and sown immediately will germinate without any pretreatment (Dirr and Heuser 1987). Best germination, however, occurs after stratification (moist-prechilling) for 1 to 2 months (Dirr and Heuser 1987; Farmer and Chase 1977). If seeds are stored and allowed to dry, stratification becomes necessary (Hartmann and others 1997).

Germination tests. Farmer and Chase (1977) studied the influence of stratification, temperature, and light on seed germination of Franklin tree. Seeds were stratified at 3 °C for 0, 4, 8, or 12 weeks followed by germination at 14-hour day/10-hour night thermoperiods of 16/7 °C, 24/16 °C, or 29/24 °C. At each thermoperiod, seeds were maintained in darkness or subjected daily, during the high temperature portion of the cycle, to a 14-hour photoperiod of 2.2 klux provided by incandescent and fluorescent light sources. Results indicated the seeds have an obligate light requirement.

Figure 2—Franklinia alatamaha, Franklin tree: seeds



Figure 3—Franklinia alatamaha, Franklin tree: longitudinal section of a seed.



Regardless of temperature, germination in the dark was negligible for nonstratified seeds. However, in the presence of light, cumulative germination at 16/7 °C, 24/16 °C, or 29/24 °C was 2, 75, and 61%, respectively. Stratification enhanced germination by accelerating the rate of germination and reducing sensitivity of the seeds to light. After 4 weeks of stratification, total germination in the presence of light at 16/7 °C, 24/16 °C, and 29/24 °C was 5, 87, and 91%, respectively, in comparison to 2, 31, and 85%, respectively, for seeds in darkness. Germination following stratification for 8 weeks was similar to that of 4 weeks of stratification. Additional stratification for 12 weeks resulted in an increase in dark germination at 24/16 °C to 53% and a large increase in germination at 16/7 °C with dark and light germination of 32 and 52%, respectively.

Nursery practice. For field production, seeds sown in late winter to early spring will result in seedlings that grow quite vigorously, attaining heights of about 30 cm (12 in) by fall (Judd 1930). If container production is desired, Farmer and Chase (1977) recommend 8 to 16 weeks of stratification, after which seeds are sown to a 5-mm (0.2-in) depth in flats containing a medium of peat and perlite. Shoot emergence occurs in about 2 weeks at day/night germination temperatures of 27/21 °C. Seedlings should remain in flats until they reach a height of 3 to 5 cm (1 to 2 in), when they should be transplanted to 10-cm (4-in) pots containing a medium of finely ground peat moss. Plants are maintained in these pots under natural photoperiods for a period of 4 to 8 weeks and fertilized monthly with a complete soluble fertilizer. At this point, seedlings will have attained a height of 15 to 20 cm (6 to 8 in) and are ready for sale. Like many native ornamentals, Franklin tree prefers a moist, acidic soil (pH 5.5 to 6.5) that must be well drained (Schneider 1988). Although Franklin tree is relatively pest free, seedlings will often suffer from a root rot caused by Phytophthora cinnamomi Rands if soil conditions are too wet (Wildman 1996).

The species can also be propagated easily by stem cuttings taken from June to August. Treatment of cuttings with a solution of 1,000 ppm (0.1%) indolebutyric acid (IBA) will result in 90% rooting (Dirr and Heuser 1987). Although sexual propagation is possible as mentioned previously, seeds are usually quite expensive, making propagation by cuttings more economical (Schneider 1988).

References

Dirr MA, Heuser CW Jr. 1987. The reference manual of woody plant propagation: from seed to tissue culture. Athens, GA:Varsity Press. 239 p. Elias TS. 1989. Field guide to North American trees. Danbury, CT: Grolier Book Clubs. 948 p.

Everett TH. 1981. The New York Botanical Garden illustrated encyclopedia of horticulture. New York: Garland Publishing. 3601 p.

Farmer Jr. RE. Chase SB. 1977. Germination and container production of Franklinia. HortScience 12(1): 43.

Hartmann HT, Kester DE, Davies Jr FT, Geneve RL. 1997. Plant propagation: principles and practices. 6th ed. Upper Saddle River, NJ: Prentice Hall. 770 p.

Jacobson AL. 1996. North American landscape trees. Berkeley: Ten Speed Press. 722 p.

Judd WH. 1930. The fruiting of *Franklinia*. Horticulture 8(5): 103.

LHBH [Liberty Hyde Bailey Hortorium]. 1976. Hortus third: a concise dictionary of plants cultivated in the United States and Canada. 3rd ed. New York: Macmillan. 1290 p.

Sargent CS. 1949. Manual of the trees of North America. New York: Dover Publications. 910 p.

Schneider R. 1988. Franklinia alatamaha. American Nurseryman 167(2):

Small JK. 1933. Manual of the southeasern flora. Chapel Hill: University of North Carolina Press. 1554 p.

Wildman A. 1996. Franklinia alatamaha: Franklin tree. Arbor Age 16(6): 20.

Oleaceae—Olive family

Fraxinus L.

ash

Franklin T. Bonner

Dr. Bonner is a scientist emeritus at the USDA Forest Service's Southern Research Station, Mississippi State, Mississippi

Growth habit, occurrence, and uses. The genus Fraxinus—the ashes—is a large genus of deciduous trees whose members are valued for many reasons. In addition to the 9 native ash species, 2 European species that have been widely planted as ornamentals in North America (European and flowering ashes) are included in this manual (table 1). Practically all ashes have been planted to some extent for landscaping and in parks. Ashes make excellent shade trees in residential areas, and numerous selections of European and flowering ashes are in cultivation today (Dirr and Heuser 1987). Native favorites for landscaping are white and green ashes for the eastern and central United States and velvet ash for arid situations in the Southwest.

Geographic races and hybrids. Both green and white ashes exhibit ecotypic variation, but no patterns have been consistent enough to firmly establish geographic races (Kennedy 1990; Schlesinger 1990). White ash and Texas ash—*F. texensis* (Gray) Sarg.—intergrade in Texas (Schlesinger 1990). Oregon ash becomes very similar to velvet ash south of the Kern River in California (Owston 1990), which suggests intergrading of these 2 species. There is also some evidence that pumpkin ash is a true-breeding natural hybrid of white ash and green ash (Kennedy 1990). Several large provenance tests are underway with white ash (Clausen 1984; Clausen and others 1981) and green ash (Hendrix and Lowe 1990; Steiner and others 1988; Van

| Scientific name & synonym(s) | Common name(s) | Occurrence |
|---|---|--|
| F. americana L. | white ash, Biltmore white ash, Biltmore ash | Cape Breton Island, Nova Scotia,W to SE Minnesota, & S to Texas & Florida |
| F. caroliniana P. Mill. | Carolina ash, swamp ash, water ash, pop ash | NE Virginia S to S Florida, W to Texas & Arkansas |
| F. dipetala Hook. & Arn. F. trifoliolata (Torr.) Lewis & Epling | two-petal ash, flowering ash, foothill ash | SW Utah, W to Nevada, California, & Mexico |
| F. excelsior L. | European ash | Europe & Asia Minor; widely planted in US |
| F. latifolia Benth. | Oregon ash | Puget Sound in Washington to S California |
| F. nigra Marsh. | black ash, basket ash, brown ash, hoop ash, swamp ash, water ash | Newfoundland to SE Manitoba S to Iowa & Delaware |
| F. ornus L. | flowering ash | S Europe & W Asia; widely planted in US |
| F. pennsylvanica Marsh. F. pennsylvanica var. lanceolata (Borkh.) Sarg. | green ash, red ash, Darlington ash, white ash, swamp ash, water ash | Cape Breton Island to Alberta, S to Texas & NW Florida |
| F. profunda (Bush) Bush | pumpkin ash, red ash | S Maryland & Illinois, S to Louisiana & N Florid |
| F. quadrangùlata Michx. | blue ash | S Ontario and Wisconsin, S to NE Oklahoma & NW Georgia |
| F. uhdei (Wenzig) Lingelsh. | Shamel ash, tropical ash, fresno | W-central Mexico through Guatemala; planted in Hawaii & Puerto Rico |
| F. velutina Torr. | velvet ash, desert ash, leatherleaf ash, smooth ash, Modesto ash, Arizona ash, Toumey ash | Utah & Nevada, S to S California & SW Texas |

Deusen and Cunningham 1982), and their results should provide more information about the variation in these species.

Flowering and fruiting. The small, usually inconspicuous flowers of most ash species appear in the spring (table 2) with or just before the leaves in terminal or axillary panicles (compound racemes). The flowers may be greenish yellow, greenish purple, or even greenish red (white ash) (Brown and Kirkman 1990; Vines 1960). Flowering ash is an exception, with showy, white flowers appearing after the leaves (Dirr and Heuser 1987). Flowering habit varies by species and may be dioecious, perfect, or polygamous (table 2). Ash fruits are elongated, winged, single-seeded samaras that are borne in clusters (figures 1-3). Samara length ranges from 2.5 to 7.5 cm, depending on species. In white ash, fruit size increases as latitude increases (Winstead and others 1977). Fruits mature by late summer or fall and are dispersed by wind shortly afterward (table 2). Samaras of pumpkin ash, which is found in swamps and river bottoms, are reported to remain viable in water for several months (Harms 1990). Samaras of black and blue ashes have a characteristic spicy odor. Fruiting data are summarized in table 3.

Collection of fruits. Ash fruits are usually collected in the fall when their color has faded from green to yellow or brown (Bonner 1974; Vines 1960). Soljanik (1961) recommended collecting the fruits of European and flowering ashes in Europe when the samaras are still slightly green and sowing can be done immediately. The aim of this strategy is to avoid the deep dormancy that is common in these species when they are fully mature. Other good indices of maturity are a firm, crisp, white, fully elongated seed within the samara (Bonner 1974; Soljanik 1961); minimum samara

moisture content (Cram and Lindquist 1982); and maximum samara dry weight (Bonner 1973). There are several good chemical indices of maturity in green ash as well (Bonner 1973), but these are not practical for collection operations.

Clusters of samaras can be picked by hand or with pruners and seed hooks. Fully dried samaras may be shaken or whipped from limbs of standing trees onto sheets spread on the ground. Samaras can also be swept up from paved streets or other hard surfaces after they fall (Bonner 1974).

Local seedcrops of white and green ashes are often seriously damaged by ash seed weevils-Thysanocnemis bischoffi Blatchley, T. helvola Leconte, and T. horridulus (Casey) (Barger and Davidson 1967; Solomon and others 1993). The greatest reported losses have been in the Northeast and the Great Plains, with smaller amounts of damage in the South. The female deposits 1 egg per seed, and mature larvae exit the seeds from fall until the following spring. Direct control measures are rarely justified (Solomon and others 1993).

Figure I—*Fraxinus americana*, white ash: cluster of samaras.



| Species | Location | Flowering | Flowering habit | Fruit ripening | Seed dispersal |
|------------------|-------------|-----------|-----------------|----------------|---------------------|
| F. americana | _ | Apr-May | Dioecious | Oct–Nov | Sept-Dec |
| F. caroliniana | _ | Feb-Mar | Dioecious | Aug-Oct | _ |
| F. dipetala | California | Apr-May | Perfect | July-Sept | _ |
| F. excelsior | _ | Apr-May | Polygamous | Aug-Sept | Winter-early spring |
| F. latifolia | _ | Apr-May | Dioecious | Aug-Sept | Sept-Oct |
| F. nigra | _ | May-June | Polygamous | June-Sept | July–Oct |
| F. ornus | NE US | May-June | Polygamous | | _ |
| F. pennsylvanica | _ | Mar-May | Dioecious | Sept-Oct | Oct-spring |
| F. profunda | _ | Apr-May | Dioecious | Sept-Oct | Oct-Dec |
| F. quadrangulata | _ | Mar-Apr | Perfect | June–Oct | _ |
| F. uhdei | Hawaii | Mar-May | Dioecious | July–Sept | July–Sept |
| | Puerto Rico | Nov-Jan | _ | Aug | _ ` |
| F. velutina | _ | Mar-Ápr | Dioecious | Sept | _ |

Sources: Bonner (1974), Francis (1990), Harms (1990), Kennedy (1990), Owston (1990), Rehder (1940), Schlesinger (1990), Vines (1960), Wright and Rauscher (1990).

Figure 2—Fraxinus, ash: single samaras of F. americana, white ash (top left); F. caroliniana, Carolina ash (top center); F. dipetala, two-petal ash (top right). F. latifolia, Oregon ash (middle left); F. nigra, black ash (middle center), F. pennsylvanica, green ash (middle right). F. profunda, pumpkin ash (bottom left), F. uhdei, tropical ash (bottom right), F. velutina, velvet ash (lower right).


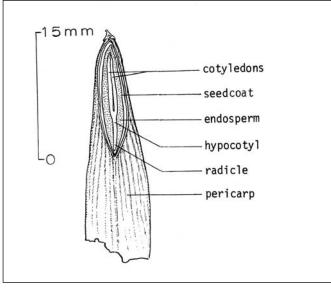


Figure 3—*Fraxinus pennsylvanica*, green ash: longitudinal section through the embryo of a samara.



| Species | Height at maturity (m) | Year first cultivated | Minimum seed-bearing age (yr) | Years between large seedcrops |
|--------------------------|---------------------------|-----------------------|-------------------------------------|-------------------------------------|
| americana | 21–24 | 1724 | 20 | 3–5 |
| F. caroliniana | 6–12 | _ | _ | _ |
| F. dipetala | 2–6 | _ | _ | _ |
| E. excelsior | 29–38 | Long ago* | 15 | I – 2 |
| ^F . latifolia | 18–24 | | 30 | 3–5 |
| F. nigra | 12–24 | 1800 | _ | _ |
| F. ornus | 6–20 | pre-1700 | 20 | _ |
| F. pennsylvanica | 21+ | 1824 | _ | I |
| F. profunda | 37 | _ | 9 | _ |
| F. quadrangulata | 4–9 | 1823 | 25 | 3–4 |
| uhdei | 37 | 1900 | 15 | I |
| velutina | 15 | 1900 | <u> </u> | _ |

Sources: Bonner (1974), Krinard (1989).

* Cultivated for many centuries (Rehder 1940).

Extraction and storage of seeds. Samaras should be spread in shallow layers for complete drying, especially when collected early. Dried clusters may be broken apart by hand, by flailing sacks of clusters, or by running the clusters through macerators or brush machines dry (Bonner 1974). Stems and trash can then be removed by fanning or with airscreen cleaners. Screen openings of 1 by 1 cm are good for white and green ash. De-winging of samaras is not necessary for storage or sowing, but many nurseries prefer to do so. Large amounts of samaras can be de-winged by dry maceration in a macerator or in brush machines (Karrfalt 1992),

but they must be completely dry for the process to be successful. Smaller seedlots, such as those used for research or testing, can be de-winged in laboratory blenders operated at low speeds about half-full of water. Seed yield data for ashes are summarized in table 4.

Long-term storage studies with seeds of the ashes are few, but these seeds are definitely orthodox in their storage characteristics. Studies by Barton (1945) showed no loss in viability for 7 years for green and European ash seeds stored in sealed containers at 5 °C with seed moisture contents of 7 to 10%. Similar conditions have proved successful for flowering ash (Heit 1967) and Shamel ash (Bonner 1974).

| | | | | | Cleaned seeds/weight | ds/weight | | | |
|------------------|------------------------|-----------|-------|---------------|----------------------|-----------|--------|------------|--------------|
| | Place fruit | Seeds/vol | lov/s | Range | ıge | Average | age | | Seed |
| Species | collected | kg/hl | nq/qI | /kg | /lb | /kg | /lb | Samples | moisture (%) |
| F. americana | Midwest | *91 | 12.4 | 12,220-40,100 | 5,540–18,185 | 28,930 | 13,120 | 7 | 1 |
| | Mississippi | *9I | 12.5 | 12,600–24,900 | 5,712–11,288 | 18,680 | 8,470 | 2 | = |
| F. caroliniana | Arkansas | I | | I | I | 13,660 | 5,744 | _ | <u>13</u> |
| F. dipetala | California | I | 1 | 11,025–19,400 | 5,000–8,800 | 1 | 1 | 3+ | I |
| F. excelsior | Europe | <u>∞</u> | 4 | 10,470-15,430 | 4,750–7,000 | I | I | I | 7–8 |
| | NSA | I | | 8,800-15,430 | 4,000–7,000 | 13,000 | 2,900 | <u>+</u> 0 | I |
| F. latifolia | 1 | I | 1 | 22,000–31,000 | 10,000–14,060 | 1 | I | 1 | I |
| F. nigra | Great Lakes region | I | 1 | 13,450-20,950 | 6,100–9,500 | 17,860 | 8,100 | 4 | I |
| F. pennsylvanica | Midwest & Great | | | | | | | | |
| | Lakes region | 1 | 1 | 24,250–54,250 | 11,000–24,000 | 38,850 | 17,260 | 51 | I |
| | Arkansas & Mississippi | 4 | 7.2 | 35,060-74,150 | 15,900–35,630 | 46,200 | 20,950 | 6 | <u>o</u> |
| F. profunda | Mississippi | 1 | 1 | 6,830–7,270 | 3,000–3,300 | 7,050 | 3,200 | 5 | I |
| F. quadrangulata | 1 | I | 1 | 13,000-15,430 | 5,900–7,000 | 1 | 1 | 2+ | I |
| F. uhdei | Hawaii | ı | I | 34,200–38,600 | 15,500-17,500 | 36,380 | 16,500 | <u>o</u> | I |
| F. velutina | 1 | I | 1 | 28,850-61,740 | 13,000–28,000 | 45,420 | 20,600 | 9 | I |

Number of seeds per volume Arkansas-Mississippi = 416,620/hl (146,800/bu)

+-

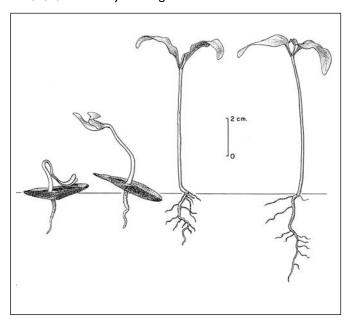
* Number of seeds per volume Midwest = 394,500/hl (139,000/bu); Mississippi = 326,540 (115,000/bu).

internal factors. The seedcoat effect apparently is based on restriction of moisture and oxygen uptake, and scarification or removal of pericarp, seedcoats, or both will lead to quick germination of several species of ash (Arrillaga and others 1992; Bonner 1974; Gendel and others 1977; Marshall 1981). Karrfalt (1992) reported that de-winging white ash seeds with a brush machine led to quicker germination, apparently because the brushes scarified the seedcoats. Internal dormancy appears to be related to germination inhibitors or their balance with germination promoters (Kentzer 1966; McBride and Dickson 1972; Sondheimer and others 1974; Stinemetz and Roberts 1984; Tinus 1982; Tzou and others 1973). European and black ashes also have immature embryos that must complete development during after-ripening for good germination (Nikolaeva 1967; Suszka and others 1996; Vanstone and LaCroix 1975; Walle 1987). This condition has led to the use of warm incubation of imbibed seeds prior to cold stratification for overcoming dormancy in these species. For European ash, Tylkowski (1990, 1993) has recommended 16 weeks at 15 or 20 °C, followed by 16 weeks at 3 °C. Seed moisture content should be from 55 to 60% during this period, and a 1-hour re-soak in water should be carried out weekly in the warm phase and every 2 weeks in the cold phase. The warm phase can be less than 16 weeks if periodic examinations of longitudinal cuts of seeds show the embryo to have reached 80 to 90% of the seed length (Suszka and others 1996). In many cases, the same warm/cold treatment approach has been beneficial to green and white ashes from the northern portions of their ranges (Bonner 1974; Cram 1984; Tinus 1982). Cold stratification alone is usually sufficient for sources of these 2 species from the southern portion of their ranges (Bonner 1973, 1975). The degree of dormancy also seems related to seed age: older stored seeds appear more dormant than freshly collected ones (Bonner 1974; Tinus 1982). Shamel ash does not require pretreatment for prompt germination (Francis 1990). Pretreatment recommendations for dormant ashes are summarized in table 5. Germination is epigeal (figure 4) and may occur the spring following seedfall, or seeds may lie dormant in the litter for several years before germinating.

Pregermination treatments. Most species of ash exhibit a complex dormancy that is due to both seedcoat and

Germination tests. Official germination recommendations for ashes call for either 56 days (ISTA 1993) or 28 days (AOSA 1993) with stratified seeds on blotter paper with diurnally alternating temperatures of 30 °C in light and 20 °C in the dark. Prescriptions for individual species and some representative results of tests with stratified seeds

Figure 4—*Fraxinus nigra*, black ash: seedling development at 1, 2, 8, and 14 days after germination.



under or near these conditions are given in table 6. Recent research in Italy with European and flowering ashes suggests that alternating temperatures of 25 °C for 8 hours and 5 °C for 16 hours (both in the dark) are better than 30/20 °C because of the greater amplitude of temperature change (Piotto 1994).

Because of the dormancy encountered with seeds of this genus, rapid viability tests by embryo excision or tetrazolium staining are preferred over actual germination tests for all except green ash (AOSA 1993; ISTA 1993). Staining with indigo-carmine has been popular and successful with European ash (Suszka and others 1996). Rapid testing with x-rays is also possible, but relating the images to seed quality is reported to be difficult with white ash (Houston 1976).

Nursery practice. Ash seeds may be sown in the fall without stratification, especially in the northern United States. Seeds should be planted as soon as collected, preferably by mid-October (Eliason 1965). European ash is usually sown unstratified in August or September or stratified for 16 to 18 months and sown in March or April in England. Fall-sown seeds of this species will germinate the following spring, but yield is erratic (Aldhous 1972). Seeds treated with warm incubation, followed by cold stratification, as described earlier, can be stored non-dormant at -3 °C for up to 8 weeks before sowing, or dried up to 8 to 10% moisture at 20 °C and stored for up to 2 years before sowing (Suszka and others 1996). Fall-sown beds should be mulched with burlap or straw, and the mulch removed as soon as germination starts in the spring. For spring-sowing, stratified seeds should always be used. Seeds of most species should be drilled in rows 15 to 30 cm (6 to 12 in) apart at rates of 80 to 100 seeds/m (25 to 30/ft), or broadcast to achieve a bed density of 105 to 160 seedlings/m² (10 to 15/ft²) (Bonner 1974; Williams and Hanks 1976).

| | | Warm p | eriod | Cold | period |
|------------------|-----------------------------|-----------|-------|-----------|---------|
| Species | Medium | Temp (°C) | Days | Temp (°C) | Days |
| F. americana | Sand | 20–30 | 30 | 5 | 60 |
| | Plastic bag* | _ | _ | 3 | 56–84 |
| F. caroliniana | Plastic bag* | _ | _ | 3 | 60 |
| F. dipetala | Sand, peat | _ | _ | 2–5 | 90 |
| F. excelsior | Sand† | _ | _ | Cool‡ | 480-540 |
| | Sand, peat, or plastic bag* | 20 | 60–90 | 4–Ś | 60–90 |
| F. nigra | Sand | 20-30 | 60 | 5 | 90 |
| · · | Peat | 21 | 126 | 4 | 90 |
| F. ornus | Soil | Warm‡ | 30 | Cold‡ | 90 |
| F. pennsylvanica | Moist substrate | 20 | 60 | 0–5 | 210 |
| . , | Plastic bag* | _ | _ | 2–5 | 60-150 |
| F. profunda | Moist paper | _ | _ | 5 | 60 |
| F. quadrangulata | Sand | 20-30 | 60 | 5 | 90 |
| F. uhdei | _ | _ | 0 | _ | 0 |
| F. velutina | Sand, soil | _ | _ | 2–5 | 90 |

Sources: Bonner (1974), Bonner (1975), Francis (1990), Mirov and Kraebel (1939), Soljanik (1961), Steinbauer (1937), Vanstone and LaCroix (1975), Walle (1987).

 $^{^{}st}$ Naked stratification in plastic bags.

[†] In outdoor pits.

[±] Exact temperatures not given.

[§] For seeds from southern sources, 2 or 3 months is enough, but for seeds from northern sources, 5 months is needed. The warm period is helpful but not essential for southern sources (Bonner 1974; Eliason 1965).

Table 6—Fraxinus, ash: germination test conditions and results for stratified seed **Germination test conditions** Daily Germination Germination light rate percentage period Temp (°C) **Amt** Avg Night **Medium** Day **Species** (hrs) **Days** (%) **Days** (%) **Samples** 54 F. americana Sand 30 20 24-40 49 24 3 8 **Paper** 25 15 56 68 ١ F. caroliniana 8 30 20 54 14 61 3 Kimpak 60 F. dipetala 71 2 F. excelsion 61 4 7 F. nigra Sand 30 20 40 18 20 6 49 3 F. ornus Soil 8 30 20 30-34 70 20 F. pennsylvanica 76 Paper 6 16 Paper 30 20 42 71 21 80 3 NDL Sand 30 89 3 16 32 20 F. profunda NDL Soil 30 45 48 F. quadrangulata Sand 30 20 56 43 40 44 F. uhdei 30 20 40 21 69 66 4 Kimpak F. velutina 30 20 33 5 Sand

Sources: Bonner (1974), Bonner (1975), Cram (1984), Mirov and Kraebel (1939), Soljanik (1961), Tinus (1982). NDL = Natural daylength in a greenhouse.

Recommendations for Shamel ash are 215 to 320 seedlings/m² (20 to 30/ft²) (Bonner 1974). Seeds should be covered with 6 to 19 mm ($\frac{1}{4}$ to $\frac{3}{4}$ in) of soil, and shading of the beds for a short time after germination may be desirable. Some ash species are subject to severe defoliation by a fungus-Marssonina gloeodes (H.C. Greene) H.C. Greene—especially in northern nurseries, and control measures may be necessary. The normal outplanting age for North American ashes is 1+0, or in some cases 2+0. European ash stock is ordinarily outplanted as 1+1 or 2+0.

Shamel ash coppices readily, and shoot tip cuttings from these sprouts can be rooted (Francis 1990). Cuttings of green ash from 1+0 seedlings or 1-year-old coppice shoots root easily, but older material is extremely difficult to propagate (Kennedy 1990). Air-layering of green ash limbs on 5-year-old trees in Mississippi was 22% successful (Bonner 1963). Other ash species are not easily rooted, but ornamental selections are commonly propagated by budding and grafting (Dirr and Heuser 1987).

References

- Aldhous JR. 1972. Nursery practice. Bull. 43. London: Forestry Commission.
- Arrillaga I, Marzo T, Segura J. 1992. Embryo culture of Fraxinus ornus and Sorbus domestica removes seed dormancy. Hortscience 27: 371
- AOSA [Association of Official Seed Analysts]. 1993. Rules for testing seeds. Journal of Seed Technology 16(3): 1–113.

 Barger JH, Davidson RH. 1967. A life history of the ash seed weevils,
- Thysanocnemis bischoffi Blatchley and T. helvola Leconte. Ohio Journal of Science 67(2): 123-127.
- Barton LV. 1945. Viability of seeds of Fraxinus after storage. Contributions of the Boyce Thompson Institute 13: 427-432.
- Bonner FT. 1963. Some southern hardwoods can be air-layered. Journal of Forestry 61:923.
- Bonner FT. 1973. Timing collections of samaras of Fraxinus pennsylvanica Marsh. in the southern United States. In: International Symposium on Seed Processing. Volume 1, Seed processing (IUFRO W.P. \$2.01.06). 1973 September; Bergen, Norway. Stockholm: Royal College of Forestry: 7 p.
- Bonner FT. 1974. Fraxinus L., ash. In: Schopmeyer CS, tech. coord. Seeds of woody plants in the United States. Agric. Handbk. 450. Washington, DC: USDÁ Forest Service: 411–416.
- Bonner FT. 1975. Germination temperatures and prechill treatments for white ash (Fraxinus americana L.). Proceedings of the Association of Official Seed Analysts 65: 60-65.
- Brown CL, Kirkman LK. 1990. Trees of Georgia and adjacent states. Portland, OR: Timber Press. 292 p.
- Clausen KE. 1984. Survival and early growth of white ash provenances and progenies in 19 plantations. Canadian Journal of Forest Research 14: 775–782.
- Clausen KE, Kung FH, Bey CF, Daniels RA. 1981. Variation in white ash. Silvae Genetica 30(2/3): 93-97.
- Cram WH. 1984. Presowing treatments and storage for green ash seeds. Tree Planters' Notes 35(1): 20-21.
- Cram WH, Lindquist CH. 1982. Germination of green ash is related to seed moisture content at harvest. Forest Science 28: 809–812.

 Dirr MA, Heuser CW Jr. 1987. The reference manual of woody plant prop-
- agation. Athens, GA: Varsity Press. 239 p.
- Eliason EJ. 1965. Treatment of forest tree seed to overcome dormancy prior to direct seeding. In: Direct Seeding in the Northeast: A Symposium. Amherst: University of Massachusetts Experiment Station: 87-91
- Francis JK. 1990. Fraxinus uhdei (Wenzig) Lingelsh. Fresno, tropical ash. In: Silvics manual. SO-ITF-SM-28. New Orleans: USDA Forest Service, Southern Forest Experiment Station. 4 p.
- Gendel SM, Fosket DE, Miksche JP. 1977. Increasing white ash seed germination by embryo dissection. Res. Note NC-220. St. Paul, MN: USDA Forest Service, North Central Forest Experiment Station. 3 p.
- Harms WR. 1990. Fraxinus profunda (Bush) Bush, pumpkin ash. In: Burns RM, Honkala BH, tech. coords. Silvics of North America. Volume 2, Hardwoods. Agric. Handbk. 654. Washington, DC: USDA Forest Service: 355-357.
- Heit CE. 1967. Propagation from seed: 11. Storage of deciduous tree and
- shrub seeds. American Nurseryman 126(10): 12–13, 86–94. Hendrix KW, Lowe WJ. 1990. Geographic variation of green ash in the
- Western Gulf region. Silvae Genetica 39(3/4): 95–103. Houston DB. 1976. Determining the quality of white ash seed lots by x-ray analysis. Tree Planters' Notes 27(2): 8, 23.
- ISTA [International Seed Testing Association]. 1993. International rules for seed testing: Rules 1993. Seed Science & Technology 21 (Suppl.): I–259.
- Karrfalt RP. 1992. Increasing hardwood seed quality with brush machines. Tree Planters' Notes 43(2): 33-35.
- Kennedy HE Jr. 1990. Fraxinus pennsylvanica Marsh., green ash. In: Burns RM, Honkala BH, tech. coords. Silvics of North America. Volume 2, Hardwoods. Agric. Handbk. 654. Washington, DC: USDA Forest Service: 348-354.
- Kentzer T. 1966. Gibberellin-like substances and growth inhibitors in relation to the dormancy and after-ripening of ash seeds (Fraxinus excelsior L.). Acta Societatis Botanicorum Poloniae 35(4): 575–585.
- Krinard RM. 1989. Stand parameters of 11- to 15-year old green ash plantings. Res. Note SO-352. New Orleans: USDA Forest Service, Southern Forest Experiment Station. 4 p.
- Little EL Jr. 1979. Checklist of United States trees (native and naturalized). Agric. Handbk. 541. Washington, DC: USDA Forest Service. 375 p.
- Marshall PE. 1981. Methods for stimulating green ash seed germination. Tree Planters' Notes 32(3): 9-11.
- McBride JR, Dickson R. 1972. Gibberellic, citric acids and stratification enhance white ash germination. Tree Planters Notes 23(3): 1–2.
- Mirov NT, Kraebel CJ. 1939. Collecting and handling seeds of wild plants.

- For. Pub. 5. Washington, DC: USDA Civilian Conservation Corps. 42 p. Nikolaeva MG. 1967. Fiziologiya glubokogo pokoya semyan. Akad. Nauk SSSR, Bot. Inst. V. L. Komarova. Izdateľstvo "Nauka," Lenin Grad. [Physiology of deep dormancy in seeds. 1969. Transl. TT 68-50463. Springfield, VA: USDC National Technical Information Center: 220 p.]
- Owston PW. 1990. Fraxinus latifolia Benth., Oregon ash. In: Burns RM, Honkala BH, tech. coords. Silvics of North America. Volume 2, Hardwoods. Agric. Handbk. 654. Washington, DC: USDA Forest Service: 339-343.
- Piotto B. 1994. Effects of temperature on germination of stratified seeds of three ash species. Seed Science and Technology 22: 519-529.
- Rehder A. 1940. Manual of cultivated trees and shrubs hardy in North America, exclusive of the subtropical and warmer temperate regions. 2nd ed. New York: Macmillan. 996 p.
- Schlesinger R.C. 1990. Fraxinus americana L., white ash. In: Burns R.M., Honkala B.H., tech. coords. Silvics of North America. Volume 2, Hardwoods. Agric. Handbk. 654. Washington, DC: USDA Forest Service: 333-338.
- Soljanik I. 1961. [Producing seedlings from unripe forest seed.] Sumarstvo 14(5/6): 161-167 [Transl.TT-67-58012. Springfield, VA: USDC National Technical Information Center].
- Solomon JD, Leininger TD, Wilson AD, Anderson RL, Thompson LC, McCracken Fl. 1993. Ash pests: a guide to major insects, diseases, air pollution injury, and chemical injury. Gen. Tech. Rep. SO-96. New Orleans: USDA Forest Service, Southern Forest Experiment Station. 45 p.
- Sondheimer E, Galson EC, Tinelli E, Walton DC. 1974. The metabolism of hormones during seed germination and dormancy: 4. The metabolism of (5)-2-14C-abscisic acid in ash (Fraxinus americana) embryos. Plant Physiology 54: 803–808.
- Steinbauer GP. 1937. Dormancy and germination of Fraxinus seeds. Plant Physiology 12: 813-824.
- Steiner KC, Williams MW, Hayes DH de, Hall RB, Eckert RT, Bagley WT, Lemmien WA, Karnosky DF, Carter KK, Cech FC. 1988. Juvenile performance in a range-wide provenance test of Fraxinus pennsylnanica Marsh. Silvae Genetica 37(3/4): 104–111.
- Stinemetz CL, Roberts BR. 1984. An analysis of the gibberellic and abscisic acid content of white ash seeds. Journal of Arboculture 10: 283-285.
- Suszka B, Muller C, Bonnet-Masimbert M. 1996. Seeds of forest broadleaves from harvest to sowing. In: Gordon A, trans. Paris: Institute National de la Recherche Agronimique. 294 p.
- Tinus RW. 1982. Effects of dewinging, soaking, stratification, and growth regulators on germination of green ash seed. Canadian Journal of Forest Research 12: 931–935.
- Tylkowski T. 1990. Mediumless stratification and dry storage of after-ripened seeds of Fraxinus excelsior L. Arboretum Kornickie 35: 143–152 [Seed
- Abstracts 18(4): 1150; 1995].
 Tylkowski T. 1993. After-ripening of European ash (*Fraxinus excelsior*) seeds matured in dry weather conditions. Arboretum Kornickie 38: 131–139 [Seed Abstracts 18(12): 4022; 1995].
- Tzou DS, Galson EC, Sondheimer E. 1973. The metabolism of hormones during seed germination and release from dormancy: 3. The effects and metabolism of zeatin in dormant and nondormant ash embryos. Plant Physiology 51: 894-897.
- Van Deusen JL, Cunningham RA. 1982. Green ash seed sources for North Dakota. Res. Pap. RN-236. Fort Collins, CO: USDA Forest Service, Rocky Mountain Forest and Range Experiment Station. 5 p.

 Vanstone DE, LaCroix LJ. 1975. Embryo maturity and dormancy of black
- ash. Journal of the American Society for Horticultural Science 100: 630-632.
- Vines RA. 1960. Trees, shrubs, and woody vines of the Southwest. Austin: University of Texas Press. 1104 p.
- Walle C, ed. 1987. Germination uniformity of Fraxinus excelsior controlled be seed water content during cold treatment. Physiologia Plantarum 69: 645-650.
- Williams RD, Hanks SH. 1976. Hardwood nurseryman's guide. Agric. Handbk. 473. Washington, DC: USDA Forest Service. 78 p.
- Winstead JE, Smith BJ, Wardell Gl. 1977. Fruit weight clines in populations of ash, ironwood, cherry, dogwood and maple. Castanea 42(1): 56–60.
- Wright JW, Rauscher HM. 1990. Fraxinus nigra Marsh., black ash. Ín: Burns RM, Honkala BH, tech. coords. Silvics of North America. Volume 2, Hardwoods. Agric. Handbk. 654. Washington, DC: USDA Forest Service: 344-347.

Sterculiaceae—Sterculia family

Fremontodendron Coville

fremontia, flannelbush

Susan E. Meyer

Dr. Meyer is a research ecologist at the USDA Forest Service, Rocky Mountain Research Station's Shrub Sciences Laboratory, Provo, Utah


Growth habit, occurrence, and use. The genus Fremontodendron is endemic to California and adjacent areas of Arizona and Baja California. It includes 2 common and 1 rare species (table 1) (Kelman 1991). Fremontias are shrubs or small trees with evergreen leaves that are alternate, entire to lobed, and covered with characteristic stellate hairs. They are components of chaparral vegetation and are able to resprout abundantly after fire. The resprouts are valuable forage for deer and domestic livestock (Nord 1974). Fremontias are handsome plants that are used extensively in California for roadside and residential landscaping and are becoming known as native garden plants (Holmes 1993). Interspecific hybrids such as F. mexicanum \times F. californicum 'California Glory' have been developed for horticultural use. Fremontias are drought-tolerant and have been successfully planted for watershed protection in wildland settings (Nord 1974).

Flowering and fruiting. The large, perfect, yellow to copper-colored flowers appear on the plants from April through June. They have a single perianth series that is fused into a saucer shape, 5 stamens fused into a staminal column, and a superior ovary. The flowers produce abundant nectar and are pollinated mostly by large native bees (Boyd 1994). Much of the seedcrop may be destroyed by insect larvae prior to dispersal, at either the flower bud or the immature fruit stage (Boyd and Serafini 1992). The large, bristly, 4- to 5-chambered capsules ripen from July to September and split open at the tip. The numerous reddish brown to black

seeds are cast from the capsules by wind, hail, or animal disturbances (Nord 1974). The seeds have a more or less well-developed caruncle or elaiosome at the micropylar end (figure 1), and there is good evidence of dispersal by harvester ants, at least for eldorado fremontia (Boyd 1996). In that species, the testa is much thicker under the elaiosome than at other positions on the seed (figure 2), apparently as a protection from the ant dispersers that eat the elaiosomes. These ants act as predators on seeds that do not possess an elaiosome "bribe."

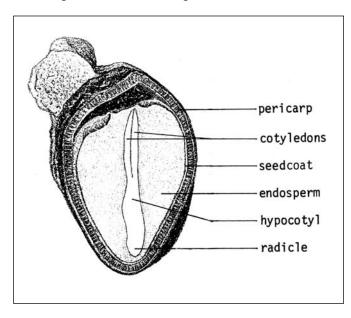
Seed collection, cleaning, and storage. Fremontias grow rapidly and reach reproductive age the second season

Figure 1—Fremontodendron californicum, California fremontia: seeds.



| Scientific name | Common name(s) | Distribution |
|---------------------------------|--|---|
| F. californicum (Torr.) Coville | California fremontia, flannelbush | N to S California & central Arizona |
| F. decumbens R. Lloyd | eldorado fremontia, California flannelbush | One location in Eldorado Co., California |
| F. mexicanum A. Davids. | Mexican fremontia, Mexican flannelbush | San Diego Co., California & N Baja California |

Figure 2—Fremontodendron californicum, California fremontia: longitudinal section through a seed



after emergence. Seed production is reportedly better in cultivated than in naturally occurring individuals (Nord 1974). The ripened seed may be retained in the capsule for up to a month, but it is best to collect seeds when the first capsules begin to split open (Nord 1974). Capsules are collected by hand stripping or beating into containers. Gloves are recommended to protect hands against the irritating capsule bristles. Capsules that do not open soon after collection should be soaked in water for a few minutes, then dried before extraction. Capsules may be broken up in a hammermill or other threshing device, and the seeds cleaned out by screening and fanning (Nord 1974). Seed weight varies among and within species (table 2). Fremontia species form persistent seed banks in the field and are probably long-lived in storage (orthodox). In field seed bank experiments with eldorado fremontia, there was little loss of viability over a 7-year period (Boyd and Serafini 1992).

Germination and seed testing. Fremontia seeds are not permeable to water and must be scarified, either mechanically or by heat, in order for them to imbibe the water (Boyd and Serafini 1992; Emery 1988; Nord 1974). For nursery propagation, the seeds are given a hot water treatment, that is, immersion in hot water (85 to 95 °C) that is then allowed to cool for 12 to 24 hours. In nature, wildfire provides the heat stimulus. Most, if not all, recruitment of new plants takes place after fire. Seedlings from plantings into mature chaparral using artificially scarified seed were destroyed by herbivores or succumbed to drought (Boyd and Serafini 1992). Although scarification is a requirement for imbibition, it may not be sufficient to induce germination. Seed collections of California fremontia and some collections of Mexican fremontia may also require a 2- to 3-month chilling treatment at 5 °C (Emery 1988; Nord 1974). In a study by Keeley (1987), a collection of California fremontia responded only minimally to heat shock treatments, perhaps because the chilling requirement was not fully met. For eldorado fremontia, scarification with chilling produced no significant increase in seedling emergence over scarification alone, whether the scarification was mechanical or heat-induced (Boyd and Serafini 1992). A heat treatment of 5 minutes at 100 °C plus incubation with charate from chamise (Adenostoma fasciculatum Hook. & Arn.) charcoal produced significantly higher emergence than heat shock scarification alone (72 vs. 58%). Charate-stimulated germination has been reported for other chaparral species and represents an adaptation for detecting the occurrence of fire (Keeley 1987, 1991).

Seed quality evaluation for fremontia may be carried out using tetrazolium staining (Boyd and Serafini 1992). The testa is first nicked and the seeds allowed to imbibe water overnight. They are then immersed in 1% tetrzolium chloride for 6 hours and bisected longitudinally for evaluation. The embryo is linear and is embedded in abundant endosperm (Nord 1974). Germination testing is difficult

| | Seed | M aximum | | |
|-----------------|---------------|-----------------|--------|---------------|
| Species | /kg | /lb | Fill % | germination % |
| F. californicum | 30,870–55,125 | 14,000–25,000 | 53 | 50 |
| decumbens | 26,460 | 12,000 | 100 | 72 |
| . mexicanum | 44,100-66,150 | 20,000-30,000 | 100 | 55 |

because the period of germination is apparently relatively long even for scarified and chilled seeds (Boyd and Serafini 1992; Nord 1974).

Field seeding and nursery practice. Direct-seeding in the fall using hot-water scarified seed has been successful for California fremontia (Nord 1974). Because of the relatively large seed size, spot-seeding or drilling with a rangeland drill at a depth of 10 to 25 mm (0.4 to 1 in) gave much

better results than hydroseeding or broadcasting. Successful spring seedings required the use of chilled seed.

Fremontia species have been produced as container stock using the hot water soak plus chilling protocol for seed germination described above (Emery 1988; Nord 1974). They are also readily produced from stem cuttings (Nord 1974).

References

- Boyd RS. 1994. Pollination biology of the rare shrub Fremontodendron decumbens (Sterculiaceae). Madroño 41: 277-289.
- Boyd RS. 1996. Ant-mediated seed dispersal in the rare chaparral shrub Fremontodendron decumbens (Sterculiaceae). Madroño 43: 299-315. Boyd RS, Serafini LL. 1992. Reproductive attrition in the rare chaparral
- shrub Fremontodendron decumbens Lloyd (Sterculiaceae). American Journal of Botany 79: 1264-1272.
- Emery DE. 1988. Seed propagation of native California plants. Santa Barbara: Santa Barbara Botanic Garden. 107 p.
- Holmes R, ed. 1993. Taylor's guide to natural gardening. Boston: Houghton Mifflin: 158, 338.
- Keeley JE. 1987. Role of fire in seed germination of woody taxa in California chaparral. Ecology 68: 434-443.
- Keeley JE. 1991. Seed germination and life history syndromes in the California chaparral. Botanical Review 57: 81-116.
- Kelman WM. 1991. A revision of Fremontodendron (Sterculiaceae). Systematic Botany 16: 3-20.
- Nord EC. 1974. Fremontodendron Cov., fremontia. In: Schopmeyer CS, tech. coord. Seeds of woody plants in the United States. Agric. Handbk. 450. Washington, DC: USDA Forest Service: 417–419.

Garryaceae—Silktassel family

Garrya Dougl. ex Lindl.

silktassel

Wayne D. Shepperd

Dr. Shepperd is a research silviculturist at the USDA Forest Service's Rocky Mountain Research Station, Fort Collins, Colorado

Growth habit and occurrence. The genus *Garrya*—silktassel—consists of 14 New World species ranging from the Pacific Northwest to Panama (Dahling 1978). Only those in the United States and Mexico are considered here. *Garrya* is a highland genus occurring in chaparral and coniferous forests above lowland deserts, in semiarid regions, or in coastal or near-coastal conditions. Species may vary in size from low shrubs to trees (table 1). First discovered by David Douglas in the Pacific Northwest in 1826, Garrya was named in honor of Nicholas Garry, the first secretary of the Hudson Bay Company (Dahling 1978). Alternatively classified in Garryaceae and Cornaceae by various taxonomists, the genus will be classified as Garryaceae in this manual, after Dahling (1978) and Kartesz (1994).

Use. Wavyleaf and canyon silktassels and bearbrush are planted as ornamentals in many areas of the world (Dahling 1978). The graceful catkins and stately shape of these species make them desirable landscape shrubs. Introduced into cultivation between 1842 and 1902, silktassels have also been used for erosion control (Rehder 1940; Reynolds and Alexander 1974). Native plants are browsed by domestic livestock, deer (*Odocoileus* spp.), and bighorn sheep (*Ovis canadensis*) (Reynolds and Alexander 1974). Wavyleaf silktasssel will tolerate arid conditions, low fertility, sandy soils, and a wide range of pH values (Ridgeway 1973).

Although known to be toxic, stem extracts of laurel-leaf silktassel are used as an antidiarrhetic throughout rural Mexico, and bark extracts were reportedly used by Native Americans to treat fever (Dahling 1978). Ashy silktassel was used as a laxative and to treat colds, stomach aches, and gonorrhea by Kawaiisu Indians (Moerman 1986). Wholeplant extracts of ashy and wavyleaf silktassel plants native to Arizona have been found to contain gutta-percha, a natural rubber. This is the first reported occurrence in Garryaceae (Roth and others 1985).

Flowering and fruiting. Flowers are dioecious. Both appear in axillary or terminal catkinlike racemes in the spring (Reynolds and Alexander 1974); however male flowers are minute (Dahling 1978). Silktassels are well adapted for wind pollination. Several species hybridize, most notably bearbrush with ashy silktassel and eggleaf silktassel with laurel-leaf silktassel (Dahling 1978; Mulligan and Nelson 1980).

Silktassel fruits are persistent, 2-sided berries that appear green and fleshy when young but become dry and brittle at maturity (Dahling 1978) (figures 1–3). The fruit is globose to ovoid and relatively uniform among the species included here, averaging 7.2 mm long by 6.2 mm wide and producing from 1, 2, or (rarely) 3 seeds that are 2 to 3 mm in diameter (Dahling 1978).


Collection of fruits. Ripe fruits may be gathered by stripping them from the branches onto canvas, or hand-picking them from the bushes. Because the fruits may be infested with insect larvae, care must be taken to collect only sound fruits (Reynolds and Alexander 1974).

Extraction and storage of seeds. After twigs, leaves, and other debris have been sifted out, fruits are run through a macerator and the pulp and empty seeds floated off or screened out. Seeds may also be extracted by rubbing the fruits over a fine-mesh screen and floating off the pulp and empty seeds in water (Reynolds and Alexander 1974). Fifty kilograms (110 lb) of dry bearbrush berries yield about 25 kg (55 lb) of cleaned seeds. Cleaned seed densities range from 37,500 to 72,800 seeds/kg (17,000 to 33,000/lb). About 85 to 99% of the seeds will normally be sound (Reynolds and Alexander 1974). Storage methods suitable for most shrub species should also apply to silktassel seeds.

Pregermination treatments. Seeds of ashy silktassel and bearbrush will not germinate without pretreatment because of embryo dormancy (Mirov and Kraebel 1937; Reynolds and Alexander 1974). Some seeds of Wright silktassel exhibit embryo dormancy, whereas others germinate

| Scientific name | Common name | Occurrence | Elevation (m) | Growth form |
|----------------------------------|------------------------|--|---------------|----------------------------|
| G. buxifolia Gray | dwarf silktassel | N California, S Oregon chaparral, associated with pine at higher elevation | 60–2,133 | Brushy shrub |
| G. elliptica Dougl. ex Lindl. | wavyleaf silktassel | Central Oregon to Santa Cruz Island, California; coastal & higher elevations inland | 3–840 | Shrub (< 6 m) |
| G. flavescens S.Wats. | ashy silktassel | Pacific Coast states, SW US, Baja California; canyons, deserts, mtns | 450–2,740 | Shrub (< 6 m) |
| G. fremontii Torr. | bearbrush | S Washington to central California; Sierra Nevada & Cascades | 150–2,740 | Shrub |
| G. glaberrima Wangerin | _ | Scattered locations in mtns of Coahuila, Neuvo Leon, & Tamaulipas; between lowland deserts & highland conifer forests | 1,487–2,740 | Small tree |
| G. grisea Wiggins | _ | Baja California; upper Sonoran & transition communities | 1,370-2,423 | Shrub (2–4.6 m) |
| G. laurifolia Benth. | laurel-leaf silktassel | Central Mexico to Central America; semiarid shrub communities | 610–3,566 | Tree (< II m) |
| G. longifolia Rose | _ | S Mexico on volcanic slopes | 1,280-2,650 | Small tree |
| G. ovata Benth. | eggleaf silktassel | Arizona, New Mexico, Texas, N Mexico; mtns above lowland deserts | 610–2,560 | Clumped shrub (2-4.6 m) |
| G. salicifolia Eastwood | _ | S Baja California; sandy loam soils | 1,554–1,830 | Small tree |
| G. veatchii Kellog | canyon silktassel | S California, Baja California; lower mtn chaparral & riparian communities | 230–2,600 | Shrub |
| G. wrightii Torr. | Wright silktassel | Arizona, W Texas, N Mexico; arid Sonoran & transition communities | 914–2,133 | Shrub |

Figure I—Garrya fremontii, bearbrush: berry (left) and seed (right).



well without pretreatment (Reynolds and Alexander 1974). Because of this variability, seeds of Wright silktassel should also be pretreated before testing or sowing. Recommended pretreatments for these species include stratification at 2 to 5 °C in moist sand, vermiculite, or sphagnum moss for 30 to 120 days (Reynolds and Alexander 1974; Mirov and Kraebel 1937), followed by soaking for 17 hours at room temperature in a 100-ppm solution of gibberellin. However, germination of bearbrush was also improved by stratification in moist sand for 90 days at greenhouse temperatures followed by 90 days at 5 °C (Reynolds and Alexander 1974).

Germination tests. Germination tests have been done on pretreated seeds placed in sand, vermiculite, KimpakTM, and sphagnum moss under light for 30 to 60 days, and at temperatures alternating diurnally from 25 to 13 °C, or from 30 to 20 °C (Reynolds and Alexander 1974). Seeds of Wright silktassel had germination capacities of 47 to 86%.

Figure 2—*Garrya wrightii*, Wright silktassel: berry (**left**) and seed (**right**).


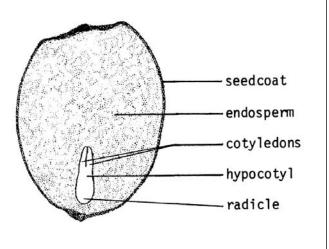


Figure 3—Garrya fremontii, bearbrush: longitudinal section through a seed.



Seeds of ashy silktassel germinated best at temperatures between 10 to 15 °C, but poor at 23 to 27 °C. Low-temperature stratification alone does not always result in satisfactory germination of bearbrush (Reynolds and Alexander 1974).

Nursery practice. Seeds of Wright silktassel should be sown in the late winter after 90 days of stratification in moist sand. Sufficient viable seeds should be sown to produce about 100 seedlings/m² (9 seedlings/ft²). They should be covered with about 1.2 cm ($^{1}/_{2}$ in) of soil and a light mat mulch. Seedlings are ready for outplanting at age 2 years (Reynolds and Alexander 1974).

Silktassels can also be vegetatively propagated in the nursery. Tip nodal cuttings of wavyleaf silktassel 8 to 18 cm

(3 to 4 in) long that were collected in late summer through November, then basally treated with 0.8% indole butyric acid (IBA) and bottom-heated at 20 to 21 °C, successfully rooted within 6 to 8 weeks (Ridgeway 1973). The growth medium should be well drained and only misted during the day. Silktassels are sensitive to root disturbance when actively growing, so dormant potting is recommended (Ridgeway 1973); however, they will not tolerate high fertility in the potting compost. It is difficult to achieve economic rooting percentages unless selection of cutting material, and porosity and hygiene of the rooting medium are carefully controlled (Ridgeway 1985).

References

Dahling GV. 1978. Systematics and evolution of *Garrya*. Contributions from the Gray Herbarium of Harvard University 209: I–104.

Kartesz JT. 1994. A synonymized checklist of the vascular flora of the United States, Canada, and Greenland. 2nd ed. Portland, OR: Timber Press. 813 p.

Moerman DE. 1986. Medicinal plants of native America. Ann Arbor: University of Michigan, Museum of Anthropology. 910 p.

Mirov NT, Kraebel CJ. 1937. Collecting and propagating seeds of California wild plants. Res. Note 18. Berkeley, CA: USDA Forest Service, Pacific Southwest Forest and Range Experiment Station. 27 p.

Mulligan BO, Nelson EC. 1980. Garrya x issaquahensis Nelson (G. elliptica Lindl. x G. fremontii Torr.) in cultivation in western USA and Ireland. UW Arboretum Bulletin 43(3): 10–15.

Rehder A. 1940. Manual of cultivated trees and shrubs. 2nd ed. New York: Macmillan. 996 p.

Reynolds HG, Alexander RR. 1974. *Garrya*, silktassel. In: Schopmeyer CS, tech. coord. Seeds of woody plants in the United States. Agric. Handbk. 450. Washington, DC: USDA Forest Service: 420–421.

Ridgeway D. 1973. Production of *Garrya elliptica*. Combined Proceedings of the International Plant Propagators' Society, 23: 177–180.

Ridgeway D. 1985. Propagation and production of *Garrya elliptica*. Combined Proceedings of the International Plant Propagators' Society, 34: 261–265.

Roth WB, Carr ME, Davis EA, Bagby MO. 1985. New sources of guttapercha in *Garrya flavescens* and *G. wrightii*. Phytochemistry 24(1): 183–184.

Ericaceae-Heath family

Gaultheria L.

wintergreen

David W. Huffman, John C. Zasada, and William I. Stein

Dr. Huffman is a research associate at Northern Arizona State University's Ecological Restoration Institute, Flagstaff, Arizona; Dr. Zasada retired from the USDA Forest Service's North Central Research Station; Dr. Stein is a forest ecologist emeritus at the USDA Forest Service's Pacific Northwest Research Station, Corvallis, Oregon

Growth habit, occurrence, and uses. Of the 100 to 150 species of the genus *Gaultheria*, commonly called wintergreen, most are found in Asia, Australia, and South America. Only 6 species—creeping snowberry, alpine wintergreen (*G. humifusa* (Graham.) Rydb.), *G. miqueliana* Takeda, *G. ovatifolia* A. Gray, checkerberry, and salal—occur in North America north of Mexico (Abrams 1951; Chou 1952; Hitchcock and others 1959; Viereck and Little 1972). The 3 species considered here (table 1) are evergreen shrubs. Both creeping snowberry and checkerberry have a prostrate or creeping form (Fernald 1950) and have been described as semi-herbaceous or almost herbaceous (Fernald 1950; Rosendahl 1955). Salal has a distinctly woody stem and grows 1 to 3 m tall.

Over its wide range in the United States and Canada, creeping snowberry is most common in bogs and wet forested conditions (Curtis 1959; Gleason 1952; MacKinnon and others 1992). Checkerberry tolerates site conditions ranging from dry to poorly drained and grows well on many acidic soil types, including peat, sand, sandy loam, and coal mine spoils (Robinette 1974). Salal also grows on a variety of sites, including shallow rocky soils, sand dunes, glacial till, and peat (Haeussler and Coates 1986). It is most common on well-drained slopes and ridges

in coastal Oregon and Washington, on lowland sites in British Columbia, and on low-productivity timber sites in southeast Alaska (Fraser and others 1993; Hemstrom and Logan 1986; Minore and Weatherly 1994; Viereck and Little 1972).

Both creeping snowberry and checkerberry are low cover species valued for wildlife habitat and ornamental use (Dirr 1990; Hitchcock and others 1959; Robinette 1974; Stiles 1980; White and Stiles 1992). Animals known to feed on fruits, buds, or leaves of checkerberry include migratory birds; grouse, including blue (*Dendragapus obscurus*), spruce (Canachitea canadensis), and ruffed (Bonasa umbellus) grouse; bobwhite quail (Colinus virginianus); wild turkey (Meleagris gallopavo); ring-necked pheasant (Phasianus colchicus); as well as black bear (Ursus americanus); white-tailed deer (Odocoileus virginianus); and others. Checkerberry is a favorite food of the eastern chipmunk (*Tamias strictus*) (Martin and others 1951; Robinette 1974; Stiles 1980; Van Dersal 1938). Leaves of this species contain oil of wintergreen, which has been extracted for pharmaceutical use, and the edible fruits have been marketed (Dimock and others 1974).

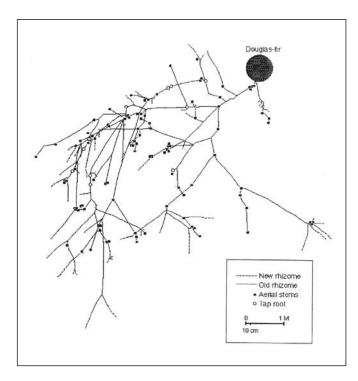
Within the plant communities in which they grow, creeping snowberry and checkerberry occupy a far less

| Scientific name & synonym | Common name(s) | Occurrence |
|---|--|---|
| G. hispidula (L.) Muhl. ex Bigelow Chiogenes hispidula (L.) Torr. & Gray | creeping snowberry, creeping pearlberry, moxieplum | Labrador to British Columbia; S to Newfoundland, Nova Scotia & Pennsylvania; higher elevations to North Carolina; W through Michigan, Wisconsin & Minnesota; Idaho |
| G. procumbens L. | checkerberry, wintergreen, mountain-tea | Newfoundland to Manitoba; S through Minnesota & Wisconsin, to Alabama & Georgia |
| G. shallon Pursh | salal, Oregon wintergreen | Pacific Coast from S Alaska to S California inland into the Cascades & Sierra Nevada |

prominent niche than their Pacific Coast relative—salal. Common to the point of invasiveness, salal is a dominant shrub that lends watershed protection wherever it thrives. Because it rapidly forms dense rhizome mats (figure 1), salal is recommended for sand dune stabilization along the northern Pacific Coast (Brown and Hafenrichter 1962; Huffman and others 1994a&b). Under open canopied forests, salal often forms a dense, vigorous cover that dominates understory plant communities. Sala shoots bearing its glossy, evergreen leaves are highly prized nationwide by the floral industry and marketed as "lemon leaf" in the eastern United States (Sabhasri 1961; Schlosser and others 1991). Harvesters look for dark green sprays, free of discoloration and defect. These are sold as short-stemmed bunches ("tips") or regular bunches 60 to 75 cm long. Salal leaves range from 7 to 21 cm² in area, depending on light conditions (Huffman and others 1994b; Messier 1992) and persist on the plant from 2 to 4 years (Haeussler and Coates 1986). A handsome ornamental, salal responds well to cultivation, both domestically and abroad (Fraser and others 1993); wild transplants have been a commercial product (Douglas 1970).

The leaves, buds, and fruits of salal are dietary staples for several game bird species, blue (*Dendragapus obscurus*), ruffed (*Bonasa umbellus*), and spruce (*Falcipennis canadensis*) grouse and band-tailed pigeon (*Patagioenas fasciata*)

Figure 1—Gaultheria shallon, salal: diagram of a typical clone comprised of 78 aerial stems and 91 m of interconnected rhizomes growing under an open canopied forest (Huffman and others 1994a).



including (Dimock and others 1974; Martin and others 1951; Van Dersal 1938). Mammals that use its leaves or fruit include black bear, black-tailed deer (*Odocoileus hemionus*), elk (*Cervus canadensis*), Douglas squirrel (*Tamiasciurus douglasi*), Townsend chipmunk (*Tamias* spp.), and mountain beaver (*Aplodontia rufa*) (Hayes and others 1995; Martin 1971; Martin and others 1951; Van Dersal 1938). Salal berries were eaten either fresh or dried by Native Americans; leaves were smoked with bearberry (kinnikinnick)—*Arctostaphylos uva-ursi* (L.) Spreng.—and used in various medicinal preparations (Gunther 1945; Pojar and Mackinnon 1994). The fruit can also be used for jam or preserves (Brown and Hafenrichter 1962; Pojar and Mackinnon 1994).

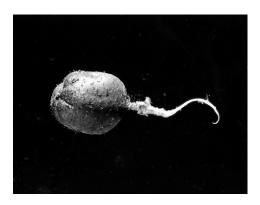
Flowering and fruiting. The perfect, white to pinkish flowers are borne either solitary and axillary, or in axillary (creeping snowberry) or terminal racemes (figure 2). The number of flowers per inflorescence is 1 to 4 for checkerberry and 5 to 15 for salal (Fraser and others 1993; Reader 1977). Stamens number either 8 (creeping snowberry) or 10 (checkerberry and salal), and ovaries are either 4- or 5celled, with many ovules (Abrams 1951; Hitchcock and others 1959; Rehder 1940). Flowering dates range from early spring to late summer (table 2). In forest conditions, flowering shoots of salal over 4 years old had greater growth and leaf production than non-flowering shoots the year preceding flowering (Bunnell 1990). Shoot growth and leaf production the same year as flowering was less for flowering shoots than for others. Stems less than 4 years old and those under overstory canopies greater than 33% mean crown cover did not flower (Bunnell 1990). In the nursery, 2ndyear stems produced from rhizome cuttings flowered under light levels as low as 20%, whereas seedlings did not flower

Figure 2—Gaultheria shallon, salal: racemes bearing pinkish white flowers.



| Table 2—Gaultheria, wintergreen: phenology of flowering and fruiting | | | | | |
|--|---|---|--|--|--|
| Species | Flowering | Fruit ripening & dispersal | | | |
| G. hispidula | Apr-Aug | Aug-Oct* | | | |
| G. procumbens | May-Sept | Aug-June† | | | |
| G. shallon | Mar–July | July-Dec | | | |
| Sources: Fernald (1950), Glea | son (1952), Hitchcock and others (1959), N | 1cMinn (1951), Robinette (1974), Rosendahl (1955), Van Dersal (1938). | | | |
| * Actual ripening time uncerta | in. | | | | |
| † Fruit of this species notably | persistent and reportedly increase slightly | in size during winter (Van Dersal 1938). | | | |

Figure 3—Gaultheria shallon, salal: the ripe fruit is a purplish black, somewhat-fuzzy pseudo-berry.

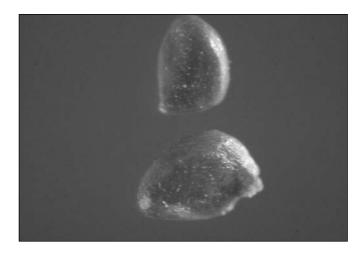


under the same conditions (Huffman and others 1994b). Bumble bees are important pollinators of wintergreen (Pojar 1974; Reader 1977). Autogamy also occurs; all 3 species appear self-compatible.

The fruit of wintergreen is a many-seeded capsule surrounded by a persistent, thickened and pulpy calyx that forms a fleshy pseudoberry (Hitchcock and others 1959) (figure 3). The distinctly colored fruits of the 3 species range from 3 to 10 mm in diameter (table 3). Fruits ripen from mid-summer on and are persistent on the plants into winter, thus providing food for birds and mammals, the main dispersers (Stiles 1980; Van Dersal 1938). Checkerberry fruits remain on the plant throughout the winter and are present after snowmelt. Good seedcrops are frequent.

Collection of fruits. Fruits of wintergreen are sufficiently persistent after ripening to permit collection over an extended period (table 2). Depending upon species, they may be combed, stripped, or picked individually from the plant. Refrigeration at temperatures just above freezing minimizes molding if fruits must be stored before processing. Dried fruits of checkerberry vary from 6,250 to 6,600/kg (2,835 to 3,000/lb) (Dimock and others 1974; Swingle 1939) and contain 35 to 81 seeds each (Mirick and Quinn 1981). Dried fruits of salal vary from 8,333 to 1,1494/kg (3,750 to

Figure 4—*Gaultheria shallon*, salal: the seeds are very small.



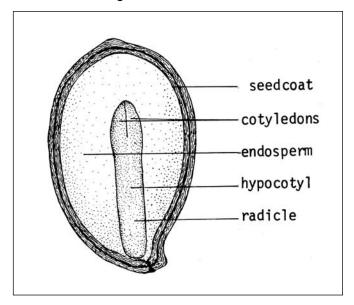
5,180/lb) (Huffman and others 1994b), averaging 8.5 per cluster (Sabhasri 1961) and containing from 80 to 140 seeds each (Huffman and others 1994b; Zasada 1996). Seeds per fruit averaged 98.7 (range, 79.0 to 125.9) in samples of 20 to 25 fruits collected from widely separated sources (Sabhasri 1961; Zasada 1996). In a nursery study, seed production (seeds per fruit) and fruit dry weight (0.89 to 0.12 g/fruit) were highest for plants growing under 70% light (Huffman and others 1994b).

Extraction and storage of seeds. Either dry or wet seed extraction is possible. Fruits of checkerberry and salal can be dried until they are brittle and powdery, then rubbed through a 30-mesh screen to separate the seeds from the pulp (Dimock and others 1974; Zasada 1996). Seeds of salal can also be separated from dry pulp fragments by using a South Dakota—type seed cleaner (Zasada 1996). Maceration of fresh salal fruits followed by repeated washings to separate seeds and pulp also is effective (Dimock and others 1974). Wintergreen seeds are very small (table 4; figures 4 and 5). Seed weight is a small fraction of fresh fruit weight; for example, 100 lbs of fresh salal fruits produced 2.3 to 4.0 lbs of cleaned seeds (Dimock and others 1972).

| Species | Growth habit | Height at maturity (cm) | Fruit diameter (mm) | Color of ripe fruit |
|---------------|--------------|-------------------------|------------------------|-----------------------------|
| G. hispidula | Prostrate* | 20–40* | 3–10 | Clear-white |
| G. procumbens | Creeping | 5–20 | 5–10 | Scarlet-bright red |
| G. shallon | Tall shrub | 25-300 | 6–10 | Dark purple to bluish black |

| | | Cleaned seeds (x | millions)/weight | | |
|---------------|------------|------------------|------------------|------|--|
| | Ra | nge | Aver | age | |
| Species | /kg | /lb | /kg | /lb | |
| G. hispidula | 6.75–6.89 | 3.06–3.13 | 6.82 | 3.09 | |
| G. procumbens | 6.33-10.67 | 2.87-4.84 | 8.50 | 3.86 | |
| G. shallon | 5.67-8.33 | 2.57-3.78 | 7.14 | 3.24 | |

Figure 5—*Gaultheria procumbens*, checkerberry: longitudinal section through a seed.



Based on limited evidence, viability of wintergreen seeds may be maintained for 5 years or longer in cool, dry storage; storing seeds at temperatures below freezing has not been studied. Untested seeds of checkerberry stored for 2 years at 5 °C in sealed bottles showed 16% germination (Dimock and others 1974). McKeever (1938) obtained as high as 83% germination of salal seeds stored dry in paper bags at 21 °C for 159 days and 49% for seeds stored at the same conditions for 525 days. Salal seeds declined in germi-

native capacity from 31 to 21% after 1 year of storage at 4 °C (Sabhasri 1961). Another seedlot showed 73 and 27% germination, respectively, after 3 years of storage at 4 °C or room temperature (Mirov and Kraebel 1937). Some seedlots stored for 3 to 4 years at 1 °C showed 70 to 80% germination and did not differ in germination characteristics from fresh seedlots (Zasada 1996).

Pregermination treatments and germination tests.

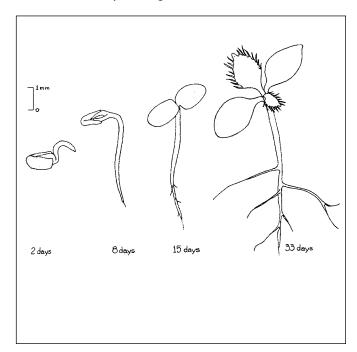
Very limited data indicate that creeping snowberry and checkerberry require cold stratification to substantially improve seed germination; however, salal does not (table 5). For seeds of creeping snowberry collected in New Hampshire, germination was completed after 98 days in a greenhouse when preceded by winter stratification outdoors for 83 days; unstratified seeds kept in a greenhouse did not germinate (Nichols 1934). Low germination of checkerberry was doubled with stratification (table 5). Salal seeds germinate as well without stratification as with it, but stratification tends to increase the rate and widen the range of temperatures at which germination can occur (table 5). Seeds stratified for 120 days began to germinate in 4 to 12 days at temperatures of 21 to 10 °C, respectively (Zasada 1996). Germination was complete in 18 days at 10 °C; germination was complete in 27 days at 21 °C. Seeds stratified for 150 days began to germinate during stratification. Germination is epigeal (figure 6).

Nursery practice and natural regeneration.

Untreated seeds of checkerberry, and perhaps of creeping snowberry, can be sown from fall through early winter, or stratified and sown in the spring (Dimock and others 1974; Rogers 1994). Salal seeds can be sown in the fall or spring without stratification, but stratification will increase germination at lower temperatures.

Surface-sowing is recommended in either glass- or poly-covered flats, in open beds under tacked down looseweave cheesecloth or muslin (which seedlings penetrate

Figure 6—Gaultheria shallon, salal: seedling development 2, 8, 15, and 33 days after germination



after germination), or under shade cloth (Huffman and others 1994b; McKeever 1938; Rogers 1994). Even without such measures, up to 73% germination has been obtained in soil-filled flats (Mirov and Kraebel 1939). Light for 8 hours/day is recommended. Some propagators expose seeds to an additional 2 hours of light during the dark period (Rogers 1994). A potted plant of checkerberry can be propagated from seeds in 4 months (Rogers 1994). Salal seedlings raised in outdoor nursery beds grew 11 to 17 cm (4.3 to 6.7 in) tall in 2 years (Huffman and others 1994b). They exhibited poor apical dominance, however, developing 6 to 12 aerial stems. Light shade (70% light) produced seedlings with greater biomass, greater canopy size, and more aerial stems compared to those under 20 or 50% or full sun. Under all light intensities, some seedlings produced rhizomes in 2

All 3 species are readily propagated vegetatively from layers, suckers, division of plants, stem or root cuttings, stolons, or rooting at the nodes (Brown and Hafenrichter 1962; Dimock and others 1974; Huffman and others 1994b; Rogers 1994; Sabhasri 1961; Van Dersal 1938). In the Northwest, salal is presently propagated almost entirely by rhizome cuttings (Dimock and others 1974). Cultured rhizome cuttings can produce 5 or more new rhizomes and over 7 aerial shoots/year under light shade during the first 2 years after planting (Huffman and others 1994b). Moist, acid conditions under partial shade are beneficial for young plants of all 3 species raised from either cuttings or seed.

| | Cold stratification | Germination Moist | | nditions p (°C) | Germinat | ion rate | Tot germir | |
|---------------|---------------------|-------------------|-----|--------------------|----------|----------|---------------|----|
| Species | (days*) | medium | Day | Night | Days | % | Days | % |
| G. hispidula† | 83 | Soil | _ | _ | 98 | _ | | _ |
| G. procumbens | 0 | Peat | 30 | 20 | 213 | 7 | 59 | 8 |
| G. shallon | 60 | Peat | 30 | 20 | 56 | 16 | 15 | 16 |
| | 0 | Paper | 30 | 20 | 61 | 28 | 27 | 38 |
| | 30-120 | Paper | 30 | 20 | 55 | 26 | 37 | 31 |
| | 0 | Sand/soil | 21 | 21 | 28 | 74 | 22 | 76 |
| | 0 | Paper/pads | 21 | 16 | 60 | 42 | 30 | 51 |
| | 0‡ | Paper/pads | 16 | 10 | 60 | 28 | 30 | 51 |
| | 0 ; | Paper/pads | 10 | 4 | 60 | 0 | 30 | 41 |
| | 60‡ | Paper/pads | 21 | 16 | 60 | 39 | 30 | 45 |
| | 60‡ | Paper/pads | 16 | 10 | 60 | 31 | 30 | 40 |
| | 60± | Paper/pads | 10 | 4 | 60 | 23 | 30 | 50 |
| | 150‡ | Paper/pads | 21 | 16 | 60 | 55 | 30 | 59 |
| | 150± | Paper/pads | 10 | 4 | 60 | 32 | 30 | 40 |

Sources: Dimock and others (1974), Zasada (1996).

^{*} Stratification temperature was 5 °C for G. procumbens and 3 °C for G. shallon.

[†] An unknown number of seeds were stratified outdoors during the winter and 147 seeds subsequently germinated in a greenhouse.

[‡] Data are for I western Oregon seed source; 2 other seed sources had similar responses (Zasada 1996).

Seeds of wintergreen appear to have little innate dormancy under field conditions. No evidence of delayed emergence of salal was observed in 2 replicated studies subsequent to sowing test plots (Huffman and others 1994a; Tappeiner and Zasada 1993). Salal seedlings establish most readily on rotten logs and stumps under partial shade (Huffman and others 1994a; Huffman and Tappeiner 1997). There is evidence that this is also true for checkerberry (Matlack and Good 1989). Forest floor disturbance that exposes mineral soil enhances survival of salal seedlings (Huffman and others 1994a; Tappeiner and Zasada 1993). Predation of seeds did not appear to be a significant factor in a seedling establishment study in the Oregon coastal range (Tappeiner and Zasada 1993). Under field conditions, growth of salal seedlings is slow; they attained average heights of 2 to 4 cm (.8 to 1.6 in) in 2 years but can grow to 20 cm (7.9 in) (Huffman and others 1994a). Seedlings begin vegetative expansion in 4 to 6 years (Huffman and others 1994a). Young seedlings are susceptible to late spring frost (Sabhasri 1961).

Most field regeneration of wntergreen is vegetative (Bunnell 1990; Huffman and others 1994a; Huffman and Tappeiner 1997; Matlack and Good 1990; Matlack and others 1993; Sabhasri 1961). Checkerberry expands by growth

of rhizomes and layering of creeping stems where conditions permit (Matlack and others 1993; Robinette 1974). Maximum expansion rates can be 10 cm (3.9 in) per year or more (Sobey and Barkhouse 1977). Clones of creeping snowberry develop as a result of layering of prostrate stems; maximum expansion rates range from 2 to 7 cm (.8 to 2.8 in) per year (Sobey and Barkhouse 1977). Rhizome expansion rates of 44 cm (17 in) per year have been reported for salal; the maximum observed was 93 cm (37 in)/year (Huffman and others 1994a). Individual clones of salal can occupy areas up to 29 m² (312 ft²)with up to 218 m (715 ft) of interconnected rhizomes (figure 1) (Huffman and others 1994a). Salal populations rapidly recover after logging (Halpern 1988; Messier 1992; Messier and Kimmins 1991; Stein 1995) and can severely compete with commercially important tree species (Price and others 1986; Weetman and others 1990; Messier and Kimmins 1990). Clonal assemblages persist by vegetative regeneration of aerial shoots that replace older, dying stems (Huffman and others 1994a). Although shade-tolerant, salal loses vigor with increasing overstory density and clones disintegrate into smaller fragments (Huffman and others 1994a). An estimated minimum light requirement for salal survival ranges from 0.3 to 3.3% of full sunlight (Messier and others 1989).

References

- Abrams L. 1951. Illustrated flora of the Pacific States. Volume 3. Stanford, CA: Stanford University Press. 866 p.
- Brown RL, Hafenrichter AL. 1962. Stabilizing sand dunes on the Pacific coast with woody plants. Misc. Pub. 892. Washington, DC: USDA Soil Conservation Service. 18 p.
- Bunnell FL. 1990. Reproduction of salal (*Gaultheria shallon*) under forest canopy, Canadian Journal of Forest Research 20: 91–100.
- Chou YL. 1952. Floral morphology of three species of *Gaultheria*. Botanical Gazette 114: 198–221.
- Curtis JT. 1959. The vegetation of Wisconsin. Madison: University of Wisconsin Press. 657 p.
- Dimock EJ II, Johnson WF, Stein WI. 1974. Gaultheria L., wintergreen. In: Schopmeyer CS, tech. coord. Seeds of woody plants in the United States. Agric. Handbk. 450. Washington, DC: USDA Forest Service: 422, 424
- Dirr MA. 1990. Manual of woody landscape plants: their identification, ornamental characteristics, culture, propagation and uses. Champaign, IL: Stipes Publishing. 1007 p.
- Douglass BS. 1970. Special forest products—1969 harvesting report, Oregon and Washington. Portland, OR: USDA Forest Service, Pacific Northwest Region. 39 p.
- Fernald ML. 1950. Gray's manual of botany. 8th ed. New York: American Book Company. 1632 p.
- Fraser L, Turkington R, Chanway CP. 1993. The biology of Canadian weeds: 102. *Gaultheria shallon* Pursh. Canadian Journal of Plant Science 73: 1233–1247.
- Gleason HA. 1952. Illustrated flora of the northeastern United States and adjacent Canada. Volume 3. Lancaster, PA: Lancaster Press. 589 p.
- Gunther E. 1945. Ethnobotany of western Washington. Seattle: University of Washington Press. 61 p.
- Haeussler S, Coates D. 1986. Autecological characteristics of selected species that compete with conifers in British Columbia: a literature review. Land Mgmt. Rep. 33. Victoria, BC: British Columbia Ministry of Forests. 180 p.
- Halpern CB. 1988. Early successional pathways and the resistance and resilience of forest communities. Ecology 69: 1703–1715.

- Hayes JP, Horvath EG, Hounihan P. 1995. Townsend's chipmunk populations in Douglas-fir plantations and mature forests in the Oregon coast range. Canadian Journal of Zoology 73: 67–73.
- Hemstrom MÁ, Logan SE. 1986. Plant association and management guide, Siuslaw National Forest. R6-Ecol 220-1986A. Portland, OR: USDA Forest Service, Pacific Northwest Region. 121 p.
- Hitchcock CL, Cronquist A, Ownbey M, Thompson JW. 1959. Vascular plants of the Pacific Northwest. Part 4. Seattle: University of Washington Press. 510 p.
- Huffman DW, Tappeiner JC II. 1997. Clonal expansion and seedling recruitment of Oregon grape (*Berberis nervosa*) in Douglas-fir (*Pseudotsuga menziesii*) forests: comparison with salal (*Gaultheria shallon*). Canadian Journal of Forest Research 27: 1788–1793.
- Huffman DW, Tappeiner JC II, Zasada JC. 1994a. Regeneration of salal (Gaultheria shallon) in the central coast range forests of Oregon. Canadian Journal of Botany 72: 39–51.
- Huffman DW, Zasada JC, Tappeiner JC II. 1994b. Growth and morphology of rhizome cuttings and seedlings of salal (Gaultheria shallon): effects of four light intensities. Canadian Journal of Botany 72: 1702–1708.
- MacKinnon A, Pojar J, Coupé R. 1992. Plants of northern British Columbia. Edmonton, AB: Lone Pine Publishing. 352p.
- Martin AC, Zim HS, Nelson AL. 1951. American wildlife & plants. New York: McGraw-Hill Book Co. 500 p.
- Martin P. 1971. Movements and activities of the mountain beaver (Aplodontia rufa). Journal of Mammalogy 52: 717–723.
- Matlack GR, Good RE. 1989. Plant-scale pattern among herbs and shrubs of a fire-dominated coastal plain forest. Vegetatio 82: 95–103.
- Matlack GR, Good RE. 1990. Spatial heterogeneity in the soil seed bank of a mature coastal plain forest. Bulletin of the Torrey Botanical Club 117: 143–152.
- Matlack GR, Gibson DJ, Good RE. 1993. Clonal propagation, local disturbance, and the structure of vegetation: Ericaceous shrubs in the Pine Barrens of New Jersey. Biological Conservation 63: 1–8.
- McKeever DG. 1938. The effect of various methods of treatment on the germination of seeds of some plants valuable for game and erosion purposes [master's thesis]. Moscow, ID: University of Idaho. 132 p.

- McMinn HE. 1970. An illustrated manual of California shrubs. Berkeley: University of California Press. 663 p.
- Messier C. 1992. Effects of neutral shade and growing media on growth, biomass allocation, and competitive ability of Gaultheria shallon. Canadian
- Journal of Botany 70: 2271–2276.

 Messier C, Kimmins JP. 1990. Nutritional stress in *Picea sitchensis* plantations in coastal British Columbia: the effects of Gaultheria shallon and declining site fertility. Water, Air, and Soil Pollution 54: 257-267.
- Messier C, Kimmins JP. 1991. Above- and below-ground vegetation in recently clearcut and burned sites dominated by Gaultheria shallon in coastal British Columbia. Forest Ecology and Management 46: 275–294.
- Messier C, Honer TW, Kimmins IP. 1989. Photosynthetic photon flux density, red:far-red ratio, and minimum light requirement for survival of Gaultheria shallon in western red cedar-western hemlock stands in central British Columbia. Canadian Journal of Forest Research 19:
- Minore D, Weatherly HG. 1994. Riparian trees, shrubs, and forest regeneration in the coastal mountains of Oregon. New Forests 8: 249-263.
- Mirick S, Quinn JA. 1981. Some observations on the reproductive biology of Gaultheria procumbens (Ericaceae). American Journal of Botany 68: 1298-1305.
- Mirov NT, Kraebel CJ. 1937. Collecting and propagating the seeds of California wild plants. For. Res. Note 18. Berkeley, CA: USDA Forest Service, California Forest and Range Experiment Station. 27 p.
- Mirov NT, Kraebel CJ. 1939. Collecting and handling seeds of wild plants. For. Pub. 5. Washington, DC: Civilian Conservation Corps. 42 p.
- Nichols GE. 1934. The influence of exposure to winter temperatures upon seed germination in various native American plants. Ecology 15:
- Pojar J. 1974. Reproductive dynamics of four plant communities of south-
- western British Columbia. Canadian Journal of Botany 52: 1819–1834. Pojar J, MacKinnon A, eds. 1994. Plants of the Pacific Northwest coast. Redmond, WA: Lone Pine Publishing. 527 p.
- Price DT, Black TA, Kelliher FM. 1986. Effects of salal understory removal on photosynthetic rate and stomatal conductance of young Douglas-fir trees. Ćanadian Journal of Forestry Research 16:90–97
- Reader RJ. 1977. Bog ericad flowers: self compatibility and relative attractiveness to bees. Canadian Journal of Botany 55: 2279-2287.
- Rehder A. 1940. Manual of cultivated trees and shrubs hardy in North America. 2nd ed. New York: Macmillan. 996 p.
- Robinette SL. 1974. Checkerberry wintergreen Gaultheria procumbens L. In: Gill JD, Healy WM, eds. Shrubs and vines for northeastern wildlife. Gen. Tech. Rep. NE-9. Radnor, PA: USDA Forest Service, Northeastern Forest Experiment Station: 20-22.

- Rogers CS. 1994. Perennial preservation. American Nurseryman 179: 64-67.
- Rosendahl CO. 1955. Trees and shrubs of the upper Midwest. Minneapolis: University of Minnesota Press. 411 p.
- Sabhasri S. 1961. An ecological study of salal Gautheria shallon Pursh [PhD thesis]. Seattle: University of Washington.
- Schlosser WE, Blatner KA, Chapman RC. 1991. Economic and marketing implications of special forest products harvest in the coastal Pacific Northwest. Western Journal of Applied Forestry 6: 67-72.
- Sobey DG, Barkhouse P. 1977. The structure and rate of growth of the rhizomes of some forest herbs and dwarf shrubs of the New Brunswick-Nova Scotia border region. Canadian Field Naturalist 91: 377-383.
- Stein WI. 1995. Ten-year development of Douglas-fir and associated vegetation after different site preparation on Coast Range clearcuts. Res. Pap. PNW-473. Portland, OR: USDA Forest Service, Pacific Northwest Research Station. 115 p.
- Stiles EW. 1980. Patterns of fruit presentation and seed dispersal in birddisseminated woody plants in the eastern deciduous forest. American Naturalist 116: 670-688.
- Swingle CF, comp. 1939. Seed propagation of trees, shrubs, and forbs for conservation planting. SCS-TP-27. Washington, DC: USDA Soil Conservation Service. 198 p.
- Tappeiner JC II, Zasada JC. 1993. Establishment of salmonberry, salal, vine maple, and bigleaf maple seedlings in the coastal forests of Oregon. Canadian Journal of Forest Research 23: 1775–1780.
- Van Dersal WR. 1938. Native woody plants of the United States: their erosion-control and wildlife values. Misc. Pub. 303. Washington, DC: USDA.
- Viereck LA, Little EL Jr. 1972. Alaska trees and shrubs. Agric. Handbk. 410. Washington, DC: USDA Forest Service. 265 p.
- Weetman GF, Fournier R, Schnorbus Panozzo E, Barker J. 1990. Post-burn nitrogen and phosphorus availability in coastal B.C. cedar/hemlock forests and the use of fertilization and salal eradication to restore productivity. In: Gessel SP, Lacate DS, Weetman GF, eds. Sustained productivity of forest soils. Proceedings, 7th North American Forest Soils Conference, Vancouver, BC; 1988 July 24–28. Vancouver: University of British Columbia.
- White DW, Stiles EW. 1992. Bird dispersal of fruits of species introduced into eastern North America. Canadian Journal of Botany 70: 1689-1696.
- Zasada JC. 1996. Personal observation and unpublished data. Grand Rapids, MN: USDA Forest Service, North Central Research Station.

Ericaceae—Heath family

Gaylussacia baccata (Wangenh.) K. Koch

black huckleberry

Franklin T. Bonner

Dr. Bonner is a scientist emeritus at the USDA Forest Service's Southern Research Station, Mississippi State, Mississippi

Synonym. *Gaylussacia resinosa* (Ait.) Torr. & Gray. **Other common names.** highbush huckleberry, black-snap, huckleberry.

Growth habit, occurrence, and use. Black huckleberry—*Gaylussacia baccata* (Wangh.) K. Koch—is a small deciduous shrub found from Louisiana east to Florida and north to Maine, Iowa, and Manitoba. It is upright and highly branched and reaches heights of 0.3 to 1.2 m at maturity (Vines 1960). The berries are an important food for wild animals (Van Dersal 1938) and are sometimes eaten by humans. The shrub was cultivated as early as 1772 (Bonner and Halls 1974).

Flowering and fruiting. The small, perfect, pinkish flowers appear in May to June, and the berrylike, drupaceous fruits mature in July to September. They are dark reddish to purple when immature and black when mature. Fruits are 6 to 10 mm long and contain 10 one-seeded, bone-colored nutlets that are 1.5 to 2.0 mm in length (Radford and others 1968; Vines 1960) (figures 1 and 2).

Collection, extraction, and storage. Black huckleberry fruits ("berries") may be stripped from the branches by hand or with blueberry rakes any time after they thoroughly ripen. They often persist for several weeks. Seeds may be extracted by macerating the fruits in water and allowing the pulp and empty seeds to float away. Some samples have been reported to have less than 50% filled seeds. Seed yields of 30 g of cleaned seeds/kg (1/2 oz/lb) of fruits have been reported (4 samples), with an average of 780 cleaned seeds/g (22,100/oz) (Bonner and Halls 1974). No seed storage studies have been reported with this species, but the seeds appear to be orthodox in storage behavior. This assumption is supported by a report that seeds stored in sealed bottles at 5 °C for over 2 years did not lose viability (Bonner and Halls 1974).

Figure I—*Gaylussacia baccata*, black huckleberry: exterior view of seed in 2 planes.

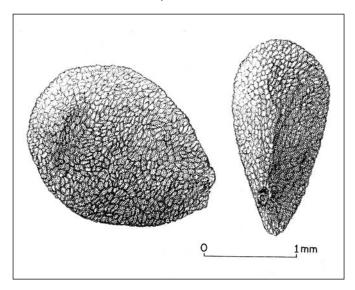
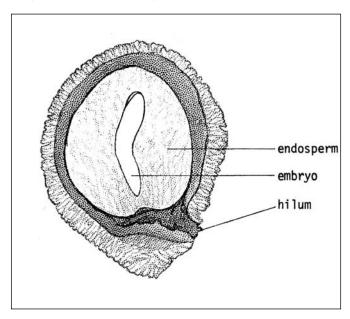
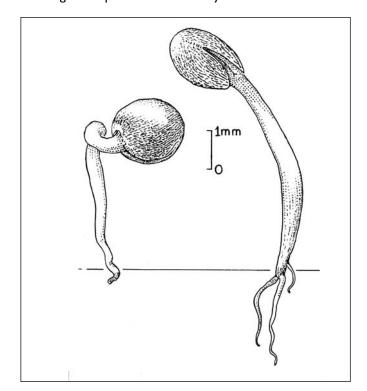


Figure 2—*Gaylussacia baccata*, black huckleberry: longitudinal section through a seed.



Germination. Black huckleberry seeds are dormant and require treatment for good germination. In one test, samples from a 2-year-old seedlot were subjected first to warm stratification in moist peat at diurnally alternating temperatures of 20 to 30 °C for 30 days. Then the temperature was lowered to 10 °C, and 80% of the seeds germinated after 27 days and 96% after 47 days (Bonner and Halls 1974). Germination is epigeal (figure 3).

Figure 3—Gaylussacia baccata, black huckleberry: seedling development at 3 and 9 days



References

- Bonner FT, Halls LK. 1974. Gaylussacia baccata (Wangh.) K. Koch, black huckleberry. In: Schopmeyer CS, tech. coord. Seeds of woody plants in the United States. Agric. Handbk. 450. Washington, DC: USDA Forest Service: 427-428.
- Radford AE, Ahles HE, Bell CR. 1968. Manual of the vascular flora of the Carolinas. Chapel Hill: University of North Carolina Press. 1183 p.
- Van Dersal WR. 1938. Native woody plants on the United States: their erosion-control and wildlife values. Misc. Pub. 303. Washington, DC:
- USDA, 362 p.
 Vines RA. 1960. Trees, shrubs, and woody vines of the Southwest. Austin: University of Texas Press. I 104 p.

Ginkgoaceae—Ginkgo family

Ginkgo biloba L.

ginkgo

Wayne D. Shepperd

Dr. Shepperd is a research silviculturist at the USDA Forest Service's Rocky Mountain Research Station, Fort Collins, Colorado

Other common names. maidenhair-tree. Kew-tree. Growth habit, occurrence, and use. Ginkgo is a monotypic genus native to China, the sole survivor of the ancient family of Ginkgoaceae (Bailey 1923; Dallimore and Jackson 1948; Seward and Gowan 1900). Geologic records indicate that ginkgos have grown on Earth for 150 million years (AGINFO 1994). This tall (<35 m) deciduous, sparsely branched, long-lived tree has been cultivated extensively in the Far East and Europe (AGINFO 1994; Bailey 1923, 1947; Seward and Gowan 1900). The foliage of this broadleaved gymnosperm consists of alternate, simple, fanshaped, leathery leaves 2 to 5 cm long, with forking parallel veination. Ginkgo trees grow in an upright pyramidal form, becoming broader and regular with age (AGINFO 1994). Ginkgo was introduced into North America in 1784 and has generally been successful on good sites in the moist temperate zone of the midwestern and eastern United States and along the St. Lawrence River in Canada (Bailey 1947; Rehder 1940). Ginkgo trees prefer full sunlight and welldrained conditions and are adaptable to many soils, but they are slow to recover from transplanting (AGINFO 1994). The male of the species is valued as an ornamental and shade tree, particularly as a park and street tree (Bailey 1947). Ginkgo is highly resistant to air pollution and can be grown in areas within its introduced range where air pollution damages other species. The cooked seeds are used for food by the Chinese, but the fleshy layer can cause dermatitis (AGINFO 1994; Porterfield 1940).

Flowering and fruiting. The species is dioecious. The catkin-like male flowers appear in late March or early April, and the pistillate flowers appear later in April before leafout (Sakisaka 1927). A single naked ovule ripens into a drupe-like seed with a fleshy outer layer smelling of rancid butter and a thin, smooth, cream-colored, horny inner layer (figures 1 and 2). The fleshy coated seeds are frequently called fruits. They are cast in the fall after the first frost, but

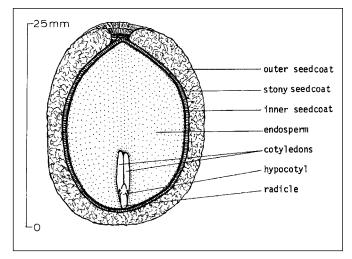
at this time a larger percentage of the seeds have immature embryos and cannot be germinated under normal test conditions (Alexander 1974; Eames 1955; Willan 1985). Embryo development continues while seeds on the ground are exposed to temperatures normally encountered during fall and early winter. Embryo maturation is usually complete about 6 to 8 weeks after the seeds drop (Lee 1956; Maugini 1965). Because of the offensive odor of the outer layer of the seeds, only male clones are recommended for landscape use (AGINFO 1994).

Ginkgo is also capable of reproducing vegetatively. Del Tredici (1992) describes the origin and development of basal chichi, tuber-like callus growths on the lower trunk that originate from superficial meristematic buds (located in the cotyledonary axils of all ginkgo seedlings) that allow clonal regeneration. Within 6 weeks of germination, these buds become embedded in the cortex of the stem and develop below the bark surface. If a traumatic event damages the tree, these buds grow down from the trunk to form basal

Figure I—*Ginkgo biloba*, ginkgo: seeds enclosed in their fleshy outer layers (**far left and right**) and cleaned seeds with fleshy layers removed (**center**).



Figure 2—*Ginkgo biloba*, ginkgo: longitudinal section through a seed



chichi from which both aerial shoots and adventitious roots can grow. Up to 40% of mature trees Del Tredici observed at 1 location in China were multi-stemmed, with 2 or more secondary stems originating from 1 or more basal chichi. This form of vegetative regeneration may have played a role in the remarkable survival of ginkgo since the Cretaceous Period.

Collection, extraction, and storage. Ginkgo trees begin bearing seeds when they reach 30 to 40 years of age (Hadfield 1960; Ponder and others 1981). The flesh-coated seeds may be collected on the ground as they ripen or picked by hand from standing trees from late fall through early winter. Seeds may be prepared for cleaning by covering them with water for several days until the flesh begins to soften (Munson 1986). Food processing blenders can be used to macerate the softened fruits after their metal blades are replaced with plastic tubing propellers. Fruits should be covered with water, then macerated thoroughly in a blender cup using short bursts of the motor. The pulp is then floated away by slowly adding additional water and allowing filled seeds to sink to the bottom of the cup (Munson 1986). About 12.5 kg (27.5 lb) of cleaned seeds can be obtained

from 50 kg (110 lb) of seeds with fleshy layers (Swingle 1939). Cleaned seed density varies from 400 to 1,150 seeds/kg (180 to 520 seeds/lb) (Alexander 1974; Swingle 1939). Cleaned seeds have been kept in ordinary dry storage in both open and closed containers at 5 to 21 °C without any apparent adverse effects (Davis and Henery 1942; Hatano and Kano 1952; Swingle 1939).

Germination. Recommended germination test conditions for ginkgo call for the placement of the seeds, with their coats removed, on the top of or between moist blotters at alternating day/night temperatures of 30 and 20 °C for 30 days (ISTA 1993). Germination tests conducted in moist sand for 60 days using 20 °C nights and 30 °C days ranged from 46% germination for seed collected in October to 90% germination for seed collected in December (Alexander 1974). Germination of untreated seed planted in a soil medium varied from 32 to 85% (Davis and Henery 1942; Swingle 1939). A stratification period of 30 to 60 days at 5 °C before planting has been recommended (Ponder and others 1981), however 1 to 2 months of warm stratification before cold stratification is also advised to allow seeds to fully mature (Dirr and Heuser 1987; Willan 1985).

Nursery practice. Seeds should be sown in the late fall (November), preferably in furrows, and covered with 5 to 8 cm (2 to 3 in) of soil and a sawdust mulch (Alexander 1974; Heit 1967). About half of the viable seeds that are sown will produce usable 2+0 seedlings (Alexander 1974). Ginkgo seedlings grown in artificial growth chambers were able to grow continuously for 20 weeks under a 32 to 25 °C day/night regime (16-hour day-length). This regime produced similar-sized plants as those grown under a 24/17 °C regime for 40 weeks (Flesch and others 1991).

Ginkgo can also be propagated in the nursery from cuttings, although rooted cuttings are slow growing. Cuttings 10 to 15 cm (4 to 6 in) long should be collected from mature trees in midsummer, treated with 8,000 ppm indole-butyric acid (IBA) in solution or in talc, and misted for 7 to 8 weeks (Dirr and Heuser 1987).

References

AGINFO. 1994. Plant database [available at www.ags.udel.edu]. Newark, DE: University of Delaware, College of Agricultural Sciences. Alexander RR. 1974. *Ginkgo biloba* L., ginkgo. In: Schopmeyer CS, tech.

Alexander RR. 1974. Ginkgo biloba L., ginkgo. In: Schopmeyer CS, tech. coord. Seeds of woody plants in the United States. Agric. Handbk. 450. Washington, DC: USDA Forest Service: 429–430.

Bailey LH. 1923. Cultivated evergreens. New York: Macmillan: 177–178.
 Bailey LH. 1947. Standard cyclopedia of horticulture. 2nd ed. New York: Macmillan. 338 p.

Dallimore W, Jackson AB. 1948. Handbook on coniferae. 3rd ed. London: Edward Arnold Co.: 229–233

Davis SH, Henery JT. 1942. A *Xylaria* pathogenic to *Ginkgo biloba* (L.) seeds. Phytopathology 32: 91–92.

Del Tredici P. 1992. Natural regeneration of *Ginkgo biloba* from downward growing cotyledonary buds (basal chichi). American Journal of Botany 79(5): 522–530.

Dirr MÀ, Heuser CW Jr. 1987. The reference manual of woody plant propagation: from seed to tissue culture. Athens, GA: Varsity Press. 239 p. Eames AJ. 1955. The seed and *Ginkgo*. Journal of the Arnold Arboretum 36: 165–170.

Flesch V, Jacques M, Cosson L, Petiard V, Balz JP. 1991. Effects of light and temperature on growth of *Ginkgo biloba* cultivated under controlled long day conditions. Annales des Sciences Forestieres 48:133–147. Hadfield M. 1960. Some notes on the *Ginkgo*. Quarterly Journal of

Forestry 54(4): 331-337.

- Hatano K, Kano T. 1952. A brief report on the afterripening of seeds of *Ginkgo biloba*. Journal of the Japanese Forestry Society 34(2): 369–370.
- Heit CE. 1967. Propagation from seed: 8. Fall planting of fruit and hardwood seeds. American Nurseryman 126(4): 60–69.
- ISTA [International Seed Testing Association]. 1993. International rules for
- seed testing. Rules 1993. Seed Science & Technology 21 (Suppl.): 1–259. Lee CL. 1956. Fertilization in *Ginkgo biloba*. Botanical Gazette 117: 79–100. Maugini E. 1965. Anatomical and histological differences between male and female plants of Ginkgo biloba. Giornale Botanico Italiano 72(2/3):
- 233-242. Munson RH. 1986. Extracting seeds from fleshy fruits. Plant Propagator 32(2): 14-15.
- Ponder HG, Shumack RL, Gilliam CH. 1981. Liners: the first step in shade tree production. American Nurseryman 153(11): 10-11, 54, 64.

- Porterfield W. 1940. Chinese vegetable foods in New York: 11. Seeds of the Ginkgo. New York Botanical Garden Journal 41: 186-188.
- Rehder A. 1940. Manual of cultivated trees and shrubs. 2nd ed. New York: Macmillan. 996 p.
 Sakisaka M. 1927. On the seed bearing leaves of *Ginkgo*. Japanese Journal of
- Botany 4: 219–236. Seward AC, Gowan J. 1900. The maidenhair tree (*Ginkgo biloba* L.). Annals
- of Botany 14(53): 109–164.

 Swingle CF. 1939. Seed propagation of trees, shrubs, and forbs for conservation planting. SCS-TP-27. Washington, DC: USDA Soil Conservation
- Willan RL. 1985. A guide to forest seed handling with special reference to the tropics. For. Pap. 20/2. Rome: FAO.

Fabaceae—Pea family

Gleditsia L.

honeylocust


Franklin T. Bonner

Dr. Bonner is a scientist emeritus at the USDA Forest Service's Southern Research Station, Mississippi State, Mississippi

Growth habit and uses. There are 12 species of Gleditsia, but only the 2 North American species and their natural hybrid are considered here (table 1). Honeylocusts are deciduous trees that are useful for windbreaks, shelterbelts, erosion control, wildlife food, and local wood products (posts and railroad ties) (Blair 1990). There are numerous ornamental selections; the most notable is a thornless variety—G. triacanthos var. inermis—that is widely planted in this country and in Europe (Blair 1990; Dirr and Heuser 1987). Honeylocust has also become highly valued as an agroforestry species in other parts of the world (Davies and Macfarlane 1979; Felker and Bandurski 1979).

Flowering and fruiting. The polygamo-dioecious flowers of honeylocusts are borne in single or densely clustered axillary racemes. Those of waterlocust and honeylocust are greenish in color, whereas flowers of their hybrid are orange-yellow (Vines 1960). Honeylocust fruits are flat, indehiscent, often twisted legumes (pods) 15 to 41 cm in length (Blair 1990) (figure 1). The small, flat, brownish seeds, 8 to 12 mm in length, are embedded in a sweet pulp, the feature that attracts livestock and wildlife to the fruits. Waterlocust legumes are smaller (2.5 to 8 cm), oval-shaped,

Figure I—Gleditsia, honeylocust: legumes of G. triacanthos, honeylocust (top left), G. aquatica, water honeylocust (**bottom left**), and $G \times texana$, Texas honeylocust (**right**).



and pulpless (Vines 1960). Their legumes contain 1 to 3 seeds each, whereas honeylocust legumes may have up to 12. These legume and seed characteristics are the best way to distinguish between the species where both occur together (Brown and Kirkman 1990).

| Scientific name | Common name(s) | Occurrence | Height (m) at maturity | Year first cultivated |
|--------------------|--|---|------------------------|--------------------------|
| G. aquatica Marsh. | waterlocust, swamp honeylocust. | Coastal plain from South Carolina to Texas,N in Mississippi Valley to Missouri, Illinois, & Indiana | 12–18 | 1723 |
| G. × texana Sarg. | Texas honeylocust, Texas locust | Mississippi to E Texas, N in Mississippi Valley to Arkansas & SW Indian | 40 na | 1900 |
| G. triacanthos L. | honeylocust, sweet-locust, thorny-locust | W Pennsylvania to SE South Dakota, S to E Texas & NW Florida; widely planted & naturalized E of Appalachian Mtns from South Carolina to New Englan | 21–43 | 1700 |

The seeds are close to the same size (figure 2) and contain a thin, flat embryo surrounded by a layer of horny endosperm (figure 3). Phenology of flowering and fruiting is summarized in table 2. Seedbearing starts at about age 10, with optimum production between 25 and 75 years (Blair 1990). Good crops are borne almost every year (Bonner and others 1974).

Collection of fruits. Fruit color changes from green to a deep reddish brown, or even brownish black at maturity (Brown and Kirkman 1990; Gordon 1966). Legumes may be picked from the trees after they dry or from the ground after natural dissemination, which may last into late winter (Blair 1990). Collection from the ground should be completed early to avoid losses to wildlife and to disintegration of the legumes in late winter or spring. Moist legumes should be spread for thorough drying before extraction. Tree shakers have been used to collect honeylocust fruits in Russia, with as much as 90 to 100% of the crop recovered (Kiktev and others 1977).

Extraction and storage. Dried legumes may be run through macerators or other mechanical threshers to extract the seeds; hand flailing will also work. The Forest Service macerator can extract 180 to 270 kg (400 to 600 lb) of clean seeds per day (Bonner and others 1974). Small trash can be removed with fans, air-screen cleaners, or water flotation, which will also remove empty, insect-damaged, and incompletely developed seeds. Seeds can be separated from large trash, such as legume fragments, with screens.

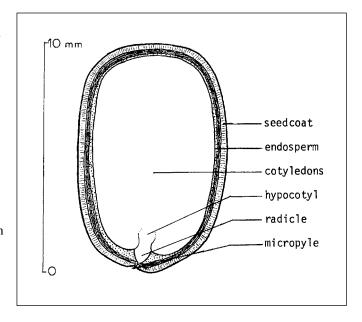
A seed yield of 44 to 77 kg/100 kg (20 to 35 lb/100 lb) of honeylocust legumes and a purity of 95% and soundness of 98% have been reported (Bonner and others 1974). In 36 seed samples of this species, there was an average of 6,100 seeds/kg (2,800/lb) with a range of 3,800 to 9,000 (1,750 to 4,050). Seeds of Texas honeylocust are generally larger, with 4,000 seeds/kg (1,830/lb) in 1 sample (Bonner and others 1974).

Seeds of honeylocust species are orthodox in storage characteristics. Their viability can probably be maintained for many years if seeds are stored at low temperatures with moisture contents below 10%, although no long-term storage studies have been done. The food reserves in the seeds are primarily carbohydrates and proteins (Felker and Bandurski 1977; Mazzini and Cerezo 1979).

Figure 2—Gleditsia, honeylocust: seeds of G. aquatica, waterlocust (**top**); G. x texana, Texas honeylocust (**middle**); G.triacanthos, honeylocust (**bottom**).



Figure 3—*Gleditsia*, honeylocust: longitudinal section through a seed.



Pregermination treatments. The hard seedcoats of honeylocusts must be treated to make them permeable before germination can occur. Soaking the seeds in either concentrated sulfuric acid or hot water has been used, but

| Species | Flowering | Fruit ripening | Seed dispersal |
|----------------|-----------|----------------|------------------|
| G. aquatica | May–June | Aug-Oct | Sept-Dec |
| G. × texana | Apr-May | Aug-Sept | Sept-Dec |
| G. triacanthos | May-June | Sept-Oct | Sept-late winter |

the acid treatment has been much more effective. Soaking time in acid must be determined for each seedlot because of variation in seedcoat hardness due to genetic or developmental differences. Several studies have shown that anywhere from 1 to 2 hours is ideal for acid scarification of fully matured honeylocust (Heit 1942; Liu and others 1981). Seeds collected while they are slightly immature will have thinner seedcoats and may be damaged by the acid treatments that work for fully mature seeds. In fact, seeds collected when legumes still show some green areas can often be germinated without any pretreatment. This practice is not recommended, however, because the immature seedcoats are not effective barriers against disease. When the hot water treatment is used, the seeds are placed in 3 to 4 times their volume of water at 85 to 90 °C. Seeds and water are allowed to cool to room temperature or until the seeds swell. The imbibed seeds should be sown promptly, as they will not store well in this imbibed condition.

For pretreatment of small seedlots, as in germination testing, nicking with a knife or burning with a heated needle are both excellent methods (Singh and others 1991). Tests with other legumes (Stubsgard 1986) have indicated that seeds treated with a hot needle can be returned to storage without any problems, and this may be true with honeylocust seeds as well.

Germination tests. Recommendations for official tests call for testing scarified seeds at a constant 20 °C on moist blotter for 21 days (AOSA 1993). Alternating temperatures of 20 and 30 °C also have been used with great success on moist blotters (Singh and others 1991). In 22 tests in other media, pretreated seeds of honeylocust were germinated in a mixture of sand, peat, and soil at 30 °C under light for about 8 hours each day and at 21 °C during the dark period of each 24 hours. Germination ranged from 45 to 99% after 9 and 20 days and averaged 75% in 40 days (Bonner and others 1974).

Nursery practice. Pretreated seeds can be drilled in rows 15 to 25 cm (6 to 10 in) apart and covered with soil to a depth of 12 to 19 mm ($\frac{1}{2}$ to $\frac{3}{4}$ in). A sowing rate of 33 to 49 seeds/linear m (10 to 15/ft) is recommended (Bonner and others 1974). Mechanical broadcasting of seeds is also feasible. With either method, a desirable seedbed density is 160 to 215 seedlings/m² (15 to 20/ft²) (Williams and Hanks 1976). Seedlings should reach suitable size for field planting in 1 year. Vegetative propagation by hardwood cuttings is extremely difficult, but root cuttings have been quite successful. Budding is also practiced successfully on ornamental varieties (Dirr and Heuser 1987).

References

- AOSA [Association of Official Seed Analysts]. 1993. Rules for testing seeds. Journal of Seed Technology 16(3): 1–113
- Blair RM. 1990. Gleditsia triacanthos L., honeylocust. In: Burns RM, Honkala BH, tech. coords. Silvics of North America. Volume 2, Hardwoods. Agric. Handbk. 654. Washington, DC: USDA Forest Service: 358-364.
- Bonner FT, Burton JD, Grigsby HC. 1974. Gleditsia L., honeylocust, In: Schopmeyer CS, tech. coord. Seeds of woody plants in the United States. Agric. Handbk. 450. Washington, DC: USDA Forest Service: 431–433.
- Brown CL, Kirkman LK. 1990. Trees of Georgia and adjacent states. Portland, OR: Timber Press. 292 p.
- Davies DJG, Macfarlane RP. 1979. Multiple-purpose trees for pastoral farming in New Zealand: with emphasis on tree legumes. New Zealand Agricultural Science 13(4): 177-186 [Forestry Abstracts 42(1): 252;
- Dirr MA, Heuser CW. 1987. The reference manual of woody plant propa-
- gation. Athens, GA:Varsity Press. 239 p.
 Felker P, Bandurski RS. 1977. Protein and amino acid composition of tree legume seeds. Journal of the Science of Food and Agriculture 28: 791-797
- Felker P, Bandurski RS. 1979. Uses and potential uses of leguminous trees for minimal energy input agriculture. Economic Botany 33(2): 172–184.
- Gordon D. 1966. A revision of the genus Gleditsia (Leguminosae) [PhD dissertation]. Bloomington: Indiana University. 114 p.

- Heit CE. 1942. Acid treatment of honey locust. Notes For. Invest. 42. Albany: New York Conservation Department. np.
- Kiktev YN, Mitrofanov AS, Gaziev FM. 1977. [Machine for collecting seeds from standing trees]. Lesnoe Khozyaistvo 7: 56–57 [Forestry Abstracts 39(7): 2764; 1978].
- Little EL Jr. 1979. Checklist of United States trees (native and naturalized). Agric. Handbk. 541. Washington, DC: USDA Forest Service. 375 p.
- Liu NY, Khatamian H, Fretz TA. 1981. Seed coat structure of three woody legume species after chemical and physical treatments to increase seed germination. Journal of the American Society for Horticultural Science 106: 691-694.
- Mazzini MN, Cerezo AS. 1979. The carbohydrate and protein composition of the endosperm, embryo and testa of the seed of Gleditsia triacanthos. Journal of the Science of Food and Agriculture 30: 881-891.
- Singh DP, Hooda MS, Bonner FT. 1991. An evaluation of scarification methods for seeds of two leguminous trees. New Forests 5: 139-145.
- Stubsgard F. 1986. Pretreatment of Acacia and Prosopis seed: two mechanical methods. Tech. Note 27. Humlebaek, Denmark: DANIDA Forest Seed Centre. 8 p.
- Vines RA. 1960. Trees, shrubs, and woody vines of the Southwest. Austin: University of Texas Press. 1104 p.
- Williams RD, Hanks SH. 1976. Hardwood nurseryman's guide. Agric. Handbk. 473. Washington, DC: USDA Forest Service. 78 p.

Theaceae—Tea family

Gordonia lasianthus (L.) Ellis loblolly-bay

Franklin T. Bonner

Dr. Bonner is a scientist emeritus at the USDA Forest Service's Southern Research Station, Mississippi State, Mississippi

Other common names. holly-bay, gordonia, bay, tan bay, black laurel.

Growth habit, occurrence, and use. Loblolly-bay—Gordonia lasianthus (L.) Ellis—is a small to medium-sized evergreen tree that occurs on swampy sites on the Atlantic Coastal Plain from Albermarle Sound in North Carolina south to central Florida, with separate populations in southern Alabama and Mississippi (Gresham and Lipscomb 1990; Little 1979). This relatively slow-growing tree can attain a height of 23 m on rich sites but is shrubby on poorer ones. Although its bark was once used locally for tanning leather, loblolly-bay has little commercial value now except as an ornamental (Brown and Kirkman 1990).

Flowering and fruiting. The perfect, showy, white flowers open for 2 to 3 days in May to August; 7 to 8 cm wide, they are borne singly on long stalks in axillary clusters. Pollination is primarily by insects. The fruits are ovoid, woody capsules 12 mm in diameter and 20 mm long (figure 1); they contain from 10 to 40 small, square, winged seeds about 1.5 mm long (figures 2 and 3). The capsules turn brown as they mature in September or October, and most seeds are disseminated by wind by mid-December (Brown and Kirkman 1990; Gresham and Lipscomb 1990; Vines 1960).

Collection, extraction, and storage. Capsules should be collected when they turn brown in the fall. They can be opened with air-drying, and the seeds are then easily extracted by shaking. There are 264,550 to 332,895 dry seeds/kg (120,000 to 151,000/lb) (Gresham and Lipscomb 1990). No storage data are available for this species, but the nature of the seeds suggests that they are orthodox and can be stored easily at low temperatures and low seed moisture contents.

Germination and nursery practices. Loblolly-bay seeds have no dormancy and will germinate readily when sown (Dirr and Heuser 1987). There are no published rec-

ommendations for germination testing, but the ease of germination suggests that the common alternating regime of 20/30 °C would suffice. Germination of 70 to 80% within 10 days in petri dishes in sunlight has been reported (Gresham and Lipscomb 1990). Germination is epigeal. This species is also very easy to propagate vegetatively. Cuttings taken in June through August rooted 90 to 100% in peat—perlite and mist with 3,000 ppm of IBA applied (Dirr and Heuser 1987).

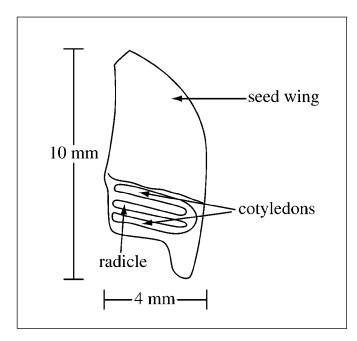
Figure I—Gordonia lasianthus, loblolly-bay: capsules.



Figure 2—Gordonia lasianthus, loblolly-bay: seeds.



Figure 3—Gordonia lasianthus, loblolly-bay: longitudinal section of a seed.



References

Brown CK, Kirkman LK. 1990. Trees of Georgia and adjacent states.
Portland, OR: Timber Press. 292 p.
Dirr MA, Heuser CW Jr. 1987. The reference manual of woody plant propagation. Athens, GA: Varsity Press. 239 p.
Gresham CA, Lipscomb DJ. 1990. Gordonia lasianthus (L.) Ellis, loblolly-bay.
In: Burns RM, Honkala BH, tech. coords. Silvics of North America. Volume 2. Hardwoods. Agric. Handbk. 654. Washington, DC: USDA Forest

Service: 365–369.
Little EL, Jr. 1979. Checklist of United States trees (native and naturalized).
Agric. Handbk. 541. Washington, DC: USDA Forest Service. 375 p.
Vines RA. 1960. Trees, shrubs and woody vines of the Southwest. Austin:

University of Texas Press. I 104 p.

Chenopodiaceae—Goosefoot family

Grayia spinosa (Hook.) Moq. spiny hopsage

Nancy L. Shaw, Marshall R. Haferkamp, and Emerenciana G. Hurd

Dr. Shaw is a research botanist at the USDA Forest Service's Rocky Mountain Research Station, Forestry Sciences Laboratory, Boise, Idaho; Dr. Haferkamp is a rangeland scientist at the USDA Agricultural Research Service's Fort Keogh Livestock and Range Research Laboratory, Miles City, Montana; Dr. Hurd retired from the USDA Forest Service's Rocky Mountain Research Station

Growth habit, occurrence, and use. The genus *Grayia* Hook. & Arn., named for the American botanist Asa Gray, contains a single species—spiny hopsage (table 1). Plants are erect to rounded, summer-deciduous shrubs 0.3 to 1.2 (1.5) m tall. Branches are divergent and thorn-tipped, with whitish gray to brownish bark that exfoliates in long strips. Leaves are gray-green, alternate, entire, and fleshy, sometimes turning bright red before abscising. Pubescence of young twigs and leaves consists of simple or stellate hairs. Prominent globose, gray-green overwintering leaf buds develop prior to summer leaf fall.

Widely distributed in the western United States (table 1), spiny hopsage is a common associated species in Wyoming big sagebrush, salt desert shrub, pinyon–juniper, Mojave Desert, and Great Basin–Mojave Desert transition communities, but it rarely grows in monocultures (Welsh and others 1987). The species occurs at elevations ranging from 160 to 2,130 m on soils that are silty to sandy, neutral to strongly basic, and often high in calcium. It also grows on sand dunes. Growth and nutrient content of vegetation growing near spiny hopsage are enhanced by the accumulation of litter rich in potassium and other cations (Rickard and Keough 1968).

Spiny hopsage provides cover for birds and other small animals; spring and early summer forage for big game and livestock, and soil stabilization on gentle to moderate slopes (McCullough 1969; USDA SCS 1968). The species was first cultivated in 1897 (Rehder 1940).

Geographic races and hybrids. Spiny hopsage is tetraploid (4x = 36) (McArthur and Sanderson 1984). Natural hybridization between spiny hopsage and related members of the Chenopodiaceae has not been observed. However, Drobnick and Plummer (1966) were successful in fertilizing female flowers of fourwing saltbush—*Atriplex canescens* (Pursh) Nutt.—with spiny hopsage pollen and obtaining viable progeny.

Flowering and fruiting. Plants are monoecious or dioecious, with the percentage of each varying among populations (Goodrich and Neese 1986; McArthur and Sanderson 1984). Inflorescences develop on floral shoots that die back following fruit dispersal. Flowers are inconspicuous. Staminate flowers, each consisting of a 4- or 5-lobed perianth and 4 or 5 stamens, develop in glomerate spikes. Pistillate flowers develop in dense bracteate spikes, racemes, or panicles with 1 to several flowers in the axil of each bract. Some flowers are commonly vestigial. Each flower

| Scientific name & synonym(s) | Common name(s) | Occurrence |
|--|--|--|
| G. spinosa (Hook.) Moq. Chenopodium spinosum Hook. G. polygaloides Hook. & Arn. Eremosemium spinosum Greene Atriplex grayii Collotzi A. spinosa (Hook.) Collotzi | spiny hopsage, applebush, grayia, Gray's saltbush, hopsage, horsebush, saltbrush, spiny-sage, wintersage | E-central & SE Washington, E Oregon, S & central Idaho, S Montana, Nevada, Utah, W Wyoming W Colorado, E & S California, & N Arizona |

consists of a single pistil enclosed in 2 cordate to orbicular bracteoles united along their length except for a minute apical opening. Bracteoles enlarge in fruit, forming a papery, dorsally wing–margined sac 9 to 15 mm in diameter (Shaw and others 1996) (figure 1). Mature bracteoles are white, green, or parchment-colored and are sometimes suffused with pink or red.

Fruits are utricles with the thin, papery pericarp free from the seed (Shaw and others 1996) (figure 2). Seeds are vertical, disk-shaped, and 1 to 2 mm in diameter (figure 3). The seedcoat consists of a thin, dark brown outer layer and a tough, elastic inner layer. A well-developed embryo with pale yellow cotyledons and an elongate, inferior radicle encircles the perisperm (figure 4).

During a prolonged drought, spiny hopsage shrubs developing from a southern Idaho seeding began flowering in the 4th year (Shaw 1992b). Flowering occurs in late winter or early spring (table 2) and may be triggered by photoperiod (Ackerman and Bamberg 1974). Flowers are wind-

Figure I—Grayia spinosa, spiny hopsage: bracted utricle



Figure 2—*Grayia spinosa*, spiny hopsage: utricle.



Figure 3—Grayia spinosa, spiny hopsage: seeds.

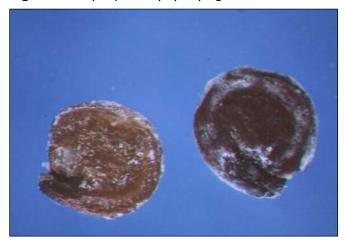
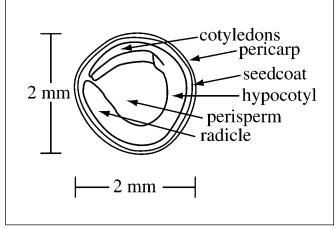


Figure 4—*Grayia spinosa*, spiny hopsage: longitudinal section through a seed.



pollinated. Fruits mature in late spring or early summer and are usually dispersed within 1 or 2 weeks. High winds accompanying summer storms can rapidy remove all mature fruits. Herbage, flower, and fruit production are dependent upon the availability of soil water and other environmental factors and vary widely among years (Rickard and Warren 1981; Wallace and Romney 1972). In dry years, plants may remain dormant, producing neither leaves nor flowers.

Collection of fruits. Size and quality of the developing seed crop at prospective collecting sites should be estimated prior to the harvest season. Mature utricles can be harvested by hand-stripping or by beating the shrubs with paddles or tennis rackets. Freshly harvested utricles should be spread in a thin layer over drying racks or screens in an enclosed area with good ventilation. Utricles dried outdoors or in open buildings must be covered with netting or wire screens as they are easily scattered by light breezes. The hygroscopic bracts absorb water rapidly if exposed to environments with increased humidity.

Seed extraction and cleaning. Preliminary separation of harvested seedlots with an air-screen machine removes twigs, large leaves, and other coarse material. Some empty bracts can also be separated by this process. Bracteoles may be removed, if necessary, by threshing them with a hammer-mill (King 1947) or a barley de-bearder (Jorgensen 1992). A seed scarifier, seed de-winger, or rubbing board may be used to thresh small collections (Shaw and Haferkamp 1990). Threshing generally results in complete removal of bracteoles and partial to complete removal of the pericarp, leaving seeds as the product. Some embryos may be damaged during threshing as the radicle tip is vulnerable to abrasion (figure 4).

Threshed seeds may be separated from chaff using an air-screen machine or a seed blower. Removing the chaff is necessary only when it is desirable to reduce bulk for storage or shipping. Otherwise, the chaff can serve as a diluent for the small seeds as it will feed through most seeding mechanisms when dry. Smith (1974) obtained 1.2 kg (2.6 lb) of cleaned seeds from 45.4 kg (100 lb) of fruits. Number of bracted utricles and seeds per weight and seed fill data are provided in table 3.

Storage. Kay (1976) and Kay and others (1977, 1984, 1988) found that total germination percentage of seeds dried to a water content of 5.1% and stored at -15 or 4 °C or room temperature in sealed glass containers containing a sil-

ica gel desiccant did not decline from the initial value of 42% after 14 years (Kay 1976; Kay and others 1977, 1984, 1988). Germination of air-dried seeds stored in cloth bags in a warehouse decreased to about 20% after 1.5 years and to 0% after 7 years. All germination tests were conducted at 15 °C. Thus, for long-term storage, it is recommended that seeds be dried to a water content below 10% and kept in sealed containers.

Pre-germination treatments and germination tests.

Dormancy of freshly harvested utricles of many woody chenopods can be reduced by dry after-ripening, whereas the response to wet prechilling and temperature is regulated by the environmental conditions in which they were produced (Ansley and Abernethy 1985; Kay and others 1988; Springfield 1972). However, the response of spiny hopsage seeds to dry after-ripening is poorly known and may vary with seedlot and with seed age. Shaw and others (1994) found that field germination and seedling establishment of 2 spiny hopsage seed collections from the northern shrub steppe were similar after 2 and 4 years of dry storage at room temperature. By contrast, King (1947) found that an additional 2 years of dry after-ripening decreased the wet prechilling (5 °C) requirement for eastern Washington seeds from 12 weeks for 4-year-old seeds to 2 weeks for 6-yearold seeds.

Spiny hopsage seeds produced in the northern shrub steppe generally have a requirement for wet prechilling; seeds produced in the Mojave Desert do not (Shaw 1992a;

| Table 2—Grayia spinosa, spiny hopsage: phenology of flowering and fruiting | | | | | |
|--|--------------|----------------|----------------|--|--|
| Location | Flowering | Fruit ripening | Seed dispersal | | |
| Northern Mojave Desert, Nevada | Mar | Mar | Mar | | |
| Great Basin, Mojave Transition Desert, Nevada | Feb-April | Mar-Apr | Apr | | |
| Book Cliffs, Colorado | Mar-May | May . | May–June | | |
| Great Basin, Nevada | April & June | May & July | May & Aug | | |
| Sagebrush steppe, Oregon & Idaho | April-May | May-June | May-June | | |

Sources: Ackerman and Bamberg (1974), Ackerman and others (1980), Blauer and others (1976), Branson and others (1967), Everett and others (1980), Goodrich and Neese (1986), Plummer and others (1968), Shaw (1992b), Wallace and Romney (1972).

| Table 3— <i>Grayia spinosa</i> , spiny hopsage: | fruit and seed numbers per weight |
|--|-----------------------------------|
| | |

| | | Seeds/weight | | | |
|-------------------------|-----------------|-------------------|-----------------|-----------|---------|
| Bracted utricles/weight | | Range | | Average | |
| /kg | /lb | /kg | /lb | /kg | /lb |
| 337,000–447,000 | 152,900–202,800 | 339,000–930,000 | 153,800-421,800 | 500,000 | 227,000 |
| _ | _ | 692,600-1,031,600 | 314,200–468,000 | 1,219,500 | 553,200 |

Sources: Belcher (1985), Kay and others (1977), King (1947), Plummer and others (1968), Shaw (1992b), Smith (1974), Swingle (1939). **Note:** Filled seeds (%) = 18 to 95.

Wallace and Romney 1972; Wood and others 1976). Shaw (1992a) examined the effect of 45 days of wet prechilling at 3 to 5 °C on 2 northern shrub steppe collections. Prechilled bracted utricles and cleaned seeds of each collection were incubated over a wide range of constant (10, 15, 20, 25 or 30 °C) and alternating (8/16 hours) temperatures (15/5 °C and 10/2 °C). Prechilling increased germination from 9 to 64% and reduced days required to reach 50% germination from 40 to 29. Based on these results, she recommended 1 to 2 months of wet prechilling for northern shrub steppe seedlots.

Wood and others (1976) examined the germination response of 4 Nevada (Great Basin) and 1 California (Mojave Desert) spiny hopsage seedlots at 5 constant and alternating temperatures. Prechilling was not required as the seeds were nondormant. After 1 week, germination of seedlots incubated at constant temperatures was greatest at 10 and 15 °C (66 to 74%). For a seedlot collected at Dayton, Nevada, a 5 °C low temperature alternating with high temperatures between 10 and 30 °C, inclusive (8/16 hours alternations), provided the greatest germination percentages (85 to 90%). Maximum seedling elongation for this seedlot occurred after 1 week at 5, 20/15, 20, or 25/5 °C.

Wood and others (1976) also found that the presence of bracts did not affect germination of seeds collected in Nevada and California that were exposed to favorable incubation conditions. At low water potentials, greater germination of bracted utricles compared to seeds was attributed to the presence of the hygroscopic bracteoles. Shaw (1992a) found that prechilling enhanced subsequent germination of seeds more than bracted utricles from northern shrub steppe populations when placed under favorable incubation conditions and speculated that enhancement might be due to improved oxygen uptake by the seeds.

The following techniques and criteria (with instructions) are recommended for laboratory analyses by Belcher (1985), Dueleheimer (1992), and Shaw (1992a):

Germination—Incubate seeds at 15/5 °C (8 hours/16 hours) or 15 °C. First count is taken at 7 days, last count at 14 days. Wet prechilling for 30 to 60 days at 3 to 5 °C is recommended for northern populations. Normal seedlings are epigeal, with a thin, 10- to 15-mm-long hypocotyl; small, narrow cotyledons; short epicotyl; and well-developed roots hairs (figure 5).

Embryo excision—Soak seeds in water at 28 °C for 12 hours, then drain; excise embryos with sharp needles. Spiny hopsage embryos germinate rapidly at 15/5 or 15 °C. Evaluate as described for germination of seeds.

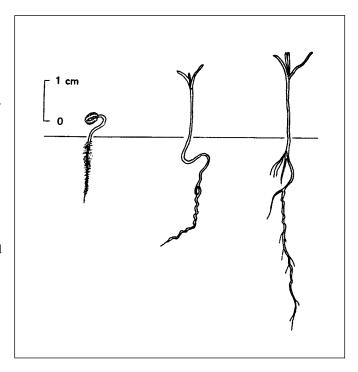
Viability testing—Soak seeds in water at 28 °C for 12 hours, then drain; pierce seeds through perisperm with a sharp probe or needle; soak in a 1% 2,3,5-triphenyl tetrazolium chloride solution for 4 to 8 hours at 28 °C. Excise embryos with sharp needles and evaluate as described by Peters (2000) for members of the Chenopodiaceae.

X-radiography—Shoot at 12 kV for 30 seconds with Kodak® AA film and Industrex® paper or at 12 kV for 60 seconds with Polaroid® film. Filled, empty, and abnormal development will be visible.

Nursery practice. Container stock can be grown using planting media as described by Augustine and others (1979), Ferguson (1980), and Ferguson and Monsen (1974). Seeds should be wet prechilled, if necessary.

Bareroot stock of northern spiny hopsage populations may be produced by fall-seeding to permit early spring germination (Shaw 1992a, Shaw and Haferkamp 1990). This treatment maximizes the period of active seedling growth prior to leaf abscission and the onset of summer dormancy. Spring seedings of prechilled seeds generally have not been successful as it is difficult to prepare and plant the nursery beds early enough in the season. Seedlings developing from fall plantings generally produce a branched shoot and a taproot system with few lateral roots during the first growing season. Plants may attain adequate size for lifting as 1+0 stock, or they may be allowed to grow for an additional sea-

Figure 5—*Grayia spinosa*, spiny hopsage: seedling development at 1, 9, and 14 days after germination.



son, during which time they develop a more extensively branched root system. Bareroot seedlings must be lifted, packed, and handled with care as stems and branches are brittle and break easily. For prolonged storage, seedlings should be stored at -2 °C in paper nursery bags packed in waxed cardboard boxes to reduce desiccation and mold problems (Beall 2000).

Dormant bareroot spiny hopsage seedlings or container stock should be planted as soon as the ground thaws and before native shrubs in the vicinity of the planting site break dormancy. Removal of competing vegetation is critical to survival of the shrub seedlings. Container stock has been established using supplemental water the first year (Ferguson and Frischknecht 1981, 1985; Frischknecht and Ferguson 1984; Hunter and others 1980; Romney and others 1971; Tueller and others 1974; Wallace and Romney 1974; Wallace and others 1980). Hunter and others (1980) recommended protecting seedlings with chicken-wire sleeves to reduce seedling predation in areas with high rodent or rabbit densities.

Direct seeding. In the commercial trade, "cleaned seeds" may mean bracted utricles from which coarse debris has been removed or seeds that have been separated from the bracteoles, pericarp, and extraneous debris. Either bracted utricles or seeds may be planted, but it is important to know which structure one is using. Bulk is considerably greater for bracted utricles, whereas purity and viability are generally greater for seeds. When bracted utricles ("fluffy" seeds) are being planted, a conventional drill seeder with an agitator or a drill with a separate seed box and agitator are needed to ensure uniformity of flow. Seeds may be planted with most conventional seeders. Regulating the seeding rate for the small seeds may be difficult unless they are sown

through a drill with precision seeding regulation or mixed with either a diluent or seeds of other shrubs.

Broadcasting without covering the seeds is not recommended. However, seeds or bracted utricles can be broadcast-seeded if they are incorporated into the soil by harrowing. Wood and others (1976) found emergence from broadcast seeding on a rough seedbed was greater from bracted utricles (18%) than from seeds (0%) in a greenhouse study. However, emergence of both bracted utricles and seeds was greater and similar (50%) from a 5-mm planting depth.

Spiny hopsage has been planted in southern Idaho in late fall or winter by direct seeding or by broadcasting and covering. Seeds are thereby exposed to cool, wet seedbed environments, permitting early spring emergence when soil water conditions are favorable for growth prior to the onset of summer drought (Shaw and others 1994). Some seeds not encountering favorable soil water conditions for germination may enter secondary dormancy. Shaw and Haferkamp (1990) found seedling density was greater on rough seedbeds than on smooth seedbeds in early spring, perhaps because of improved microsite conditions. First-year establishment ranged from 0 to 24% of viable seeds planted from early fall to late spring on rough and smooth seedbeds. Seedling predators included seed harvester ants (Pogonomyrmex salinus Olsen) and nymphs of an unidentified plant bug (Melanotrichus spp.).

Microenvironmental conditions in prepared seedbeds differ sharply from those in natural seedbeds as spiny hop-sage seedlings usually establish beneath nurse plants (Manning and Groeneveld 1990; Shaw and Haferkamp 1990). Consequently, spiny hopsage establishment may be enhanced by mulching or water catchment techniques that moderate soil water and temperature conditions.

References

- Ackerman TL, Bamberg SA. 1974. Phenological studies in the Mojave Desert at Rock Valley (Nevada Test Site). In: Leith H, ed. Phenology and seasonality modeling, ecological studies. New York: Springer-Verlag 8: 215–226.
- Ackerman TL, Romney EM, Wallace A, Kinnear JE. 1980. Phenology of desert shrubs in southern Nye County, Nevada. Great Basin Naturalist Memoirs 4: 4–23.
- Ansley RJ, Abernethy RH. 1985. Environmental factors influencing Gardner saltbush seed dormancy alleviation. Journal of Range Management 38: 331–335.
- Augustine G, Augustine J, Bach D, Backhaus R, Corgan J, and others 1979.

 Soil mixes for greenhouse and nursery growth of desert plants. Desert Plants 1: 82–88.
- Beall K. 2000. Personal communication. Boise, ID: USDA Forest Service, Boise National Forest, Lucky Peak Nursery.
- Belcher E. 1985. Handbook on seeds of browse-shrubs and forbs. Tech. Pub. R8-8. Atlanta: USDA Forest Service, Southern Region. 246 p.

- Blauer AC, Plummer AP, McArthur ED, Stevens R, Giunta BC. 1976. Characteristics and hybridization of important Intermountain shrubs: 2. Chenopod family. Res. Pap. INT-335. Ogden, UT: USDA Forest Service, Intermountain Forest and Range Experiment Station. 78 p.
- Branson FA, Miller RF, McQueen IS. 1967. Geographic distribution and factors affecting the distribution of salt desert shrubs in the United States. Journal of Range Management 20: 287–296.
- Collotzi AW. 1966. Investigations in the genus *Grayia*, based on chromatographic, morphological, and embryological criteria [MS thesis]. Logan: Utah State University. 42 p.
- Dayton WA. 1931. Important western browse plants. USDA Misc. Pub. 101. Washington, DC: USDA. 214 p.
- Drobnick R, Plummer AP. 1966. Progress in browse hybridization in Utah. Proceedings of the Conference of Western State Game and Fish Commissioners 46: 211–213.
- Dueleheimer C. 1992. Unpublished data. Boise: Idaho State Seed Laboratory.

- Everett RL, Tueller PT, Davis JB, Bruner AD. 1980. Plant phenology in galleta-shadscale and galleta-sagebrush associations. Journal of Range Management 33: 446-450.
- Ferguson RB. 1980. Potting media for Atriplex production under greenhouse conditions. Res. Note INT-301. Ogden, UT: USDA Forest Service, Intermountain Forest and Range Experiment Station. 7 p. Ferguson RB, Frischknecht NC. 1981. Shrub establishment on reconstruct-
- ed soils in semiarid areas. In: Stelter LH, DePuit EJ, Mikol SJ, tech. coords. Shrub establishment on disturbed arid and semiarid lands; 1980 December 2-3; Laramie, WY. Cheyenne: Wyoming Game and Fish Department: 57-62.
- Ferguson RB, Frischknecht NC. 1985. Reclamation on Utah's Emery and Alton coal fields: techniques and plant materials. Res. Pap. INT-335. Ogden, UT: USDA Forest Service, Intermountain Forest and Range Experiment Station. 78 p.
- Ferguson RB, Monsen SB. 1974. Research with containerized shrubs and forbs in southern Idaho. In: Tinus RW, Stein WI, Balmer WE, eds. Proceedings, North American Containerized Forest Tree Seedling Symposium; 1974 August 26–29; Denver, CO. Pub. 68. Lincoln, NB: Great Plains Agricultural Council: 349-358.
- Frischknecht NC, Ferguson RB. 1984. Performance of Chenopodiaceae species on processed oil shale. In:Tiedemann AR, McArthur ED, Stutz HC, Stevens R, Johnson KL, comps. Proceedings, Symposium on the Biology of Atriplex and Related Chenopods; 1983 May 2-6; Provo, UT. Gen. Tech. Rep. INT-172. Ogden, UT: USDA Forest Service, Intermountain Forest and Range Experiment Station: 293-297
- Goodrich S, Neese E. 1986. Uinta Basin flora. Ogden, UT: USDA Forest Service, Intermountain Region, Ashley National Forest; and USDI Bureau of Land Management, Vernal District. 320 p.
- Hitchcock CL, Cronquist A. 1973. Flora of the Pacific Northwest. Seattle:
- University of Washington Press. 730 p. Hunter RB, Wallace A, Romney EM. 1980. Fencing enhances shrub survival and growth for Mojave Desert revegetation. Great Basin Naturalist Memoirs 4: 212-215.
- Jorgensen K. 1992. Unpublished data. Ephraim: Utah Division of Wildlife Resources.
- Test of seeds of Mojave Desert shrubs. Prog. Rep. BLM con-Kay BL. 1976. tract 535000-CT4-2(N). Davis: University of California. 48 p.
- Kay BL, Graves WL, Young JA. 1988. Long-term storage of desert shrub seed. Mojave Reveg. Notes 23. Davis: University of California. 22 p.
- Kay BL, Pergler CC, Graves WL. 1984. Storage of seed of Mojave Desert shrubs. Journal of Seed Technology 9: 20-28.
- Kay BL, Ross CM, Graves WL. 1977. Hop-sage. Mojave Reveg. Note 6. Davis: University of California. 5 p.
- King JE. 1947. The effect of various treatments to induce germination of seed of some plants valuable for soil conservation and wildlife [MS thesis]. Moscow, ID: University of Idaho. 97 p.
- Manning SJ, Groeneveld DP. 1990. Shrub rooting characteristics and water acquisition on xeric sites in the western Great Basin. In: McArthur ED, Romney EM, Smith SD, Tueller PT, comps. Proceedings, Symposium on Cheatgrass Invasion, Shrub Die-off, and Other Aspects of Shrub Biology and Management; 1989 April 5-7; Las Vegas, NV. Gen. Tech. Rep. INT-276. Ogden, UT: USDA Forest Service, Intermountain Research Station: 238-244.
- McArthur ED, Sanderson SC. 1984. Distribution, systematics, and evolution of the Chenopodiaceae. In: Tiedemann AR, McArthur ED, Stutz HC, Stevens R, Johnson KL, comps. Proceedings, Symposium on the Biology of *Atriplex* and Related Chenopods; 1983 May 2–6; Provo, UT. Gen. Tech. Rep. INT-172. Ogden, UT: USDA Forest Service, Intermountain Forest and Range Experiment Station: 14-24.
- McCullough DR. 1969. The Tule elk: its history, behavior, and ecology. Pub. Zool. 88. Berkeley: University of California Press. 191 p.

- Peters J, ed. 2000. Tetrazolium testing handbook. Contrib. 29. In: Handbook on seed testing. [Las Cruces, NM]: Association of Official Seed Analysts.
- Plummer AP, Christenson DR, Monsen SB. 1968. Restoring big-game range in Utah. Pub. 68-3. Salt Lake City: Utah Division of Fish and Game. 183 p. Rehder A. 1940. Manual of cultivated trees and shrubs. New York: Macmillan. 996 p.
- Rickard WH, Keough RF. 1968. Soil-plant relationships of two steppe desert shrubs. Plant and Soil 19: 205-212.
- Rickard WH, Warren JL. 1981. Response of steppe shrubs to the 1977 drought. Northwest Science 55: 108-112.
- Romney EM, Wallace A, Childress JD. 1971. Revegetation problems following nuclear testing activities at the Nevada Test Site. In: Proceedings, 3rd National Symposium on Radioecology; 1971 May 10; Oak Ridge, TN. Los Angeles: University of California—Los Angeles, School of Medicine. Volume 2: 1015-1073.
- Shaw NL. 1992a. Germination and seedling establishment of spiny hopsage (Grayia spinosa [Hook.] Moq.) [PhD dissertation]. Corvallis: Oregon State University [Dissertation Abstracts 9229768]
- Shaw NL. 1992b. Unpublished data. Boise, ID: USDA Forest Service, Forestry Sciences Laboratory.
- Field establishment of spiny hopsage. In: Shaw NL, Haferkamp MR. 1990. McArthur ED, Romney ER, Smith SD, Tueller PT, comps. Proceedings, Symposium on Cheatgrass Invasion, Shrub Die-off, and Other Aspects of Shrub Biology and Management; 1989 April 5–7; Las Vegas, NV. Gen. Tech. Rep. INT-276. Ogden, UT: USDA Forest Service, Intermountain Research Station: 193-199
- Shaw NL, Haferkamp MR, Hurd EG. 1994. Germination and seedling establishment of spiny hopsage in response to planting date and seedbed environment. Journal of Range Management 47: 165-174.
- Shaw NL, Hurd EG, Haferkamp MR. 1996. Spiny hopsage fruit and seed morphology. Journal of Range Management 49: 551-553.
- Smith JG. 1974. Grayia H.&A., hopsage. In: Shopmeyer CS, tech. coord. Seeds of woody plants in the United States. Agric. Handbk. 450. Washington, DC: USDA Forest Service: 434–436.
- Springfield HW. 1972. Winterfat fruits undergo afterripening. Journal of
- Range Management 25: 69–70.
 Swingle CF. 1939. Seed propagation of trees, shrubs, and forbs for conservation planting. SCS-TP-27. Washington, DC: USDA Soil Conservation Service. 198 p.
- Tueller PT, Bruner AD, Everett R, Davis JB. 1974. The ecology of Hot Creek Valley, Nevada and nonradiation effects of an underground nuclear detonation. USAEC Rep. 96. Reno: University of Nevada, Max C. Fleischmann College of Agriculture. 51 p.
- USDA SCS. 1968. Management and uses of spiny hopsage in the State of Washington. Washington Plant Sci. Handbk. Spokane, WA: USDA Soil Conservation Service, Plant Materials Section. 2 p.
- Wallace A, Romney EM. 1972. Radioecology and ecophysiology of desert plants at the Nevada Test Site. USAEC Rep.TID-25954. Riverside: University of California—Los Angeles, Departments of Soil Science and Agricultural Engineering; Laboratory of Nuclear Medicine and Radiation Biology; Agricultural Sciences; and Énvironmental Radiation Division.
- Wallace A, Romney EM. 1974. Feasibility and alternate procedures for decontamination and post-treatment management of PU-contaminated areas in Nevada. Los Ángeles: University of California—Los Angeles, School of Medicine: 25 1-337.
- Wallace A, Romney EM, Hunter RB. 1980. The challenge of a desert: revegetation of disturbed desert lands. Great Basin Naturalist Memoirs 4: 216-225.
- Welsh SL, Atwood ND, Goodrich S, Higgins LC, eds. 1987. A Utah flora. Great Basin Naturalist Memoirs 9: I-894.
- Wood MK, Knight RW, Young JA. 1976. Spiny hopsage germination. Journal of Range Management 29: 53–56.

Proteaceae—Protea family

Grevillea robusta A. Cunningham ex R. Br.

silk-oak

Wesley H. C. Wong, Jr., and John A. Parrotta

Dr. Wong is a district forester for the Maui, Hawaii, Department of Lands and Natural Resources, Division of Forestry and Wildlife; Dr. Parrotta is a research program leader at the USDA Forest Service's Research and Development National Office, Arlington, Virginia

Synonym. Stylurus robusta (A. Cunn.) Deg.
Other common names. silver-oak, lacewood.
Growth habit, occurrence, and use. Silk-oak—

Grevillea robusta A. Cunningham ex R. Br.—is a medium to large evergreen tree native to coastal regions of eastern Australia (Skolmen 1990). Silk-oak is commonly planted as an ornamental for its showy orange blossoms, and in reforestation programs in many warm-temperate, subtropical, and tropical locales worldwide. In the United States, it has been planted in Hawaii (since about 1880), California, Florida, and Puerto Rico, and has become naturalized in Hawaii and southern Florida, where it is considered by some to be a noxious weed (Skolmen 1990). The species has adapted well to Hawaii's varied climates and grows vigorously from sea level to 1,200 m (Neal 1965). Its prolific seeding, wide dissemination of the seeds by wind, and its tolerance of diverse site conditions have enhanced its ability to proliferate (Wong 1974). The tree attains heights of up to 35 m and diameters up to 0.9 m (Wong 1974).

The pale pinkish brown wood has a beautiful, well-marked silver grain, making it desirable for furniture and cabinet work (Magini and Tulstrup 1955; Skolmen 1990). However, care must be taken when machining and finishing this wood because the sawdust contains a skin irritant that produces an uncomfortable rash lasting a week or more. Hydrocyanic acid has been detected in the fruit and flowers (Wong 1974).

Another species—Kahili flower, *Grevillea banksii* R. Br.—is less common because reforestation attempts with it have failed in Hawaii. Only on Kauai and Maui are remnant stands of early plantings found (Wong 1974). It is a smaller tree, up to 10 m in height. The flowers and fruits of this species also contain cyanogenic compounds that produce a rash similar to that from poison-ivy (*Toxicodendron radicans* ssp. *radicans* (L.)) Kuntze; see *Rhus* (p.954) (Magini and Tulstrup 1955; Wong 1974). A white-flowered form of this species—white Kahili flower, *G. banksii* forma *albiflo-*

ra—is also found in Hawaii (Wong 1974) and is officially classified there as a noxious weed (Haselwood and Motter 1966).

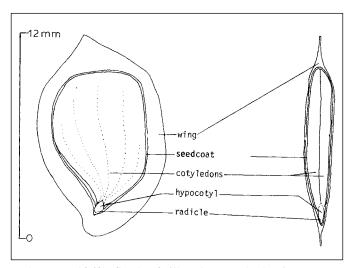
Flowering and fruiting. Silk-oak is monoecious and flowers from early March through October, reaching its peak during the months of April through June in Hawaii (Little and Skolmen 1989; Skolmen 1990; Wong 1974). Trees in Hawaii usually begin producing flowers and seeds when they are 10 to 15 years old (Wong 1974). In Jamaica, trees seed profusely from 10 years of age (Streets 1962). The bright orange blossoms are borne on horizontal racemes, 8 to 18 cm long, which are on short, leafless branches arising mostly from the trunk (Little and Skolmen 1989). The fruit, which turns from green to black on maturity, is a slightly flattened, leathery, dehiscent follicle, 15 to 25 mm long, tipped with a slender, recurved, stiff style (figure 1) (Little and Skolmen 1989; Wong 1974). The follicles remain on the tree for a year or so after the seeds are dispersed (Neal 1965). Two brown, elliptical, flattened seeds—each 10 to 15 mm long with light, winged margins—are found in each follicle (figures 1 and 2). Seedcrops of Kahili flower resemble those of silk-oak. The blossoms of silk-oak are orange, those of Kahili flower are red, and those of white Kahili flower are creamy white.

Collection, extraction, and storage. The fruits of silk-oak are gathered from the tree before opening, when the first hint of brown color appears, indicating that the seeds are mature (Wong 1974). The seeds are extracted by air-drying the fruits in trays under shade for 5 or 6 days or until the follicles open and release the seeds. The seeds are then separated by means of a seed cleaner (Wong 1974). Purity has averaged 87% (Goor and Barney 1968; Magini and Tulstrup 1955). Moisture content of fresh seeds collected in Hawaii was 28.5% (ETSL 1969). The following numbers of seeds per weight have been reported for 3 locations: Hawaii, 64,700/kg (29,350 lb) (ETSL 1969); East Africa, 66,000 to 154,000/kg (29,950 to 69,850/lb) (Parry 1956); and Australia, 79,200 to 99,000/kg (35,925 to 44,900/lb) (Goor

Figure I—Grevillea robusta, silk-oak: follicle and seed.



Figure 2—*Grevillea robusta*, silk-oak: longitudinal section through a seed.



and Barney 1968). Seeds of silk-oak are orthodox in storage behavior and are easy to store in cool, dry conditions (Schaefer 1991). Seeds stored for 2 years at -7 and 3 °C had

germination rates ranging from 60 to 70% when seed moisture was maintained below 10% during storage in airtight containers (Jones 1967).

Germination. Testing procedures for official purposes call for 21 days of testing at alternating temperatures of 20/30 °C with no pretreatment (AOSA 1993). Two pregermination treatments have been found to increase substantially the germination of stored seeds (ETSL 1969). A 48-hour water soak and stratification at 3 °C for 30 days were equally effective. Pretreated seeds were germinated on moist Kimpak at diurnally alternating temperatures of 30 °C during an 8-hour light period and 20 °C during the dark period. The average germination rate of 8 samples was 38% after 17 days and 70% after 72 days. Germination of stored, untreated seeds, however, was only 26% (ETSL 1969). Fresh seed in Australia had a germination rate of 60 to 80% (Goor and Barney 1968). Germination of fresh, unstratified seeds require about 20 days (Skolmen 1990). Germination in silk-oak is epigeal.

Nursery practice. Nursery practices vary among countries where silk-oak is grown (Skolmen 1990). In some countries 4- to 6-week-old wildlings are lifted and potted and later replanted. Seedlings grown in Sri Lanka are outplanted when they are about 40 cm (16 in) tall, whereas those in Jamaica are outplanted when about 60 cm (24 in) tall (Streets 1962). Elsewhere, plants are grown to 45-cm (18 in) heights in large baskets so that they can compete more effectively when outplanted. In Hawaii, silk-oak seeds are sown at a depth of 1.25/cm (1/2 in) without mulch (Wong 1974). Seedbeds are treated with insecticides and fungicides before sowing. Seedling density ranges from 200 to 300 seedlings/m² (19 to 28/ft²). Seedlings grown in flats are outplanted when they are about 9 months old (Wong 1974), whereas container-grown seedlings reach a plantable size of 20 cm (8 in) in height in 12 to 14 weeks (Skolmen 1990).

References

AOSA [Association of Official Seed Analysts]. 1993. Rules for testing seeds. Journal of Seed Technology 16(3): 1–113.

ETSL [Eastern Tree Seed Laboratory]. 1969. Germination and sowing rate report for 1969. Macon, GA: USDA Forest Service and Georgia Forest Commission.

Goor AY, Barney CW. 1968. Forest tree planting in arid zones. New York: Ronald Press. 409 p.

Haselwood EL, Motter GG. 1966. Handbook of Hawaiian weeds. Honolulu: Hawaii Sugar Planters' Association Experiment Station. 479 p.

Jones L. 1967. Effect of storage at various moisture contents and temperatures on seed germination of silk oak, Australian pine, and *Eucalyptus* spp. Res. Note SE-83. Asheville, NC: USDA Forest Service, Southeast Forest Experiment Station. 4 p.

Little, EL, Jr, Skolmen RG. 1989. Common forest trees of Hawaii. Agric. Handbk. 670. Washington, DC: USDA Forest Service. 321 p. Magini E, Tulstrup NP. 1955. Tree seed notes. For. Dev. Pap. 5. Rome: FAO. 354 p.

Neal MC. 1965. In gardens in Hawaii. Spec. Pub. 50. Honolulu: Bishop Museum Press. 924 p.

Parry MS. 1956. Tree planting practices in tropical Africa. For. Dev. Pap. 8. Rome: FAO. 302 p.

Schaefer C. 1991. Storage of tree seeds in Kenya: recommendations and problems. In: Schnier P, ed. Proceedings, 1st National Tree Seed Workshop; 1991 July 1–5; Nairobi, Kenya. Nairobi: Kenya Forestry Research Centre: 99–113.

Skolmen RG. 1990. Grevillea robusta A. Cunn. In: Burns RM, Honkala BH, tech. coords. Silvics of North America. Volume 2, Hardwoods. Agric. Handbk. 654. Washington, DC: US Department of Agriculture, Forest Service: 370–373.

Streets RJ. 1962. Exotic trees of the British Commonwealth. Oxford: Clarendon Press. 765 p.

Wong WHC Jr. 1974. *Grevillea robusta*, A. Cunn., silk-oak. In: Schopmeyer CS, tech. coord. Seeds of woody plants in the United States. Agric. Handbk. 450. Washington, DC: USDA Forest Service: 437–438.

Asteraceae—Aster family

Gutierrezia Lag.

snakeweed

Kirk C. McDaniel and Ballard Wood

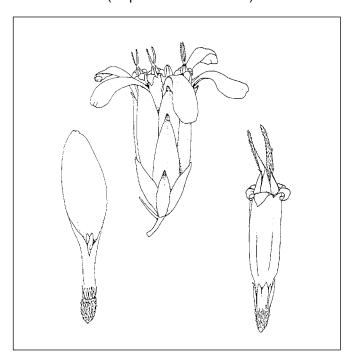
Dr. McDaniel is a professor and Mr. Wood a research assistant at New Mexico State University's Department of Animal and Range Sciences, Las Cruces, New Mexico

Growth habit, occurrence, and use. The genus Gutierrezia—commonly called snakeweed or broomweed includes 16 annual or perennial species of low-growing woody and herbaceous plants native to the arid regions of North and South America. Shinners (1950, 1951) placed Gutierrezia in the genus Xanthocephalum, based mainly on morphological characteristics. Since that time, the generic alignment has vacillated between the 2 genera, and publications using either name can be found between 1950 and 1985. Lane (1985) authoritatively resolved the issue when she provided evidence that the name Gutierrezia was taxonomically more appropriate. The genus in general-and broom snakeweed (G. sarothrae (Pursh) Britt. & Rusby) in particular—is regarded as undesirable on grazing land in the western United States because it interferes with forage growth and is toxic to livestock (McDaniel and others 1982).

Threadleaf snakeweed—*G. microcephala* (DC.) Gray—is closely allied to broom snakeweed and collectively these 2 species are commonly referred to as perennial snakeweed or simply, snakeweed. Other common names often used to describe these species include turpentine weed, rubberweed, rockweed, stinkweed, yellowtop, matchweed, and perennial broomweed. Snakeweeds are widespread on rangeland in the southwestern United States and are rarely included in seeding mixtures.

Flowering and fruiting. Flowering heads of broom snakeweed are numerous and small (about 3.75 mm high and 1.75 mm wide) and are borne in clusters of 2 or 3 in panicles or short spikes (Lane 1985; Ruffin 1974; Solbrig 1960, 1964). The heads usually contain 2 to 7 ray flowers with yellow corollas and from 0 to 9 disk flowers (figure 1). Viable achenes are produced mainly by ray flowers and only occasionally by disk flowers. Threadleaf snakeweed usually has 2 or less flowers per capitulum, but only ray flowers produce viable seeds (Lane 1985). Flowering in southwestern deserts usually begins in August and continues until a freeze in early November. In northern latitudes, flowering begins earlier, often in June or July. Under greenhouse conditions,

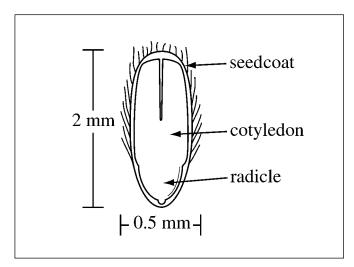
Figure I—*Gutierrezia sarothra*e, broom snakeweed: flowering head (**center**); ray (**left**) and disk (**right**) flower with attached achene (adapted from Ruffin 1974).



flowering can occur any time of the year. Snakeweed plants may bear a few seeds the first year, but they become more productive in later years. Good crops may occur every year on some sites, but climatic factors, plant age, and insects generally cause wide fluctuations in seed production from year to year.

The achenes from ray florets are brown, roughly cylindrical (about 0.9 to 1.6 mm long and 0.2 to 0.7 mm wide), and weigh about 0.15 mg (figures 2 and 3). The often-infertile disk achenes are smaller than the ray achenes. The achenes are pubescent, with rows of white trichomes appressed to the seedcoat in the direction of the pappus. Upon imbibition, the trichomes radiate outward to draw and retain water next to the pericarp. The trichomes act to anchor the achene and enhance soil penetration (Mayeux 1983, 1989). The

Figure 2—*Gutierrezia sarothrae*, broom snakeweed: longitudinal section through an achene.



pappus consists of small white or yellowish erose scales (<1 mm length) aligned with the axis of the achene. This highly reduced pappus is unlike many members of the tribe Astereae, which usually have a well-developed pappus for wind dispersal (Solbrig 1960). Thus, snakeweed achenes are absent of any specialized structures to facilitate long-range dispersal and most fall directly below the parent on the leeward side (Oshman and others 1987; Wood and others 1997). Dispersal is highest in the autumn (about 60%) and may continue into the following summer or as long as flower bracts remain on the plant. About 91% of the achenes are independently dispersed, with the remainder falling within a portion of the capitula (Wood and others 1997).

Seed collection and cleaning. A mature plant in autumn can be clipped or pulled from the soil, placed in a paper bag, and shaken to remove most achenes from the capitula. Oven-drying a plant for 48 hours at 50 °C facilitates achene removal and reduces the after-ripening period (Mayeux 1989). Contents after hand-threshing should be pulsed twice in a seed scarifier to further loosen the achenes. A pneumatic seed cleaner with 2 sieves (about 3 and 5 mm round holes) can be used to separate achenes from other flower parts by setting the air blower at 8.0 mm and turning it on twice for about 10 sec/plant (Wood and others 1997). A medium-sized snakeweed plant produces about 4,000 achenes, but this number can vary greatly by year and plant age (Ragsdale 1969).

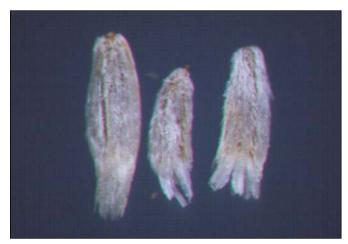
Seed storage. Snakeweed achenes (figure 3) can be stored in paper or cloth bags under dry laboratory conditions for 3 or more years (Mayeux 1989). They are reportedly dormant at maturity and require a 4- to 6-month after-ripening period unless they are dried soon after collection (Mayeux and Leotta 1981). Under field storage, achenes contained within nylon packets and placed on the soil sur-

face in fall were mostly inviable by the next summer (Wood and others 1997). Similarly, achenes retained in flower bracts and collected biweekly from October to May were tested as more than 50% viable; however, after May viability declined below 10%.

Germination. The after-ripening requirements of freshly collected snakeweed achenes were reduced by exposing them to a continuous temperature of 50 °C for at least 48 hours before laboratory or greenhouse germination trials (Mayeux and Leotta 1981). Dormancy-breaking treatments such as scarification, stratification, and leaching have been reported not to enhance germination (Kruse 1970). Stirring in dichloromethane for 10 minutes increased germination of newly harvested threadleaf snakeweed seeds and stirring in large volumes of distilled water for 24 hours before incubation on filter paper had the same effect (Mayeux and Leotta 1981). Tests show that optimal germination in greenhouse pots occurs when achenes are sown on the surface or pressed lightly onto the soil and maintained at a 15 to 25 °C alternate temperature regime, a minimum of 8 hours of light, and soil saturated and subsequently maintained at a soil water potential above -300 kPa for at least 5 days (Kruse 1970; Mayeux 1981; Wood and others 1997).

Field practice. Because snakeweed is toxic to livestock and sometimes to wildlife, competes with more desirable forage, and offers limited soil erosion protection, it is usually not considered a beneficial species for seeding rangelands. It might be considered for use on land under reclamation. Although we found no studies to confirm this, we anticipate that sowing seeds extensively on an exposed soil surface in early spring when daytime temperatures are near 20 °C offers the best potential for propagation.

Figure 3—*Gutierrezia sarothrae*, broom snakeweed: achenes.



References

- Kruse WH. 1970. Temperature and moisture stress affect germination of *Gutierrezia sarothrae*. Journal of Range Management 23: 143–144.
- Lane MA. 1985. Taxonomy of *Gutierrezia* (Compositae: Astereae) in North America. Systematic Botany 10: 7–28.
- Mayeux HS. 1983. Effects of soil texture and seed placement on emergence of four subshrubs. Weed Science 31: 380–384.
- Mayeux HS. 1989. Snakeweed seed characteristics and germination requirements. In: Huddleston EW, Pieper RD, eds. Snakeweed: problems and perspectives. Bull. 751. Las Cruces: New Mexico State University, Agricultural Experiment Station. 225 p.
- Mayeux HS, Leotta L. 1981. Germination of broom snakeweed and threadleaf snakeweed seed. Weed Science 29: 530–534.
- McDaniel KC, Pieper RD, Donart GB. 1982. Grass response following thinning of broom snakeweed Journal of Range Management 35: 219–222
- ning of broom snakeweed. Journal of Range Management 35: 219–222.
 Oshman A, Pieper RD, McDaniel KC. 1987. Soil seed banks associated with individual broom snakeweed plants. Journal of Range Management 40:

- Ragsdale BJ. 1969. Ecological and phenological characteristics of perennial broomweed [PhD dissertation]. College Station: Texas A&M University. 142 p.
- Ruffin J. 1974. A taxonomic re-evaluation of the genera Amphiachryris, Amphipappus, Greenella, Gutierrezia, Gymnosperma, Thurovia, and Xanthocephalum (Compositae). Sida 5: 301–333.
- Shinners LH. 1950. Notes on Texas Compositae: 4. Field & Lab 18: 25–32. Shinners LH. 1951. Notes on Texas Compositae: 7. Field & Lab 19: 74–82.
- Solbrig OT. 1960. Cytotaxonomic and evolutionary studies in the North American species of *Gutierrezia* (Compositae). Contributions from the Gray Herbarium of Harvard University 188: 1–63.
- Solbrig ÓT. 1964. Intraspecific variations in the *Gutierrezia sarothrae* complex (Compositae-Astereae). Contributions from the Gray Herbarium of Harvard University 193: 67–115.
- Wood B, McDaniel KC, Ćlason D. 1997. Broom snakeweed (*Gutierrezia sarothrae*) dispersal, viability, and germination. Weed Science 45: 77–84.

Fabaceae—Pea family

Gymnocladus dioicus (L.) K. Koch

Kentucky coffeetree

Franklin T. Bonner

Dr. Bonner is a scientist emeritus at the USDA Forest Service's Southern Research Station, Mississippi State, Mississippi

Growth habit, occurrence, and uses. Kentucky coffeetree - Gymnocladus dioicus (L.) K. Koch - is a medium to large deciduous tree that occurs naturally in rich bottomlands from New York, Pennsylvania, southern Ontario, and Minnesota, southward to eastern Nebraska, Oklahoma, eastern Kentucky, and Tennessee. The only other species of Gymnocladus is native to central China (Sargent 1965). The tree grows to heights of 23 to 34 m and bole diameters of 60 to 90 cm. Kentucky coffeetree is used chiefly as an ornamental and also to some extent for posts and crossties (Harrar and Harrar 1946). Rehder (1940) reported that the species was introduced into cultivation prior to 1748. It has been reported that early settlers of Kentucky and Tennessee used the seeds as a substitute for coffee and the pulp of the green fruit in medicines (Harrar and Harrar 1946). There has been some research into the insecticidal properties of certain unusual amino acids isolated from the seeds (Rehr and others 1973: Evans and Bell 1978).

Flowering and fruiting. The greenish white, dioecious flowers appear in May and June (after the leaves) and are borne in terminal racemose clusters. The fruit is a tardily dehiscent, flat, thick, woody legume (pod) that ripens in September or October and usually persists unopened on the tree until late winter or early spring (Van Dersal 1939). The dark brown or red brown legume is 15 to 25 cm long, 2.5 to 5 cm wide, and usually contains 4 to 8 dark brown or black oval seeds separated by a mass of dark, sweet pulp (figures 1 and 2). The seeds are about 2 cm long with a very hard and thick seedcoat. They will generally remain in the legume until it falls and is broken up by decay, a process that may take 2 years or longer (Harr 1927; Sargent 1965).

Collection of fruits; extraction and storage of seeds. The fruits can be collected at any time during the late fall, winter, or spring by picking them from the tree or from the ground. Sometimes the legumes can be dislodged by vigorously shaking or flailing the branches.

The seeds may be extracted from the fruits by hand or with mechanical macerators or threshers (see chapter 3). The

Figure 1—*Gymnocladus dioicus*, Kentucky coffeetree: legume and seed.

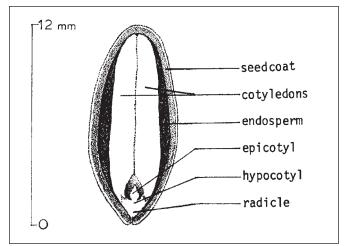


number of clean seeds per weight ranges from 440 to 600/kg (200 to 300/lb) and averages 500/kg (230/lb). Purity of seed-lots is almost 100% and 90 to 95% of the seeds are usually sound (Sander 1974).

There are no long-term storage data for seeds of Kentucky coffeetree, but like other Fabaceae of the temperate zone, storage is not difficult. Dried seeds should be stored at near- or below-freezing temperatures. Short term storage (overwinter) has been successful under these conditions (Weisehuegel 1935), and storage for much longer periods should be possible also.

Pregermination treatments. Kentucky coffeetree's hard, impermeable seedcoat normally requires scarification for timely germination. The best results have been obtained by treating the seeds with concentrated sulfuric acid for

Figure 2—*Gymnocladus dioicus*, Kentucky coffeetree: longitudinal section through a seed.



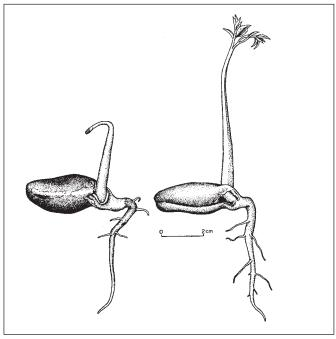
periods of 2 to 4 hours (Liu and others 1981; Dirr and Heuser 1987). Seeds from one source in southern Minnesota germinated 80% without acid treatments, and acid did not improve that performance (Ball and Kisor 1985). When treating large lots of seeds, it is best to do time trials with small samples to determine the soaking period that gives complete imbibition without damaging the seeds. After the acid soak, the seeds should be thoroughly washed to remove any remaining acid before planting. Other precautions on the use of strong acids for seed scarification are found in chapter 5.

Germination tests. There are no official test prescriptions for Kentucky coffeetree seeds, but germination can be tested easily. Samples of scarified seeds should be incubated in flats of sterile sand or on paper media at alternating temperatures of approximately 20 °C at night and 30 °C in the daytime (Sander 1974). For such small numbers of seeds, cutting or filing through the seed coats may be used in place of acid scarification. One test in sand gave 86% germination in 30 days (Sander 1974). Dirr and Heuser (1987) reported that 93 to 100% germination should be achieved. Germination is hypogeal (figure 3).

Nursery practice. Pretreated seeds should be sown in the spring in rows spaced 45 to 75 cm (18 to 30 in) apart, depending upon irrigation and cultivation methods. Even closer spacing can be used, but rows should be no closer together than 15 cm (6 in). The sowing rate should be 40 to 60 seeds/linear meter (12 to 18/ft) with the seeds covered with about 2.5 cm (1 in) of firmed soil (Phillips 1931; Engstrom and Stoeckler 1941). In general, about 60 to 75% of the seeds sown will produce plantable seedlings. Seedlings may be planted in the field after 1 year (Sander 1974).

Kentucky coffeetree may also be propagated by cuttings taken in December to March (Dirr and Heuser 1987).

Figure 3—*Gymnocladus dioicus*, Kentucky coffeetree: seedling development at 2 and 54 days after germination.



References

Ball j, Kisor R. 1985. Acid scarificationrequrements of Kentucky coffeetree (*Gymnocladus diocious* (L). K. Koch) seeds from southcentral Minnesota. Tree Planters' Notes 36(2); 23.

Dirr MA, Heuser CW Jr. 1987. The reference manual of woody plant propagation: from seed to tissue culture. Athens, GA: Varsity Press. 239 p. Engstrom HE, Stoeckler JH. 1941. Nursery practice for trees and shrubs suitable for planting on the Prairie-Plains. Misc. Pub. 434. Washington, DC:

USDA. 159 p.
Evans CS, Bell EA. 1978. 'Uncommon' amino acids in the seeds of 64 species of Caesalpinieae. Phytochemistry 17: 1127–1129.

Harr WH. 1927. Some studies on the structure and behavior during germination of *Gymnocladus canadensis* Lam. University of Kansas Science Bulletin. 17(5): 331–365.

Harrar ES, Harrar JG. 1946. Guide to southern trees. New York: McGraw-Hill Book Company. 712 p.

Liu NY, Khatamian H, Fretz TA. 1981. Seed coat structure of three woody legume species after chemical and physical treatments to increase seed germination. Journal of the American Society for Horticultural Science 106: 691–694.

Phillips GR. 1931. Collection, care, and planting of tree seeds. Pub. 10. Oklahoma City: Oklahoma Forest Service. 16 p.

Rehder A. 1940. Manual of cultivated trees and shrubs hardy in North America. 2nd ed. New York: Macmillan. 996 p.

Rehr SS, Bell EA, Janzen DH, Feeny PP. 1973. Insecticidal amino acids in legume seeds. Biochemical Systematics 1(1): 63–67.

Sander IL. 1974. Gymnocladus dioicus (L.) K. Koch., Kentucky coffeetree. In: Schopmeyer CS, tech. coord. Seeds of woody plants in the United States. Agric. Handbk. 450. Washington, DC: USDA Forest Service: 439–440.

Sargent CS. 1965. Manual of the trees of North America (exclusive of Mexico). 2nd ed., corrected and reprinted. New York: Dover. 934 p.
 Van Dersal WR. 1939. Native woody plants of the United States: their erosion-control and wildlife values. Misc. Pub. 303. Washington, DC: USDA

Weisehuegel EG. 1935. Germinating Kentucky coffeetree. Journal of Forestry 33: 533–534.

Styracaceae—Storax family

Halesia carolina L.

Carolina silverbell

Franklin T. Bonner

Dr. Bonner is a scientist emeritus at the USDA Forest Service's Southern Research Station Mississippi State, Mississippi

Other common names. opossum-wood, silverbell, snowdrop-tree.

Growth habit, occurrence, and uses. Carolina silverbell—Halesia carolina L.—is a small, deciduous tree found naturally from West Virginia and southern Illinois south to South Carolina, northwestern Florida, and Alabama, with small pockets as far west as Arkansas and Oklahoma (Sargent 1965; Sluder 1990). It has been successfully planted in Massachusetts and California and also to some extent in northern and central Europe. Carolina silverbell was first cultivated in 1756 (Bonner and Mignery 1974). It is highly valued as an ornamental, and its fruits are a source of food for wildlife.

Flowering and fruiting. The perfect, white (sometimes pink), bell-shaped, axillary flowers of Carolina silverbell are borne in fascicles of 1 to 5 in March to May (Brown and Kirkman 1990; Sluder 1990). The species is precocious and seedlings may flower when only a little over 1 m in height (Dirr and Heuser 1987). The fruit, which matures in August and September, is an oblong or oblong-ovate, dry, 4-winged, reddish brown, corky drupe 2.5 to 5 cm long. The ovary is a 4-celled ellipsoid stone, 13 to 16 mm long, usually containing only 1 seed (figures 1 and 2) (Bonner and Mignery 1974; Brown and Kirkman 1990; Sluder 1990). The fruits are persistent on the branches, and dispersal occurs well into the winter.

Collection, extraction, and storage. Carolina silverbell fruits may be collected from the trees in late fall and early winter. De-winging can be done mechanically (Thornhill 1968) and is recommended to reduce bulk and facilitate handling. Complete extraction of stones from the fruits is not necessary. Bonner and Mignery (1974) found about 2,600 to 5,500 de-winged fruits/kg (1,200 to 2,500/lb) using 2 samples. Although no data on long-term storage are available, dry cold storage of cleaned fruits has been recommended (Chadwick 1935).

Figure I—Halesia carolina, Carolina silverbell: fruits.



Germination tests. The seeds are extremely dormant and they response best to warm stratification followed by cold stratification. Moist stratification at 13 °C for 60 to 120 days, then 60 to 90 days at 1 to 5 °C, has worked for seeds from many sources (Bonner and Mignery 1974), although more northern collections may require more than 90 days of cold (Dirr 1977). Other sources, however, seem to need only cold stratification (Chadwick 1935). Stratified seeds can be germinated in flats of sand or sand–peat mixtures for 60 to 90 days with 30 °C day and 20 °C night temperatures. Seven samples germinated in this manner averaged 53% germination (Bonner and Mignery 1974). Germination is epigeal (figure 3).

Nursery practice. Because of uncertain response to stratification, the most practical method of propagation from seeds may be to plant in the fall and allow 2 years for full germination (Dirr and Heuser 1987). Stratified seeds should always be used for spring-sowing. Some growers in the North have planted seeds in flats of soil and have kept them in a greenhouse during the early winter months. In January,

Figure 2—*Halesia carolina*, Carolina silverbell: longitudinal section through 2 embryos of a stone.

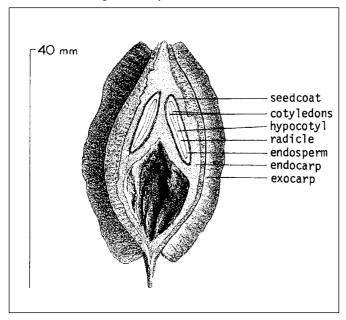
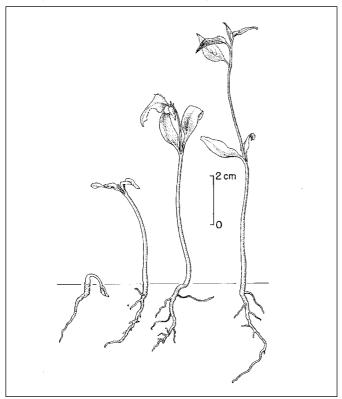


Figure 3—*Halesia carolina*, Carolina silverbell: seedling development after 1, 4, 16, and 40 days.



the flats are then moved to an outdoor cold frame for the cold part of the after-ripening treatment. The flats are protected by mulch or by board covers on the coldframes (Bonner and Mignery 1974).

Carolina silverbell can also be propagated by cuttings taken in mid-summer after shoot elongation has ceased but before fall hardening sets in. It is best to treat cuttings with 2,500 or 10,000 ppm indole butyric acid (IBA) solution and place them in peat or perlite under mist. Rooting success at levels of 80 to 100% can be expected (Dirr and Heuser 1987; Sluder 1990). Micropropagation techniques are also under study (Brand and Lineberger 1986).

References

Bonner FT, Mignery AL. 1974. Halesia carolina var. carolina, Carolina silverbell. In: Schopmeyer CS, tech. coord. Seeds of woody plants in the United States. Agric. Handbk. 450. Washington, DC: USDA Forest Service: 441–442.

Brand MH, Lineberger RD. 1986. In vitro propagation of *Halesia carolina* L. and the influence of explantation timing on initial shoot proliferation. Plant Cell, Tissue and Organ Culture 7: 103–113.

Brown CL, Kirkman LK. 1990. Trees of Georgia and adjacent states. Portland, OR:Timber Press. 292 p.

Chadwick LC. 1935. Practices in propagation by seed. American Nurseryman 62(12): 3–9.

Dirr MA. 1977. The silverbells. American Nurseryman 146(3): 12–14, 42, 44, 46.

Dirr MA, Heuser CW Jr. 1987. The reference manual of woody plant propagation. Athens, GA: Varsity Press. 239 p.

Sargent CS. 1965. Manual of the trees of North America (exclusive of Mexico). 2nd ed., corrected and reprinted. New York: Dover: 934 p.

Sluder ER. 1990. Halesia carolina L., Carolina silverbell. In: Burns RM, Honkala BH, tech. coords. Silvics of North America. Volume 2, Hardwoods. Agric. Handbk. 654. Washington, DC: USDA Forest Service: 374, 378

Thornhill HB. 1968. Propagation of woody ornamentals by seed. American Nurseryman 127(6):

Hamamelidaceae—Witch-hazel family

Hamamelis L. witch-hazel

Jill R. Barbour and Kenneth A. Brinkman

Ms. Barbour is a germination specialist at the USDA Forest Service's National Seed Laboratory, Dry Branch, Georgia; Dr. Brinkman retired from the USDA Forest Service's North Central Forest Experiment Station


Growth habit, occurrence, and use. Witch-hazels are deciduous shrubs or small trees that attain heights of 2 to 10 m (table 1). American witch-hazel is native from Nova Scotia to southeastern Minnesota, south to Missouri, southeastern Oklahoma and Texas, and east to central Florida (Little 1953). First cultivated in 1736 (Rehder 1940), American witch-hazel is used in environmental plantings largely because it flowers in late autumn. The species provides seeds for birds and browse for wildlife (Van Dersal 1938). Bark, leaves, and twigs have been used medicinally in the form of extracts. Another species—Ozark witchhazel—is a shrub of the Ozark region of Missouri, Arkansas, and Oklahoma but is seldom planted. Japanese and Chinese witch-hazels are popular introduced ornamentals that bloom in the spring. Hamamelis × intermedia 'Arnold Promise', a hybrid of Japanese and Chinese witchhazels, was first produced at the Arnold Arboretum (Hora 1981).

Flowering and fruiting. The spider-like yellow or rusty red flowers of American witch-hazel open in September or October, but the ovules are not fertilized until the following May. The fruits ripen early the next autumn (Rehder 1940; Van Dersal 1938). Members of the witchhazel family have catkins for flowers and they are wind-pollinated (Johnson 1973). Ozark witch-hazel flowers from midwinter to spring (Fernald 1970). Capsules (figure 1) burst open when dry, each discharging 2 shiny black seeds

(figure 2). There is limited dispersal by birds. Annual fruit production is highly variable, with abundant fruit crops occurring 1 out of 4 years (DeSteven 1982).

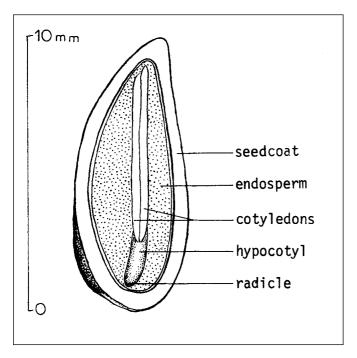
Developing witch-hazel seeds are the larval food of the beetle Pseudanthonomus hamamelidis Pierce (Curculionidae) (DeSteven 1982). Weevil eggs are laid on the fruits from mid-June to early July and the newly hatched larvae feed on the fruits from mid-July to September. Lepidopteran caterpillars may also consume the seeds. The 2 most abundant species are in the families Gelechiidae and Pyralidae, and 3 other "occasional" species are in the families Nolidae,

Figure I—Hamamelis virginiana, witch-hazel: fruits (capsules) before and after seeds were discharged.



| Scientific name | Common name | Occurrence | Height (m) |
|-----------------------------|----------------------|-----------------------------------|------------|
| H. japonica Siebold & Zucc. | Japanese witch-hazel | Japan | 10 |
| H. mollis D. Oliver | Chinese witch-hazel | W central China | 10 |
| H. vernalis Sarg. | Ozark witch-hazel | Ozark Mtns of Missouri & Arkansas | 2 |
| H. virginiana L. | American witch-hazel | E US & Canada | 7–10 |

Figure 2—Hamamelis virginiana, witch-hazel: longitudinal section through a seed (**top**) and exterior view (**bottom**).





Phalaenidae, and Geometridae (DeSteven 1982). Small mammals begin feeding on the seeds once they mature in the autumn. Only 14 to 16% of the seeds survive the predation by insects and mammals (DeSteven 1982)

Collection, extraction, and storage. Witch-hazel fruits should be picked in early autumn before they split open and discharge their seeds. Ripe fruits are dull orange-brown with blackened adhering fragments of floral bracts, but the seeds apparently mature as early as August before the fruit coat is fully hardened (Sandahl 1941). Fruits

should be spread out to dry so the seeds may be separated from the capsules by screening. Two samples had 19,200 and 24,000 seeds/kg (8,727 and 10,909 seeds/lb) (Brinkman 1974). Fresh seeds can be stored dry in sealed containers at 5 °C for at least 1 year without loss of viability. For overwinter storage before spring-planting, seeds should be stratified in a 1:1 mixture of dampened sand and peat moss at 5 °C. The stratification medium should be 2 to 3 times the volume of seeds (Fordham 1976).

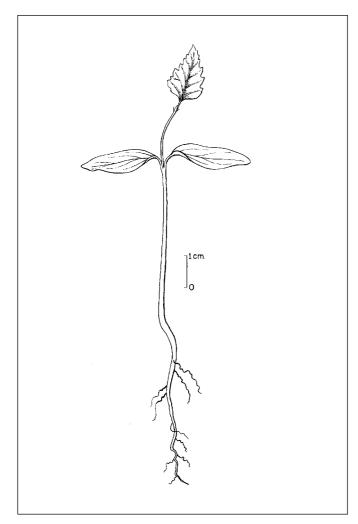
Germination and seed testing. Some stratified seeds germinate in the first spring but many remain dormant until the following year. Dormancy is due to conditions in both seedcoat and embryo, but satisfactory methods for overcoming dormancy have not been found. Rivera and others (1937) subjected witch-hazel seeds to pressures of 2,070 to 413,700 kN/m² (300 to 60,000 lb/in²) at temperatures of 0, 25, and 50 °C and found that none of these conditions resulted in germination. In a series of tests, Brinkman (1974), stratified seeds for 60 days at 30 °C (day) and 20 °C (night) plus 90 days at 5 °C. When tested in sand at 30 °C (day) and 20 °C (night), 17% of these seeds germinated in 60 days.

Work in England on American witch-hazel seeds stratified for 2 months of warm and 2 months of cold, then 2 months of warm and 4 months of cold, produced 88% germination. The same seeds stratified for 2 months of warm and 1 month of cold, then 1/2 month of warm and 4 months of cold, produced 84% germination. Chinese witch-hazel seeds stratified for 3 months of warm and 3 months of cold resulted in 88% germination. Ozark witch-hazel seeds germinated 70% after 3 months of cold stratification: 75% after 3 months of warm and 3 months of cold; 81% after 4 months of warm and 3 months of cold; and 85% after 5 months of warm and 3 months of cold (Dirr and Heuser 1987). A study at the Arnold Arboretum showed that Ozark witch-hazel germinated about as well after cold stratification only as it did after 2 stages of pretreatment (Fordham 1976). The Arnold Arboretum has found that 5 months of warm stratification followed by 3 months of cold treatment was satisfactory for witch-hazel seeds (Fordham 1991).

Chemical staining with 2,3,5-triphenyl tetrazolium chloride (TZ) is the preferred laboratory method for testing the viability of witch-hazel (Moore 1985). One-fourth of the seed opposite the radicle is clipped off to allow for the seed to imbibe the chemical. After staining, the seed is cut longitudinally to expose the embryo for observation. The average viability of 19 samples of witch-hazel seeds was 59% with a range of 0 to 97% (Brinkman 1974).

Nursery practice. Witch-hazel seeds may be fall-sown in the nursery as soon as collected, or stratified seeds may be sown in the spring. Limited trials show that seeds collected as early as August and sown by early October results in as much as 90% germination the following spring (Heit 1968; Sandahl 1941). Fall-sowing is recommended; the seedbeds should be mulched over winter and uncovered at germination time in the spring. For spring-sowing of stratified seeds, seedbeds should be prepared as early as soil conditions permit. Sowing in drills spaced 20 to 30 cm (8 to 12 in) apart will facilitate weeding and cultivating. Secondary leaves may develop on a seedling within 21 days after germination (figure 3). Propagation by layering also is possible.

Figure 3—Hamamelis virginiana, witch-hazel: seedling at 21 days after germination.



References

- Brinkman KA. 1974. Hamamelis virginiana L., witch-hazel. In: Schopmeyer CS, tech. coord. Seeds of woody plants in the United States. Agric. Handbk. 450. Washington, DC: USDA Forest Service: 443–444.
- DeSteven D.1982. Seed production and seed mortality in a temperate forest shrub (witch-hazel, *Hamamelis virginiana*) Journal of Ecology 70: 437–443.
- Dirr MA, Heuser CW Jr. 1987. The reference manual of woody plant propagation from seed to tissue culture. Athens, GA:Varsity Press. 239 p.
- Fernald ML. 1950. Gray's manual of botany. 8th ed. New York: American Book Co. 1631 p.
- Fernald ML. 1970. Gray's manual of botany. 8th ed. New York: Van Nostrand Co. 1632 p.
- Fordham AJ. 1976. Propagation of some Hamamelidaceae (witch-hazel family) Combined Proceedings of the International Plant Propagators' Society 26: 296–298.
- Fordham ÁJ. 1991. Propagation techniques of *Cornus kousa* and *Hamamelis* taxa: 1940's vs. 1980's. Combined Proceedings of the International Plant Propagators' Society 1990 40: 524–527.
- Heit CE. 1968. Propagation from seed: 15. Fall planting of shrub seeds for successful seedling production. American Nurseryman 128(4): 8–10, 70–80
- Hora B. 1981. The Oxford encyclopedia of trees of the world. Oxford, UK: Oxford University 288 p.
- Johnson H. 1973. The international book of trees. New York: Simon & Schuster. 288 p.
- LHBH [Liberty Hyde Bailey Hortorium]. 1976. Hortus third: a concise dictionary of plants cultivated in the United States and Canada. New York: Macmillan. 1290 p.
- Little EL Jr. 1953. Checklist of native and naturalized trees of the United States (including Alaska). Agric. Handbk. 41. Washington, DC: USDA Forest Service. 472 p.
- Moore RP. ed. 1985. Handbook on tetrazolium testing. Zurich: International Seed Testing Association. 99 p.
- Rehder A. 1940. Manual of cultivated trees and shrubs. 2nd ed. New York: Macmillan. 996 p.
- Rivera R, Popp HW, Dow RB. 1937. The effect of high hydrostatic pressures upon seed germination. American Journal of Botany 24: 508–513.
- Sandahl PL. 1941. Seed germination. Parks and Recreation 24(11): 508.
- Van Dersal WI. 1938. Native woody plants of the United States: their erosion-control and wildlife values.

Rosaceae—Rose family

Heteromeles arbutifolia (Lindl.) M. Roemer Christmasberry

Susan E. Meyer

Dr. Meyer is a research ecologist at the USDA Forest Service's Rocky Mountain Research Station, Shrub Sciences Laboratory, Provo, Utah

Growth habit, occurrence, and uses. The genus Heteromeles has only a single species—H. arbutifolia (Lindl.) M. Roemer, also known as *H. salicifolia* (K. Presl.) Abrams (Phipps 1992). It is closely related to the large tropical genus *Photinia* Lindl., to which it has sometimes been referred. Christmasberry, also known as toyon, Californiaholly, and hollywood, is a long-lived shrub or small tree, 2 to 10 m in height, that sprouts freely after fire from a subterranean burl. It has shiny, leathery, evergreen leaves that are sharply toothed along the margins. A common constituent of chaparral vegetation throughout California and Baja California, it is usually found on less harsh, more mesic microsites. Christmasberry is useful for erosion control, is a source of honey, and has leaves and fruits that provide food for wildlife. It has also been widely planted in California as an ornamental for park, freeway, and home landscape use (Magill 1974). The attractive foliage and fruits are cut and used for their decorative value.

Flowering and fruiting. Unlike many chaparral shrubs, Christmasberry is summer-flowering (Magill 1974). The numerous, small flowers are borne in flat-topped or convex terminal inflorescences. The flowers are perigynous and have 5 separate petals, 10 stamens, and a 2- to 3-carpellate ovary. The fruits are bright red to orange, 2- or 3-seeded juicy pomes that are 6 to 10 mm in diameter. They ripen from October through January and are dispersed by birds. Good crops are reported to occur yearly (Keeley 1992).

Seed collection, cleaning, and storage.

Christmasberry fruits may be clipped or stripped from the branches once they have attained a bright red or orange color (Magill 1974). They should be soaked in water and allowed to ferment slightly. (However, too-long a soaking period can damage the seeds, which have soft, pliable seed-coats.) The seeds (figure 1 and 2) may then be separated from the pulp by passage through a macerator, followed by flotation to remove the pulp. Small lots can be hand-rubbed through a large-holed screen. The seeds may then be allowed to dry. Once dry, any flat, unfilled seeds can be removed by screening.

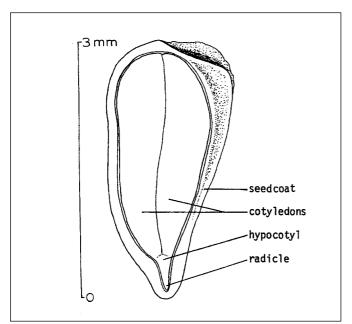
Figure I—Heteromeles arbutifolia, Christmasberry: seeds.



Christmasberry seed weight is apparently highly variable. Magill (1974) reported a mean seed weight of 19 mg and count of 52,630 seeds/kg (23,900/lb), whereas Keeley (1991) reported a seed weight of 5.5 mg and count of 181,820/kg (82,500/lb). Martineja and Bullock (1997) examined Christmasberry seed weight as a function of habitat variables. They found no correlation with latitude or annual precipitation but did find a significant increase in seed weight with increasing elevation. Overall mean seed weight for their 12 Christmasberry populations was 36 mg and seed count was 27,800 seeds/kg (12,600/lb), with weight ranges of 28 to 49 mg and counts of 20,400 to 35,700 seeds/kg (9,200 to 16,200/lb).

Christmasberry seeds have limited longevity at room temperature, but they are probably orthodox in storage behavior. Keeley (1991) reported a shelf life of less than 1 year in laboratory storage. The seeds were also damaged or killed by high temperature treatments. One hour at 70 °C reduced viability from 99 to 33%, and 5 minutes at 120 °C resulted in essentially complete mortality (Keeley 1987). Magill (1974) recommended sealed storage at low tempera-

Figure 2—Heteromeles arbutifolia, Christmasberry: longitudinal section through a seed.

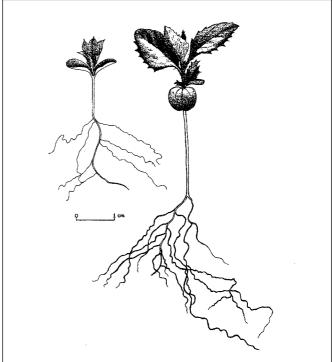


ture but did not give any data on viability retention under these conditions.

Germination and seed testing. Christmasberry seeds are reported to be nondormant at dispersal (Emery 1988; Keeley 1987; Magill 1974), whereas seeds that have been stored are rendered secondarily dormant and require 3 months of chilling at 3 to 5 °C in order to germinate. Under field conditions, Christmasberry seeds germinate within a few months of dispersal and do not form a persistent seedbank (Parker and Kelly 1989). Germination is epigeal (figure 3). Recruitment of new individuals is rarely observed. Although winter seedling emergence is a common occurrence, the seedlings almost invariably die, either from herbivory or summer drought (Parker and Kelly 1989). Because of the transient seed bank, there can be no recruitment after fire, and new recruitment is in fact restricted to chaparral stands that have been free of fire for at least 50 years (Keeley 1992). The seedlings are not very drought-tolerant and seem to need the shade and the deep litter that develops under adult shrub canopies in old stands in order to survive.

Recently harvested lots of Christmasberry seeds that are well-cleaned to remove unfilled seeds generally have high fill and high viability. Keeley (1987) reported germination of 99% at 23 °C. Such lots should be relatively easy to evaluate, either with a germination test or with tetrazolium staining. A 3-month chill at 5 °C followed by a germination test of 28 days at 20 or 25 °C should give maximum germination. Christmasberry seeds have no endosperm, and the embryo completely fills the seed cavity (figure 2). A procedure similar to that used for apple (*Malus* spp.) or bitter-

Figure 3—Heteromeles arbutifolia, Christmasberry: young seedling (**left**) and older seedling (**right**).



brush (*Purshia* spp.) can be used for tetrazolium evaluation. The seeds should be soaked in water overnight, then clipped at the cotyledon end. The embryos can then be gently squeezed out, immersed in 1% tetrazolium chloride for 6 hours at room temperature, and examined for staining patterns. Older seedlots that have begun to lose viability and germinate sporadically will probably also have ambiguous tetrazolium staining patterns.

Field seeding and nursery practice. Christmasberry would probably be difficult to direct-seed in a wildland setting because of its establishment requirements (Keeley 1992). The seedlings require shady, moist conditions and deep litter, so they would have difficulty getting established on the open disturbances that characterize most wildland seeding projects. Christmasberry is easily propagated from seeds in a nursery setting, however. The seeds maybe planted in flats in sand or soil. If freshly harvested seeds are used, no pretreatment is necessary, and seedlings emerge over a period of 10 to 40 days (Magill 1974). Emergence of 73% has been reported in one case. The seeds may also be planted outdoors in nursery beds. Chilling before springplanting is recommended (Magill 1974). Greever (1979) reported 100% emergence from March sowing in sand and that there was little difference in seedling size between December and March sowings by May. Propagation by grafting or cuttings is also practiced (Greever 1979; Magill 1974).

References

- Emery DE. 1988. Seed propagation of native California plants. Santa Barbara, CA: Santa Barbara Botanic Garden. 107 p.

 Greever PT. 1979. Propagation of Heteromeles (Photinia) arbutifolia by soft-
- wood cuttings or by seed. Plant Propagator 25 (2): 10–11.
- Keeley JE. 1987. Role of fire in seed germination of woody taxa in California chaparral. Ecology 68: 434–443.
 Keeley JE. 1991. Seed germination and life history syndromes in the California chaparral. Botanical Review 57: 81–116.
- Keeley J. 1992. Recruitment of seedlings and vegetative sprouts in
- unburned chaparral. Ecology 73: 1194–1208.

 Magill AW. 1974. Photinia arbutifolia Lindl., Christmasberry. In: Schopmeyer CS, tech. coord. Seeds of woody plants in the United States. Agric. Handbk. 450. Washington, DC: USDA Forest Service: 582–583.
- Martineja NE, Bullock SH. 1997. Geographic variation in seed mass in the chaparral shrub Heteromeles arbutifolia (Rosaceae). Southwestern Naturalist 42: 119-121.
- Parker VT, Kelly VR. 1989. Seed banks in California chaparral and other Mediterranean climate shrublands. In: Leck MA, Parker VT, Simpson RL, eds. Ecology of soil seed banks. San Diego: Academic Press: 231–255.
 Phipps JB. 1992. Heteromeles and Photinia (Rosaceae, subfam. Maloideae) of
- Mexico and Central America. Canadian Journal of Botany 70: 2138-2182.

Elaeagnaceae—Oleaster family

Hippophae rhamnoides L.

common seabuckthorn

Richard T. Busing and Paul E. Slabaugh

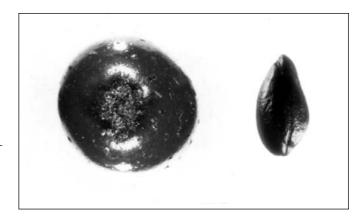
Dr. Busing is an ecologist at the USDI Geographical Survey, Corvallis, Oregon; Dr. Slabaugh (deceased) retired from the USDA Forest Service's Rocky Mountain Forest and Range Experiment Station

Other common names. Sandthorn, swallow-thorn. Growth habit, occurrence, and use. Common seabuckthorn—Hippophae rhamnoides L.—is native to northwestern Europe through central Asia to the Altai Mountains, western and northern China, and the northern Himalayas. Of the 2 species in the genus, only common seabuckthorn is widely cultivated (Rehder 1940). A very hardy deciduous shrub or a small tree, common seabuckthorn is used primarily for ornamental purposes. In Europe and Asia, it is used to form hedges and, because of its nitrogen-fixing symbionts, serves to enrich and protect soils (Bogdon and Untaru 1967; Kao 1964; Stewart and Pearson 1967). A tendency to form thickets by root suckering limits its use in shelterbelts. In Asia, the plant has a variety of medicinal uses (Ma 1989). The berries, which are a rich source of vitamins (Stocker 1948; Valicek 1978; Zhmyrko and others 1978), have been used in making a cordial and jam in Siberia (Hansen 1931). The plant stems bear many sharp, stout thorns and provide protection, cover, and food for various birds and small rodents (Hansen 1931; Pearson and Rogers 1962).

Flowering and fruiting. The species is dioecious; its very small, yellowish, pistillate flowers appear in March or April before the leaves (Pearson and Rogers 1962; Slabaugh 1974). Orange-yellow, drupelike acidic fruits about the size of a pea (figure 1) (Rehder 1940) ripen in September or October (Hoag 1965; Hottes 1952) and frequently persist on the shrubs until the following March. Each fruit contains a bony, ovoid seed (figures 1 and 2). Seedcrops are borne annually.

Collection, extraction, and storage. Common seabuckthorn fruits are soft and cling tenaciously to the brittle twigs (Demenko and others 1983). Fruits may be picked from the bushes at any time between late fall and early spring. However, germination may vary with the time that seeds were extracted from the ripe fruits (Eliseev and Mishulina 1972). Seeds may be extracted by running the

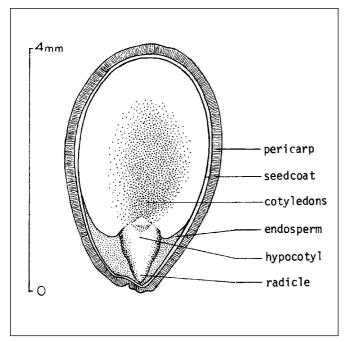
Figure 1—*Hippophae rhamnoides*, common seabuckthorn: fruit and seed.



wet fruits through a macerator and floating off the pulp. Prompt cleaning and drying is advantageous because germination rate is very low for seeds left too long in the fruits (Eliseev and Mishulina 1977; Rohmeder 1942). From 45 kg (100 lb) of fruits, 4.5 to 14 kg (10 to 30 lb) of cleaned seeds may be extracted. Soundness of 85% and purity of 97% have been reported (Slabaugh 1974). The average number of cleaned seeds determined on 10 samples is 88,000/kg (40,000/lb), with a range of 55,000 to 130,000/kg (25,000 to 59,000/lb) (Slabaugh 1974). Smaller seeds, numbering 258,000 to 264,500/kg (117,000 to 120,000/lb), were reported in Romania (Enescu and Stegaroiu 1954). The seeds are orthodox and store easily at low moisture contents and temperatures. Dry seeds have been kept satisfactorily for 1 to 2 years at room temperature (Slabaugh 1974). Viabilty of 60% has been reported for seeds stored 4 to 5 years (Smirnova and Tikhomirova 1980).

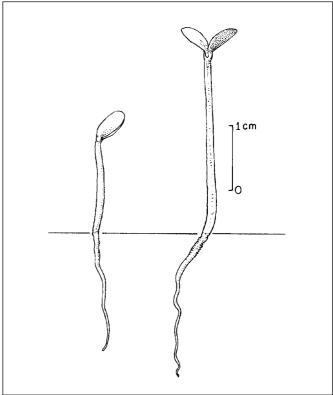
Germination. Internal dormancy in seeds of seabuckthorn can be broken by stratification in moist sand for 90 days at 2 to 5 °C (Cram and others 1960; Pearson and Rogers 1962). Stratification for 15 days is sufficient if seeds are sown in the autumn (Grover and others 1962). Germination tests may be run in 40 days on stratified seeds

Figure 2—*Hippophae rhamnoides*, common seabuckthorn: longitudinal section through a seed.



in sand flats at diurnally alternating temperatures of 20 and 30 °C (Slabaugh 1974). Germination was increased slightly by exposure to light intensities up to 2,150 lumens/m² (Pearson and Rogers 1962). Soaking seeds in solutions of gibberellic acid, sulfuric acid, or other compounds, such as potassium iodide (KI), zinc sulfate (ZnSO₄), manganese sulfate (MnSO₄), or cobalt sulfate(CoSO₄), may also increase germination (Avanzanto and others 1987; Eliseev and Mishulina 1972). Germination of untreated seeds ranged from only 6 to 60% after 60 days (Slabaugh 1974). Tests in Romania and England gave results of 75 to 85% and 95 to 100% (Enescu and Stegaroiu 1954; Pearson and Rogers 1962). Germination is epigeal (figure 3).

Figure 3—*Hippophae rhamnoides*, common seabuckthorn: seedling development at I and 7 days from germination.



Nursery practice. Untreated seeds may be used for fall-sowing (Grover and others 1962), but stratified seeds are needed for spring-sowing (Cram and others 1960). Either broadcast or drill sowing is satisfactory if seeds are covered with about 6 mm ($\frac{1}{4}$ in) of soil. Shading during the early stages of germination is beneficial (Hansen 1927). This species can be propagated by layers, suckers, and root cuttings as well as by seeds (Avanzanto and others 1987; Papp 1982, Varga and Foldesi 1985). It grows best on moist, neutral to basic, sandy soils (Pearson and Rogers 1962).

References

Avanzanto D, Magherini R, Lodoli E. 1987. Studies on the germination potential of seeds and the rooting ability of cuttings of Hippophae rhamnoides L. Ministero dell'Agricoltura e delle Foreste 1987: 411-419.

Bogdon N, Untaru E. 1967. The substitution of Hippophae rhamnoides on eroded sites in Vrancea [in Romanian]. Revue Pádurilor 82(5): 238–243. Cram WH, Nagv MJ, Lindquist CH. 1960. Propagation research. In: 1960

Summary report for the Forest Nursery Station. Indian Head, SK: Canada Department of Agriculture, Research Branch: 16-18.

Demenko VI, Potemkina GA, Medvedkova LA. 1983. Biological aspects of fruit growth and shedding in sea buckthorn. Biologicheskie Nauki (Moscow) 10: 78-83.

Eliseev IP, Mishulina IA. 1972. New data on the biology of germination of Hippophae rhamnoides seeds. Trudy Gor'kovskogo Sel'skokhozyaistvennogo Instituta 38: 107-109.

Eliseev IP, Mishulina IA. 1977. Changes in the biological and biochemical properties of Hippophae rhamnoides seeds during ripening. Trudy Gor'kovskogo Sel'skokhozyaistvennogo Instituta 105: 15–22.

Enescu V, Stegaroiu V. 1954. Analiza calitatii semintelor de catina alba [in Romanian: Analysis of the quality of Hippophae rhamnoides seeds]. Revue Pádurilor 69(3): 114-117.

Grover R, Lindquist CH, Martin EW, Nagy MJ. 1962. Seed viability research. In: 1961 summary report for the Forest Nursery Station. Indian Head, SK: Canada Department of Agriculture, Research Branch: 21-24.

Hansen NE. 1927. Plant introductions. Bull. 224. Brookings: South Dakota Agricultural Experiment Station. 64 p.

Hansen NE. 1931. The shrubs and climbing vines of South Dakota. Bull. 263. Brookings: South Dakota Agricultural Experiment Station. 135 p.

Hoag DG. 1965. Trees and shrubs of the northern plains. Minneapolis: Lund Press. 376 p.

Hottes AC. 1952. The book of shrubs. 6th ed. New York: De La Mare Co.

438 p. Kao SW. 1964. Study on fixing and afforesting sands in Yulin [in Chinese; Russian summary]. Scientia Silvae, Peking 9(2): 114-133.

Ma YC. 1989. Proceedings of international symposium on sea buckthorn (H. rhamnoides L.). Yangling, Shaanxi, China: Wugong Agricultural Research Center. 421 p.

- Papp L. 1982. The importance of vegetative propagation of the sea buckthorn (*Hippophae rhamnoides*). Erdo 31(7): 309–312.
- Pearson, MC, Rogers JA. 1962. Hippophae rhamnoidea L. Journal of Ecology 50: 501–513.
- Rehder A. 1940. Manual of cultivated trees and shrubs. 2nd ed. New York: Macmillan. 996 p.
 Rohmeder E. 1942. Keim-und Saatversuche mit Sanddorn (*H. rhamnoidea*).
- Forstwissenschaftliches Centralblatt 64: 241–245.
- Slabaugh PE. 1974. Hippophae rhamnoides L., common seabuckthorn. In: Schopmeyer CS, tech. coord. Seeds of woody plants in the United States. Agric. Handbk. 450. Washington, DC: USDA Forest Service: 446-447.
- Smirnova NG, Tikhomirova NI. 1980. Combined use of x-ray photography and the tetrazolium method for assessing seed viability. Byulleten Glavnogo Botanicheskogo Sada 117:81-85.

- Stewart WDP, Pearson MC. 1967. Nodulation and nitrogen-fixation by Hippophae rhamnoides L. in the field. Plant and Soil 26: 348-360.
- Stocker O. 1948. Tir[o]ler sanddorn (Hippophae rhamnoides L.) als vitamin-C Hochstleistungs-pflanze [H. rhamnoides from the Tirol as the highest yielder of vitamin C]. Züchter 19(9): 13.
- Valicek P. 1978. Hippophae rhamnoides, a promising medicinal plant. Nase
- Liecive Rastliny 15(5): 135–137.

 Varga IL, Foldesi D. 1985. Characterisation, cultivation and processing of Hippophae rhamnoides L. Herba Hungarica 24(2/3): 237–263.
- Zhmyrko TG, Gigienova El, Umarov AU. 1978. Vitamins from the oils of Hippophae rhamnoides fruits. Khimiya Prirodnykh Soedinenii 3: 313–317.

Rosaceae—Rose family

Holodiscus (K. Koch) Maxim.

ocean-spray

Nancy L. Shaw, Emerenciana G. Hurd, and Peter F. Stickney

Dr. Shaw is a research botanist at the USDA Forest Service's Rocky Mountain Research Station, Forestry Sciences Laboratory, Boise, Idaho; Drs. Hurd and Stickney retired from the USDA Forest Service's Rocky Mountain Research Station

Growth habit, occurrence, and use. *Holodiscus* is a taxonomically complex genus including about 6 species of western North America and northern South America (Hitchcock and others 1961; Ley 1943). The 2 generally recognized North American species (table 1)—creambush ocean-spray and gland ocean-spray—are deciduous, multistemmed shrubs with simple, alternate, deciduous, toothed to shallowly lobed, exstipulate leaves.

Creambush ocean-spray grows from 1 to 6 m in height, with slender, arching branches and grayish red exfoliating bark. It is a prolific root sprouter, capable of recovering from fire, grazing, or mechanical damage by resprouting from perennating buds in the root crown. Growing at elevations from sea level to 2,150 m, it is most abundant in coastal areas from British Columbia to southwestern California. It also occurs eastward to Montana in drier conifer types of the interior Pacific Northwest. A dominant shrub in a number of forested communities, creambush ocean-spray is also common in riparian areas and on rocky talus slopes (Halversen and others 1986; Topik and others 1986). Remnant stands are found on higher peaks of Great Basin mountain ranges (Hitchcock and others 1961; USDA FS 1937).

Gland ocean-spray is a low, intricately branched shrub that is 0.1 to 3 m tall (Harrington 1954). It differs from

creambush ocean-spray in its more compact growth habit, leaves with decurrent petioles, and leaf lobes or teeth without secondary teeth. Gland ocean-spray grows east of the Cascade Mountains and the Sierra Nevada, from north central Oregon to Chihuahua, Mexico, at elevations ranging from 1,400 to 3,350 m (Harrington 1954; Mozingo 1987; USDA FS 1937). Although gland ocean-spray is found in a variety of plant communities, its most characteristic habitats are talus slopes, rock outcrops, slickrock plateaus, and dry, rocky desert areas.

Palatability and forage value of both ocean-spray species vary geographically but are generally low for live-stock and big game. However, in the absence of more palatable shrubs, substantial quantities are browsed by deer (*Odocoileus* spp.) and by elk (*Cervus elaphus*) on low-elevation winter ranges. In some areas, ocean-sprays are important year-round (USDA FS 1937). Both shrubs may increase on summer ranges where other forage species are browsed preferentially (Ferguson 1983). Gland ocean-spray is browsed in summer by bighorn sheep (*Ovis canadensis*) and both species are browsed by rabbits (Sutton and Johnson 1974; Todd 1975; Van Dersal 1938).

Ocean-spray has considerable potential for revegetating a variety of disturbed areas. Populations capable of growing on dry, rocky, well-drained sites may be particularly useful

| Scientific name & synonym(s) | Common name(s) | Occurrence | |
|--|---|--|--|
| H. discolor (Pursh) Maxim. Spiraea discolor Pursh Spiraea ariaefolia Smith in Rees Schizonotus discolor Raf. Sericotheca discolor Rydb. | creambush ocean-spray, creambush, creambush rockspirea, hardhack, Indian arrow-wood, ocean-spray | S British Columbia, Washington, Oregon, W Montana, N Idaho, NE Nevada, & California | |
| H. dumosus (Nutt.) Heller Spiraea dumosa Nutt. ex T. & G. Spiraea discolor var. dumosa Wats. Schizonotus dumosus Koehne. Sericotheca dumosus Rydb. | gland ocean-spray, bush ocean-spray, bush rockspirea, mountain-spray, rock-spirea, creambush | E & S Oregon, N central & S Idaho, NE California, Nevada, Utah, W & S Wyoming, Colorado, Arizona, New Mexico, & S to Chihuahua, Mexico | |

(Stark 1966; Sutton and Johnson 1974). Ocean-spray has been recommended for use in nonintensive highway plantings, riparian areas, windbreaks, erosion control projects, wildlife habitat improvement projects, and conservation plantings (Antieau 1987; Atthowe 1993; Flessner and others 1992). Because of their growth habits, showy inflorescences, and fall coloration, both species are attractive ornamentals. Creambush ocean-spray was first cultivated in 1827 and gland ocean-spray in 1853 (Rehder 1940).

Native Americans made digging sticks and arrow shafts from the hard wood and straight branches of ocean-spray (Anderson and Holmgren 1969; Daubenmire 1970; Hopkins and Kovalchik 1983). Fruits of gland ocean-spray were eaten by Native Americans of the Great Basin, and pioneers made nails from its wood.

Both North American ocean-sprays are tetraploid, with 2X = n = 18 (Antieau 1986; Goldblatt 1979; McArthur and Sanderson 1985), and both exhibit considerable morphological variation. A genetic basis for variability in such characteristics as growth habit, growth rate, leaf morphology, and flower abundance in creambush ocean-spray is suggested by common garden studies (Flessner and others 1992).

Flowering and fruiting. Although the showy terminal panicles and floral buds of both species develop in early spring, flowering is delayed until late spring to mid-summer. Fruits ripen in late summer and are dispersed by wind and gravity through November (Hitchcock and others 1961; Stickney 1974) (table 2). The insect-pollinated flowers are small, creamy-white, perfect, and perigynous (Hitchcock and others 1961; McArthur 1984). The entire disk lining the hypanthium gives the genus its name (Greek: holo = whole and diskos = disk). Each flower produces 5 villous, lightyellow achenes that are about 2 mm long (figures 1 and 2). Seeds are broadly oblong and contain a thin endosperm and an embryo with ovate cotyledons (figure 2) (Ley 1943).

Collection, cleaning, and storage. Ocean-spray achenes are among the smallest of shrub fruits. Estimates of the number of cleaned achenes per weight exceed 11,000,000/kg (5,000,000/lb) for each species (King 1947; Link 1993). Achene collection is tedious, and supplies are

Figure I—Holodiscus, ocean spray: achenes of H. discolor, creambush ocean-spray (left) and H. dumosus, gland oceanspray (right).



rare and costly. In addition, the achenes are difficult to handle because of their pubescence and small size. Achenes are hand-stripped from inflorescences in late summer or autumn (table 2) (Monsen 1996). Large debris in air-dried collections can be removed with a fanning mill. Small lots may be cleaned by hand-rubbing and sieving (Link 1993).

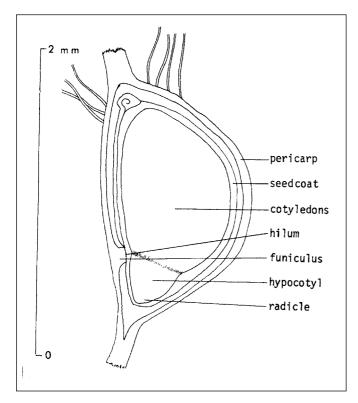
Sound achenes are identified by examining imbibed achenes through a dissecting microscope for the presence of an embryo. Using this method, King (1947) found that only 7% of ocean-spray achenes collected were sound. In creambush ocean-spray from British Columbia, viability was greater for achenes collected in October or November than for those collected in August or September (Marchant and Sherlock 1984).

Storage requirements for ocean-spray have not been examined. The achenes appear to be orthodox in storage behavior and can probably be stored for several years at low water contents and temperatures.

Germination. There are no official testing prescriptions for this genus. Germination of creambush ocean-spray seeds is enhanced by wet prechilling at 2 to 5 °C for 15 to 18 weeks (King 1947; Marchant and Sherlock 1984). King

| pecies | Location | Flowering | Fruit ripening | Seed dispersal |
|-------------|--------------|-----------|----------------------|----------------|
| l. discolor | California | May-Aug | _ | _ |
| | N Idaho | July | Aug | _ |
| | N Idaho | July | Late July-early Sept | Aug-Nov |
| . dumosus | Great Basin | June-Aug | | _ |
| | Utah | June-Aug | _ | _ |
| | _ | _ | Aug | Aug |

Figure 2—*Holodiscus discolor*, creambush ocean-spray: longitudinal section through an achene.



(1947) obtained 84% germination in 22 days when seeds were chilled for 18 weeks before incubation at 20 to 24 °C.

Germination of gland ocean-spray has received little study. Link (1993) reported that 16 weeks of wet chilling failed to release dormancy in this species. Effective treatments have not been reported.

Viability of ocean-spray seeds may be tested by tetrazolium chloride staining. After 3 hours of imbibition in water at room temperature, seeds are excised from the achene and the seedcoat is pricked or slit near the center of the seed. Seeds are then allowed to imbibe a 1% tetrazolium chloride for 4 hours at room temperature. Stained embryos may be read in place, as the seedcoat is very thin (Hurd 1996; King 1947). Staining should be evaluated as described by Peters (2002) for Rosaceae III genera.

Nursery practice. Ocean-sprays may be propagated as bareroot or container stock (Everett 1957). Achenes should be fall-sown or artificially prechilled and springsown in bareroot nurseries (Flessner and others 1992). Marchant and Sherlock (1984) obtained successful plantings only by planting freshly harvested achenes in fall. Cleaned achenes of both species can be drilled at reasonably uniform spacings within rows (Shaw and Monsen 2004). They may also be broadcast and covered by dragging a lightweight chain over the seedbed. Seedlings develop slowly and may

be lifted as 1+0 or 2+0 stock, depending upon size specifications and growing conditions.

Container seedlings are propagated by planting several wet-prechilled achenes in each container and thinning or by planting germinants. Kruckeberg (1982) reported that ocean-spray can be propagated by fall-sowing achenes in boxes outdoors and covering them lightly with soil. Flessner and others (1992) planted wet prechilled (4 months at 4 °C) creambush ocean-spray achenes in shallow flats in a greenhouse. Seedlings emerged after 16 to 30 days of incubation at a minimum temperature of 21 °C. Developing seedlings were fertilized and treated with a fungicide as necessary. After 2 months they were transferred to larger containers in a lathhouse and held overwinter for planting as 1+0 stock.

Kruckeberg (1982) reported that creambush ocean-spray planting stock is easily obtained by potting wildlings, which are often abundant. Morgan and Neuenschwander (1988) observed high densities of creambush ocean-spray wildlings following severe burns, but Wright and others (1979) and Stickney (1996) concluded that the species exhibits poor seedling regeneration following fire in sagebrush (*Artemesia* spp.) and conifer communities of the intermountain and northern Rocky Mountain regions.

Ocean-spray can be grown from cuttings, but rooting of both species varies widely among clones, cutting types, and propagation techniques (Antieau 1987; Link 1993). Softwood cuttings may be treated with rooting hormones and propagated in a greenhouse with a mist system (Antieau 1987; Marchant and Sherlock 1984). Success with semihardwood cuttings is variable (Everett and others 1978; Kruckeberg 1982). Fall-harvested hardwood cuttings are cut to 15-cm (6-in) lengths and treated with 0.8% indole-3-butyric acid (IBA) powder and a fungicide (Macdonald 1986). Hardwood cuttings stored in straw-bale bins or cold frames will develop calluses (Macdonald 1986; Marchant and Sherlock 1984). When fall-planted, these cuttings root rapidly. Layers and suckers have also been propagated successfully (Kruckeberg 1982).

Field practice. Fresh achenes broadcast over a rough seedbed in fall are covered by natural soil sloughing (Shaw and Monsen 2004; Van Dersal 1938). Achenes may be mixed with seeds of other shrub species, but they should not be sown with more competitive grasses or forbs. Planting areas should be selected carefully to make the best use of seed supplies, as seeding results are often erratic. Native creambush ocean-spray seedlings develop slowly and are poor competitors (Wright and others 1979).

Creambush ocean-spray can be established by transplanting. Youtie (1992) reported good survival of rooted cuttings on biscuit scablands in Oregon's Columbia River Gorge. Marchant and Sherlock (1984) found that planted

seedlings grew slowly the first year. Low survival on western Montana roadcuts was attributed to poor soils and unhealthy planting stock (Hungerford 1984).

References

- Anderson BA, Holmgren AH. 1969. Mountain plants of northeastern Utah. Circ. 319. Logan: Utah State University. 148 p.
- Antieau CJ. 1986. Patterns of natural variation in ocean-spray (*Holodiscus discolor*) (Rosaceae). HortScience 21: 120.
- Antieau CJ. 1987. Field notes: Holodiscus discolor. American Nurseryman 166: 110.
- Archer AJ. 2000. Holodiscus discolor. In: Fire Effects Information System, available online at http://www.fs.fed.us/database/feis/]. Missoula, MT: USDA Forest Service, Rocky Mountain Research Station, Fire Sciences Laboratory.
- Atthowe H. 1993. Propagation of riparian and wetland plants. In: Landis TD, tech. coord. Proceedings, Western Forest Nursery Association; 1992 September 14–18; Fallen Leaf Lake, CA: Gen.Tech. Rep. RM-221. Fort Collins, CO: USDA Forest Service, Rocky Mountain Forest and Range Experiment Station: 78–81.
- Daubenmire R. 1970. Steppe vegetation of Washington. Tech. Bull. 62. Pullman: Washington State University.
- Drew LA. 1967. Comparative phenology of seral shrub communities in the cedar/hemlock zone [thesis]. Moscow, ID: University of Idaho. 108 p.
- Everett PC. 1957. A summary of the culture of California plants at the Rancho Santa Ana Botanic Garden. Claremont, CA: Rancho Santa Ana Botanic Garden. 223 p.
- Everett RL, Meeuwig RO, Robertson JH. 1978. Propagation of Nevada shrubs by stem cuttings. Journal of Range Management 31: 426–429.
- Ferguson RB. 1983. Use of rosaceous shrubs for wildland plantings in the Intermountain West. In: Monsen SB, Shaw N, comps. Proceedings; Managing Intermountain Rangelands—Improvement of Range and Wildlife Habitats; 1981 September 15–17; Twin Falls, ID, & 1982 June 22–24; Elko, NV: Gen. Tech. Rep. INT-157. Ogden, UT: USDA Forest Service, Intermountain Forest and Range Experiment Station: 136–139.
- Flessner TR, Darris DC, Lambert SC. 1992. Seed source evaluation of four native riparian shrubs for streambank rehabilitation in the Pacific Northwest. In: Clary WP, McArthur ED, Bedunah D, Wambolt CL, comps. Proceedings, Symposium on Ecology and Management of Riparian Shrub Communities; 1991 May 29–31; Sun Valley, ID: Gen. Tech. Rep. INT-289. Ogden, UT: USDA Forest Service, Intermountain Research Station: 155–162.
- Goldblatt P. 1979. Miscellaneous chromosome counts in Angiosperms: 2. Including new family and generic records. Annals of Missouri Botanic Gardens 66: 856–861.
- Halverson NM, Topik C, Van Vickle R. 1986. Plant association and management guide for the western hemlock zone: Mt. Hood National Forest. R6-ECOL-232A. Portland, OR: USDA Forest Service, Pacific Northwest Region. 111 p.
- Harrington HD. 1954. Manual of the plants of Colorado. Denver: Sage Books. 666 p.
- Hitchcock CL, Cronquist A, Ownbey M, Thompson JW. 1961. Vascular plants of the Pacific Northwest: 3. Saxifragaceae to Ericaceae. Seattle: University of Washington Press. 614 p.
- Hopkins WE, Kovalchik BL. 1983. Plant associations of the Crooked River National Grassland. R6-ECOL-133-1983. Portland, OR: USDA Forest Service, Pacific Northwest Region. 98 p.
- Hungerford RD. 1984. Native shrubs: suitability for revegetating roadcuts in northwestern Montana. Res. Pap. INT-331. Ogden, UT: USDA Forest Service, Intermountain Forest and Range Experiment Station. 13 p.
- Hurd EG. 1996. Unpublished data. Boise, ĪD: USDA Forest Service, Intermountain Research Station.
- Jorgensen K. 2004. Appendix I. In: Monsen SB, Stevens R, comps. Restoring western ranges and wildlands. Fort Collins, CO: USDA Forest Service, Rocky Mountain Research Station.
- King JE. 1947. The effect of various treatments to induce germination of seeds of some plants valuable for soil conservation and wildlife [thesis]. Moscow, ID: University of Idaho. 97 p.
- Kruckeberg, AR. 1982. Gardening with native plants of the Pacific Northwest. Seattle: University of Washington Press. 252 p.
- Ley A. 1943. A taxonomic revision of the genus *Holodiscus* (Rosaceae). Bulletin of the Torrey Botanical Club 70: 275–288.
- Link E. 1993. Native plant propagation techniques for National Parks: interim guide. East Lansing, MI: Rose Lake Plant Materials Center: 240 p.

- Macdonald B. 1986. Practical woody plant propagation for nursery growers. Volume 1. Portland, OR: Timber Press. 669 p.
- Marchant C, Sherlock J. 1984. A guide to selection and propagation of some native woody species for land rehabilitation in British Columbia. For. Res. Rep. RR84007-HQ. Victoria, BC: British Columbia Ministry of Forests. 117 p.
- McArthur ED. 1984. Natural diversity of western range shrubs. In: Cooley JL, Cooley JH, eds. Natural Diversity in Forest Ecosystems. Proceedings, 1982 November 29–December 1; Athens, GA. Athens, GA: University of Georgia, Institute of Ecology: 193–209.
- McArthur ED, Sanderson SC. 1985. A cytotaxonomic contribution to the western North American rosaceous flora. Madroño 32: 24–28.
- McMurray NE. 1987. Holodiscus dumosus. In: Fischer WC, comp. Fire Effects Information System [available online at http://www.fs.fed.us/database/feis/]. USDA Forest Service, Rocky Mountain Research Station, Fire Sciences Laboratory.
- Monsen SB. 1996. Unpublished data. Provo, UT: USDA Forest Service, Rocky Mountain Research Station.
- Morgan P, Neuenschwander LF. 1988. Seed-bank contributions to regeneration of shrub species after clear-cutting and burning. Canadian Journal of Botany 66: 169–172.
- Mozingo HN. 1987. Shrubs of the Great Basin. Reno: University of Nevada Press. 342 p.
- Munz PA, Keck DD. 1973. A California flora. Berkeley: University of California Press. 1681 p.
- Orme ML, Leege TA. 1980. Phenology of shrubs on a north Idaho elk range. Northwest Science 54: 187–198.
- Peters J, ed. 2000. Tetrazolium testing handbook. Contrib. 20. [Las Cruces, NM]: Association of Official Seed Analysts.
- Rehder Å. 1940. Manual of cultivated trees and shrubs. 2nd ed. New York: MacMillan. 996 p.
- Shaw NL, Monsen SB. 2004. Rosaceous shrubs. In: Monsen SB, Stevens R, Shaw NL, comps. Restoring western ranges and wildlands. Fort Collins, CO: USDA Forest Service, Rocky Mountain Research Station.
- Stark N. 1966. Review of highway planting information appropriate to Nevada. Bull. B-7. Reno: University of Nevada, College of Agriculture, Desert Research Institute. 209 p.
- Stickney PF. 1974. Holodiscus discolor (Pursh) Maxim., creambush rockspiraea. In: Shopmeyer, CS, tech. coord. Seeds of woody plants in the United States. Agric. Handbk. 450. Washington, DC: USDA Forest Service: 448–449.
- Stickney PF. 1996. Personal communication. Missoula, MT: USDA Forest Service, Rocky Mountain Research Station.
- Sutton R, Johnson CW. 1974. Landscape plants from Utah's mountains. EC-368. Logan: Utah State University. 137 p.
- Todd JW. 1975. Foods of Rocky Mountain bighorn sheep in southern Colorado. Journal of Wildlife Management 39: 108–111.
- Topik C, Halverson NM, Brockway DG. 1986. Plant association and management guide for the western hemlock zone: Gifford Pichot National Forest. R6-ECOL-230A. Portland, OR: USDA Forest Service, Pacific Northwest Region. 132 p.
- USDA FS [USDA Forest Service]. 1937. Range plant handbook. Washington, DC. 512 p.
- Van Dersal WR. 1938. Native woody plants of the United States: their erosion control and wildlife values. Misc. Pub. 303. Washington, DC: USDA. 362 p.
- Welsh SL, Atwood ND, Higgins LC, Goodrich S. 1987. A Utah flora. Great Basin Naturalist 9: 1–894.
- Wright HA, Neuenschwander LF, Britton CM. 1979. The role and use of fire in sagebrush-grass and pinyon-juniper plant communities: a state of the art review. Gen. Tech. Rep. INT-58. Ogden, UT: USDA Forest Service, Intermountain Forest and Range Experiment Station. 48 p.
- Youtie BA. 1992. Biscuit scabland restoration includes propagation studies (Oregon). Restoration & Management Notes 10: 79–8

Fabaceae—Pea family

Hymenaea courbaril L.

courbaril

J. A. Vozzo

Dr. Vozzo is a research plant physiologist at the USDA Forest Service's Southern Research Station Mississippi State, Mississippi

Other common names. jutaby, *cuapinol*, *algarrobo*.

Occurrence and growth habit. Courbaril—

Hymenaea courbaril L.—is a large tree, about 45 m tall, relatively slow growing (about 1 m/year) with a well-formed clean trunk. It develops best on sandy, drained ridges and river banks (but not well in wetlands) and is normally found in open sites from southern Mexico, Central America, and the West Indies, to northern South America. It is found in a variety of soils, such as clay to sand, occurring predominantly in oxisols, with a pH range from 4.8 to 6.8. It grows best in areas with 1,900 to 2,150 mm of rainfall, and from sea level to about 900 m. It coppices well in cut-over areas except from large stumps and can also be propagated from cuttings. Courbaril is the most widespread of the 17 species in the genus Hymenaea; there is an African species and the remaining species are found in neotropical America. Courbaril readily forms forest associations in semi-deciduous, secondary, moist subtropics (Rzedowski 1981). It is also reported in nearly pure stands in Mexico (Weaver 1987).

Use. Courbaril's basic use is for timber. The wood is strong, hard, and tough; it is difficult to saw, machine, and carve but bends well after steaming. It is commercially useful for flooring, handles, sporting equipment, furniture, and railroad ties (Chudnoff 1984). Its heartwood has a specific gravity of about 0.70 g/cm³. Although courbaril wood is resistant to white-rot fungi (less to brown-rot) and termites, it has little resistance to marine borers. It does not weather well and does require painting (Francis 1990; Longwood 1962). The tree has limited ornamental use for shade, parks, and streets because of its heavy legumes (pods) and the offensive odor of the broken legumes as seeds mature. Although it has a limited appeal, the seed pulp is a good dietetic source of sugar and high in fiber when eaten plain or toasted or drunk as a fermented beverage. It is also given to livestock. According to local folk medicine, a bark infusion is used as a laxative and the fruit pulp as an antidiarrheal (Liogier 1978).

Flowering and fruiting. Large trees with full, overhead light usually flower during spring and summer. Terminal racemes bear white flowers about 4 cm wide. Mature legumes (figure 1) measure 5 to 10 cm long, 2 to 3.5 cm wide, and 2.5 cm thick and fall during the following spring. The thick, hard legume does not open naturally, but protects 3 or 4 large seeds (figures 2 and 3) encased in a powdery, cream-colored pulp (Liogier 1978). Small animals—such as agouties (*Tayassu* spp.) and peccaries (*Dasyprocta* spp.)—open the legumes to eat the pulp and seeds. Legumes have a protective gum that delays rotting for several months, until the seeds begin to take up moisture for germination; otherwise the seeds would rot in their legumes (Jansen 1983).

Collection and storage. Seeds collected in Puerto Rico average about 253/kg (115/lb) (Francis 1990), whereas those collected in Brazil yield 475/kg (215/lb) (Pereira 1982). A single tree may produce 100 legumes per year but not necessarily each year. Because of the height of the trees, the legumes are usually picked manually from the ground, and seeds are obtained from fresh legumes that have fallen in spring (Jansen 1983). After-ripening causes an actual

Figure I—Hymenaea courbaril, courbaril: legume.


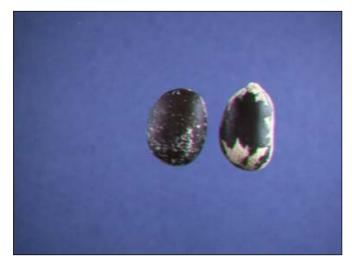


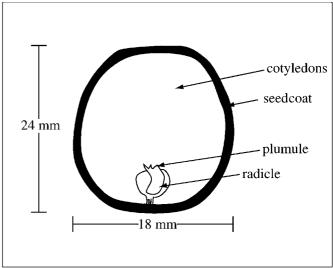
Figure 2—*Hymenaea courbaril*, courbaril:



germination enhancement during the first 4 months after collection. This may also account for the long (9-month) period seeds remain in the legume on the tree before falling. Courbaril seeds are orthodox in storage behavior and store relatively well with acceptable germination for periods in excess of 1 year. However, the conditions for optimal storage changes with time. For the first year, sealed containers are preferable at ambient temperatures; after that, seeds should be refrigerated or kept in unsealed bags (Marrero 1943).

Germination. Simple scarification or an hour of soaking in sulfuric acid is necessary as a germination pretreatment (Marshall 1939). After imbibition, seeds may be germinated in potting mix for 14 to 21 days with up to 90% germination (Francis and Rodriquez 1993; Marrero 1949). Seeds can be germinated at ambient temperature in either

Figure 3—Hymenaea courbaril, courbaril: longitudinal section through a seed.



potting mixture or sand placed in shallow trays or moistened filter or blotter paper in petri dishes.

Nursery practice. Container stock may be grown in either full sun or 50% shade. However, seedlings grown in full sun are ready for outplanting about 2 weeks earlier than seedlings grown in shade (Francis 1990; Pereira 1982). Although courbaril may be direct-seeded or underplanted, success is greater with containers unless seeds can be given greater protection. A large taproot with a well-developed fibrous net grows deeply and may or may not have associated nitrogen-fixing nodules (Allen and Allen 1981). Seeds may be infected by a bruchid beetle, Pygiopachymerus sp. (Decelle 1979); a weevil, Rhinochenus sp. (Jansen 1975); and an ant, Atta sp. (Jansen 1983).

References

Allen ON, Allen EK. 1981. The Leguminoseae: a source book of characteristics, uses, and nodulation. Madison: University of Wisconsin Press. 812 p. Chudnoff M. 1984. Tropical timbers of the world. Agric. Handbk. 607. Washington, DC: USDA Forest Service. 466 p.

Decelle J. 1979. Pygiopachymerus lineola (Chevr.), coleoptere bruchide neotropical introduit a Tahiti. Bulletin et Annales de la Societe Royale Belge d'Entomologie. Tervuren, Belgium: Musee Royale de l'Afrique

Francis JK. 1990. Hymenaea courbaril (L.). SO-ITF-SM 27. New Orleans: USDA Forest Service, Southern Forest Experiment Station. 5 p.

Francis JK, Rodríguez A. 1993. Seeds of Puerto Rican trees and shrubs: second installment. Res. Note SO-374. New Orleans: USDA Forest Service, Southern Forest Experiment Station. 5 p.

Jansen DL. 1975. Behavior of Hymenaea courbaril when its predispersal seed predator is absent. Science 189(4194): 145-147.

Jansen DL. 1983. Costa Rican natural history. Chicago: University of Chicago Press. 816 p.

Liogier AH. 1978. Arboles Dominicanos. Santo Domingo, Dominican Republic: Academia de Ciencias de la Republica Dominicana. 220 p. Longwood FR. 1962. Present and potential commercial timbers of the Caribbean. Agric. Handbk. 207. Washington, DC: USDA. 167 p.

Marrero J. 1943. A seed storage study of some tropical hardwoods. Caribbean Forester 4(3): 99-106.

Marrero J. 1949. Tree seed data from Puerto Rico. Caribbean Forester 10(1): 11-36.

Marshall ŘC. 1939. Silviculture of the trees of Trinidad and Tobago, British West Indies. London: Oxford University Press. 247 p.

Pereira AP. 1982. Ensaios em viveiro florestal e fruitificacao de algumas especies Amazonicas. Silvicultura em Sao Paulo 16A(2): 1135-1138. Rzedowski J. 1981. Vegetacion de Mexico. Mexico City, DF: Editorial Limusa. 432 p.

Weaver PL. 1987. Tree growth in several tropical forests of Puerto Rico. Res. Pap. SO-152. New Orleans: USDA Forest Service, Southern Forest Experiment Station. 15 p.

Aquifoliaceae—Holly family

llex L.

holly

Franklin T. Bonner

Dr. Bonner is a scientist emeritus at the USDA Forest Service's Southern Research Station Mississippi State, Mississippi

Growth habit, occurrence, and use. The hollies—genus *Ilex*—include almost 400 species of deciduous or evergreen shrubs and trees that occur in temperate and tropical regions of both hemispheres (Brown and Kirkman 1990). About 20 species are native to eastern North America. Of the 7 species included in this book (table 1), most are highly valued for ornamental plantings and all are good food sources for wildlife. More than a thousand cultivars of American holly have been selected for their ornamental features (Grelen 1990). This species also hybridizes with dahoon (*Ilex cassine* L.) to produce Topel holly (*I*. × *attenuata* Ashe) (Little 1979). The wood of American holly is also used in cabinetry and for construction of novelties and specialized wood products (Vines 1960).

Flowering and fruiting. The small, axillary, white or greenish white, dioecious flowers appear in the spring on the current season's growth (table 2). Holly fruits are rounded, berrylike drupes that range from 6 to 13 mm in diameter (figure 1). Each fruit contains 2 to 9 bony, flattened seeds that are botanically defined as nutlets, or pyrenes (figure 2). The fruits mature in the fall (table 2), turning from green to various shades of red, yellow, or black (table 3). The seeds

contain a very small embryo in a fleshy endosperm (figure 3).

Collection, extraction, and storage. Ripe fruits may be picked by hand or flailed from the branches onto sheets spread on the ground. Seeds should be extracted by running the fruits through a macerator with water and floating or skimming off the pulp and empty seeds. For small seedlots, kitchen or laboratory blenders do a thorough job, although replacing the metal blades with plastic tubing propellers has been recommended to avoid damage to the seeds (Munson 1986). In another method, the fruits are fermented in warm water, then rubbed over a screen by hand to remove the pulp (Vines 1960). Seed yield data are summarized in table 4.

If the seeds are to be stratified immediately, drying is not necessary. If the seeds are to be stored, they should be dried to about 10% moisture content, placed in moisture-proof containers, and stored at temperatures near or below freezing. Viability of seeds after storage for more than 1 year has not been reported, but hollies are orthodox in storage behavior and should keep well at temperatures a few degrees above (or below) freezing. Storage foods in the embryo are primarily lipids and proteins (Hu and others 1979).

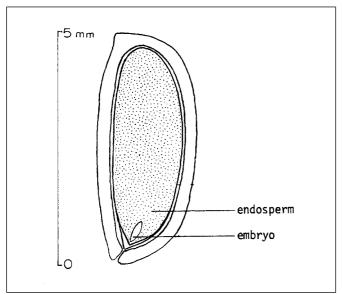
| Scientific name & synonym | Common name(s) | Occurence |
|---|--|--|
| I. aquifolium L. | English holly | Native to S Europe, N Africa, & W Asia to China; widely planted in SE & NW US |
| I. decidua Walt. | possumhaw, deciduous holly, winterberry, swamp holly | Maryland to Florida, W to Texas, Missouri, & Illinois |
| I. glabra (L.) Gray I. monticola Gray | inkberry, gallberry, smooth gallberry | Nova Scotia to Florida, W to Missouri & Texas |
| I. montana Torr. & Gray ex | Gray mountain holly, mountain winterberry | New York to Florida, W to Louisiana |
| I. opaca Ait. | American holly, holly, white holly | Massachusetts to Florida, W to Texas & Missouri |
| I. verticillata (L.) Gray | common winterberry, winterberry, black alder | Newfoundland to Minnesota, S to Louisiana & Florida |
| I. vomitoria Ait. | yaupon, cassena, Christmas-berry, evergreen holly | Virginia to central Florida,W to Texas & Oklahoma |

| Species | Location | Flowering | Fruit ripening | Seed dispersal | |
|-----------------|--------------------|-----------|----------------|----------------|--|
| | Location | Flowering | ruit ripelling | Jeeu dispersai | |
| I. aquifolium | _ | May–June | Sept | Winter-spring | |
| I. decidua | Gulf Coastal Plain | Mar-May | Fall | Winter-spring | |
| I. glabra | _ | Mar-June | Fall | Winter-spring | |
| I. montana | Appalachian Mtns | May-June | Sept | _ | |
| I. ораса | <u> </u> | Apr–June | Sept–Oct | Mar | |
| I. verticillata | _ | June–July | Sept–Oct | Fall-winter | |
| I. vomitoria | Gulf Coastal Plain | Apr-May | Sept-Oct | Dec | |

Figure I—Ilex, holly: fruits and leaves of I. opaca, American holly (top) and I. vomitoria, yaupon (bottom).



Figure 3—Ilex montana, mountain holly: longitudinal section of a nutlet.



Pregermination treatment. Holly seeds exhibit a deep dormancy that is caused partly by the hard endocarp surrounding the seedcoat (figure 3) and partly by an immature embryo. In nature, germination of American holly is commonly delayed for as long as 3 years (Bonner 1974). This condition suggests that alternating warm and cold moist treatments may be the best approach. Reasonable germination of American holly has been reported after 12 months of warm treatment that is followed by 3 months of

Figure 2—Ilex, holly: nutlets (pyrenes) of I. aquifolium, English holly (top); I. montana, mountain holly (second); I. opaca, American holly (third); I. verticillata, common winterberry (fourth); I. vomitoria, yaupon (fifth); and I. glabra, inkberry (bottom).




Table 3—Ilex, holly: height, seed-bearing age, and color of ripe fruit Height at Year first Minimum seed-**Species** cultivated Color of ripe fruit maturity (m) bearing age (yrs) I. aquifolium 15-24 Ancient times 5-12 Light red Red, orange-red 6-9 I. decidua I. glabra 4 1759 Black I. montana 12 1870 Orange-red, rarely yellow I. opaca 30 1744 5 Red, rarely orange or yellow I. verticillata 8 1736 Red, orange or yellow 3-8 4-7 I. vomitoria Red

Sources: Bonner (1974), Brown and Kirkman (1990), Grelen and Duvall (1966), Halls (1973), Little and Delisle (1962), Maisenhelder (1958), Rehder (1962), Vines (1960).

| | | Cleaned seeds/weight | | | | | | | | |
|-----------------|----------------|----------------------|---------|--------|---------|--|--|--|--|--|
| | | Range | Avei | age | | | | | | |
| Species | /kg | /lb | /kg | /lb | Samples | | | | | |
| I. aquifolium | _ | _ | 125,700 | 57,000 | I | | | | | |
| I. decidua | _ | _ | 43,6000 | 19,800 | | | | | | |
| I. glabra | _ | _ | 63,900 | 29,000 | I | | | | | |
| I. montana | _ | _ | 77,200 | 35,000 | | | | | | |
| І. ораса | 48,500-80,150 | 22,000-36,350 | 62,700 | 28,430 | 4 | | | | | |
| I. verticillata | 88,200-284,450 | 40,000-129,000 | 202,860 | 92,000 | 4 | | | | | |
| I. vomitoria | _ | _ | 83,350 | 37,800 | I | | | | | |

cold (Dirr and Heuser 1987). For common winterberry, which may have a more permeable endocarp than other hollies, some benefit may be obtained by stratifying seeds at alternating temperatures of 20 °C (night) and 30 °C (day) for 60 days, followed by 60 days at 5 °C (Giersbach and Crocker 1929).

Germination and viability tests. Because of the extremely slow germination of hollies, there is no satisfactory method for testing germination directly. Germination of 70 to 95% has been reported for inkberry in tests that ran over 300 days (Hughes 1964), and 33 to 56% for American holly in tests that ran $2^{1/2}$ years (Barton and Thornton 1947). Test periods of this length are not practical, and indirect estimates of viability are commonly used in place of germination tests. Cutting tests give good estimates of viability for freshly collected seeds, but for most purposes, tetrazolium staining is best. Procedures recommended for English holly by the International Seed Testing Association (1993) should work well with other holly species. Seeds should be cut longitudinally through the seedcoat and into the endosperm, or cut transversely at distal or both ends into the endosperm, to allow entry of the tetrazolium solution. Incubation for 24 hours at 30 °C in a 1.0% solution should

be sufficient for staining. All tissues, including the endosperm, should be fully stained in viable seeds.

Nursery practice. Holly seeds may be broadcast or sown in drills in fall or spring. Sowing immediately after collection has been recommended for American holly and inkberry (Afanasiev 1942; Hartmann and Kester 1968), but germination should not be expected until the second or even third spring (Bonner 1974). Seeds should be covered with 3 to 13 mm ($\frac{1}{8}$ to $\frac{1}{2}$ in) of soil, and fall-sown beds should be mulched (Bonner 1974; Muir 1965). In another recommended procedure, seeds are sown in a flat of moist medium that is then covered with a plastic bag and placed in a warm (15 to 27 °C) shaded room until seedlings start to emerge. When this occurs, the bag should be removed and the flat moved to a spot with normal germination conditions (Dirr and Heuser 1987). Half-shade is recommended for beds of English holly during the first 2 summers, and field planting should be with 2+2, 2+3, or 2+2+2 stock (Bonner 1974). Because of the extreme dormancy in holly seeds, most propagation is by rooted cuttings, especially for ornamental varieties and selections. All species do not root equally or with the same treatments, so a good manual on vegetative propagation should be consulted (Dirr and Heuser 1987). A considerable amount of research on embryo culture of several holly species has also taken place (Hu 1975, 1977).

References

- Afanasiev M. 1942. Propagation of trees and shrubs by seed. Circ. C-106. Stillwater: Oklahoma Agricultural Experiment Station. 43 p.
- Bonner FT. 1974. Ilex L., holly. In: Schopmeyer CS, tech. coord. Seeds of woody plants in the United States. Agric. Handbk. 450. Washington, DC: USDÁ Forest Service: 450-543.
- Brown CL, Kirkman LK. 1990. Trees of Georgia and adjacent states. Portland, OR: Timber Press. 292 p.
- Barton LV, Thornton NC. 1947. Germination and sex population studies of Ilex opaca Ait. Contributions of the Boyce Thompson Institute 14:
- Dirr MA, Heuser Jr CW. 1987. The reference manual of woody plant propagation. Athens, GA: Varsity Press. 239 p.
- Giersbach J, Crocker W. 1929. Germination of Ilex seeds. American Journal of Botany 16: 854-855.
- Grelen HE. 1990. Ilex opaca Ait., American holly. In: Burns RM, Honkala BH, tech. coords. Silvics of North America. Volume 2, Hardwoods. Agric. Handbk. 654. Washington, DC: USDA Forest Service: 379-385.
- Grelen HE, Duvall VL. 1966. Common plants of longleaf pine-bluestem range. Res. Pap. SO-23. New Orleans: USDA Forest Service, Southern Forest Experiment Station. 96 p.
- Halls LK. 1973. Flowering and fruiting of southern browse species. Res. Pap. SO-90. New Orleans: USDA Forest Service, Southern Forest Experiment Station, 10 p.
- Hartmann HT, Kester DE. 1968. Plant propagation: principles and practices. 2nd ed. Englewood Cliffs, NJ: Prentice-Hall, Inc.
- Hu CY. 1975. In vitro culture of rudimentary embryos of eleven Ilex species. Journal of the American Society for Horticultural Science 100: 221-225.
- Hu CY. 1977. Advances in Ilex embryo culture. Proceedings, 54th Meeting of the Holly Society of America 1977: 5-6 [Horticultural Abstracts

- 48(12): 10780; 1978].
- Hu CY, Rogalski F, Ward C. 1979. Factors maintaining *llex* rudimentary embryos in the quiescent state and the ultrastructural changes during in vitro activation. Botanical Gazette 140: 272-279.
- Hughes RH. 1964. Some observations on germination of gallberry seed. Res. Note SE-17. Asheville, NC: USDA Forest Service, Southeastern Forest Experiment Station. 3 p.
- ISTA [International Seed Testing Association]. 1993. International rules for seed testing: rules 1993. Seed Science & Technology 21 (Suppl.): 1–259.
- Little EL Jr. 1979. Checklist of United States trees (native and naturalized). Agric. Handbk. 541. Washington, DC: USDA Forest Service. 375 p.
- Little EL, Delisle AL. 1962. Time periods in development: forest trees, North American. Table 104. In: Altman PL, Dittmer DS, eds. Biological handbook on growth. Washington, DC: Federation of American Societies for Experimental Biology
- Maisenhelder LC. 1958. Understory plants of bottomland forests. Occ. Pap. 165. New Orleans: USDA Forest Service, Southern Forest Experiment Station. 40 p.
- Muir J.1965. The holly growers. Farm Quarterly 20(4): 44-45, 133-134. Munson RH. 1986. Extracting seeds from fleshy fruits. Plant Propagator 32(2): 14-15.
- Rehder A. 1962. Manual of cultivated trees and shrubs. 2nd ed New York: Macmillan. 996 p.
- Stupka A. 1964. Trees, shrubs, and woody vines of Great Smoky Mountain National Park. Knoxville: University of Tennessee Press. 186 p.
- Swingle CF, comp. 1939. Seed propagation of trees, shrubs, and forbs for conservation planting. SCS-TP-27. Washington, DC: USDA Soil Conservation Service. 198 p.
- Vines RA. 1960. Trees, shrubs, and woody vines of the Southwest. Austin: University of Texas Press. 1104

Juglandaceae—Walnut family

Juglans L. walnut

Franklin T. Bonner

Dr. Bonner is a scientist emeritus at the USDA Forest Service's Southern Research Station, Mississippi State, Mississippi

Growth habit, occurrence, and use. The walnuts include about 20 species of deciduous trees or large shrubs that occur in the temperate regions of North America, northwestern South America, northeastern Europe, and eastern Asia. Six are native to the United States, and 2 exotic species are also planted in this country (table 1). The wood of most species is used to some extent, and that of many species, primarily black walnut, is highly valued for furniture, cabinet work, gunstocks, and interior trim. The nuts provide food for humans as well as for wildlife, and ground shells are used as an abrasive grit for industrial cleaning. Numerous medicinal products and dyes have been made from extracts of walnut fruits (Krochmal and Krochmal

1982). English walnut is a major nut crop in many temperate regions around the world, including the United States. Of the 6 native species, black walnut is by far the most widely planted. Butternut, little walnut, and Hinds walnut have had limited utilization. Butternut is currently being killed throughout its range in North America by *Sirococcus clavigignenti–juglandacearum* Naiv. Kostichka & Kuntz, a fungus of unknown origin (Ostry and others 1994). Research is underway to identify and propagate resistant trees.


Geographic races. There is considerable genetic variation in the walnuts that are widely distributed. Three distinct geographic races of English walnut are recognized: Turkestani, Himalayan, and Central Asian—and many horti-

| Scientific name & synonym(s) | Common name(s) | Occurrence |
|--|---|---|
| J. ailantifolia Carriere J. sieboldiana maxim. | Japanese walnut, Siebold walnut | Japan |
| J. californica S.Wats. | California walnut, southern California walnut, black walnut | Coastal S California (Santa Barbara Co. to Orange Co.) California |
| J. cinerea L. Wallia cinerea (L.) Alef. | butternut, oilnut, white walnut | New Brunswick to S Ontario & SE Minnesota, S to Arkansas,N Mississippi, N Georgia, & W South Carolina |
| J. hindsii (Jepson) Jepson ex R.E. Sm. J. californica var. hindsii Jepson | Hinds walnut, northern California walnut, Hinds black walnut | Central California (Shasta Co. through Stanislaus Co.) |
| J. major (Torr.) Heller J. rupestris var. major Torr. J. microcarpa var. major (Torr.) L. Benson J. elaeopyren Dode | Arizona walnut, Arizona black walnut, nogal, nogal silvestre | Central & SW Texas to SW New Mexico, Arizona, & mtns of northern Mexico |
| J. microcarpa Berl. J. rupestris Englem. ex Torr. | little walnut, Texas walnut, river walnut, <i>nogal</i> , Texas black walnut | W Oklahoma, W & S Texas & SE nogalito, namboca, New Mexico, S to NE Mexico |
| J. nigra L. Wallia nigra (L.) Alef. | black walnut, eastern black walnut, American walnut | W Vermont, S Ontario, & New York, W to S Minnesota & SE South Dakota; S to central Texas & NW Florida |
| J. regia L. | English walnut, Persian walnut, Carpathian walnut | SE Europe to Himalayas & China |

cultural varieties of English and Japanese walnuts have been developed (Brinkman 1974). Black walnut has demonstrated tremendous geographic variation in growth, wood, and fruiting characteristics (Bey 1970; Bresnan and others 1994; Rink and Kung 1995; Rink and Phelps 1989; Rink and others 1994; Williams and others 1985), and selected material has performed well (Beineke 1989; Hammitt 1989). Around 400 cultivars of this species alone have been released (Rink 1988; Williams 1990). Seed collection zones have also been recommended for black walnut (Deneke and others 1980).

Flowering and fruiting. Walnuts are monoecious. The greenish male flowers are slender catkins that develop from axillary buds on the previous year's outer nodes. They range in length from 5 to 7 cm on California walnut to 10 to 20 cm on Arizona walnut (Krochmal and Krochmal 1982: Sargent 1965). The small female flowers, usually 6 to 12 mm long, occur in short terminal spikes on the current year's shoots. The flowers appear with or shortly after the leaves in the spring (table 2). The ovoid, globose, or pearshaped fruits ripen in the first year. The fruit is a nut enclosed in an indehiscent, thick husk that develops from a floral involucre (figure 1). The diameters range from 1 to 2


Figure I—*luglans*, walnut: nuts (enclosed in their husks) of J. cinerea, butternut (left) and J. nigra, black walnut (right).



cm for little walnut to 5 to 8 cm for butternut (Krochmal and Krochmal 1982; Sargent 1965). The nut (figure 2) is incompletely 2- or 4-celled and has a bony, furrowed shell (figure 3). Available data on seeding habits of 8 species are listed in table 3.

Collection of fruits. Walnut fruits can be collected from the ground after natural dispersal in fall or early winter (table 2), or they may be dislodged from the trees by shak-

Figure 2—Juglans, walnut: nuts (with their husks removed) of *J. cinerea*, butternut (**top left**); *J. hindsii*; Hinds walnut (top right); J. californica, California walnut (center left); J. nigra; black walnut (center right); J. microarpa, little walnut (bottom left).

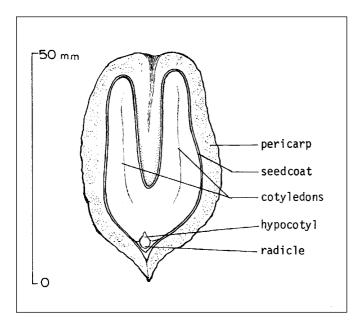


| Species | Flowering | Fruit ripening | Seed dispersal |
|------------------|-----------|----------------|-----------------|
| J. ailantifolia* | May-June | Aug-Oct | Oct |
| J. californica | Mar-Apr | Fall | Fall |
|]. cinerea | Apr-June | Sept-Oct | After leaf-fall |
| J. hindsii | Apr–May | Aug–Sept | Sept-Oct |
|]. major | Spring | Fall | Fall |
| J. microcarpa | Mar–Apr | Aug-Sept | Fall |
| J. nigra | Apr–June | Sept-Oct | After leaf-fall |
| J. regia | Mar-May | Sept-Nov | Fall |

Sources: Brinkman (1974), Rink (1990), Vines (1960), Williams (1990), Wyman (1947).

^{*} Dates are for Japan and Massachusetts.

Figure 3—Juglans cinera, butternut: longitudinal section through a seed.



ing branches or the whole tree with mechanical shakers. Collections should start promptly after the nuts are mature to prevent losses to rodents. Maturity is generally indicated by a darkening color of the fruit husk (table 3). Healthy butternut trees will yield up to .3 hl (.9 bu) each of clean nuts, and black walnut may produce 1 hl (2.9 bu) or more of fruit. Even though black walnut nut production is under strong genetic control (Jones 1993), environmental factors are very important. Nut production on pole-sized black walnuts was doubled in one trial by application of nitrogen and phosphorus at 4.5 and 2.3 kg (9.9 and 5.1 lb), respectively, per tree (Ponder 1976). Yield was 400 to 450 nuts/tree. Three hectoliters (8.4 bu) of black walnut and Hinds walnut fruits should yield about 1 hl (2.8 bu) of sound seeds (Brinkman 1974). Yield, size, and number of fruits per weight vary considerably among species (table 4).

Extraction and storage of seeds. Nuts are easy to extract when the husks are in an early stage of softening—that is, firm on the outside but slightly soft next to the nut. Black walnut nuts collected in the eastern United States are

| | Height at | Year first | Minimum seed-bearing | Years between large | Fruit ripeness | criteria |
|----------------|--------------|-----------------|----------------------|------------------------|-----------------------|---------------------|
| Species | maturity (m) | cultivated | age (yrs) | seedcrops | Preripe color | Ripe color |
| | 20 | 1860 | 10 | I-3 | _ | _ |
| J. californica | 12 | 1889 | 5-8 | _ | Light green | Dark brown |
| J. cinerea | 30 | 1633 | 20 | 2–3 | Greenish bronze | Greenish brown |
| J. hindsii | 24 | 1878 | 9 | _ | Light yellow-green | Dark brown to black |
| J. major | 15 | 1894 | _ | _ | | _ |
| J. microcarpa | 6 | 1868 | 20 | _ | _ | _ |
| J. nigra | 46 | 1686 | 12 | 2–3 | Light green | Yellowish green |
| l. regia | 27 | Long cultivated | 8 | _ | Light yellowish green | Black |

| | | Fruit wt/ | | | | | Cleaned seeds/weight | | | | |
|----------------|---------------|-----------|-------|------|--------|---------|----------------------|-----|-------|---------|--|
| Species | Place | fruit | vol | frui | it vol | Ra | inge | Ave | erage | | |
| | collected | kg/hl | lb/bu | kg/h | lb/bu | /kg | /lb | /kg | /lb | Samples | |
| . ailantifolia | apan | _ | _ | _ | _ | 130–175 | 60–80 | 155 | 70 | 2 | |
| J. californica | California | _ | _ | _ | _ | 65–165 | 30–75 | 110 | 50 | 2 | |
| J. cinerea | _ | _ | _ | _ | _ | 33–88 | 15 -4 0 | 66 | 30 | 13 | |
| J. hindsii | Shasta Co., | | | | | | | | | | |
| | California | 47 | 36 | 16 | 12.5 | 64-175 | 29–80 | 100 | 45 | 3 | |
| J. major | Coconino Co., | | | | | | | | | | |
| , | Arizona | | | _ | | 170-225 | 77-102 | 200 | 90 | 10 | |
| J. microcarpa | _ | _ | _ | _ | _ | 170-235 | 78–107 | 203 | 92 | 2 | |
| J. nigra | _ | 62 | 48 | _ | _ | 25-220 | 11-100 | 88 | 40 | 20+ | |
| J. regia | California | _ | _ | _ | _ | 66-110 | 30–50 | 88 | 40 | 10+ | |

often spread on the ground in the shade to allow husks to dry and deteriorate. If husks are allowed to dry too much, however, they become very hard and removal is difficult. In the slightly soft stage, husks can be removed by hand or by running the fruits through a macerator or a corn sheller. For commercial quantities of nuts, mechanical hullers are available. After complete husk removal, unfilled nuts can be separated from filled nuts by water floatation. Seeds enclosed in their husks will germinate, but most nurseries find it easier to control seedling density in the beds with cleaned seeds. Husking is necessary if seeds are to be treated with a fungicide.

Walnut nuts are basically orthodox in storage behavior (that is, capable of surviving desiccation), but their high lipid contents put them in the sub-orthodox category

(Bonner 1990). Nuts of most species can be stored with or without their husks and are commonly stored without. If their moisture contents are reduced to around 10 to 15%, nuts can be stored at below-freezing temperatures. Longterm storage of walnuts is not common, however, and nuts are commonly stored at higher temperatures and moisture contents. Nuts of Japanese and little walnuts and butternut were successfully stored for several years at relative humidities of 80 to 90% and temperatures of 1 to 4 °C (Brinkman 1974). Cleaned black walnuts with a moisture content of 20 to 40% were stored successfully at 3 °C for a year in plastic bags (Williams 1971b), and nuts with 50% moisture in a screen container were buried in an outdoor pit for 4 years without significant loss in germination capacity (Williams 1971a).

| Table 5—Juglans, walnut: stratification period, germination test conditions and results | | | | | | | | | | | | | |
|---|-----------------------------|------------------------|------------|------------------|-------|------------------------------|-----------|---------------|------------|------|--|--|--|
| | Cold strati- fication | Germ Daily light | ination · | test cond | - | Germina | tion rate | Gern | nination % | | | | |
| Species | period* (days) | period (hr) | Tem Day | p (°C) Night | Days | Amt Avg (%) Days (%) Samp | Samples | Purity (%) | | | | | |
| J. ailantifolia‡ | 0 | _ | _ | _ | 42 | _ | _ | 75 | 3 | _ | | | |
| J. californica | 156 | _ | _ | _ | 30 | _ | _ | 58 | 3+ | _ | | | |
| J. cinerea | 90-120 | 8+ | 30 | 20 | 50-80 | 54 | 58 | 65 | 7 | 96 | | | |
| J. hindsii | 156 | _ | 30 | 20 | 30+ | _ | _ | 41 | 4 | _ | | | |
| J. major | 120-190 | 8+ | 30 | 20 | 49 | 10 | 28 | 64 | 5 | | | | |
| J. microcarpa | 190 | _ | 30 | 20 | 30-60 | 68 | 14 | 46 | 7 | 94 | | | |
| J. nigra | 90-120 | 8+ | 30 | 20 | 15-40 | 60 | 24 | 50 | 14+ | 87 | | | |
| J. regia | 30–156 | _ | 30 | 20 | 40 | _ | _ | 82 | 4 | High | | | |

Source: Brinkman (1974).

[‡] Seeds were soaked in water for 10 days before sowing.

| | | | | | | Sow | | | Mulch | |
|--------------|-----------------|--------|--------|---------|------------|--------|--------------|-------------|-------|----|
| Stratifi | cation* | | Sowing | _Seedli | ings/area_ | depthD | | Depth | | |
| Species | Medium | Days | season | /m² | /ft² | cm | in | Туре | cm | in |
| | Peat | 150 | Spring | _ | _ | 5 | 2 | _ | _ | I |
| J. cinerea | Sand | 90-120 | Spring | _ | _ | 2.5-5 | I-2 | Sawdust | 2.5 | I |
| | _ | _ | Fall | _ | _ | 2.5-5 | I-2 | None | _ | _ |
| J. hindsii† | _ | _ | Fall | 65–68 | 700–732 | 2.5 | ı | Vermiculite | 2.5 | I |
| J. major | Sand or peat | 90–150 | Spring | _ | _ | 5 | 2 | _ | _ | _ |
| J. microcarp | a — | _ | Fall | 35–65 | 377–700 | 2.5-5 | I – 2 | Sawdust | 2.5 | I |
| J. nigra | Sand | 90-100 | Spring | 35–65 | 377–700 | 2.5-5 | I-2 | _ | _ | _ |
| J. regia | Sand | 30+ | Spring | _ | _ | 5 | 2 | _ | _ | _ |

Sources: Brinkman (1974), Schultz and Thompson (1990), Williams and Hanks (1976).

^{*} Stratification temperatures ranged from 1 to 5 °C.

[†] Test media were soil or sand.

Outdoors during the winter or in a cold room at 1 to 5°C.

Seeds were soaked in water at 88 °C for 11/2 to 2 minutes before sowing.

Pregermination treatment. Seeds of most walnut species exhibit an embryo dormancy that can be broken by stratification at temperatures of 1 to 5 °C (table 5). For Japanese walnut, however, water soaking is adequate (Brinkman 1974). In practice, walnut seeds are either sown in the fall soon after collection or stratified over winter for spring-sowing. Large amounts are sometimes stratified in moist sand covered with at least 15 cm (6 in) of soil, sand, or mulch (Rink 1988). This process can be carried out in a hole in the ground or above ground with wooden sideboards to hold sand, nuts, soil, and mulch in place. Screening is nearly always necessary to exclude rodents, and a fungicide may be applied to prevent disease during stratification. Small lots of seeds may be stratified in plastic bags, moist peat, or sand at the same temperatures for 90 to 120 days. For Illinois sources, at least 100 days of cold stratification are required to overcome dormancy (Van Sambeek and others 1990).

Germination tests. There are no official seed testing prescriptions for walnuts. Germination of stratified nuts can be tested in flats of sand, peat, or soil (table 5). An alternating temperature regime of 20 °C for 16 hours and 30 °C for 8 hours is best; light is not necessary during testing. Nuts can also be tested in laboratory germinators on thick paper wadding, but their size often makes this impractical. Properly stratified seeds usually germinate within 4 weeks, but much variation among seedlots can be expected. Examples of test results are included in table 5. Indirect estimates of viability can also be made with radiographs, although exact predictions of viability are unlikely. If radiopaque agents are employed, cracked seedcoats and damaged tissues can be detected (Vozzo 1978). Moisture determinations can be made on walnuts by breaking open the nuts and drying the pieces for 17 hours at 103 °C (Bonner 1982). If the nuts are not broken, moisture may be trapped inside during drying, and the resulting percentage calculation will underestimate the moisture content.

Nursery practice. Research has demonstrated that a good black walnut seedling should have a top length of 38 to 50 cm (15 to 20 in), a stem diameter of 8 mm (1 / $_{3}$ in), and 8 to 10 permanent first-order lateral roots (Schultz and Thompson 1990). Unstratified nuts may be sown in the fall soon after collection, usually with the husks removed. It has been reported that husk removal will prevent predation by rodents (Nielson 1973), but subsequent tests have not supported this claim (Phares and others 1974). A hot-water soak of 1.5 to 2 minutes preceding fall-sowing of Hinds walnut has been helpful (Stuke 1960). To minimize alternate freezing and thawing overwinter, seedbeds should be mulched with sawdust, hay, or straw. The heavier mulches must be

removed when germination begins in the spring. Stratified nuts must be used for spring-sowing; in the northeastern United States, spring-sown stratified black walnuts had more than double the germination of fall-sown unstratified seeds (DeHayes and Waite 1982). Although only 100 days of stratification may be required to overcome dormancy, additional time (up to 184 days) can increase the rate of emergence (Van Sambeek and others 1990). Some nurseries broadcast the nuts on tilled beds and press them into the soil with rollers, but a more common practice is to sow the nuts by hand in drill marks at a bed density of about 160 nuts/m² (15/ft²). To produce the large seedlings that are necessary for successful outplanting of black walnut, bed densities of 35 to 65 seedlings/m² (3 to 6/ft²) and root pruning in July (for the midwestern United States) to a depth of 15 cm (6 in) are recommended (Schultz and Thompson 1990). Nuts should be covered with 2.5 to 5 cm (1 to 2 in) of nursery soil (table 6); screening to exclude rodents is prudent, especially for fall-sown nuts.

Nuts of Hinds walnuts often are sown directly into growing beds, and the seedlings are then thinned to leave 20 cm (8 in) between plants in the row. A special technique is used in some nurseries: (a) unhulled nuts are air-dried to reduce moisture to about 50% and kept outdoors until January; (b) the partially dried nuts then are put into "sprout beds" containing as many as 3 layers of nuts with 2.5 cm (1 in) of sand below and 2.5 cm (1 in) of vermiculite above each layer; (c) about March 15, the beds are opened up and the sprouted nuts are hand-transferred to growing beds in rows spaced 1.5 m (5 ft) apart with the nuts 20 cm (8 in) apart in the row (Brinkman 1974). Black walnut can also be grown in containers (Van Sambeek 1988a).

Black walnut is susceptible to 2 serious root rot diseases in the nursery caused by *Phytophthora citricola* Sawada and *Cylindrocladium* spp. (Williams 1990). At one time, these diseases were controlled by chemical fumigation of seedbeds, but environmental concerns have eliminated these treatments. An alternative, but less effective, method is to treat the nuts with fungicides before sowing (Brinkman 1990). Because regulations for chemical applications change frequently, persons growing walnut seedlings should check with local state and federal extension agents for the latest information.

Vegetative propagation by cuttings is possible, but difficult (Farmer 1973). Most cultivars are budded or benchgrafted on seedling understock (Dirr and Heuser 1987; Van Sambeek 1988b). There has also been considerable research activity in embryo and tissue culture of walnuts (Long and others 1995; Van Sambeek and others 1990).

References

- Beineke WF. 1989. Twenty years of black walnut genetic improvement at Purdue University. Northern Journal of Applied Forestry 6(2): 68–71.
- Bey CF. 1970. Geographic variation for seed and seedling characters in black walnut. Res. Note NC-101. St. Paul: USDA Forest Service, North Central Forest Experiment Station. 4 p.
- Bonner FT. 1982. Measurement of seed moisture in Carya ovata and Juglans nigra. In: Wang BSP, Pitel JA, compl. Proceedings, International Symposium on Forest Tree Seed Storage. 1980 September 23–27; Chalk River, ON. Ottawa: Canadian Forestry Service: 33-39.
- Bonner FT. 1990. Storage of seeds: potential and limitations for germplasm conservation. Forest Ecology and Management 35: 35-43.
- Bresnan DF, Rink G, Diebel KE, Geyer WA. 1994. Black walnut provenance performance in seven 22-year-old plantations. Silvae Genetica 43: 246-252
- Brinkman KA. 1974. Juglans L., walnut. In: Seeds of woody plants in the United States. Agric. Handbk. 450. Washington, DC: USDA Forest Service: 454-459.
- DeHayes DH, Waite CE. 1982. The influence of spring sowing on black walnut germination in northern Vermont. Tree Planters' Notes 33(4): 16–18.
- Deneke FJ, Funk DT, Bey C. 1980. Preliminary seed collection zones for black walnut. NA-FB/M-4. Broomall, PA: USDA Forest Service, Northeastern Area, State and Private Forestry. 5 p.
- Dirr MA, Heuser CW Jr. 1987. The reference manual of woody plant propagation: from seed to tissue culture. Athens, GA: Varsity Press. 239 p.
- Engstrom HE, Stoeckeler JH. 1941. Nursery practice for trees and shrubs suitable for planting on the prairie-plains. Misc. Pub. 434. Washington, DC: USDA. 159 p.
- Farmer RE. 1973. Vegetative propagation: problems and prospects. In: Black walnut as a crop. Black Walnut Symposium; 1973 August 14–15; Carbondale, IL. Gen. Tech. Rep. NC-4. St. Paul, MN: USDA Forest Service, North Central Forest Experiment Station: 66-70.
- Hammitt WE. 1989. Growth differences among patented grafts, seed orchard seedlings, and nursery-run seedlings of black walnut. Tree Planters' Notes 40(3): 29-32.
- Jones J. 1993. Eastern black walnut nut production considerations: a personal perspective. In: Workshop Notes, Annual Meeting of the Walnut Council; 1993 August 1-4. Staunton: Virginia Polytechnic Institute and State University: 29–31.

 Krochmal A, Krochmal C. 1982. Uncultivated nuts of the United States.
- Agric. Info. Bull. 450. Washington, DC: USDA Forest Service. 89 p.
- Little EL, Jr. 1979. Checklist of United States trees (native and naturalized). Agric. Handbk. 541. Washington, DC: USDA Forest Service. 375 p.
- Long LM, Preece JE, Van Sambeek JW. 1995. Adventitious regeneration of Juglans nigra L. (eastern black walnut). Plant Cell Reports 14: 799–803.
- Nielson RR. 1973. Dehusking black walnuts controls rodent pilferage. Tree Planters' Notes 24(3): 33.
- Ostry ME, Mielke ME, Skilling DD. 1994. Butternut—strategies for managing a threatened tree. Gen. Tech. Rep. NC-165. St. Paul, MN: USDA Forest Service, North Central Forest Experiment Station. 7 p.
- Phares RE, Funk DT, Nixon CM. 1974. Removing black walnut hulls before direct seeding not always protection against pilferage. Tree Planters' Notes 25(4): 23-24.
- Ponder F, Jr. 1976. Fertilization increases nut, but not wood, production of pole-sized black walnut. Northern Nut Growers Association Annual Report 67: 60-63.

- Rink G. 1988. Black walnut cultivars. In: Burde EL, ed. Walnut Notes, #1.06. St. Paul, MN: USDA Forest Service, North Central Forest Experiment Station. 4 p.
- Rink G. 1990. *Juglans cinerea* L., butternut. In: Burns RM, Honkala BH, tech. coord. Silvics of North America. Volume 2, Hardwoods. Agric. Handbk. 654. Washington, DC: USDA Forest Service: 386-390.
- Rink G, Kung FH. 1995. Age trends in genetic control of Juglans nigra L. height growth. In: Gottschalk KW, Fosbroke SLC, eds. 1995 March 5-8; Morgantown, WV. Gen. Tech. Rep. NE-197. Radnor, PA: USDA forest Service, Northeastern Forest Experiment Station: 247–255.
- Rink G, Phelps JE. 1989. Variation in heartwood and sapwood properties among 10-year-old black walnut trees. Wood and Fiber Science 21: 177–182.
- Rink GH, Zhang G, Jinghua Z, Kung FH, Carroll ER. 1994. Mating parameters in Juglans nigra L. seed orchard similar to natural population estimates. Silvae Genetica 43: 261–263.
- Sargent CS. 1965. Manual of the trees of North America (exclusive of Mexico). 2nd ed., corrected and reprinted. New York: Dover. 934 p.
- Schultz RC, Thompson JR. 1990. Nursery practices that improve hardwood seedling root morphology. Tree Planters' Notes 41(3): 21-32.
- Stuke W. 1960. Seed and seed handling techniques in production of walnut seedlings. International Plant Propagators Society Proceedings 10: 274-277
- Van Dersal WR. 1938. Native woody plants of the United States: their erosion-control and wildlife values. Misc. Pub. 303. Washington, DC: USDA. 362 p.
- Van Sambeek J.W. 1988a. Grafting. In: Burde EL, ed. Walnut Notes, #1.05. St. Paul: USDA Forest Service, North Central Forest Experiment Station. 4 p
- Van Sambeek J.W. 1988b. Growing containerized seedlings. In: Burde EL, ed. Walnut Notes, #1.03. St. Paul: USDA Forest Service, North Central Forest Experiment Station. 4 p.
- Van Sambeek j.W. 1988c. Nut production In: Burde EL, ed. Walnut Notes, #4.01. St. Paul: USDA Forest Service, North Central Forest Experiment Station, 2 p
- Van Sambeek JW, Preece JE, Lindsay TL, Gaffney GR. 1990. In vitro studies on black walnut embryo dormancy. Northern Nut Growers Association Annual Report 80: 55-59.
- Vines RA. 1960. Trees, shrubs, and woody vines of the Southwest. Austin: University of Texas Press. I 104 p.
- Vozzo JA. 1978. Radiopaque agents for seed research. In: Bonner FT, ed. Proceedings, Flowering and Seed Development in Trees: A Symposium. 1978 May 15–18; Starkville, MS. Mississippi State: Mississippi State University: 272–280.
- Williams RD. 1971a. Stratified walnut seed still viable after four years in storage. Tree Planters' Notes 22(4): 1-2.
- Williams RD. 1971b. Storing black walnut seed. Northern Nut Growers Association Annual Report 62: 87-89.
- Williams RD. 1990. Juglans nigra L., black walnut. In: Burns RM, Honkala BH, tech. coords. Silvics of North America. Volume 2, Hardwoods. Agric. Handbk. 654. Washington, DC: USDA Forest Service: 391-399.
- Williams RD, Hanks SH. 1976. Hardwood nurseryman's guide. Agric. Handbk. 473. Washington, DC: USDA Forest Service. 76 p.
- Williams RD, Rink G, Funk DT. 1985. Planting site and genotype affect black walnut seedling development more than nursery environment. Canadian Journal of Forestry Research 15: 14-17.
- Wyman D. 1947. Seed collecting dates of woody plants. Arnoldia 7(9): 53-56.

Cupressaceae—Cypress family

Juniperus L. juniper

Franklin T. Bonner

Dr. Bonner is a scientist emeritus at the USDA Forest Service's Southern Research Station, Mississippi State, Mississippi

Growth habit, occurrence, and use. There are about 50 species of junipers widely distributed throughout the temperate and subtropical regions of the Northern Hemisphere and south of the Equator in Africa. Most are evergreen shrubs and small trees. Thirteen species are native to the United States (Little 1979), and 11 of these are included in this book (table 1). Eastern redcedar is the most widespread juniper in the eastern United States, and Rocky Mountain juniper and Utah juniper are very common in the West. Common juniper is one of the most widespread tree species in the Northern Hemisphere, ranging from Asia to Europe and North America.

The close-grained, aromatic, and durable wood of the larger junipers was once used for furniture, interior paneling, novelties, posts, poles, fuel, and charcoal (Dealy 1990; Hemmerly 1970; Lawson 1990; Noble 1990; Wilhite 1990). The most important current uses are for firewood, furniture, paneling, and novelty products. Juniper "berries" are used for flavoring in cooking and in gin (the word "gin" is derived from the Dutch word for juniper, jenever). Junipers are also valuable for watershed and windbreak plantings, wildlife habitat and food, and ornamental use (Dealy 1990; Johnsen and Alexander 1974; Lawson 1990; Noble 1990; Wilhite 1990). Their utility as ornamental plants has led to the selection and propagation of many horticultural varieties (Dirr and Heuser 1987; Vines 1960). Some junipers are sources for natural oil products. Cedar-wood oil is extracted from the heartwood and foliage of Ashe juniper and eastern redcedar to produce fragrance in soaps, sprays, disinfectants, and cleaning agents. Rocky Mountain juniper oils have the potential for these uses also (Adams 1987). Because of the encroachment of junipers onto range and pasture lands, particularly in the West, considerable effort has been directed toward their control (Burkhardt and Tisdale 1976; Jameson 1966; Johnsen 1962; McPherson and Wright 1990).

Genetic variation and hybridization. Junipers exhibit considerable natural variation in their growth habit and appearance, and studies have established marked differences in color, crown form, growth rate, and disease resistance in eastern redcedar (Henderson and others 1979; Minckler and Ryker 1959; Seidel and Watt 1969; Tauer and others 1987; Van Deusen 1979), Rocky Mountain juniper (Tauer and others 1987), and western juniper (Matthews 1945). Where ranges of the junipers overlap, natural hybridization abounds. This condition probably explains the large number of reported varieties of North American junipers (Dealey 1990; Fassett 1945; Hall 1952; Hall and others 1961; Lawson 1990; Noble 1990; Ross and Duncan 1949; Vines 1960; Wilhite 1990).

Flowering and fruiting. The small, inconspicuous flowers are borne in the spring (table 2) on the ends of short branchlets or along the branchlets. The flowers are dioecious or occasionally monoecious in oneseed juniper and some sources of western juniper (Dealy 1990; Johnsen and Alexander 1974). Pollen cones are yellow, terminal, and about 3 to 4 mm long; ovulate cones are composed of pointed scales, 3 to 8 in number, that fuse to form a fleshy cone 6 to 8 mm long (figure 1) (Brown and Kirkman 1990). The fleshy cones are commonly called berries. Cones are usually greenish in color when immature and change to a bluish black or reddish brown as they mature in the autumn (table 2). Most are covered with a conspicuous glaucous bloom. Cones of alligator, Utah, and common junipers require 2 years to reach full maturity, but those of common juniper may require 3 years in some parts of its range (Johnsen and Alexander 1974; Vines 1960). Cones of the other junipers mature in the fall of the first year (table 2). The outer skins of the cones may be thin and resinous, as in Virginia redcedar and Rocky Mountain and oneseed junipers, or dry and leathery or mealy, as in alligator and Utah junipers (Johnsen and Alexander 1974).

Juiperus • 607

| Scientific name & synonym(s) | Common name(s) | Occurrence |
|---|---|--|
| J. ashei Buchh. J. sabinoides (H.B.K.) Nees J. mexicana Spreng. J. monticola Martinez | Ashe juniper, mountain cedar, rock cedar, Mexican juniper | S Missouri, N Arkansas, NE & S Oklahoma, central & trans-Pecos Texas, & Mexico |
| J. californica Carr. | California juniper, desert white-cedar | SW Oregon, N California to Baja California & Mexico |
| J. communis L. J. sibirica Burgsd. | common juniper, dwarf juniper, prostrate juniper | Greenland, Newfoundland, & Labrador to NW Alaska S in US from Washington, Montana, North Dakota, & Minnesota to California, Arizona, New Mexico, Georgia, & South Carolina; also in Europe & Asia |
| J. deppeana Steud. J. mexicana Schlecht. & Cham. J. pachyphlaea Torr. J. deppeana var. pachyphlaea (Torr.) Martinez | alligator juniper, checkered-bark juniper, western juniper (lumber) | Trans-Pecos Texas to W New Mexico & central Arizona; S to N & central Mexico |
| J. monosperma (Engelm.) Sarg. J. occidentalis var. monosperma Engelm. (Engelm.) Cory J. mexicana var. monosperma | oneseed juniper, cherrystone juniper, redberry juniper, west Texas juniper, sabina | Colorado, Utah, & Nevada S to SE Arizona, S New Mexico, central Texas, & Mexico |
| J. occidentalis Hook | western juniper, Sierra juniper | W Montana, Idaho, & Washington to Oregon, S California & W Nevada |
| J. osteosperma (Torr.) Little J. californica var. utahensis Engelm. J. utahensis (Engelm.) Lemmon | Utah juniper, bigberry juniper, western juniper (lumber), sabina | S Idaho & Nevada & SW Wyoming S to E & SE California, central Arizona, & W New Mexico |
| J. pinchotii Sudworth J. monosperma var. pinchotii (Sudworth) Van Melle J. texensis Van Melle | Pinchot juniper, redberry juniper | Central to NW & trans-Pecos Texas, SW Oklahoma & SE New Mexico |
| J. scopulorum Sarg. J. scopulorum var. columnaris Fassett | Rocky Mountain juniper, Rocky Mountain redcedar, redcedar, river juniper | NW to SE Alberta, E & S British Columbia, S to W North Dakota & Montana, Washington, E Oregon, Nevada, Colorado, South Dakota, Nebraska, to S Arizona, New Mexico, & trans-Pecos & NW Texas |
| J. virginiana L. J. viriginiana var. crebra Fern. & Grisc. | eastern redcedar, red juniper, savin | SW Maine, W to N New York, S Quebec, Ontario, Michigan, Wisconsin, Minnesota to SW North Dakota to W Kansas, Oklahoma, to central Texas & E to Georgia |
| J. virginiana var. silicicola (Small) J. Silboa J. silicicola (Small) Bailey | southern redcedar, eastern redcedar | SE North & South Carolina & S & central Florida, W to S Mississippi & SE Texas |

There may be 1 to 4 brownish seeds per juniper cone (table 3). The seeds are rounded or angled, often with longitudinal pits (figure 2) and have thick, bony seedcoats (figure 3). Embedded within the fleshy, white- or cream-colored endosperm is a straight embryo with 2 to 6 cotyledons. Junipers begin bearing seeds when they are about 10 to 20 years old. Heavy seedcrops are irregular, but some seeds are produced almost every year. Large numbers of empty seeds are common in juniper crops, a likely result of poor pollination. Seeds disperse during the autumn, but some ripe cones of most species will persist on the trees through the winter. Seeds are naturally dispersed, usually by birds that eat the cones (Chavez-Ramirez and Slack 1994; Holthuijzen and others 1987; Livingston 1972).

Not much is known about the insects that infest seeds of junipers, or how much damage they do to seedcrops. Larvae of *Eurytoma juniperina* Marcovitch, a sawfly, have been found in seeds of Utah and western junipers and eastern redcedar. Larvae of *Periploca atrata* Hodges and another unnamed Cochylidae moth are known to feed on seeds of alligator and California junipers (Hedlin and others 1980).

Collection of cones. Juniper cones are usually collected in the fall by stripping them from the branches by hand directly into containers. Cones can also be collected by shaking or flailing the limbs to dislodge the cones onto netting or dropcloths on the ground. The larger fruits of alli-

Figure I—Juniperus, juniper: strobili ("berries") of J. ashei, Ashe juniper (top left); J. californica, California juniper (top center); J. deppeana, alligator juniper (top right); J. occidentalis, western juniper (middle left); J. pinchotii, Pinchot juniper (middle center); J. scopulorum, Rocky Mountain juniper (middle right); and J. virginiana var. silicicola, southern juniper (bottom left); J. virginiana, eastern redcedar (bottom right).





Figure 2—Juniperus, juniper: seeds of J. ashei, Ashe juniper (top left); J. californica, California juniper (top center); J. communis, common juniper (top right); J. deppeana, alligator juniper (second row left); J. monosperma, oneseed juniper (second row middle); J. occidentalis, western juniper (second row right); J. osteosperma, Utah juniper (third row left); J. pinchotii, Pinchot juniper (third row middle); J. scopulorum, Rocky Mountain juniper (third row right); and J. virginiana var. silicicola, southern juniper (bottom left); J. virginiana, eastern redcedar (bottom right).



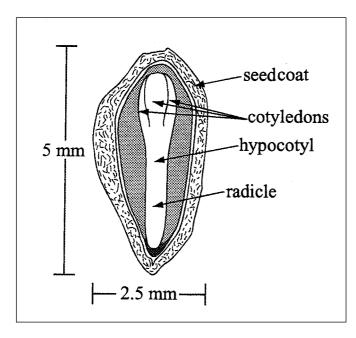
gator and Utah junipers may be picked up from the ground after dispersal (Johnsen and Alexander 1974). Care should be taken to avoid collecting from plants with large numbers of green immature cones because they are difficult to separate from the mature ones. It is always wise to perform cutting tests on samples from each tree or group of trees to determine the percentage of filled seeds. The number of

filled seeds can vary widely from tree to tree, as noted above, and collections can be adjusted to allow for this condition. Although collection can be delayed over much of the winter for some species, it is desirable to collect the fruits as soon as possible after ripening to reduce losses to wildlife. Freshly collected cones should be spread to avoid heating but should not be dried enough to make the fleshy covering tough and difficult to remove.

| Species | Location | Flowering | Fruit ripening | Seed dispersal | | |
|----------------------------------|----------------|------------------|------------------|---------------------------------|--|--|
| J. ashei | _ | Jan-Apr | Sept-Nov | Fall-winter | | |
| J. communis | _ | Apr-May | Aug-Oct | Persists for 2 yrs (2nd-3rd yr) | | |
| J. deppeana | _ | Feb-Mar | Aug-Oct | Persists for 2 seasons (2nd yr) | | |
| J. monosperma | Arizona | Mar–Apr | Aug-Sept | Oct-Nov (persists I-2 yrs) | | |
| J. occidentalis | Oregon | Mid-Apr-mid-May | Mid-Sept | Persists for 2 yrs | | |
| J. osteosperma | Arizona | Mar-Apr | Sept (2nd year) | Persists for 2 yrs | | |
| J. pinchotii | Texas | Spring | Oct-Nov | Year-round | | |
| l. scopulorum | _ | Mid-Apr-mid-June | Mid-Sept-mid-Dec | October (persists 2-3 yrs) | | |
| J. virginiana | Nebraska | Mid-Mar-mid-May | Sept-Nov | Feb–Mar (İst yr) | | |
| J. virginiana var. silicicola | South Carolina | Jan-Feb | Oct–Nov | _ | | |

| | Height at maturity | Year first | Seeds/ | Years between large | Fruit ripeness criteria | | | |
|----------------------------------|--------------------|---------------|--------------|------------------------|-------------------------|---|--|--|
| Species | (m) | cultivated | cone | seedcrops | Preripe color | Ripe color | | |
| J. ashei | 3–6 | 1925 | I-2 | _ | Green | Deep blue | | |
| J. californica | I – 5 | _ | I–2 | _ | Bluish w/dense bloom | Reddish brown | | |
| J. communis | 1–15 | 1560 | I-3 | Irregular | Red | Bluish to black, glaucous | | |
| Ј. deppeana | 3–20 | 1873 | 2–4 | _ | Green | Bluish to reddish brown, glaucous | | |
| J. monosperma | 3–8 | 1900 | I–2 | 2–5 | Green with waxy bloom | Copper to dark blue with white waxy bloom | | |
| . occidentalis | 5–9 | 1840 | 2–3 | _ | Green-blue | Bluish black, glaucous | | |
| . osteosperma | 5–12 | 1900 | I-2 | 2 | Green glaucous | Reddish brown, | | |
| J. pinchotii | I–5 | _ | ı | _ | Green with light bloom | Copper to red to reddish brown | | |
| l. scopulorum | 6–15 | 1936 | I-2 | 2–5 | Green with | Blue w/white waxy bloom | | |
| l. virginiana | 9–30 | 1664 | I – 2 | 2–3 | Green | Blue | | |
| J. virginiana var. silicicola | 7 | <u> </u> | I–2 | _ | Green | Dark blue | | |

Figure 3—Juniperus scopulorum, Rocky Mountain juniper: longitudinal section through a seed.



Extraction and storage of seeds. Twigs, leaves, and other debris should be removed by winnowing, screening, or aspiration. Seeds can be easily extracted from the pulpy cones by maceration with water. Small seedlots can be cleaned with laboratory or kitchen blenders, and large lots can be cleaned in larger macerators. Full seeds should sink, and pulp and empty seeds can be floated off the top of the water (Johnsen 1959; Johnsen and Alexander 1974). For extraction of Rocky Mountain juniper and eastern redcedar seeds, a cone volume to water volume ratio of 1:2.5 is rec-

ommended. The pulp residue can then be removed from the filled seeds by adding a little liquid detergent to warm water and agitating for about 5 minutes (Van Haverbeke and Barnhart 1978). Dried fruits should be soaked in water for several hours before macerating. After the seeds have been separated from the pulp and cleaned, they can be prepared for stratification or dried for storage. Intact cones can be stored also, but this is not usually done. Seed yields and weights are listed in table 4.

Juniper seeds are orthodox in storage behavior. They should be air-dried to a moisture content of about 10% and stored at temperatures of 5 to 18 °C (Johnsen and Alexander 1974; Jones 1962; Stoeckler and Slabaugh 1965). There have been no long-term studies to compare different storage temperatures and moisture contents for juniper, but results are available from several sources. Seeds of Ashe juniper stored in a bag at about 5 °C and high humidity retained about half their original viability after 4 years, and seeds of Rocky Mountain juniper stored in sealed containers at 12 to 16 °C (both in dried cones and as cleaned seeds) showed about 30% germination after 3 ½ years (Johnsen and Alexander 1974). The seeds of alligator, oneseed, and Utah junipers stored dry in sealed bags or jars at room temperature for 45, 21, and 9 years, respectively, yielded germination of 17, 51, and 16% (Johnsen 1959).

Pregermination treatments and germination tests. Juniper seeds germinate very slowly due to conditions of deep dormancy. Their dormancy appears to result from internal embryo dormancy, seed coat dormancy, germination inhibitors in the pulp of the cones, or a combination of all

| Species | | Cleaned seeds/weight | | | | | |
|-----------------|----------------------|----------------------|---------------|--------|--------|---------|--|
| | Place collected | Ra | nge | Ave | | | |
| | | /kg | /lb | /kg | /lb | Samples | |
| J. ashei | _ | _ | _ | 22,270 | 10,100 | I | |
| J. communis | _ | 56,120-120,170 | 25,450-54,500 | 80,480 | 36,500 | 8 | |
| Ј. дерреапа | Arizona | 19,840-34,400 | 9,000-15,600 | 28,270 | 12,820 | 5 | |
| J. monosperma | Arizona & New Mexico | 33,650-44,100 | 15,260-20,000 | 40,350 | 18,300 | 10 | |
| J. occidentalis | Oregon | 17,640-34,970 | 8,000-15,860 | 27,120 | 12,300 | _ | |
| J. osteosperma | Arizona | 7,940-15,660 | 3,600-7,100 | 10,910 | 4,950 | 15 | |
| J. pinchotii | Sonora & Texas | 21,280-30,650 | 9,650-13,900 | 24,230 | 10,990 | 2 | |
| J. scopulorum | Arizona | 39,360-92,830 | 17,850-42,100 | 59,760 | 27,100 | 36 | |
| l. virginiana | Great Plains | 81,580-121,270 | 37,000-55,000 | 96,140 | 43,600 | 34 | |

three (Johnsen and Alexander 1974). There is wide variation among species in degree of dormancy. The least dormant may be eastern and southern redcedars, whereas Rocky Mountain juniper is among the most dormant (Rietveld 1989). There is also considerable variation among sources and crop years; some seedlots from alligator and oneseed junipers germinated without any stratification (Johnsen 1959; Meagher 1943; Riffle and Springfield 1968).

The most common treatment for overcoming dormancy is long periods of moist stratification at 3 to 5 °C. Periods of 30 to 180 days have been used for seeds of Ashe, alligator, and oneseed junipers and eastern redcedar (Barton 1951; Benson 1976; Johnsen and Alexander 1974; Taylor 1941). Early reports suggested freezing juniper seeds during stratification, but this method has generally been unsuccessful (Johnsen and Alexander 1974). Seeds of common, Utah, and Rocky Mountain junipers, eastern redcedar, and possibly western juniper often respond positively to warm stratification at room temperature (around 25 °C) or alternating temperatures of 20 °C (night) and 30 °C (day) for 45 to 240 days, followed by cold stratification for similar periods (Johnsen and Alexander 1974; Rietveld 1989; Van Haverbeke and Comer 1985). Young and others (1988), however, reported no response by western and Utah junipers to the 2-temperature pretreatment. The best treatment for eastern redcedar was to first soak the seeds for 96 hours in a 10,000 ppm solution of citric acid, followed by warm stratification for 6 weeks and cold stratification for 10 weeks (Van Haverbeke and Comer 1985). The use of citric acid was suggested by Cotrufo (1963), and although the nature of the stimulation is unknown, some seedlots respond with faster germination rates. Faster germination has also been reported for seeds of Pinchot and Rocky Mountain junipers and eastern redcedar that were soaked in concentrated sulfuric acid for periods of 35 to 120 minutes (Djavanshir and Fechner 1976; Johnsen and Alexander 1974), although stimulation for the latter 2 species occurred only when the carbonized layer was removed from the surface of the seeds (Djavanshir and Fechner 1976). Washing seeds of oneseed juniper in running water for 48 hours, followed by 30 minutes in 30% hydrogen peroxide, stimulated germination to 79% from 47% for untreated controls (Riffle and Springfield 1968). Another promising method reported for western and Utah junipers is 12 weeks of soaking in aerated water at 5 °C; germination percentages of around 50% were recorded for both species. If gibberellin (GA₃ at 0.289 mmol/liter) was added to the aerated solution, germination increased to 84% for western juniper and to 64% for Utah juniper (Young and others 1988).

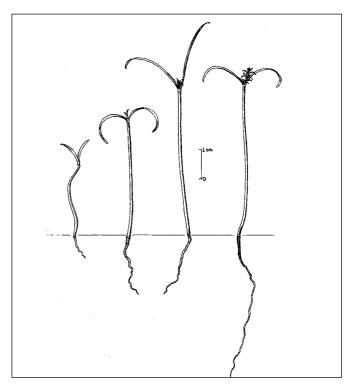
Prescriptions for official germination tests have been established for 3 species: common juniper, eastern redcedar, and Rocky mountain juniper (ISTA 1993). Tetrazolium staining is the recommended method for these species, but alternative stratification directions are also suggested. Common juniper should be stratified for 90 days at 3 to 5 °C, whereas eastern redcedar and Rocky Mountain juniper seeds should receive 60 days at 20 °C, followed by 45 and 40 days, respectively, at 3 to 5 °C. Recommended germination temperatures are 20 °C for common juniper and 15 °C for eastern redcedar and Rocky Mountain juniper. Germination of Pinchot juniper is reported to be best at 18 °C (Smith and others 1975), but no data exist for the other junipers. There is obviously much to learn about stimulation of germination for the junipers, and more research is called for. Germination capacities for various pretreatments and test conditions are given in table 5. Germination is epigeal (figure 4).

Nursury practices. Juniper seeds are usually sown in the late summer or fall, but may be sown in the spring or early summer. All seeds should usually be stratified, no matter when they are sown, but untreated seeds can be used in some circumstances. Untreated fresh seeds may be sown in the fall within a week after collection and extraction if they are not dried (Meines 1965). Stratified seeds sown in the spring should be in the ground early enough to ensure complete germination before the air temperatures go higher than 21 °C. If stratification is successful, germination should begin 6 to 10 days after sowing and be completed in 4 to 5 weeks (Johnsen and Alexander 1974; Stoeckler and Slabaugh 1965).

Juniper seeds are usually drilled in rows 15 to 20 cm (6 to 8 in) apart and covered with about 6 mm (1 /₄ in) of firmed soil or sand (Stoeckler and Slabaugh 1965). The seeds are occasionally broadcast by hand onto the seedbed and covered with sand. The beds should be mulched with straw, sawdust, burlap, or plastic film to prevent winter drying, alternate freezing and thawing, and premature germination in the spring. The mulch normally must be held in place to prevent blowing (Stoeckler and Slabaugh 1965). The seedbeds should be kept moist, and burlap or plastic film mulches should be removed as soon as germination begins. Light shade should then be provided by slat-wire snow fence or plastic screening materials; young seedlings of eastern redcedar and Ashe, oneseed, and Rocky Mountain junipers should be shaded throughout the first growing season.

Seedlings of alligator juniper (figure 4) should be shaded only during the germination period (Johnsen and Alexander 1974). Burlap may be used over snow-fence shade structures to conserve moisture and to protect against early spring freezing (Stoeckler and Slabaugh 1965). During the autumn,

Figure 4—Juniperus deppeana, alligator juniper: seedling development at 2, 17, 43, and 96 days after germination



| | Germination test conditions | | | | | | | | | | |
|----------------|------------------------------|--------|----------------|------------------|-----------|-------|------------------|-------|------------------------|-------|---------|
| | Stratification period (days) | | Daily light | | Temp (°C) | | Germination rate | | Germination percentage | | |
| Species | Warm* | Cold† | (hr) | Medium _ | Day | Night | Days | % | Days | % | Samples |
| J. ashei | 0 | 120 | _ | Sand | 86 | 68 | 60 | 30 | 10 | 33 | ı |
| • | 0 | 120 | _ | Sand | 50 | 50 | 60 | 27 | 29 | 36 | I |
| J. communis | 60–90 | 90+ | 8 | Paper, sand | 86 | 68 | 20-30 | _ | _ | 7–75 | 10+ |
| J. deppeana | 0 | 0 | _ | Paper, sand | 86 | 68 | 40 | _ | _ | 16-30 | 2 |
| | 0 | 30-60 | _ | Sand, peat | 86 | 68 | 30-40 | _ | _ | 45 | I |
| J. monosperma | 0 | 0 | _ | Sand, peat, soil | 86 | 68 | 30–70 | _ | _ | 20–75 | 34 |
| J. osteosperma | 120 | 120 | _ | Sand, soil | 86 | 68 | 70 | _ | _ | 8-49 | 8 |
| J. pinchotii‡ | 0 | 0 | 8 | Perlite | 60 | 60 | 36+ | _ | _ | 63 | 4 |
| | 30 | 60 | 8 | Perlite | 60 | 60 | _ | _ | _ | 53 | 4 |
| J. scopulorum | 120 | 120 | _ | Paper, sand | 86 | 68 | 20-30 | 5–3 I | 8–15 | 22 | 7 |
| J. virginiana | 0 | 30-120 | _ | Paper, sand | 50 | 77 | 20-30 | 6–74 | 9-24 | 76 | 16 |
| | 4 § | 90 | 0 | Perlite | 58 | 58 | 60 | 84 | 30 | 87 | 3 |
| | o | 45 | _ | Kimpak | 60 | 60 | 66 | 70 | 43 | 78 | 2 |

Sources: Cotrufo (1963), Johnsen (1959), Johnsen and Alexander (1974), Meagher (1943), Riffle and Springfield (1968).

^{* 30} to 20 °C alternated diurnally.

^{† 5 °}C.

[‡] Seeds soaked in sulfuric acid 45 minutes.

[§] Seeds soaked in 1% citric acid for 4 days.

the seedlings may change color due to freezing weather, reduced watering, or increased light intensity resulting from removal of the half-shades. Seedlings of eastern redcedar change from green to purple, most markedly with the 1+0 seedlings. The normal green color returns the next spring.

In the West, juniper seedlings are usually transplanted in the nursery after the first or second year. Early lifting in the spring gives the best survival. Roots must be kept moist during lifting, and the seedlings can be stored as long as a week before transplanting with little damage if kept cool and moist (Afanasiev and others 1959). Spacing in the transplant bed ranges from 15 by 2.5 cm (6 by 1 in) to 20 by 5 cm (8 by 2 in) for eastern redcedar and Rocky Mountain juniper (Johnsen and Alexander 1974; Stoeckler and Slabaugh 1965). Undercutting of third-year transplants of Rocky Mountain juniper seems to stimulate strong lateral root development (Stoeckler and Slabaugh 1965).

The most serious nursery disease that affects junipers is the cedar blight, which is caused by *Phomopsis juniperovora* Hahn (Otta and others 1980; Peterson 1973; Stoeckler and Slabaugh 1965). Good sanitation practices in the nursery and chemical control measures are needed to keep this disease in check. Once established in a nursery site, it is very difficult to eradicate (Stoeckler and Slabaugh 1965). Other diseases that cause problems for junipers are cercospora blight, caused by *Cercospora sequoiae* Ellis & Everh. var.

juniperi Ellis & Everh. (Peterson 1977; Peterson and Wysong 1968) and cedar apple rust, caused by *Gymnosporangium juniperi-virginianae* Schwein. (Stoeckler and Slabaugh 1965). Application regulations and chemical recommendations change frequently, so local extension experts should be consulted for the current chemical control measures for these diseases in the nursery.

Other nursery pests that affect junipers are nematodes, grubs, and red spiders—*Pentamerismus erythrens* Ewing. Foliage may be damaged by winter injury and drying out, even in second-year beds and transplant beds. The plants usually recover during the spring. Small juniper seedlings are also subject to frost heaving, which can be reduced by heavy mulching or overhead sprinklers (Stoeckler and Slabaugh 1965).

Many junipers can be propagated vegetatively with cuttings (Dirr and Heuser 1987). There is evidence of wide variation in rooting ability among populations of common juniper (Houle and Babeux 1994). Rooting success as high as 82% has been reported for Rocky Mountain juniper (Edson and others 1996). Treatment of the 12-cm-long (5-in-long) cuttings with 1.6 or 3.0% indole-butyric acid (IBA) accelerated rooting by several months and increased overall succes by up to 36%. Two years after transplanting to containers, 92% of the stecklings survived.

References

- Adams RP. 1987. Investigation of *Juniperus* species of the United States for new sources of cedarwood oil. Economic Botany 41: 48–54.
- Afanasiev M, Engstrom A, Johnson EW. 1959. Effects of planting dates and storage on survival of eastern redcedar in central and western Oklahoma. Sta. Bull. B-527. Stillwater: Oklahoma Agricultural Experiment Station. 19 p. [Forestry Abstracts 21(1): 445; 1960].
- Barton LV. 1951. Germination of seeds of Juniperus virginiana L. Contributions of the Boyce Thompson Institute 16(8): 387–393 [Forestry Abstracts 13(4): 2925; 1952].
- Benson DA. 1976. Stratification of Juniperus scopulorum. Tree Planters' Notes 27(2): 11, 23.
- Brown CL, Kirkman LK. 1990. Trees of Georgia and adjacent states. Portland, OR: Timber Press. 292 p.
- Burkhardt JW, Tisdale EW. 1976. Causes of juniper invasion in southwestern Idaho. Ecology 57: 472–484.
- Chavez-Ramirez F, Slack RD. 1994. Effects of avian foraging and post-foraging behavior on seed dispersal patterns of Ashe juniper. Oikos 71: 40–46.
- Cotrufo C. 1963. Stimulation by citric acid of germination of eastern redcedar (Juniperus virginiana L.). Nature 199: 92–93.
- Dealy JE. 1990. Juniperus occidentalis Hook., western juniper. In: Burns RM, Honkala BH, tech. coords. Silvics of North America. Volume 1, Conifers. Agric. Handbk. 654. Washington, DC: USDA Forest Service: 109–115.
- Dirr MA, Heuser CW Jr. 1987. The reference manual of woody plant propagation: from seed to tissue culture. Athens, GA: Varsity Press. 239 p.
- Djavanshir K, Fechner GH. 1976. Epicotyl and hypocotyl germination of eastern redcedar and Rocky Mountain juniper. Forest Science 22: 261–266.
- Edson JL, Wenny DL, Dumroese RK, Leege-Brusven A. 1996. Mass propagation of Rocky Mountain juniper from shoot cuttings. Tree Planters' Notes 47(3): 94–99.

- Fassett NC. 1945. Juniperus virginiana, J. horizontalis, and J. scopulorum: 5. Taxonomic treatment. Bulletin of the Torrey Botanical Club 72: 480–482.
- Hall MT. 1952. Variation and hybridization in *Juniperus*. Annals of the Missouri Botanical Garden 39: 1–64 [Forestry Abstracts 14(1): 96; 1953].
- Hall MT, McCormick JF, Fogg GG. 1961. Hybridization between *Juniperus ashei* Buchholtz and *J. pinchotii* Sudworth in southwestern Texas. Butler University Botanical Studies 14(1): 9–28 [Forestry Abstracts 24(3): 3264; 1963].
- Hedlin AF, Yates HO III, Tovar DC, Ebel BH, Koerber T, Merkel EP. 1980. Cone and seed insects of North American conifers. Study Group on Forest Insects and Diseases, North American Forestry Commission, FAO. Ottawa: Canadian Forestry Service. 122 p.
- Hemmerly TE. 1970. Economic uses of eastern redcedar. Economic Botany 24(1): 39–41.
- Henderson LT, Koppe TF, Schoenike RE. 1979. Ten-year evaluation of a seed source study of eastern redcedar in South Carolina. Tree Planters' Notes 30(3): 3–6.
- Holthuijzen AMA, Sharik TL, Fraser JD. 1987. Dispersal of eastern redcedar (Juniperus virginiana) into pastures: an overview. Canadian Journal of Botany 65: 1092–1095.
- Houle G, Babeux P. 1994. Variations in rooting ability of cuttings and in seed characteristics of five populations of *Juniperus communis* var. *depressa* from subarctic Quebec. Canadian Journal of Botany 72: 493–498.
- ISTA [International Seed Testing Association]. 1993. International rules for seed testing. Rules 1993. Seed Science & Technology 21 [Suppl.]: 1–259.
- Jameson DL. 1966. Juniper control by individual tree burning. Res. Note RM-71. Fort Collins, CO: USDA Forest Service, Rocky Mountain Forest and Range Experiment Station. 4 p.
- Johnsen TN Jr. 1959. Longevity of stored juniper seeds. Ecology 40: 487–488
- Johnsen TN Jr. 1962. One-seed juniper invasion of northern Arizona grassland. Ecological Monographs 32: 187–207.

- Johnsen TN Jr, Alexander RA. 1974. Juniperus L., juniper. In: Schopmeyer CS, tech. coord. Seeds of woody plants in the United States. Agric. Handbk. 450. Washington, DC: USDA Forest Service: 460–469.
- Jones L. 1962. Recommendations for successful storage of tree seed. Tree Planters' Notes 55: 9–20.
- Lawson, ER. 1990. *Juniperus virginiana* L., eastern redcedar. In: Burns RM, Honkala BH, tech. coords. Silvics of North America. Volume 1, Conifers. Agric. Handbk. 654. Washington, DC: USDA Forest Service: 131–140.
- Little EL Jr. 1971. Atlas of United States trees. Volume 1, Conifers and important hardwoods. Misc. Pub. 1146. Washington, DC: USDA Forest Service, 209.
- Little EL Jr. 1979. Checklist of United States trees (native and naturalized). Agric. Handbk. 541. Washington, DC: USDA Forest Service. 375 p.
- Livingston RB. 1972. Influence of birds, stones and soil on the establishment of pasture juniper, *Juniperus communis*, and red cedar, *J. virginiana*, on New England pastures. Ecology 53: 1141–1147.
- McPherson GR, Wright HA. 1990. Establishment of *Juniperus pinchotii* in western Texas: environmental effects. Journal of Arid Environments 19: 283–287 [Forestry Abstracts 52(9): 6566; 1991].
- Matthews OV. 1945. The Robinson juniper Journal of Forestry 43: 755–756. Meagher GS. 1943. Reaction of pinyon and juniper seedlings to artificial shade and supplemental watering. Journal of Forestry 41: 480–482.
- Meines MK. 1965. Juniper germination simplified. Tree Planters' Notes 70: 6–7.
- Minckler LS, Ryker RA. 1959. Color, form, and growth variations in eastern redcedar. Journal of Forestry 57: 347–349.
- Noble DL. 1990. *Juniperus scopulorum* Sarg., Rocky Mountain juniper: In: Burns RM, Honkala BH, tech. coords. Silvics of North America. Volume 1, Conifers. Agric. Handbk. 654. Washington, DC: USDA Forest Service: 116–126.
- Otta JD, Fiedler DJ, Lengkeek VH. 1980. Effect of benomyl on *Phomopsis juniperovora* infection of *Juniperus virginiana*. Phytopathology 70: 46–50.
- Peterson GW. 1973. Infection of Juniperus virginiana and J. scopulorum by Phomopsis juniperovora. Phytopathology 63: 246–251.
- Peterson GW. 1977. Epidemiology and control of a blight of *Juniperus virginiana* caused by *Cercospora sequoiae* var. *juniperi*. Phytopathology 67: 234–238.
- Peterson GW, Wysong DS. 1968. *Cercospora* blight of junipers: damage and control. Plant Disease Reporter 52: 361–362.
- Rehder A. 1956. Manual of cultivated trees and shrubs hardy in North America. 2nd ed. New York: Macmillan. 996 p.
- Rietveld WJ. 1989. Variable seed dormancy in Rocky Mountain juniper. In: Landis TD, tech. coord. Proceedings, Intermountain Forest Nursery Association. 1989 August 14–18; Bismark, ND. Gen. Tech. Rep. RM-184 Fort Collins, CO: USDA Forest Service, Rocky Mountain Forest and Range Experiment Station: 60–64.

- Riffle JW, Springfield HW. 1968. Hydrogen peroxide increases germination and reduces microflora on seed of several southwestern woody species. Forest Science 14:96–101.
- Ross JG, Duncan RE. 1949. Cytological evidence of hybridization between Juniperus virginiana and J. horizontalis. Bulletin of the Torrey Botanical Club 76: 414–429.
- Sargent, CS. 1965. Manual of the trees of North America (exclusive of Mexico). 2nd ed., corrected and reprinted. New York: Dover. 934 p.
- Seidel KW, Watt RF. 1969. Survival and growth of eastern redcedar seed sources in southwest Missouri. Res. Note NC-84. St. Paul: USDA Forest Service, North Central Forest Experiment Station. 4 p.
- Smith MA, Wright HA, Schuster JL. 1975. Reproductive characteristics of redberry juniper. Journal of Range Management 28: 126–128.
- Stoeckler JH, Slabaugh PE. 1965. Conifer nursery practice in the prairieplains. Agric. Handbk. 279. Washington, DC: USDA, Forest Service. 93 p.
- Tauer CG, Harris KD, Van Haverbeke DF. 1987. Seed source influences juniper seedling survival under severe drought stress. Res. Note RM-470. Fort Collins, CO: USDA Forest Service, Rocky Mountain Forest and Range Experiment Station. 4 p.
- Taylor CA. 1941. Germination behavior of tree seeds as observed in regular handling of seed at the seed extractory and nursery, Norfolk, NE: USDA Forest Service, Prairie States For. Proj., 8 p. [Forestry Abstracts 4(1): 26: 1942]
- Van Deusen JL. 1979. Eastern redcedar (Juniperus virginiana) seed sources recommended for North Dakota sites. Res. Note RM-371. Fort Collins, CO: USDA Forest Service, Rocky Mountain Forest and Range Experiment Station. 6 p.
- Van Haverbeke DF, Barnhart MR. 1978. A laboratory technique for depulping Juniperus cones. Tree Planters' Notes 29(4): 33–34.
- Van Haverbeke DF, Comer CW. 1985. Effects of treatment and seed source on germination of eastern redcedar seed. Fort Collins, CO: USDA Forest Service, Rocky Mountain Forest and Range Experiment Station. 7 p.
- Vines RA. 1960. Trees, shrubs, and woody vines of the Southwest Austin: University of Texas Press. I $104\ p$.
- Wilhite LP. 1990. Juniperus silicicola (Small) Bailey., southern redcedar. In: Burns RM, Honkala BH, tech. coords. Silvics of North America. Volume 1, Conifers. Agric. Handbk. 654. Washington, DC: USDA Forest Service: 127–130.
- Young JA, Evans RA, Budy JD, Palmquist DE. 1988. Stratification of seeds of western and Utah juniper. Forest Science 34: 1039–1066.

Ericaceae—Heath family

Kalmia latifolia L.

mountain-laurel

Frank A. Blazich and Mark C. Starrett

Dr. Blazich is alumni distinguished graduate professor of plant propagation and tissue culture at North Carolina State University's Department of Horticultural Science, Raleigh, North Carolina; Dr. Starrett is associate professor at the University of Vermont's Department of Plant and Soil Science, Burlington, Vermont

Synonyms. *Kalmia latifolia* var. *laevipes* Fern. **Other common names.** Broad-leaved laurel, calicobush, spoonwood, ivy, mountain ivy, big-leaved ivy, ivybush, laurel-leaves, and calmoun.

Growth habit and occurrence. The genus *Kalmia* L. consists of about 6 species of evergreen or deciduous shrubs native to North America and Cuba (LHBH 1976). Of these species, mountain-laurel—Kalmia latifolia L.—has for a number of reasons attracted the most attention. Mountainlaurel is a broad-leaved, evergreen shrub that is dense and symmetrical when young but develops an open, loose habit with age (Dirr 1990). Typically, the shrub reaches a height and spread of 1.5 to 2 m. However, heights of 4.6 to 9 m have been reported (Bridwell 1994; Dirr 1990). The species has a wide range, from coastal Maine to northwestern Florida, primarily along the Appalachian Mountain range, westward to Louisiana and northward into southern Ohio and Indiana (Fernald 1950; Jaynes 1997). This range includes USDA Hardiness Zones 4 to 9 (Dirr 1990). Mountain-laurel is often found in rocky or gravelly woods and clearings, typically on acid or sterile soils (Fernald 1950). A common associate of mountain-laurel in the mountainous regions of the southern United States is rosebay rhododendron—Rhododendron maximum L. Together, these 2 species form almost impenetrable thickets, sometimes known locally as "laurel slicks" or "rhododendron hells" (Olson and Barnes 1974).

Use. Mountain-laurel is an excellent ornamental shrub for shady borders and for naturalizing (Dirr 1990). As an understory shrub, it effectively prevents water runoff and soil erosion (Jaynes 1997). Clumps and thickets of mountain-laurel are a haven for wildlife, providing year-round cover and protection (Jaynes 1997). Practical considerations aside, Rehder (1986) has described mountain-laurel as one of the most beautiful American flowering shrubs. In addition to the value of the species as a landscape plant, the foliage is also used in Christmas decorations and the fine-grained and

durable wood is used for making pipes and other items (Jaynes 1997). Unfortunately, the foliage of mountain-laurel is poisonous and caution should be exercised when planting in a landscape utilized by young children or grazing animals (Jaynes 1997; Mabberley 1993).

Geographic races and hybrids. Five races of mountain-laurel have been identified:

- Kalmia latifolia f. angustata Rehd.
- Kalmia latifolia f. fuscata (Rehd.) Rehd.
- Kalmia latifolia f. myrtifolia (Bosse) K. Koch.
- Kalmia latifolia f. obtusata (Rehd.) Rehd.
- Kalmia latifolia f. polypetala (Nickolsen) Beissner, Schelle, & Zabel.

There are 4 interspecific crosses that produce progeny:

- *K. polifolia* Wangenh. × *K. latifolia*—reciprocal cross did not result in seed set (Jaynes 1997)
- *K. latifolia* × *K. hirsuta* Walt.—reciprocal cross also set seed (Jaynes 1997)
- K. angustifolia L. x K. latlifolia—reciprocal cross did not result in seed set (Jaynes 1997)
- *K. polifolia* × *K. microphylla* (Hook.) A. Heller—reciprocal cross also set seed (Jaynes 1997)

There is also 1 intergeneric cross known to produce progeny:

• *K. latifolia* × *Rhododendron williamsianum* Rehd. & Wils.—putative hybrid (Jaynes 1997)

Flowering and fruiting. Mountain-laurel typically flowers between April and June, depending on local climate (Radford and others 1968). Floral color ranges from white to a deep rose with purple markings (Dirr 1990). There have been many cultivar selections across this color spectrum

(Jaynes 1997). An individual shrub commonly has hundreds of terminal inflorescences (corymbs), each with 50 to 300 flowers (Rathcke and Real 1993). Flower size also varies with different forms and cultivars of the species, but the normal diameter ranges from 2 to 2.5 cm (Dirr 1990). Flowers have an unusual pollination mechanism, with 10 anthers held in pouches along the inside of the corolla (Mabberley 1993). When pollen is ripe, a visiting insect—typically a bumble bee (*Bombus ternarius* Say)— triggers the release of the anthers (Rathcke and Real 1993). The pollen is then cast over the insect so that cross pollination can occur with the next flower of mountain-laurel visited by the insect. Typically, mountain-laurel is considered to be a non-selfing species (Fryxell 1957; Jaynes 1997). A recent study by Rathcke and Real (1993) suggested that certain populations of mountain-laurel may be able to self-fertilize in the absence of pollinators. Autogamy seems most likely to have evolved for reproductive assurance under competition for pollinator service (Rathcke and Real 1993). The fruit is a brown, 5-valved, globular dehiscent capsule about 6 mm in diameter, borne in clusters, that matures in September and October (Radford and others 1968) (figure 1).

Collection of fruits and seed extraction. Once seed capsules have turned brown and dried, seeds are mature and ready for harvest. Harvested capsules should be placed in a coin envelope, paper bag, or small vented container and allowed to dry for an additional 2 to 4 weeks at about 21 °C. Capsules will then open, and their seeds can be shaken loose (Blazich 1996; Jaynes 1997). The seeds are cleaned by gently shaking them down a creased sheet of paper (Jaynes 1997). Seeds will move down the paper faster than the chaff.

Figure I—Kalmia latifolia, mountain-laurel: cluster of capsules (top) and a single capsule (bottom).



This process should be repeated several times until clean seeds are separated. If the capsules are collected prematurely, they will not dehisce and must be crushed. This treatment results in large amounts of debris that can be removed effectively by sieving. Viable seeds can also be separated from chaff and empty seeds by using an air-column blower or by placing crushed capsules in water and allowing viable seeds to sink (Jaynes 1997). Seeds of mountain-laurel are extremely small, with cleaned pure seeds averaging 50,000/g (1.4 million/oz) (Jaynes 1997). Each seed is about 1 mm long and 0.3 mm wide, with a ribbed or striated surface (figures 2 and 3).

Storage. Seeds of mountain-laurel can remain viable for several years when stored at room temperature (Glenn and others 1998; Wyman 1953). However, longevity of seeds can be extended greatly (up to 15 years) if seeds are stored at 4.4 °C (Jaynes 1997). When dried to a moisture content of 5%, seeds have been stored successfully for 4 years at -18 or 4 °C with no loss in viability (Glenn and others 1998). Storage under these conditions suggests that the species is orthodox in storage behavior, and that viability can be maintained for extremely long periods of time.

Pretreatments and germination tests. After harvest, there is no inhibiting dormancy, and seeds germinate readily with no pretreatment necessary (Fordham 1960; Jaynes 1997). However, stratification (moist-prechilling) for 8 weeks or soaking seeds overnight in 200 ppm gibberellic acid may increase germination (Jaynes 1997). Seeds of mountain-laurel require light for germination (Jaynes 1971; Malek and others 1989). Malek and others (1989) conducted a 30-day germination study of seeds from a native popula-

Figure 2—Kalmia latifolia, mountain-laurel: seeds.

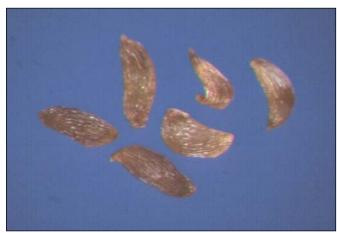
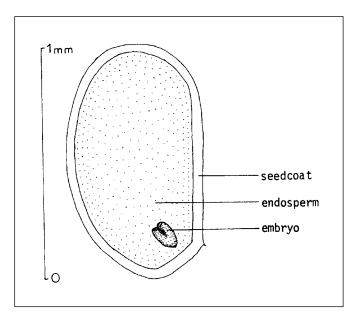


Figure 3—Kalmia latifolia, mountain-laurel: longitudinal section of a seed.



tion growing in Avery County, North Carolina. Seeds were germinated at 25 °C or an 8/16-hour thermoperiod of 25/15 °C with daily photoperiods of 0, $^{1}/_{2}$ hour, $^{1}/_{2}$ hour twice daily, 1 hour, or 2, 4, 8, 12, or 24 hours. The coolwhite fluorescent lamps used as the light source provided a photosynthetic photon flux (400 to 700 nm) of 42 μ mol/m²/sec (3.2 klux). For both temperatures, no germination occurred during the 30-day test period for seeds not subjected to light. At 25 °C, increasing the length of the photoperiod increased germination, with germination of 82 and 90% occurring by day 27 for the 12- and 24-hour pho-

toperiods, respectively. The alternating temperature of 25/15 °C enhanced germination when light was limiting. At this temperature, germination $\geq 87\%$ occurred by day 24 for photoperiods ≥ 8 hours. There are no test methods prescribed for official testing of this species.

Nursery practice. Seeds should be sown directly on peat, placed under lights, and maintained at 24 °C (Dirr 1990). Other media can also be used (Jaynes 1997). Initial seedling growth is very slow (Dirr and Heuser 1987; Weinberg 1984), although Malek and others (1992) reported that seedling growth can be optimized under long-day conditions with 9/15-hour day/night temperatures of 22 to 26/22 °C. To stimulate seedling growth further, the ambient atmosphere can be supplemented with 2,000 ppm carbon dioxide (Jaynes 1997). Seedlings should be transplanted 2 to 6 months after germination into pots with a medium consisting of 70 liters (2 bu) peat, 35 liters (1 bu) perlite, 17 liters (1/2) bu) coarse sand, and 15 to 30 g (0.5 to 1 oz) hydrated lime and fertilized every 3 weeks with a 20-20-20 (N:P₂O₅:K₂O) water-soluble fertilizer at a rate of 1.2 g/liter (0.04 oz/1.06 qt) (Jaynes 1997).

Traditionally, mountain-laurel has been propagated vegetatively by layering, grafting, and stem cuttings. However, there has been limited success with vegetative propagation by stem cuttings and results appear to be genotype specific (Dirr and Heuser 1987). On the other hand, micropropagation (tissue culture) has proven very successful and has led to wide availability of outstanding selections and hybrids of the species (Lloyd and McCown 1980).

References

Blazich FA. 1996. Unpublished data. Raleigh: North Carolina State University.

Bridwell FM. 1994. Landscape plants: their identification, culture, and use. Albany, NY: Delmar Publishers. 560 p.

Dirr MA. 1990. Manual of woody landscape plants: their identification, ornamental characteristics, culture, propagation and uses. 4th ed. Champaign, IL: Stipes Publishing Co. 1007 p.

Dirr MA, Heuser CW Jr. 1987. The reference manual of woody plant propagation: from seed to tissue culture. Athens, GA:Varsity Press. 239 p. Fernald ML. 1950. Gray's manual of botany. 8th ed. New York: American Book Co. 1632 p.

Fordham AJ. 1960. Propagation of woody plants by seed. Arnoldia 20(6): 33–40.

Fryxell PA. 1957. Mode of reproduction in higher plants. Botanical Review 23: 135–233.

Glenn CT, Blazich FA, Warren SL. 1998. Influence of storage temperatures on long-term seed viability of selected ericaceous species. Journal of Environmental Horticulture 16(3): 166–172.

Jaynes RA. 1971. Seed germination of six *Kalmia* species. Journal of the American Society for Horticultural Science 96: 668–672.

Jaynes RA. 1997. *Kalmia*, mountain laurel and related species. Portland, OR: Timber Press. 295 p.

LHBH [Liberty Hyde Bailey Hortorium]. 1976. Hortus third: a concise dictionary of plants cultivated in the United States and Canada. 3rd ed. New York: Macmillan. 1290 p.

Lloyd G, McCown B. 1980. Commercially feasible micropropagation of mountain laurel, *Kalmia latifolia*, by use of shoot-tip culture. Proceedings of the International Plant Propagators' Society 30: 421–427.

Mabberley DJ. 1993. The plant-book. New York: Cambridge University Press. 707 p.

Malek AA, Blazich FA, Warren SL, Shelton JE. 1989. Influence of light and temperature on seed germination of mountain laurel. Journal of Environmental Horticulture 7(4): 161–162.

Malek AA, Blazich FA, Warren SL, Shelton JE. 1992. Initial growth of seedlings of mountain laurel as influenced by day/night temperature. Journal of the American Society for Horticultural Science 117(5): 736–739.

Olson Jr DF, Barnes RL. 1974. *Kalmia*, mountain-laurel. In: Schopmeyer CS, tech. coord. Seeds of woody plants in the United States. Agric. Handbk. 450. Washington, DC: USDA Forest Service: 470–471.

Radford AE, Ahles HÉ, Bell CR. 1968. Manual of the vascular flora of the Carolinas. Chapel Hill: University of North Carolina Press. I 183 p.

Rathcke B, Real L. 1993. Autogamy and inbreeding depression in mountain laurel, *Kalmia latifolia* (Ericaceae). American Journal of Botany 80(2): 143–146.

Rehder A. 1986. Manual of cultivated trees and shrubs hardy in North America. 2nd ed. Portland, OR: Dioscorides Press. 996 p.

Weinberg R. 1984. A new look at mountain laurel. American Horticulturist 63(6): 5–8, 35.

Wyman D. 1953. Seeds of woody plants. Arnoldia 13(7/9): 41-60.

Araliaceae—Ginseng family

Kalopanax septemlobus (Thunb. ex A. Murr.) Koidz.

castor-aralia

Paula M. Pijut

Dr. Pijut is a research plant physiologist at the USDA Forest Service's North Central Research Station, Hardwood Tree Improvement and Regeneration Center, West Lafayette, Indiana

Synonym. *K. pictus* (Nakai).

Growth habit, occurrence, and use. The genus Kalopanax comprises 1 species of deciduous, small to medium-sized tree that is native to China, Japan, eastern Russia, and Korea (LHBH 1976; Ohashi 1994). Castor-aralia-K. septemlobus (Thunb. ex A. Murr.) Koidz.—was introduced in 1865 and has been used primarily for ornamental purposes, as a shade tree yielding a tropical effect in USDA Hardiness Zones 4 to 7 (Dirr 1990; Hillier 1991; Krüssmann 1984; van Gelderen and others 1994; Wijnands 1990). It is a valuable tree in China (Zhao and others 1987) and the wood may be suitable for bentwood, carving, and some interior use (KRRT 1987). The dried bark has been used as a medicine in China for various ailments (Sano and others 1991). Analysis of the nutrient content of leaves of castor-aralia showed plentiful levels of calcium, magnesium, zinc, iron, and beta-carotene, making it a potential food source of high nutritive value (Liu and others 1998). Phytochemical investigations have allowed the isolation and characterization of saponin and phenolic compounds (Porzel and others 1992; Sano and others 1991; Shao and others 1989, 1990; Sun and others 1990) that are reported to show preventive activity against stress-induced changes in mice.


Castor-aralia is an upright, oval-rounded tree that can obtain heights of 24.4 to 27.4 m in the wild, but under cultivation practices usually 12.2 to 18.3 m (Dirr 1990). The branches are coarse, stout, and bear numerous broad-based prickles (Dirr 1990; Hillier 1991). The leaves are quite variable—but somewhat similar in shape to sweetgum, *Liquidambar styraciflua* L.—changing to yellow or red in the fall (Dirr 1990). Another variety—*K. septemlobus* var. *maximowiczii* (Van Houtte) Hand.-Mazz.—has leaves that are deeply lobed (5–7) and incised to beneath the middle of the blade (Krüssmann 1984).

Flowering and fruiting. The perfect, white flowers, which bloom in July to early August (sometimes as early as May in parts of Japan), are produced in numerous umbels,

forming large terminal panicles that measure 30.5 to 61 cm across (Dirr 1990; Hillier 1991; Rudolf 1974). The fruits are globose drupes about 0.4 cm wide with a persistent style (bluish black in color) that contains 2 flat seeds (Dirr 1990; Krüssmann 1984). The fruits, which ripen in September—October, have a fleshy coat and are relished by birds (Dirr 1990; Dirr and Heuser 1987).

Collection of fruits; extraction, cleaning, and storage of seeds. The fruits are harvested by hand or shaken onto canvas as they ripen in September–October (Rudolf 1974). Fruits should be run through a macerator with water to extract the seeds (figure 1). Although more recent information was not attainable, Sins (1925, cited by Rudolf 1974) reported that about 3.6 to 4.5 kg (8 to 10 lb) of clean seeds can be obtained from 45.4 kg (100 lb) of fresh fruits. The number of cleaned seeds per weight was 220,000/kg (99,790/lb) (Satoo 1992). The seeds (figure 2) have small embryos and contain endosperm tissue (Rudolf 1974). Reports indicate that seeds can be kept satisfactorily for 1 year under ordinary storage conditions (Sins 1925, cited by Rudolf 1974). However, the use of sealed containers kept at 0 to 5 °C is suggested for longer storage periods.

Figure 1—Kalopanax septemlobus, castor-aralia: cleaned seed extracted from the fleshy fruit.



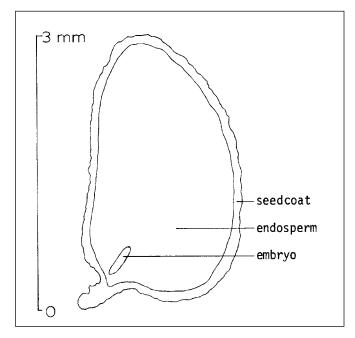
Pregermination treatments. Under natural conditions, castor-aralia seeds require a 2-year germination period (Sato 1998). Dormancy of the seed is caused by neutral (coumarin) and acid (abscisic) inhibitors present in the seed-coat and endosperm, and by an impermeable seedcoat (Dirr 1990; Huang 1987a&b). Warm temperatures of 15 to 25 °C for 3 to 5 months followed by cold stratification at 0 to 5 °C for 2 to 3 months will overcome seed dormancy and give reasonable germination (Dirr and Heuser 1987; Huang 1986, 1987b; Sato 1998; Xu and Han 1988). Soaking the seeds in sulfuric acid for 30 minutes will substitute for the warm stratification period (Dirr and Heuser 1987; Rudolf 1974).

Germination tests. Tests in germinators or sand flats for 60 days is suggested (Rudolf 1974).

Nursery practice and seedling care. Fresh seeds that have been cleaned and dried can be sown in the fall but will not germinate for 2 years (Dirr and Heuser 1987; Satoo 1992). Stratified seeds should be sown in the spring (Rudolf 1974). The seeds should be sown in well-prepared beds at a rate of 1,760 to 3,300/m² (164 to 307/ft²) to give 200 to 300 seedlings/m² (19 to 28/ft²) (Satoo 1992). Castor-aralia can be propagated by root cuttings (Dirr and Heuser 1987; Macdonald 1986). Root cuttings, 7.6 to 10.2 cm (3 to 4 inches) in length, should be dug soon after frost and then placed upright (proximal end) in a medium kept in a cool

greenhouse with bottom heat (Dirr and Heuser 1987). Stem cuttings are difficult, if not impossible, to root from mature trees (Dirr and Heuser 1987).

Figure 2—*Kalopanax septemlobus*, castor-aralia: longitudinal section through a seed.



References

Dirr MA. 1990. Manual of woody landscape plants: their identification, ornamental characteristics, culture, propagation, and uses. Champaign, IL: Stipes Publishing. 1007 p.

Stipes Publishing. 1007 p.

Dirr MA, Heuser CW Jr. 1987. The reference manual of woody plant propagation: from seed to tissue culture. Athens, GA: Varsity Press. 239 p.

Hillier Nurseries (Winchester) Ltd. 1991. The Hillier manual of trees and shrubs. Melksham, Wiltshire, UK: Redwood Press. 704 p.

Huang YG. 1986. Study on embryonic dormancy of *Kalopanax septemlobus* seeds [in Chinese; summary in English]. Journal of North-East Forestry University—China 14(1): 39–44.

Huang YG. 1987a. A preliminary study on neutral and acid inhibitors in the seed of *Kalopanax septemlobus* [in Chinese; summary in English]. Acta Botanica Sinica 29(3): 283–292.

Huang YG. 1987b. Inhibiting substances play a role in dormancy of Kalopanax septemlobus seeds [in Chinese; summary in English]. Journal of North-East Forestry University—China 15(2): 18–25.

KRRT [Korea Republic, Řesearch Téam on the Wood Properties of Native Hardwoods]. 1987. Studies on the wood properties of native hardwoods of major importance: 4. Wood properties of 2 species of genus Acer, 2 species of *Prunus* and I species of genus *Kalopanax*. Research Reports of the Forestry Research Institute—Seoul, Korea 34: 93–109.

Krüssmann G. 1984. Manual of cultivated broad-leaved trees and shrubs. Volume 2, E–Pro. Beaverton, OR: Timber Press. 445 p.

LHBH [Liberty Hyde Bailey Hortorium]. 1976. Hortus third: a concise dictionary of plants cultivated in the United States and Canada. New York: Macmillan. 1290 p.

Liu GP, Sun JH, Lin GP, Sun JH. 1998. Analysis of nutrient elements of Kalopanax septembolus [in Chinese; English summary]. Journal of Northeast Forestry University 26(3): 65–67.

McDonald B. 1986. Practical woody plant propagation for nursery growers. Portland, OR: timber Press. 669 p.

Ohashi H. 1994. Nomenclature of *Kalopanax septemlobus* (Thunberg ex Murray) Koidzumi and classification of its intraspecific taxa (Araliaceae). Journal of Japanese Botany 69 (1): 28–31.

Porzel A, Sung TV, Schmidt J, Lischewski M, Adam G. 1992. Studies on the chemical constituents of *Kalopanax septemlobus*. Planta Medica 58 (5): 481–482.

Rudolf PO. 1974. Kalopanax pictus (Thunb.) Nakai, kalopanax. In: Schopmeyer CS, tech. coord. Seeds of woody plants in the United States. Agric. Handbk. 450. Washington, DC: USDA Forest Service: 472–473.

Sano K, Sanada S, Ida Y, Shoji J. 1991. Studies on the constituents of the bark of *Kalopanax pictus* Nakai. Chemical and Pharmaceutical Bulletin 39 (4): 865–870.

Sato H. 1998. A stratification procedure to accelerate the germination of Kalopanax pictus [in Japanese; summary in English]. Journal of the Japanese Forestry Society 80 (4): 279–282.

Satoo S. 1992. Propagation of 30 broad-leaved tree species in Hokkaido by seedling practical results from the nursery of the Tokyo University Forest in Hokkaido [in Japanese; summary and tables in English]. Bulletin of the Tokyo University Forests 87: 89–128.

Shao CJ, Kasai R, Ohtani K, Xu JD, Tanaka O. 1989. Saponins from leaves of Kalopanax septemlobus (Thunb.) Koidz.: structures of Kalopanax saponins La, Lb, and Lc. Chemical and Pharmaceutical Bulletin 37 (12): 3251–3254.

Shao CJ, Kasai R, Ohtani K, Tanaka O, Kohda H. 1990. Saponins from leaves of Kalopanax pictus (Thunb.) Nakai, Harigiri: structures of Kalopanax saponins JLa and JLb. Chemical and Pharmaceutical Bulletin 38 (4): 1087–1089.

Sins NI. 1925. Pitomnik [in Russian: The forest nursery]. Moscow. 227 p. Sun WJ, Zhang DK, Sha ZF, Zhang HL, Zhang XL. 1990. Studies on the saponin constituents of *Kalopanax septemlobus* (Thunb.) Koidz. [in Chinese; summary in English]. Acta Pharmaceutica Sinica 25 (1): 29–34. van Gelderen DM, de Jong PC, Oterdoom HJ, van Hoey Smith JRP. 1994.

Maples of the world. Portland, OR: Timber Press, 458 p.

Wijnands DO. 1990. Proposal to reject Acer pictum Thunb. ex Murr. (Aceraceae). Taxon 39: 535–536.

Xu SH, Han ZH. 1988. Embryo development and dormancy of Kalopanax septemlobus Koidz. during seed storage in sand [in Chinese; summary in English]. Journal of Shenyang Agricultural University 19 (2): 29–34.

Zhao RH, Hu CH, Jin WY, Zhang SY. 1987. Biological characteristics and techniques of cultivating *Kalopanax septemlobum* forest [in Chinese; summary in English). Journal of Shenyang Agricultural University 18 (1): 6–12.

Chenopodiaceae—Goosefoot family

Kochia Roth

kochia

Stanley G. Kitchen and Stephen B. Monsen

Mr. Kitchen and Mr. Monsen are botanists at the USDA Forest Service's Rocky Mountain Research Station, Shrub Sciences Laboratory, Provo, Utah

Growth habit, occurrence, and use. Two woody-based non-rhizomatous sub-shrub species of kochias are found in the western United States. The widely distributed native, gray molly, and its introduced and closely related counterpart (Blackwell and others 1978), forage kochia, are found in salt-desert, sagebrush, pinyon–juniper, and dry mountain brush communities (table 1). Erect to steeply ascending annual stems growing from a woody base and long-lived prostrate branches attain heights of 5 to 50 cm for gray molly (Welch and others 1987) and 10 to 100 cm for forage kochia (Baylan 1972).

Each species provides nutritious winter forage for livestock (Baylan 1972; Blauer and others 1976). Variability in preference by livestock (Shishkin 1936) and mule deer (*Odocoileus hemionis*) (Davis and Welch 1985) has been observed among ecotypes of forage kochia.

Both species have potential for use in revegetation of saline and alkaline soils on arid and semi-arid sites (Blauer and others 1976; Clarke and West 1969; Francois 1976; Romo and Haferkamp 1987) and forage kochia has been used successfully in stabilizing mine spoils (Frischknecht and Ferguson 1984). Perhaps the greatest potential use of forage kochia is in providing cover and forage on degraded western cold-deserts (McArthur and others 1974; Monsen and Turnipseed 1990; Pendleton and others 1992). Where established, it effectively competes with weeds such as

halogeton (*Halogeton glomeratus* (Bieb.) C.A. Mey.) and cheatgrass (*Bromus tectorum* L.) (Blauer and others 1993; McArthur and others 1990). Natural spread of forage kochia from seeds can be rapid where perennial cover is lacking. The high water content of stems and leaves during summer months and crown sprouting capacity make this species especially desirable for desert landscapes prone to high fire frequencies (Kitchen and Monsen 1999).

Geographic races and hybrids. Blackwell and others (1978) concluded that the random variation in pubescence in gray molly did not justify dissection of this species to subspecies level. Conversely, forage kochia is a complex species represented by 3 known ploidy levels (2X, 4X, and 6X) (Pope and McArthur 1977) and extensive phenotypic variation in plant stature, stem color and diameter, leaf size and pubescence, growing season, and adaptability to soils (Baylan 1972). Numerous regional ecotypes have been grouped into as many as 4 species; however, a single species with 2 subspecies—*virescens* (Frenzl) Prat. (green-stem) and *grisea* Prat. (gray-stem and highly variable)—is the most commonly accepted (Baylan 1972).

About 40 accessions of forage kochia have been introduced to the United States, primarily for evaluation as candidates for revegetation of disturbed arid and semi-arid regions in the western United States (Kitchen and Monsen 1999). To date, a single cultivar, 'Immigrant' (2X, ssp.

| Scientific name & synonym(s) | Common name(s) | Occurrence |
|--|--|---|
| K. americana S. Wats. K. vestita (S. Wats.) Rydb. K. americana var. vestita S. Wats. | gray molly, green molly | Oregon to Montana S to California, Arizona, & New Mexico |
| K. prostrata (L.) Schrad. K. suffruticulosa Lessing | forage kochia, prostrate kochia, summer-cypress, prostrate | Deserts, steppes, & mtns of Central Asia, W to the Mediterranean Basin, & E to |
| Salsola prostrata L. | summer-cypress | Manchuria; naturalized in W North America |

virescens), has resulted from this research (Stevens and others 1995). 'Immigrant' has been planted on several thousand acres in Utah, Idaho, and surrounding states. Small plantings of other accessions (ssp. *grisea*) also exist (Blauer and others 1993; McArthur and others 1990; Monsen and Kitchen 1995; Monsen and Turnipseed 1990).

Flowering and fruiting. Kochia flowering structures are described as one to several, mostly perfect, inconspicuous, sessile flowers occurring in axils of foliose bracts (Welsh and others 1987). Stems are potentially floriferous throughout (Blackwell and others 1978). Flowering is indeterminate from May to August for gray molly and from July to September for forage kochia (Shishkin 1936). The fruit is a 1-seeded utricle that is enclosed in a thin, fragile perianth (figure 1). The perianth is horizontally winged at maturity. Perianth pubescence for forage kochia is highly variable (Baylan 1972). Seeds are oval to orbicular in shape and 1 to 2 mm in diameter. The embryo is bent into roughly the shape of a horseshoe, a common configuration for this family (figure 2).

Fruit collection and cleaning. Fruits of forage kochia ripen from September to November (Baylan 1972) whereas those of gray molly are generally ripe by mid-October. Fruits are easily dislodged when fully ripened and dry. They are hand-harvested by stripping individual stems or by beating seeds into a hand-held hopper with a badminton racket or similar device. Mechanical harvest techniques for forage kochia seeds include mowing stems just before fruits are ready to shatter, drying, and combining. Vehicle-mounted mechanical sweepers are also used to harvest fully ripened fruits from solid stands (Stevenson 1995). Although harvesting the fruits before the seeds are fully ripened can reduce losses to shattering, it also results in lower seed viability

Figure I—*Kochia prostrata*, forage kochia: fruits in perianth.

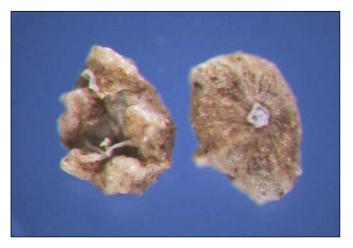
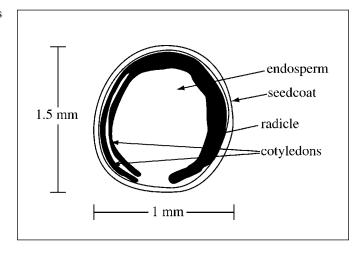


Figure 2—*Kochia prostrata*, forage kochia: longitudinal section through a seed.



percentages (Waller and others 1983).

The cleaning process removes empty fruits and fragments of fruits, leaves, and small stems using a barley debearder and multi-screened fanning mill (air-screen cleaner). Attainable purities for 'Immigrant' forage kochia depend upon harvest method and experience (Stevenson 1995). Hand-picked lots can usually be cleaned to at least 90% purity. Purities for lots harvested with mechanical harvesters are slightly lower (80 to 85%), whereas the combine method seldom produces purities greater than 70%. High-purity lots contain from 500,000 to 1,000,000 seeds/kg (225,000 to 450,000/lb) (Kitchen and Monsen 1999).

Storage. Kochia seeds are orthodox in storage behavior, but they are short-lived when storage temperatures are above 5 °C and seed moisture content is not controlled (Jorgensen and Davis 1984). Significant losses in forage kochia seed viability have been reported as early as 2 months after harvest (Baylan 1972); however, losses usually do not occur during the first 6 months of storage. Young and others (1981) reported viabilities of 18 to 34% for lots representing 13 accessions after 4 years of warehouse storage. Seed moisture contents above 7 to 8% and warm storage temperatures accelerate seed mortality. Baylan (1972) attributed this to loss of limited seed reserves through accelerated respiration rates. Storage life can be extended by drying seeds to between 4 and 8% water content and storing them in sealed containers at cool (< 5 °C) temperatures (Kitchen and Monsen 1999).

Seed germination and testing. Initial dormancy (0 to 75%) and rate of after-ripening of forage kochia seeds varies among ecotypes and years of harvest (Kitchen and Monsen 1999). After-ripening requires from 0 to 12 months at room

temperature and longer in cold storage (Baylan 1972; Kitchen and Monsen 1999). Germination of recently harvested seeds is enhanced by fluorescent light and moist chilling. Germination of after-ripened or chilled seeds occurs across a wide range of temperatures and osmotic potentials (Young and others 1981; Romo and Haferkamp 1987). Germination rate at near freezing temperatures (2 °C) for recently harvested seeds is asynchronous within accessions and highly variable among ecotypes. Mean germination time shortens as seeds after-ripen (table 2). Field studies have demonstrated that when after-ripened seeds (with a rapid, synchronized germination rate) are sown in late fall/early winter, premature germination results in poor stand establishment (Kitchen and Monsen 1999). Haferkamp and others (1990) attributed poor establishment from 1-year-old forage kochia seeds to loss of seed viability and/or vigor. Their data show that in germination tests of laboratorystored seeds, germination rate had greatly increased for 1year-old seed when compared to the same lots tested fresh. This suggests that the poor establishment that they observed for 1-year-old seeds may have been related, at least in part, to change in germination rate, as has been observed by Kitchen and Monsen (1999) and Stewart and others (1999). Kitchen and Monsen (1995) also observed that seeds stored for more than 2 years at refrigerated and frozen temperatures retain full viability and are able to delay germination sufficiently for successful stand establishment.

Germinating gray molly seeds tolerate higher salinity levels than do seeds of many halophytic forage plants (Clarke and West 1969). In limited germination trials conducted on a single lot of fresh gray molly seeds, the level of initial dormancy was 26% and the cold temperature germi-

nation rate was comparable to that of fresh lots of forage kochia seeds (Monsen and Kitchen 1999).

Seed viability can be difficult to determine from tetrazolium chloride staining due to interference of embryonic chlorophyll. Independent laboratory tests for the same seed lot often produce variable results. Laboratory germination tests are also sometimes inconsistent due to difficulty with seedling normality classification. Dormant healthy seeds germinate normally and rapidly after the seedcoat is pierced.

Nursery and field practice. Forage kochia transplants are easily grown as bareroot and container stock from non-dormant seeds. For best results, seeds should be sown in growth medium 4 to 6 mm ($^{1}/_{8}$ to $^{1}/_{4}$ in) deep. Germinants are susceptible to fungal root pathogens, dictating clean greenhouse culture techniques. Transplant survival from early spring planting is commonly 90% or higher using standard practices (Monsen and Kitchen 1995).

Seeding should be conducted in the fall or early winter for best establishment from direct seeding on non-irrigated untreated sites (Haferkamp and others 1990). Proper seeding rate varies from 0.5 to 4.5 kg/ha (0.5 to 4.0 lb/acre) (pure live seeds) depending on species mix, site conditions, and seeding method. Successful spring plantings have been reported using after-ripened seeds (Monsen and Turnipseed 1990). Irrigated fields can be sown during summer months. Seed placement at or near the soil surface is critical for successful establishment (Baylan 1972; Stevens and Van Epps 1984). Satisfactory stands have been achieved from broadcasting seeds on the soil surface or on snow with little or no seed-bed preparation (Kitchen and Monsen 1999).

| | Mea | n germination times (da | ys to 50% germination |) |
|------------|-------|-------------------------|-----------------------|------|
| Accession* | Fresh | 20 °C | 2 °C | −5°C |
| 314929† | 72 a | ПЬ | 60 a | 67 a |
| 343101 | 51 a | 12 b | 46 a | 55 a |
| 356818 | 53 a | I4 b | 51 a | 58 a |
| 356826 | 108 a | II c | 86 b | 90 Ь |
| 358941 | 81 a | 12 c | 63 b | 76 a |
| Mean | 71 a | 12 b | 61 a | 69 a |

Source: Kitchen and Monsen (1999).

Note: Within an accession, means followed by the same letter are not significantly different at the P <0.05 level. Five accessions of forage kochia were germinated at 2 °C after 24 months of dry storage at 20, 2, or -5 °C; controls were freshly collected seeds.

^{*} Accession numbers are plant introduction (PI) numbers assigned by the USDA Natural Resource Conservation Service's Plant Materials Center in Pullman, Washington. † 'Immigrant'.

References

- Baylan GA. 1972. Prostrate summer cypress and its culture in Kirghizia. Isdatel'stvo, Frunze, Kirghizistan [translated from Russian. 1979. Washington, DC: USDA and National Science Foundation].
- Blackwell WH, Baechle MD, Williamson G. 1978. Synopsis of *Kochia* (Chenopodiaceae) in North America. SIDA 7: 248–254.
- Blauer AC, McArthur ED, Stevens R, Nelson, SD. 1993. Evaluation of roadside stabilization and beautification plantings in south-central Utah. Res. Pap. INT-462. Ogden, UT: USDA Forest Service, Intermountain Research Station. 65 p.
- Blauer AC, Plummer AP, McArthur ED, Stevens R, Giunta BC. 1976. Characteristics and hybridization of important Intermountain shrubs: 2. Chenopod family. Res. Pap. INT-177. Ogden, UT: USDA Forest Service, Intermountain Research Station. 42 p.
 Clarke LD, West NE. 1969. Germination of Kochia americana in relation to
- salinity. Journal of Range Management 22: 286–287.
 Davis JN, Welch BL. 1985. Winter preference, nutritive value and other range use characteristics of Kochia prostrata (L.) Schrad. Great Basin Naturalist 45: 778-783.
- Francois, LE. 1976. Salt tolerance of prostrate summer cypress (Kochia prostrata). Agronomy Journal 68: 455-456.
- Frischknecht NC, Ferguson RB. 1984. Performance of Chenopodiaceae species on processed oil shale. In: Tiedemann AR, McArthur ED, Stutz HC, Stevens R, Johnson KL, comp. Proceedings, Symposium on the Biology of *Atriplex* and Related Chenopods; 1983 May 2–6; Provo, UT. Gen Tech. Rep. INT-172. Ogden, UT: USDA Forest Service, Intermountain Research Station: 293-297.
- Haferkamp MR, Ganskopp DC, Marietta KL, Knapp BW. 1990. Environmental influences on germination of utricles and seedling establishment of 'Immigrant' forage kochia. Journal of Range Management 43:
- Jorgensen KR, Davis JN. 1984. A technique for retaining seed viability in Kochia prostrata. In: Tiedemann AR, McArthur ED, Stutz HC, Stevens R, Johnson KL, comps. Proceedings, Symposium on the Biology of Atriplex and Related Chenopods; 1983 May 2–6; Provo, UT. Gen Tech. Rep. INT-172. Ogden, UT: USDA Forest Service, Intermountain Research Station: 166-167
- Kitchen SG, Monsen SB. 1999. Unpublished data. Provo, UT: USDA Forest Service, Rocky Mountain Research Station.
- McArthur ED, Blauer AC, Stevens R. 1990. Forage kochia competition with cheatgrass in central Utah. In: McArthur ED, Romney EM, Smith SD, Tueller PT, comps. Proceedings, Symposium on Cheatgrass Invasion, Shrub Dieoff, and Other Aspects of Shrub Biology and Management; 1989 April 5-7; Las Vegas, NV. Gen. Tech. Rep. INT-276. Ogden, UT: USDA Forest Service, Intermountain Research Station: 56-65.

- McArthur ED, Guinta BC, Plummer AP. 1974. Shrubs for restoration of depleted ranges and disturbed areas. Utah Science 34: 28-33.
- Monsen SB, Turnipseed D. 1990. Seeding forage kochia into cheatgrass infested ranges. In: McArthur ED, Romney EM, Smith SD, Tueller PT, comps. Proceedings, Symposium on Cheatgrass Invasion, Shrub Dieoff, and Other Aspects of Shrub Biology and Management; 1989 April 5–7. Las Vegas, NV. Gen. Tech. Rep. INT-276. Ogden, UT: USDA Forest Service, Intermountain Research Station: 66-71.
- Pendleton RL, Frischknecht NC, McArthur ED. 1992. Long-term survival of 20 selected plant accessions in a Rush Valley, Utah, planting. Res. Note INT-403. Ogden, UT: USDA Forest Service, Intermountain Research Station: 7 p.
- Pope CL, McArthur ED. 1977. IOBP chromosome number reports: 55. Chenopodiaceae. Taxon 26: 109.
- Romo JT, Haferkamp MR. 1987. Forage kochia germination response to temperature, water stress, and specific ions. Agronomy Journal 79: 27–30.
- Shishkin BK, ed. 1936. Flora of the U.S.S.R. Volume 6, Centrospermae. Moscow: Isdatel'stvo Akademii Nauk SSSR [translated from Russian. 1970. Washington, DC: Smithsonian Institution and National Science Foundation]. 731 p.
- Stevens R, Van Epps GA. 1984. Seeding techniques to improve establishment of forage kochia [Kochia prostrata (L.) Schrad.] and fourwing saltbush [Atriplex canescens (Pursh) Nutt.]. In: Tiedemann AR, McArthur ED, Stutz HC, Stevens R, Johnson KL. comps. Proceedings, Symposium on the Biology of Atriplex and Related Chenopods; 1983 May 2-6; Provo, UT. Gen. Tech. Rep. INT-172. Ogden, UT: USDA Forest Service, Intermountain Research Station: 269–272.
- Stevens R, Jorgensen KR, McArthur ED, Davis JN. 1985. 'Immigrant' forage kochia. Rangelands 7: 22-23.
- Stevenson R. 1995. Personal communication. Ephraim, UT: Stevenson Intermountain Seed.
- Stewart A, Anderson VJ, Kitchen SG, 1999. 'Immigrant' forage kochia (Kochia prostrata) seed germination as affected by storage conditions. In: McArthur ED, Östler WK, Wambolt CL, comps. Proceedings, Shrubland Ecotones; 1998 August 12-14; Ephraim, UT. RMRS-P11. Ogden, UT: USDA Forest Service, Rocky Mountain Research Station: 274–279.
- Waller SS, Britton CM, Schmidt DK, Stubbendieck J, Sneva FA. 1983. Germination characteristics of two varieties of Kochia prostrata (L.) Schrad. Journal Range Management 36: 242-245.
- Welsh SL, Atwood ND, Higgins LC, Goodrich S. 1987. A Utah flora. Great Basin Naturalist Memoirs 9: 1–894. Young JA, Evans RA, Stevens R, Everett RL. 1981. Germination of Kochia
- prostrata seed. Agronomy Journal 73: 957–961.

Sapindaceae—Soapberry family

Koelreuteria paniculata Laxm.

panicled golden raintree

Charles H. Michler and Paul O. Rudolf

Dr. Michler is the director of the USDA Forest Service's North Central Research Station, Hardwood Tree Improvement and Regeneration Center, West Lafayette, Indiana; Dr. Rudolf (deceased) retired from the USDA Forest Service's North Central Forest Experiment Station

Growth habit, occurrence, and use. Native to China, Korea, and Japan, the panicled golden raintree—also called pride-of-India, China tree, and varnish tree—is a small deciduous tree ranging from 5 to 11 m tall that has been cultivated since 1763, chiefly for ornamental purposes (Rehder 1940).

Flowering and fruiting. The irregular (or apparently polygamous) yellow flowers occur in broad, loose, terminal panicles and bloom from July to September (Krüssmann 1960; Ohwi 1965; Plouvier 1946). The fruits are bladdery, triangular, 3-celled capsules about 3 to 5 cm long (figure 1); when they ripen in September and October they change from a reddish color to brown. Within the papery walls of ripe fruit are 3 round, black seeds (figure 2) (Rehder 1940; Rudolf 1974). The seeds are naturally dispersed from fall to the next spring (Pammel and King 1930). Good seedcrops are borne almost annually (Rudolf 1974).

Collection of fruits; extraction and storage of seeds. Capsules should be collected from trees in September and October for extraction and cleaning the seeds. The yield

Figure I—Koelreuteria paniculata, panicled golden raintree: capsules (top) and seeds (bottom).


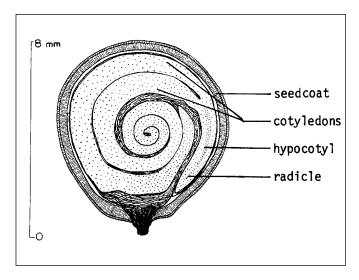


Figure 2—Koelreuteria paniculata, panicled golden raintree: longitudinal section through a seed.



from 46 kg (100 lb) of fruits is about 32 kg (72 lb) of cleaned seeds (Plouvier 1946). Cleaned seeds per weight ranged from 5,700 to 7,700/kg (2,600 to 3,500/lb), and averaged 6,394/kg (2,900/lb) for 3 samples. Four samples of commercial seedlots averaged 99% in purity and 95% in soundness (Rudolf 1974; Swingle 1939; Zentsch and Kaul 1968). One sample that was stored in fruit jars with loosely fastened lids and exposed to temperatures ranging from about 4 to 32 °C showed 50% germination at the end of 10 years (Toumey 1921).

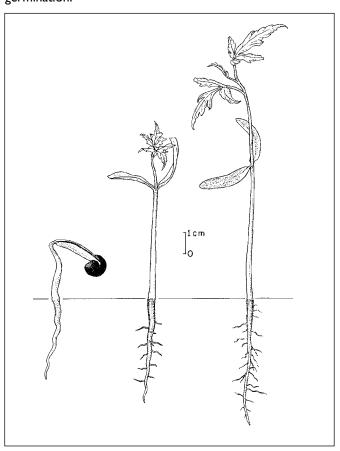
Pregermination treatments. Dormancy in seeds appears to be caused by an impermeable seedcoat and possibly by an internal condition of the embryo. In a series of tests, soaking seeds in sulfuric acid for 1 hour plus 90 days of stratification in moist sand at 4.5 °C gave the best results (Rudolf 1974). In another series of tests, mechanically scarified seeds germinated promptly and well (Zentsch and Kaul 1968). Mechanical scarification followed by stratification for 90 days produced complete germination in 9.7 days (Garner 1979; Garner and Lewis 1980). Seed exposure to an electromagnetic field of 100 gauss for 4.3 seconds increased germination after scarification from 56 to 97% (Maronek 1975).

Germination tests. Germination is epigeal (figure 3). Germination should be tested in sand flats or germinators for 5 to 10 days at 20 (night) to 30 °C (day), using 200 to 400 seeds that were acid treated and then stratified for each test. One test of untreated seeds gave a germination rate of only 2% in 29 days, whereas seeds of the same sample gave 52% after the acid plus stratification treatment recommended above (Rudolf 1974). In another test, 74% of untreated seeds germinated in 54 days, compared with 91% of mechanically scarified seeds in 23 days (Zentsch and Kaul 1968). Official seed testing agencies recommend tetrazolium staining for germination tests of panicled golden raintree. The suggested procedure is to soak the seeds in water for 18 hours, then remove the seedcoat before staining for 24 hours at 30 °C in a 1% solution (ISTA 1993).

Nursery practice. Untreated seeds may be sown in the fall and scarified seeds can be sown in the spring (some seedlots may require stratification after scarification) and covered with 6 to 13 mm (1 /₄ to 1 /₂ in) of soil. Seedlots sown immediately after collection in fall usually give reasonably good results (Swingle 1939). A target bed density is about 300 to 315 seedlings/m² (30/ft²). Tree survival is about 70% (Jack 1969). Seedlings should be lifted as 2+0 stock (Jack 1969).

This species should be planted only in sunny locations, but it is not particular as to soil type (Bailey 1939). It may also be propagated by layers, cuttings, or root cuttings (Bailey 1939).

Figure 3—Koelreuteria paniculata, panicled golden raintree: seedling development at 1, 3, and 5 days after germination.



References

Bailey LH. 1939. The standard cyclopedia of horticulture. New York: Macmillan. 3639 p.

Garner JL. 1979. Overcoming double dormancy in golden-rain tree seeds. Plant Propagator 25(2): 6–8.

Garner JL, Lewis AJ. 1980. An evaluation of techniques used for germinating goldenrain tree seeds. American Nurseryman 151(8): 12.

ISTA [International Seed Testing Association]. 1993. International rules for seed testing: rules 1993. Seed Science and Technology 21 (Suppl.): 1–259.

Jack RA. 1969. Personal communication. Silverton, OR: Silver Falls Nursery. Krüssmann G. 1960. Handbuch der Laubgehölze. Volume 1. 495 p.; Volume 2. 608 p.

Maronek DM. 1975. Electromagnetic seed treatment increased germination of Koelreuteria paniculata Laxm. HortScience 10(3): 227–228.

Ohwi J. 1965. Flora of Japan. Washington, DC: Smithsonian Institution.

Pammel LH, King CM. 1930. Germination and seedling forms of some woody plants. Proceedings of the Iowa Academy of Science 37: 131–141.

Plouvier V. 1946. Sur l'heide des graines de Xanthoceras sorbifolia Bunge et Koelreuteria paniculata Laxm. (Sapindaceae). Comptes Rendus de l'Academie des Sciences 222 (15): 916–917.

Rehder A. 1940. Manual of cultivated trees and shrubs. New York: Macmillan. 2966 p.

Rudolf PO. 1974. Koelreuteria paniculata Laxm., panicled golden raintree. In: Schopmeyer CS, tech. coord. Seeds of woody plants in the United States. Agric. Handbk. 450. Washington, DC: USDA Forest Service: 474–475.

Swingle CF. 1939. Seed propagation of trees, shrubs, and forbs for conservation planting. SCS-TP-27. Washington, DC: USDA Soil Conservation Service. 198 p.

Tourney JA. 1921. On the viability of tree seeds after storage for ten years. Journal of Forestry 19: 814.

Zentsch W, Kaul MLH. 1968. Viability and germination behaviour of Indian forest tree seeds. Karl Marx Universität Beiträge zür Tropicalische und Subtropicalische Landwirtschaftliche Forschung 6(3): 213–219.

Chenopodiaceae—Goosefoot family

Krascheninnikovia lanata (Pursh) A.D.J. Meeuse & Smit

winterfat

D. Terrance Booth

Dr. Booth is a rangeland scientist at the USDA Agricultural Research Service's High Plains Grasslands Research Station, Cheyenne, Wyoming

Synonyms. Eurotia lanata (Pursh) Moq., Ceratoides lanata J.T. Howell, Diotis lanata Pursh; see appended notes on nomenclature.

Other common names. white-sage.

Growth habit, occurrence, and use. Winterfat is a sub-shrub that in early spring appears as small bunches of new leaves closely joined to dead-looking low stems that have new shoots arising from woody bases. By late summer, the shrub's attractive foliage is 20 to 80 cm high and often crowned with dense clusters of handsome, white, fruiting bracts. The leaves can grow to 5 cm and are narrow and entire, with strongly revolute margins. Leaves and herbaceous stems have short white hairs that give the plant its characteristic gray-green color and its *Eurotia* synonym (from the Greek *euros*, meaning mold).

Winterfat habitats are characterized by drought and temperature extremes. It grows in scattered clusters or uniform stands on dry plains, foothills, and mountains from western Nebraska and Texas to California and from northern Mexico to the prairie provinces and the Yukon Territory of Canada, north to the vicinity of Lake Kluane, Alaska (Coupland 1950; Hulten 1968; Stevens and others 1977; Welsh 1974). In the Great Basin, winterfat occupies thousands of hectares in pure stands and may be found at elevations from the lower Sonoran zone to ridges over 3,048 m in elevation (Stevens and others 1977). Soils supporting winterfat are low in sodium and other soluble salts but often high in carbonates of calcium and magnesium; soil textures vary from clays to sandy and rocky loams (Nelson 1962; Stevens and others 1977).

Native stands are highly valued as forage for livestock and wildlife (Asay 1959; Jones and Barclay 1972; Nelson 1905; Plummer and others 1968), but many have been depleted or destroyed by abusive grazing or by wildfire in combination with the invasion of exotic annual grasses. Winterfat is regularly used in re-vegetating disturbed lands, has value as an ornamental, and is recommended for reseed-

ing to restore depleted western rangelands and for providing waterfowl nesting cover on the Canadian prairies. It was first cultivated in 1895 (Springfield 1974b). Notable progress has been made in seed handling and seeding methods so that disturbed lands sown with winterfat regularly develop healthy stands.

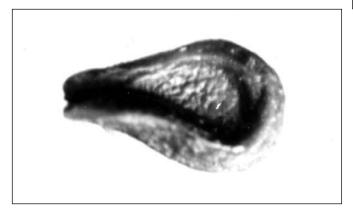
Ecotypic variation. Winterfat displays strong ecotypic variation that appears to account for the range of habitats occupied by the species. This variation must be considered when collecting seeds for a particular environment or use (Bai and others 1997b; Plummer and others 1968; Workman and West 1969). Seed quality and seedling vigor differ by collection (Booth 1992; Moyer and Lang 1976; Springfield 1968a), with some differences appearing as adaptive compromise between seed quality and the demands of stressful environments (Booth 1990a; Booth and Haferkcamp 1995). The selection of high-vigor lines may be possible (Riedl and others 1964), but studies are needed to understand genetic and environmental interactions with seed quality and cultivar adaptability.

Flowering and fruiting. Flowers are small, graygreen, and inconspicuous and are likely cross-pollinated by wind (Riedl and others 1964). The plants are dioecious or monoecious. Flowers bloom from June to August, depending on elevation and weather. Staminate flowers have a 4-parted calyx with 4 exerted stamens. Pistillate flowers have 2 styles emerging from between 2 united bracts. At maturity the bracts have formed fluffy white diaspores (seed-containing dispersal units) that decorate the fruiting spikes and function in seed dispersal, embryo protection, and in promoting the establishment and survival of the seedling (Booth 1988, 1990b). Bract hairs are 2 to 8 mm long in spreading tufts (figure 1). Each pair of bracts enclose an indehiscent, pubescent, 1-seeded fruit (utricle) (figure 2). The seedcoat is thin and transparent and is most easily discerned on naked imbibed or germinating seeds. Diaspores disperse in the fall or winter and collect in aggregations on the soil surface (figure 3). Plants may produce seeds the first

Figure I—Krascheninnikovia lanata, winterfat: fruiting spike.



Figure 2—*Krascheninnikovia lanata*, winterfat: cleaned seed.

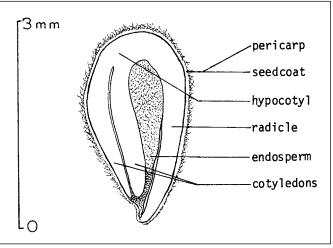


year and produce abundant crops annually (table 1). A 10-year-old stand has produced 78 to 90 kg/ha (70 to 80 lb/ac) of "fruit"

(diaspores) (Springfield 1974b). Good seed quality depends on the mother plant's maintaining transpiration rates during seed and diaspore development (Booth 1990a).

Seed collection and storage. Seeds are harvested by stripping the diaspores from the bushes or by cutting and drying the fruiting spikes. Harvest time is mid-September in Saskatchewan (Romo 1995) to mid-October or early November at lower latitudes (Strickler 1956; Wasser 1945; Wilson 1931). Mechanized harvest methods have been tried (Springfield 1974b), but most collectors have found it more efficient to hand-harvest. However, Majerus (2003) described harvesting winterfat seeds with a combine. Dry diaspores should be stored without threshing or other processing to prevent accelerated aging. Harvested material will contain unfilled diaspores, but there are no practical methods for separating these from the germinable diaspores (Allen and others 1987). Percentage diaspore fill may be determined by threshing small samples. This is quickly done using equipment described by Booth and Griffith (1984).

Figure 3—*Krascheninnikovia lanata*, winterfat: sectional schematic of diaspore (seed).



Winterfat seeds are orthodox in storage behavior but their viability decreases after 6 to 12 months at ambient conditions (Hilton 1941; Springfield 1968a,b; Wilson 1931). Viability is maintained longer when seeds are stored in sealed containers at 4 to 5 °C (Springfield 1968c, 1973, 1974a), but seedling vigor will continue to decrease (Booth and others 1999). To maintain seedling vigor during long-term storage (more than 6 months), winterfat diaspores should be held at –20 °C.

Germination. Diaspores germinate naturally during cold or cool weather. Seeds imbibe readily, and the rate and total weight gain vary by temperature (Bai and others 1999; Booth and McDonald 1994) and by oxygen concentration (Booth 1992). Holding imbibed diaspores at 0 to 5 °C will improve germination, germination rate, and seedling vigor of most seed lots (Booth 1992; Booth and Schuman 1983; Strickler 1956) though the vigor of fresh seeds (4 months after harvest) is unlikely to be affected by imbibition temperature (Bai and others 1998a; Booth and others 1999). Winterfat's capability to germinate at freezing temperatures is well documented (Booth 1987b; Hilton 1941; Wilson 1931; Woodmansee and Potter 1971) and is reported to allow winterfat to establish in stressful environments (Springfield 1968a; Workman and West 1967). Dettori and others (1984) measured germination of threshed seeds of 3 collections, including an Asian species, at 55 temperature combinations ranging from 0/0 to 40/40 °C. Germination occurred over a wide range of temperatures. but the optimum germination occurred most frequently at 0 to 5 °C alternating with 15 to 20°C. Allen and others (1987) noted evidence of increased mold growth with alternating temperatures and temperatures above 15 °C.

Table I— Krascheninnikovia lanata, winterfat: diaspore weights by source and harvest year

| | | | | Diaspor | es/weight | |
|--------------|-------------|--------------|-----|---------|-----------|----------|
| | | Years | Me | ean* | | Range |
| Source | Collections | harvested | /g | /oz | /g | /oz |
| Colorado | 3 | 1982, 84, 94 | 147 | 5.2 | 137–203 | 4.8–7. l |
| New Mexico | 3 | 1984 | 231 | 8.1 | 208-270 | 7.3–9.5 |
| Nevada | | 1983 | 175 | 6.2 | 175 | 6.2 |
| Saskatchewan | 1 | 1994 | 147 | 5.2 | 147 | 5.2 |
| Utah | 2 | 1982, 84 | 212 | 7.5 | 167–257 | 5.9-9.0 |
| Wyoming | 2 | 1994 | 177 | 6.2 | 173–181 | 6.1-6.4 |
| Total | 12 | _ | _ | _ | _ | _ |

Sources: Allen and others (1987), Booth (1994).

Germination is most suitably tested by imbibing diaspores at 0 to 5 °C for 4 or 5 days followed by incubation at 15 °C. A longer cold treatment, 6 to 15 days, may increase the germination rate and seedling vigor for some seedlots, especially those that are less than 3 months or more than 12 months after harvest. Seeds less than 3 months from harvest may require after-ripening (Springfield 1972). Germination is not affected by light (Hilton 1941) and is rapid at warm temperatures.

Nursery and field practice. In the past, it was considered important to thresh the seed from the diaspore to simplify seeding with mechanized equipment (Springfield 1974b). However, that practice is no longer recommended because the bracts aid in seedling establishment, and threshing damages the seeds (Booth 1984, 1989a&b, 1990b; Booth and Schuman 1983). Broadcasting diaspores results in good establishment in depressions, in litter, and in protected sites (Stevens and others 1977). Diaspores can also be sown with a cultipacker (Luke and Monsen 1984), with a hydroseeder (Pellant and Reichert 1984), as pelleted diaspores, and in seed tapes (Booth 1987a&b). Use of the casedhole punch seeder (Booth 1995) is effective and allows diaspores to be sown through fabric mulch. Natural establishment occurs with cool temperatures and high surface moisture and with a mat of diaspores on the soil surface (figure 3) (Booth 1987b, 1989a, 1990b; Gasto 1969; Wilson 1931; Woodmansee and Potter 1971). Fall-seeding is recommended (Zabek and Romo 1998). Under-snow germination produces vigorous seedlings and contributes to seeding success. Winterfat seeds and seedlings can show freeze-tolerance (Bai and others 1997a; Booth 1987b, 1989a; Hilton 1941; Stricker 1956; Woodmansee and Potter 1971), but reduced germination or loss of seedlings can also occur (Bai and others 1997b; Booth 1989a; Hodgkinson 1975; Stevens and others 1977). Ecotype, imbibition temperature, conditioning, and stage of growth are factors influencing seed and seedling freeze-tolerance (Bai and others 1997b; Booth 1989a; Hodgkinson 1975).

Winterfat can be transplanted as container-grown or bareroot plants. Shaw and Monsen (1984) recommended beds producing bareroot seedlings contain 167 to 222 seedlings/m² (15 to 20/ft²). These should be lifted as 1+0 stock in the spring before they break dormancy. Shaw and Monsen (1984) found that 93% of mechanically transplanted seedlings were alive after 5 growing seasons when these recommendations were followed.

Notes on nomenclature. The type specimen for winterfat was collected by the Lewis and Clark expedition "On the banks of the Missouri River, in open prairies" and was described as Diotis lanata by Pursh in 1814 (Pursh 1814). Moquin-Tendon (1840) placed the species in the genus Eurotia (Adanson 1763) and listed as synonyms Diotis, Axyris (Linnaeus 1753), Ceratoides (Gagnebin 1755), and Krascheninnikovia (Gueldenstaedt 1772). For more than 2 centuries, botanical authors followed Adanson or Meyer's emended interpretation of Adanson's description in major botanical works and in numerous papers dealing with winterfat description, value, management, ecology, and culture (Meyer 1933, as cited by Howell 1971). In 1964, Ball reapplied the name Krascheninnikovia (Tutin and others 1964). Subsequently, Howell (1971) applied Ceratoides to E. lanata, and Meeuse and Smit (1971) joined Tutin and others in using Krascheninnikovia. Chu, in his Flora of China, has also choosen to use Krascheninnikovia (Stutz 1995). A 1976 attempt by the Russian Grubov to conserve (retain the use of) the name Eurotia was rejected (Brummitt 1978).

^{*} Mean + SD = 198 + 15.8

^{† &#}x27;Immigrant'.

Although the International Code of Botanical Nomenclature was changed to allow such action, *Eurotia* was unfortunately not re-submitted for conservation (Wiersema 2000). North American authors have shown a disinclination to accept the procedural name change and some have continued to publish using the name *Eurotia*.

K. lanata has 1 subspecies, *subspinosa*, in southern Arizona (Kearny and Peebles 1960; Munz and Keck 1968) and 1 released cultivar, 'Hatch' (Stevens and Monsen 1988). Losina-Losinskaja (1930) defines 5 Eurasian species and Chu defines 7 (Stutz 1995).

References

- Allen PS, Meyer SE, Davis TD. 1987. Determining seed quality of winterfat [Ceratoides lanata (Pursh) J.T. Howell]. Journal of Seed Technology 11: 7–14.
- Asay KH. 1959. A study of *Eurotia lanata* [MS thesis]. Laramie: University of Wyoming. 34 p.

 Agustrina R. 1995. The influence of imbibition temperature on germination,
- Agustrina R. 1995. The influence of imbibition temperature on germination, mitochondria structures, and proteins of winterfat (*Ceratoides lanata* (Pursh) J.T. Howell) [PhD dissertation]. Laramie: University of Wyoming. 125 p.
- Bai Y, Booth DT, Romo JT. 1998a. Low temperature exotherm did not mark the death of hydrated winterfat (*Eurotia lanata* (Pursh) Moq.) seeds. Annals of Botany 81: 595–602.
- Bai Y, Booth DT, Romo JT. 1998b. Developmental stages of winterfat germinants related to survival after freezing. Journal of Range Management 51: 709–713
- Bai Y, Booth DT, Romo JT. 1999. Imbibition temperature affects winterfat (*Eurotia lanata* (Pursh) Moq.) seed hydration and cold-hardiness response. Journal of Range Management 52: 271–174.
- Booth DT. 1984. Threshing damage to radicle apex affects geotrophic response of winterfat. Journal of Range Management 37: 222–225.
- Booth DT. 1987a. Diaspores of rangeland plants: ecology and management. In: Frasier GW, Evans RA, eds. Proceedings, Symposium on Seed and Seedbed Ecology of Rangeland Plants; 1987 April 21–23; Tucson, AZ. Washington, DC: USDA Agricultural Research Service: 202–211.
- Booth DT. 1987b. Contributions to the reproductive autecology of winterfat [Eurotia lanata (Pursh) Moq] with notes on direct seeding methods [PhD dissertation]. Laramie: University of Wyoming. 187 p.
- Booth DT. 1988. Winterfat diaspore morphology. Journal of Range Management 41:351-337.
- Booth DT. 1989a. A model of freeze tolerance in winterfat germinants. In: Wallace A, Haferkamp MR, McArthur ED, comps. Proceedings, Symposium on Shrub Ecophysiology and Biotechnology; 1987 June 30–July 2; Logan, UT. Gen. Tech. Rep. INT-256. Ogden, UT: USDA Forest Service, Intermountain Research Station: 83–89.
- Booth DT. 1989b. Seedbed ecology of winterfat: cations in diaspore bracts and their effect on germination and early plant growth. Journal of Range Management 42: 178–182.
- Booth DT. 1990a. Seedbed ecology of winterfat: effects of mother-plant transpiration, wind stress and nutrition on seedling vigor. Journal of Range Management 43: 20–24.
- Booth DT. 1990b. Plant diaspore functions. Journal of Seed Technology 14: 61–73.
- Booth DT. 1992. Seedbed ecology of winterfat: imbibition temperature affects post-germination growth. Journal of Range Management 45: 159–164
- Booth DT. 1994. Unpublished data. Cheyenne, WY: USDA Agricultural Research Service.
- Booth DT. 1995. Cased-hole punch seeder: a tool for increasing plant diversity. Abstracts, 48th Annual Meeting of the Society for Range Management; 1995 January 14–20; Phoenix, AZ: 8.
- Booth DT, Griffith LW. 1984. Evaluation of air threshing for small lots of winterfat fruits. Journal of Range Management 37: 286–287.
- Booth DT, Haferkamp MR. 1995. Morphology and seedling establishment. In: Sosebee R, Bedunah DJ, eds. Management of grazing lands: importance of plant morphology and physiology to individual plant and community response. Denver: Society for Range Management. 239–290.
- Booth DT, Schuman GE. 1983. Seedbed ecology of winterfat: fruits versus threshed seeds. Journal of Range Management 36: 387–390.
- Booth DT, McDonald MB. 1994. Cation concentration in post-imbibed winterfat seeds as influenced by imbibition temperature. Journal of Range Management 47: 485–488.

- Booth DT, Agustrina R, Abernethy RH. 1999. Evidence of cell deterioration in winterfat seeds during refrigerated storage. Journal of Range Management 52: 290–295.
- Brummitt ŘK. 1978. Proposal 413.2232. Eurotia Adanson (1763) Chenopodiaceae vs. Axyris Linnaeus (1753). Taxon 27: 288.
- Coupland RT. 1950. Ecology of mixed prairie in Canada. Ecology Monographs 20: 271–315.
- Dettori ML, Ballitette HJ, Young JA, Evans RA. 1984. Temperature profiles for germination of two species of winterfat. Journal of Range Management 37: 218–222.
- Gasto JM. 1969. Comparative autecological studies of Eurotia lanata and Artiplex conferifolia [PhD dissertation]. Logan: Utah State University. 278 p.
- Hilton JW. 1941. Effects of certain macroecological factors on the germinability and early development of *Eurotia lanata*. Northwest Science 15: 86–91.
- Hodgkinson HS. 1975. Evaluation of winterfat (*Eurotia lanata*) in Washington. Journal of Range Management 28: 138–141.
- Howell JT. 1971. 'A new name for "winterfat". Wasmann Journal of Biology 29: 105.
- Hulten E. 1968. Flora of Alaska and neighboring territories. Stanford, CA: Stanford University Press. 1008 p.
- Jones Q, Barclay AS. 1972. Industrial raw materials from shrubs. In: McKell CM and others, eds. Proceedings, Wildland Shrubs: Their Biology and Utilization Symposium. 1971 July; Logan, UT. Gen. Tech. Rep. INT-1. Ogden, UT: USDA Forest Service, Intermountain Forest and Range Experiment Station: 101–108.
- Kearney TH, Peebles RH. 1960. Arizona flora. 2nd ed. Berkeley: University of California Press, 1085 p.
- Losina-Losinskaja A. 1930. Materials for the study of the genus Eurotia. Leningrad: News of the Soviet Academy of Sciences: 977–1007.
- Luke F, Monsen SB. 1984. Methods and costs for establishing shrubs on mined lands in southwestern Wyoming. In:Tiedemann AR, and others, comps. Proceedings, Symposium on the Biology of Atriplex and Related Chenopods; 1983 May 2–6; Ogden, UT. Gen. Tech. Rep. INT-172. USDA Forest Service, Intermountain Forest and Range Experiment Station: 286–291.
- Majerus M. 2003. Production and conditioning of winterfat seeds (Krascheninnikovia lanata). Native Plants Journal 4(1): 11–15.
- Meeuse ADJ, Smit AH. 1971. A new combination in *Krascheninnikovia*. Taxon 20: 644.
- Meyer CA. 1833. Ledebour. Flora Altaica 4: 239.
- Moquin-Tendon C. 1840. Chenopodearum Monographica Enumaratio.
 Paris.
- Moyer JL, Lang RL. 1976. Variable germination response to temperature for different sources of winterfat seed. Journal of Range Management 29: 320–321.
- Munz PA, Keck DD. 1968. A California flora. Berkeley: University of California Press. 1681 p.
- Nelson A. 1905. Wyoming forage plants and their chemical composition. Bull. 65. Laramie: Wyoming Agricultural Experiment Station.
- Nelson JL. 1962. Selection and improvement of *Eurotia lanata* [MS thesis]. Laramie: University of Wyoming. 62 p.
- Pellent M, Reichert L. 1984. Management and rehabilitation of a burned winterfat community in southwestern Idaho. In: Tiedemann AR, and others, comps. Proceedings, Symposium on the Biology of *Atriplex* and Related Chenopods; 1983 May 2–6; Provo, UT. Gen. Tech. Rep. INT-172. Ogden, UT: USDA Forest Service, Intermountain Forest and Range Experiment Station: 281–285.
- Plummer AP, Christensen DR, Monsen SB. 1968. Restoring big-game range in Utah. Pub. 68-3. Salt Lake City: Utah Division of Fish and Game. 183 p.

- Pursh F. 1814. Flora Americae Septentrionalis. 2nd ed. London: James Black, and Son. 751 p.
- Riedl WA, Asay KH, Nelson JL, Delwar GM. 1964. Studies of *Eurotia lanata* (winterfat). Bull. 425. Laramie: Wyoming Agricultural Experiment Station. 18 p.
- Romo Jt. 1995. Personal communication. Saskatoon: University of Saskatchewan.
- Shaw, N, Monsen, SB. 1984. Nursery propagation and outplanting of bareroot chenopod seedlings. In:Tiedemann AR, and others, comps. Proceedings, Symposium on the Biology of Atriplex and Related Chenopods; 1983 May 2–6; Ogden, UT. Gen. Tech. Rep. INT-172. Ogden, UT: USDA Forest Service, Intermountain Forest and Range Experiment Station: 25 1–260.
- Springfield HW. 1968a. Germination of winterfat seeds under different moisture stresses and temperatures. Journal of Range Management 21: 314–316.
- Springfield HW. 1968b. Age and year of collection affect germination of winterfat seeds. Res. Note RM-112. Fort Collins, CO: USDA Forest Service, Rocky Mountain Forest and Range Experiment Station. 2 p.
- Springfield HW. 1968c. Cold storage helps winterfat seeds retain viability. Journal of Range Management 21: 401–402.
- Springfield HW. 1972. Winterfat seeds undergo after-ripening. Journal of Range Management 25: 479–480.
- Springfield HW. 1973. Winterfat fruits and seeds retain high viability 3 years in cold storage. Res. Note RM-233. Fort Collins, CO: USDA FS, Rocky Mountain Forest and Range Experiment Station. 3 p.
- Springfield HW. 1974a. Winterat seeds viable after 8 years refrigerated storage. Journal of Range Management 27: 78.
- Springfield HW. 1974b. Eurotia lanata (Pursh) Moq., winterfat. In: Schopmeyer, CS, tech. coord. Seeds of woody plants in the United States. Agric. Handbk. 450. Washington, DC: USDA Forest Service: 398–400.
- Strickler GSS. 1956. Factors affecting the growth of white-sage (*Eurotia lanata* (Pursh) Moq.) [MS thesis]. City: University of Nevada. 125 p.

- Stevens R, Monsen SB. 1988. 'Hatch' winterfat: a quality shrub for ranges and wildlands. Rangelands 10: 104–105.
- Stevens R, Giunta BC, Jörgensen KR, Plummer AP. 1977. Winterfat (*Ceratoides lanata*). Pub. 77-2. [Salt Lake City]: Utah State Division of Wildlife Resources. 41 p.
- Stutz H. 1995. Personal communication. Provo, UT: Brigham Young University.
- Tutin TG, Heywood VH, Burgess NA, Valentine DH, Walters SM, Webb DA, Ball PW, Chater AO, eds. 1964. Flora Europaea Volume 1. Cambridge UK: Cambridge University Press. 464 p.
- Wasser CH. 1945. High protein content makes winterfat valuable forage for Colorado ranges. Colorado Farm Bulletin 7: 6–7, 13.
- Welsh SL. 1974. Anderson's flora of Alaska. Provo, UT: Brigham Young University Press. 724 p.
- Wiersema J. 2000. Personal communication. Beltsville, MD: USDA Agricultural Research Service.
- Wilson CP. 1931. The artificial reseeding of New Mexico ranges. Bull. 189. New Mexico Agricultural Experiment Station.
- Woodmansee RG, Potter LD. 1971. Natural reproduction of winterfat (Eurotia lanata) in New Mexico. Journal of Range Management 24: 24–30.
- Workman JP, West NE. 1967. Germination of *Eurotia lanata* in relation to temperature and salinity. Ecology 48: 659–661.
- Workman JP, West NE. 1969. Ecotypic variation of Eurotia lanata populations in Utah. Botanical Gazette 130: 26–35.
- Zabek C, Romo JT. 1995. Seed-seedbed ecology and establishment of winterfat. In: Romo JT, project leader: Seedbed requirements and cold tolerance of winterfat seedlings: a adapted forage for the Canadian Prairies. Prog. Rep. 3. Saskatoon: University of Saskatchewan, Department of Crop Science and Plant Ecology: 7–15.

Fabaceae—Pea family

Laburnum Medik.

laburnum

Paula M. Pijut

Dr. Pijut is a research plant physiologist at the USDA Forest Service's North Central Research Station, Hardwood Tree Improvement and Regeneration Laboratory, West Lafayette, Indiana

Growth habit, occurrence, and use. The genus Laburnum includes 4 species of deciduous trees and shrubs native to central and southern Europe (Krüssmann 1984; LHBH 1976; Scheller 1974). Laburnum species have been cultivated for centuries, primarily for ornamental purposes. Laburnum arches and walks are a popular feature in many large gardens (Wasson 2001). The species is adaptable to many soil types, including limestone, but prefers welldrained soil and light shade (Dirr 1990; Krüssmann 1984; Rudolf 1974). All parts of the plant, particularly the seeds, are poisonous (Krüssmann 1984; LHBH 1976). Seeds and other parts of the plant contain the alkaloid cytisine, which can be fatal to humans and animals (Dirr 1990; Greinwald and others 1990; Leyland 1981). The 2 species and a hybrid of interest are described in table 1.

Scotch laburnum is a small tree with a short, sturdy trunk and flat to round-topped crown; it is considered to be the superior garden species (Dirr 1990). Common laburnum tends to be a low branched, bushy, wide-spreading tree (Dirr 1990; LHBH 1976). Waterer laburnum, a natural hybrid between Scotch and common laburnums, is a distinctly upright, oval to round-headed small tree or shrub (Dirr 1990). The foremost laburnum in cultivation today is Waterer laburnum 'Vossii', a superior tree with dense habit,

racemes up to 60 cm in length, and a tolerance of alkaline soils (Dirr 1990; Krüssmann 1984).

Flowering and fruiting. The perfect, ornate, golden yellow flowers are 1.9 cm long and are borne on 15- to 25-cm pendulous racemes; Scotch laburnum has racemes that are 25 to 38 cm (Dirr 1990). Flowers bloom from May to June, and the flowers of Scotch laburnum and Waterer laburnum 'Vossii' are fragrant (Hillier 1991; Krüssmann 1984). The fruit is a brown legume (pod), 5.1 to 7.6 cm long, with black seeds (figures 1 and 2) (Rudolf 1974). The legume of Scotch laburnum is winged, forming a knifelike edge (Dirr 1990). The seeds are tardily dehiscent, ripening from late August to October (Rudolf 1974). Each legume contains several black seeds (only 1 or 2 for Waterer laburnum 'Vossii'), and good seedcrops are borne annually (Krüssmann 1984; Rudolf 1974).

Collection of fruits; extraction, cleaning, and storage of seeds. Legumes should be harvested from the trees beginning in September through November and spread out on flats in a shed or loft with good air circulation to dry (Macdonald 1986; Rudolf 1974). Newspaper should be placed over the legumes to prevent the seeds from being ejected away from the flats. Seeds are extracted by breaking the legumes by hand or by machine threshing (Macdonald

| Scientific name & synonym(s) | Common name(s) | | Growth habit | Height at maturity (m) | Year first cultivated |
|--|--|---|-----------------|------------------------|-----------------------|
| Laburnum alpinum (Mill.) J. Presl. | Scotch laburnum, alpine goldenchain | S Alps, N Apennines, NW Yugoslovia, S | Tree | 6.1 | 1596 |
| L. anagyroides Medik. L. vulgare Bercht. & Presl. | common laburnum, goldenchain tree | Slovakia & Czech Republic, & Central & S Europe | Tree | 6.1–9.1 | 1560 |
| L. x watereri (Kirchn.) Dipp. L. alpinum x L. anagyroides | Waterer laburnum, goldenchain tree | Observed (1856) wild in Tyrol & Switzerland, now in cultivation | Tree/shrub | 3.7–4.6 | 1875 |

Laburnum • **631**

Figure 1—*Laburnum anagyroides*, common laburnum: legume (**top**) and exterior view of a seed (**bottom**).


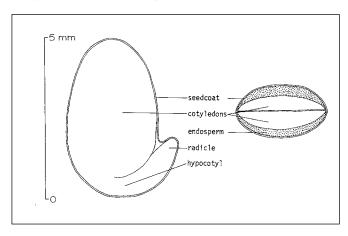


Figure 2—Laburnum anagyroides, common laburnum: longitudinal section through a seed.



1986). The seeds and debris are separated by sieving or by using a directed flow of air. About 45 kg (100 lb) of legumes will yield about 11 kg (25 lb) of cleaned seeds (Rudolf 1974). The following values for number of cleaned seeds per weight for laburnum species have been found: Scotch laburnum, 31,966 to 35,004/kg (14,500 to 15,878/lb); common laburnum, 35,273 to 37,478/kg (16,000 to 17,000/lb); and Waterer laburnum, 40,917/kg (18,560/lb); with 85% germination and 90 to 99% purity, depending upon cleaning techniques (Allen 1994). The dried legumes may be stored overwinter in sacks placed in a dry shed or loft. Seeds stored dry in sacks will retain good viability for 2 years (Dirr and Heuser 1987; NBV 1946, cited by Rudolf 1974).

Pregermination treatments. Laburnum seeds do not germinate readily unless the impermeable, hard seedcoat is ruptured by mechanical or sulfuric acid scarification. Mechanical scarification of common laburnum seeds resulted in 99% germination (Stilinovic and Grbic 1988). Dirr and Heuser (1987) reported that 30 to 60 minutes of sulfuric acid treatment resulted in good germination. A sulfuric acid treatment for 80 minutes and storage for at least 8 months improved germination rates for common laburnum (Laroppe and others 1996). A 2-hour sulfuric acid treatment resulted in 68% (Scotch laburnum) and 100% (Waterer laburnum) germination (Dirr and Heuser 1987). Seeds of Waterer laburnum that were collected when the seedcoat was soft (late July in Boston, Massachusetts) and left "as is" or punctured with a needle produced uniform germination in 5 days (Dirr and Heuser 1987).

Germination tests. Testing prescriptions of the International Seed Testing Association (ISTA 1993) call for mechanical scarification by piercing or by removing a piece of the testa at the cotyledon end and soaking seeds in water for 3 hours before testing them at alternating 20/30 °C for 21 days on germination paper. An alternative method is to scarify seeds by soaking them in concentrated sulfuric acid for 1 hour, washing, and germinating as above (ISTA 1993). Tests of treated seeds can also be done at a constant 20 °C for 14 days, and light is not required (Rudolf 1974). Germination rates averaged about 80% in 7 days, and percentage germination about 86% in more than 12 tests (NBV 1946; Schubert 1955, cited by Rudolf 1974).

Nursery practice and seedling care. Scarified seeds may be sown broadcast or in drills in late spring at a rate of 150 to 200/m² (14 to 19/ft²) for lining-out stock and 100 to 150/m² (9 to 14/ft²) for rootstocks (Macdonald 1986). The seeds are covered with 6 mm (¹/₄ inch) of soil. Field-planting has been done with 2+0 stock (Rudolf 1974). This species can also be propagated by layering and rooting hardwood cuttings taken during the fall and late winter; cultivars are propagated by grafting or budding onto laburnum seedling rootstocks (Dirr and Heuser 1987; Hartmann and others 1990; LHBH 1976; Macdonald 1986; Whalley and Loach 1981, 1983). Micropropagation of Waterer laburnum 'Vossii' has been reported, but plants cultured *in vitro* have slowed growth as compared to plants multiplied by grafting (Gillis and Debergh 1992).

References

- Allen DH. 1994. Personal communication. Sandwich, MA: F.W. Schumacher Co.
- Dirr MA. 1990. Manual of woody landscape plants: their identification, ornamental characteristics, culture, propagation, and uses. Champaign, IL:
- Stipes Publishing Company. 1007 p.

 Dirr MA, Heuser CW Jr. 1987. The reference manual of woody plant propagation: from seed to tissue culture. Athens, GA: Varsity Press. 239 p.
- Gillis Š, Debergh P. 1992. Preliminary results on micropropagation of Laburnum watereri 'Vossii'. Mededlingen van de Faculteit Landbouwwetenschappen Rijksuniversiteit Gent 57(4a): 1553–1555.
- Greinwald R, Bachmann P, Witte L, Czygan FC. 1990. Cytiśine-12-carboxyethylester, a quinolizidine alkaloid from Laburnum watereri and its occurrence in the leguminosae. Phytochemistry 29(1): 3553-3554.
- Hartmann HT, Kester DE, Davies FT. 1990. Plant propagation: principles and practices. Englewood Cliffs, NJ: Prentice Hall. 647 p.
- Hillier Nurseries (Winchester) Ltd. 1991. The Hillier manual of trees and shrubs. Melksham, Wiltshire: Redwood Press Ltd. 704 p.
- ISTA [International Seed Testing Association]. 1993. International rules for seed testing: rules 1993. Seed Science & Technology 21 (Suppl.): 1–259.
- Krüssmann G. 1984. Manual of cultivated broad-leaved trees and shrubs. Volume 2, E-Pro. Beaverton, OR: Timber Press. 445 p.
- Laroppe E, Muller C, Boulet-Gercourt B. 1996. Levee de dormance des graines de trios legumineuses arbores [Breaking dormancy of three leguminous tree species]: Robinia pseudoacacia, Laburnum anagyroides, and Cytisus scoparius. Foret Entreprise 109: 47-51.
- Leyland A. 1981. Laburnum (Cytisus laburnum) poisoning in two dogs. Veterinary Record 109(13): 287.

- LHBH [Liberty Hyde Bailey Hortorium]. 1976. Hortus third: a concise dictionary of plants cultivated in the United States and Canada. New York: Macmillan. 1290 p. Macdonald B. 1986. Practical woody plant propagation for nursery
- growers. Portland, OR: Timber Press. 669 p.
- NBV [Nederlandsche Boschbouw Vereeniging]. 1946. Boomzaden: Handleiding inzake het oogsten, behandelen, bewaren en uitzaaien van boomzaden [in Dutch]. Wageningen, The Netherlands: Ponsen and Looijen. 171 p.
- Rudolf PO. 1974. Laburnum anagyroides, laburnum. In: Schopmeyer CS, tech. coord. Seeds of woody plants in the United States. Agric. Handbk. 450. Washington, DC: USDA Forest Service: 476–477.
- Scheller VH. 1974. Die Bestimmungsmerkmale der kultivierten Laburnum-Arten. Mitteilungen der Deutschen Dendrologischen Gesellschaft 67:
- Schubert J. 1955. Zür Prüfung hartschaligen Saatgutes von Robinia pseudoacacia L. Archiv für Forstwesen 4 (2/3): 241–269.
- Stilinovic S, Grbic M. 1988. Effect of various presowing treatments on the germination of some woody ornamental seeds. Acta Horticulturae 226(1): 239–245.
- Wasson E. 2001. Trees and shrubs: illustrated A–Z of over 8500 plants. Willoughby, NSW, Australia: Global Book Publishing. 928 p.
- Whalley DN, Loach K. 1981. Rooting of two genera of woody ornamentals from dormant, leafless (hardwood) cuttings and their subsequent establishment in containers. Journal of Horticultural Science 56(2): 131-138.
- Whalley DN, Loach K. 1983. Establishment in containers of woody ornamentals propagated from dormant leafless cuttings. Combined Proceedings of the International Plant Propagators' Society 32: 186-199.

633 Laburnum

Lythraceae—Loosestrife family

Lagerstroemia L. crape-myrtle

Jean-Jacques B. Dubois and Frank A. Blazich

Dr. Dubois is a plant physiologist at the USDA Agricultural Research Service's Plant Science Research Unit, Raleigh, North Carolina; Dr. Blazich is alumni distinguished graduate professor of plant propagation and tissue culture at North Carolina State University's Department of Horticultural Science, Raleigh, North Carolina.

Occurrence, growth habit, and uses. There are about 55 species in the crape-myrtle genus—*Lagerstroemia*. They are indigenous primarily to the Asian and Pacific island tropics but also occur in China, India, Korea, Japan, and Australia (Bärner 1962; LHBH 1976). Many are important timber species, producing wood of quality suitable for cabinetry and construction that is also highly resistant to decay and destructive insects (Bärner 1962; Howard 1948). Three species are cultivated in North America, all for their horticultural interest (table 1).

One species of crape-myrtle, Lagerstroemia indica L., and its hybrids with L. fauriei Koehne—both of which are called crape-myrtle—are used widely in landscape plantings in warmer parts of the continental United States, particularly the South. Lagerstroemia indica is indigenous to China, whereas L. fauriei was introduced in 1956 by Creech (1958, 1985) from seeds collected on Yakushima Island, Japan. Many cultivars have been named, including a few of strict L. fauriei parentage (Dirr 1998; Egolf and Andrick 1978; Raulston and Tripp 1995). Cultivars of crape-myrtles are typically cold hardy to USDA Zone 7, but some cultivars have withstood temperatures of -23 °C without injury (Egolf 1990b). There have been reports of tropical species, particularly Queen's crape-myrtle, growing in frost-free portions of the United States corresponding to USDA Zones 10 and 11 (Egolf and Andrick 1978; Everett 1981; Menninger 1962).

Crape-myrtles are deciduous trees or shrubs exhibiting considerable variability in height; they range from 0.9 to 10 m tall, with occasional specimens reaching 14 m (Dirr 1998; Egolf and Andrick 1978). They are observed commonly as upright, multi-stemmed plants, the bottom third to half devoid of leaves, generally exposing very handsome, sinuate trunks (Dirr 1998; Egolf and Andrick 1978). The crown is variably rounded to vase-shaped. Queen's crape-myrtle may reach 24 m in height in the United States and 30 m in the Asian tropics (Chudnoff 1980).

As a result of their ornamental attributes, crape-myrtles are used extensively as landscape plants. Due to their broad range of heights, they can be observed growing as specimen plants, hedges, mass plantings, or lining streets and alleys (Dirr 1998; Egolf 1981a&b, 1986a&b, 1987a&b, 1990a&b). Crape-myrtles have also been maintained successfully as herbaceous perennials by annual hard pruning to the ground, and they are treated as herbaceous plants where winter temperatures are low enough to kill aerial portions without injuring the roots (Everett 1981; Huxley 1992). Although widely adaptable, crape-myrtles grow best in full sun and in heavy loam to clay soils with a pH of 5.0 to 6.5 (Egolf 1981a&b, 1986a&b, 1987a&b, 1990a&b; Egolf and Andrick 1978). Crape-myrtles are not grown in the United States for timber use.

| Scientific name & synonym(s) | Common name(s) | Occurrence |
|--|---|--|
| L. fauriei Koehne | crape-myrtle, crapemyrtle | Yakushima Island, Japan |
| L. elegans Wallich ex Paxt. | crape-myrtle, crapemyrtle | China, Vietnam, Himalayan region, & Japan |
| L. speciosa (L.) Pers. L. flos-reginae Retz. | Queen's crape-myrtle, pride-of-India | India, Burma, Sri Lanka, Malayan Peninsula, & Australia |

Geographic races and hybrids. Various crape-myrtle species hybridize readily. Beginning in 1962, the United States National Arboretum pursued an extensive program of crape-myrtle breeding and selection, under the direction of Egolf (Egolf and Andrick 1978). Between 1981 and 1990, the National Arboretum released 20 cultivars of crapemyrtle, most of them selections of complex crosses between L. indica and L. fauriei (Egolf 1981a&b, 1986a&b, 1987a&b, 1990a&b). These cultivars combine successfully the superior flowering attributes of L. indica with resistance to mildew—Erysiphe lagerstroemiae E. West—of L. fauriei (Egolf 1981a&b, 1986a&b, 1987a&b, 1990a&b; Mizel and Knox 1993). Several also display the exceptional and colorful, exfoliating bark of L. fauriei, as well as outstanding fall foliage color (Dirr 1998; Egolf 1981a&b, 1986a&b, 1987a&b, 1990a&b).

Flowering and fruiting. Spectacular flowering is the trait that most often justifies use of crape-myrtles as landscape plants. The red, white, pink, or purple flowers, each 1.5 to 5.0 cm in diameter, are produced in 12- to 44-cm-long tapered panicles, each comprising 25 to 500 flowers. The flowers are perfect, 6-petaled, and distinctively crinkled. Stamens are numerous, as are ovules (Egolf 1990b; Egolf and Andrick 1978; LHBH 1976). The inflorescences are terminal and prominently displayed at the end of the current year's growth. Flowering occurs from June to September in the mid-Atlantic states and the Southeast, with some variability between cultivars. Many cultivars have extended flowering periods, lasting up to 3 ½ months (Dirr 1998; Egolf and Andrick 1978). Fruits are globose, dehiscent, 6-valved capsules, 5 to 15 mm in diameter, that reach maturity in the fall and persist through the winter (figure 1). Each capsule contains 20 or more winged seeds. Seeds are 7 to 11 mm long (figures 2 and 3) (Egolf and Andrick 1978; LHBH 1976).

Collection of fruits, seed extraction, cleaning, and storage. Published information on fruit collection and seed extraction of crape-myrtles is generally lacking, but the capsules should be dried for seed extraction. Dirr and Heuser (1987) placed mature fruits in paper bags for drying, followed by shaking to remove seeds. No information is available currently regarding proper storage conditions to maintain viability, but the seeds appear to be orthodox in storage behavior, indicating that low seed moisture and temperatures would be sufficient for storage. In India, Queen's crape-myrtle seeds average 150,000 to 175,000/kg (68,000 to 79,400/lb) (Khullar and others 1991).

Figure I—*Lagerstoemia* indica, crape-myrtle: open fruit (capsule).



Figure 2—Lagerstoemia indica, crape-myrtle: seeds.

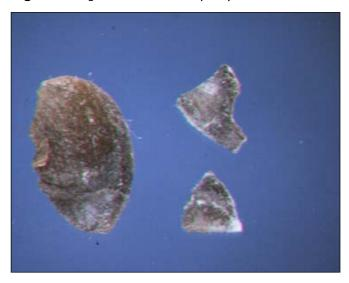
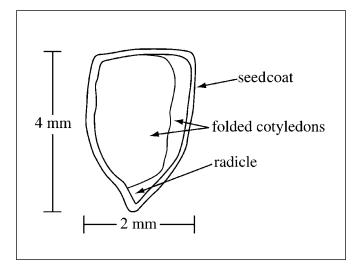


Figure 3—*Lagerstoemia indica*, crape-myrtle: longitudinal section of a seed.



Lagerstroemia • 635

Pregermination treatments and germination tests.

Seeds germinate readily without pretreatment, although stratification (moist prechilling) for 1 month at 4 °C is sometimes advised to synchronize germination (Dirr and Heuser 1987; Raulston and Tripp 1995). There are no officially prescribed test procedures for this genus. However, Babele and Kandya (1986) demonstrated that tetrazolium staining is a reliable and rapid technique for determining seed viability of L. parviflora Roxb.

Nursery practice, and seedling care. Egolf and Andrick (1978) reported that without stratification, seeds sown at 15 °C germinated within 10 days. They recommended that seedlings be transplanted into individual pots shortly after emergence and then fertilized lightly. In a warm

greenhouse, such seedlings will make rapid growth, and often bloom the first summer from a December or January sowing. Dirr (1998) reported that germination occurs in 2 to 3 weeks for seeds sown immediately following collection in January. Seedling populations of crape-myrtles, whether of hybrid origin or not, are noted for heterogeneity in height, flower color, floriferousness, and cold hardiness.

At present, commercial propagation of crape-myrtles is primarily by stem cuttings. Softwood, hardwood, or root cuttings have been used successfully (Dirr and Heuser 1987; Egolf 1990b; Egolf and Andrick 1978; Hartmann and others 2002). Micropropagation techniques have also been reported (Yamamoto and others 1994; Zhang and Davies 1986).

References

- Babele GS, Kandya AK. 1986. Use of TTC for rapid testing of the viability of Lagerstroemia parviflora (Roxb.) seeds. Journal of Tropical Forestry 2(3): 226-231.
- Die Nutzhölzer der Welt. Volume 3. Weinheim, Germany: Bärner J. 1962. Verlag von J. Cramer. 803 p.
- Chudnoff M. 1980. Tropical timbers of the world. Madison, WI: USDA Forest Service, Forest Products Laboratory. 831 p. [reprinted in 1984 as Agric. Handbk. 607. Washington, DC: USDA Forest Service].
- Creech JL. 1958. Exploring southern Japan for ornamental plants. National Horticultural Magazine 37(2): 75-94.
- Creech JL. 1985. The National Árboretum does more than gather seeds. American Nurseryman 161(2):81-82.
- Dirr MA. 1998. Manual of woody landscape plants: their identification, ornamental characteristics, culture, propagation and uses. Champaign, IL: Stipes Publishing Company. 1187 p.
- Dirr MA, Heuser CW Jr. 1987. The reference manual of woody plant propagation: from seed to tissue culture. Athens, GA: Varsity Press. 239 p.
- Egolf DR. 1981a. 'Muskogee' and 'Natchez' Lagerstroemia. HortScience 16(4): 576-577.
- Egolf DR. 1981b. 'Tuscarora' Lagerstroemia. HortScience 16(6): 788-789. Egolf DR. 1986a. 'Tuskegee' Lagerstroemia. HortScience 21(4): 1078–1080.
- Egolf DR. 1986b. 'Acoma', 'Hopi', 'Pecos', and 'Zuni' Lagerstroemia. HortScience 21(5): 1250-1252.
- Egolf DR. 1987a. 'Bìloxi', 'Miami', and 'Wichita' Lagerstroemia. HortScience 22(2): 336-338.
- Egolf DR. 1987b. 'Apalachee', 'Comanche', 'Lipan', 'Osage', 'Sioux', and 'Yuma' Lagerstroemia. HortScience 22(4): 674-677.
- Egolf DR. 1990a. 'Caddo' and 'Tonto' Lagerstroemia. HortScience 25(5): 585-587.
- Egolf DR. 1990b. 'Choctaw' Lagerstroemia. HortScience 25(8): 992–993.

- Egolf DR, Andrick AO. 1978. The Lagerstroemia handbook/checklist. Los Angeles: American Association of Botanical Gardens and Arboreta. 72 p. Everett TH. 1981. The New York Botanical Garden illustrated encyclopedia of horticulture. Volume 5. New York: Garland Publishing. 353 p.
- Hartmann HT, Kester DE, Davies Jr. FT, Geneve RL. 2002. Hartmann and Kester's plant propagation: principles and practices. 7th ed. Upper Saddle River, NJ: Prentice Hall. 880 p.
- Howard AL. 1948. A manual of the timbers of the world. London:
- Macmillan. 751 p. Huxley A., ed. 1992. The new Royal Horticultural Society dictionary of gardening. Volume 3. London: Macmillan. 790 p.
- Khullar P, Thapliyal RC, Beniwal BS, Vakshasya RK, Sharma A. 1991. Forest seed. Dehra Dun, India: Indian Council of Forestry Research & Education.
- LHBH [Liberty Hyde Bailey Hortorium]. 1976. Hortus third: a concise dictionary of plants cultivated in the United States and Canada. 3d ed. New York: Macmillan. 1290 p.
- Menninger EA. 1962. Flowering trees of the world for tropics and warm climates. New York: Hearthside Press. 336 p.
- Mizel III RF, Knox GW. 1993. Susceptibilty of crape myrtle, Lagerstroemia indica, to the crape myrtle aphid (Homoptera: Aphidae) in North Florida. Journal of Entomological Science 28(1): 1-7.
- Raulston JC, Tripp KE. 1995. The year in trees. Portland, OR: Timber Press.
- Yamamoto T, Uhara T, Takemasa K, Shimizu Y, Matsumoto A. 1994. Micropropagation of crape myrtle (Lagerstroemia indica L.). Combined Proceedings of the International Plant Propagators' Society 44: 254–258.
- Zhang ZM, Davies Jr. FT. 1986. In vitro culture of crape myrtle. HortScience 21(4): 1044-1045.

Pinaceae—Pine family

Larix P. Mill.

larch

Raymond C. Shearer

Dr. Shearer is a research forester at the USDA Forest Service's Rocky Mountain Research Station Forestry Sciences Laboratory, Missoula, Montana

Occurrence. The larches—Larix P. Mill.—of the world are usually grouped into 10 species that are widely distributed over much of the mountainous, cooler regions of the Northern Hemisphere (Hora 1981; Krüssmann 1985; Ostenfeld and Larsen 1930; Rehder 1940; Schmidt 1995). Some species dominate at the northern limits of boreal forests and others occur above subalpine forests (Gower and Richards 1990). Seven species are included (table 1)—the others, Master larch (L. mastersiana Rehd. & Wils.), Chinese larch (L. potaninii Batal.), and Himalayan larch (L. griffithiana (Carr.))—are rarely planted in the United States. All species (except possibly Himalayan larch) are hardy in the United States (Bailey 1939). However, the seeds should come from a site with comparable conditions,

as demonstrated at the Wind River Arboretum in southwestern Washington, where 7 larch species, some with several varieties, and 1 hybrid were planted from 1913 to 1939 (Silen and Olson 1992). European larches there are doing better than Asian species in this warm, moist Washington state climate. The native western larch specimens from more continental climates with lower humidity are doing poorly. In 1992, a larch arboretum containing all species, several varieties, and 3 hybrids of larch was established at Hungry Horse, Montana, within the natural range of western larch (Shearer and others 1995).

Growth habit. Larix is one of the few conifer genera with deciduous needles. The trees are valued for their light green hues in the spring and shades of yellow to gold in the

| Scientific name & synonym(s) | Common name(s) | Occurrence |
|--|---|--|
| L. decidua P. Mill. L. europaea DC. L. larix Karst | European larch | Mtns of central Europe up to about 2,500 m; widely planted throughout Europe & NE US (43–54°N & 7–27°E) |
| L. gmelinii (Rupr.) Rupr. L. dahurica Turcz. ex Trautv. L. cajanderi Mayr | Dahurian larch | È Siberia to NE Chińa & Sakhalin; limited planting in N Europe, Canada, & NE US (35–72°N & 89–82°E) |
| L. kaempferi (Lamb.) Carr. L. leptolepis (Sieb. & Zucc.) Gord. L. japonica Carr. | Japanese larch | Japan, usually from 1,220–2,440 m; planted in N Europe, Asia, & E US (35–37°N & 138–143°E) |
| L. laricina (Du Roi) K. Koch | tamarack, eastern larch, American larch, hackmatack | Newfoundland & W along tree line to Alaska; SE through NE British Columbia to Great Lakes region, E to New England; local in NW Virginia & W Maryland (41–68°N & 51–158°W) |
| L. Iyallii Parl. | subalpine larch, alpine larch, tamarack | High mtns of SW Alberta, SE British Columbia, N central Washington, N Idaho, & W Montana (45–52°N & 116–124°W) |
| L. occidentalis Nutt. | western larch, hackmatack, Montana larch, mountain larch, tamarack, western tamarack | W Montana to E Oregon [®] & Washington & S British Columbia (43–52°N, 117–124°W |
| L. sibirica Ledeb. L. russica (Endl.) Sabine ex Trautv. L. europaea var. sibirica (Ledeb.) Loud. | Siberian larch, Russian larch | NE Russia &W Siberia; limited planting in N US & Canada (45–72°N & 36–112°E) |

Larix • **637**

fall. Branching is usually pyramidal with spreading branches (Hora 1981). Maximum height for the 10 species ranges widely, influenced by elevation and site conditions. Subalpine and Chinese larches often grow at or near timberline and mature trees may reach only 7 to 13 m in height (Krüssmann 1985). The tallest known subalpine larch, as reported by Arno and Habeck (1972), grows on a protected, favorable site and reached 46 m. Western larch, tallest of the world's larch species, can reach about 61 m (Schmidt and others 1976; Schmidt and Shearer 1990).

Use. Of the 3 American species, tamarack and western larch are used for reforestation. Because of its rot resistance, larch wood is especially valuable for posts, transmission poles, railroad ties, and mine props. Most larches are now recognized as important for timber production, habitat or food for wildlife, watershed protection, environmental forestry, and also for ornamental purposes (Rudolf 1974). Venetian turpentine can be obtained by tapping larches; a water-soluble trisaccharide sugar melecitose is extracted from wood chips (Dallimore and Jackson 1967; Hora 1981). Probably because of this high sugar content, black bears— Ursus americanus cinnamomum—often seek out vigorous young pole-size western larch in late spring and feed on the inner bark and cambium, usually on the lower 1 to 2 m of the trees (Schmidt and Gourley 1992). Often the trees are girdled and die; partially girdled trees frequently produce large cone crops following damage (Shearer and Schmidt 1987).

Genetics. Larch species vary widely in growth rates, cold hardiness, form, pest resistance, and other characteristics. This variability is often under strong genetic control and genetic gain is expected through tree improvement efforts (Eysteinsson and Greenwood 1995). Winter hardiness, change in foliage color, and cessation of height growth of Japanese larch were correlated with latitude of provenance origin, but date of bud flush was not (Toda and Mikami 1976). Further, branching habit, stem crookedness, spiral grain, and disease susceptibility varied between provenances. Genetic variation of tamarack throughout its range is comparable to other species of woody plants with extensive ranges (Cheliak and others 1988). Based on genetic differences in total height and survival of 210 clones of 5-year-old vegetatively propagated tamarack in central New Brunswick, Park and Fowler (1987) believed that clonal forestry was a good option for this species. Farmer and others (1993) also showed genetic variation in height of tamarack was related to rate and duration of shoot elongation and from differences in late-season elongation.

Conversely, low genetic variation occurs among populations of western larch for growth, phenology, and cold hardiness (Rehfeldt 1982) compared with other Rocky Mountain conifers. Rehfeldt (1983) identified an 11% variation associated with the elevation of the seed source and recommended that seedlots not be transferred more than ± 29 m or ± 2 contour bands. Based on genetic variation in allozymes of western larch seeds, Fins and Seeb (1986) cautioned transferring seeds from eastern Washington to north Idaho and recommended that seedlots for planting should include seeds from a diversity of locations within an area. Hall (1985) concluded that yields of cones and seeds from interspecific and intraspecific crosses and open-pollinated seeds of European larch were reduced in hybrid crosses compared to non-hybrid crosses. Wide variation in yield suggests that both genetic and environmental factors are important in controlling yield of seeds.

Hybrids. Larches hybridize readily (Rudolf 1974; Lewandowski and others 1994; Young and Young 1992), and geographic isolation is a major factor for lack of hybridization. Natural hybrids of western and subalpine larches occur where their ranges overlap (Carlson and Blake 1969; Carlson and others 1990). Seeds from natural hybrid trees closely resemble those of western larch (Carlson and Theroux 1993). Reciprocal cross pollinations between western and subalpine larches were successful, and germination of seeds from these crosses was higher than that of seeds from either parent (Carlson 1994).

L. kaempferi \times decidua, known as *L.* \times eurolepis A. Henry and commonly called Dunkeld larch, originated about 1900. It has been planted extensively in northwestern Europe and to a lesser extent in the eastern United States and Canada because it combines desirable characteristics of both parent species and grows faster than either (Eliason 1942; MacGillivray 1969). L. kaempferi × sibirica, known as L. × marschlinsii Coaz, was originated in 1901. L. larici $na \times decidua$, known as L. pendula Salisb. or weeping larch, was originated before 1800 (Rehder 1940). Many other larch hybrids are known. Several larch species and hybrids were tested as potential short-rotation fiber crops for the Northeast and the Great Lakes region (Einspahr and others 1984) and in Wisconsin (Riemenschneider and Nienstaedt 1983); Dunkeld larch showed best growth in both studies. Seeds from a single provenance of Japanese larch and 6 provenances of European larch had, after 5 years, 3 times the growth potential of seeds from native red pine (Pinus resinosa Ait.) in another Wisconsin study (Lee and Schabel 1989).

Geographic races. Geographic races have developed in many widely distributed larch species, and these often exhibit marked differences in growth rates and other characteristics (Rudolf 1974). The European larch includes at least 5 geographic races (often considered to be subspecies or varieties) that roughly coincide with major distributional groups of the species (Debazac 1964; McComb 1955):

- Alpine, in south central Europe
- · Sudeten, principally in Czechoslovakia
- · Tatra, in Czechoslovakia and Poland
- Polish, principally in Silesia
- Romanian (several small outliers)

The races differ in seed size and viability, survival after planting, growth rate, phenology, form, and resistance to insects and disease (Dallimore and Jackson 1967; McComb 1955; Rudolf 1974). The races respond differently in different localities, but in the northeastern United States and Canada, the Polish and Sudeten races grow most rapidly and are recommended for planting there although they do not always have the best form (Hunt 1932; MacGillivray 1969). Sindelar reported (1987) that in Czechoslovakia, seedlings of Dunkeld larch and L. decidua × gmelinii grew better on sites with high levels of pollution than did European larch seedlings. Sindelar (1982) recommended that seed orchards of European larch contain many clones in order to prevent excessive propagation of a few fertile clones. A Scots race mentioned in older references probably developed in Scotland from plants of Sudeten origin (Rudolf 1974). European seed sources perform similarly in northeastern United States as in Great Britain, Germany, and Italy (Genys 1960).

Some varieties of Dahurian larch that are confined to definite areas appear to be geographic races (Debazac 1964). These include the following varieties:

- japonica (Maxim. ex Regel) Pilg.
- principis-rupprechti (Mayr) Pilg.
- olgensis (A. Henry) Ostenf. & Syrach., known as Olga Bay larch (Rehder 1940)

In China, *L. principis-rupprechti* and Olga Bay and Chinese larches are recognized as distinct species rather than geographic races of Dahurian larch (Chinese Academy of Sciences 1978). Tests in Finland showed marked differences in survival, growth rate, cold hardiness, and susceptibility to insect attack between trees from Korean and Sakhalin seed sources (Kalela 1937). A limited trial in North

Dakota was unsuccessful (Cunningham 1972). Trees of Olga Bay larch seem suitable for planting in north central United States and adjacent Canada.

Because of the extensive natural range of tamarack, geographic races probably exist. Studies by Cheliak and others (1988); Farmer and others (1993), and Park and Fowler (1987) reported differences in growth, such as total height based on latitude and late-season elongation. Two-year-old seedlings of tamarack grown in Minnesota from seeds from several origins showed significant differences in total height and a tendency for bud set to occur earliest in seedlings from northern sources (Pauley 1965).

Japanese larch is native to a 363-km² area in the mountains of central Honshu, where it grows in scattered stands at elevations of 900 to 2,800 m (Asakawa and others 1981). Despite this small native range, test plantings of Japanese larch in several parts of the United States and eastern Canada, Japan, China, Great Britain, and Germany have shown significant differences among seed sources in tree height, survival, terminal bud set on leader, number of branchlets, insect resistance, winter and spring cold damage, and susceptibility to sulfur fumes (Hattemer 1968; Heimburger 1970; Lester 1965; MacGillivray 1969; Wright 1965). Progeny of seeds from diverse sources respond differently to particular environments, so that no general recommendations can be made as to the best races for specific localities. However, seeds from sources in the northern part and the higher elevations of Honshu have produced progeny with earlier hardening off and less early frost damage than have seeds collected from farther south and at lower elevations (Hattemer 1968; Heimburger 1970; Lester 1965; Wright 1965).

Siberian larch stock grown from seeds from the Altai region seem to be less cold hardy than stock grown from seeds from other parts of the range (Tkachenko and others 1939). Limited trials in North Dakota suggest that this species could be used as the tallest member of a multiplerow shelterbelt (Cunningham 1972).

Flowering. Male and female flowers of the larches are borne separately on the same tree. Cones are usually scattered throughout the non-shaded crown with seed cones more frequent higher in the crown and pollen cones more frequent lower in the crown (Eis and Craigdallie 1983), but there usually is considerable overlap. They occur randomly with the leaves on the sides of twigs or branches and usually open a few days before needle elongation. The male flowers are solitary, yellow, globose-to-oblong bodies that bear wingless pollen. The female flowers are small, usually short-stalked, erect, red or greenish cones that ripen the first year.

The seed cones and pollen cones usually are differentiated in terminal positions on short-shoot axes that completed at least 1 cycle of annual growth (Krüssman 1985; Owens and Molder 1979a). However, the seed and pollen cone buds of tamarack (Powell and others 1984) and Japanese larch (Powell and Hancox 1990) can differentiate laterally on long shoots the year they elongate. Furthermore, as tamarack plantations go from 5, 6, to 7 years of age, the number of trees bearing seed and pollen cones and the number of cones per tree increased each year (Tosh and Powell 1991). Topgrafting buds of 2-, 5-, 9-, 45-, and 59-year-old Japanese larch on 17-year-old trees shortened the time to produce female and male strobili by about 5 years over untreated controls (Hamaya and others 1989). Loffler (1976) found that yield of European larch seeds in seed orchards usually increased with graft age and in comparison to the natural forest, the cones provided more and larger seeds of better quality. Ten years after planting in a common garden, western larch cone production was twice as great for trees grafted with mature scions as for seedlings and five times greater than for rooted cuttings (Fins and Reedy 1992). The number of seed and pollen cones increased on 30- to 32-year-old western larch as average spacing expanded from 2 m to 3 m and wider (Shearer and Schmidt 1987). The average number of cones produced per tree during a good cone crop increased 27 times as the diameter classes increased from 10 to 15 cm to 30 to 36 cm, a reflection of the greater crown volume (Shearer 1986). Xu (1992) found similar relationships for Dahurian larch in China.

There was no relationship of the number of cone scales of Olga Bay larch or their color, shape, size, or structure to site characteristics, developmental stage of trees, or other biological factors (Suo 1982). Developing larch cones range in color from red to green with a range of intermediate shades. Raevskikh (1979) reported that red- and green-coned forms of Dahurian larch produced better quality seeds than did rosy-coned forms. Western larch cones are red, green, and brown in color, but no differences were detected in seed quality by color (Shearer 1977). Ripe cones become brownish and have woody scales, each of which bears 2 seeds at the base (Dallimore and Jackson 1967; Rehder 1940). The seed has a crustaceous, light-brown outer coat; a membranaceous, pale chestnut-brown, lustrous inner coat; a light-colored female gametophyte; and a well-developed embryo (figures 1 and 2) (Dallimore and Jackson 1967; Rehder 1940). Occasionally, atypical cones are found on larches. Tosh and Powell (1986) identified and studied proliferated and bisporangiate cones on tamarack planted 5 or 6 years earlier.

Figure 1—*Larix occidentalis*, western larch: seed with wing.


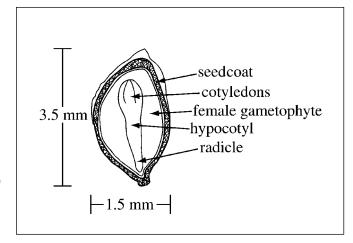
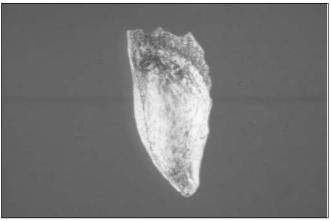


Figure 2—*Larix*, larch: longitudinal section through a seed of *L. laricina*, tamarack (**top**) and a de-winged seed of *L. occidentalis*, western larch (**bottom**).





A 10-year phenological record of western larch in the Northern Rocky Mountains showed a wide range in time of bud-burst, pollination, and cone opening (Schmidt and Lotan 1980). A 21-year phenological study of subalpine larch showed that spring temperature, not photoperiod, was a chief factor that determined bud-burst date (Worrall 1993). Morphological studies increased our understanding of characteristics of cones and seeds of tamarack (O'Reilly and

Farmer 1991) and for subalpine and western larches and their natural hybrids (Carlson and Theroux 1993). Seedcoats of subalpine larch are thicker than those of western larch and may be a partial barrier to germination (Carlson 1994).

Larch seeds are winged, nearly triangular in shape, and chiefly wind dispersed. Empty cones may remain on the trees for an indefinite period. Seeds of western larch carry long distances (Shearer 1959), but seeds of tamarack in Alaska fall close to the point of origin (Brown and others 1988).

An embryological study of European, Japanese, and Siberian larches showed that the embryos attained full size by early- or mid-August and that the seeds were fully developed by the end of August. The development was most rapid in Siberian larch (Hakansson 1960). Larches often have a high proportion of hollow seeds, as reported by Shearer (1990) and Trenin and Chernobrovkina (1984). The time of pollination is critical to development of viable and highquality western larch seeds (Owens and others 1994). The high proportion of non-viable seeds was attributed to (1) underdeveloped ovules at pollination; (2) ovules that either were not pollinated or were not fertilized; (3) factors that prevented pollen germination, pollen tube growth, or fertilization; (4) problems associated with self-pollination; and (5) inhibited ovule development. Shin and Karnosky (1995) identified abortion of female strobili and embryo degeneration as major factors reducing seed yields of tamarack and European, Japanese, and Siberian larches in the upper peninsula of Michigan, although the previously mentioned 5 factors also caused seed loss. Factors contributing to empty seeds in European larch included lack of pollination, disturbances during megasporogenesis, failure of pollen to reach and germinate on the nucellus, and embryo degeneration (Kosinski 1986, 1989).

Throughout much of the range of western larch, frost often limits the number of developing cones that mature (Shearer 1990). Lewandowski and Kosinski (1989) described spring frost damage to 14 grafted Polish clones in a seed orchard of European larch. In late May 1968, frost completely killed the cone crop of Olga Bay larch growing above 1,000 m in northeastern China (Suo 1982). Frost may also limit cone production of subalpine larch most years (Arno 1990). Loffler (1976) found that late spring frost killed a high proportion of European larch cones. An inexpensive electrical resistance device that prevents frost damage has been used to protect pollinated female strobili of European and Dunkeld larches after controlled crossings (Ferrand 1988).

Indoor (potted) orchards are used to produce western larch seeds and to control the environmental conditions that often limit cone production in natural or planted stands (Remington 1995). Ross and others (1985) suggested many other advantages. Flowering of tamarack was promoted on potted, indoor, and field-grown grafts by foliar sprays of giberellin (GA_{4/7}) and root pruning (Eysteinsson and Greenwood 1990). Seed cone flowering decreased per centimeter of branch length as ortet age increased from 1 to 74 years (Eysteinsson and Greenwood 1993). Ross (1991) determined that response to combinations of stem girdles and GA_{4/7} injections on 17-year-old western larch varied greatly in flowering response. Only the effects of girdling (not $GA_{4/7}$) were effective in promoting strobilus production in grafts on 10-year-old Japanese larch (Katsuta and others 1981).

Damage. During poor cone crop years with some larch species, many of the seeds are destroyed by weevils (Rudolf 1974). Several insects limit western larch cone and seed production. The major cone feeding insects are the larch cone maggot (Strobilomyia laricis Michelsen), western spruce budworm (Choristoneura occidentalis Freeman), a woolly adelgid (Adelges viridis Ratzeburg), and cone scale midges (Resseliella sp.) (Dewey and Jenkins 1982; Jenkins and Shearer 1989; Miller and Ruth 1989; Shearer 1984, 1990). Turgeon (1989) determined that larvae of the larch cone maggot infested more tamarack cones in the upper and mid-crowns than cones in the lower crowns. Larvae of the larch cone maggot also feed on cones of Siberian, European, Dahurian, and Japanese larches and tamarack in southern and central Finland (Pulkkinen 1989). During infestations of the western spruce budworm, the insect larvae decrease cone production of western larch by severing cone-bearing twigs and also by damaging developing cones and seeds on the trees (Fellin and Schmidt 1967; Fellin and Shearer 1968). Similarly, the eastern spruce budworm (Choristoneura fumiferana (Clem.)) greatly decreases cone and seed production of tamarack (Hall 1981). The eastern spruce budworm and cone fly (Lasiomma viarium Huckett) larvae caused most damage to seeds of tamarack in 1982 and 1983 in New Brunswick and Maine, whereas other insects caused lesser damage (Amirault 1989; Amirault and Brown 1986). A recent review of insects that may influence larch cones and seeds in Canadian seed orchards listed 19 species in 4 families: 1 insect species for subalpine larch, 17 species within 4 families for tamarck, and 4 species within 3 families for western larch (de Groot and others 1994). In British Columbia, neither tamarack nor western larch have major insect pests (Eremko and others 1989).

Larix • **641**

Atmospheric fluorides can reduce the size of seeds, percentage germination, numbers of seeds per cone, and numbers of cones per tree. Reproductive failure and mortality of tamarack in Newfoundland have resulted in their replacement by more tolerant species (Sidhu and Staniforth 1986).

Micropropagation and genetic engineering.

Micropropagation techniques can supplement reliance on larch seeds for a broad range of tree improvement and regeneration needs. Karnosky (1992) suggests biotechnology can help produce genetically superior larch by (1) mass propagation, (2) disease screening, and (3) transfer of genetic information through genetic engineering techniques. Organogenesis from young and mature larch callus tissues is reported (Bonga 1984; Chapula 1989). Lelu and others (1993) developed somatic embryogenesis techniques for several species and hybrids of larch. Full-sib immature zygotic embryos were produced from induction of embryonal masses for European and Dunkeld larches and Larix × leptoeuropaea (Lelu and others 1994a). Thompson and von Aderkas (1992) successfully regenerated western larch from immature embryos. Protoplasts of Dunkeld larch can be effectively isolated from embryonal mass and cultured to produce somatic plantlets (Charest and Klimaszewska 1994). Further, Lelu and others (1994b) showed that the number of mature somatic embryos of Larix × leptoeuropaea produced per gram (fresh weight) of embryonal mass was influenced by embryogenic line, sucrose concentration, and abscisic acid concentration. No universal maturation medium was recommended because of the interactive effects of these 3 factors. High plantlet survival was achieved in the greenhouse through either of 2 acclimatization methods (Lelu and others (1994c). In gymnosperms, gene transfer was first accomplished in European larch; transfer was mediated by Agrobacterium rhizogenes and subsequent regeneration of the transgenic plants (Huang and others 1991). Shin and others (1994a&b) reported that transgenic

European larch plants were produced that use Agrobacterium-mediated single gene transfer to promote insect (Bt toxin gene) and herbicide (aroA gene) resistance.

Collection of cones. Larch cones should be collected as soon as they ripen; different species ripen at various times from August to December (table 2). Larch cones are picked from trees in forests, seed production areas, seed orchards, and potted tree collections or they can be gathered from felled trees, slash, or squirrel caches. In Tyrol, European larch seeds were picked from the snow by hand; they can also be gathered in late winter from canvas spread on the ground before the trees were shaken to release the seeds (Rudolf 1974). In most species, ripe cones are brown. Tests show that seedcoats are hard and that female gametophytes are firm. Often seeds mature earlier than expected and the period for cone collection for tamarack (Smith 1981) and western larch (Shearer 1977) can be expanded. Cones of Siberian larch should be harvested when needles start to turn yellow to assure high-quality seeds (Lobanov 1985). Data on height, seed-bearing age, seed crop frequency, and ripeness criteria are listed in tables 3 and 4.

Exraction of seeds. Freshly collected cones should be spread out in thin layers to dry in the sun or in well-ventilated cone sheds. The cones can be opened by solar heat, by heating in a cone kiln or room, or by tearing them apart mechanically (Rudolf 1974; Tkachenko and others 1939). Recommended kiln schedules are 8 hours at 49 °C for tamarack and 7 to 9 hours at 43 °C for western larch (Rudolf 1974).

After opening, cones should be run through a shaker to remove the seeds. Sometimes equipment must be modified to extract larch seeds (Saralidze and Saralidze 1976). Seeds can then be de-winged by a de-winging machine, by treading in a grain sack, or by hand-rubbing. The integument, which attaches the wing to the seed, is difficult to remove in normal processing without damage (Edwards 1987). Finally,

| Species | Location | Flowering | Fruit ripening | Seed dispersal |
|-----------------|-----------------------|---------------------|-----------------|----------------|
| L. decidua | Europe, E US & Canada | Mar-May | Sept-Dec | Sept-spring |
| L. gmelinii | Russia | _ | Sept-Nov | Feb-Mar |
| | NE China | May-June | Sept | _ |
| | Japan | Late Apr-early June | Early-late Sept | _ |
| L. kaempferi | Japan, Europe | Apr-May | Sept | Winter |
| • • | Japan | Late Apr-mid-May | Mid-late Oct | _ |
| L. Iyallii | Rangewide | May-June | Aug-Sept | Sept |
| L. occidentalis | W Montana & N Idaho | Apr–June | Aug-Sept | Sept–Oct |
| L. sibirica | Russia | Apr-May | Sept-Nov | Sept-Mar |

Sources: Arno and Habeck (1972), Asakawa and others (1981), Chinese Academy of Sciences (1978), Kaigorodov (1907), Ohmasa (1956), Rudolf (1974), Shearer (1990), Tkachenko and others (1939).

 Table 3—Larix, larch:
 height, seed-bearing age, and seedcrop frequency
 Minimum Years Height at Year first seed-bearing between large **Species** cultivated maturity (m) age (yrs) seedcrops 3-10 L. decidua 9-40 1629 10 20-30 L. gmelinii 1827 14-15 L. kaempferi 30-40 1861 15 4-8 12-16 9-20 1737 40 3-6 L. laricina L. Ivallii 9-25 1904 30 2-10 L. occidentalis 1881 2-10 30-55 25 L. sibirica ??-40 1806 12 3-5

Sources: Arno and Habeck (1972), Asakawa and others (1981), ODLF (1962, 1966), Schmidt and Shearer (1990), Tulstrup (1952).

| Species | Preripe color | Ripe color | Length (mm) |
|-----------------|--------------------|--------------------------|-------------|
| L. decidua | Green, rosy, brown | Light brown | 19–38 |
| L. gmelinii | _ ′ | _ | 19–25 |
| ŭ | _ | Yellow brown-deep brown | 17–27 |
| | _ | Light purple–deep purple | 16–24 |
| | _ | Light red-red with shine | 17–24 |
| | _ | Dark red with shine | 26 |
| L. kaemþferi | | Brown | 19–32 |
| L. laricina | _ | Brown | 13–19 |
| L. Iyallii | Green-purple | Green-dark purple | 38–51 |
| L. occidentalis | Green-brown-purple | Green-brown-purple | 25–38 |
| L. sibirica | | Brownish | 25-38 |

Sources: Raevskikh (1979), Rehder (1940), Rudolf (1974), Shearer (1977), Suo (1982)

seeds should be cleaned with a blower or fanning mill. A mechanical macerator is routinely used for processing tamarack cones and for de-winging larch seeds (Wang 1995). Seed yields for 5 species are listed in table 5 and the number of cleaned seeds for 7 species is shown in table 6. Simak (1973) reported that, although European larch seeds can be upgraded by flotation in 80% to absolute alcohol for 5 to 15 minutes with a loss of less than 5% germinability, he recommended using water as an optimal liquid for flotation. In addition, Simak (1966) also reported that a seed sample of Himalayan larch had 28% filled seeds and weighed 4.68g /1,000 seeds (214,000 seeds/kg). Cooling cones and seeds of western larch so that the resin forms globules and becomes less sticky facilitates extraction and cleaning (Zensen 1980).

Purity of larch seedlots has ranged from 84 to 94%, but filled seed values have consistently been low at 50 to 70% (Rudolf 1974). The low percentage of filled seed may be attributed to the development of many unfertilized seeds and to woody or resin deposits in them. The woody tissue or resin hinders their removal in the cleaning process (Edwards 1987; Rudolf 1974). In lots of tamarack seeds from Ontario,

50% were sound; most of the unsound seeds had incompletely developed embryos and endosperm (Farmer and Reinholt 1986). Hall and Brown (1977) found similar conditions among seeds of European and Japanese larches and their hybrids. Seeds of western larch also have a high proportion of embryo failures (Owens and Molder 1979b). Use of X-radiography was recommended to evaluate the quality of tamarack seeds because flotation in 95% ethanol killed 52% of germinable seeds (Eavy and Houseweart 1987). A purity of 80% and a viability (germinative capacity) of 20% were recommended in 1966 as minimum standards for western larch (WFTSC 1966). Current standards for tree seeds to be certified under OECD Certification in Ontario require a minimum of 95% purity for tree seeds, resulting in an average germinability of 75 to 80% at 15 years for tamarack (Wang 1995).

Storage of seeds. Because larch seeds can be stored for long periods at seed moisture contents of 5 to 10% in sub-freezing temperatures, Bonner (1990) classifies them as "true orthodox" seeds. Gordon (1992) found that larch seeds can be stored at 6 to 8% moisture content at 1 to 3 °C for 25 years with little or no loss of germination quality. European

> 643 Larix

larch seeds keep well for a year or two if stored in the cones (Rudolf 1974). Tamarack seeds store very well at 2 °C for 10 years (Wang 1982). Details on seed storage for 6 species are shown in table 7. There was no significant difference in viability of European larch seeds stored at 0 °C or in liquid nitrogen (–196 °C) for 1 to 6 days (Ahuja 1986). European larch seeds (Sudeten source) collected in 1956 and stored at 9% moisture content showed little decrease in germination, if any at all, over a 12-year period (Hill 1976).

Pregermination treatments. Seeds of most larch species germinate without pretreatment, but stratification in

moist medium usually hastens the germination process. Subalpine larch has a thick seedcoat and seeds rarely germinate after 30 days of stratification on moist blotting paper, but Carlson (1994) and Shearer and Carlson (1993) obtained good germination by stratifying seeds for 30 days in a slightly acid, sphagnum-based soil. Germination of subalpine larch also improved after seeds were soaked in 1% hydrogen peroxide for periods of 6 to 24 hours (Shearer 1961). Other pre-germination treatments used for western larch seeds include soaking them in water for 18 days at 1 °C or in USP 3% hydrogen peroxide (H_2O_2) for 12 to 24

| | | Cone wt | cone vol | Seed yie | eld/cone vol |
|-----------------|-------------------|---------|----------|-----------|--------------|
| Species | Place collected | kg/hl | lb/bu | kg/hl | lb/bu |
| L. decidua | NE US Ontario, & | 31 | 24 | 1.16 | 0.90 |
| | Europe | _ | _ | .96 | 0.75 |
| | · | 24–35 | 19–27 | 0.96-2.57 | 0.75-2.00 |
| L. gmelinii | Japan | 26.3 | 20 | _ | _ |
| L. kaempferi | Japan & Europe | 35.5-37 | 28–29 | _ | _ |
| | , , | 24–35 | 19–27 | 0.96-1.28 | 0.75-1.00 |
| L. laricina | Great Lake states | 32 | 25 | 0.96 | 0.75 |
| | Ontario | _ | <u> </u> | 0.71 | 0.55 |
| L. occidentalis | Idaho & Montana | 32 | 25 | 64 | 0.50 |
| L. sibirica | Russia | _ | _ | * | _ |

Sources: Asakawa and others (1981), Eliason (1942), Eremko and others (1989), NBV (1946), Ohmasa (1956), ODLF (1966), Rudolf (1974), Tulstrup (1952).

* Here, I.81 kg of seeds were extracted from 45.36 kg of cones (Gorshenin 1941).

| | | CI | eaned seeds (x1,0 | 000)/weight | | |
|-----------------|-----------------------|----------------------|-------------------|-------------|-----|---------|
| | | Ran | ge | Av | g | |
| Species | Place collected | /kg | /lb | /kg | /lb | Samples |
| L. decidua | Alps* | 93–214 | 42– 97 | 154 | 70 | 141+ |
| | Tatra Mtns (Slovakia) | 161-269 | 73–122 | 198 | 90 | 20 |
| | Sudeten Mtns† | 205-265 | 93-120 | 229 | 104 | 4 |
| | <u> </u> | 150-229 | 68-104 | 187 | 85 | 12 |
| | Romania | 152-225 | 69-102 | 179 | 81 | 4 |
| | Europe & NW US | 93-269 | 42-122 | 159 | 72 | 190+ |
| L. gmelinii | <u> </u> | 176 -4 65 | 80–211 | 265 | 120 | 21 |
| - | Sakhalin | 359 -4 25 | 163-193 | 390 | 177 | 5 |
| | Korea | 203-331 | 92-150 | 236 | 107 | 12 |
| | Japan | 241-551 | 109–191 | _ | _ | _ |
| L. kaempferi | ŇĖ US | 170-302 | 77–137 | 249 | 113 | 14 |
| • • | Japan | 150-503 | 68-228 | 265 | 120 | 68+ |
| | Europe | 126-335 | 57-152 | 254 | 115 | 17+ |
| | Japan . | 117–333 | 53-151 | 190 | 86 | _ |
| L. laricina | | 463-926 | 210-420 | 701 | 318 | 16 |
| | Ontario | 494–723 | 224-328 | 556 | 252 | 10+ |
| L. lyallii | NW US | 231-359 | 105-163 | 313 | 142 | 4 |
| L. occidentalis | NW US | 216-434 | 98–197 | 302 | 137 | 131+ |
| L. sibirica | Europe | 68-163 | 31–89 | 97 | 44 | 71+ |

Sources: Asakawa and others (1981), Eliason (1942), Heit and Eliason (1940), NBV (1946), Ohmasa (1956), ODLF (1966), Rudolf (1974), Shearer (1961, 1977), Simak (1967).

^{*} Alpine race.

[†] Sudeten race.

 Table 7—Larix,
 larch:
 storage conditions for seeds in sealed containers

| Species | Seed moisture content (%) | Temp (°C) | Viable period (yr) |
|-----------------|---------------------------|-----------|-----------------------|
| L. decidua | 9 | 9–10 | 12 |
| | 7.5 | 2–4 | 14 |
| L. gmelinii | 6.2 | 2–4 | 15 |
| L. laricina | 7 | 2 | 10 |
| | 5.5-9.8 | 2–4 | 17–18 |
| L. kaemþferi | 12.1 | 2–4 | 23 |
| L. Iyallii | 4–8 | -18 | _ |
| L. occidentalis | 6–9 | -18 | _ |
| | 6 | 4 | 16* |
| L. sibirica | 6–8 | I-3 | 25 |
| | 6 | 2–4 | 13 |

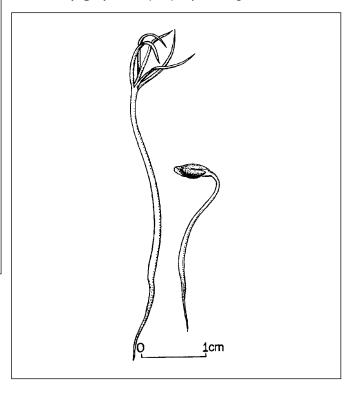
Sources: Heit (1967), Kiaer (1950), Rudolf (1974), Schubert (1954), Wang (1982), Wang and others (1993).

hours (Schmidt 1962; Shearer and Halvorson 1967). Unstratified seeds of tamatrack from Ontario provenances germinated completely in light at a range in incubation temperatures but only stratified seeds could be germinated in the dark at lower temperatures (Farmer and Reinholt 1986). Brown (1982) reported similar results for tamarack seeds from Alaska. Wang (1995) reported pregermination results for 4 species of larch:

- Daurian larch seeds did not require cold stratification or prechilling for maximum germination, but seeds stratified for 3 weeks germinated more uniformly with or without light. Non-stratified seeds germinate best with a 16-hour photoperiod than in darkness or with an 8-hour photoperiod.
- Japanese larch seeds that were stratified for 3 weeks showed significantly more germination than those that were not stratified.
- European larch seeds did not require stratification for maximum germination.
- Tamarack seeds did not require stratification for maximum germination but their germination rate was much improved.

One or two cycles of cold stratification followed by dehydration improved percentage and speed of germination of a variety of Dahurian larch (*L. gmelinii* var. *principis-rupprechtii* Mayr) (Chang and others 1991). Kuznetsova (1978) found that germination of Dahurian larch seeds was enhanced by storing moist seeds in cloth bags on frozen soil under snow.

Figure 3—*Larix laracina*, tamarack: seedling development at 1 **(right)** and 8 **(left)** days after germination.



Germination. Germination of larch seeds is epigeal (figure 3) and may be tested in germinators or sand flats. Both the Association of Official Seed Analysts (AOSA 1993) and the International Seed Testing Association (ISTA 1993) recommend the same germination test procedures: germination on top of moist blotters or other paper products for 21 days at temperatures alternating diurnally from 20 °C during a 16-hour dark period to 30 °C during an 8-hour light period. For western larch, duplicate tests of untreated seeds and seeds that are stratified for 21 days at 3 to 5 °C are recommended. An attainable standard for purity and viability for western larch seeds is 90 and 60%, respectively (Stein and others 1986). Further, they recommend that test seeds be germinated either on the top of blotters or in petri dishes at 20 to 30 °C for 3 weeks in light. Li and others (1994) showed that light may reduce germination of stratified seeds and had no effect on unstratified seeds of western larch. Sorensen (1990) recommended short stratification periods for germination in a warm greenhouse but longer ones will improve uniformity of emergence. Methods used and average results for 6 larch species are summarized in table 8. Less-used techniques to increase germination of Siberian larch include (a) presoaking seeds and subjecting them to laser radiation (Dobrin and others 1983) and (b) subjecting seeds to UHF electromagnetic field exposure (Golyadkin and others 1972).

^{*}Viability of 5% retained after 16 years of storage.

| Table 8—Larix | ; larch: germination | Table 8—Larix, larch: germination test conditions and results | | | | | | | |
|-----------------|----------------------|---|------------------------------|------------|------|------------------|--------------|------|-------------|
| | Cold | Germ | Germination test conditions* | onditions* | | Germination rate | ion rate | Gerr | Germination |
| | stratification | | (C) (C) | (၁) | | Amount | | Avg | |
| Species | (days) | Medium | Day | Night | Days | (%) | Days | (%) | Samples |
| L. decidua | 0 | Moist paper | 30 | 20† | 30 | I | I | 36 | 368 |
| | 0 | Moist paper or blotters | 30 | 20 | 21 | I | l | I | I |
| L. gmelinii | 0 | Moist paper, sand | 30 | 20 | 30 | 47 | <u>&</u> | 25 | 23 |
| L. kaempferi | 0-30 | Moist paper | 30‡ | 26§ | 30 | 25 | 20 | 43 | 179 |
| | 21 | Moist paper or blotters | 30 | 20 | 91 | I | l | I | I |
| L. laricina | 09 | Sand | 30 | 20 | 20 | 33 | 29 | 47 | 91 |
| | 0 | Moist paper | 30 | 20 | 21 | I | l | I | I |
| L. Iyallii | //0 | Moist paper | <u>8</u> | <u>8</u> | 39 | ٣ | 21 | 4 | _ |
| L. occidentalis | 30 | Soil | I | I | 00 | I | I | 12 | _ |
| | 0-45 | Moist paper | 30 | 20 | 30 | I | I | 27 | 104 |
| | 21 | | 30 | 20 | 21 | I | I | I | I |
| L. sibirica | 0 | Moist paper or blotters | 30 | 20 | 21 | | I | | 1 |

Sources: AOSA (1993), Carlson and Blake (1969), Heit and Eliason (1940), ISTA (1993), Rudolf (1974), Shearer (1961), Simancik (1968).
 Daily light period was 8 to 16 hours.
 Constant temperatures at 26 °C and at 20 °C also were used.
 Cold stratification generally recommended for at least 21 days.
 Constant temperatures at 24 °C and at 20 °C also were used.
 Seeds were soaked in USP 3% H₂O₂ for 24 hours in lieu of stratification.

| Table 9—Larix | Table 9—Larix, larch nursery practice | ractice | | | | | | | | |
|-----------------|---------------------------------------|-----------|-------|--------------|----------|---------------------------|-------|----|---------|-----------------------|
| | | | | | | Mulch | | | | |
| | Sowing | Seedlings | ngs | Sowing depth | depth | | Depth | ا | Tree | Outplanting |
| Species | season | /m² | /ft² | mm | ᆵ | Туре | шш | 2. | percent | age (yrs) |
| L. decidua | Fall or spring | 431–538 | 40–50 | 3–6 | 0.13–.25 | Straw, litter, or burlap* | | | 01 | 2+0, I+1, 2+1, or I+2 |
| L. Iaricina | Fall | 569 | 25 | 9 | 0.25 | None | 1 | 1 | 35 | 2+0 |
| L. leptolepis | Spring† | 753–861 | 70–80 | 3–6 | 0.1325 | None | 1 | ı | 10–20 | + or 2+ |
| L. occidentalis | Spring | 323–592 | 30–35 | 3–6 | 0.1325 | Sawdust | 0 | 38 | 40 | 0+1 |
| L. sibirica | Spring† | 323-431 | 30-40 | 3–6 | 0.1325 | I | I | I | 30 | 2+0 & I+I |
| | | | | | | | | | | |

Source: Rudolf (1974).

* Only fall-sown beds should be mulched.

† Only seeds that have been stratified in moist sand or vermiculite at 0 to 9.5 °C for 14 to 42 days.

Nursery practice. Larch seeds should be sown unstratified in the fall or stratified in the spring and covered with 3 mm (0.13 in) of sand or nursery soil. Fall-sown beds should be covered with burlap or mulched with straw or litter over the first winter; the mulch can be removed before germination commences in the spring (Rudolf 1974). Hrabi (1989) determined that soaking European larch seeds in water for 24 hours followed by drying, also for 24 hours, permitted mechanized sowing and resulted in high germination. Some details as to nursery practice for 5 species are listed in table 9. Larches have few enemies in the nursery, although a species of the fungus *Verticillium* sometimes damages western larch plantations in the seedbed (Rudolf 1974).

The weight of Japanese larch seeds had some effect on initial size of seedlings, but most variation was attributed to differences in the rate of germination (Logan and Pollard 1981).

Larches grow in almost any kind of soil, including clay and limestone, but they develop best when grown in the open on somewhat moist, but well-drained soils. Proper selection of planting sites and seed sources reduce the risks associated with growing non-native larch (Robbins 1985). Tamarack and introduced larches growing on appropriate sites produce high fiber yields on rotations that are economically attractive (Carter and Selin 1987). The larch case-bearer (*Coleophora laricella* (Hübner)) and the western spruce budworm (*Choristoneura occidentalis* Freeman) may cause serious damage to western larch plantations in the West (Fellin and Schmidt 1967) and the larch sawfly (*Pristiphora erichsonii* (Hartig)) may damage all species of larch in many areas.

References

- Ahuja MR. 1986. Storage of forest tree germplasm in liquid nitrogen (196 $^{\circ}$ C). Silvae Genetica 35 (5/6): 249–251.
- Amirault PA. 1989. The cone and seed insects of tamarack in eastern North America. Proceedings, 3rd Cone and Seed Insects Working Party Conference S2.07-01, IUFRO, 1988 June 26–30; Victoria, BC. Victoria, BC: Forestry Canada, Pacific Forestry Centre: 35–41.
- Amirault PA, Brown NR. 1986. Cone and seed insects of tamarack, Larix laricina (Du Roi) K. Koch, and attempts to control damage using chemical insecticides. Canadian Entomologist 118(6): 589–596.
- Arno, SF. 1990. Alpine larch. In: Burns ŘM, Honkála BH, tech. coords. Silvics of North America. Volume 1, Conifers. Agric. Handbk. 654. Washington, DC: USDA Forest Service: 152–159.
- Arno, SF, Habeck JR. 1972. Ecology of alpine larch (*Larix Iyallii* Parl.) in the Pacific Northwest. Ecological Monographs 42: 417–450.
- Askawa S, Katsuta M, Yokohama T. 1981. Seeds of woody plants in Japan: Gymnospermae [in Japanese]. Tokyo: Japan Forest Tree Breeding Association.
- AOSA [Association of Official Seed Analysts]. 1993. Rules for testing seeds. Journal of Seed Technology 16(3): 1–113.
- Bailey LH. 1939. The standard cyclopedia of horticulture. New York: Macmillan. 3639 p.
- Bonga JM. 1984. Adventitious shoot and root formation in tissue cultures of mature L. decidua. In: Hanover J, Konarsky DF, Keathley D, eds. Proceedings, International Symposium on Recent Advances in Forest Biotechnology; 1984 June 10–14; Traverse City, MI. East Lansing: Michigan Biotechnology Institute: 64–68.
- Bonner FT. 1990. Storage of seeds: potential and limitations for germplasm conservation. Forest Ecology and Management 35: 35–43.
- Brown KR. 1982. Growth and reproductive ecology of *Larix laricina* in interior Alaska [thesis]. Oregon State University. 154 p.
- Brown KR, Zobel DB, Zasada, JC. 1988. Seed dispersal, seedling emergence, and early survival of *Larix Iaricina* (DuRoi) K. Koch in the Tanana Valley, Alaska. [thesis]. Canadian Journal of Forest Research 18: 306–314.
- Carlson CE. 1994. Germination and early growth of western larch (*Larix occidentalis*), alpine larch (*Larix lyallii*), and their reciprocal hybrids. Canadian Journal of Forest Research 24:911–916.
- Carlson CE, Blake GM. 1969. Hybridization of western and subalpine larch. Bull. 37. Missoula: Montana Forest and Conservation Experiment Station.
- Carlson CE, Theroux LJ. 1993. Cone and seed morphology of western larch (*Larix occidentalis*), alpine larch (*Larix lyallii*), and their hybrids. Canadian Journal of Forest Research 23: 1264–1269.

- Carlson CE, Arno SF, Menakis J. 1990. Hybrid larch of the Carlton Ridge R.N.A. in western Montana. Natural Areas Journal 10(3): 134–139.
- Carter KK, Selin LO. 1987. Larch plantation management in the Northeast. Northern Journal of Applied Forestry 4: 18–20.
- Chang PY, Lin ML, Zhao SJ, Chang C, Guo LS. 1991. Promotion of germination of coniferous seeds by snow stratification combined with dehydration–rehydration treatment. New Forests 5(3): 239–246.
- Chapula V. 1989. Micropropagation of *Larix*. Biologia Plantarum 31: 400–407.
- Charest PJ, Klimaszewska K. 1994. Regeneration of plants from protoplasts of *Larix* species. In: Bajaj YPS, ed. Biotechnology in Agriculture and Forestry. Volume 29. Plant protoplasts and genetic engineering. Berlin: Springer-Verlag: 61–71.
- Cheliak WM, Wang J, Pitel JA. 1988. Population structure and genic diversity in tamarack, Larix Iaricina (Du Roi) K. Koch. Canadian Journal of Forest Research 18: 1318–1324.
- Chinese Academy of Sciences. 1978. Gymnospermae. In: Flora of China. Volume 7. Beijing: Scientific Publications.
- Cunningham RA. 1972. Development of Siberian and Dahurian Iarches after 10 years in North Dakota. Res. Note RM-209. Fort Collins, CO: USDA Forest Service, Rocky Mountain Forest and Range Experiment Station. 4 p.
- Dallimore W, Jackson AB. 1967. A handbook of Coniferae and Ginkgoaceae. 4th ed. Harrison SG, ed. New York: St. Martin's Press. 729 p.
- Debazac EF. 1964. Manuel des coniferes. Nancy, France. 172 p. de Groot P,Turgeon JJ, Miller GE. 1994. Status of cone and seed insect pest management in Canadian seed orchards. Forestry Chronicle 70(6): 745–761.
- Dewey JE, Jenkins MJ. 1982. An evaluation of cone and seed insects in selected seed production areas in Region One (Final Report). S&PF Rep. 32-5. Missoula, MT: USDA Forest Service, Northern Region. 22 p.
- Dobrin VA, Kameshkov IL, Klebanov AL, Kryuk VI, Sharnin SA. 1983. Effects of laser radiation on the viability of seeds of *Larix sukaczewii*. Lesnoi Zhurnal (2):16–19.
- Eavy AL, Houseweart MW. 1987. Reliability of ethanol flotation for testing tamarack seed. Northern Journal of Applied Forestry 4(2): 69–72.
- Edwards DGW. 1987. Methods and procedures for testing tree seeds. For. Tech. Rep. 36. Ottawa: Canadian Forestry Service. 31 p.
- Einspahr DW, Wyckoff GW, Fiscus MH. 1984. Larch: a fast-growing fiber source for the Lake States and Northeast. Journal of Forestry 82(2): 104–106.

- Eis S, Craigdallie D. 1983. Larches. In: Reproduction of conifers, a handbook for cone crop assessment. For Tech. Rep. 31. Ottawa: Environment Canada: 19-20.
- Eliason EJ. 1942. Data from cone collections of various species in New York. Notes Invest. 39. Albany: New York Conservation Department. I p.
- Eremko RD, Edwards DGW, Wallinger D. 1989. A guide to collecting cones of British Columbia conifers. Canada-British Columbia Forestry Resources Development Agreement Rep. 055. 114 p.
- Eysteinsson T, Greenwood MS. 1990. Promotion of flowering in young Larix $\it laricina$ grafts by gibberellin $A_{4/7}$ and root pruning. Canadian Journal of Forest Research 20: 1448–1452.
- Eysteinsson T, Greenwood MS. 1993. Effects of maturation and gibberellin A_{4/7} on flowering and branching characteristics of Larix Iaricina. Canadian Journal of Forest Research 23: 14-20.
- Eysteinsson T, Greenwood MS. 1995. Accelerated breeding of three larch species. In: Schmidt WC, McDonald KJ, comps. Ecology and management of Larix forests: a look ahead. Proceedings, International Symposium; 1992 October 5–9; Whitefish, MT. Gen. Tech. Rep. INT-319. Ogden, UT: USDA Forest Service, Intermountain Research Station: 425–428.
- Farmer RE, Reinholt RW. 1986. Seed quality and germination characteristics of tamarack in northwestern Ontario. Canadian Journal of Forest Research 16(3): 680-683.
- Farmer RE, O'Reilly G, Shaotang D. 1993. Genetic variation in juvenile growth of tamarack (Larix laricina) in Northwestern Ontario. Canadian Journal of Forest Research 23: 1852–1862. Fellin DG, Schmidt WC. 1967. Spruce budworm larvae sever stems of
- western larch shoots in Montana. Journal of Forestry 65: 258-260.
- Fellin DG, Shearer RE. 1968. Spruce budworm larvae damage western larch cones and seeds. Journal of Forestry 66: 568-570.
- Ferrand JC. 1988. Electric heating units in pollination bags avoid damage to
- flowers by spring frost. Annales des Sciences Forestieres 45(2): 157–160. Fins L, Reedy V. 1992. Cone production by rooted cuttings, grafts, and seedlings of western larch. Western Journal of Applied Forestry 7(4): 108-109.
- Fins L, Seeb LW. 1986. Genetic variation in allozymes of western larch. Canadian Journal of Forest Research 16: 1013-1018.
- Genys JB. 1960. Geographic variation in European larch. Res. Demo. Forest Bull. 13. Concord: New Hampshire Forestry and Recreation Commission. 100 p.
- Golyadkin Al, Demidenko, IM, Shalamov VP. 1972. The effect of electromagnetic field on the sowing quality of conifer seeds. Referativnyi Zhurnal
- Gordon AG. 1992. Seed storage. In: Gordon AG, ed. Seed manual for forest trees. For. Comm. 38. London: Her Majesty's Stationery Office: 98-104.
- Gower ST, Richards JH. 1990. Larches: deciduous conifers in an evergreen world. BioScience 40(11): 818-826.
- Hakansson A. 1960. Seed development in Larix. Botaniska Notiser 113: 29-40.
- Hall JP. 1981. Yield of seed in Larix Iaricina in Newfoundland. Canadian Forestry Service Research Notes 1(1): 1–2.
- Hall JP. 1985. Variation in seed quantity and quality in two grafted clones of European larch (Larix decidua Mill.). Silvae Genetica 34(2/3): 51-56.
- Hall JP, Brown IR. 1977. Embryo development and yield of seed in Larix. Silvae Genetica 26 (2/3): 77-84.
- Hamaya T, Sasaki C, Kurahashi A. 1989. Effectiveness of top-budding on the acceleration of maturity and flower setting of larch species: I. Shortening of the juvenile stage in the top-budded ramets of Japanese larch. Journal of Japanese Forestry 71(6): 232-240.
- Hattemer H. 1968. Versuche zur geographischen Variation bei der Japanischer Lärche. Silvae Genetica 17 (5/6): 186–192 and 18 (1/2):
- Heimburger C. 1970. Notes on forest tree breeding in Japan. Info. Rep. M-X-21. Fredericton, NB: Canadian Forest Service, Forest Research
- Laboratory. 40 p. Heit CE. 1967. Propagation from seed: 10. Storage methods for conifer seeds. American Nurseryman 126(8): 14-15.
- Heit CE, Eliason EJ. 1940. Coniferous tree seed testing and factors affecting germination and seed quality. Tech. Bull. 255. Ithaca, NY: New York State Agricultural Experiment Station. 45 p.
- Hill JA. 1976. Viability of several species of conifer seeds after long term storage. Tree Planter's Notes 27(2): 2-3.
- Hora FB. 1981. Larches (genus Larix). In: Hora B, ed. The Oxford encyclopedia of trees of the world. Oxford, UK: Oxford University Press: 76-79.
- Hrabi L. 1989. Pre-sowing treatment of European larch (Larix europaea) seeds by dipping. Lesnictvi 35(2): 131-142.
- Huang Y, Diner A, Karnosky DF. 1991. Agrobacterium-rhizogenes-mediated genetic transformation and regeneration of a conifer: Larix decidua. In Vitro Cellular and Developmental Biology 27P: 201–207.
- Hunt SS. 1932. European larch in the northeastern United States: a study of existing plantations. Harvard Forest Bulletin 16: 1-45.

- ISTA [International 648Seed Testing Association]. 1993. International rules for seed testing: rules 1993. Seed Science and Technology 21 (Suppl.): 1 - 259.
- Jenkins MJ, Shearer RC. 1989. Insect damage to western larch cones and seeds in the United States. In: Miller GE, comp. Proceedings, 3rd Cone and Seed Insects Working Party Conference S2.07-01, IUFRO; 1988 June 26–30; Victoria, BC. Victoria, BC: Forestry Canada, Pacific Forestry Centre: 16-24.
- Kaigorodov D. 1907. Drevesnii kalendar evropeiskol. Rossii [in Russian:Tree calendar for European Russia]. St. Petersburg. 2 p.
- Kalela A. 1937. Zur Synthese der experimentellen Untersuchungen über Klimarassen der Holzarten. Communicationes Instituti Forestalis Fenniae 26:1-445
- Karnosky DF. 1992. Micropropagation of larches (Larix spp.). In: Bajaj YPS, ed. Biotechnology in agriculture and forestry. Volume 18, High tech and micropropagation: 2. Berlin: Springer-Verlag: 123-135.
- Katsuta M, Saito M, Yamamoto C, Kaneko T, Itoo M. 1981. Effect of gibberellins on the promotion of strobilus production in Larix leptolepis Gord. and Abies homolepis Sieb. et Zucc. Bulletin of the Forestry and Forest Products Research Institute, Japan 313: 37-45.
- Kjaer A, 1950. Storage of Larix seeds. International Seed Testing Association Proceedings 16(1): 95–97. Kosinski G. 1986. Megagametogenesis, fertilization, and embryo develop-
- ment in Larix decidua. Canadian Journal of Forest Research 16(6): 1301-1309
- Kosinski G. 1989. Causes of empty seed formation in European larch (Larix decidua). Arboretum Kornickie 31: 107-182.
- Krüssmann G. 1985. Larix. In: Manual of cultivated conifers. Portland, OR: Timber Press: 157-163.
- Kuznetsova V. 1978. Storage of seeds of Larix gmelinii in snow. Lesnoe Khozyaistvo 2: 37-38.
- Lee CH, Schabel HG. 1989. Juvenile performance of exotic larches in central Wisconsin. Northern Journal of Applied Forestry 6(1): 31–33.
- Lelu MA, Klimaszewska KK, Jones C, Ward C, von Aderkas P, Charest PJ. 1993. A laboratory guide to somatic embryogenesis in spruce and larch. Info. Rep. PI-X-111. Chalk River, ON: Forestry Canada, Petawawa National Forestry Institute. 57 p.
- Lelu MA, Bastien C, Klimaszewska K, Ward C, Charest PJ. 1994a. An improved method for somatic plantlet production in hybrid larch (Larix x leptoeuropaea): I. Somatic embryo maturation. Plant Cell, Tissue and Organ Culture 36: 107–115.
- Lelu MA, Bastien C, Klimaszewska K, Charest PJ. 1994b. An improved method for somatic plantlet production in hybrid larch (Larix x leptoeuropaea): 2. Control of germination and plantlet development. Plant Cell, Tissue and Organ Culture 36: 117-127.
- Lelu MA, Klimaszewska K, Charest, PJ. 1994c. Somatic embryogenesis from immature and mature zygotic embryos and from cotyledons and needles of somatic plantlets of Larix. Canadian Journal of Forest Research 24: 100-106.
- Lester DT. 1965. Provenance studies in the North Central Region. In: Read RA, ed. Proceedings, Central States Forest Tree Improvement Conference; 1964 October 1-3; Lincoln, NE. Lincoln: Nebraska Agricultural Experiment Station: 35-37.
- Lewandowski A, Kosinski G. 1989. Spring frost damage of European larch flowers. Arboretum Kornickie 32: 145-150.
- Lewandowski A, Nikkanen T, Burczyk J. 1994. Production of hybrid seed in a seed orchard of two larch species, Larix siberica and Larix decidua. Scandinavian Journal of Forest Research 9: 214-217.
- Li XJ, Burton PJ, Leadem CL. 1994. Interactive effects of light and stratification on the germination of some British Columbia conifers. Canadian Journal of Botany 72: 1635-1646.
- Lobanov Al. 1985. Phenological indicators of the time to start collecting Larix siberica cones. Lesnoe Khpzyaistvo 12:31-32 [in: Forestry Abstracts 47(9): 622; 4508].
- Loffler J. 1976. Experience of seed production in seed orchards. Mitteilungen, Verein für Forstliche Standortskunde und Forstpflanzenzuchtung 25: 53–58. [in: Forestry Abstracts 38(7): 346;
- Logan KT, Polland DFW. 1981. Effect of seed weight and germination rate on the initial growth of Japanese larch. Bi-Monthly Research Report 5:
- MacGillivray HG. 1969. Larches for reforestation and tree improvement in eastern Canada. Forestry Chronicle 45(6): 440-444.
- McComb AL 1955. The European larch: its races, site requirements and
- characteristics. Forest Science 1: 298–318.

 Miller GE, Ruth DS. 1989. The relative importance of cone and seed insect species on commercially important conifers in British Columbia. In: Miller GE, comp. Proceedings, 3rd Cone and Seed Insects Working Party Conference S2.07-01, IUFRO, 1988 June 26-30; Victoria, BC. Victoria, BC: Forestry Canada, Pacific Forestry Centre: 25-34.

- NBV [Nederlandsche Boschbouw Vereeniging]. 1946. Boomzaden: Handleiding inzake het oogsten, behandelen, bewaaren en uitzaaien van boomzaden. Wageningen, the Netherlands: Ponsen and Loijen. 171 p.
- ODLF [Ontario Department of Lands and Forests]. 1966. Manual of seed collecting.TM-513, rev. Ottawa: ODLF, Timber Branch, Reforestation Section. 28 p.
- Ohmasa M. 1956. Tree planting practices in temperate Asia: Japan. For. Dev. Pap. 10. Rome: FAO. 156 p.
 O'Reilly GJ, Farmer RE. 1991. Phenotypic variation in cone and seed char-
- acteristics of tamarack in northwestern Ontario. Tree Planters' Notes 42(3): 18-22.
- Ostenfeld CH, Larsen CS. 1930. The species of the genus Larix and their geographical distribution. Det Kgl. Danske Videnskabernes Selskab Biologiske Meddelelser 9(2): 1–107.

 Owens JN, Molder M. 1979a. Sexual reproduction of Larix occidentalis.
- Canadian Journal of Botany 57: 2673-2690.
- Owens JN, Molder M. 1979b. Bud development in Larix occidentalis: 2. Cone differentiation and early development. Canadian Journal of Botany 57: 1557-1572.
- Owens JN, Morris SJ, Catalano Gl. 1994. How the pollination mechanism and prezygotic events affect seed production in Larix occidentalis. Canadian Journal of Forest Research 24: 917-927.
- Park YS, Fowler, DP. 1987. Genetic variances among clonally propagated populations of tamarack and the implications for clonal forestry. Canadian Journal of Forest Research 17: 1175-1180.
- Pauley SS. 1965. Provenance studies in the North Central Region. In: Read RA, ed. Proceedings, Central States Forest Tree Improvement Conference; 1964 October 1–3. Lincoln: Nebraska Agricultural Experiment Station: 31-34.
- Powell GR, Hancox ME. 1990. Occurrence of cones borne laterally on long shoots of L. leptolepis. Canadian Journal of Botany 68: 221-223.
- Powell GR, Tosh KJ, Remphrey WR. 1984. Occurrence and distribution of cones borne laterally on long shoots of Larix Iaricina. Canadian Journal of Botany 62: 77 I-777.
- Pulkkinen M. 1989. The distribution and ecology of the Strobilomyia flies (Diptera, Anthomyiidae) infesting larch seed and cones in Finland. Annales Entomologici Fennici 55(2): 41–47.
- Raevskikh VM. 1979. Seed quality of Larix gmelinii in the Magadan region. Lesnoe Khozyaistyo 12: 39.
- Rehder A. 1940. Manual of cultivated trees and shrubs hardy in North America. 2nd ed. New York: Macmillan. 996 p.
- Rehfeldt GE. 1982. Differentiation of Larix occidentalis populations from the northern Rocky Mountain. Silvae Genetica 31(1): 13–19. Rehfeldt GE. 1983. Seed transfer guidelines for western larch (*Larix occiden*-
- talis) in the northern Rocky Mountains. Res. Note INT-331. Ogden, UT: USDA Forest Service, Intermountain Forest and Range Experiment Station. 3 p.
- Remington D. 1995. Flowering in potted western larch grafts established from juvenile ortets. In: Schmidt WC, McDonald KJ, comps. Ecology and management of Larix forests: a look ahead. Proceedings, International Symposium; 1992 October 5–9; Whitefish, MT. Gen. Tech. Rep. INT-319. Ógden, UT: USDA Forest Service, Intermountain Research Station: 498-499
- Riemenschneider DE, Nienstaedt H. 1983. Height growth to age 8 of larch species and hybrids in Wisconsin. Res. Pap. NC-239. St. Paul: USDA Forest Service, North Central Forest Experiment Station. 6 p.
- Robbins K. 1985. Risks associated with growing non-native larches in eastern North America. Northern Journal of Applied Forestry 2: 101-104.
- Ross SD. 1991. Promotion of flowering in western larch by girdling and gibberellin $A_{4/7}$ and recommendations for selection and treatment of seed trees. Res. Note 105. Victoria: British Columbia Ministry of Forests. 13 p. Ross SD, Eastham AM, Bower RC. 1985. Potential for container seed
- orchards. In: Shearer RC, comp. Proceedings, Conifer Tree Seed in the Inland Mountain West; 1985 August 5–6; Missoula, MT. Gen. Tech. Rep. INT-203. Ogden, UT: USDA Forest Service, Intermountain Forest and Range Experiment Station: 180-190.
- Rudolf PO. 1974. Larix Mill., larch. In: Schopmeyer CS, tech. coord. Seeds of woody plants in the United States. Agric. Handbk. 450. Washington, DC: USDA Forest Service: 478-485.
- Saralidze GM, Saralidze BG. 1976. A modified machine for extracting seeds from larch cones. Lesnoe Khozyaistvo 6: 44.
- Schmidt WC. 1962. Rapid viability tests for western larch seed. Proceedings of the Montana Academy of Sciences 21: 26-32.
- Schmidt WC. 1995. Around the world with Larix: an introduction. In: Schmidt WC, McDonald KJ, comps. Ecology and management of Larix forests: a look ahead. Whitefish, MT. Gen. Tech. Rep. INT-319. Proceedings, International Symposium; 1992 October 5–9. Ogden, UT: USDA Forest Service, Intermountain Research Station: 6–18.

- Schmidt WC, Gourley M. 1992. Black bear. In: Black HC, tech. ed. Silvicultural approaches to animal damage management in Pacific Northwest forests. Gen. Tech. Rep. PNW-87. Portland, OR: USDA Forest Service, Pacific Northwest Research Station: 309-331.
- Schmidt WC, Lotan JL. 1980. Phenology of common forest flora of the Northern Rockies: 1928–1937. Res. Pap. INT-259. Ogden, UT: USDA Forest Service, Intermountain Forest and Range Experiment Station. 20
- Schmidt WC, Shearer RC. 1990. Larix occidentalis Nutt., western larch. In: Burns RM, Honkala BH, tech. coords. Silvics of North America. Volume 1, Conifers. Agric. Handbk. 654. Washington DC: USDA Forest Service: 160-172.
- Schmidt WC, Shearer RC, Roe AL. 1976. Ecology and silviculture of western larch forests. Tech Bull. 1520. Washington, DC: USDA Forest Service, 96 p.
- Schubert GH. 1954. Viability of various coniferous seeds after cold storage. Journal of Forestry 52(6): 446-447.
- Shearer RC. 1959. Western larch seed dispersal over clearcut blocks in northwestern Montana. Proceedings of the Montana Academy of Sciences 19: 130-134.
- Shearer RC. 1961. A method of overcoming seed dormancy in subalpine larch. Journal of Forestry 59(7): 513-514.
- Shearer RC. 1977. Maturation of western larch cones and seeds. Res. Pap. INT-189. Ogden, UT: USDA Forest Service, Intermountain Forest and Range Experiment Station. 15 p.
- Shearer RC. 1984. Influence of insects on Douglas-fir and western larch cone and seed production in western Montana. In: Yates HO, III, ed. Proceedings, Cone and Seed Insects Working Party Conference; IUFRO Working Party S2-07-01; 1983 July 31-August 6; Áthens, GA. Asheville, NC: USDA Forest Service, Southeastern Forest Experiment Station: 112-21.
- Shearer RC. 1986. Cone production on Douglas-fir and western larch in Montana. In: Shearer RC, comp. Proceedings, Conifer Tree Seed in the Inland Mountain West Symposium; 1985 August 5-6; Missoula, MT. Gen Tech. Rep. INT-203. Ogden, UT: USDA Forest Service, Intermountain Research Station: 63–67.
- Shearer RC. 1990. Seed and pollen cone production in Larix occidentalis. In: Turnbull JW, ed. Tropical tree seed research; Proceedings, International Workshop; 1989 August 21–24; Gympie, Queensland, Australia. ACIAR Proc. 28. Burwood, Victoria, Australia: Brown Prior Anderson Pty Ltd:
- Shearer RC, Carlson CE. 1993. Barriers to germination of Larix occidentalis and Larix Iyallii seeds. In Edwards DGW, ed. Dormancy and barriers to germination. Proceedings, International Symposium of IUFRO Project Group P2.04-00 (Seed Problems); 1991 April 23–26; Victoria, BC. Victoria, BC: Forestry Canada, Pacific Forestry Centre: 127-132.
- Shearer RC, Halvorson CH. 1967. Establishment of western larch by spring spot seeding. Journal of Forestry 65(3): 188-193.
- Shearer RC, Schmidt WC. 1987. Cone production and stand density in young Larix occidentalis. Forest Ecology and Management 19: 219–226. Shearer RC, Schmidt JA, Schmidt WC. 1995. International Larix Arboretum,
- Coram Experimental Forest Headquarters, Hungry Horse, Montana, U.S.A. In: Schmidt WC, McDonald KJ, comps. Ecology and management of Larix forests: a look ahead. Proceedings, International Symposium: 1992 October 5–9; Whitefish, MT. Gen. Tech. Rep. INT-319. Ogden, UT:
- USDA Forest Service, Intermountain Research Station: 518–521. Shin D, Karnosky DF. 1995. Factors affecting seed yields of *Larix* in Michigan's Upper Peninsula. In: Schmidt WC, McDonald KJ, comps. Ecology and management of Larix forests: a look ahead. Proceedings, International Symposium; 1992 October 5–9; Whitefish, MT. Gen. Tech. Rep. INT-319. Ogden, UT: USDA Forest Service, Intermountain Research Station: 481-483.
- Shin D, Podila GK, Karnosky DF. 1994a. Genetic transformation in Larix species (larches). In: Bajaj YPS, ed. Biotechnology in agriculture and forestry, Volume 29, Plant protoplasts and genetic engineering. Berlin: Springer-Verlag: 321–336.
- Shin DI, Podila GK, Huang Y, Karnosky DF. 1994b. Transgenic larch expressing genes for herbicide and insect resistance. Canadian Journal of Forest Research 24: 2059-2067.
- Sidhu SS, Staniforth RJ. 1986. Effects of atmospheric fluorides on foliage, and cone and seed production in balsam fir, black spruce, and larch. Canadian Journal of Botany 64(5): 923-931.
- Silen RR, Olson DL. 1992. A pioneer exotic tree search for the Douglas-fir region. Gen. Tech. Rep. PNW-298. Portland, OR: USDA Forest Service, Pacific Northwest Research Station. 44 p.
- Simak M. 1966. Karyotype analysis of Larix griffithiana Carr. Hereditas 56: 137-141.
- Simak M. 1967. Seed weight of larch from different provenances (Larix decidua Mill.). Studia Forestalia Suecica 57: 1-31.

- Simak M. 1973. Separation of forest seed through flotation. IUFRO Working Party \$.02.01.06; International Symposium on Seed Processing; 1973. Bergen, Norway. Volume 1, No. 16. Stockholm: Royal College of Forestry. 21 n
- Simancik F. 1968. Germination of presoaked and redried seeds of European larch (*Larix decidua* Mill.) during a 3-year period of storage. Acta Universitatis Agricultura 37: 43–56.
- Sindelar J. 1982. Heritability of some reproduction characteristics of European larch (*L. decidua* Mill.). Communicationes Instituti Forestalis Cechosloveniae [Jiloviste-Strnady, Czechoslovakia: Forest & Game Management Research Institute] 12: 103–118.
- Sindelar J. 1987. Health and growth of larch (*Larix* spp.) progeny from open pollination and controlled cross breeding in the Krusne hory Mountains. Prace Vyzkumneho Ustavu Lesniho Hospodarstvi a Myslivosti (Strnady) 70: 37–69.
- Skovforenings fTulstrup NP (ed.) 1952. [in Danish: Forest tree seed: some practical information]. Copenhagen: Dansk Roudvalg, 69 p.
- Smith RF. 1981. How early can tamarack cones be collected? Tech. Note. 35. Frederickton, NB: Forestry Canada, Maritimes Forest Research Centre. 4 p.
- Sorensen FC. 1990. Stratification requirements for germination of western larch (*Larix occidentalis* Nutt.) seed. Res. Note PNW-493. Portland, OR: USDA Forest Service, Pacific Northwest Research Station. 11 p.
- Stein WI, Danielson R, Shaw N, Wolff S, Gerdes D. 1986. Users guide for seeds of western trees and shrubs. Gen. Tech. Rep. PNW-193. Portland, OR: USDA Forest Service, Northwest Research Station. 45 p.
- Suo QS. 1982. Studies on the fruiting role in natural stands of *Larix gmelinii* var. *olgensis* Henry in Zhanbei Mountain Range. Scientia Silvae Sinicae 18(4): 347–356.
- Thompson RG, von Aderkas P. 1992. Somatic embryogenesis and plant regeneration from immature embryos of western larch. Plant Cell Reports 11(8): 379–385.
- Tkachenko ME, Asoskov Al, Sinev VN. 1939. Obshee lesovodstvo [in Russian: General forestry]. Leningrad. 745 p.
- Toda R, Mikami S. 1976. The provenance trials of Japanese larch established in Japan and the tentative achievements. Silvae Genetica 25: 209–216.
- Tosh KJ, Powell GR. 1986. Proliferated, bisporangiate, and other atypical cones occurring on young, plantation-grown *Larix Iaricina*. Canadian Journal of Botany 64: 469–475.

- Tosh KJ, Powell GR. 1991. Production and distribution of seed and pollen cones on *Larix laricina* trees in young plantations. Canadian Journal of Forest Research 21(4): 446–454.
- Trenin VV, Chernobrovkina NN. 1984. Embryogenesis and quality of the seeds in *Larix sibirica* plantations. Lesovedenie 2: 84–88.
- Tulstrup NP, ed. 1952. Skovfrø nogle praktiskeoplysinger [in Danish: Forest tree seed: some practical information]. Copenhagen: Dansk Skovforenings frøjudvalg 69 p.
- Skovforenings frøudvalg. 69 p.
 Turgeon JJ. 1989. Spatial distribution of tamarack cones and those infested by a cone maggot, *Strobilomyia* sp. (Diptera: Anthomyiidae), in Ontario: preliminary results. Proceedings, 3rd Cone and Seed Insects Working Party Conference S2.07-01, IUFRO, 1988, June 26–30; Victoria, BC. Victoria, BC: Forestry Canada, Pacific Forestry Centre: 181–191.
- Wang BSP. 1982. Long-term storage of Abies, Betula, Larix, Picea, Pinus, and Populus seeds. Proceedings, International Symposium on Forest Tree Seed Storage. IUFRO Working Party S2.01.06, Seed Problems. 1980 September 23–27; Chalk River, ON. Ottawa: Environment Canada, Canadian Forestry Service: 212–218.
- Wang BSP, Charest PJ, Downie B. 1993. Ex situ storage of seeds, pollen and in vitro cultures of perennial woody plant species. For Pap. 113. Rome: FAO.
- Wang BSP. 1995. Personal communication. Chalk River, ON: Forestry Canada, Petawawa National Forestry Institute.
- WFTSC [Western Forest Tree Seed Council]. 1966. Sampling and service testing western conifer seeds. Portland, OR:WFTSC. 36 p.
- Worrall J. 1993. Temperature effects on bud-burst and leaf-fall in subalpine larch. Journal of Sustainable Forestry 1(2): 1–18.
- Wright JW. 1965. Provenance studies in the North Central Region. In: Read RA, ed. Proceedings, International Symposium. Central States Forest Tree Improvement Conference; 1964 October 1–3; Lincoln, NE. Lincoln: Nebraska Agricultural Experiment Station: 5–9.
- Xu Z. 1992. Fruiting of Larix gmelinii in 1989 in Tuqiang Forestry Bureau jurisdiction area of the Greater Xingan Mountains. Chinese Journal of Ecology 11(3): 8–12.
- Young JA, Young CG. 1992. *Larix* Mill., larch. In: Dudky TR, ed. Seeds of woody plants in North America. Portland, OR: Dioscorides Press: 196–199.
- Zensen F. 1980. Improved processing techniques for western larch. Tree Planters' Notes 31(4): 23–25.

Zygophyllaceae—Caltrop family

Larrea tridentata (Sessé & Moc. ex DC.) Coville

creosotebush

Richard T. Busing

Dr. Busing is an ecologist at the USDI Geological Survey, Corvallis, Oregon

Synonyms. Larrea tridentata (DC.) Cov. **Other common names.** greasewood, gobernadora, hediondilla.

Growth habit and occurrence. Creosotebush— Larrea tridentata (Sessé & Moc. ex DC.) Coville—is an evergreen shrub native to the arid subtropical regions of the southwestern United States, Mexico, Argentina, and Chile (Benson and Darrow 1945). Whether the North American species L. tridentata is distinct from the South American species L. divaricata Cav. has been unclear (Benson and Darrow 1945), but most recent authors recognize L. tridentata as a separate species. It is the dominant shrub in all 3 warm deserts of the United States: the Mojave, Sonoran, and Chihuahuan Deserts (Barbour and others 1980). Although creosotebush can grow on a variety of substrates, it is most abundant on calcareous soils (Musick 1978). Stands vary in density and stature, depending on the aridity of the site (Woodell and others 1969). Under very low rainfall, shrubs are smaller and more widely spaced than those in stands under more mesic conditions. Morphological and physiological adaptations of the genus Larrea to growth under xeric conditions are well studied (Barbour and others 1974, 1977). Despite dominance of the species in xeric sites, the emergence and growth of seedlings is favored by mesic conditions. Moisture, neutral pH, low salinity, and moderate temperatures are conducive to successful germination and seedling establishment (Barbour and others 1977).

Use. Creosotebush is not browsed by livestock. Although an edible livestock feed has been made from creosotebush and a valuable antitoxidant has been extracted from the shrub (Duisberg 1952), no economically feasible program for gathering and using large amounts of creosotebush has been developed. Creosotebush, like other common plants with peculiar odor or taste, has been used in traditional medicine to cure various ills (Benson and Darrow 1945). In arid and semiarid parts of the Southwest, creosotebush is used for landscaping and reclamation of disturbed lands (Day and Ludeke 1980; Graves and others 1978; Williams and others 1974).

Flowering and fruiting. Creosotebush has perfect flowers. It blooms most profusely in the spring but may flower from time to time throughout the year (Kearney and Peebles 1951; Valentine and Gerard 1968). The fruit is a densely white, villous, 5-celled capsule (Kearney and Peebles 1951). When fruits are cast, they separate into individual carpels, each normally containing 1 seed (figures 1 and 2) (Martin 1969). Carpel fill under natural conditions averages 35% (range 12 to 62%) (Valentine and Gerard 1968). Plants may fruit sparingly at 4 to 6 years of age and reach full fruiting maturity at 8 to 13 years (Martin 1974). Annual production ranges from 39 to 278 fruits/100 g (11 to 79/oz) of branch or from 119 to 1,714 fruits/plant (Valentine and Gerard 1968).

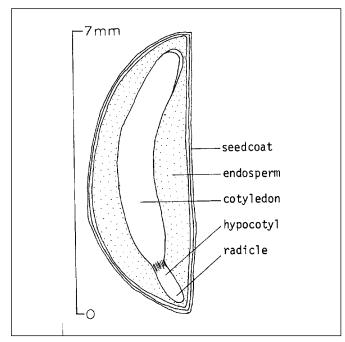
Collection, extraction, and storage. Ripe fruits may be collected from the shrub in the late spring or early summer. Fumigation or dusting fruits with insecticide is advisable to prevent insect damage. Clean seeds, extracted from the carpels, are small—there are about 374,800/kg (170,000/lb)—and are not usually available on the market (Knipe and Herbel 1966; Martin 1969). Viability of seeds in carpels declined little after 2 to 4 years in dry storage at room temperatures, and some 7- to 8-year-old lots germinated well (Barbour and others 1977; Valentine and Gerard 1968). This information strongly suggests that the seeds are orthodox in storage behavior and should store well for many years at low temperatures and moisture contents.

Figure I—Larrea tridentata, creosotebush: single carpel.



Larrea • 651

Figure 2—*Larrea tridentata*, creosotebush: longitudinal section through a carpel.



Pregermination treatments. Creosotebush seeds in carpels exhibit some seedcoat dormancy (McGee and Marshall 1993). Germination can be increased by removal of the carpel (Tipton 1984) and, to a lesser extent, by leaching of the intact carpel (Barbour 1968; Tipton 1984). Partial destruction of the carpel by mechanical abrasion is known to increase germination. Seeds in carpels so treated have a high average percentage germination (93%) over a range of 10 to

60 °C. Yet, exposing seeds to warm temperatures (over 37 °C) has been found to reduce germination, and continuous exposure to cold temperatures prior to sowing is desirable (Barbour 1968). Storage in partially sealed plastic bags with activated carbon for 30 days at 2 °C is recommended for high percentage germination (Graves and others 1975).

Germination. There are no official testing prescriptions for creosotebush. In one series of tests, germination of unscarified seeds (computed on filled carpel basis) in carpels at 17 °C ranged from 55 to 90% (average 74%) (Valentine and Gerard 1968). Carpels were dusted with fungicide and placed on moist blotter paper in petri dishes in humidified germinators (Valentine and Gerard 1968). Fungicide treatments may delay and reduce germination, however (Tipton 1985). Conditions conducive to germination include darkness (Barbour 1968; Tipton 1985), high moisture with wetting and drying cycles (Barbour 1968; McGee and Marshall 1993), temperatures near 23 °C, low salinity, and near-zero osmotic pressure (Barbour 1968).

Seedling care. Seedling survival is very low in natural populations (Ackerman 1979), and large-scale seedling establishment is thought to be rare (Barbour 1968). Heavy rains in late summer increase seedling germination and survival (Ackerman 1979; Boyd and Brum 1983). Under laboratory conditions, maximum root growth occurred at 29 °C in a medium that was slightly acidic, non-saline, and nearzero in osmotic pressure (Barbour 1968). Seedlings grown in acidic media are highly susceptible to phosphorus toxicity (Musick 1978).

References

Ackerman TL. 1979. Germination and survival of perennial plant species in the Mojave Desert. Southwestern Naturalist 24: 399-408.

Barbour MG. 1968. Germination requirements of the desert shrub Larrea divaricata. Ecology 49: 915–923. Barbour MG, Burk JH, Pitts, WD. 1980.

Terrestrial plant ecology. Menlo Park, CA: Benjamin/Cummings Publishing. 604 p.

Barbour MG, Cunningham GL, Oechel WC, Bamberg SA. 1977. Growth and development, form and function. In: Mabry TJ, Hunziker JH, Difeo DR, eds. Creosote bush. Stroudsburg, PA: Dowden, Hutchinson, and Ross: 48-91.

Barbour MG, Diaz DV, Breidenbach RW. 1974. Contributions to the biology of Larrea species. Ecology 55: 1199-1215.

Benson L, Darrow RA. 1945. A manual of southwestern trees and shrubs. Biol. Sci. Bull. 6. [Tucson]: University of Arizona. 411 p.

Postdispersal reproductive biology of a Mojave Boyd RS, Brum GD. 1983. Desert population of Larrea tridentata (Zygophyllaceae). American Midland Naturalist 110: 25-36.

Day AD, Ludeke KL. 1980. Reclamation of copper mine wastes with shrubs in the southwestern U.S.A. Journal of Arid Environments 3: 107-112.

Duisberg PC. 1952. Development of a feed from creosotebush (Larrea divaricata) determination of its nutritive value. Journal of Animal Science

Graves WL, Kay BL, Williams WA. 1975. Seed treatment of Mojave Desert shrubs. Agronomy Journal 67: 773-777.

Graves WL, Kay BL, Williams WA. 1978. Revegetation of disturbed sites in the Mojave Desert with native shrubs. California Agriculture 32: 4-5.

Kearney TH, Peebles RH. 1951. Arizona flora. Berkeley: University of California Press. 1032 p.

Knipe D, Herbel CH. 1966. Germination and growth of some semidesert grassland species treated with aqueous extract from creosotebush. Ĕcology 47: 775–781.

Martin SC. 1974. Larrea tridentata, creosotebush. In: Schopmeyer CS, tech. coord. Seeds of woody plants in the United States. Agric. Handbk. 450. Washington, DC: USDA Forest Service: 486-487.

McGee KP, Marshall DL. 1993. Effects of variable moisture availability on seed germination in three populations of Larrea tridentata. American Midland Naturalist 130: 75-82.

Musick HB. 1978. Phosphorus toxicity in seedlings of Larrea divaricata grown in solution culture. Botanical Gazette 139: 108-111.

Tipton JL. 1984. Evaluation of three growth curve models for germination data analysis. Journal of the American Society of Horticultural Science 109: 451-454

Tipton JL. 1985. Light, osmotic stress, and fungicides affect hulled creosotebush mericarp germination. Journal of the American Society of Horticultural Science 110: 615-618.

Life history and characteristics of the cre-Valentine KA, Gerard JB. 1968. osotebush, Larrea tridentata. Bull. 526. Las Cruces: New Mexico State University Agricultural Experiment Station. 32 p.

Williams WA, Cook OD, Kay BL. 1974. Germination of native desert shrubs. California Agriculture 28: 13.

The behaviour of Larrea divaricata Woodell SRJ, Mooney HA, Hill AJ. 1969. (creosote bush) in response to rainfall in California. Journal of Ecology \$7: 37-44.

Ericaceae—Heath family

Ledum L.

Labrador-tea

Tricia L. Wurtz

Dr. Wurtz is a research ecologist at the USDA Forest Service's Pacific Northwest Research Station, Boreal Ecology Cooperative Research Unit, Fairbanks, Alaska

Other common names. trapper's-tea, trapper's tea. Growth habit, occurrence and use. The genus Ledum—Labrador-tea—comprises 3 evergreen shrubs with a wide distribution (table 1). Plants range from 0.3 to 0.8 m tall and are much-branched. The leaves are leathery, lanceshaped, and hairy on the lower surface and have a characteristic spicy fragrance. Labrador-tea produces seeds vigorously; in its natural environment it can reproduce either from seeds (McGraw and Shaver 1982) or vegetatively (Sumner 1964). The below-ground system develops as result of layering by the above-ground shoots, and as much as 5 times more biomass has been documented below-ground than above, with clones covering 5 to 10 m² (Calmes and Zasada 1982). Marsh Labrador-tea is an alternate host for spruce needle rust—*Chrysomyxa ledicola* Legerh. (Ziller 1974). Sumner (1964) gives a detailed description of Labrador-tea morphology in interior Alaska. Leaves of marsh Labradortea can be boiled to make an aromatic tea; excessive doses can cause drowsiness or intestinal disturbance. Labrador-tea

Flowering and fruiting. Flower buds are initiated in the summer months at the tips of new shoots. They overwin-

produces a sesquiterpene, germacrone, that makes it highly

unpalatable to snowshoe hares (Reichardt and others 1990).

Western Labrador-tea contains toxic alkaloids known to be

poisonous to livestock (MacKinnon and others 1992).

ter and flower the following spring, in late May and early June (Reader 1982). Flowers are white, with protruding stamens; they occur in numerous umbel-like clusters. Fruits occur as drooping clusters of dry capsules (figure 1). A large number of seeds are produced per flower. Sumner (1964) found a range of 34 to 181 seeds per fruit in her study of marsh Labrador-tea in interior Alaska. Extensive flowering is common. Seeds are small (bog Labrador-tea, 1.8 to 3.0 mm by 0.2 to 0.3 mm; marsh Labrador-tea, 1.4 to 2.0 mm by 0.2 to 0.3 mm) (Karlin and Bliss 1983). Seedcoats are golden and translucent, with a loose, elongated testa that aids wind dispersal (Densmore 1997). Calmes and Zasada (1982) found that only 45% of bog Labrador-tea seeds were filled.

Extraction, cleaning, and storage of seeds. Seed capsules open as they dry, readily releasing seeds. Empty capsules can be separated from seed with a fine-mesh sieve. Most seed viability is lost within 1 year of collection. When seeds were stored for 22 months at 4 °C, germination dropped from 58 to 16% (Karlin and Bliss 1983).

Pre-germination treatments. Labrador-tea does not require cold stratification for germination, but most data suggest that stratification improves germination. In a study of marsh Labrador-tea, seeds exhibited shallow dormancy (Calmes and Zasada 1982); 30 days of cold stratification

| Scientific name & synonym | Common name | Occurrence |
|--|----------------------|--|
| L. glandulosum Nutt. | western Labrador-tea | N Europe |
| L. palustre L. ssp. decumbens (Ait.) Hulten L. palustris ssp. groenlandicum (Oeder) Hulten | marsh Labrador-tea | SE & interior Alaska; Canada E to Newfoundland, S to New Jersey, Ohio, Minnesota, & Washington |
| L. groenlandicum Oeder. L. decumbens (Ait.) Lodd ex Steud. | bog Labrador-tea | Alaska & E through Canada to Greenland S to Labrador & Hudson Bay; also N Europe & Asia |

Ledum • **653**

Figure I—Ledum groenlandiicum, bog Labrador-tea: individual dry capsules.



increased the rate and percentage of germination. Densmore (1997) achieved 100% germination of marsh Labrador-tea at 20 °C and with 20 hour day-length following cold stratification. In another study, marsh Labrador-tea germinated best without any stratification (Karlin and Bliss 1983).

Germination tests. Seeds can be sprinkled on the surface of a moist substrate and covered with clear plastic film. Light is required for germination (Calmes and Zasada 1982; Karlin and Bliss 1983); germination is enhanced with longer day-lengths (Densmore 1997). In addition to light, optimal germination conditions include a continually moist, somewhat acidic substrate (pH 5.5) and mean daily temperatures ≥ 17 °C (Karlin and Bliss 1983). Treating seeds with gibberellic acid greatly increased germination under a variety of environmental conditions (Junttila 1972).

Nursery practice. Marsh Labrador-tea has been successfully propagated from seeds for horticultural purposes. The seeds should be sown thinly in boxes of pure, finely sifted peat moss, and then covered with a fine dusting of peat moss (Sheat 1948). Cuttings taken from mature plants in mid-December rooted well (Dirr and Heuser 1987), but below-ground stem cuttings produced few new shoots (Calmes and Zasada 1982). Half-mature side shoots can be pulled off and rooted in a mixture of peat moss, loam, and sand (Sheat 1948).

Seedling care. Labrador-tea seedlings are fragile and slow-growing. After 4 months of growth in a greenhouse, seedlings of bog Labrador-tea were only a few millimeters tall (Sumner 1964). Though seeds can germinate in watersaturated substrates, seedling survival and establishment are enhanced with better drainage.

References

- Calmes MA, Zasada JC. 1982. Some reproductive traits of four shrub species in the black spruce forest type of Alaska. Canadian Field-Naturalist 96: 35-40.
- Densmore RV. 1997. Effect of day length on germination of seeds collected in Alaska. American Journal of Botany 84(2): 274-278.
- Dirr MA, Heuser CW Jr. 1987. The reference manual of woody plant propagation: from seed to tissue culture. Athens, GA: Varsity Press. 239 p. Hulten E. 1968. Flora of Alaska and neighboring territories. Stanford, CA: Stanford University Press.
- Junttila O. 1972. Effect of gibberellic acid on dark and light germination at different temperatures of Calluna, Ledum and Rhododendron seeds. Physiologia Plantarum 26: 239-243.
- Karlin ÉF, Bliss LC 1983. Germination ecology of Ledum groenlandicum and Ledum palustre ssp. decumbens, in accordance with latitudinal change. Arctic and Alpine Research 15(3): 397–404.
- MacKinnon A, Pojar J, Coupe R. 1992. Plants of northern British Columbia. Edmonton, AB: British Columbia Ministry of Forests and Lone Pine Publishing, 345 pp.
- McGraw, JB Shaver, GR. 1982. Seedling density and seedling survival in Alaskan cotton grass tussock tundra. Holarctic Ecology 5(2): 212–217.
- Reader RJ. 1982. Variation in the flowering date of transplanted ericacious shrubs in relation to their flowering season. Journal of Biogeography. 9: 397-410
- Reichardt PB, Bryant JP, Anderson BJ, Phillips D, Clausen TP, Meyer M, Frisby K. Germacrone defends Labrador tea from browsing by snowshoe hares. Journal of Chemical Ecology 16(6): 1961-1970
- Sheat WG. 1948. Propagation of trees, shrubs and conifers. London: Macmillan and Co. 479 p.
- Sumner PC. 1964. Ecology of Ledum groenlandicum Oeder in interior Alaska [MS thesis]. Fairbanks: University of Alaska. 174 p.
- Viereck LA, Little EL Jr. 1972. Alaska trees and shrubs. Agric. Handbk. 410. Washington, DC: USDA Forest Service. 265 p.
- Young JA, Young CG. 1992. Seeds of woody plants in North America. Portland, OR: Dioscorides Press. 405 p.
- Ziller WG. 1974. The tree rusts of western Canada. Pub. 1329. Victoria, BC: Canadian Forestry Service. 272 p.

Fabaceae—Pea family

Lespedeza Michx. lespedeza

Richard T. Busing and Willis G. Vogel

Dr. Busing is an ecologist with the USDI Geological Survey, Corvallis, Oregon; Mr. Vogel retired from the USDA Forest Service's Northeastern Research Station

Growth habit, occurrence, and use. The genus Lespedeza includes about 140 species of shrubs, sub-shrubs, and herbs (Hensen 1957). Most species are native to the temperate regions of eastern Asia and only about 11 species are considered native to North America (Clewell 1966). All native species are herbaceous; however, several species of shrub lespedeza have been introduced into the United States (table 1). The non-native shrub lespedezas tend to have herbaceous stems with woody bases. All species listed in table 1 are planted for conservation and management purposes (Kelsey and Dayton 1942; Strausbaugh and Core 1964). Both shrub and Thunberg lespedezas are commonly referenced in the floristic literature (Gleason and Cronquist 1991). Leafy lespedeza, a less frequently referenced species, is noted by some to occur in the central-eastern United States (Clewell 1966; Isely 1990; Kartesz 1994). Although the name L. japonica has been used since the 1930s, many of the L. japonica materials have been re-identified as L. thunbergii (Vogel 1974). Classification of these shrubs is difficult and confused because of variation resulting from interspecific hybridization (Clewell 1966). Shrub lespedeza is the most common and widely planted shrub in the genus in the United States (Davison 1954; Vogel 1974).

Lespedeza shrubs are adapted primarily to the southeastern two-thirds of the United States, except for southern Florida (Clewell 1966; Davison 1954). They are planted mainly for wildlife food and cover (Owsley and Surrency 1989) and for erosion control (Gabrielson and others 1982; USDA SCS 1980). Soil enrichment by nitrogen-fixing symbionts is also a potential benefit (Allen and Allen 1981). The seeds are preferred quail food (Crider 1952; Davison 1954; Vogel 1974). Some plantings have been made for ornamental purposes (Clewell 1966; Crider 1952). Grown to maturity, plants of shrub lespedeza may reach a height of 3 m but more commonly 1.2 to 2.4 m (Crider 1952; Davison 1954; Vogel 1974). In management for seed production, stems of some shrub lespedezas must be cut back to the ground (Davison 1954; Vogel 1974).

Superior strains. Superior strains of shrub lespedeza have been selected and developed mostly at the plant material centers of the USDA Natural Resources Conservation Service (formerly the Soil Conservation Service) in the East and Southeast (Vogel 1974). Strains 100 and 101 of shrub lespedeza were developed for their greater production of seed and persistence of fruits on the plants after ripening (Davison 1954). *L. bicolor* 'Natob' matures seeds much earlier and is more winter-hardy than any other strain of shrub lespedeza grown in the United States. Thus, it can be grown farther north than other shrub lespedezas (Clewell 1966). A selection of Thunberg lespedeza called VA-70 (USDA SCS

| Scientific name & synonym(s) | Common name(s) | Occurrence |
|---|--|--|
| L. bicolor Turcz. | shrub lespedeza, bicolor lespedeza | Origin: E Asia; Arkansas to Virginia, S to N Florida & Texas |
| L. cyrtobotrya Miq. | leafy lespedeza, shrub lespedeza | Origin: temperate E Asia; central E US |
| L. thunbergii (DC.) Nakai L. sieboldii Miq. L. racemosa Dipp. L. formosa Koehne L. japonica Bailey Desmodium penduliflorum Oudem. | Thunberg lespedeza | Origin: E Asia; similar range as shrub lespedeza but not as far N; best adapted to N Florida, S Alabama, & S Mississippi |

Lespedeza • 655

1980) ripens seeds a month earlier than most strains of shrub lespedeza, thus adapting it to the mountains and more northerly areas of the South (Vogel 1974).

Seeds of these strains have been marketed, but production has been so erratic that seed supplies can be scarce or nonexistent. Some problem exists in maintaining seed supplies of pure strains, apparently because of cross-pollination.

Flowering and fruiting. The flowers are loosely arranged on elongate racemes and are mostly rose-purple, with gradation to white in some variants (Ohwi 1965; Rehder 1940; Strausbaugh and Core 1964). The chasmogamic flowers may be self- or cross-pollinated (Clewell 1966; Crider 1952; Ohwi 1965). Honey bees (*Apis mellifera* L.), bumble bees, and other insects are necessary for pollination (Crider 1952; Graetz 1951).

Time of flowering and fruiting varies among species and strains, but it is also controlled by the latitude where the plants are grown. Flowering occurs mostly in July and August but will begin in June in Mississippi and as late as September in Maryland. The brown fruits are 1-seeded indehiscent legumes (pods) that mature mostly in late September and October (Vogel 1974) (figure 1). The legumes fall to the ground when ripe, and most of them are down by early winter (Crider 1952).

A light seedcrop may occur the first year from 1-yearold transplants, and good seedcrops can be expected each succeeding year (Crider 1952). Seeds of shrub lespedeza are pale brown to olive and copiously flecked with purple. Seeds of Thunberg lespedeza are solid dark purple (Musil

Figure 1—Lespedeza, lespedeza: legumes (**above**) of L. bicolor, shrub lespedeza (**left**) and L. thunbergii, Thunberg lespedeza (**right**); and seeds (**below**) of L. bicolor, shrub lespedeza (**left**) and L. thunbergii, Thunberg lespedeza (**right**).



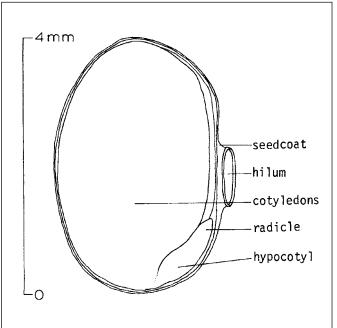
1963) (figure 1). Seeds of lespedeza have little or no endosperm (figure 2).

Collection of fruits; extraction and storage of seeds. Shrub lespedeza seeds are most commonly harvested with a combine as soon as the fruits are ripe and moderately dry. The combined material, which includes stems, intact legumes, and hulled seed, is air-dried and then cleaned to separate seed and legumes from the stems and inert matter. Seeds that remain in their legumes can be hulled by running them again through a combine or through a huller-scarifier and then should be cleaned (Vogel 1974).

Seed yields may exceed 560 kg/ha (500 lb/ac) (Byrd and others 1963), but more commonly yields range from 336 to 447 kg/ha (300 to 400 lb/ac) (Crider 1952; Vogel 1974). Weight of cleaned seeds per volume was 67 kg/bu (60 lb/bu) (Vogel 1974). The number of cleaned seeds is about 187,000/kg (85,000/lb) for common shrub lespedeza (Crider 1952; Strausbaugh and Core 1964; Vogel 1974); 140,000/kg (64,000/lb) for 'Natob' bicolor (Crider 1952; Vogel 1974); and 154,000 to 159,000/kg (70,000 to 72,000/lb) for Thunberg lespedeza (Strausbaugh and Core 1964; Vogel 1974).

Seeds are stored at 10 °C and 40% relative humidity. They may be stored either hulled or unhulled, but seeds stored in the hull remain viable longer than hulled seeds. Length of viability varies with harvest years and storage treatment, but seeds have been viable after 20 years of storage (Vogel 1974).

Figure 2—Lespedeza thunbergii, Thunberg lespedeza: longitudinal section through a seed.



Pregermination treatments. A high percentage of shrub lespedeza seeds have hard seedcoats and should be scarified before planting. Mechanical scarification is the preferred method. A huller-scarifier is one machine used for this purpose (Vogel 1974). About 50% of the seeds cleaned in a hammermill will be scarified. Fifty percent scarification allows a good stand to become established the first year but holds some seeds dormant for germination the second year. This could help assure stand establishment in case of failure or poor establishment the first year (Vogel 1974). Seeds can also be scarified by immersion in concentrated sulfuric acid for 30 minutes, followed by washing and drying (Crider 1952). The acid treatment causes less damage to older brittle seeds than does mechanical treatment (Vogel 1974).

Germination tests. Germination tests can be made by placing seeds between blotters in a petri dish, in a rolled towel (either horizontally or vertically), or in sand or soil and holding them at temperatures of 20 °C for 16 hours and 35 °C for 8 hours for each day. Light is not required, but it has been used with no effect on germination. First counts of germinated seeds are made at 7 days and last counts at 21

days. Percentage germination is similar for all 3 species; the average is about 76%. Seed purity is 95% or higher (Vogel 1974).

Nursery practices. Seeds should be broadcast in large quantities—11 to 16 kg/ha (10 to 14 lb/ac)—on a firm seedbed lacking weeds (USDA SCS 1980). Inoculation with a specific Rhizobium strain is recommended at the time of planting (USDA SCS 1980). When growing seedlings for transplanting, rows should be spaced 0.9 to 1.2 m (3 to 4 ft) apart and planted with 39 to 66 seeds/m (12 to 20 seeds/ft) of row. Seeds inoculated with group 4 (cowpea) inoculant are sown in shallow furrows and covered 6 to 13 mm ($^{1}/_{4}$ to 1/2 in) deep. Mid-spring is the ideal time for seeding. The time interval for seeding starts in the spring at the last expected frost date and continues thereafter for about 6 weeks. Seeds are treated with tetramethethylthiuram disulfide (thiram) for fungus control. About 95% of the 1-yearold seedlings are usable. For producing wildlife food, direct seeding in the field is more popular than transplanting seedlings (Crider 1952; Vogel 1974). Optimal growth occurs in well-drained, non-acidic soils (USDA SCS 1980).

References

- Allen ON, Allen EK. 1981. The Leguminosae. Madison: University of Wisconsin. 812 p.
- Byrd M, Young WC, Davison VE. 1963. Seed yields of shrub lespedezas in Arkansas. Journal of Wildlife Management 27: 135-136.
- Clewell AF. 1966. Identification of the lespedezas in North America and a selected bibliography on lespedeza. Bull. 7. FL: Tall Timbers Research Station. 29 p.
- Crider FJ. 1952. Natob: a new bush lespedeza for soil conservation. Circ. 900. Washington, DC: USDA Soil Conservation Service. 10 p.
- Davison VE. 1954. Lespedezas for quail and good land use. Leafl. 373. Washington, DC: USDA Soil Conservation Service. 8 p.
- Gabrielson FC, Cross EA, Bradshaw DK, Carter OC. 1982. ence on germination and plant growth of Kobe lespedeza and other species used for surface mine revegetation. Reclamation and Revegetation Research 1:271-281
- Gleason HA, Cronquist A. 1991. Manual of vascular plants of northeastern United States and adjacent Canada. 2nd ed. New York: New York Botanical Garden. 910 p.
- Graetz KE. 1951. Shrub lespedeza requires insect pollination. Soil Conservation 16: 224-226.
- Hensen PR. 1957. The lespedezas: Part 1. Advances in Agronomy 9: 113 - 122
- Isely D. 1990. Vascular flora of the southeastern United States. Chapel Hill: University of North Carolina Press. 258 p.

- Kartesz JT. 1994. A synonomized checklist of the vascular flora of the United States, Canada, and Greenland. Volume 2. Portland, OR: Timber Press. 816 p.
- Kelsey HP, Dayton WA, eds. 1942. Standardized plant names: a revised and enlarged listing of approved scientific and common names of plants and plant products in American commerce or use. 2nd ed. Harrisburg, PA: J. Horace McFarland. 2675 p.
- Musil AF. 1963. Identification of crop and weed seeds. Agric. Handbk. 219. Washington, DC: USDA. 171 p.
- Ohwi J. 1965. Flora of Japan. Washington, DC: Smithsonian Institution. ГÓ67 р.
- Owsley CM, Surrency ED. 1989. Registration of 'Amquail' Thunberg lespedeza. Crop Science 29: 238.
- Rehder A. 1940. Manual of cultivated trees and shrubs. 2nd ed. New York: Macmillan. 2996p
- Strausbaugh PD, Core ET. 1964. Flora of West Virginia. Bull. Series 65 (#3–2), Volume IV. Morgantown: University of West Virginia. 861–1041. USDA SCS [Soil Conservation Service]. 1980. VA-70 shrub lespedeza. Prog.
- Aid 1277. Washington, DC: USDA SCS: 328-355.
- Vogel WG. 1974. Lespedeza Michx., lespedeza. In: Schopmeyer CS, tech. coord. Agric. Handbk. 450. Seeds of woody plants in the United States. Washington, DC: USDA Forest Service: 488-490.

Fabaceae—Pea family

Leucaena leucocephala (Lam.) de Wit.

leucaena

C. D. Whitesell and John A. Parrotta

Dr. Whitesell retired from the USDA Forest Service's Pacific Southwest Forest and Range Experiment Station; Dr. Parrotta is a research program leader at the USDA Forest Service's Research and Development National Office, Arlington, Virginia

Other common names. leadtree, *zarcilla*, *popinac*, *koa haole*, *tantau*.

Synonyms. Leucaena glauca (L.) Benth., L. blancii Goyena, L. glabrata Rose, L. greggii Watson, L. latisiliqua (L.) W.T. Gillis, L. salvadorensis Standl.

Growth habit, occurrence, and use. The genus Leucaena includes about 50 species of trees and shrubs that are native to Central America and southeast Asia. Leaves, legumes (pods), and young seeds of at least 4 Leucaena species have been used by humans for food since the time of the Mayans (Brewbaker and others 1970). Leucaena— Leucaena leucocephala (Lam.) de Wit.—the most widespread member of the genus, originated in Mexico and Central America (Brewbaker and others 1972) but is now considered pantropical. It is found throughout the West Indies from the Bahamas and Cuba to Trinidad and Tobago and has become naturalized in southern Texas and southern Florida; it also has been planted in California (Little and Wadsworth 1964). The species was introduced to Puerto Rico and the Pacific Islands during the Spanish colonial era and to Hawaii about 1864. It invades cleared areas and forms dense thickets, either as a shrub or small tree up to 10 m in height (Takahashi and Ripperton 1949). This species is evergreen when moisture is not a limiting factor. Strains of leucaena can be categorized as one of two types: the "common" (or "Hawaiian") and the "giant" (or "Salvadorian") (Brewbaker and others 1972). The common type, representing the strains most commonly naturalized outside of the species' native range, is a drought-tolerant, branchy, abundantly flowering, and aggressive shrub or small tree. The Salvadorian type is an erect tree that attains heights up to 20 m (Brewbaker and others 1972; NAS 1984). In many parts of the world, the species is considered a weed.

Leucaena is used for a variety of purposes, including timber, fuelwood, forage, and organic fertilizer. It is planted as a shade tree for coffee, cacao, and other cash crops; for soil fertility improvement; erosion control; and site prepara-

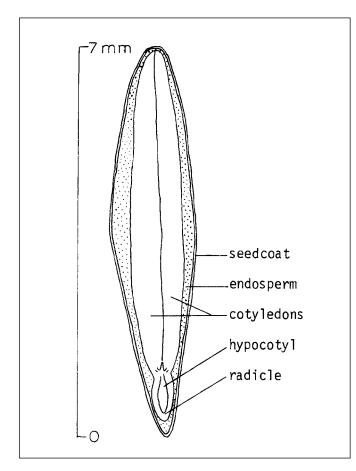
tion in reforestation (Neal 1965; NAS 1984; Parrotta 1992; Whitesell 1974). The light reddish heartwood is easily worked but is of low to medium durability. It is used for light construction, boxes, and particleboard. The wood is considered a promising source of short-fiber pulp for paper production. The protein-rich leaves and legumes are widely used as fodder for cattle, water buffalo, and goats. The protein content of dry forage ranges from 14.0 to 16.2% (Oaks and Skov 1967). Depending on variety, the protein consists of 19 to 47% mimosine (Brewbaker and others 1972), an amino acid that can cause weight loss and ill health in monogastric animals such as pigs, horses, rabbits, and poultry when leucaena fodder comprises more than 5 to 10% (by weight) of the diet. Ruminants (cows, buffalo, and goats) in most parts of the world (except for Australia, Papua New Guinea, and parts of Africa and the Pacific) have stomach microorganisms that render mimosine harmless.

Flowering and fruiting. Flowering phenology varies widely among varieties and with location. The common type varieties flower year-round, often beginning as early as 4 to 6 months after seed germination. The giant varieties flower seasonally, usually twice a year. The spherical, whitish flower heads are 2.0 to 2.5 cm in diameter and are borne on stalks 2 to 3 cm long at the ends or sides of twigs (Parrotta 1992). The fruits, generally produced in abundance from the first year onward, are flat, thin legumes that are dark brown when ripe; they measure 10 to 15 cm long and 1.5 to 2.0 cm wide. A legume contains 15 to 20 seeds (Parrotta 1992). The seeds are small (8 mm long), flat, teardrop-shaped, shiny, and dark brown with a thin but fairly durable seedcoat (figures 1 and 2). The seeds are usually released from dehiscent legumes while still on the tree, although unopened or partially opened legumes may be carried some distance by wind. The legumes are commonly eaten by and pass through the digestive tracts of livestock, which appear to be important dispersal agents in pastures.

Figure I—Leucaena leucocephala, leucaena: seed.



Figure 2—Leucaena leucocephala, leucaena: longitudinal section through a seed.



Collection, extraction, and storage. Legumes may be collected from branches when ripe, before dehiscence; they should be sun-dried and then threshed to release seeds. Threshing is commonly done by beating the dried legumes in cloth bags. There are about 17,000 to 24,000 clean seeds/kg (11,000/lb) (Parrotta 1992). Unscarified seeds will remain viable for more than 1 year when stored under dry conditions at ambient temperatures and up to 5 years stored at 2 to 6 °C. Dried, scarified seeds will remain viable for 6 to 12 months (van den Beldt and others 1985; Daguma and others 1988; Parrotta 1992).

In Hawaii the larvae of a recently introduced beetle—
Araecerus levipennis Jordan—can destroy the seed. At
times, virtually all of the legumes in certain stands are
infested (Sherman and Tamashiro 1956). Seeds should be
fumigated as soon as possible after collection to kill the
larvae. Because of the uncertain status of methyl bromide at
this time, local extension authorities should be consulted
about an appropriate fumigant to use.

Pregermination treatments. Although seeds may be sown without scarification, mechanical scarification (abrasion with sandpaper or clipping the seedcoat) or either of the following 2 treatments are used to ensure more rapid and uniform germination (Parrotta 1992): (a) immersion in hot water (80 °C) for 3 to 4 minutes followed by soaking in water at room tmperature for up to 12 hours or (b) soaking in concentrated sulfuric acid for 15 to 30 minutes. Scarification may be followed by inoculation with nitrogenfixing *Rhizobium* bacteria (mixed with finely ground peat) after coating the seeds with a gum arabic or concentrated sugar solution. Pre-sowing inoculation of seeds facilitates good field establishment in soil devoid of effective rhizobia strains.

Germination tests. Germination rates are commonly 50 to 98% for fresh seeds (Daguma and others 1988; NAS 1984). Scarified seeds germinate 6 to 10 days after sowing; unscarified seeds germinate 6 to 60 days after sowing (Parrotta 1992). Germination in leucaena is epigeal.

Nursery practice. Leucaena seeds germinate on or near the soil surface and should not be planted deeper than 2 cm (³/₄ in). Nursery media should be well-drained, have good nutrient and water-holding capacity, and have a pH between 5.5 and 7.5 (van der Beldt and Brewbaker 1985). Light shade is recommended during the first few weeks of seeding development, and full sun thereafter (Parrotta 1992). Taproot development is rapid in young seedlings. Seedlings generally reach plantable size (height of 20 cm or 8 in) in 2 to 3 months. Plantations may be established by direct seeding (Francis 1993) or by planting container seedlings, bareroot seedlings, stem cuttings (2 to 5 cm in diameter).

Leucaena • 659

References

- Brewbaker JL, Plucknett DL, Gonzales V. 1972. Varietal trials of Leucaena leucocephala ("koa haole") in Hawaii. Res. Bull. 166. Honolulu: University of Hawaii, College of Agriculture, Hawaii Agricultural Experiment Station. 29 p.
- Daguma B, Kang BT, Okali DUU. 1988. Factors affecting germination of leucaena (Leucaena leucocephala (Lam.) de Wit.) seed. Seed Science and Technology 16(2): 489-500.
- Francis JK. 1993. Leucaena leucocephala established by direst seeding in prepared seed spots under difficult conditions. Nitrogen Fixing Tree Reports 11:91–93.
- Little EL Jr, Wadsworth FH. 1964. Common trees of Puerto Rico and the Virgin Islands. Agric. Handbk. 249. Washington, DC: USDA Forest Service. 548 p.
- NAS [National Academy of Sciences]. 1984. Leucaena: promising forage and tree crop for the tropics. 2nd ed. Washington, DC: National Academy of Sciences. 100 p.
- Neal MC. 1965. In gardens of Hawaii. Spec. Pub. 50. Honolulu: Bishop Museum Press. 924 p.

- Oaks AJ, Skov O. 1967. Yield trials of Leucaena in the US Virgin Islands.
- Journal of Agriculture of the University of Puerto Rico 51: 176–181. Parrotta JA. 1992. Leucaena leucocephala (Lam.) de Wit: leucaena, tantan. Res. Note SO-ITF-SM-52. New Orleans: USDA Forest Service,
- Southern Forest Experiment Station. 8 p. Sherman M, Tamashiro M. 1956. Biological control of Araecerus levipennis Jordan (Coleoptera: Anthribidae). Proceedings of the Hawaii
- Entomological Society 16: 138–148. Takahashi M, Ripperton JC. 1949. Koa haole (*Leucaena glauca*): its establishment, culture, and utilization as a forage crop. Res. Bull. 100. Honolulu: University of Hawaii, College of Agriculture. Hawaii Agricultural Experiment Station. 56 p.
- Van den Beldt RJ, Brewbaker JL, eds. 1985. Leucaena wood production and
- use. Waimanalo, Hl: Nitrogen Fixing Tree Association. 50 p. Whitesell CD. 1974. Leucaena leucocephala, leucaena. In: Schopmeyer CS, tech. coord. Seeds of woody plants in the United States. Agric. Handbk. 450. Washington, DC: USDA Forest Service: 491–493.

Ericaceae—Heath family

Leucothoe fontanesiana (Steud.) Sleum.

drooping leucothoe

Frank A. Blazich and Mark C. Starrett

Dr. Blazich is alumni distinguished graduate professor of plant propagation and tissue culture at North Carolina State University's Department of Horticultural Science, Raleigh, North Carolina; Dr. Starrett is associate professor at the University of Vermont's Department of Plant and Soil Science, Burlington, Vermont

Synonyms. Andromeda fontanesiana Steud.; Leucothoe catesbaei (Walter) A. Gray, Leucothoe editorum Fern. & Schub.

Other common names. highland doghobble, doghobble, switch ivy, fetterbush.

Growth habit, occurrence, and uses. Drooping leucothoe—Leucothoe fontanesiana (Steud.) Sleum.)—as its common name implies, has a graceful, arched habit (Bridwell 1994). The plant is a broad-leaved, evergreen shrub, 1 m tall, with a spread of 1.2 to 1.8 m (Halfacre and Shawcroft 1975). Drooping leucothoe spreads by underground stems and can produce impenetrable thickets (Halfacre and Shawcroft 1975). These dense thickets have often hindered hunting from horseback, ensnaring both dogs and horses, hence the common names "doghobble" and "fetterbush." This species occurs naturally in moist wooded areas along the Appalachian Mountains of the United States, from Virginia to Georgia and Tennessee (Ingram 1961). In its native habitat, drooping leucothoe occurs as an undergrowth accompaniment to taller shrubs such as rhododendron (Rhododendron L. spp.) or mountain-laurel (Kalmia latifolia L.) (Melvin 1981). Drooping leucothoe is a robust, hardy shrub that can be cultivated in USDA Hardiness Zones 5 to 8. However, a cool, shady, well-drained site must be selected for the southern landscape (Dirr 1990).

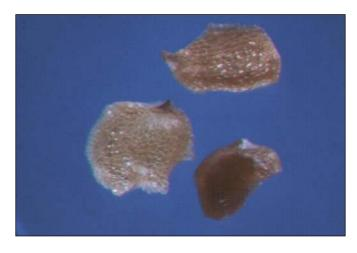
The species is best suited for landscape use in lightly shaded sites with moist soil that is high in organic matter (Ingram 1961). Typically, the plant is utilized as an understory shrub to complement other understory plants that have a leggy habit (Dirr 1990). Drooping leucothoe can best be used as a cover on shady banks and is especially effective in mass plantings (Dirr 1990). An additional quality that increases the value of this plant in the landscape is its rich, lustrous, dark green foliage, which becomes reddish bronze in autumn and eventually turns bronze-purple in winter, thus providing seasonal interest (Halfacre and Shawcroft 1975;

Odenwald and Turner 1987). No geographic races or hybrids have been described currently in the literature.

Flowering and fruiting. White, waxy, urn-shaped flowers are borne on small, pendant, axillary racemes in May and scent the air with a pungent fragrance (Dirr 1990; Odenwald and Turner 1987). Although individual flowers are small (0.6 cm long), they are clustered along 5.0- to 7.5-cm-long racemes and provide a striking contrast to the dark green foliage (Dirr 1990).

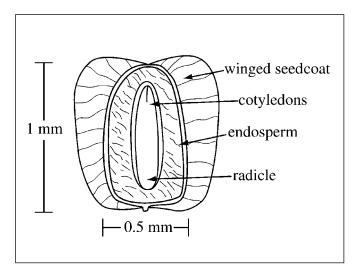
Collection of fruits, seed extraction, cleaning, and storage. Capsules and seeds ripen in mid- to late autumn and can be collected at that time (Wyman 1953). Capsules are removed from the plant and lightly beaten, then rubbed to open them completely (Dirr and Heuser 1987); then, seeds are shaken from the capsules. Viability can be poor if seeds are not graded rigorously. Seeds are quite small (figures 1 and 2). When dried to a moisture content of 3% and cleaned, pure seeds averaged 22,900/g (650,000/oz) (Blazich and others 1991). Seeds will remain viable if stored dry at room temperature and used within 2 years (Wyman 1953).

Figure 1—Leucothoe fontanesiana, drooping leucothoe: seeds.



Leucothoe • 661

Figure 2—Leucothoe fontanesiana, drooping leucothoe: longitudinal section of a seed.



Glenn and others (1998) reported that seeds will remain viable for several years if stored in a sealed container at -18 or 4 °C. This suggests that the seeds are orthodox in storage behavior.

Germination tests. There are no prescribed methods for official tests of this species, but the seeds germinate readily without pretreatment (Dirr and Heuser 1987; Fordham 1960). Seeds of drooping leucothoe require light for germination (Blazich and others 1991). Blazich and others (1991) conducted a 30-day germination study utilizing seeds from a native population of plants growing in Henderson County, North Carolina. Seeds were germinated at 25 °C or an 8/16 hour thermoperiod of 25/15 °C with

daily photoperiods of 0, $\frac{1}{2}$, $\frac{1}{2}$ twice daily, 1, 2, 4, 8, 12, or 24 hours. The cool-white fluorescent lamps utilized as the light source provided a photosynthetic photon flux (400 to 700 nm) of 35 μ mol/m²/sec (2.8 klux). For both temperatures, no germination occurred during the 30-day test period for seeds not subjected to light. At 25 °C, increasing photoperiod increased percentage germination values of 60 and 68% occurring by day 24 for the 12- and 24-hour photoperiods, respectively. The alternating temperature of 25/15°C enhanced germination when light was limiting. At this temperature, germination \geq 85% was reached by day 27 for photoperiods \geq 2 hours. Germination is epigeal.

Nursery practice. Typically, the germination medium is kept at 24 °C via bottom heat (Bir 1987). Seeds are sown on the surface of a steam-pasteurized medium, such as pinebark sifted through a 6-mm-mesh (0.25-inch-mesh) screen. They are irrigated slightly and the surface of the germinating medium is thereafter never allowed to dry completely (Bir 1987). One recommended practice is to fertilize seedlings at the first true leaf stage with a half-strength solution of a 15-45-5 (N: P_2O_5 : K_2O) fertilizer (Bir 1987). After 2 weeks, the seedlings are then fertilized with a full-strength solution applied weekly until they are transplanted into liner flats or pots (Bir 1987). Drooping leucothoe can also be propagated vegetatively by rooting stem cuttings (Dirr and Heuser 1987). The species roots readily from cuttings taken during the months of June through December without a need for exogenous auxin application (Dirr and Heuser 1987).

References

Bir RE. 1987. Native plant production using a multidisciplinary approach. American Nurseryman 166(12): 74–83.

Blazich FA, Warren SL, Acedo JR, Whitehead, RO. 1991. Seed germination of *Leucothoe fontanesiana* as influenced by light and temperature. Journal of Environmental Horticulture 9(2): 72–75.

Bridwell FM. 1994. Landscape plants: their identification, culture, and use. Albany, NY: Delmar Publishers. 560 p.

Dirr MA. 1990. Manual of woody landscape plants: their identification, ornamental characteristics, culture, propagation and uses. 4th ed. Champaign,

IL: Stipes Publishing. 1007 p.

Dirr MA, Heuser CW Jr. 1987. The reference manual of woody plant propagation: from seed to tissue culture. Athens, GA: Varsity Press. 239 p.

Fordham AJ. 1960. Propagation of woody plants by seed. Arnoldia 20(6): 33–40.

Glenn CT, Blazich FA, Warren SL. 1998. Influence of storage temperatures on long-term seed viability of selected ericaceous species. Journal of Environmental Horticulture 16(3): 166–172.

Halfacre RG, Shawcroft AR. 1975. Carolina landscape plants. 2nd ed. Raleigh, NC: Sparks Press. 325 p.

Ingram J. 1961. Studies in the cultivated Ericaceae: I. Leucothoe. Baileya 9: 57–66.

Melvin NC III. 1981. Additional comments on *Leucothoe* (Ericaceae). Baileya 21(3): 127–130.

Odenwald N,Turner J. 1987. Identification, selection, and use of southern plants for landscape design. Baton Rouge, LA: Claitor's Publishing Division. 660 p.

Wyman D. 1953. Seeds of woody plants. Arnoldia 13(7/9): 41-60.

Oleaceae—Olive family

Ligustrum L. privet

Daniel A. Mikowski and William I. Stein

Mr. Mikowski is a general biologist and Dr. Stein is a forest ecologist emeritus at the USDA Forest Service's Pacific Northwest Research Station, Corvallis Oregon

Growth habit, occurrence, and uses. The genus Ligustrum—the privets—includes about 50 species native in eastern Asia and Malaysia to Australia, with 1 species occurring in Europe and North Africa (Bean 1978; Rehder 1940). Privets have been widely distributed and cultivated outside of their indigenous distributions, and many varieties and cultivars are recognized (Bailey 1947; Bean 1978; Ohwi 1965; Rehder 1940). At least 4 species have naturalized in the United States, several over broad geographic regions (table 1). European, or common, privet is widely naturalized in eastern North America. California privet has been planted from coast to coast in the southern United States and has naturalized extensively in the Southeast.

The privets are deciduous or evergreen shrubs or small trees ranging from 2 to 12 m in height (table 2). Maximum heights reported in the United States are 7.8, 24.9, and 12.8 m, respectively, for California, Chinese, and Japanese privets (AFA 1996). Growth form ranges from compact dense shrubs to small trees with slender spreading branches. Privets grow readily in many kinds of soil (Bailey 1947; Bean 1978; Meikle 1958) and in moisture regimes ranging from very dry to stream-side and floodplain (Lee and others 1991; Seymour 1982). They establish on roadsides, sand dunes, open and closed woodlands, tree borders, and other disturbed areas (Bailey 1947; Radford and others 1968; Seymour 1982; Wilson and Wood 1959).

| Scientific name | Common name(s) | Occurrence |
|----------------------|-----------------------------------|---|
| L.ovalifolium Hassk. | California privet | Planted across S US from Virginia to California; extensively naturalized from Virginia to Florida |
| L. japonicum Thunb. | Japanese privet | Planted in SE US from North Carolina to Alabama, to Louisiana & Texas; naturalized locally |
| L. lucidum Ait. f. | glossy privet | Scattered from Pennsylvania S to Texas |
| L. sinense Lour. | Chinese privet, trueno de seto | Planted in SE US from Virginia to Georgia, Oklahoma, & Texas; widely naturalized |
| L. vulgare L. | European privet, common privet | Widely naturalized in E North America |

| Species | Height at maturity (m) | Leaf habit | Fruit color | Fruit size (mm) |
|----------------|---------------------------|-----------------------------|--------------------------|-----------------|
| L. ovalifolium | 5 | Deciduous or half-evergreen | Purple-black, black | 5–8 |
| L. japonicum | 2–12 | Evergreen | Purple-black, blue | 6–10 |
| L. lucidum | 3–10 | Evergreen | Purple-black, blue-black | 8–10 |
| L. sinense | 4–10 | Deciduous or half-evergreen | Purple-black, blue-black | 4–7 |
| L. vulgare | 5 | Deciduous or half-evergreen | Lustrous black | 6–8 |

Ligustrum • 663

The privets are valued for landscape shrubbery because of their handsome white flowers and dark green foliage; ready establishment; and resistance to insects, dust, and air pollution (Bailey 1947; Howe and Woltz 1981). California privet grows well even in the spray of salt water (Bailey 1947). Japanese privet is an excellent evergreen shrub for shaping into hedges, screens, or topiary (distinctive shapes such as globes or animals) (Vines 1983). Glossy privet is an evergreen tree suited for growing in narrow areas, making it a fine choice for a street or lawn tree. Several privets have been used as garden hedges, but their innumerable, fibrous roots are invasive and may impoverish adjacent flower beds (Meikle 1958).

Privets are also useful as wildlife habitat, windbreaks, and erosion-control plantings. Although the lengthy availability of fruits and seeds indicates that they are not generally relished by wildlife, some consumption by birds has been observed (Martin and others 1951; Van Dersal 1938; Vines 1983).

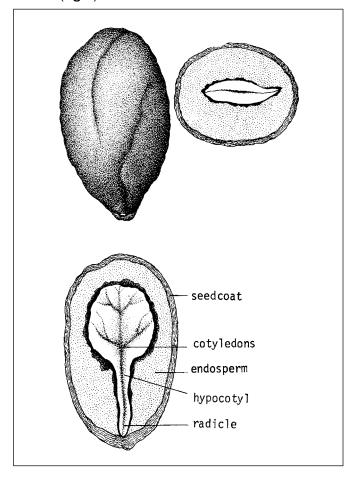
Flowering and fruiting. The terminal panicles bearing privet flowers range from 3 to 20 cm long and are usually somewhat narrower in width than length (Bean 1978). The flowers are small, perfect, always a shade of white, and usually fragrant. However, the fragrance of some privet flowers may be considered "objectionable at close quarters" (Bean 1978). Summer is the main flowering period, but timing and duration varies by species (table 3). There is evidence that Japanese privet seedlings require winter chilling to stimulate blooming (Morita and others 1979).

The fruits are 1- to 4-seeded berrylike drupes with membranaceous to stony endocarps about 4 to 10 mm long (figures 1 and 2; table 2). Fruits ripen from September to November (table 3) and those of some species often remain on the panicles into winter (Rehder 1940). Ripened fruits generally range in color from dark blue to black. The fruits in some varieties of European privet, however, are not black: f. *chlorocarpum* (Loud.) Schelle has green fruits; f. *leucocarpum* (Sweet) Schelle, white fruits; and f. *xanthocarpum* (G. Don) Schelle, yellow fruits (Bean 1978).

According to incidental observations, privet species produce seedcrops almost annually, but systematic records of crop size and occurrence are not available (Dirr and Heuser 1987).

Collection, extraction, and storage. Ripe privet fruits may be stripped from panicles by hand in the fall or early winter. If the fruits are already dry, they can be stored uncleaned, but prompt cleaning is generally better. Seeds can be separated from fresh or remoistened pulp by running the fruits with ample water through a macerator. For some privet species, particular care must be taken during cleaning

Figure I—*Ligustrum sinense*, Chinese privet: oblong seed (**upper left**); longitudinal section (**lower left**) and cross section (**right**).



to ensure that their soft-coated seeds are not damaged (figure 1).

Privet seeds are relatively small and vary in size and weight by species (table 4). In one sampling, seeds of European privet constituted 54% of fruit biomass on a dryweight basis (Lee and others 1991).

Storage of cleaned European privet seeds in ordinary dry conditions was recommended long ago (Chadwick 1935), but little has been reported on the success of this practice. It seems likely that their longevity could be prolonged by closed storage at cool temperatures or even at –18 °C, which has proven satisfactory for many tree species that tolerate low moisture content.

Pregermination treatments and germination tests.

Fresh privet seeds that have been cleaned will germinate in 60 days without stratification (Heit 1968; Dirr and Heuser 1987). Stored seeds, however, require 30 to 60 days of cold stratification at 0 to 5 °C to induce prompt germination (Chadwick 1935; Dirr and Heuser 1987; Heit 1968; Shumilina 1967). Fifteen days of warm stratification at 18 to 20 °C or alternating warm and cold stratification were suc-

Figure 2—Ligustrum lucidum, glossy privet: seeds.



| Species | Flowering | Fruit ripening |
|----------------|-----------|----------------|
| L. ovalifolium | June-July | Sept–Nov |
| L. japonicum | June-Sept | Sept-Nov |
| L. lucidum | July-Sept | Sept-Oct* |
| L. sinense | Mar-July | Sept-Nov* |
| L. vulgare | lune-luly | Sept-Oct* |

cessful treatments on some seedlots in Russia (Shumilina 1967). Some germination may occur in lengthy stratifica-

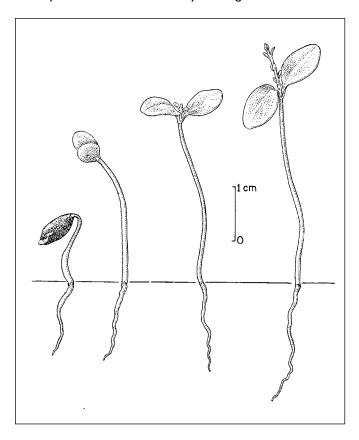
tion.

Best germination results have been obtained by running tests for 60 days at 10 °C for 16 hours/day and 30 °C for 8 hours (Heit 1968). In Australian tests, optimum constant germination temperature for fresh seeds of glossy privet was 15 °C and for Chinese privet, 20 to 25 °C (Burrows and Kohen 1983). Germination of European privet seeds ranged from 88 to 92% in tests conducted in New York (Heit 1968). Germination is epigeal (figure 3), and light is not needed for germination.

Viability of seeds can also be determined by a tetrazolium (TZ) staining test as recommended by the International Seed Testing Association (ISTA 1996). Privet seeds should be soaked in water for 18 hours at 20 °C, then cut transversely at the distal end and longitudinally with a scalpel or razor blade to expose the embryo, followed by immersion in a 1% TZ solution for 20 to 24 hours at 30 °C. Those seeds with the embryo and all nutritive tissue stained red are considered viable. **Nursery practice.** Fall-sowing is advisable for best seedling production, maximum growth the first year, and less early seedling losses (Heit 1968). Fresh, cleaned privet seeds germinate readily when sown in the fall. In spring sowings, seeds from storage may require 1 or 2 months of stratification to ensure uniform germination with minimum hold-over (Bailey 1947; Dirr and Heuser 1987). One- or two-year seedlings are used for outplanting.

Vegetative propagation is the preferred method for producing privet species or varieties and ensuring continuation of the same characteristics in successive generations. All species are easy to root from vegetative stem cuttings and many growers root them in outside beds (Bailey 1947; Dirr and Heuser 1987; Keever and others 1989; Regulski 1984). Non-dormant cuttings should be rooted under a mist system to prevent them from drying out during summer months. Dormant cuttings can be set in rows outdoors during the fall, winter, or early spring. Shoot and root initiation and growth of dormant and non-dormant privet cuttings can be accelerated, even doubled, by appropriate applications of growth regulators, bleach, and wetting agents (Dirr and Heuser 1987; Yang and Read 1991, 1992; Rauscherova and Tesfa 1993). Pre-emergence herbicides did not affect stock plants of glossy privet or the rooting of cuttings taken from them (Cantanzaro and others 1993).

Figure 3—Ligustrum vulgare, European privet: seedling development 1, 5, 50, and 132 days after germination.



References

- AFA [American Forestry Association]. 1996. 1996–97 National register of big trees. American Forests 102(1): 20-51.
- Bailey LH. 1947. The standard cyclopedia of horticulture. Volume 2. New . York: MacMillan: 1201–2421.
- Bean WJ. 1978. Trees and shrubs hardy in the British Isles. Volume 2, 8th ed., rev. London: John Murray Ltd. 784 p.
- Burrows FJ, Kohen J. 1983. Germination of Ligustrum lucidum W.T. Ait. and L. sinense Lour at different temperatures. Australian Weeds 2(4): 130–132.
- Catanzaro CJ, Skroch WA, Henry PH. 1993. Rooting performance of hardwood stem cuttings from herbicide-treated nursery stock plants. Journal of Environmental Horticulture 11(3): 128-130.
- Chadwick LC. 1935. Practices in propagation by seed. American Nurseryman 62(12): 3-9.
- Dirr MA, Heuser CW Jr. 1987. The reference manual of woody plant propagation: from seed to tissue culture. Athens, GA: Varsity Press: 146–147.
- Heit CE. 1968. Propagation from seed: 15. Fall planting of shrub seeds for successful seedling production. American Nurseryman 128(4): 8-10,
- Howe TK, Woltz SS. 1981. Symptomology and relative susceptibility of various ornamental plants to acute airborne sulfur dioxide exposure. Proceedings of the Florida State Horticultural Society 94:121–123.
- ISTA [International Seed Testing Association]. 1996. International rules for seed testing: 1996. Seed Science and Technology 24 (Suppl.): 1–335.
- Keever GJ, Cobb GS, Mills DR. 1989. Effects of floral buds, flowers, and fruit on the propagation of four woody ornamentals from stem cuttings. Applied Agricultural Research 4(4); 285–287. Lee WG, Grubb PJ, Wilson JB. 1991. Patterns of resource allocation in
- fleshy fruits of nine European tall-shrub species. Oikos 61: 307–315. Little EL Jr. 1979. Checklist of United States trees, native and naturalized.
- Agric. Handbk. 541. Washington, DC: USDA Forest Service. 375 p.
- Martin AC, Zim HS, Nelson AL. 1951. American wildlife and plants. New York: McGraw-Hill. 500 p.
- McMinn HE, Maino E. 1937. An illustrated manual of Pacific Coast trees. Berkeley: University of California Press. 409 p.
- Meikle RD. 1958. British trees and shrubs. London: Eyre and Spottiswoode. 132-133.
- Morita M, Iwamoto S, Higuchi H. 1979. Interrelated effects of thermo- and photo-periodism on growth and development of ornamental woody plants: 4. The effects of chilling in winter and photoperiod on growth and development of several ornamental woody plants. Journal of the Japanese Society for Horticultural Science 48(2): 205–212.

- Ohwi J. 1965. Flora of Japan. Washington, DC: Smithsonian Institution. 1067 p.
- Radford AE, Ahles HE, Bell CR. 1968. Manual of the vascular flora of the Carolinas. Chapel Hill: The University of North Carolina Press. 1183 p.
- Rauscherova L, Tesfa L. 1993. Interaction of paclobutrazol and other growth regulators in the process of rhizogenesis in Ligustrum vulgare L. Scientia Horticulturae 53: 167-173.
- Regulski FJ Jr. 1984. Rooting of three landscape species in gasifier residue-based propagation media. Journal of Environmental Horticulture 2(3): 88-90.
- Rehder Á. 1940. Manual of cultivated trees and shrubs hardy in North America. 2nd ed. New York: Macmillan. 996 p.
- Rudolf PO. 1974. Ligustrum L., privet. In: Schopmeyer CS, tech. coord. Seeds of woody plants in the United States. Agric. Handbk. 450. Washington, DC: USDA Forest Service: 500-502
- Seymour FC. 1982. The flora of New England. 2nd ed. Plainfield, NJ: Phytologia Memoirs V. 611 p.
- Shumilina ZK. 1949. Podgotovka posevu semyan drevesnykh I kustarnikovykh porod. Vsesoyuznyi Nauchno-issledovateľskii Institut Agrolesomelioratsii, Moskva-Leningrad, Goslesbumizdat. [Preparation of tree and shrub seed for sowing. 1967. Translation TT 67-51300. Springfield, VA: USDC, CFSTI. 36 p.]
- Swingle CF, comp. 1939. Seed propagation of trees, shrubs, and forbs for conservation planting. SCS-TP-27. Washington, DC: USDA Soil Conservation Service. 198 p.
- Van Dersal WR. 1938. Native woody plants of the United States: their erosion-control and wildlife values. Misc. Pub. 303. Washington, DC: USDA. 362 p.
- Vines RA. 1983. Trees of north Texas. Austin: University of Texas Press. 466 p.
- Wilson KA, Wood CE Jr. 1959. The genera of Oleaceae in the southeastern United States. Journal of the Arnold Arboretum 40: 369-384.
- Yang G, Read PE. 1991. Influence of plant growth regulators and season on growth responses of forced woody stems. Acta Horticulturae 300: Ī73–175.
- Yang G, Read PE. 1992. Pre-forcing treatments influence bud break and shoot elongation in forced woody species. Journal of Environmental Horticulture 10(2): 101-103.

Lauraceae—Laurel family

Lindera Thunb.

spicebush

Victor Vankus, Kenneth A. Brinkman, and H. M. Phipps

Mr. Vankus is a botanist at the USDA Forest Service's National Seed Laboratory, Dry Branch, Georgia; Drs. Brinkman and Phipps retired from the USDA Forest Service's North Central Forest Experiment Station

Growth habit, occurrence, and uses. The genus Lindera—spicebush—comprises 80 species of deciduous or evergreen trees or shrubs (Huxley and others 1992). The 3 deciduous species (table 1) native to the United States are generally found in moist woodlands, usually as understory plants. Common spicebush is a deciduous shrub to 4.6 m tall; it has been cultivated since 1683 and is valuable for wildlife food and environmental plantings. The fruits are eaten by grouse (Bonasa umbellus), quail (Colinus virginianus), pheasants (Phasianus colchicus), and other birds (Grimm 1957). The dried fruit has been used as a substitute for allspice and the leaves, bark, and fruit for their medicinal properties as a treatment for coughs and colds (Bremness 1994; USDA Forest Service 1948). Both common and Japanese spicebushes (table 1) are grown and sold by the horticultural industry for their spring flowers and aromatic and colorful fall foliage (Huxley and others 1992). Common spicebush is commonly used as a root stock for cuttings of Japanese spicebush (Boyle 1997). Pondberry and bog spicebush are both much less abundant than common spicebush and have much smaller ranges (table 1). Pondberry was listed as an endangered species by the USDI Fish and Wildlife Service in 1986.

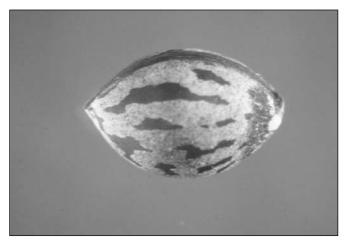
Flowering and fruiting. The yellow to yellow-green flowers of spicebush are dioecious or polygamous and appear from March to May before the leaves (Fernald 1950). The fruits, which begin developing in May, are red drupaceus berries ripening in August or September (Rehder 1940). Each fruit contains a single seed that is light violetbrown with flecks of darker brown (figures 1 and 2). The affects of sun and shade habitats on flower production, sex ratio, and resulting population dynamics of common spicebush have been studied by Niesenbaum (1992) and Cipollini and others (1994).

Collection of fruit; extraction and storage of seeds. Spicebush fruits should be collected at maturity from August to October (Van Dersal 1935). Seedcrops can vary from year to year. Seed collectors must pay careful attention to fruit maturity to ensure that seeds are collected at the optimal time and to limit loss of seeds to birds. Fruits collected before maturity had seeds with low or no viability (Boyle 1997). The fresh fruits should be de-pulped in water, the pulp floated off, and the seeds thoroughly air-dried (Brinkman and Phipps 1974). Seeds should not be stored or planted still within the berry. There are about 10,000 seeds/kg (4,550/lb). Forty-five kilograms (99.2 lb) of fruits

| Table I—Lindera, spicebush: nomencl | ature and occurrence | |
|--|--|--|
| Scientific name & synonym(s) | Common name(s) | Occurrence |
| L. benzoin (L.) Blume Benzoin aestivale (L.) Nees L. melissifolia (Walt.) Blume Benzoin melissifolium (Walt.) Nees Laurus melissifolia Walt. | common spicebush, northern spicebush, Benjamin bush, feverbush, wild allspice pondberry, southern spicebush, Jove's fruit | Maine to Ontario & Kansas; S to Florida & Texas North Carolina to Missouri; S to Georgia & W to Louisiana |
| L. obtusiloba Blume Benzoin obtusilobum (Blume) O. Kuntze L. cercidifolia Hemsley L. obtusiloba f. velutina T.B. Lee | Japanese spicebush | Japan, Korea, & China |
| L. subcoriacea B.E. Wofford | bog spicebush | North Carolina S to Florida & W to Louisiana; also New Jersey |
| Source: Brinkman and Phipps (1974). | | |

Lindera • 667

Figure I—*Lindera benzoin*, common spicebush: seed.

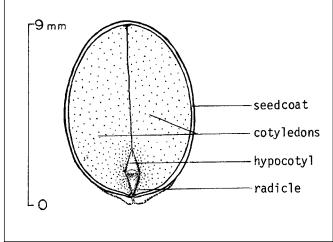


of common spicebush yields about 7 to 11 kg (15 to 25 lb) of seeds (Brinkman and Phipps 1974). Common spicebush seeds usually lose their viability soon after maturity, but storage at 1 to 5 °C will prolong viability for 1 to 2 years (Boyle 1997; Murphy 1997).

Pregermination treatment. Common spicebush has a dormant embryo that responds to warm incubation for 30 days at 25 °C followed by 90 days of moist stratification at 1 to 5 °C (Schroeder 1935). Good results were also obtained with 120 days of moist stratification in peat or sand at 5 °C (Barton and Crocker 1948; Brinkman and Phipps 1974). In another test, Olney (1960) reported best results after stratifying seeds for 105 days in sand at 5 °C. Dirr and Heuser (1987) believe that seeds of Japanese spicebush should be stratified cold for 3 months, and they also reported 85 to 90% germination with 3 months of cold stratification for common spicebush. Seeds of pondberry sent to the USDA Forest Service's National Tree Seed Laboratory in 1993 (in accordance with a permit issued by the USDI Fish and Wildlife Service for the purpose of germination and propagation) were germinated using 3 different stratification schemes. Each scheme (table 2) produced good results. Some seeds germinated during the 28-day warm cycle of the warm-cold stratification scheme. This would suggest that the dormancy present in common spicebush may not be present to the same degree in pondberry.

Germination tests. Tests may be made in moist peat or sand at a constant temperature of 25 °C, or at alternating temperatures of 30 °C in the day and 20 °C at night. Germination rate may be 70 to 100% in 14 to 28 days for treated seeds, and total germination should range from 85 to 100% (Brinkman and Phipps 1974). Tetrazolium staining and excised embryo tests will also provide accurate testing

Figure 2—Lindera benzoin, common spicebush: longitudinal section through a seed.



information. Excised embryos can develop into seedlings if they are not damaged during excision.

Nursery practice. Common spicebush seeds should be sown in the fall and mulched over winter. The mulch should be removed in April or May before germination begins. Stratified seeds may be sown in the spring. From 70 to 80% of the sound seeds can be expected to produce seedlings (figure 3). Spicebush grows well in sandy soils of pH 4.5 to 6.0 (Brinkman and Phipps 1974; Laurie and Chadwick 1931).

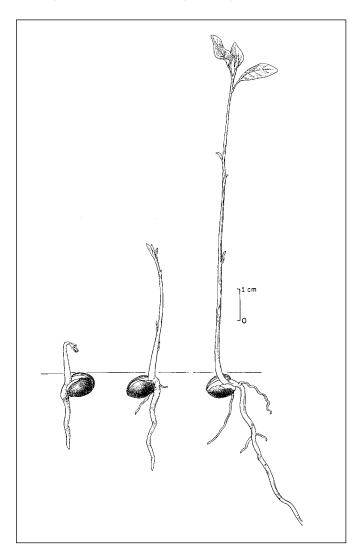
Table 2—*Lindera*, spicebush: stratification treatments and germination

| | Stratificat | tion (days) | Percentage |
|-----------------|-------------|-------------|-------------|
| Species | Warm | Cold* | germination |
| L. benzoin | 30† | 90 | _ |
| | _ | 105 | _ |
| | _ | 120 | _ |
| | _ | 90 | 85–90 |
| L. melissifolia | 28‡ | 91 | 100 |
| | <u> </u> | 56 | 84 |
| | _ | 119 | 88 |
| L. obtusiloba | _ | 90 | _ |

Sources: Barton and Crocker (1948), Brinkman and Phipps (1974), Dirr and Heuser (1987), Olney (1960), Schroeder (1935).

^{*} I to 5 °C. † 25 °C. ‡ 20 to 30 °C.

Figure 3—Lindera benzoin, common spicebush: seedling development at 2, 3, and 10 days after germination.



References

Barton LV, Crocker W. 1948. Twenty years of seed research at Boyce Thompson Institute for Plant Research. London: Faber and Faber. 148 p. Boyle M. 1997. Personal communication. Willow Springs, MO: Hicks Seed Co.

Bremness L. 1994. Herbs. New York: Dorling Kindersley. 304 p. Brinkman KA, Phipps HM. 1974. Lindera (L.) Blume, spicebush. In: Schopmeyer CS, tech. coord. Seeds of woody plants in the United States. Agric. Handbk. 450. Washington, DC: ÚSDA Forest Service: 503-504

Cipollini ML, Wallace-Senft DA, Whigham DF. 1994. A model of patch dynamics, seed dispersal, and sex ratio in the dioecious shrub Lindera benzoin (Lauraceae). Journal of Ecology 82(3): 621–633.

Dirr MA, Heuser CW Jr. 1987. The reference manual of woody plant propagation: from seed to tissue culture. Athens, GA: Varsity Press. 239 p. Fernald ML. 1950. Gray's manual of botany. 8th ed. New York: American

Book Co. 1632 p. Grimm WC. 1957. The book of shrubs. Harrisburg, PA: Stackpole Books. 522 p.

Huxley A, Griffiths M, Levy M, eds. 1992. The new Royal Horticultural Society dictionary of gardening. Volume 3. New York: Stockton Press: 89. Laurie A, Chadwick LC. 1931. The modern nursery, a guide to plant

propagation, culture and handling. New York: Macmillan. 494 p.

Murphy K. 1997. Personal communication. Plains, MT: Lawyer Nursery. Niesenbaum RA. 1992. Sex ratio, components of reproduction, and pollen deposition in Lindera benzoin (Lauraceae). American Journal of Botany 79(5): 495-500.

Olney HO. 1960. Growth and translocation during the after ripening of seeds with resting embryos [PhD thesis]. Newark, DE: University of Delaware.

Rehder A. 1940. Manual of cultivated trees and shrubs hardy in North America. New York: Macmillan. 996 p.

Schroeder EM. 1935. Dormancy in seeds of Benzoin aestivale L. Contributions of the Boyce Thompson Institute 7:411–419.

USDA Forest Service. 1948. Woody-plant seed manual. Misc. Pub. 654. Washington, DC: USDA Forest Service. 416 p.

Van Dersal WR. 1938. Native woody plants of the United States: their erosion-control and wildlife values. Misc. Pub. 303. Washington, DC: USDA. 362 p.

> 669 Lindera •

Hamamelidaceae—Witch-hazel family

Liquidambar styraciflua L.

sweetgum

Franklin T. Bonner

Dr. Bonner is a scientist emeritus at the USDA Forest Service's, Southern Research Station Mississippi State, Mississippi

Other common names. redgum, American sweetgum, sapgum, bilsted.

Growth habit, occurrence, and use. Sweetgum— Liquidambar styraciflua L.—is found on a variety of sites from Connecticut and southeastern Missouri, south to central Florida and southeastern Texas. It also occurs in scattered locations from Mexico south to Nicaragua (Kormanik 1990) and is considered by some to be a very promising species for the American tropics (McCarter and Hughes 1984). This large deciduous tree reaches heights of over 45 m and diameters of 1.2 m at maturity (Brown and Kirkman 1990). Sweetgum has some value for pulp, lumber, and veneer. The seeds are eaten by many species of birds (Van Dersal 1938), and the tree is planted as an ornamental. It was first cultivated in 1681 (Bonner 1974).

Sweetgum exhibits quite a bit of variation over its wide natural range (McCarter and Hughes 1984; McMillan and Winstead 1976; Wells and others 1991; Williams and McMillan 1971). Minor differences in germination and seedling growth and morphology have been reported, but there is no strong evidence for distinct geographic races in the species.

Flowering and fruiting. The small, greenish, monoecious flowers bloom in March to May. The pistillate flowers are borne in axillary, globose heads that form the 22- to 35-mm-diameter multiple heads of small 2-celled capsules (figure 1). The lustrous green color of the fruiting head fades to yellowish green or yellow as maturity is reached in September to November (Bonner 1974; Vines 1960). At the point of color change, moisture content of the fruit head should have dropped below 70% (Bonner 1972). The beaklike capsules open at this time, and the small, winged seeds (figures 2 and 3), 1 or 2 per capsule, are dispersed. Empty fruiting heads often remain on the trees over winter. Fair seedcrops occur every year and bumper crops about every 3 years. The flowers are susceptible to late spring freezes that can greatly reduce seedcrops. Crop reductions

Figure I—*Liquidambar styraciflua*, sweetgum: fruiting head.

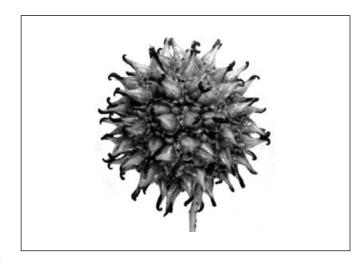


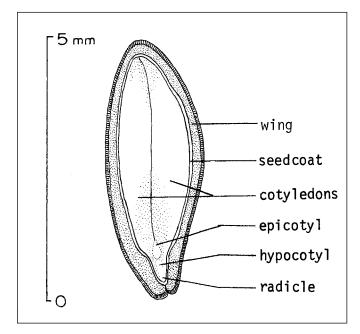
Figure 2—Liquidambar styraciflua, sweetgum: seed.



of up to 44% have also been reported from damage by seed bugs—*Leptoglossus oppositus* (Say)—in North Carolina (Ebel and Summerville 1983). Some trees have been known to flower and bear fruit 4 and 5 years after planting (Mohn and Randall 1970), but good crops are not common until the tress reach 20 to 30 years of age (Bonner 1974).

Collection and extraction. Mature fruit heads must be picked from standing trees or logging slash before seed dispersal. The best indicator of maturity is the fading of

Figure 3—Liquidambar styraciflua, sweetgum: longitudina section through a seed.



their green color. Fruit heads should be dried to completely open the capsules so that the seeds can be extracted by shaking or tumbling. Drying may be done indoors on well-ventilated screen racks or outdoors on plastic or canvas sheets in the sun (Bonner 1987). Indoor drying takes approximately 7 to 10 days, whereas outdoor drying in typical fall weather in the South should require only 3 to 5 days. The fruit heads should be stirred daily, and those dried outdoors should be covered at night and during rain (Bonner 1987). Canvas sheets are preferred over plastic, as plastic tears easily and also tends to promote condensation of moisture (Robbins 1984).

Fruit heads picked prematurely may be ripened in moist storage at 5 °C for about a month (Bonner 1970). The fruit heads should then be spread to dry until they open and release the seeds. This operation may take longer than drying fruits that were picked when mature, and the seed yields may be less.

Leaves, twigs, and the sawdust-like aborted seeds can be removed most easily with hand screens and laboratory blowers or with air-screen cleaners, depending on the size of the lot (Bonner 1974). Round-hole screens are best for this job, but variations in seed size due to geographic origin or weather during maturation may require a variety of hole sizes (Bonner 1987). Two passes through an air-screen cleaner should produce seedlot purities of 98%. Seedlots may then be upgraded by removing empty seeds with laboratory blowers or by flotation in water (Bonner 1987). From

mostly southern collections, the following yield data were obtained (Bonner 1974):

- Weight per volume of air-dried fruiting heads (1 sample) was 11 kg/hl (or 8.5 lb/bu).
- Weight of cleaned seeds per volume of fruiting heads (3 samples) was 1.0 kg/hl (0.8 lb/bu).
- Number of seeds per fruiting head (144 samples) was 56.
- Range in number of seeds per weight (40 samples) was 143,300 to 217,000/kg (65,000 to 98,400/lb), with an average of 180,000/kg (82,000/lb).

In Mississippi, there were significantly more seeds per fruiting head on trees in the Mississippi River flood plain than on trees from other parts of the state (Kearney and Bonner 1968).

Storage. Sweetgum fits in the storage category of orthodox seeds, that is, its seeds can be stored for a number of years at low temperatures and moisture contents (Bonner 1994). Seed moisture should be maintained in the 5 to 10% range. For storage periods of 5 years or less, temperatures should be kept at 0 to 5 °C; for longer storage, subfreezing temperatures (–18 °C) should be used (Bonner 1987). The ultimate storage potential of the species is not known, but seeds stored at –18 °C for 14 years at the USDA Forest Services's Forestry Sciences Laboratory, in Mississippi State, Mississippi, lost no viability.

Pregermination treatments. Sweetgum seeds exhibit what can be described as only a shallow dormancy (Nikolaeva 1967). Studies of geographic variation in sweetgum have shown that stratification requirement increases from south to north (Wilcox 1968; Winstead 1971), but even the southernmost sources will respond to stratification with increased germination rates (Bonner and Farmer 1966; Rink and others 1979). Moist stratification at 3 to 5 °C for 2 to 4 weeks should produce timely germination both in the laboratory and in nurserybeds (Bonner 1987). Satisfactory treatment has also been achieved by soaking the seeds for 14 to 20 days in water at 3 to 5 °C (Bonner 1974). Older seeds from storage may not require as much stratification, especially if they have been stored above freezing. Stratification of lots stored longer than 7 years under such conditions should be cut in half (1 to 2 weeks) (Bonner 1987).

Germination tests. Satisfactory tests may be obtained with either constant or alternating temperature regimes, but alternating temperatures of 20 °C at night for 16 hours, and 30 °C in the day for 8 hours are recommended for official

| Table I- | —Liquidambar | styraciflua, sweetgi | ım: germiı | nation test c | onditions a | and results | | | |
|----------|--------------|----------------------|------------|---------------|-------------|-------------|------------|---------|---------|
| Stratif- | | Germin | ation test | conditions | | | | | |
| ication* | Daily | | Tem | p (°C) | | Germin | ation rate | Germ | ination |
| (days) | light (hrs) | Medium | Day | Night | Days | % | Days | Avg (%) | Samples |
| 0 | 8 | Blotter paper | 30 | 20 | 28 | 76 | 21 | 85 | 14 |
| 30 | 8 | Kimpak | 30 | 20 | 25 | 86 | 14 | 95 | 23 |
| 15–45 | 0 | Blotter paper | 30 | 30 | 30 | _ | _ | 85 | 13 |

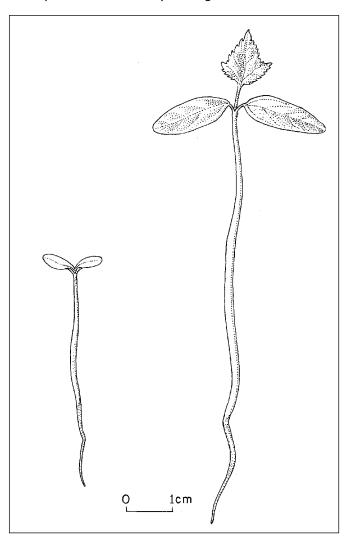
Sources: AOSA (1993), Bonner (1974).

testing (table 1) (AOSA 1993). Light is not absolutely necessary for germination of stratified seeds (Bonner 1967), but it is normally used in all testing. Tetrazolium staining (Bonner and Gammage 1967), radiography (Belcher and Vozzo 1979), and the excised embryo method (Bonner and Gammage 1967; Flemion 1948) also provide reliable tests of viability. Germination is epigeal (figure 4). For moisture testing, duplicate samples of 4 to 6 g each should be dried for 17 ± 1 hour at 103 ± 2 °C (ISTA 1993), or electric meters can be used for rapid measurements (Bonner 1981).

Nursery practice. Stratified seeds should be broadcast or drilled in the spring to achieve an initial seedling density of 100 to 160/m² (9 to 15/ft²) (Barham 1980). Aluminum powder may be mixed with wet stratified seeds at a rate of 15 ml/45 kg of seeds (4 tablespoons/100 lb) to achieve easy flow in seeders (Bonner 1974). The seeds should be sown on the surface and lightly into the soil with a roller. A 6- to 12-mm (¹/4- to ¹/2-in) mulch of sawdust, sand, or chopped pine straw should be applied (Bonner 1974; Coleman 1965; Vande Linde 1964), although some nurseries have reported better results with wood fiber mulches at rates of 1,400 to 2,900 kg/ha (1,250 to 2,600 lb/ac) (Barham 1980).

Ornamental cultivars of sweetgum are usually propagated vegetatively. Cuttings taken in early June will root, and budding is common also (Dirr and Heuser 1987).

Figure 4—Liquidambar styraciflua, sweetgum: seedling development at 2 and 30 days after germination.



^{*} Stratification at 3 °C.

References

- AOSA [Association of Official Seed Analysts]. 1993. Rules for testing seeds. Journal of Seed Technology 16(3): 1–113.
- Barham RO. 1980. Nursery-grown sweetgum production improved by hydromulching. Tree Planters' Notes 31(2): 28-30.
- Belcher E, Vozzo J. 1979. Radiographic analysis of agricultural and forest tree seeds. Association of Official Seed Analysts Handbk. No. 31. 27 p.
- Bonner FT. 1967. Germination of sweetgum seed in response to light. Journal of Forestry 65: 339.
- Bonner FT. 1970. Artificial ripening of sweetgum seeds. Tree Planters' Notes
- 21(3): 23–25.
 Bonner FT. 1972. Maturation of sweetgum and American sycamore seeds. Forest Science 18: 223-231.
- Bonner FT. 1974. Liquidambar styraciflua L., sweetgum In: Schopmeyer CS, tech. coord. Seeds of woody plants in the United States. Agric. Handbk. 450. Washington, DC: USDA Forest Service: 505–507.
- Bonner FT. 1981. Measurement and management of tree seed moisture. Res. Paper SO-177. New Orleans: USDA Forest Service, Southern Forest Experiment Station. 11 p.
- Bonner FT. 1987. Collection and care of sweetgum seed. New Forests 3: 207-214.
- Bonner FT. 1994. Predicting seed longevity for four forest tree species with orthodox seeds. Seed Science and Technology 22: 361-370.
- Bonner FT, Farmer RE. 1966. Germination of sweetgum in response to temperature, moisture stress, and length of stratification. Forest Science
- Bonner FT, Gammage JL. 1967. Comparison of germination and viability tests for southern hardwood seed. Tree Planters' Notes 18(3): 21–23.
- Brown CK, Kirkman LK. 1990. Trees of Georgia and adjacent states. Portland, OR: Timber Press. 292 p.
- Coleman MC. 1965. Georgia's experience in hardwood seedling production. In: Proceedings, Region 8 Forest Nurserymen's Conferences; 1964 August 19–20; Morganton, NC; and September 16–17; Oklahoma City, OK. Atlanta: USDA Forest Service, State and Private Forestry: 25–32.
- Dirr MA, Heuser CW Jr. 1987. The reference manual of woody plant propagation. Athens, GA: Varsity Press. 239 p.
- Ebel BH, Summerville KO. 1983. An evaluation of feeding by a seed bug, Leptoglossus oppositus (Say), on seed yield of sweetgum, Liquidambar styraciflua L. Journal of the Georgia Entomological Society 18:316-320.
- Reliability of the excised embryo method as a rapid test for determining the germinative capacity of dormant seeds. Contributions of the Boyce Thompson Institute 15: 229–241.

- ISTA [International Seed Testing Association]. 1993. International rules for seed testing (rules 1993). Seed Science and Technology 21 (Suppl.): 1 - 259
- Kearney NW, Bonner FT. 1968. Sweetgum seed production on soils in central Mississippi. Res. Note 50-75. New Orleans: USDA Forest Service, Southern Forest Experiment Station. 2 p.
- Kormanik PP. 1990. Liquidambar styraciflua L., sweetgum. In: Burns RM, Honkala BH, tech. coords. Silvics of North America. Volume 2, Hardwoods. Agric. Handbk. 654. Washington, DC: USDA Forest Service:
- McCarter PS, Hughes CE. 1984. Liquidambar styraciflua L.—a species of potential for the tropics. Commonwealth Forestry Review 63: 207-216.
- McMillan C, Winstead JE. 1976. Adaptive differentiation in Liquidambar styraciflua L. from eastern United States and northeastern Mexico under uniform environmental conditions. Botanical Gazette 137: 361-367.
- Mohn CA, Randall WK. 1970. Flowering in young sweetgum plantations. Forest Science 16: 70-71.
- Nikolaeva MG. 1967. Physiology of deep dormancy in seeds. Komarovskie Chteniya Botanicheskogo Instituta Akademii Nauk SSR [translated by USDC National Technical Information Service.TT 68-50463. 1969. 220 p.].
- Rink G, Dell TR, Switzer G, Bonner FT. 1979. Use of the Weibull function to quantify sweetgum germination data. Silvae Genetica 28: 9-12.
- Robbins AMJ. 1984. Seed extraction: I.The tarpaulin method of sun drying pine cones and seed extraction. Tech. Note 9. Humlebaek, Denmark: DANIDA Forest Seed Centre.
- Van Dersal WR. 1938. Native woody plants of the United States: their erosion-control and wildlife values. Misc. Pub. 303. Washington, DC: US Department of Agriculture. 362 p.
- Vande Linde F. 1964. Nursery practices for southern oaks and gums. Tree Planters' Notes 65: 24-26.
- Vines RA. 1960. Trees, shrubs, and woody vines of the Southwest. Austin: University of Texas Press. I 104 p.
- Wells OO, Switzer GL, Schmidtling RC. 1991. Geographic variation in Mississippi loblolly pine and sweetgum. Silvae Genetica 40: 105–119.
- Sweetgum seed stratification requirements related to Wilcox JR. 1968. winter climate at seed source. Forest Science 14: 16-19.
- Williams GJ III, McMillan C. 1971. Phenology of six United States provenances of Liquidambar styraciflua under controlled conditions. American Journal of Botany 58: 24–31.

 Winstead JE. 1971. Populational difference in seed germination and
- stratification requirements of sweetgum. Forest Science 17: 34-36.

Liquidambar • 673

Magnoliaceae—Magnolia family

Liriodendron tulipifera L. tuliptree

Franklin T. Bonner

Dr. Bonner is a scientist emeritus at the USDA Forest Service's Southern Research Station, Mississippi State, Mississippi

Other common names. yellow-poplar, poplar, tulip-poplar, white poplar, whitewood.

Growth habit, occurrence, and uses. Tuliptree— Liriodendron tulipifera L.—occurs naturally throughout the eastern United States from Vermont and southern Michigan south to Louisiana and north-central Florida (Little 1979). It grows under a variety of climatic conditions from sea level to 1,370 m elevation in the Appalachian Mountains and to 300 m in the northern part of its range. This large deciduous tree is among the tallest in the eastern United States and reaches considerable age: tuliptrees planted by George Washington still grow at Mount Vernon (Griswold 1999). It can attain heights of 61 m and diameters of 2.4 to 3.7 m at maturity (Beck 1990). The wood is very valuable for lumber and veneer. It is a good honey tree and is planted extensively as an ornamental. Tuliptree has been cultivated since 1663 (Bonner and Russell 1974).

Flowering and fruiting. The large, perfect, greenish-yellow flowers of tuliptree open from April to June (Little and Delisle 1962). The fruit is an elongated cone composed of closely overlapped carpels that are dry, woody, and winged (figure 1). Each carpel (samara) contains 1 or 2 seeds (figure 2). The cones turn from green to yellow to light brown as they ripen; they mature from early August in the northern part of the range (Guard 1943) to late October in the South (Bonner and Russell 1974). As the mature cones dry on the trees, they break apart and the samaras are scattered by the wind. Peak dissemination occurs in October and November, but a few samaras fall as late as the following March (Carvell and Korstian 1955; Whipple 1968). In South Carolina, seedfall is usually at least 90% complete by early December (Goebel and McGregor 1973).

Good seedcrops occur almost every year; failures, as well as bumper crops, occur infrequently. In North Carolina, 1 large tree produced 29,000 sound seeds, and seedfall of 1.5 million seeds/ha is not uncommon (Beck 1990). In a South Carolina study, 1 of 5 seedcrops was heavy (Goebel

Figure I—*Liriodendron tulipifera*, tuliptree: cone (**left**) and single samara (**right**).


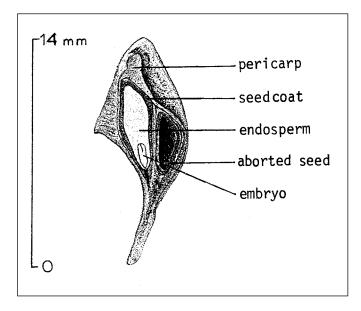


Figure 2—*Liriodendron tulipifera*, tuliptree: longitudinal section through an embryo of a samara.



and McGregor 1973). Although trees as young as 9 years old have been reported to bear fruit, the normal commercial seed-bearing age of tuliptree is 15 to 20 years (Bonner and Russell 1974).

Tuliptree is pollinated by insects, and the number of filled samaras per cone is very low in natural stands (Boyce and Kaeiser 1961). There is considerable variation among trees, but a general average seems to be about 10% (Bonner and Russell 1974; Carvell and Korstian 1955; Heit 1942; Limstrom 1959; Sluder 1964; Swingle 1939; Whipple 1968). At the extreme northern part of the species' range in southern Ontario, the filled samara proportion was 8 to 10% in isolated trees and 20% in old-growth, high-density stands (Kavanagh and Carleton 1990). Filled samara proportions in central Mississippi have ranged from 3.5% in isolated trees to 35% in older stands of mixed hardwoods with numerous large tuliptrees. Controlled pollinations in seed orchards have produced filled seed yields as high as 75% (Houston and Joehlin 1989). Some seed orchard managers have placed hives of honey bees (Apis mellifera L.) in their orchards to increase seed production; results have been varied.

Collection of fruits. Mature cones may be picked by hand from standing trees or from logging slash. In the southern United States, cone maturity is first indicated by the color changes in cones from green to yellow, which usually occurs in late October. At this point, cone moisture content is still high (over 60% of fresh weight), and cones must be handled carefully to avoid overheating. Maturity is assured when cones turn dark brown in color, but dry weather can quickly cause cones in this condition to break apart and scatter the samaras (Bonner 1976b). Cones may be collected from logging slash felled as much as 4 weeks before natural maturity, but they must be dried slowly to allow maturation of the seeds. One way to do this is to wait 2 to 3 weeks after felling to pick the cones (Bonner 1976b). Cones and seeds may also be shaken onto canvas or plastic sheets from standing trees in early winter. A mechanical shaker was used successfully to dislodge cones from trees in West Virginia; from 9 to 95% of cones were collected from individual trees without apparent damage (Cech and Keys 1987). Cones from the upper two-thirds of the crown yield more full seeds than cones from the lower one-third (Guard and Wean 1941), probably because of inefficient pollination in the lower branches.

Cones should be spread out to dry immediately after collection. Drying sufficient to separate the samaras usually requires 7 to 20 days, depending on temperature, humidity, and cone moisture content (Bonner and Russell 1974). Cones may be dried more quickly by using the forced air

systems of pine cone tray driers, but no heat should be applied.

Extraction, cleaning, and storage of seeds.

Thoroughly dried cones can be broken apart by hand by shucking, flailing, or treading, or by running them through a hammer mill or macerator (Bonner and Russell 1974; Steavenson 1940). Tuliptree seeds can be de-winged in macerators or in oat de-bearders. After wing fragments and fruit axes are removed with air-screen cleaners, many of the empty (unfertilized) seeds can be removed with gravity tables or aspirators (Bonner and Switzer 1971). By this process, filled seed percentages of 6 to 10% can be upgraded to 60 or 65%. There are 80 to 100 samaras/cone (Bonner and Russell 1974). Yield data from various locations (table 1) suggest that samaras from southern trees are larger than those from northern trees.

Tuliptree seeds are orthodox in storage behavior; they may be stored at low seed moisture contents (6 to 10%) and low temperatures (2 to 5 °C). No long-term storage data are available, but storage for several years under these conditions without loss of viability is common (Bonner and Russell 1974). Excellent results have also been reported for 3 to 4 years of moist storage in outdoor soil pits (Paton 1945; Williams and Mony 1962) or in drums of moist sand held in cold storage at 2 °C (Bonner and Russell 1974).

Pregermination treatments. Seeds to be sown in the spring and seeds taken from dry storage need pretreatment to overcome dormancy. The traditional method of moist storage in well-drained pits or mounds of mixed soil, sand, and peat, can successfully overwinter seeds for as long as 3 years (Bonner and Russell 1974; Williams and Mony 1962). Cold, moist stratification in plastic bags, both with or without peat moss or other media, in refrigerators for 60 to 90 days is widely used (Bonner and Russell 1974). Recommended temperatures for cold stratification are a constant 2 to 5 °C (Adams 1968; Bonner and Russell 1974), but alternating weekly temperatures of 0 and 10 °C (Chadwick 1936) or 2 and 12 °C (Boyce and Hosner 1963) have also been successful. Percentage and rate of germination of some sources of tuliptree have been significantly increased by soaking seeds in solutions of the potassium salt of gibberellic acid (GA₃) (100 and 1,000 mg/liter), but no practical application of this method has been reported (Bonner 1976a).

Germination tests. Germination tests should be carried out at the common alternating temperature regime of 20 °C in the dark for 16 hours and 30 °C in light for 8 hours. Seeds should be given cold, moist stratification for 60 to 90 days before testing on the top of moist blotters for a

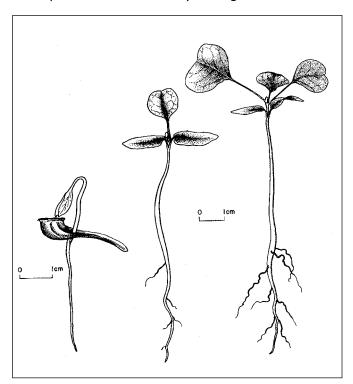
| | Con | e wt/ | See | d wt/ | | Cleaned seeds/wei | ght | | |
|-----------------|-------|-------|-------|-------|---------------|-------------------|--------|--------|---------|
| | con | e vol | con | e vol | Rai | nge | Avera | ge | |
| Place collected | kg/hl | lb/bu | kg/hl | lb/bu | /kg | /lb | /kg | /lb | Samples |
| Mississippi | | | | | | | | | |
| Warren Co. | 39 | 30 | 8 | 6 | 9,455-17,200 | 4,288-7,804 | 12,680 | 5,750 | 3 |
| Oktibbeha Co. | 32 | 25 | | _ | _ | _ | _ | _ | _ |
| North Carolina* | _ | _ | _ | _ | 32,430-75,080 | 14,710-34,050 | 41,200 | 18,700 | 9 |
| E Tennessee | _ | _ | 9 | 7 | _ | _ | _ | _ | _ |
| New York | _ | _ | _ | _ | 15,170-30,980 | 6,880-14,050 | 23,440 | 10,630 | 9 |
| | _ | _ | 9–24 | 7–19 | 22.050-52.920 | 10.000-24.000 | 30,870 | 14,000 | _ |

Sources: Bonner and Russell (1974), Heit (1942).

period of 28 days (AOSA 1993). If empty seeds have not been removed from test samples, germination percentages will be quite low because of the naturally low proportion of filled seeds common in this species. Germination of the filled seeds should be good, however; percentages of 80 to 90% are common (Bonner and Russell 1974). Seeds ungerminated at the end of a test should be cut to determine if any embryos are present. Viability can also be estimated by tetrazolium staining (ISTA 1993) and by radiography (Belcher and Vozzo 1979; Kaeiser and Boyce 1962; Taft 1962). Germination is epigeal (figure 3).

Nursery practice. Untreated seeds may be sown in the fall, but stratified seeds must be used for spring sowing. Seeds may be broadcast at rates of 25 to 75 kg/m² (1 to 3 lb/ft²) of bed space or sown in rows 20 to 30 cm (8 to 12 in) apart at a rate of 80 to 100 seeds/m (24 to 30/ft) (Bonner and Russell 1974). Bed densities of 110 seedlings/m² (10/ft²) are recommended (Williams and Hanks 1976). To assure proper bed density, the proportion of filled seeds must be known before sowing. The seeds should be covered with 6 mm (1/4 in) of soil or 12 to 25 mm (1/2 to 1 in) of sawdust and beds should be shaded for 1 to 2 months from the start of germination (Bonner and Russell 1974). Fumigation with MC-33 (67% methyl bromide plus 33% chloropicrin) was recommended for control of cylindrocladium root rot—Cylindrocladium scoparium Morg. (Affeltranger 1969). Because of the uncertain status of methyl bromide at this time, local extension authorities should be consulted about an appropriate fumigant to use.

Figure 3—Liriodendron tulipifera, tuliptree: seedling development at 1, 18, and 48 days after germination.



^{*} Seed moisture content was 10% when the counts were made.

References

- Adams RE. 1968. Are alternating temperatures more beneficial than constant temperatures during stratification of yellow poplar seeds? Tree
- Planters' Notes 19(3): 16-17. Affeltranger CE. 1969. An evaluation of a soil fumigation treatment for controlling cylindrocladium root rot in a forest nursery. Forest Pest Cont. Rep. 70-1-1. Atlanta: USDA Forest Service, Southeastern Area, State and Private Forestry. 7 p.
- AOSA [Association of Official Seed Analysts]. 1993. Rules for testing seeds. Journal of Seed Technology 16(3): 1-113.
- Beck DE. 1990. Liriodendron tulipifera L., yellow-poplar. In: Burns RM, Honkala BH, tech. coords. Silvics of North America. Volume 2, Hardwoods. Agric. Handbk. 654. Washington, DC: USDA Forest Service: 406-416.
- Belcher E, Vozzo J. 1979. Radiographic analysis of agricultural and forest tree seeds. AOSA Handbk. 31. Association of Official Seed Analysts. 27 p.
- Bonner FT. 1976a. Effects of gibberellin on germination of forest tree seeds with shallow dormancy. In: Hatano K, Asakawa S, Katsuta M, Sasaki S, Yokoyama T, eds. Proceedings, 2nd International Symposium on Physiology of Seed Germination; 1976 October 18-30; Fuji, Japan. Tokyo: Government Forest Experiment Station: 21-32.
- Bonner FT. 1976b. Maturation and collection of yellow-poplar seeds in the Midsouth. Res. Paper SO-121. New Orleans: USDA Forest Service, Southern Forest Experiment Station. 8 p.
- Bonner FT, Russell TE. 1974. Liriodendron tulipifera L., yellow-poplar. In: Schopmeyer CS, tech. coord. Seeds of woody plants of the United States. Agric. Handbk. 450. Washington, DC: USDA Forest Service:
- Bonner FT, Switzer GL. 1971. Upgrading yellow-poplar seeds. Res. Note SO-129. New Orleans: USDA Forest Service, Southern Forest
- Experiment Station. 4 p. Boyce SG, Hosner JF. 1963. Alternating storage temperatures increase the germination of yellow-poplar seed. Journal of Forestry 61:731–733. Boyce SG, Kaeiser M. 1961. Why yellow-poplar seeds have low viability.
- Tech. Pap. 168. Columbus, OH: USDA Forest Service, Central States Forest Experiment Station. 16 p.
- Carvell KL, Korstian CF. 1955. Production and dissemination of yellowpoplar seed. Journal of Forestry 53: 169-170.
- Chadwick LC. 1936. Improved practices in propagation by seed. American
- Nurseryman 62(12): 3–9. Cech FC, Keys RN. 1987. Collection of yellow-poplar seed-heads by shaking. Northern Journal of Applied Forestry 4(2): 78–81.
- Goebel NB, McGregor WHD. 1973. Seedfall of three bottomland hardwood species. For. Bull. 11. Clemson, SC: Clemson University, Department of Forestry. 5 p.
- Guard AT. 1943. The development of the seed of Liriodendron tulipifera L. Indiana Academy of Science Proceedings 53: 75–77.

- Guard AT, Wean RE. 1941. Seed production in the tulip poplar: Journal of Forestry 39: 1032-1033.
- Griswold M. 1999. Washington's gardens at Mount Vernon: landscape of the inner man. Boston: Houghton Mifflin. 192 p.
- Heit CE. 1942. Tulip poplar (Liriodendron tulipifera): propagation and seed date. Notes For: Invest. Cornell: New York Conservation Department 44.
- Houston DB, Joehlin KA. 1989. Are pollination bags needed for controlled pollination programs with yellow-poplar? Silvae Genetica 38: 137-140.
- ISTA [International Seed Testing Association]. 1993. International rules for seed testing (rules 1993). Seed Science and Technology 21 (Suppl.):
- Kaeiser M, Boyce SG. 1962. X-ray negatives for sorting yellow-poplar samaras with filled and empty seeds. Journal of Forestry 60: 410-411.
- Kavanagh K, Carleton TJ. 1990. Seed production and dispersal patterns in populations of Liriodendron tulipifera at the northern edge of its range in southern Ontario, Canada. Canadian Journal of Forestry Research 20: 1461-1470.
- trom GA. 1959. Yellow-poplar seed quality varies by seed trees, stands, and years. Sta. Res. Note 134. Columbus, OH: USDA Forest Service, Limstrom GA. 1959. Central States Forest Experiment Station. 2 p.
- Little EL Jr. 1978. Checklist of United States trees (native and naturalized). Agric. Handbk. 541. Washington, DC: USDA Forest Service. 375 p.
- Little EL Jr, Delisle AL. 1962. Time periods in development: forest trees, North American. In: Altman PL, Dittmer, eds. Biological handbook on growth. Washington, DC: Federation of American Societies for Experimental Biology: Table 104.
- Paton RR. 1945. Storage of tulip tree seed. Journal of Forestry 43: 764–765. Sluder ER. 1964. Quality of yellow-poplar planting stock varies by mother tree and seedbed density. Tree Planters' Notes 65: 16-19.
- Steavenson HA. 1940. The hammer mill as an important nursery implement. Journal of Forestry 38: 356-361.
- Swingle CF, comp. 1939. Seed propagation of trees, shrubs, and forbs for conservation planting. SCS-TP-27. Washington, DC: USDA, Soil Conservation Service. 198 p.
- Taft KA Jr. 1962. The effect of controlled pollination and honeybees on seed quality of yellow-poplar (Liriodendron tulipifera L.) as assessed by Xray photography. Tech. Rep. 13. Raleigh: North Carolina State University School of Forestry, 21 p.
- Whipple SD. 1968. Yellow-poplar regeneration after seed tree cutting and site preparation. Bull. 384. Auburn, AL: Auburn University Agricultural Experiment Station. 15 p.
- William's RD, Hanks SH. 1976. Hardwood nurseryman's guide. Agric.
- Handbk. 473. Washington, DC: USDA Forest Service. 78 p.
 Williams RD, Mony CC. 1962. Yellow-poplar seedling yield increased by seed stratification. Journal of Forestry 60: 878.

677 Liriodendron •

Fagaceae—Beech family

Lithocarpus densiflorus (Hook. & Arn.) Rehd.

Philip M. McDonald

Dr. McDonald is a research forester at the USDA Forest Service's Pacific Southwest Research Station, Redding, California

Occurrence and growth habit. This evergreen hardwood species, the sole representative of its genus in North America, is considered a link between the chestnuts (Castanea) and the oaks (Quercus) (McMinn 1939). Tanoak (also known as tanbark-oak)—Lithocarpus densiflorus (Hook. & Arn.) Rehd.—has flowers that resemble those of the chestnuts, but acorns that resemble those of the oaks. Tanoak is found from just north of the Umpqua River in southwestern Oregon southward throughout the coastal ranges to the eastern end of the Santa Ynez Mountains in western Ventura County, California. Its range then extends eastward to near Grants Pass, Oregon, and the lower slopes of Mt. Shasta, and then intermittently southward along the western slopes of the Sierra Nevada to Mariposa County, California (Griffin and Critchfield 1972).

A striking characteristic of the tanoak species is that, throughout its range, the tree form is found where moisture is present—from the soil, from fog, or from high relative humidity (McDonald and Tappeiner 1987). Another characteristic of the species is that shade is a requirement, but the amount varies by reproductive mode. Seedlings from acorns need shade to become established and grow. Sprouts from root crowns, which are often found in burned or otherwise severely disturbed areas, grow best in full sunlight, but only until the crowns close. From then on, and whether from acorns or sprouts, only toplight is needed. Indeed, full sunlight is then deleterious.

Because partial shade is necessary, tanoak is often found in dense stands, usually in mixture with several conifer and hardwood species. Pacific madrone (*Arbutus menziesii* Pursh) and Douglas-fir (*Pseudotsuga menziesii* (Mirb.) Franco) are its most common associates. The species is particularly abundant in a belt surrounding the redwood forest in northern coastal California and in Yuba and Butte Counties in the Sierra Nevada (Sudworth 1908). But even though abundant, it is reported to "never" form pure stands (Jepson and others 1911). However, extensive pure stands of

tanoak, 40 to 50 years old, have developed in northwestern California after logging and fire (Thornburgh 1994). Tanoak often forms part of the overstory, but almost always in a codominant position. It is rarely found in a dominant position, except possibly when part of a ragged overstory with Douglas-fir. Because tanoak cannot withstand sudden exposure to full sunlight, leaving scattered mature tanoak trees after heavy logging is a sure way to cause blighted tops and decreased acorn production (McDonald and Tappeiner 1987). Tanoak also is abundant in the understory in intermediate and suppressed crown positions.

As a codominant forest tree, tanoak has a crown that is shaped much like the tapering cone of its principal conifer associate, Douglas-fir. It has a long, straight bole, often clear of branches for 9 to 24 m (Roy 1974); narrow crown; and slender upright branches. Leaning, forking, and crooked trees are uncommon. In stature, tanoak is best described as medium in height, with most trees growing to a range of 13 to 47 m.

Tanoak also has a recognized shrubby form—L. densiflorus var. echinoides (R. Br.) Abrams—and possibly another, unrecognized one. The recognized form is reported in northern California in Shasta, Siskiyou, and Trinity Counties and on the lower slopes of Mt. Shasta. In these areas, it is restricted to rocky exposed ridges intermixed with tanoak trees that reach heights of 17 m in protected spots (Griffin and Critchfield 1972). They also describe the shrubby form at the end of the species' southern range in the Sierra Nevada. Roy (1974) states that the northern California variety has a typical shrub form, low stature, and "small, thin" leaves. The unrecognized form is found in the northern Sierra Nevada in a narrow elevational band just above that occupied by the tree form (McDonald and Litton 1987; McDonald and others 1989). Here large clumps, often flattened by heavy snow, are found with stems straggling downslope for 5 m or more (Tappeiner and others 1990). In addition, the thick, dark-green leaves of these plants are as

large or larger than those of the tree form. Sudworth (1908) was doubtful about classifying this shrubby form as a variety. He stated that it was "...not to be worth of separation because it is connected with the larger tree forms by numerous intermediate ones."

Use. The hard, strong, fine-grained wood has a long but intermittent record of use in California and Oregon (Huber and McDonald 1992). It has been used for flooring, railcar decking, paneling, veneer, plywood, gunstocks, pallets, crossties, baseball bats, pulpwood, and fuelwood (EDA 1968). In the past, tannin was extracted from the bark for tanning heavy leathers (Jepson and others 1911), hence its common names.

Flowering and fruiting. Tanoak produces flowers in the spring and irregularly during autumn. Most flowers arise from the axils of new leaves, occasionally from buds at the base of year-old leaves (Peattie 1953). April, May, and June are the months of heaviest flowering. Pistillate (female) flowers form at the base of the catkins, below the spike of the staminate (male) flowers (Hickman 1993). The pistillate flowers are 5 to 10 cm long and form crowded clusters in such profusion as to conceal the foliage. Initially, their color is white, eventually turning to yellow.

The fruit is a fairly large, heavy acorn (figures 1 and 2), maturing at the end of the second season, and numbering about 242/kg (110/lb) (Mirov and Kraebel 1937). Acorns are borne singly or in clusters of 2 to 4. They ripen in September to November, with peak fall occurring when the relative humidity is low, often when a dry north wind is blowing (McDonald 1978). Generally, the first and last acorns to fall are unsound. The minimum seed-bearing age (from root-crown sprouts) is 5 years, with abundant production occurring after age 30 to 40. On a good site in northern California, annual records showed that, during a 24-year

Figure I—Lithocarpus densiflorus, tanoak: acorns.


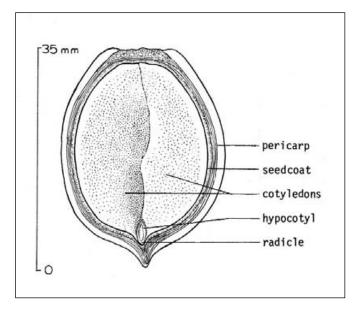


Figure 2—Lithocarpus densiflorus, tanoak: longitudinal section through an acorn.



period (1958–1981), tanoak produced 4 medium to heavy and 9 very light to light seedcrops (McDonald 1992). The number of acorns per mature tree is reported to range between 3,900 and 110,000 (Tappeiner and others 1990). Soundness of just-fallen acorns varies from 49 to 79%.

Collection, extraction, and storage. Although it fairly "rains acorns" in the fall of a bumper seed year, few remain by spring. Consumption by a host of birds, rodents, and other animals typically is heavy. In a study in several clearcuttings in southwest Oregon (Tappeiner and others 1986) and in studies in northwestern California (Thornburgh 1994), consumption after 3 annual sowings was over 99%. Many acorns are killed by insolation and freezing but, even though they are embryo-dead, they are still prime food for birds, rodents, and other animals. Acorns should be gathered during or shortly after the time of maximum seed fall, preferably from shady, covered locations. Those that fall in an exposed environment overheat and become embryo-dead in a few days, possibly even in a few hours. Freezing temperatures also kill embryos of exposed acorns (McDonald 1978).

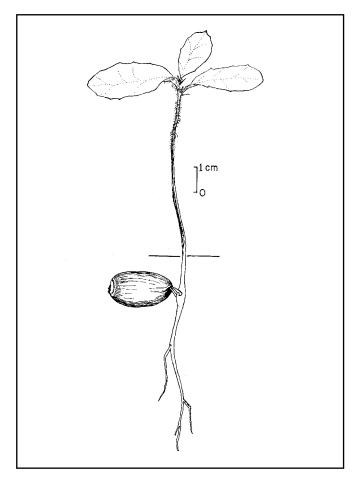
Tanoak acorns generally are stored without the cups. Storage for any length of time can be risky. Death or germination often occur. Acorns can be stored in sacks in cool shaded places or in plastic bags containing a small amount of moist material at temperatures just above freezing. The most effective and efficient technique is to place sound acorns in wire containers buried near the planting site and covered with soil and dead leaves. Here, they stratify in tune with the local environment and produce tiny radicles in the

spring. Seeding germinated acorns almost guarantees a high initial seed-to-seedling ratio.

Pregermination treatments. Stratification in moist peat moss at temperatures just above freezing is all that is needed to give high germination values (97% and 6 days). Germination is hypogeal (figure 3).

Germination. Acorn position is a major influence on germination and subsequent seedling survival and development. Reversing polarity (placing acorns so that the pointed end is up) enhances the speed and completeness of germination, as well as seedling development. In a test in a conventional plantation (clearcutting) with 840 acorns placed pointup and 772 point-down, germination was 53% for point-up acorns and 21% for point-down acorns. Germination rate was 12 versus 41 days, respectively (McDonald 1978). Early germination, however, subjected the just-emerged (7-dayold) seedlings to late spring frost and many were frozen. It is of interest that 75% of these seedlings eventually sprouted from the root crown, but with multiple stems. Perhaps shade from the outer stems provides the inner stems with a more

Figure 3—Lithocarpus densiflorus, tanoak: seedling development 2 months after germination



favorable environment and is at least part of the reason for this phenomenon.

Nursery practice. Tanoak seedlings are difficult to grow in the nursery. The emergent seedling produces a fastgrowing taproot that quickly exceeds the depth of conventional containers and should not be clipped.

Seedling care. Extensive trials on a good site in northern California involved seeding sound acorns and outplanting container seedlings. In spite of the utmost care in site preparation—yearly removal of competing plants, loosened soil at each seed spot, careful seeding, use of acorns known to be viable when seeded, rodent protection, fertilization, and irrigation-seedling survival and growth were poor. Survival of 4- and 6-year-old seedlings was about 34% and mean height was 30 cm (12 in). Many plants had multiple stems from repeated dieback and sprouting (McDonald 1978). Most eventually died. The fate of container-grown seedlings that were given extensive care and artificial shading was little better. Survival after 2 growing seasons was 46%; height growth after outplanting was essentially nil (McDonald 1978). Most seedlings eventually died. The clipped taproot did not renew and the seedling's poorly developed root system did not extend beyond the already loosened soil. When that dried out, the seedlings died. Survival and growth of natural tanoak seedlings is best described as fair and slow, respectively. We cannot grow tanoak seedlings in conventional sunlit plantations. An environment of moderate shade and plentiful organic material seems necessary for survival and establishment of both artificial and natural seedlings. How to achieve consistent and reliable seedling growth remains a mystery.

References

EDA [Economic Development Administration]. 1968. The Hoopa Valley Reservation hardwood study report. Washington, DC: USDC EDA: 154 p.

Griffin JR, Critchfield WG. 1972. The distribution of forest trees in California. Res. Paper PSW-82. Berkeley, CA: USDA Forest Service, Pacific Southwest Forest and Range Experiment Station. 118 p. Hickman JC, ed. 1993. The Jepson manual, higher plants of California.

Berkeley: University of California Press. 1400 p. Huber DW, McDonald PM. 1992. California's hardwood resource: history

and reasons for lack of a sustained hardwood industry. Gen. Tech. Rep. PSW-135. Albany, CA: USDA Forest Service, Pacific Southwest Research Station, 14 p.

Jepson WL, Betts HS, Mell CD. 1911. California tanbark oak. Bull. 75. Washington, DC: USDA Forest Service. 34 p.

McDonald PM. 1978. Silviculture-ecology of three native California hardwoods on high sites in north-central California [PhD dissertation]. Corvallis: Oregon State University, Department of Forest Science. 309 p. McDonald PM. 1992. Estimating seed crops of conifer and hardwood species. Canadian Journal of Forest Research 22: 832-838.

McDonald PM, Litton RB Jr. 1987. Enhancing the roadside view: creating pleasing views can be expensive. Journal of Forestry 85(11): 19–23.

McDonald PM, Tappeiner JC II. 1987. Silviculture, ecology, and management

- of tanoak in northern California. In: Plumb TR, Pillsbury NH, tech. coord. Gen. Tech. Rep. PSW-100. Proceedings, Symposium on Multiple-Use Management of California's Hardwood Resources; 1986 November 12–14; San Luis Obispo, CA. Berkeley, CA: USDA Forest Service, Pacific Southwest Forest and Range Experiment Station: 64–70.
- McDonald PM, Fiddler GO, Smith WH. 1989. Mulches and manual release fail to enhance Douglas-fir seedling survival and growth. In: Proceedings, 10th Annual Forest Vegetation Management Conference; 1988 November 1–3, Eureka, CA: 140–153.
- McMinn HE. 1939. An illustrated manual of California shrubs. San Francisco: J.W. Stacey, Inc. 689 p.
- Mirov NT, Kraebel CJ. 1937. Collecting and propagating the seeds of California wild plants. Res. Note 18. Berkeley, CA: USDA Forest Service, California Forest and Range Experiment Station. 27 p.
- Peattie DC. 1953. A natural history of western trees. Boston: Houghton-Mifflin. 751 p.
- Roy DF. 1974. Lithocarpus densiflorus (Hook. & Arn.) Rehd., tanoak. In:

- Schopmeyer CS, tech. coord. Seeds of woody plants in the United States. Agric. Handbk. 450. Washington, DC: USDA Forest Service: 512–514.
- Sudworth GB. 1908. Forest trees of the Pacific slope. Washington, DC: USDA Forest Service: 441 p.
- Tappeiner JC II, McDonald PM, Hughes TF. 1986. Survival of tanoak (Lithocarpus densiflorus) and Pacific madrone (Arbutus menziesii) seedlings in forests of southwestern Oregon. New Forests 1: 43–55.
- Tappeiner JC II, McDonald PM, Roy DF. 1990. Lithocarpus densiflorus (Hook. & Arn.) Rehd., tanoak. In: Burns RM, Honkala BH, tech. coords. Silvics of North America. Volume 2, Hardwoods. Agric. Handbk. 654. Washington, DC: USDA Forest Service: 417–425.
- Thornburgh DA. 1994. Personal communication. Arcata, CA: Humboldt State University, Department of Forestry.

Lithocarpus • 681

Caprifoliaceae—Honeysuckle family

Lonicera L.

honeysuckle

Jean-Jacques B. Dubois and Frank A. Blazich

Dr. Dubois is a plant physiologist at the USDA Agricultural Research Service's Plant Science Research Unit, Raleigh, North Carolina; Dr. Blazich is alumni distinguished graduate professor of plant propagation and tissue culture at North Carolina State University's Department of Horticultural Science, Raleigh, North Carolina


Occurrence, growth habit, and uses. Honeysuckles include about 180 species of deciduous or evergreen, bushy, scandent, twining, or creeping shrubs, found throughout the Northern Hemisphere, south to Mexico and North Africa, Java, and the Philippines (Huxley 1992). Many species are cultivated for their attractive, often-fragrant flowers and for their ornamental fruits. Some species furnish food and cover for wildlife, whereas others are valuable for erosion control and shelterbelt planting (Brinkman 1974; Huxley 1992). They are valued also for their extreme cold hardiness (Herman and Davidson 1997). Many species introduced in the United States have escaped cultivation and have become naturalized within this century (table 1). Japanese, Amur, and Tatarian honeysuckles are now considered invasive weeds (Luken and Thieret 1997)

Scientific and common names. The nomenclature of honeysuckles has been the object of many revisions over time. Many species were once classified as varieties, and vice versa, making synonyms common. The names currently accepted for species native to, naturalized, or in cultivation in the United States are listed in table 1.

Geographic races and hybrids. Erstad (1991) demonstrated extensive genetic variation between black twinberry plants from various northwestern American provenances. Thirty North American honeysuckles have been assigned varietal status (Kartesz 1994). Among the 74 cultivated honeysuckles reported by the Liberty Hyde Bailey Hortorium (1976), 10 species are of hybrid origin.

Flowering and fruiting. The small, perfect flowers vary from white or yellow to pink, purple, or scarlet. They are borne in axillary pairs or sessile, 6-flowered whorls in terminal spikes or panicles. Time of flowering varies not only among species but also by geographic locality within species (table 2). The attractive fruits are berries, white, red, orange, blue, or black at maturity (table 2). They occur often in coalescent pairs that ripen in the spring, summer, or early fall (figure 1). Depending on the species, each berry contains a few to many small seeds that measure about 4 mm in diameter (figures 2 and 3) (Brinkman 1974; Huxley 1992).

Figure I—Lonicera involucrata, black twinberry: (berry).



Bountiful seedcrops of Amur and Tatarian honeysuckles are borne nearly every year. No data are available concerning the age that plants must be to produce a good seedcrop. Seeds are dispersed primarily by birds and other animals. Fruits of Amur, Morrow, and Tatarian honeysuckles persist well into the winter (Brinkman 1974).

Collection of fruits. Fruits should be hand-picked or stripped from the branches as soon as possible after ripening to reduce consumption by birds (Brinkman 1974). Belcher and Hamer (1982) advocate flailing pruned branches of Amur honeysuckle inside a large drum as a time-saving method. Although pruned plants do not bloom the following season, greater quantities of fruits are produced from these plants the second year after pruning.

Fruit color is generally used as an indicator of maturity. Cram (1982) reported, however, that the germination rate of seeds of Tatarian honeysuckle collected several weeks prior to the "color-ripe" stage was not significantly different from that of seeds extracted from ripe fruits. It is generally recommended that fruits be collected from isolated plants or

| Table 1— Lonicera, honeysuckle: | scientific and common names, native | names, native occurrence and North American occurrence of introduced species and height at maturity | urrence of introduced species | and height at maturity |
|--|--|---|--|------------------------|
| Scientific name & synonym(s) | Common names(s) | Native occurrence | N Am occurrence of introduced species | Height (m) |
| L. albiflora Torr. & Gray L. albiflora Torr. & Gray var. dumosa (Gray) Rehder L. dumosa Gray | western white honeysuckle | Arizona E to Oklahoma & Texas | ſ | Scandent to 4 m |
| L. arizonica Rehd. | Arizona honeysuckle | Arizona & New Mexico | 1 | 5.5 m |
| L. x bella Zabel | Belle honeysuckle, whitebell honeysuckle | Wyoming N to Saskatchewan, E to South Carolina & New Brunswick | I | 2.5 to 3 m |
| L. caerulea L. | bearberry honeysuckle, sweetberry honeysuckle | Europe to NE Asia | California N to British Columbia, E to Pennsylvania & Newfoundland | 2 m |
| L. canadensis Batr. ex Marsh. Xylosteon ciliatum Pursh | fly honeysuckle | Tennessee N to Iowa, E to Georgia & Nova Scotia | ĺ | I.5 m |
| L. caprifolium L. | Italian woodbine, Italian honeysuckle | Europe to W Asia | New Jersey to Massachusetts & Nova Scotia | Scandent to 6 m |
| L. chrysantha Turcz. ex Ledeb. | coralline honeysuckle, honeysuckle | NE Asia to Japan | No occurrence except in cultivation | 4 m |
| L. ciliosa (Pursh) Poir. ex DC. | orange honeysuckle | California N to British Columbia, E to Utah & Montana | I | 5.5 m |
| L. conjugialis Kellogg | purple flower honeysuckle | California N to Washington, E to Nebraska & Idaho | I | I.5 m |
| L. dioica L. | limber honeysuckle, mountain honeysuckle | Arizona N to British Columbia, E to Georgia, Quebec, & Missouri | I | l.5 m |
| L. etrusca Santi | Etruscan honeysuckle | Mediterranean region | California to British Columbia | Scandent to 4 m |
| L. flava Sims L. flava Sims var. flavescens Gleason L. flavida Cockerell ex Rehder | yellow honeysuckle | Oklahoma N to Illinois, E to South Carolina & Ohio | I | 2.5 m |
| L. fragrantissima Lindl. & Paxton Xylosteon fragrantissimum (Lindl. & Paxton) Small | winter honeysuckle, sweet-breath-of-spring | China | Utah; Louisiana N to Ohio E to South Carolina & North Carolina | 2 m |
| L. hirsuta Eat. L. hirsuta Eat. var. interior Gleason L. hirsuta Eat. var. schindleri B. Bovin | hairy honeysuckle | Nebraska N to Saskatchewan, E to Pennsylvania & Quebec | I | 3.5 m |
| L. hispidula (Lindl.) Dougl. ex Torr. & Gray | California honeysuckle | California to British Columbia | I | I |
| L. interrupta Benth. | chaparral honeysuckle | California to Oregon & Arizona | 1 | 1 |
| L. involucrata Banks ex Spreng. | black twinberry , bearberry honeysuckle, inkberry, skunkberry, twinberry honeysuckle | California N to Alaska, E to New Mexico & New Brunswick | 1 | 2 m |

| Table I—Lonicera, honeysuckle: | scientific and common names, native occurrence and North American occurrence of introduced species and height at maturity (continued) | urrence and North American occurrenc | e of introduced species and heigl | ht at maturity (continued) |
|--|---|--|--|----------------------------|
| Scientific name & synonym(s) | Common names(s) | Native occurrence | N Am occurrence of introduced species | Height (m) |
| L. involucrata var. ledebourii (Eschsch.) Zabel L. ledebourii Eschsch. | I | Coastal California | 1 | 2 m |
| L. japonica Thunb. L. japonica Thunb. var. chinensis (PW.Wats.) Baker Nintooa japonica (Thunb.) Sweet | Japanese honeysuckle, gold-and-silver-flower | E Asia | California N to Oregon, E to Texas & N to Nebraska, E to Florida & Maine | Scandent to 10 m |
| L. korolkowii Stapf | blueleaf honeysuckle | Central Asia, Afghanistan, & Pakistan | No occurrence except in cultivation | 3 m |
| L. maackii (Rupr.) Herder | Amur honeysuckle | Japan, Korea, Manchuria, N China, Amur, Ussuri | Texas to South Carolina & Ontario | 5 m |
| L. morrowii Gray | Morrow honeysuckle | Japan | New Mexico N to Saskatchewan, E to Virginia & New Brunswick | 3 m |
| L. oblongifolia (Goldie) Hook. | swamp fly honeysuckle | Michigan N to Manitoba, E to Nova Scotia | | l.5 m |
| L. periclymenum L. | woodbine honeysuckle, European honeysuckle | Europe, N Africa, & W Asia | British Columbia to Ontario, Maine, Nova Scotia, & Newfoundland | 4 m |
| L. reticulata Raf. L. prolifera (Kirchn.) Booth ex Rehder L. prolifera (Kirchn.) Booth ex Rehder var. glabra Gleason L. sullivantii Gray | grape honeysuckle | SE China | Arkansas N to Nebraska, E to Tennessee, Ontario, & Nova Scotia | |
| L. ruprechtiana Regel L. x muscaviensis Rehder | Manchurian honeysuckle | NE Asia, Manchuria, & China | Illinois, Indiana, Michigan, & New York | 6 m |
| L. sempervirens L. | trumpet honeysuckle, coral honeysuckle | Texas N to Connecticut, E to Florida | ı | 4 m |
| L. standishii Jacques | Standish honeysuckle | China | Illinois, Kentucky, Maryland, New York, & Pennsylvania | 3.5 m |
| L. subspicata Hook. & Arn. | southern honeysuckle | Central & S California | ı | 2.5 m |
| L. tatarica L. | Tatarian honeysuckle | S Russia to Altai Mtns & Turkestan | California N to Alberta, E to Virginia & Nova Scotia | 4 m |
| L. utahensis S. Wats. | Utah honeysuckle | California N to British Columbia, E to New Mexico & Alberta | 1 | l.5 m |
| L. villosa (Michx.) J.A. Schultes | mountain fly honeysuckle | Alberta E to Pennsylvania & New Brunswick | I | <u>в</u> _ |
| L. xylosteum L. | European fly honeysuckle, dwarf honeysuckle | Europe, Siberia, & China | Missouri N to Ontario, E to Virginia & Quebec | 3 m |

| Table 2—Lonice | ra, honeysuckle: | phenology of flowering a | nd fruiting | |
|---------------------|------------------|--------------------------|----------------|---------------------------------------|
| Species | Location | Flowering | Fruit ripening | Color of ripe fruit |
| L. albiflora | _ | Spring | _ | Orange |
| L. arizonica | Arizona | June-July | _ | Red |
| L. x bella | _ | Early summer | | Red |
| L. caerulea | _ | Spring | _ | Dark blue |
| L. canadensis | _ | Apr–July | July-Aug | Red, orange-red |
| L. caprifolium | _ | | | Orange-red |
| L. chrysantha | NE US | May-June | July-Sept | Coral red, dark red |
| , | Japan | June | July-Aug | <u> </u> |
| L. ciliosa | | _ | | Red |
| L. conjugialis | _ | Early summer | _ | Red |
| L. dioica | _ | May-July | July-Sept | Red |
| L. etrusca | _ | Summer | | Red |
| L. flava | _ | Late spring | _ | Red |
| L. fragrantissima | _ | Winter-early spring | _ | Red |
| L. hirsuta | _ | May-Aug | Sept-Oct | Yellow, red |
| L. hispidula | _ | Summer | _ | Red |
| L. interrupta | _ | Early summer | _ | Red |
| L. involucrata | E US | lune | Aug | Purple-black, glossy |
| | N Rocky Mtns | June-July | July-Aug | — — — — — — — — — — — — — — — — — — — |
| | W US | Apr-Aug | | _ |
| L. involucrata var. | | Mar-July | _ | Black |
| ledebourii | | ,, | | |
| L. japonica | _ | Summer | _ | Black |
| L. korolkowii | _ | Late spring | _ | Bright red |
| L. maackii | NE US | lune | Sept-Nov | Dark red, black |
| | lapan | May | Aug-Sept | |
| L. morrowii | NE US | May-June | June-Aug | Yellow, red, dark red |
| 2 | Japan | May | Aug-Sept | — |
| L. oblongifolia | | May-June | July-Aug | Orange-yellow to red to deep red |
| L. periclymenum | _ | Summer | | Red |
| L. reticulata | _ | — | _ | Black |
| L. ruprechtiana | _ | Late spring | _ | Red |
| L. sempervirens | _ | Summer | _ | Red |
| L. standishii | _ | Early spring | _ | Red |
| L. subspicata | _ | | _ | Yellow or red |
| L. tatarica | _ | May-June | July-Aug | Yellow, orange, red |
| L. utahensis | W US | April-June | June-Sept | Red |
| L. villosa | — | June | July-Aug | Blue-black |
| L. xylosteum | _ | Late spring | July 7.48 | Dark red |
| L. Aylosteuili | | Lace spring | | Dark Ieu |

Sources: Bailey (1949), Brickell and Zuk (1997), Brinkman (1974), Dwelley (1980), FNPS (2002), Hériteau (1990), Huxley (1992), Krüssmann (1985), Las Pilitas Nursery (2002), LHBH (1976), Maisenhelder (1958).


groups of plants, as honeysuckles are believed to hybridize freely (Brinkman 1974).

Seed extraction and storage. Unless seeds can be extracted immediately, fresh fruits should be spread out in thin layers to prevent heating. Extraction is accomplished by macerating the fruits in water and allowing the empty seeds and pulp to float and the viable seeds to sink. Munson (1986) has described the use of modified kitchen and shop implements to facilitate extraction. After a short drying period, seeds are ready for sowing or storage. Data regarding seed yields are presented in table 3. Honeysuckle seeds are apparently orthodox in storage behavior. Storage of air-dried seeds at room temperature results in loss of viability over several years. One study showed that germination of swamp

fly honeysuckle decreased 20% after 1 year (Brinkman 1974). In another experiment, seeds of Tatarian honeysuckle stored at 15 to 29 °C showed a more or less continuous decrease in viability with length of storage, with negligible germination after 6 years. In contrast, storage of dried seeds in sealed containers at 1 to 3 °C for 15 years resulted in little loss of viability (Brinkman 1974).

Pregermination treatments. Seeds exhibit considerable variation in dormancy. Some species have both seed-coat and embryo dormancy, whereas others have only embryo dormancy or lack dormancy entirely. This variability also occurs among different seedlots of the same species (Hartmann and others 2002; Romanyuk 1989). Swingle (1939) reported that 75 to 90 days of cold stratification

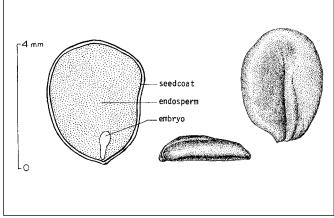
Figure 2—*Lonicera*, honeysuckle: seeds of *L. dioica*, limber honeysuckle (**top**); *L. maackii*, Amur honeysuckle (**second**); *L. involucrata*, black twinberry (**third**); and *L. tatarica*, Tatarian honeysuckle (**bottom**).



(moist prechilling) were needed for Amur honeysuckle, whereas Luken and Goessling (1995) found that seeds of the same species collected in northern Kentucky showed no dormancy and had a rapid drop in viability after dispersal.

Cold stratification in moist sand or peat for 60 to 90 days at 4 °C is generally recommended to overcome embryo dormancy. Seedcoat dormancy has been reported repeatedly in hairy and swamp fly honeysuckles but has never been confirmed experimentally. When seedcoat dormancy is known or suspected, Brinkman (1974) recommends that cold stratification be preceded by warm moist stratification

Figure 3—Lonicera tatarica, Tatarian honeysuckle: seed in longitudinal section (**left**) and exterior views of seed (**center and right**).



for 60 days at 20 to 30 °C (table 4). He indicated that without such treatments, germination may be prolonged over a period of 6 months or longer.

Germination tests. Germination is epigeal (figure 4), and germination tests can be conducted in flats or in a germinator. Light is not necessary, at least for Tatarian honeysuckle. For most species, alternating temperatures of 30 and 20 °C yield satisfactory results (table 5). Brinkman (1974) reported conflicting results in 2 studies conducted to determine the optimal germination temperature of Tatarian honeysuckle. One study reported that 20 °C or less was required for complete germination, whereas the other reported that 18 to 20 °C was the minimum needed, with the most rapid germination occurring at 25 to 27 °C. Swingle (1939) reported that tests by the USDA Soil Conservation Service (which is now called the Natural Resources Conservation Service) showed no correlation between seed viability, as estimated by cutting tests, and germination rates as measured by germination tests. There are no official testing protocols for honeysuckle species.

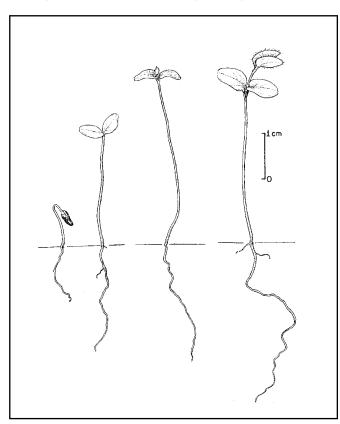
Nursery practice and seedling care. Seeds of species of honeysuckle that only exhibit embryo dormancy can be

| Species | Ra | ange | Average | | |
|-----------------|-------------------|-----------------|---------|---------|--|
| | /kg | /lb | /kg | /lb | |
| L. involucrata | 500,000-1,050,000 | 227,000–477,000 | 720,000 | 326,500 | |
| L. maackii | 260,000-430,000 | 116,000-194,000 | 330,000 | 148,000 | |
| L. morrowii | 250,000-440,000 | 114,000-191,000 | 335,000 | 152,000 | |
| L. oblongifolia | 520,000-530,000 | 234,000-239,000 | 520,000 | 236,000 | |
| L. tatarica | 260,000-440,000 | 116,000-198,000 | 310,000 | 142,000 | |

| | Warm | period | Cold period | | |
|--------------|-----------|--------|-------------|-------|--|
| Species | Temp (°C) | Days | Temp (°C) | Days | |
| L. hirsuta | 20–30 | 60 | 5 | 60 | |
| maackii | _ | _ | 0-10 | 60–90 | |
| oblongifolia | 20-30 | 60 | 5 | 90 | |
| L. tatarica | _ | _ | 5 | 30-60 | |

| Species | Germination conditions | | | | Germination rate | | Total germination |
|-----------------|------------------------|-----|-------|--------|------------------|------|-------------------|
| | Temp (°C) | | | | Amount | | |
| | Medium | Day | Night | Days | (%) | Days | (%) |
| L. canadensis | Sand | 30 | 20 | 90 | _ | _ | 100 |
| L. chrysantha | _ | _ | _ | _ | _ | _ | 78–9 I |
| L. dioica | Sand | 30 | 20 | 80-100 | _ | _ | 95 |
| L. hirsuta | Sand | 30 | 20 | 100 | _ | _ | 43 |
| L. involucrata | _ | | | _ | _ | | 83 |
| L. oblongifolia | Sand | 30 | 20 | 60 | 33 | 25 | 37 |
| L. tatarica | Sand | 30 | 20 | 60–90 | 58 | 33 | 85 |

Figure 4—Lonicera tatarica, Tatarian honeysuckle: seedling development at 1, 3, 13, and 31 days after germination.



sown either broadcast or by drills in the fall, or cold-stratified and sown in early spring. Seeds of species believed to have an impermeable seedcoat as well, however, should be sown as soon as possible after collection to ensure germination the next spring. Nondormant seeds may be sown in the spring without pretreatment. Seeds should be covered with 3 to 6 mm ($^{1}/_{8}$ to $^{1}/_{4}$ in) of nursery soil. Mulching with 5.0 to 7.5 cm (2 to 3 in) of straw prevents excessive drying of the soil and seeds. Germination of Tatarian honeysuckle usually is complete in 40 to 60 days after spring-sowing. This time can be shortened by soaking seeds in water for 2 to 3 days before sowing. About 15% of sown seeds of Tatarian honeysuckle result in usable seedlings. One- or 2-year-old seedlings of this species and Amur honeysuckle are suitable for field planting (Brinkman 1974).

Vegetative propagation of honeysuckles by stem cuttings is also possible. Most species can be propagated readily by softwood, semi-hardwood, or hardwood cuttings (Dirr and Heuser 1987; Hartmann and others 2002).

Lonicera • 687

References

- Bailey LH. 1949. Manual of cultivated plants, rev. ed. New York: Macmillan. 1116 p.
- Belcher CR, Hamer DW. 1982. Improved technique for harvesting Amur honeysuckle seeds. Tree Planters' Notes 33(3): 17-19.
- BONAP. 1996. The digital checklist of the vascular flora of North America [website: http://www.bonap.org].
- Brickell C, Zuk J, eds. 1997. The American Horticultural Society A–Z
- encylcopedia of garden plants. New York: DK Publishing. 1092 p. Brinkman KA. 1974. *Lonicera* L., honeysuckle. In: Schopmeyer CS, tech. coord. Seeds of woody plants in the United States. Agric. Handbk 450. Washington, DC: USDA Forest Service: 515–519.
- Cram WH. 1982. Seed germination of elder (Sambucus pubens) and honeysuckle (Lonicera tatarica). HortScience 17(4): 618-619.
- Cullina W. 2002. Native trees, shrubs, & vines: a guide to using, growing, and propagating North American woody plants. Boston: Houghton Mifflin. 354 p.
- Dirr MA. 1990. Manual of woody landscape plants: their identification, ornamental characteristics, culture, propagation and uses. Champaign, IL:
- Stipes Publishing Co. 1007 p.

 Dirr MA, Heuser CW Jr. 1987. The reference manual of woody plant propagation: from seed to tissue culture. Athens, GA: Varsity Press. 239 p.
- Dwelley MJ. 1980. Trees and shrubs of New England. Camden, ME: Down East Books. 275 p.
- Erstad JLF. 1991. Annual shoot growth in different populations of Lonicera involucrata collected in North America and grown in Norway. Euphytica 53(3): 165-171.
- FNPS [Flagstaff Native Plant and Seed]. 2002. Catalog of native plants and seeds [website available at www.nativeplantandseed.com]. Flagstaff, AZ:
- Hériteau J. 1990. The National Arboretum book of outstanding garden plants. New York: Simon and Schuster. 292 p.

- Hartmann HT, Kester DE, Davies FT Jr., Geneve RL. 2002. Hartmann and Kester's plant propagation: principles and practices. 7th ed. Upper Saddle River, NJ: Prentice Hall. 880 p.
- Herman DE, Davidson CG. 1997. Evaluation of Lonicera taxa for honeysuckle aphid susceptibility, winter hardiness and use. Journal of Environmental Horticulture 15(4): 177-182.
- Huxley A, ed. 1992. The new Royal Horticultural Society dictionary of gardening. Volume 3. London: Macmillan. 790 p.
- Kartesz JT. 1994. A synonymized checklist of the vascular flora of the United States, Canada, and Greenland. Volume 1. Portland, OR: Timber Press. 622 p.
- Krüssmann G. 1985. Manual of cultivated broad-leaved trees and shrubs. 3 vol. Portland, OR: Timber Press.
- Las Pilitas Nursery. 2002. California native plants [website available at www.laspilitas.com]. Escondido & Santa Margarita, CA: Las Pilitas Nursery
- LHBH [Liberty Hyde Bailey Hortorium]. 1976. Hortus third: a concise dictionary of plants cultivated in the United States and Canada. 3rd ed. New York: Macmillan. 1290 p.
- Luken JO, Goessling B. 1995. Seedling distribution and potential persistence of the exotic shrub Lonicera maackii in fragmented forests. American Midland Naturalist 133(10): 124-130.
- Luken |O,Thieret |W, eds. 1997. Assessment and management of plant invasions. New York: Springer-Verlag. 324 p.
- Maisenhelder LC. 1958. Understory plants of bottomland forests. Occ. Pap. 165. New Orleans: USDA Forest Service, Southern Forest Experiment Station. 40 p.
- Munson RH. 1986. Extracting seeds from fleshy fruits. Plant Propagator 32(2): 14-15.
- Romanyuk VV. 1989. [Seed dormancy in species of the genus Lonicera (Caprifoliaceae)]. Botanicheskii Zhurnal 74(9): 1328-1332 [in Russian;
- CAB Abstracts 1990–1991].
 Swingle CF, comp. 1939. Seed propagation of trees, shrubs, and forbs for conservation planting. SCS-TP-27. Washington DC: USDA Soil Conservation Service. 198 p.

Myrtaceae—Myrtle family

Lophostemon confertus (R. Br.) P.G. Wilson & Waterhouse

brushbox

Edwin Q. P. Petteys and Franklin T. Bonner

Dr. Petteys is with the Hawaii Division of Forestry, Kauai, Hawaii; Dr. Bonner is a scientist emeritus at the USDA Forest Service's Southern Research Station, Mississippi State, Mississippi.

Synonyms. *Lophostemon australe* Schott., *Tristania conferta* R. Br., *T. subverticillata* Wendl.

Other common names. Brisbane-box, scrub-box, vinegar-tree.

Growth habit, occurrence, and uses. Brushbox is a straight-boled evergreen tree that obtains heights of 35 to 45 m (18 m in Hawaii) (Carlson and Bryan 1959; Francis 1951; Maiden 1904). It is native to the eastern coastal region of Australia and has become naturalized throughout India and Africa as well as in California, Florida, and Hawaii (Bailey 1906; Little and Skolmen 1989; Streets 1962). It has been planted for timber and for ornamental purposes in Hawaii (Little and Skolmen 1989). The wood grown in Hawaii is moderately resistant to decay and termites, whereas wood grown in Australia is considered to be very resistant to both. In Hawaii, the wood is used for pallets, flooring, and pulp chips, whereas in other regions it is used extensively for construction, shipbuilding, bridges, railway crossties, and pallets (Little and Skolmen 1989). This species is a hardy ornamental and shade tree with handsome foliage (Streets 1962)

Flowering and fruiting. The white brushbox flowers appear in clusters of 3 to 7 on short branches at leaf bases and the backs of leaves. Individual flowers are about 2.5 cm wide. The fruits are bell-shaped capsules 1 to 1.5 cm in diameter and light green to brown in color (Little and Skolmen 1989; Neal 1965). Individual seeds are flat, elongated (figure 1), light brown in color, and less than 4 mm long (figure 2). Seeds are produced moderately well at 15 to 20 years of age (Carlson and Bryan 1959). In Hawaii, trees can be found in all stages of the reproductive cycle at any time during the year, depending on the aspect and elevation at which they are growing (Petteys 1974).

Collection, extraction, and storage. In Hawaii, the capsules are picked by hand when they turn from green to greenish brown in color. They should be spread out on trays or tables to complete the drying process. Once the capsules

Figure I—Lophostemon confertus, brushbox: seed.

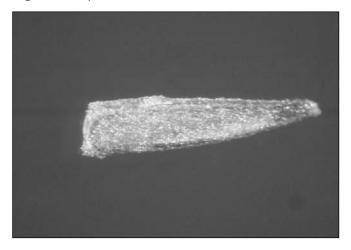
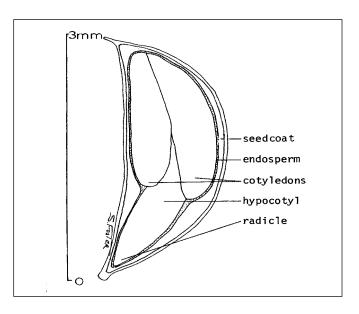


Figure 2—Lophostemon confertus, brushbox: longitudinal section through *a* seed.



are dry, simple agitation will separate the seeds from the capsules. There are almost 5 million seeds/kg (2.2 million/lb), but as few as 2 or 3% of these may be viable (Petteys 1974). The seeds are orthodox in storage behavior,

Lophostemon • 689

as they have stored well in sealed polyethylene bags at low moisture contents and temperatures of -18 to -23 °C (Petteys 1974).

Germination. Brushbox is not dormant and no pregermination treatments are necessary for timely germination. Germination of full seeds for one group of samples averaged about 70% (Petteys 1974).

Nursery and field practice. Brushbox seeds are mixed with fine soil and the mixture is applied to beds with a fertilizer spreader. Germination usually begins in 10 to 14 days. Mulching and shading are not necessary. Seeds are usually sown from November to March and seedlings are outplanted the following winter as 1+0 stock. Bed densities of 215 to 320 seedlings/m² (20 to 30/ft²) are recommended. Seedlings must be treated and planted with care to minimize the high mortality common to this species (Petteys 1974).

References

- Bailey LH. 1906. Encyclopedia of American horticulture. Volume 4. New York: Macmillan. 2016 p.
- Carlson NK, Bryan LW. 1959. Hawaiian timber for coming generations. Honolulu: Trustees of the Bernice P. Bishop Estate. 112 p.
- Francis WD. 1951. Australian rain-forest trees. Commonwealth of Australia Forestry and Timber Bureau. 469 p.
- Little RL Jr, Skolmen RG. 1989. Common forest trees of Hawaii (native and introduced). Agric. Handbk. 679. Washington, DC: USDA Forest Service: 250-254.
- Maiden JH. 1904. The forest flora of New South Wales. Volume 1. Sidney, Australia: W.A. Gullick Govt. Printer. 218 p.
- Neal MC. 1965. In gardens of Hawaii. Spec. Pub. 50. Honolulu: Bernice P. Bishop Museum Press. 924 p.
- Petteys EQP. 1974. Tristania conferta R. Br., brushbox. In: Schopmeyer CS, tech. coord. Seeds of woody plants in the United States. Agric. Handbk. 450. Washington, DC: USDÁ Forest Service: 817–818.
- Streets RJ. 1962. Exotic trees in the British Commonwealth. Oxford, UK: Clarendon Press. 765 p.

Fabaceae—Pea family

Lupinus L.

lupine

Don E. Riemenschneider, Tim D. Davis, Wayne A. Mackay, and Raymond D. Ratliff

Dr. Riemenschneider is a research geneticist at the USDA Forest Service's North Central Research Station, Rhinelander, Wisconsin; Dr. Davis is professor and director at Texas A&M University's Agricultural Experiment Station, Dallas, and head of the Department of Horticultural Sciences, College Station, Texas; Dr. Mackay is associate professor of environmental horticulture and associate resident director at Texas A&M University's Agricultural Experiment Station; Dr. Ratliffe retired from the USDA Forest Service's Pacific Southwest Forest and Range Experiment Station

Growth habit, occurrence, and use. The genus Lupinus is a large genus of herbs and shrubs that are distributed worldwide (Christofolini 1989). Only 10 to 14 Old World species, all herbaceous, are recognized (Williams and others 1983). New World lupines are more diverse, with 147 species found in North America (USDA SCS 1982), 200 in Mexico, 30 to 40 in Central America, and about 500 in South America (Christofolini 1989). Four shrub species are considered here (table 1). Three species are commonly planted in California. Pauma lupine can reach a maximum height of about 2.5 m (Hickman 1993). As far as can be determined, Pauma lupine was first cultivated in 1928 and has since proved to be valuable as an ornamental plant and for watershed protection and erosion control. Though some plants may live for 10 years, Pauma lupine is generally short-lived (Everett 1957). Whiteface lupine, a more northerly shrub species in California, often reaches a maximum height of 3 m. Since it was first cultivated in 1927, it has been planted for wildlife purposes, watershed protection, and more recently for environmental forestry. Four varieties of whiteface lupine are recognized: Lupinus albifrons var. collinus Greene; var. douglassii (J.G. Agardh) C.P. Sm.; var. flumineus C.P. Sm.; and var. eminens (Greene) C.P. Sm. (Hickman 1993; USDA SCS 1982).

Bush lupine, a large, fast-growing but short-lived shrub found in the northern coastal scrub of California, has been planted for dune stabilization in northern California (Davidson and Barbour 1977; Gadgil 1971a,b&c). Inyo bush lupine is not positively distinct from whiteface lupine, and they are often grouped together.

Flowering and fruiting. Flowers are bisexual, irregular, blue, purple, and yellow in racemes. Pauma lupine will bear viable seeds at 1 year of age (Everett 1957). It flowers from April to May (Munz and Keck 1959) and its seeds ripen from May to August (Ratliffe 1974). Whiteface lupine flowers from March to June (Hickman 1993) and its seeds mature from early June to late July.

Collection, extraction, and storage. The legumes (pods) of both Pauma and whiteface lupines pop open when ripe and disperse 2 to 12 seeds (figures 1 and 2). Hence, it is necessary to collect the legumes while the seeds are somewhat green (Ratliffe 1974). Immature legumes can be gently air-dried until they open. The coarse material can be removed by screening. The number of clean Pauma lupine seeds per weight in 2 samples was 39,700 to 52,900/kg (18,000 to 24,000/lb) (Mirov and Kraebel 1937). Information on seed weight is lacking for whiteface lupine; however, for the closely related Inyo bush lupine, the num-

| Scientific name | Common name(s) | Occurrence |
|--------------------------------|------------------------------------|-------------------------------|
| albifrons Benth ex. Lindl. | whiteface lupine, silver lupine | Coastal range & Sierra Nevada |
| L. arboreus Sims | bush lupine | N California coast |
| L. excubitus M.E. Jones | Inyo bush lupine | California & Nevada |
| L longifolius (S. Wats) Abrams | Pauma lupine, longleaf bush lupine | S California |

Lupinus • 691

Figure I—Lupinus, lupine: seeds of L. albifrons, whiteface lupine (left) and L. longifolius, Pauma lupine (right).

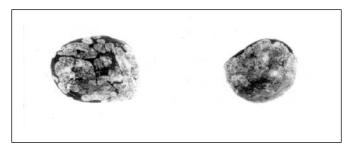
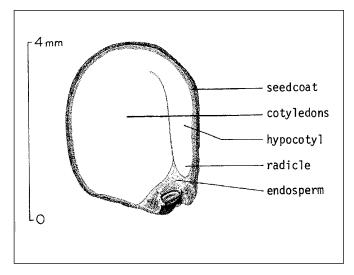


Figure 2—*Lupinus longifolius*, Pauma lupine: longitudinal section through a seed



ber of clean seeds per weight was reported to be 59,500/kg (27,000/lb) (Mirov and Kraebel 1937). In 1 sample, purity was 91% and soundness was 76% (Ratliffe 1974).

When adequately dried, mature seeds of lupine can be stored for extended periods. Seeds stored for 30 years at room temperature were found to be viable, and variations in the color of these seeds had no effect on viability (Everett 1957).

Germination. Stored seeds of the lupines have hard seedcoats that require pretreatment to induce prompt germination. Seeds of the west Australian blue lupine (L. angustifolius L.) became impermeable to water when their moisture content was reduced to 10 to 12% (Quinlivan 1962). Each of 3 treatments—mechanical scarification, a hot water soak, and cold stratification for 72 days at 2 °C—induced prompt germination (Ratliffe 1974). In addition, the hard seeds of this lupine became permeable to water when exposed to simulated surface soil temperature fluctuating between 16 and 60 °C (Quinlivan 1962). Ongoing research on sundial lupine (Lupinus perennis L.) suggests that seeds from both the northeastern and southwestern United States germinate poorly (10%) without scarification, but that treatment with concentrated sulfuric acid for 30 to 60 minutes (depending on source of seed) improves germination to near 90%. Preliminary comparisons with bush lupine further suggest that seeds from the 2 species respond similarly to acid treatment.

Germination percentage has been variable for both untreated fresh seeds and pretreated stored seeds (table 2), which may reflect species or population-dependent scarification requirements. Current nursery practices for breaking hardseededness in lupines include nicking, sandpaper scarification, and hot water soaking (Kaplow 1996; Wilson 1996).

Nursery and field practices. Container production of shrubby lupines is somewhat difficult. Young seedlings are susceptible to slug and snail damage. Soil temperatures must be kept low; pot-heating in summer greenhouses may cause major mortality. Root systems are delicate and transplant survival is often low (Kaplow 1996). Wilson (1996) recommeded planting seeds directly into large containers and using a well-aerated soil mix. Shrubby lupines may be direct-seeded after scarification to break hardseededness. They do best in poor, rocky, or sandy soils where competition from perennial grasses is minimal.

| | | | ınd germination test r | | |
|----------------|------------------|---------------------|-------------------------|------------------------|-------|
| Species | Storage (yrs) | Wet chilling (days) | Test duration (days) | Germination percentage | Tests |
| L. albiftons | 2 | 72 | _ | 90 | I |
| L. excubitus | 0 | 0 | 6 | 92 | Ī |
| L. longifolims | 0 | 0 | 10+ | 92 | 1 |
| L. arboreus | 0 | 0 | 95 | 4–45 | 3 |

Sources: Davidson and Barbour (1977), Mirov and Kraebel (1937), Ratliff (1974).

References

- Christofolini G. 1989. A serological contribution to the systematics of the
- genus *Lupinus* (Fabaceae). Plant Systematics and Evolution 166: 265–178. Davidson G, Barbour MG. 1977. Germination, establishment, and demography of coastal bush lupine (Lupinus arboreus) at Bodega Head, California.
- Ecology 58: 592–600.
 Emery D. 1964. Seed propagation of California native plants. Leaflets of the Santa Barbara Botanic Garden 1(10): 81-96.
- Everett PC. 1957. A summary of the culture of California plants at the Rancho Santa Ana Botanic Garden 1927–1950. Claremont, CA: Rancho Santa Ana Botanic Garden. 263 p.
- Gadgil RL. 1971a. The nutritional role of Lupinus arboreus in coastal sand dune forestry: I.The potential influence of undamaged lupin plants on nitrogen uptake by Pinus radiata. Plant and Soil 34: 357-367.
- Gadgil RL. 1971b. The nutritional role of *Lupinus arboreus* in coastal sand dune forestry: 2. The potential influence of damaged lupin plants on nitrogen uptake by Pinus radiata. Plant and Soil 34: 575-593.
- Gadgil RL. 1971c. The nutritional role of Lupinus arboreus in coastal sand dune forestry: 3. Nitrogen distribution in the ecosystem before tree planting. Plant and Soil 35: 113-126.
- Hickman JC, ed. 1993. The Jepson manual: higher plants of California. Berkeley: University of California Press. 1400 p.

- Kaplow D. 1996. Personal communication. Petaluma, CA: Pacific Open Space, Inc.
- Mirov NT, Kraebel CJ. 1937. Collecting and propagating the seeds of California wild plants. Res. Note 18. Berkeley, CA: USDA Forest Service, Southwestern Forest and Range Experiment Station. 27 p.
 Quinlivan BJ. 1962. Hard seeds in lupines. Western Australia Journal of
- Agriculture 3: 683-690.
- Ratliffe RD. 1974. Lupinus L., lupine. In: Schopmeyer CS, tech. coord. Seeds of woody plants in the United States. Agric. Handbk. 450. Washington, DC: USDA Forest Service: 520-521.
- USDA SCS [USDA Soil Conservation Service]. 1982. National list of scientific plant names. Volume 1, List of plant names. Tech. Pub. 159. Washington, DC: USDA SCS. 415 p.
- Williams CA, Demissie A, Harbome JB. 1983. Flavenoids as taxonomic markers in Old World Lupinus species. Biochemical Systematics and Ecology 11: 221-223.
- Wilson B. 1996. Personal communication. Santa Margarita, CA: Las Pilitas Nursery.

Lupinus • 693

Solanaceae—Potato family

Lycium L. wolfberry

Paul O. Rudolph and Richard T. Busing

Dr. Rudolph (deceased) retired from the USDA Forest Service's North Central Forest Experiment Station;
Dr. Busing is an ecologist at the USDI Geological Survey, Corvallis, Oregon

Other common names. matrimony vine, desert-thorn, boxthorn, squawthorn.

Growth habit, occurrence, and use. The wolfberries—Lycium L.—include about 100 species of shrubs native to the temperate and subtropical regions of both hemispheres (Rehder 1940). Deciduous or evergreen as well as thorn-bearing and unarmed forms occur in the genus. Species of wolfberry native to the United States tend to be desert shrubs (Benson and Darrow 1954; Wallace and others 1980; Webb and others 1987). Wolfberries are used as ornamental shrubs because of their showy berries, but they also provide wildlife habitat and watershed protection. At least 1 species is grown for shelter hedges. The 2 introduced species—Chinese wolfberry and matrimony vine—have been grown horticulturally for the longest most extensively in this genus. It is likely that geographic races have developed within widely distributed wolfberry species. Some botanical varieties may be geographical races. Hitchcock (1932) mentions apparent racial development in Anderson wolfberry. Natural hybrids occur where species ranges overlap, as is the case with Anderson wolfberry and Torrey wolfberry (L. torreyi Gray) and Rich wolfberry (Hitchcock 1932). Information on 5 species (table 1) is included here.


Flowering and fruiting. The perfect flowers, grading by species from white to lavender, usually bloom in the summer (table 2). They are followed by bright red (rarely yellow or black) berries (table 3), each with few to many seeds (figures 1 and 2). Good seedcrops are borne almost every year by matrimony vine (NBV 1946) and probably by other wolfberry species. Arizona desertthorn produces seed abundantly (Van Dersal 1938).

Collection of fruits; extraction and storage of seeds. Ripe berries may be picked from the bushes in the fall. The berries are soft and may be pulped by forcing them through a screen and floating out the pulp (Rudolf 1974). For extraction on a larger scale, berries may be fermented, mashed in water, and then run through a hammermill equipped with

screens of suitable sizes (Glazebrook 1941). After extraction, the seeds should be dried and stored in sealed containers at 5 °C (NBV 1946; Rudolf 1974), or stratified in moist sand (Glazebrook 1941; NBV 1946). Stratified seeds of matrimony vine will maintain good viability for 6 months (NBV 1946), but there is no information on long-term storage of dry seeds. They appear to be orthodox, however, so storage should not be a problem. Seed data are listed in table 4.

Germination. Dormancy in wolfberry seeds is variable. Seed samples of Anderson wolfberry and Arizona desert-thorn germinated well without pretreatment. They had germination of 68 and 94% (Swingle 1939). Germination of matrimony vine seeds, however, was hastened and improved by stratification in moist sand for 60 to 120 days at 5 °C. After cold stratification, the average germination capacity for 19 samples was 74% (Glazebrook 1941; NBV 1946; Rudolf 1974). These tests were run in sand flats for 30 to 40 days at diurnally alternating temperatures of 30 to 20 °C. Germination after 18 days was 54%. Seeds of Rich wolfberry probably would benefit from similar pretreatment,

Figure 1—*Lycium barbarum*, matrimony vine: cleaned seed.



| Scientific name & synonym(s)* | Common name(s) | Occurrence | |
|---|---|---|--|
| L. andersonii Gray | Anderson wolfberry, Anderson desert thorn, & water jacket, squawberry | New Mexico to California, N to Colorado, Nevada, & Utah, & in Mexico (Sinaloa Sonora) on gravelly washes, & sandy or alkali flats up to 1,524 m | |
| L. barbarum L. L. halimifolium P. Mill. | matrimony vine, boxthorn, European desert thorn | China to SE Europe; commonly cultivated in much of the US, West Indies, & Mexico | |
| L. chinense P. Mill. | Chinese wolfberry, Chinese matrimony-vine, Chinese desertthorn | In thickets along riverbanks in Japan, Korea, Manchuria, China, Ryukyu Islands, & Formosa | |
| L. exsertum Gray L. fremontii var. bigelovii Gray | Arizona desert thorn | Arizona & New Mexico & NW Mexico up to 1,219 n | |
| L. richii Gray L. palmeri Gray L. pringlei Gray | Rich wolfberry, Baja desert thorn | S California & Sonora, Sinaloa, & Baja California in Mexico | |

| Table 2—Lycium, wolfberry: phenology of flowering and fruiting | | | | |
|--|---------------------|--------------------|----------------|--|
| Species | Location | Flowering | Fruit ripening | |
| L. andersonii | W US | Apr–June | | |
| | SW US California | Jan–May Nov–Apr | Ξ | |
| | Arizona | Feb–Apr | Aug–Sept | |
| L. barbarum | Holland, NE US | June–Sept | Aug-Oct | |
| L. chinense | NE US | June-Sept | Aug-Oct | |
| | Japan | Aug-Nov | | |
| L. exsertum | Arizona | Jan–Feb* | _ | |
| L. richii | California | May-Sept | June-Oct | |

Sources: Bailey (1939), Kearney and Peebles (1942), McMinn (1951), Mirov and Kraebel (1939), NBV (1946), Ohwi (1965), Rehder (1940), Van Dersal (1938), Vines (1960), Wyman (1947).

^{*} Most abundant then, but flowers throughout the year (Kearney and Peebles 1942).

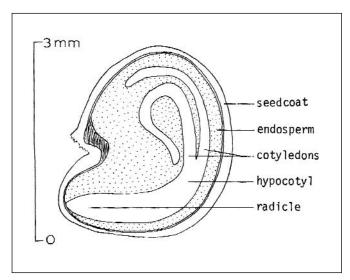
| Table 3—Ly | Table 3—Lycium, wolfberry: height, length of cultivation, flower color, and fruit characteristics | | | | | |
|---------------|---|-----------------------|-------------------------------------|-----------------------|-------------|--|
| Species | Height at maturity (m) | Year first cultivated | Flower color | Ripe fruit color | Seeds/fruit | |
| L. andersonii | 0.3–3 | Before 1935 | Light purple, lavender, | Red or white | Very many | |
| L. barbarum | I–6 | Long cultivated | Dull, lilac-purple sometimes yellow | Scarlet to orange-red | 3–20 | |
| L. chinense | I-2* | Before 1709 | Purple | Scarlet to orange-red | _ | |
| L. exsertum | I -4 | Before 1935 | Whitish to purple | Orange or red | 20–30 | |
| L. richii | I -4 | Before 1935 | Lilac | Bright red | 30–50 | |

Sources: Bailey (1939), Benson and Darrow (1954), Hitchcock (1932), Kearney and Peebles (1942), McMinn (1951), Rehder (1940), Standley (1924), Vines (1960).

* Up to 4 m long as a prostrate rambler.

Lycium • **695**

Figure 2—*Lycium barbarum*, matrimony vine: longitudinal section through a seed.



because germination was only 11% without pretreatment (Mirov and Kraebel 1939).

Nursery practice. One recommendation is to sow the seeds in the fall as soon as the fruits ripen (Laurie and Chadwick 1934). Another suggestion is to sow stratified seed in the spring and cover them lightly by sifting-on about 6 mm ($^{1}/_{4}$ in) of soil (NBV 1946). Tree percent has been from 10 to 15 for Chinese wolfberry and matrimony vine (Swingle 1939). Two-year-old seedlings may be outplanted.

| Table 4—Ly | cium, wolfberr | y: seed data | | | | | |
|--------------|----------------|-----------------|-----------------|------------|-----------|---------|--|
| | Seed | | Cleaned se | eds/weight | | | |
| | soundness | Ra | Range Avera | | | | |
| Species | (%) | /kg | /lb | /kg | /lb | Samples | |
| L. chinense | 99 | _ | _ | 377,000 | 171,000 | 1 | |
| L. barbarum* | 98 | 555,600-586,400 | 252,000-266,000 | 573,000 | 260,000 | 3 | |
| L. richii | _ | _ | _ | 3,022,600 | 1,371,000 | I | |

Sources: Glazebrook (1941), Mirov and Kraebel (1939), Swingle (1939).

References

53-56.

Bailey LH. 1939. The standard cyclopedia of horticulture. New York: Macmillan. 3639 p.

Benson L, Darrow RA. 1954. The trees and shrubs of the southwestern deserts. Tucson: University of Arizona Press/Albuquerque: University of New Mexico Press. 437 p.

Chiang F. 1983. Nomenclatural changes for new sectional delimitation in Lycium (Solanaceae) of the New World. Taxon 32: 456–458.

Glazebrook TB. 1941. Overcoming delayed germination in the seed of plants valuable for erosion control and wildlife utilization [MS thesis]. Moscow, ID: University of Idaho, School of Forestry. 97 p.

Hitchcock CL. 1932. A monographic study of the genus Lycium of the Western Hemisphere. Annals of the Missouri Botanical Garden 19: 179–364.

Kearney TH, Peebles RH. 1942. Flowering plants and ferns of Arizona. Misc. Pub. 423. Washington, DC: USDA. 1069 p. Laurie A, Chadwick LC. 1934. Commercial flower forcing: the fundamentals

Laurie A, Chadwick LC. 1934. Commercial flower forcing: the fundamental and their practical application to the culture of greenhouse crops. Philadelphia: Blakiston's. 519 p.

McMinn HE. 1951. An illustrated manual of California shrubs. Berkeley: University of California Press. 663 p.

Mirov NT, Kraebel CJ. 1939. Collecting and handling seeds of wild plants. For Pub. 5. Washington, DC: USDA Civilian Conservation Corps. 42 p.

NBV [Nederlandsche Boschbouw Vereeniging]. 1946. Boomzaden: handleiding inzake het oogsten, behandelen, bewaren en uitzaaien van boomzaden [Tree seed: handbook on the collection, extraction, storage, and sowing of tree seed]. Wageningen, The Netherlands: Ponsen and Looijen. 171 p.

Ohwi J. 1965. Flora of Japan. Washington, DC: Smithsonian Institution. 1067 p.

Render A. 1940. Manual of cultivated trees and shrubs hardy in North America. 2nd ed. New York: Macmillan. 996 p.

Rudolf PO. 1974. Lycium L., wolfberry. In: Schopmeyer CS, tech. coord. Seeds of woody plants in the United States. Agric. Handbk. 450. Washington. DC: USDA Forest Service: 522–524.

Washington, DC: USDA Forest Service: 522–524.
Standley PC: 1924. Trees and shrubs of Mexico. Contributions from the U.S. National Herbarium 23: 1–1721.

Swingle CF, comp. 1939. Seed propagation of trees, shrubs, and forbs for conservation planting. SCS-TP-27. Washington, DC: USDA Soil Conservation Service. 198 p.

Van Dersal WR. 1938. Native woody plants of the United States: their erosion-control and wildlife values. Misc. Pub. 303. Washington, DC: USDA Forest Service. 362 p.

Vines RA. 1960. Trees, shrubs, and woody vines of the Southwest. Austin: University of Texas Press. 1104 p.

Wallace A, Rómney EM, Hunter RB. 1980. The challenge of a desert: revegetation of disturbed desert lands. In: Soil-plant-animal relationships bearing on revegetation and land reclamation in Nevada deserts. Great Basin Naturalist Memoirs 4: 216–225.

Webb RH, Steiger JW, Turner RM. 1987. Dynamics of Mojave Desert shrub assemblages in the Panamint Mountains, California. Ecology 68: 478–490. Wyman D. 1947. Seed collecting dates of woody plants. Arnoldia 7(9):

^{*} Seed purity was 92% in one sample (Rudolf 1974).

Moraceae—Mulberry family

Maclura pomifera (Raf.) Schneid.

Osage-orange

Franklin T. Bonner

Dr. Bonner is a scientist emeritus at the USDA Forest Service's Southern Research Station, Mississippi State, Mississippi.

Synonym. *Toxylon pomiferum* Raf. ex Sarg. **Other common names.** *bois-d'arc*, bodark, bowwood, hedge, horse-apple.

Growth habit, occurrence, and uses. Osage-orange—Maclura pomifera (Raf.) Schneid.—is native to the bottomlands of southern Arkansas, southeastern Oklahoma, and eastern Texas. It is most abundant in the Red River Valley of Oklahoma but was widely planted in all 48 conterminous states and southeastern Canada as "living fences" on the treeless prairies during the mid-1800s and has now naturalized in many of these locations (Burton 1990; Little 1979; Sargent 1965). Osage-orange is a small deciduous tree chiefly valued for posts and windbreak plantings. Fruits have some value as wildlife food. A typical height at maturity is 9 m, but some individuals have grown to 21 m.

Flowering and fruiting. The small, green, dioecious flowers open from April to June; they are wind-pollinated. The large, globose, yellow-green, aggregate fruit, or syncarp, is composed of many 1-seeded drupelets (figure 1). The fruits ripen in September and October and soon fall to the ground (Bonner and Ferguson 1974). Fruits reach diameters of 7.6 to 15 cm and often weigh more than 1 kg (Burton 1990). Trees bear fruits by age 10, and good crops occur annually (Bonner and Ferguson 1974). Female trees often produce abundant fruit when there are no nearby pollen sources, but these fruits do not contain seeds (Burton 1990).

Collection, extraction, and storage. Fruits should be picked up soon after they fall from the trees but can be collectioned throughout autumn and winter. Seeds (figure 2) may be extracted by macerating the fruits in water and floating off or screening out the pulp. Extraction and cleaning are easier if the fruits are allowed to ferment for several months before maceration. Fruits left in a pile outdoors until late March or early April become very soft and mushy and easy to macerate (Myatt and others 1991). Seeds extracted

in this manner have a pronounced purple streak and pleasant fragrance, and they germinate promptly (Bonner and Ferguson 1974.

After extraction, the seeds should be air-dried and cleaned by screening to remove small pieces of fruit tissue. Common air-screen cleaners serve this purpose very well (Myatt and others 1991). Yield data from 22 scattered samples (Bonner and Ferguson 1974) are as follows:

| No. of fruits/volume | e 227/hl | 80/bu |
|----------------------|------------------|-----------------|
| No. of seeds/volume | e 70,000/hl | 24,650/bu |
| of fruit | | |
| Seed weight/volume | e 2.9kg/hl | 2.25lb/bu |
| of fruit | | |
| Cleaned seeds weig | ht | |
| Average | 30,900/kg | 14,000/lb |
| Range | 15,400-35,300/kg | 7,000-16,000/lb |

Purity of 96% and soundness of 95% have been attained (Bonner and Ferguson 1974). Long-term storage data are lacking for Osage-orange, but good viability has been reported for clean air-dried seeds stored for 3 years in sealed containers at 5 °C (Engstrom and Stoeckler 1941).

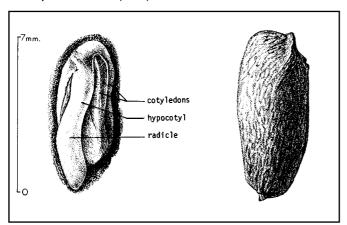
Pregermination treatment and germination tests.

Osage-orange seeds typically exhibit a slight dormancy that may be overcome by moist stratification for 30 days at 5 °C or by soaking in water for 48 hours (Engstrom and Stoeckler 1941). Fresh seeds extracted from rotted fruits are not usually dormant and need no pretreatment (Bonner and Ferguson 1974), but stratification or water soaking should probably be used on stored seeds or seeds dried to low moisture contents (10% or below). Tests have been made in flats of sand or soil with pretreated seeds for 40 days at 20 °C nights and 86

Figure I—Maclura pomifera, Osage-orange: aggregate fruit composed of I-seeded druplets, $\frac{1}{2}$ x.



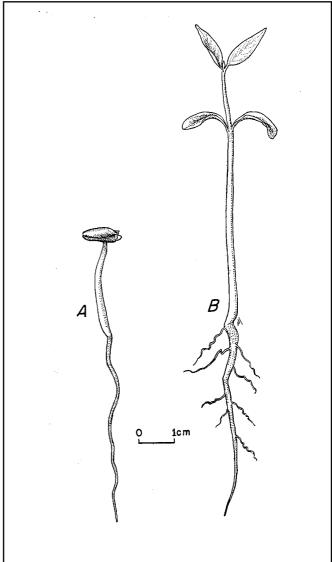
Figure 2—*Maclura pomifera*, Osage-orange: exercised embryo and nutlet (seed) 6 x.



°C days. Average germination for 13 samples under these conditions was 58%. Germination rate was fair: 20 to 79% in 14 to 34 days (Bonner and Ferguson 1974). Germination may also be tested in incubators on paper media. Germination is epigeal (figure 3).

Nursery practice. Untreated seeds may be sown in the fall, but a pregermination treatment should normally be used before spring-sowing. If seeds are freshly extracted from fruits that have been rotting overwinter, however, they have had a "natural" stratification and can be sown without further treatment. Seeds may be drilled in rows 20 to 30 cm

Figure 3—*Maclura pomifera*, Osage-orange: seedling development after 1 and 8 days of germination.



(8 to 12 in) apart or sown in bands 7.5 to 10 cm (3 to 4 in) wide if single-row procedures are used. Seeds should be covered with 6 to 13 mm (1/4 to 1/2 in) of firmed soil. Fall-sown beds should be mulched, but not spring-sown beds (Bonner and Ferguson 1974). Recommended bed densities are 100 to 160 seedlings/m² (10 to 15/ft²) (Williams and Hanks 1976).

Osage-orange can also be propagated by softwood cuttings taken in June or by hardwood cuttings taken in January. Cuttings should be treated with indole butyric acid (IBA) at 5,000 or 10,000 ppm and placed in sand under mist (Dirr and Heuser 1987).

References

- Barnett JP, Burton JD. 1997. Osage-orange: a pioneering stewardship
- species. Tree Planters' Notes 48(3/4): 81-86.

 Bonner FT, Ferguson ER. 1974. *Maclura pomifera* (Raf.) Schneid., Osageorange. In: Schopmeyer CS, tech. coord. Seeds of woody plants in the United States. Agric. Handbk. 450. Washington, DC: USDA Forest Service: 525-526.
- Burton JD. 1990. Maclura pomifera (Raf.) Schneid., Osage-orange. In: Burns RM, Honkala BH, tech. coords. Silvics of North America. Volume 2, Hardwoods. Agric. Handbk. 654. Washington, DC: USDA Forest Service:
- Dirr MA, Heuser CW Jr. 1987. The reference manual of woody plant propagation: from seed to tissue culture. Athens, GA: Varsity Press.
- Engstrom HE, Stoeckler JH. 1941. Nursery practice for trees and shrubs suitable for planting on the Prairie-Plains. Misc. Pub. 434. Washington,
- DC: USDA. 159 p.

 Little EL. 1979. Checklist of United States trees (native and naturalized). Agric. Handbk. 541. Washington, DC: USDA Forest Service. 375 p. Myatt A, Huffman G, Odell J. 1991. Seed processing manual. Stillwater:
 - Oklahoma Department of Agriculture, Forestry Division.
- Sargent CS. 1965. Manual of the trees of North America (exclusive of Mexico). 2nd ed., corrected and reprinted. New York: Dover. 934 p. Williams RD, Hanks SH. 1976. Hardwood nurseryman's guide. Agric. Handbk. 473. Washington, DC: USDA Forest Service. 78 p.

Magnoliaceae—Magnolia family

Magnolia L.

magnolia

Jill R. Barbour

Ms. Barbour is a germination specialist at the USDA Forest Service's Tree Seed Laboratory, Dry Branch, Georgia

The genus *Magnolia* comprises about 80 species of trees naturally distributed throughout eastern North America and southeastern Asia (Callaway 1994). It is the largest genus in the family Magnoliaceae. There are 10 species and varieties native to the United States (Callaway 1994) and 2 others native to Puerto Rico (table 1) (Figlar 1982, 1984a). Cucumber magnolia is the only species native to Canada. There are no indigenous magnolias in Europe (Johnson 1973). Sweetbay was the first native American magnolia to be cultivated in Europe in 1688 (Hora 1981).

Based on records of early fossil pollen and leaves, the magnolias are considered the most ancient of all flowering plants (FNAEC 1993). These plants are the base from which all other angiosperms have evolved (FNAEC 1993).

Fossil records suggest that magnolias once occurred throughout western North America, western Asia, and Europe. Their range became restricted when the continents in the southern hemisphere separated and cold water moved northward, changing the humid tropical paleo-environment to a drier, colder climate (FNAEC 1993). In the past 20,000 years, the warm temperature taxa have not been disrupted and are in dynamic equilibrium (FNAEC 1993)

Magnolia species are widely planted as ornamentals (Dirr 1990). The leaves and flowers of magnolias are highly prized for decoration, and the fruits make excellent food for wildlife (Callaway 1994). Less than 2% of hardwood timber in the southeastern United States is from magnolias and is usually lumped together with that of tuliptree—*Liriodendron tulipifera* L. (Burns and Honkala 1990).

| Scientific name & synonym(s) | Common name(s) | Occurrence |
|-----------------------------------|---|--|
| M. acuminata (L.) L. | cucumber magnolia, | S Ontario & New York to Illinois, |
| Tulipastrum acuminatum (L.) Small | cucumbertree, yellow cucumber magnolia | to E Oklahoma & Georgia |
| M. ashei Weatherby | Ashe magnolia | Banks of Apalachicola River in Florida Panhandle & SE Alabama |
| M. fraseri Walt. | Fraser magnolia, | Mtns of Maryland, West Virginia, & Virginia, |
| M. auriculata Lam. | mountain magnolia | S to N Georgia, Alabama, & South Carolina |
| M. grandiflora L. | southern magnolia, | Coastal plain from SE North Carolina |
| M. foetida (L.) Sarg. | evergreen magnolia, bull bay | to central Florida, & to E Texas |
| M. macrophylla Michx. | bigleaf magnolia, greatleaf(ed) magnolia, large-leaf cucumbertree | Ohio & Kentucky S to Georgia, W to Arkansas & Kentucky |
| M. portoricensis Bello | Puerto Rico magnolia | W Puerto Rico |
| M. pyramidata Bartr. | pyramid magnolia, ear-leaf(ed) magnolia, ear-leaf umbrellatree | Banks of the Ochlochnee*, Apalachicola, & Escambia Rivers of the Florida Panhandle, SE Alabama, W to Texas |
| M. splendens Urban | shining magnolia | E Puerto Rico |
| M. tripetala (L.) L. | umbrella magnolia | Streams or swamps from Pennsylvania to Georgia, W to Arkansas & Mississippi |
| M. virginiana L. | sweetbay, swamp-laurel, | Coastal swamps from Massachusetts |
| M. australis Ashe | sweetbay magnolia, southern | to Florida, W to E Texas |
| M. glauca L. | sweetbay, evergreen sweetbay | |

* Sometimes spelled Ochlokonee.

Floral biology. The large, perfect flowers of the magnolias are borne singly at the ends of the branches in the spring and summer. The flowers appear after the leaves between April and June, except for cucumber magnolia, which flowers before leaf bud-break. In section Rhytidospermum, the flowers have 6 to 9 tepals (sepals and petals), in section Magnolia, 8 to 12 tepals and in section Tulipastrum, 9 to 12 tepals (table 2) (Fernald 1970). The flowers have a pleasant fragrance, except those of umbrella magnolia, which have an unpleasant odor (Burns and Honkala 1990).


Magnolia flowers are highly specialized for cantharophily—pollination by beetles, which predate the other pollinators, that is, bees, wasps, butterflies, and moths (Peigler 1988). Beetle-pollinated flowers are characterized by their large size, white or pink color, lack of nectar, and abundance of pollen (Peigler 1988). The flowering is protanderous to prevent the flower from being pollinated with its own pollen. Magnolia flowers close at night. The beetles (members of the Mordellidae and Nitidulidae families) chew through the tepals with their strong mandibles to feed on the flower parts (Peigler 1988). While feeding, the beetles get covered with pollen. When the flower opens, the stigmas are no longer receptive, and the stamens have dehisced and detached from the gynandrophore (central axis of flower). The beetles, covered with pollen, leave the flower to feed on another flower, thus effecting cross-pollination (Thien 1974). The self-incompatible species—such as Fraser and pyramid magnolias, sweetbay, and cucumber magnoliacannot receive pollen from other flowers on the same tree (McDaniel 1963). Nonviable seeds may have been collected from trees that are self-incompatible. It is best to select other trees for future collections.

Seed biology. The fruits develop from the gynandrophore into a follicetum (figure 1) (Callaway 1994). The individual fruits are referred to as follicles and usually con-

tain 1 to 2 seeds. The follicetum contains between 2 and 60 seeds/fruit (Burns and Honkala 1990). Seeds are released from the follicle when ripe and are suspended on a funiculus (Kozlowski 1972). The bright red color of the sarcotesta is adapted to an endozoochorous mode of dispersal (Kozlowski 1972). At maturity, the seeds are 6 to 18 mm long (figure 3). The seeds of cucumber magnolia are 0.7 to 1.5 cm long, 0.3 to 0.6 cm thick, and 0.5 to 1 cm wide (Afanasiev 1937).

The primitive, angiospermous seeds of the magnolias are characterized by having a very small embryo with copious endosperm (figure 3) (Bouman 1977). The underdeveloped embryo is about 1 mm long and 0.4 mm in diameter and is located at the micropyle end of the seed (Afanasiev 1937; Evans 1933). The endosperm is 51% oil with no starch present. The embryo will not start to grow until it undergoes a cold, moist treatment followed by a warm treatment.

Figure I—*Magnolia*, magnolia: "cones" (multiple follicles) of *M. acuminata*, cucumber magnolia (**top left**); *M. virginiana*, sweetbay (**bottom left**); *M. fraseri*, Fraser magnolia (**middle**); *M. grandiflora*, southern magnolia (**right**).



| Species | Ploidy | Flower color | Leaves, underside color, & hair | Tepals |
|------------------|--------|----------------------|--|--------|
| M. acuminata | 2N=76 | Yellow-green, yellow | Deciduous, green, & tomentose | 9–12 |
| M. ashei | 2N=38 | White | Deciduous, silver, & pubescent | 9 |
| M. fraseri | 2N=38 | Creamy white | Deciduous, pale green, & glabrous | 6–9 |
| M. grandiflora | 2N=114 | Creamy white | Evergreen, rusty brown, & tomentose | 9–15 |
| M. macrophylla | 2N=38 | White | Deciduous, silver, & pubescent | 9 |
| M. portoricensis | 2N=114 | Creamy white | Evergreen, rusty brown, & glabrous | 9–12 |
| M. þyramidata | 2N=38 | Creamy white | Deciduous, palé green, & glabrous | 6–9 |
| M. splendens | 2N=114 | Creamy white | Evergreen, rusty brown, & pubescent | 9–12 |
| M. tripetala | 2N=38 | White | Deciduous, gray-green, & pubescent | 6–9 |
| M. virginiana | 2N=38 | Creamy white | Deciduous or evergreen, silver, & glabrous | 8–12 |

Magnolias have the most primitive seedcoat of the angiosperms. The seedcoat consists of 3 layers (Earle 1962)—the fleshy, outer, red sarcotesta; the parenchymatic middle layer (made up of 57% oil and reducing sugars); and the stony sclerotesta.

Seed crops from magnolia species vary according to environmental conditions. The viability of southern magnolia seedlots averages 50% (Burns and Honkala 1990). Cucumber magnolia reaches seed-bearing age at 30 years (Burns and Honkala, 1990). Seed size ranges from 10,000 to 16,000 seeds/kg (4,550 to 7,530 seeds/lb) (table 3).

Figure 2—Magnolia, magnolia: seeds of M. acuminata, cucumber magnolia (top left); M. fraseri, Fraser magnolia (top right); M. grandiflora, southern magnolia (bottom left); M. virginiana, sweetbay (bottom right).


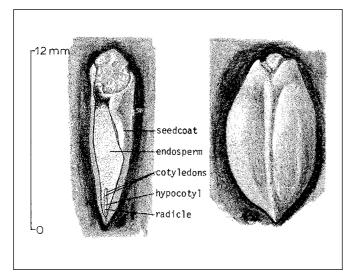


Figure 3—Magnolia grandiflora, southern magnolia: longitudinal section through a seed (**left**) and seed with sarcotesta removed (**right**).



Collection of fruits; extraction and storage of seeds.

The fruits are usually picked from standing trees or from trees recently felled in logging. The seeds mature in August or September. It is recommended that the fruits be collected before the follicles open to eliminate competition with seed predators (Murphy 1996). The unopened fruit aggregates can be laid on screens to dry (Galle 1953).

The red sarcotesta can be removed by mechanical maceration or by rubbing the seeds over a screen. The oily residue left on seeds can be removed by rinsing them in soapy water, then in clean water (Callaway 1994). The seeds must be kept moist while in storage to retain their viability (Browse 1986; Hanchey and Kimbrough 1954). Saturated sphagnum moss can be added to a plastic bag to keep the seeds moist until sowing (Callaway 1994). Dead and damaged seeds can be removed by floating the seeds in water before storage or planting (Hanchey and Kimbrough 1954). Seeds that float—"floaters"—usually are not viable. Storage of seeds at 0 °C is recommended to reduce the level of infection by fungi (Afanasiev 1937).

Pregermination treatments. Del Tredici (1981) and Evans (1933) found that magnolia seeds exhibit double dormancy. Embryos will not develop until seeds are exposed to warm, moist temperatures after cold, moist temperatures. It takes a minimum of 2 months of cold, moist stratification at 0 to 10 °C to yield the greatest germination (Evans 1933). Stratification medium can be any absorbent material such as sphagnum moss, moss and sand, or vermiculite. During the after-ripening period, the oil and proteins are converted to reducing sugars and the water content of a seed increases from 49 to 61% (Evans 1933). Within 14 days of sowing, the embryo is 50% as long as the seed (Del Tredici 1981).

Other pretreatments such as freezing and sulfuric acid (H₂SO₄) soaks have proved injurious to magnolia seeds (Afanasiev 1937; Hanchey and Kimbrough 1954). Hot water soaks also were not beneficial to seed germination (Hanchey and Kimbrough 1954). Increasing oxygen to the seed had no effect on germination, but eliminating oxygen did inhibit germination (Afanasiev 1937).

Germination tests. Germination is epigeal (figure 4) and occurs rapidly following proper stratification and placement in a standard germination medium (table 4) (Galle 1953). Official tests (AOSA 2001) recommend 45 days of prechilling followed by alternating temperatures of 20/30 °C for 42 days on top of moist blotters. Evans (1933) found that the seeds of southern magnolia germinate most rapidly at 29 °C and give the greatest total germination at 15 to 35 °C. Hanchey and Kimbrough (1954) found that 88% of the seeds of southern magnolia germinated after 2 months of storage in vermiculite at 15 °C. Seeds of sweetbay germinated 93% in 33 days after 58 days of prechilling (Del Tredici

| Table 3—Magno | Table 3—Magnolia, magnolia: seed data | | | | | |
|------------------|---------------------------------------|---------------|----------|-------|---------|--|
| | | Cleaned seeds | s/weight | | | |
| | Ra | inge | Avera | ıge | | |
| Species | /kg | /lb | /kg | /lb | Samples | |
| M. acuminata | 6,400–14,500 | 2,900–6,600 | 12,020 | 5,450 | 15 | |
| M. fraseri | 5,470-12,460 | 2,480-5,650 | 10,030 | 4,550 | 12 | |
| M. grandiflora | 12,800-15,000 | 5,800-6,800 | 14,220 | 6,450 | 8 | |
| M. macrophylla | _ | _ | 9,550 | 4,330 | | |
| M. portoricensis | _ | _ | 7,410 | 3,360 | l | |
| M. tripetala | _ | _ | 16,540 | 7,500 | | |
| M. virginiana | | | 16,600 | 7,530 | 5 | |

Sources: Bonner (2002), Dirr and Heuser (1987), Francis and Rodriguez (1993), Heit (1968), Olson and others (1974).

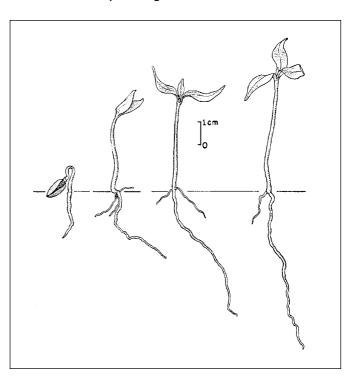
| | | Geri | Germination test conditions | | | |
|------------------|------------------|-------|-----------------------------|--------|---------|--------------|
| | | | Temp (°C) | | | ive capacity |
| Species | Medium | Day | Night | Days | Avg (%) | Samples |
| M. acuminata | Sand-perlite | 26–30 | 15–20 | 35–60 | 8–86 | 4 |
| M. fraseri | Sand-perlite | 30 | 20 | 40-100 | 8–21 | 6 |
| M. grandiflora | Sand-vermiculite | 30 | 20 | 30–50 | 43–90 | 9 |
| M. macrophylla | _ | 22 | 22 | 35 | 71 | 35 |
| M. portoricensis | Potting mix | 24 | 30 | 44 | 64 | _ |
| M. virginiana | Sand-peat | 18 | 18 | 33 | 93 | I |
| _ | Kimpac | 30 | 20 | 47–61 | 32-50 | 4 |

Sources: Afanasiev (1937), Del Tredici (1981), Francis and Rodriguez (1993), Hanchey and Kimbrough (1954), Jones, (1969), Olson and others (1974), Seitner (1981), Tourney (1942).

1981). For seeds of cucumber magnolia, germination started earliest and progressed most rapidly at a constant temperature of 30 °C, but the highest germination was reached when the temperatures alternated between 15 °C in the dark for 6 hours and 18 hours of light at 26 °C (Afanasiev 1937). At 20 °C, seeds of cucumber magnolia germinated later and more slowly than at the higher temperatures; temperatures above 35 °C resulted in the death and decay of the seeds.

There are 3 viability tests performed on magnolia seeds that correlate with germination. The endosperm of cucumber magnolia will produce green pigment in 2 to 3 days when placed on moist blotting paper at 24 to 30 °C (Afanasiev 1937). The proportion of seeds producing the green pigment is the proportion of viable seeds. Heit (1955) preferred the excised-embryo test for magnolia seeds and recommended soaking them in water up to 4 days to soften their seedcoats. The third viability test is staining with tetrazolium chloride (TZ). Seeds are soaked overnight, then each seed is cut latitudinally to expose the embryo and placed in TZ solution for 18 to 24 hours at 37 °C (NTSL 1997). Embryos that stain red are considered viable.

Figure 4—*Magnolia*, magnolia: seedling development at 1, 5, 13, and 31 days after germination.



Nursery practice. Sowing seeds in a nursery bed is the preferred method of propagating magnolias when a large quantity of seedlings are required for reforestation. The seeds can be planted in October or November in nurserybeds and allowed to naturally stratify over the winter months. The seeds can be sown with or without their sarcotestas if the seeds have not been stored (Papetti 1996). When seed quantities are limited, hand-sowing is the preferred method. Magnolia seeds have been sown with a mechanical seeder at 3 drills/bed and 210 seeds/m (64/ft) (Murphy 1996). A fertilizer distributor has also been used to sow magnolia seeds (Buchanan 1996). It drops a seed every 5 cm (2 in), with 2 passes being made over the nurserybed. When planting in the spring, it is considered common practice to sow cleaned, prechilled seeds.

If rodents or birds are a problem, the seeds need to covered with a ground cloth to prevent predation (Bosch 1996). Coating seeds with Benlate or captan will deter seed fungi (Papetti 1996). For fall-sowing, the seeds should first be covered with 6 to 12 mm ($^{1}/_{4}$ to $^{1}/_{2}$ in) of mulch, then with the same amount of pine bark or pine straw (Buchanan 1996). For spring-sowing, the seeds need only be covered with the pine mulch.

In more-northern climates, magnolias are grown for 2 years to reach a height of 30 to 60 cm (12 to 18 in) (Murphy 1996). In southern nurseries, a 30-cm (12-in) seedling can be grown in 1 year. Heit (1939) found that shading the newly sprouted plants through the hot summer was beneficial to the survival and development of cucumber magnolia seedlings. Larvae of the black vine weevil—*Otorhynchus sulcatus* F.—are a widespread pest of magnolias. Lamb and Kelly(1985) reported that larvae feed on the roots and kill the plants by eating the bark just below ground and recommend using diazinon as a protectant. Root pruning with a reciprocating blade makes lifting the large, fleshy root system easier (Buchanan 1996). Hand-lifting is the preferred method of lifting magnolias out of the nursery bed, because of the small quantities grown.

Fertilization is needed to stimulate the height growth of magnolias. In Florida nurseries, a blended fertilizer with no additional phosphorus is applied monthly (Buchanan 1996). In a Virginia nursery, a slow-release fertilizer applied just once lasts for 9 months until the lifting season (Papetti 1996).

References

- Afanasiev M. 1937. A physiological study of dormancy in seed of *Magnolia acuminata*. Cornell University Agricultural Experiment Station Memoir 208. 37 p.
- AOSA [Association of Official Seed Analysts]. 2001. Rules for testing seeds. AOSA. 125 p.
- Bonner FT. 2002. Personal communication. Starkville, MS: USDA Forest Service, Southern Research Station.
- Bosch L. 1996. Personal communication. Jonesboro, LA: Bosch Nursery. Bouman F. 1977. Integumentary studies in the Polycarpicae: 4. *Liriodendron tulipfera* L. Acta Botanica Neerlandica 26(3): 213–223.
- Browse PM. 1986. Notes on the propagation of magnolias from seed. Plantsman 8(1): 58–63.
- Buchanan M. 1996. Personal communication. Day, FL: Central Land and Timber Co.
- Burns RM, Honkala BH, tech. coords. 1990. Silvics of North America. Volume 2, Hardwoods. Agric. Handbk. 654. Washington, DC: USDA Forest Service. 877 p.
- Callaway DJ. 1994. The world of magnolias. Portland, OR: Timber Press. 308 p.
- Del Tredici P. 1981. *Magnolia virginiana* in Massachusetts. Arnoldia 41(2): 36–49.
- Dirr MA. 1990. Manual of woody landscape plants: their identification, ornamental characteristics, culture, propagation, and uses. Champaign, IL: Stipes Publishing. 1007 p.
- Dirr MA, Heuser CW Jr. 1987. The reference manual of woody plant propagation from seed to tissue culture. Athens, GA: Varsity Press. 239
- Durio B. 1996. Personal communication. Opelousas, LA: Louisiana Nursery. Earle TT. 1938. Origins of the seedcoats in magnolia. American Journal of Botany 25: 221–222.
- Evans CR. 1933. Germination behaviour of Magnolia grandiflora L. Botanical Gazette 94: 729–754.

- Fernald ML. 1970. Gray's manual of botany. 8th ed. New York: Van Nostrand. 1632 p.
- Figlar RB. 1982. *Magnolia splendens*: Puerto Rico's lustrous magnolia. Journal of the Magnolia Society 18(1): 13–16.
- Figlar RB. 1984a. *Magnolia portoricensis*: Puerto Rico's other magnolia. Journal of the Magnolia Society 19(2): 1–3.
- Figlar RB. 1984b. Magnolia splendens. Journal of the Magnolia Society 20(1): 23–24
- FNAEC [Flora of North America Editorial Committee]. 1993. Flora of North America, North of Mexico. Volume 1, Introduction. New York: Oxford University Press. 372 p.
- Fordham AJ. 1960. Propagation of woody plants by seed. Arnoldia 20: 33_40
- Francis JK, Rodriguez A. 1993. Seeds of Puerto Rican trees and shrubs: second installment. Res. Note SO-374. New Orleans: USDA Forest Service, Southern Forest Experiment Station. 5 p.
- Galle FC. 1953. The propagation of magnolias by seed. Proceedings of the International Plant Propagators' Society 3: 105–107.
- Hanchey RH, Kimbrough WD. 1954. *Magnolia grandiflora* seed germination tests. In: Proceedings, Association of Southern Agricultural Workers; 1954 Feb. 1–3; Dallas, TX: 140.
- Heit CE. 1939. Seed treatment and nursery practice with cucumber (Magnolia acuminata). New York State Department of Conservation Notes on Forest Investigations 20.2 p.
- Heit CE. 1955. The excised embryo method for testing germination quality of dormant seed. Proceedings of the Association of Official Seed Analysts 45: 108–117.
- Heit CE. 1968. Personal communication. Geneva, NY: New York State Agricultural Experiment Station.
- Hora B. 1981. The Oxford encyclopedia of trees of the world. Oxford, UK: Oxford University Press. 288 p.
- Jones L. 1969. Personal observation. Atlanta: USDA Forest Service, Southeastern Area, State and Private Forestry.
- Johnson H. 1973. The international book of trees. New York: Simon & Schuster: 288 p.

- Kozlowski TT. 1972. Seed biology. Volume 1, Importance, development, and germination. New York: Academic Press. 416 p.
- Lamb JGD, Kelly JC. 1985. The propagation of deciduous magnolias. Plantsman 7(1): 36–39.
- McDaniel JC. 1963. Securing seed production in *Magnolia acuminata* and *Magnolia cordata*. Proceedings of the International Plant Propagators Society 13: 120–123.
- McDaniel JC. 1968. Magnolia hybrids and selections. In: Proceedings, 6th Central States Forest Tree Improvement Conference. St. Paul: USDA Forest Service, North Central Forest Experiment Station: 6–12.
- Murphy K. 1996. Personal communication. Plains, MT: Lawyer Nursery. NTSL [USDA Forest Service, National Tree Seed Laboratory]. 1997. Unpublished observations. Dry Branch, GA.
- Olson DF Jr, Barnes RL, Jones L. 1974. *Magnolia*, magnolia. In: Schopmeyer Ca, tech. coord. Seeds of woody plants in the United States. Agric. Handbk. 450. Washington, DC: USDA Forest Service: 527–530.
- Papetti B. 1996. Personal communication. Melfa, VA: Bobtown Nursery.
 Peigler RS. 1988. A review of pollination of magnolia by beetles, with a collecting survey made in the Carolinas. Journal of the Magnolia Society 24(1): 1–8.
- Sargent ČS. 1965. Manual of trees of North America (exclusive of Mexico). 2nd ed., corrected and reprinted. New York: Dover: 934 p.
- Seitner PG. 1981. Factors in the storage of Magnolia macrophylla seeds. Journal of the Magnolia Society 17 (2): 13–20.
- Thien LB. 1974. Flora biology of magnolia. American Journal of Botany 6(10): 1037–1045.
- Tourney JW, Korstian CF. 1942. Seedling and planting in the practice of forestry. 3rd ed. New York: John Wiley and Sons. 520 p.
- Wasson E. 2001. Trees and shrubs: illustrated A–Z of over 8500 plants. Willoughby, NSW, Australia: Global Book Publishing: 453–458.

Berberidaceae—Barberry family

Mahonia Nutt.

Oregon-grape

Don Minore, Paul O. Rudolf, and Franklin T. Bonner

Dr. Minore retired from USDA Forest Service's Pacific Northwest Research Station, Corvallis, Oregon; Dr. Rudolf (deceased) retired from the USDA Forest Service's North Central Forest Experiment Station; Dr. Bonner is a scientist emeritus at the USDA Forest Service's Southern Research Station, Mississippi State, Mississippi

Growth habit, occurrence, and use. *Mahonia*—the Oregon-grape—is a genus of about 100 evergreen shrubs native to Asia, Europe, North Africa, and the Americas (Ahrendt 1961). Some authorities (Hitchcock and others 1964) place these species in the genus *Berberis*, and that nomenclature was accepted in the 1974 edition of this book (Rudolf 1974). However, most authorities (LBHB 1976; USDA NRCS 1999) now separate the genera by placing the evergreen species with compound leaves in *Mahonia*. The distinction is far from clear, however: "barberry" is a common name for some *Mahonia* species (table 1) and intergeneric hybrids have been reported (Ahrendt 1961).

Several Oregon-grape species are valued as ornamentals because of their foliage, flowers, or fruits (Bailey 1939; Dirr

and Heuser 1987; Rehder 1940; Schlosser and others 1992). Like the closely related barberries, Oregon-grapes also are of value for wildlife food (Decker and others 1991), cover, and erosion-control planting. The names, heights, habits, and ripe fruit colors of some common species are listed in table 1. Six species that have potential value for conservation planting are listed in table 2. Like the barberries, some Oregon-grapes are alternate hosts for the black stem rust of grains—*Puccinia graminis* Pers: Pers). Some species, for example, hollyleaf barberry, Cascade Oregon-grape, and Oregon-grape, are resistant (Rehder 1940).

Like the seeds of the genus *Berberis*, seeds of some members of the genus *Mahonia* contain chemical substances of potential commercial value. The seeds of the Beale

| | | Height at | |
|--|---|--------------|---------------------------|
| Scientific name & synonym | Common name(s) | maturity (m) | Color of ripe fruit |
| M. aquifolium (Pursh) Nutt. B. cerberis aquifolium Pursh | hollyleaf barberry, Oregon grapeholly | 0.6–3.0 | Blue-black, bloomy |
| M. bealei (Fortune) Carr. B. bealei Fortune | Beale Oregon-grape, leatherleaf mahonia | 1.8–3.0 | Light blue, bloomy |
| M. fortunei (Lindl.) Fedde B. fortunei Lindl. | Chinese mahonia | 1.5–1.8 | Purple-black |
| M. fremontii (Torr.) Fedde B. fremontii Torr. | Fremont mahonia | 0.9–4.6 | Bluish black |
| M. haematocarpa (Woot.) Fedde B. haematocarpa Woot. | red barberry | 0.9–3.7 | Blood red |
| M. japonica (Thunb.) DC. | Japanese mahonia | 1.8-3.0 | Blue |
| M. nervosa (Pursh) Nutt. B. nervosa Pursh | Cascades Oregon-grape, Cascades barberry | 0.3–1.8 | Deep blue, bloomy |
| M. nevinii (Gray) Fedde B. nevinii Gray | Nevin barberry | 0.9–1.8 | Yellowish red to deep red |
| M. pinnata (Lag.) Fedde B. pinnata (Lag.) | cluster mahonia | 2.4–3.0 | Pruinose blue |
| M. repens (Lindl.) G. Don B. repens Lindl. | Oregon-grape, creeping barberry | 0.3–2.4 | Purple, bloomy |

Sources: Ahrendt (1961), Dirr (1990), Dirr and Heuser (1987), Hitchcock and others (1964), McMinn (1951), Rehder (1940), Rudolf (1974), USDA NRCS (1999), Vines (1960).

Table 2—Mahonia, Oregon-grape: occurrence of species used for conservation planting. **Species** Occurrence M. aquifolium British Columbia to Alberta, S to W Montana, W Idaho, through Washington & Oregon to California M. fremonti Extreme W Texas, New Mexico, Arizona, California, Colorado, Utah, & Nevada at 1,220 to 2,130 m, & in Baja California & Sonora, Mexico Dry, sunny sites up to 1,340 m in W M. haematocarba Texas, Colorado, New Mexico, Arizona, & adjacent Mexico M. nervosa British Columbia S to central California, mainly W of Cascades in Oregon & Washington, E to N Idaho M. nevinii California M. repens Montana to British Columbia, S to New Mexico & California, including W

Oregon-grape contain alkaloids that are used in folk medicine in Asia (Zhao and others 1991), and seeds of hollyleaf barberry contain tertiary alkaloids of note (Kostalova and others 1986).

South Dakota

Source: Rudolf (1974).

Flowering and fruiting. Perfect yellow flowers are borne in the spring in racemes, panicles, umbels, fascicles, or individually, depending on the species (Ahrendt 1961). Stamens are contact-sensitive, and they respond to a tactile stimulus by snapping toward the stigma (Millet 1976, 1977). The fruit (figure 1) is a berry with one to several seeds (figures 2 and 3). A single sample of 100 fruits indicated that most Cascade Oregon-grape berries have about 3 seeds (Minore 1994). Good fruit crops are borne almost annually; the fruits ripen in the summer and autumn (table 3). Seed dispersal by both birds and mammals is widespread (Rudolf 1974: Vines 1960).

Collection of fruit; extraction and storage of seeds.

Ripe fruits may be picked by hand (with gloves) or flailed onto cloths or receptacles spread beneath the bushes. The fruits may be run through a macerator or blender with water and the pulp then screened out or floated off. The seeds should then be dried superficially and either sown immediately or stored in sealed containers at temperatures slightly above freezing (Heit 1967; NBV 1946; Rudolf 1974). Seed purity and soundness can be in the 90% range (Rafn and Son nd; Rudolf 1974). Seeds of Fremont mahonia and Oregon-grape did not loose viability for 5 years when stored in unsealed containers in an unheated shed in a temperate climate (Plummer and others 1968). Fruit yields, seed yields, and numbers of seeds per weight are listed in table 4.

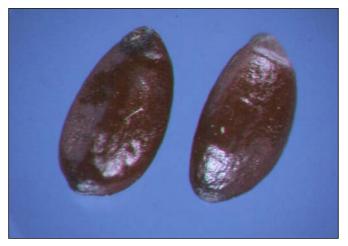
Figure I—Mahonia nervosa, Cascade Oregon-grape: a spike of berries.



Pregermination treatments. Seeds of Fremont mahonia and red barberry usually germinate without pretreatment (Dirr and Heuser 1987; Rudolf 1974; Swingle 1939). The seeds of Fremont mahonia have some intermediate embryo dormancy, however, and germination is improved by 6 to 10 weeks of cold stratification at day/night thermoperiods of 5/1 °C (Baskin and others 1993). Beale Oregon-grape and Japanese mahonia should germinate well with only 1 to 2 months of cold stratification (Dirr and Heuser 1987). Seeds of other species also have embryo dormancy that requires cold stratification to overcome (table 5), but simple cold stratification is not always successful. Seeds of cascade Oregon-grape did not germinate after 90 days of cold stratification (Rudolf 1974); up to 5 months of treatment may be required for this species (Dirr and Heuser 1987). Immature or improperly developed embryos are probably present in some species, as maximum germination of hollyleaf barberry was obtained with 4 months of warm stratification followed by 4 months of cold stratification (Dirr and Heuser 1987). A third stratification period (cold + warm + cold) is best for seeds of Oregon-grape (McLean 1967). Under natural conditions, Oregon-grape seeds germinate in the spring after seeds are dispersed (Kern 1921).

Germination tests. Germination of seeds from 4 species of Oregon-grape has been tested in sand-filled flats, in petri dishes, on paper or blotters, or in standard germinators. Day temperatures of 16 to 30 °C, night temperatures of 13 to 21 °C, and germination periods of 20 to 95 days have been used (table 5). Actual germination tests are not prescribed for species of Oregon-grape by the International Seed Testing Association, but germination estimates with tetrazolium chloride (TZ) staining procedures are recommended (ISTA 1993). Seeds should be pre-moistened for 18 hours at 20 °C, cut open by removing a third of the seed at

Figure 2—*Mahonia*, Oregon-grape: seeds of *M. aquifolium*, hollyleaf barberry (**top left**); *M. nervosa*, Cascades mahonia (**top right**); *M. nevins*, Nevin barberry (**bottom left**); and *M. repens*, Oregon-grape (**bottom right**).









| Species | Location (& altitude) | Flowering | Fruit ripening |
|-----------------|-------------------------------------|--------------------|---------------------|
| M. aquifolium | Mineral Co., Montana (975 m) | Late Apr–early May | Late July–early Aug |
| | Jackson Co., Oregon (685 m) | Mar–May | Sept–Oct |
| M. fremontii | Texas, NE US | May–June | Aug–Sept |
| | Utah & California | May–June | July –Aug |
| M. haematocarpa | Texas & SW US | Spring | June-Aug |
| M. nervosa | Clackamas Co., Oregon (90 m) | Early Apr | Mid–Aug |
| | Jackson Co., Oregon (990 m) | Mid-May | Late Aug |
| | — | Apr- une | July–Aug |
| M. nevinii | California | Mar-May | June |
| M. repens | Black Hills, South Dakota (1,830 m) | May –June | June–July |
| | — | Apr– May | Aug–Sept |

Sources: Bailey (1939), Loiseau (1945), McMinn (1951), Mirov and Kraebel (1939), NBV (1946), Ohwi (1965), Plummer and others (1965), Radford and others (1964), Rudolf (1974), Van Dersal (1938), Vines (1960), Wappes (1982), Wyman (1947).

| Table 4—Mahonia, | Table 4—Mahonia, Oregon-grape: seed yield data | data | | | | | | | |
|------------------|--|------------------|---------|----------------------------------|---------|------------------------------|--------------|-----|----------|
| | | | | | 0 | Cleaned seeds x1,000 /weight | ,000 /weight | | |
| | | Fruit weight/vol | Seed w | veight/vol Seed weight/fruit vol | Ra | Range | Average | age | |
| Species | Place collected | kg/hl lb/bu | u kg/hl | nq/ql | /kg | /IP | /kg | qI/ | Samples |
| M. aquifolium | Jackson Co., Oregon | 44 34 | 4 | 3 | I | | 73 | 33 | _ |
| | Pacific Northwest | 1 | | 1 | 84–95 | 38–43 | 06 | 4 | 2 |
| M. fremontii | Utah | 1 | 1 | 1 | 1 | 1 | 93 | 42 | <u>+</u> |
| M. haematocarpa | | 1 | 1 | 1 | 1 | I | 227 | 103 | _ |
| M. nervosa | Clackamas Co., Oregon | 39 43* | | I | I | I | 21 | 23 | _ |
| | Pacific Northwest | 1 | 1 | I | 1 | 1 | 99 | 30 | 2 |
| M. nevinii | California | 1 | 1 | I | 1 | 1 | 126 | 57 | _ |
| M. repens | Basin, Montana; & Utah | 1 | 1 | l | 119–157 | 54–71 | 136 | 62 | 2 |
| | | | | | | | | | |

Source: Rudolf (1974).

 st Data are for berries without stems; data for other species are for berries with stems.

| eriods, germination test conditions, and percentage germination | Germination rate | Amount Percent germination Purity Soundness | (%) Days Avg (%) Samples (%) (%) | 22 12 25 1 95 99 | 85 2+ 90 90+ | | 62† 150 74 1 90 — |
|---|----------------------------|---|----------------------------------|------------------|--------------|------------|-------------------|
| nditions, and p | ' | ⋖ | Days | 30 | 1 | 95 | <u>o</u> |
| nination test co | ermination test conditions | (°C) | Night | 20 | 1 | I | 21 |
| eriods, germ | ermination | Temp (°C) | Day | 30 | 1 | 1 | 21 |
| Table 5—Mahonia, Oregon-grape: stratification pe | ยื | | Medium | Sand or perlite | 1 | Soil | Wet paper |
| gon-grape: | Daily | light | (hrs) | 8 | 1 | 1 | 1 |
| honia, Oreg | Cold strati | fication* light | (days) | 06 | 0 | 90 | ‡961 |
| Table 5—Ma | | | Species | M. aquifolium | M. fremontii | M. nevinii | M. repens |

Sources: Heit (1968a&b), McLean (1967), Mirov and Kraebel (1939), Morinaga (1926), Plummer and others (1968), Rafn and Son (nd), Rudolph (1974), Swingle (1939), Vines (1960).

* Cold stratification temperatures ranged from —1 to 5 °C.

† Maximum germination was obtained with 4 months of warm stratification at 20 °C, followed by 4 months of cold stratification at 2 to 4 °C (Dirr and Heuser 1987).

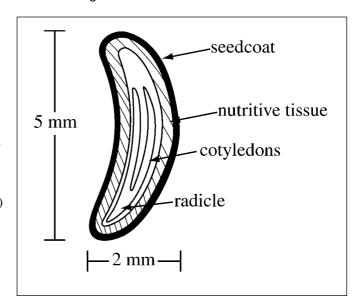
‡ Successive stratification periods were 30 days at 1 °C, 60 days at 21 °C, and 196 days at 1 °C. During the final cold period, 62% of the seeds germinated. An additional 12% germinated after the temperature was again raised to 21 °C for a total of 74%.

the distal end, and incubating in 1% TZ for 18 hrs at 30 °C. All tissues should stain in viable seeds. For the closely related Japanese and common barberries, the Association of Official Seed Analysts (AOSA 1993) recommends germination of excised embryos in covered petri dishes at temperatures of 18 to 22 °C for 10 to 14 days. This method may also be satisfactory for species of Oregon-grape.

Nursery practice. Whole berries or (preferably) cleaned seeds may be sown in the fall, or stratified seeds may be sown in the spring. Injury from molds is more likely if whole berries are used (Chadwick 1936). Fall-sown beds should be mulched until germination begins (NBV 1946). The seeds should be covered with 0.3 to 1.3 cm ($^{1}/_{8}$ to $^{1}/_{2}$ in) of soil plus 0.6 cm ($^{1}/_{4}$ in) of sand (Rudolf 1974). Germination is epigeal (Terabayashi 1987).

Oregon-grapes can be propagated from rooted stem cuttings. Many species root best when hardwood cuttings are collected in the autumn or winter (Dirr and Heuser 1987). They should be treated with indole-butyric acid (IBA) rooting hormone in talc or in solution.

Figure 3—*Mahonia repens*, Oregon-grape: longitudinal section through a seed.



References

Ahrendt T. 1961. Berberis and Mahonia: a taxonomic revision. Journal of the Linnean Society of London, Botany 57(369): 1–410.

AOSA [Association of Official Seed Analysts]. 1993. Rules for testing seeds. Journal of Seed Technology 16(3): 1–113.

Bailey LH. 1939. The standard cyclopedia of horticulture. New York: Macmillan. 3639 p.

Baskin CC, Baskin JM, Meyer SE. 1993. Seed dormancy in the Colorado plateau shrub *Mahonia fremontii* (Berberidaceae) and its ecological and evolutionary implications. Southwestern Naturalist 38(2): 91–99.

Chadwick LC. 1936. Improved practices in propagation by seed. American Nurseryman 62(8): [3]–4; (9): 5–6; (10): 7–8; (12): [3]–9. Decker SR, Pekins PJ, Mautz WW. 1991. Nutritional evaluation of winter

Decker SR, Pekins PJ, Mautz WW. 1991. Nutritional evaluation of winter foods of wild turkeys. Canadian Journal of Zoology 69(8): 2128–2132.

Dirr MA. 1990. Manual of woody landscape plants: their identification, ornamental characteristics, culture, propagation, and uses. 4th. ed. Champaign, IL: Stipes Publishing Co. 1007 p.

Dirr MA, Heuser CW Jr. 1987. The reference manual of woody plant prop-

Dirr MA, Heuser CW Jr. 1987. The reference manual of woody plant propagation: from seed to tissue culture. Athens, GA: Varsity Press. 239 p.

Heit ČE. 1967. Propagation from seed: 8. Fall planting of fruit and hardwood seeds. American Nurseryman 126(4): 12–13, 85–90.

Heit CE. 1968a. Propagation from seed: 15. Fall planting of shrub seeds for successful seedling production. American Nurseryman 128(4): 8–10, 70–80

Heit CE. 1968b. Thirty-five year's testing of tree and shrub seeds. Journal of Forestry, 66(8): 632–634.

Hitchcock CL, Cronquist A, Ownbey M, Thompson JW. 1964. Vascular plants of the Pacific Northwest: 2. Salicaeae to Saxifragaceae. Seattle: University of Washington Press. 597 p.

ISTA [International Seed Testing Association]. 1993. Rules for testing seeds: rules 1993. Seed Science and Technology 21 (Suppl.): 1–259.

Kern FD. 1921. Observations of the dissemination of the barberry. Ecology 2:211–214.

Kostalova D, Hrochova V, Tomko J. 1986. Tertiary alkaloids of *Mahonia aquifolium* (Pursh) Nutt. III. Chemical Papers 40(3): 389–394.

LHBH [Liberty Hyde Bailey Hortorium]. 1976. Hortus third: a concise dictionary of plants cultivated in the United States and Canada. New York: Macmillan. 1290 p.

Loiseau J. 1945. Les arbres et la forêt. Paris: Vigot Freres. 204 p. McLean A. 1967. Germination of forest range species from southern British

Columbia. Journal of Range Management 20(5): 321–322.

McMinn HE. 1951. An illustrated manual of California shrubs. Berkeley: University of California Press. 663 p.

Millet B. 1976. Kinetic study of the curve of *Mahonia aquifolium* (Pursh) Nutt. stamens electrically stimulated. Annales Scientifiques de l'Universite de Besancon Botanique 3(17): 75–80 [Biological Abstracts 68(5): 3095, Ref. 31123].

Millet B. 1977. A scanning electron microscope survey of the surface of the staminal filament in some Berberidaceae: Comparison with other sensitive organs. Comptes Rendu des Seances de la Societe de Biologie, et de Ses Filiales 171(3): 580–584 [Biological Abstracts 65(8): 4336, Ref. 44154].

Minore D. 1994. Personal observation. Corvallis, OR: Pacific Northwest Research Station.

Mirov NT, Kraebel CJ. 1939. Collecting and handling seeds of wild plants. For. Pub. 5. Civilian Conservation Corps. 42 p.

Morinaga T. 1926. Effect of alternating temperatures upon the germination of seeds. American Journal of Botany 13: 141–158.

NBV [Nederlandsche Boschbouw Vereeniging]. 1946. Boomzaden:
Handleiding inzake het oogsten, behandelen, bewaren en uitzaaien van
boomzaden. Wageningen, The Netherlands: Ponsen and Looijen. 171 p.
Obuit 1945. Elevand hers

Ohwi J. 1965. Flora of Japan. Washington, DC: Smithsonian Institution. 1067 p.

Plummer AP, Christensen DR, Monsen SB. 1968. Restoring big-game range in Utah. Pub. 68-3. Salt Lake City: Utah Division of Fish and Game. 182 p. Radford AE, Ahles HE, Bell CR. 1964. Guide to the vascular flora of the Carolinas. Chapel Hill: University of North Carolina Book Exchange. 333

Rafn J and Son. No date. Skovfrökontoret's Fröanalyser gennem 40 Aar, 1887–1927. Copenhagen: Udfört paa Statsfrökontrollen i Köbenhavn. 5

Rehder A. 1940. Manual of cultivated trees and shrubs hardy in North America. 2nd. New York: Macmillan. 996 p.

Rudolf PO. 1974. Berberis, barberry, mahonia. In: Schopmeyer CS, tech. coord. Seeds of woody plants in the United States. Agric. Handbk. 450. Washington, DC: USDA Forest Service: 247–251.

- Schlosser WE, Blatner KH, Zamora B. 1992. Pacific Northwest forest lands potential for floral greenery production. Northwest Science 66(1): 44–55.
- Swingle CF, comp. 1939. Seed propagation of trees, shrubs, and forbs for conservation planting. SCS-TP-27. Washington, DC: USDA Soil Conservation Service. 198 p.
- Terabayashi S. 1987. Seedling morphology of the Berberidaceae. Acta Phytotaxonica Geobotanica 38(0): 63–74 [Biological Abstracts 85(7): AB-121, Ref. 65180].
- USDA NRCS [USDA Natural Resources Conservation Service]. 1999. The PLANTS database [website available at http://plants.usda.gov/plants]. Baton Rouge, LA: USDA National Resources Conservation Service, National Plant Data Center.
- Van Dersal WR. 1938. Native woody plants of the United States: their erosion control and wildlife values. Misc. Pub. 303. Washington, DC: U.S. Department of Agriculture. 362 p.
- Vines RA. 1960. Trees, shrubs, and woody vines of the Southwest. Austin: Texas Press. I 104 p.
- Wappes L. 1932. Wald und Holz ein Nachschlagebuch für die Praxis der Forstwirte, Holzhändler und Holzindustriellen. Volume 1. Berlin: J. Neumann. 872 p.
- Wyman D. 1947. Seed collection dates of woody plants. Arnoldia 7(9): 53–56.
- Zhao TF, Wang XK, Rimando AM, Che CT. 1991. Folkloric medicinal plants: Tinospora sagittata var. cravaniana and Mahonia bealei. Planta Medica 57: 5, 505.

Rosaceae—Rose family

Malus Mill. apple

Paul D. Anderson and John A. Crossley

Dr. Anderson is a plant physiologist at the USDA Forest Service's Pacific Northwest Research Station, Corvallis, Oregon; Mr. Crossley retired from the USDA Forest Service's Northeastern Forest Experiment Station

Growth habit, occurrence, and use. The apple genus—Malus Mill.—includes about 25 species of deciduous trees or shrubs native to the temperate regions of North America, Europe, and Asia. Taxonomic classification of the native North American apples is the subject of active debate (Green 1996; Yanny 1996). Rehder (1940) recognized 9 native species—M. angustifolia, M. bracteata, M. coronaria, M. fusca, M. glabrata, M. glaucescens, M. ioensis, M. lancifolia, and M. platycarpa. Fiala (1994) suggests that, based on chromosome number, there are 3 distinct native species—M. coronaria, M. fusca, and M. ioensis. Other taxonomic structures having intermediate numbers of species have proponents (Green 1996). The nomenclature and occurrence of commonly recognized species are presented in table 1.

Native apples and planted cultivars occur throughout much of North America. In general, apple performs best in full sunlight in deep, well-drained soils. Growth and vigor are best in rich sandy loams, but apple will grow well in heavier clay soils as long as they are well-drained (Fiala 1994). Ideal soil pH ranges from 5.5 to 6.5, but soils with pH in the range of 5.0 to 7.5 will support apple species (Fiala 1994).

The Oregon crab apple, the only native apple in western North America, occurs along the Pacific Coast from northern California to Alaska, occupying mesic to wet habitats at less than 800 m elevation (Hickman 1993). In California and Oregon, it occurs in open forests of the coast ranges and the foothills of the Cascade Range (Hickman 1993). In British Columbia and southern Alaska, its range includes coastal climatic regions as well as zones of gradual transition to continental climate (Pojar 1996; Vierdeck and Little 1972). Oregon crab apple occurs as an early seral species occupying gaps within old-growth forests, as a component of estuarian and riparian complexes in major river valleys, and in upland Sitka spruce—red cedar swamps having locally perched water tables. In tidal marshes, it can form thickets as the dominant canopy species in association with grasses

and forbs. It also occurs in the coastal fringe forest as scattered, slow-growing individuals on rocky shorelines and inland passages where it is protected from wind and salt spray. Oregon crab apple is somewhat tolerant of brackish water and short-term inundation.

In the upper mid-West of the United States, prairie and Great Lakes crab apples occur in open areas, on well-drained soils, near forest margins, in abandoned pastures, in oak savannahs, and at prairie margins (Kromm 1996; Little 1980; Yanny 1996). Common associates include shrubs of hawthorn (*Crataegus* spp.) and bur (*Quercus macrocarpa*) and black (*Q. velutina*) oaks. In southeastern Wisconsin, the native crab apples occur with greater frequency on clay and loam soils than on sandy soils. However, in contrast to Oregon crab apple, neither prairie or Great Lakes crab apples occur in wet areas (Kromm 1996).

In the southeastern United States, southern crab apple occurs at low altitudes on moist soils of valley bottoms and lower slopes. It is found in abandoned fields, along fence rows, and at forest margins, often forming dense thickets (Little 1980).

Native apples have served as a supply of food for both wildlife and humans. Indigenous peoples in both the eastern and western regions of North America have consumed crab apples (Pojar 1996; Vierdeck and Little 1972; Yarnell 1964). The occurrence of crab apples may be locally abundant in areas traditionally inhabited by indigenous peoples, but it is not known whether the trees were cultivated or grew from discarded fruit remains (Pojar 1996).

Consumption of fruit by birds and mammals is common. Known consumers include grouse (*Bonasa umbellus*), pheasant (*Phasianus colchicus*), rabbits (*Sylvilagus* spp.), squirrels (*Sciurus* spp.), opossum (*Didelphis virginiana*), raccoon (*Procyon lotor*), skunks (*Conepattus* spp.) and foxes (*Vulpes vulpes*) (Little 1980). The abundance of crab apples along fencelines and riparian areas is thought to reflect dispersal by wildlife. However, the large fruit size and retention of the stem upon falling make transport by

| Scientific name & synonym(s) | Common name(s) | Occurrence |
|---|--|--|
| Malus angustifolia (Ait.) Michx. | southern crab apple, narrow-leaf crab apple | SE US from Virginia to Florida & W to Mississippi |
| Malus baccata (L.) Borkh. Pyrus baccata L. | Siberian crab apple | Asia; planted extensively in US |
| M. coronaria (L.) Mill. P. bracteata Baily; P. coronaria L. M. bracteata (Baily) Rehd. | American crab apple, wild sweet crab apple, garland-tree | E US; New York to Alabama, W to E Indiana |
| M. coronaria var. dasycalyx Rehd. P. coronaria var. dasycalyx (Rehd.) Fern. P. coronaria var. lancifolia (Rehd.) Fern. P. lancifolia (Rehd.) Baily M. coronaria var. lancifolia (Rehd.) C.F. Reed M. lancifolia Rehd. | Great Lakes crab apple | S Ontario to Ohio & Indiana |
| M. floribunda Sieb. ex Van Houtte M. pulcherrima (Sieb.) Makino | Japanese flowering crab apple | Japan; planted extensively in E US |
| M. fusca (Raf.) Schneid. P. rivularis Dougl. ex Hook. P. fusca Raf. M. diversifolia (Bong.) M. Roemer | Oregon crab apple, Pacific crab apple, western crab apple, wild crab apple | Pacific Coast region from N California to S Alaska |
| M. glabrata Rehd. | Biltmore crab apple | SE US; North Carolina to Alabama |
| M. glaucescens Rehd. P. glaucescens (Rehd.) Baily | Dunbar crab apple | E US; New York to North Carolina & W into Alabama |
| M. ioensis (Wood) Britt. P. ioensis (Wood) Baily | prairie crab apple, lowa crab apple, midwest crab apple | Minnesota & Wisconsin to Nebraska & Kansas & to Texas & Louisiana |
| M. pumila P. Mill. P. pumila (P. Mill.) Borkh. M. communis Poir M. domestica (Borkh.) Borkh. | common apple, apple, paradise apple | Europe & W Asia; cultivated horticulturally and agriculturally in US |
| M. x robusta (Carr.) Rehd. M. baccata x (M. prunifolia (Willd.) Borkh. | red Siberian crab apple | Asia |
| M. sargentii Rehd. | Sargent apple | Japan |
| M. sylvestris P. Mill. P. malus L. M. malus (L.) Britt. | European crab apple, apple | Europe & W Asia |

most species of frugivorous birds unlikely (Snow and Snow 1988). Observations suggest that deer may be the principal dispersal agent of crab apples in Europe (Snow and Snow 1988) and in southern Wisconsin (Kromm 1996).

Members of the apple genus have traditionally been some of our most important fruit bearers and ornamentals (table 1). Siberian crab apple has been used in shelterbelts. Larger stems of southern crab apple have been used to make tool handles. More recently, propagation of native crab apples has become increasingly important for habitat restoration (Callahan 1996) and apple cultivars have been considered for use in revegetation of minespoil (Brown and others 1983). Seedling propagation of native prairie crab apple as an ornamental is increasing in the mid-West as a means of avoiding the poorly adapted plants that can arise as sprouts from non-native rootstock following shoot girdling or browsing (Yanny 1996). Many cultivated varieties have been developed from the common or cultivated apple and

from the Siberian crab apple, but these varieties are usually propagated vegetatively. Common apple and European crabapple are most often used as the rootstock for cultivars of crab apple (Fiala 1994).

Flowering and fruiting. The pink to white perfect flowers appear in the spring with or before the leaves. Flowering time varies among species from March to June (table 2). The fruit is a fleshy pome in which 3 to 5 carpels, usually 5, are embedded. Each carpel contains 2 seeds or 1 by abortion (figure 1) (Sargent 1965). Seeds have a thin lining of endosperm (figure 2), except in the cultivated, or common, apple, which has almost no endosperm (Martin 1946). Depending upon species, fruits ripen as early as August or as late as November (table 2). The fruits drop to the ground soon after ripening. Color of ripe fruit varies among the species (table 2).

Good crops of fruits and seeds generally occur every 2 to 4 years (Crossley 1974); however, good seed production

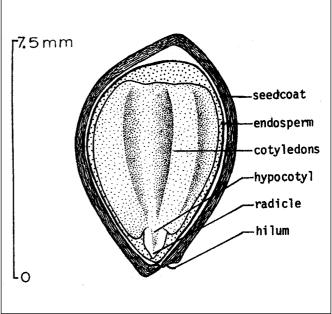
| Species | Flowering | Fruit ripening | Color of ripe fruit | Height of mature trees (m) | Year first cultivated |
|---------------|-----------|----------------|---------------------------------|----------------------------|-----------------------|
| M. baccata | May | Aug-Oct | Red or yellow | 12.2 | 1784 |
| M. coronaria | Mar-May | Sept-Nov | Yellow-green | 9.2 | 1724 |
| M. floribunda | May | | Red or yellow | 3.6-10.0 | 1862 |
| M. fusca | | Oct–Nov | Green-yellow to yellow & red | 8–12.2 | 1836 |
| M. ioensis | May-June | Sept-Oct | Greenish waxy | _ | 1885 |
| M. þumila | May | Aug-Oct | Yellow to red | 15.4 | Ancient times |
| M. x robusta | Apr-May | _ | Red or yellow-green | _ | 1815 |
| M. sargentii | | _ | Red | 1.8–2.5 | _ |

Sources: Callahan (1996), Crossley (1974), Fiala (1994), Krüssmann (1960), Nielsen (1988), Rehder (1940), Sudworth (1908), Van Dersal (1938).

Figure I—Malus pumila, common apple: seeds



Figure 2—Malus coronaria, American crab apple: longitudinal section through a seed.



has been observed annually for select stands of prairie crab apple in Wisconsin (Kromm 1996) and for many crab apple cultivars (Fiala 1994). Seed production may be negatively affected by late-spring frosts. The severity of frost effect on seed production depends on the stage of fruit development at the time of frost. Late-flowering cultivars of apple are less susceptible to fruit damage by late frosts than early and medium flowering cultivars (Nybom 1992). Cultivars of apple exposed to freezing temperatures during the pink to early-bloom stages of fruit development demonstrated seed abortion and fruit pedicle damage, but they continued to produce a smaller, but economically significant fruitcrop (Simons and Doll 1976). A similar phenomenon has been observed in a wild stand of prairie crab apple, where a nor-

mal crop of crab apples were produced, yet the fruits bore no seeds (Kromm 1996).

Biennial bearing is a problem for commercial apple production (Williams 1989). Alternate-year fruit production arises from competitive effects of vegetative production, fruit development, and flowering. Trees bearing fruit with a large complement of seeds tend to initiate fewer flowers. Chemical methods, including the post-bloom application of thinning agents or growth regulators, have been used in manipulating fruit set and fruit quality (shape, firmness, russeting, and seed set) in commercial cultivars of apple (Greene 1989; Looney and others 1992; Williams 1989).

Collection of fruits; extraction and storage of seed. Ripe apples may be collected either by picking the fruits from the tree or by gathering fallen fruits from the ground (Crossley 1974). In contrast to domesticated varieties of apples, crab apples may persist in good condition on the ground for 2 to 3 weeks. Fruits from wild trees need to be collected soon after they ripen, for wildlife may rapidly forage and deplete crops in the wild. Large amounts of seeds from domesticated apple cultivars may be extracted from cores obtained at food-processing plants (Richardson 1966). Seeds from cider mills, however, are often damaged (Crossley 1974) and may have a very low germinative capacity.

Accepted methods for seed extraction from the ripe fruits are cumbersome procedures involving combinations of after-ripening, mashing, and separation of pulp and seeds. After-ripening is the partial fermentation of the fruit. This can be done in a large container where the fruits are maintained at 10 to 18 °C for 2 to 4 weeks to soften (Callahan 1996; Nielson 1988). The softened fruits are then covered with water and mashed. The seeds may be sieved or left to settle out while the pulp is floated over the top with running water (Richardson 1966). Care should be taken to avoid high temperatures or excessive fermentation, as this may injure or kill the seeds (Heit 1967). Seeds may also be extracted by putting the fruits through a mechanical macerator (blender) with water, floating off the pulp, and then screening out the seeds (Nielson 1988). Mechanical macerators or presses must be used with caution, as the seedcoats of apple species are thin and easily damaged, resulting in loss of germinative capacity. Extraction may be enhanced by carefully slitting the endodermis of the fruit before mashing (Yanny 1996). Wisconsin native populations of prairie and Great Lakes apples yield 1 to 2 and 3 to 4 viable seeds per fruit, respectively (Kromm 1996). The numbers of seeds per weight of fruit for various species are listed in table 3.

Seeds extracted in the above fashion can be sown immediately. If there is a need for overwintering, the seeds can be air-dried at room temperature for 3 months and then placed

in refrigerator in a 50:50 sand and peat mixture for an additional 3 months. As with seeds of commercial varieties of apple, seeds from native crab apples may germinate in cold storage, resulting in difficult sowing.

Apple seeds are orthodox in storage behavior; long-term storage of seeds can be accomplished by drying the seedlot to lower moisture contents. Seeds dried to a moisture content less than 11% have been stored in a sealed container at 2 to 10 °C for over 2 years without loss of germinative capacity or seedling vigor (Solovjeva and Kocjubinskaja 1955). Decline in seed viability as a function of storage temperature and seed moisture content has been modeled for cultivars of cultivated apple (Dickie and Bowyer 1985). They determined that seedlots dried to 14.5% moisture content (fresh-weight basis) and stored at 6 °C lose half their viability in 323 days. With further drying to 5%, the estimated storage life increases to 37 years at –5 °C storage temperature or 100 years at –18 °C storage temperature (Dickie 1986).

Germination. Apple seeds display dormancy which has been overcome by cold stratification (table 4). Stratification is achieved by placing the seeds in a moist medium and storing at a temperature of 2 to 5 °C. A minimum of about 30 days under stratification conditions is required to remove embryonic dormancy (Zhang and Lespinasse 1991). After stratification, apple seeds exposed to diurnally alternating day/night temperatures of 30/20 °C, germinated in 30 to 60 days (table 4). Germination is epigeal (figure 3).

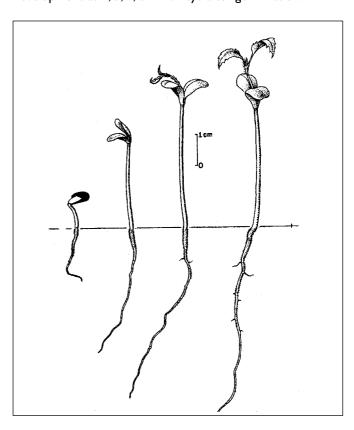
The application of growth-regulating chemicals, including gibberellin A₃ (GA₃), ethephon (E), and benzylaminopurine (BAP), has been used to obtain germination from non-stratified seeds (AOSA 1965; Litvinenko 1959; Sinska 1989; Zhang and Lespinasse 1991). Chemical treatments often involve soaking excised embryos in growth regulator solutions for periods of 1 to 24 hours. Variations in the concentration of growth substance and duration of soaking have

| | | | C | leaned seeds/fruit | weight | | |
|---------------|----------------|---------|---------------|--------------------|--------|--------|---------|
| | Seeds/fruit wt | | Ra | nge | Ave | rage | |
| Species | /100 kg | /100 lb | /kg | /b | Лeg | /b | Samples |
| M. bacatta | 1.2 | 2.5 | 10,850–42,000 | 22,000–85,000 | 30,000 | 66,000 | 5 |
| M. coronaria | 0.5 | 1 | _ | _ | 6,350 | 14,000 | 1 |
| M. fusca | 1.2 | 2.4 | _ | _ | 24,500 | 54,000 | I |
| M. floribunda | _ | _ | _ | _ | 26,800 | 59,000 | _ |
| M. ioensis | | _ | _ | _ | 13,600 | 30,000 | 1 |
| M. þumila | 0.4 | 0.75 | 3,460-13,300 | 7,000–27,000 | 9,100 | 20,000 | 5+ |
| M. x robusta | _ | _ | _ | _ | 7,700 | 17,000 | _ |

significant impacts on both the percentage embryo germination and the quality of the resulting plants. Germination of nearly 100% of non-stratified embryos has been obtained with GA₃ applied at concentrations of 12.5 to 50.0 mg/liter for periods of 1 to 24 hours and with BAP applied at 12.5 to 100 mg/liter for periods of 6 to 24 hours. Such treatments have resulted in 50 to 60% germination in less than 10 days and nearly 100% germination in 30 days (Zhang and Lespinasse 1991). Some plants produced from treated embryos demonstrate reduced growth, abnormally thick stems, or poorly developed roots. The percentage of abnormal plants produced tends to increase with increasing growth regulator concentration or increasing period of soaking. Successful application of growth regulator treatments as a substitute for stratification requires careful attention to protocol and is beyond the needs of most propagators as germination percentages of 90% or greater are commonly achieved using the relatively simple cold stratification process.

Nursery practice. Seedlings for use in landscape restoration or as apple rootstocks are often grown from seeds in nurseries (Richardson 1966; Callahan 1996). Untreated seeds have been sown in late fall (Bakke and others 1926; Callahan 1996; Kromm 1996; Yanny 1996) and stratified seeds have been sown in the spring (Crossley 1974; Yanny 1996). In a Washington nursery, seeds are stratified by first soaking them in water for 5 to 7 days, then placing sacks of seeds between layers of ice in a sawdust pit for 6 to 8 weeks. Seeds are subsequently dried only enough to flow freely through a mechanical planter (Crossley 1974). Seeds are sown in rows 20 cm (8 in) wide and 106 cm (42 in) apart (Davis 1940), 1.25 to 2.5 cm ($\frac{1}{2}$ to 1 in) deep on loose friable soil. A thin sawdust mulch aids seedling emergence on soils that form a crust after watering. Seedlings may be sprayed weekly with a fungicide to control powdery mildew. By the end of the growing season most of the

Figure 3—Malus coronaria, American crab apple: seedling development at 1, 3, 9, and 16 days after germination.



seedling stems should be pencil-thick and about 38 cm (15 in) high (Richardson 1966). A height of 23 cm (9 in) is regarded as minimum size for grafting (Davis 1940). Most commercial varieties are propagated by budding or grafting onto seedling rootstocks (Crossley 1974; Fiala 1994; Richardson 1966; Solovjeva and Kocjubinskaja 1955).

In Wisconsin, crab apples for landscape use have been produced from seeds sown in the fall at a density of 270/m² (5/ft2) and covered with 2.5 cm (1 in) of sand. Apple seeds are among the first to germinate in the spring, often while

| | Cold | Gern | nination cor | <u>iditions</u> | | | | |
|---------------|----------------|------|--------------|-----------------|--------------------|------|--------------|---------|
| | stratification | Tem | р (°С) | | Germinative energy | | Germinative | |
| Species | (days) | Day | Night | Days | % | days | capacity (%) | Samples |
| M. bacatta | 30 | 30 | 20 | 30 | 48 | 8 | 54 | 2 |
| M. coronaria | 120 | 10 | 10 | 30 | 93 | 19 | 96 | - 1 |
| M. fusca | 90 | _ | _ | _ | _ | _ | _ | _ |
| M. floribunda | 60-120 | _ | _ | _ | _ | _ | _ | _ |
| M. ioensis† | 60 | 30 | 20 | 10 | 48 | 4 | 58 | I |
| M. pumila | 60 | 30 | 20 | 60 | _ | _ | 65 | + |
| M. x robusta | 60-120 | _ | _ | _ | _ | _ | <u> </u> | _ |

Sources: Crossley (1974), Heit (1967), Kallio (1962).

^{*} In a moist medium at temperatures of 2 to 5 °C.

[†] In another test, fresh seeds from slightly green fruit were sown in a nurserybed without pretreatment and germinated 100%

soil temperatures are less than 4.5 °C, and the seedlings are generally hardy with respect to spring frost. Seedlings may be grown for 2 years without undercutting, reaching a size

of 30 to 60 cm (1 to 2 ft) in height and a caliper of 1.25 cm $(1/_{2} \text{ in})$ (Kromm 1996).

References

- AOSA [Association of Official Seed Analysts]. 1965. Rules for testing seed. Proceedings of the Association of Official Seed Analysts 54(2): I-II2.
- Bakke AL, Riches NW, Reeves K. 1926. Germination and storage of apple seeds. Iowa Agricultural Experiment Station Research Bulletin 97: 243-255.
- Brown JE, Maddox JB, Splittstoesser WE. 1983. Performance of trees, shrubs, and forbs seeded directly in the fall on minespoil and silt loam soil. Journal of Environmental Quality 12: 523-525.
- Callahan F. 1996. Personal communication. Central Point, OR: Callahan
- Crossley JA. 1974. Malus Mill., apple. In: Schopmeyer CS, tech. coord. Seeds of woody plants in the United States. Agric. Handbk. 450. Washington, DC: USDA Forest Service: 531-533.
- Davis LL. 1940. Germination and growth of crab apple seedlings as influenced by fungicidal treatment. Proceedings of the American Horticultural Society 37: 359-360.
- Dickie JB. 1986. A note on the long-term storage of apple seeds. Plant Genetic Resources Newsletter 65: 13–15.
- Dickie JB, Bowyer JT. 1985. Estimation of provisional seed viability constants for apple (Malus domestica Borkh, cv. Greensleeves), Annals of Botany 56: 271-275.
- Fiala JL. 1994. Flowering crabapples: the genus Malus. Portland, OR: Timber
- Green T. 1996. Personal communication. Macomb, IL: Western Illinois University
- Greene DW. 1989. CPPU influences 'McIntosh' apple crop load and fruit characteristics. HortScience 24: 94-96.
- Heit CE. 1967. Propagation from seed: 11. Storage of deciduous tree and shrub seeds. American Nurseryman 126(10): 12-13, 86-94.
- Hickman JC. 1993. The Jepsen manual: higher plants of California. Berkeley: University of California Press.
- Kallio TK. 1962. Seed stratification with special reference to apples. Puntarha 65: 62-63 [Horticultural Abstracts 32(4277), 1962]
- Kromm D. 1996. Personal communication. Reeseville, WI: Reeseville Ridge Nursery.
- Krüssmann G. 1960. Handbuch der Laubgeholze. Volume 1, 495 p.; volume 2,608 p.
- Little EL Jr. 1980. The Audubon Society field guide to North American trees: eastern region. New York: Knopf. 714 p.
- Litvinenko SN, 1959. [in Russian: The Ukrainian gibberellin, an effective growth stimulant]. Doklady Akademii Nauk SSSR [Horticultural Abstracts 30(73), 1960].
- Looney NE, Granger RL, Chu CL, Mander LN, Pharis RP. 1992. Influences of giberellins A_4 , A_4+7 and $A_4+iso-A_7$ on apple fruit quality and tree productivity: 2. Other effects on fruit quality and importance of fruit position within the tree canopy. Journal of Horticultural Science 67: 841-847.

- Martin AC. 1946. The comparative internal morphology of seeds. American Midland Naturalist 36: 5 13-660
- Neilson KK, 1988, Dormancy in seeds from different positions on individual plants. Acta-Hortica I (226): 255-261.
- Nybom H. 1992. Freeze damage to flower buds of some apple cultivars. Journal of Horticultural Science 67: 171-177.
- Pojar J. 1996. Personal communication. Smithers, BC: British Columbia Ministry of Forests.
- Rehder A. 1940. Manual of cultivated trees and shrubs. New York: Macmillan, 996 p.
- Richardson BD. 1966. Raising apple seedling rootstock. Tasmanian Journal of Agriculture 37: 15-19.
- Sargent CS. 1965. Manual of the trees of North America, New York: Dover, 934 p
- Simons RK, Doll CC. 1976. Morphological and anatomical response of apples to late spring frost in relation to stage of fruit development. Journal of the American Society of Horticultural Science 101:315-320.
- Sinska I. 1989. Interaction of ethephon with cytokinen and gibberellin during the removal of apple seed dormancy and germination of embryos. Plant Science 64: 39-44.
- Snow B, Snow D. 1988. Birds and berries: a study of an ecological interaction. Calton, UK:T & D Poyser. 268 p.
- Solovjeva MA, Kocjubinskaja VN. 1955. [in Russian: Effect of storage conditions of seed on germination and yield of standard root stocks.] Sadi Ogorod 9: 53–55 [Horticultural Abstracts 26(149), 1956]. Sudworth GB. 1908. Forest trees of the Pacific Slope. Washington, DC:
- USDA Forest Service. 441 p.
- Swingle CF. 1939. Seed propagation of trees, shrubs, and forbs for conservation planting TP-27. Washington, DC: USDA Soil Conservation Service, 198 p.
- Van Dersal WR. 1938. Native woody plants of the United States: their erosion-control and wildlife values. Misc. Pub. 303. Washington, DC: USDA. 165 p.
- Viereck LA, Little EL Jr. 1972. Alaska trees and shrubs. Agric. Handbk. 410. Washington, DC: USDA Forest Service. 265 p.
- Williams MW. 1989. Control of flowering, fruit set, and seed development in apple (Malus domestica Borkh.) with chemical growth regulators. Acta Horticulturae 240:221-228.
- Yanny M. 1996. Personal communication. Menomonee Falls, WI: Johnson Nurser
- Yarnell RA, 1964. Aboriginal relationships between culture and plant life in the upper Great Lakes region. Anthropol. Pap. 23. Ann Arbor: University of Michigan, Museum of Anthropology.
- Zhang YX, Lespinasse Y. 1991. Removal of embryonic dormancy in apple (Malus x domestica Borkh) by 6-benzylaminopurine. Scientia Horticulturae 46: 215-223.

Meliaceae—Mahogany family

Melia azedarach L. chinaberry

Franklin T. Bonner

Dr. Bonner is a scientist emeritus at the USDA Forest Service's Southern Research Station Mississippi State, Mississippi

Other common names. chinatree, bead tree, Indian lilac, pride-of-India, umbrella chinaberry, umbrella-tree, *paráiso*.

Growth habit, occurrence, and use. Chinaberry— Melia azedarach L.—is a short-lived deciduous tree, native to southern Asia and Australia, that has been cultivated and naturalized in tropical, subtropical, and warm temperate regions throughout the world. It has naturalized locally in the southeastern United States from Virginia and Oklahoma south to Florida and Texas. It can also be found in California, Hawaii, Puerto Rico, and Virgin Islands (Little 1979). The tree reaches a maximum height of 15 m in the United States, where it is planted as an ornamental, yet has some value for timber and wildlife food. In India the wood is used for furniture, agricultural implements, and the manufacture of writing and printing paper (Guha and Negi 1965). Extracts of the leaves and fruits have insecticidal properties (Al-Sharook and others 1991; Atwal and Pajni 1964), and the fruits are valuable livestock and game food. Birds and animals are common seed dispersal agents (Vines 1960).

Flowering and fruiting. The flowering habit is either perfect or polygamo-dioecious (Nair 1959). The pretty, lilaccolored perfect flowers are borne in axillary panicles 10 to 15 cm long in March to May. The fruit is a subglobose, fleshy, round, drupe, 13 to 19 mm in diameter, that ripens in September and October and persists on the tree well into winter (Vines 1960). It turns yellow and wrinkled as it ripens (figure 1). Inside the fleshy mesocarp is a single, fluted, light brown or yellowish stone that contains 3 to 5 pointed, smooth, black seeds (figures 2 and 3). Abundant seed crops are borne almost annually.

Collection, extraction, and storage of seeds. Fruits can be collected by hand after the leaves have fallen in late autumn or early winter. Some seeds will germinate when the fruit coats are still green, but it is best to wait until they turn yellow for collection (Moncur and Gunn 1990). The pulp should be removed from the fruits before storage or plant-

Figure I—*Melia azedarach* L., chinaberry: fruit and stone (**lower left**).



ing. This can easily be done in mechanical macerators with water, with the pulp floated off or screened out (Amata-Archachai and Wasuwanich 1986). There are about 1,400 fruits/kg (640/lb) (7 samples). Chinaberry is an oily seed of the tropics and subtropics, yet several tests suggest that they are orthodox in storage behavior (Bonner and Grano 1974; Moncur and Gunn 1990). Under refrigerated, dry conditions fruits may be stored for at least a year without loss of viability. Additional research on storage of this species is needed.

Germination tests. Pregermination treatments are not necessary (Bonner and Grano 1974), but germination is usually improved if the fruit pulp is removed (Moncur and Gunn 1990). In nature, the epigeous germination usually occurs during the spring following dispersal. One fruit may produce up to 4 seedlings. Suggested germination test conditions are 21 °C (night) to 30 °C (day) for 60 days with 200 seeds/test in sand flats. Fresh stones from southeastern Arkansas had a germinative capacity of 81% at 90 days in sand flats in a greenhouse; germination rate was 54% at 30 days (Bonner and Grano 1974). Seeds from tropical sources

Figure 2—Melia azedarach L., chinaberry: stone (left) and seeds (right).

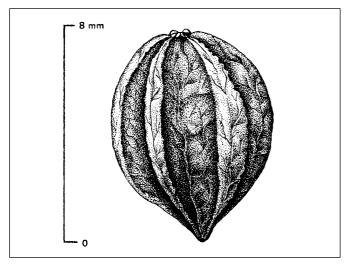
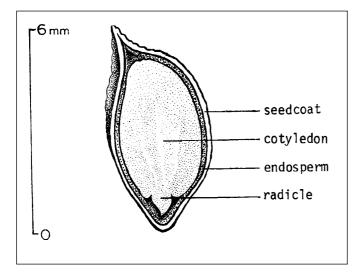



Figure 3—*Melia azedarach* L., chinaberry: longitudinal section through a seed.





seem to require higher temperatures for germination. Moncur and Gunn (1990) reported very little germination below a regime of 30 to 35 °C for Australian collections

Nursery practice. Stones are usually sown intact immediately after collection in the fall or in the following spring. They should be sown 5 to 7 cm (2 to 3 in) apart in drills and covered with about 2.5 cm (1 in) of soil. Germination takes place about 3 weeks after a spring sowing. As planting stock, 1-year-old seedlings are preferred. Older stock should be top-and-root pruned. Chinaberry may also be propagated from cuttings and root suckers and by direct seeding (Bonner and Grano 1974; Dirr and Heuser 1987).

References

Al-Sharook Z, Balan K, Jiang Y, Rembold H. 1991. Insect growth inhibitors from two tropical Meliaceae: effects of crude seed extracts on mosquito larvae. Journal of Applied Entomology 111: 425–430.

Amata-Archachai P, Wasuwanich P. 1986. Mechanical extraction and cleaning of nuts of some tropical species. Embryon 2(1): 1–8.

Atwal AS, Pajni HR. 1964. Preliminary studies on the insecticidal properties of drupes of *Melia azedarach* against caterpillars of *Pieris brassicae* L. (Lepidoptera: Pieridae). Indian Journal of Entomology 26: 221–227.

Bonner FT, Grano CX. 1974. *Melia azedarach* L., chinaberry. In: Schopmeyer CS, tech. coord. Seeds of woody plants in the United States. Agric. Handbk. 450. Washington, DC: USDA Forest Service: 535–536.

Handbk. 450. Washington, DC: USDA Forest Service: 535–536.

Dirr MA, Heuser CW Jr. 1987. The reference manual of woody plant propagation: from seed to tissue culture. Athens, GA: Varsity Press. 239 p.

Guha SRD, Negi JS. 1965. Writing and printing paper from Melia azedarach Linn. (Persian lilac). Indian Forester 91: 867–869. Little EL Jr. 1979. Checklist of United States trees (native and naturalized). Agric. Handbk. 541. Washington, DC: USDA Forest Service. 375 p.

Nair NC. 1959. Studies of Meliaceae: 2. Floral morphology and embryology of *Melia azedarach* Linn.—a reinvestigation. Journal of the Indian Botanical Society 38: 367–378.

Moncur MW, Gunn BV. 1990. Seed development and germination responses of *Melia azedarach* var. *australasica*. In: Turnbull JW, ed. Tropical tree seed research. 1989 August 21–24; Gympie, Australia. AICAR Proc. 28. Canberra: Australian Centre for International Agricultural Research: 24–28.

Vines RA. 1960. Trees, shrubs, and woody vines of the Southwest. Austin: University of Texas Press. I $104~\rm p.$

Menispermaceae—Moonseed family

Menispermum canadense L.

common moonseed

Kenneth A. Brinkman and H. M. Phipps*

Drs. Brinkman and Phipps retired from the USDA Forest Service's North Central Research Station


Growth habit, occurrence, and use. Common moon-seed—*Menispermum canadense* L.—is a climbing woody vine growing to a height of 3.6 m (Rehder 1940) that is capable of spreading from underground stems (Wyman 1949). It is native from Quebec and western New England to southeastern Manitoba, south to Georgia, Alabama, and Oklahoma (Fernald 1950). The plants are seldom eaten by livestock (Van Dersal 1938), but the fruits are of value to wildlife, although reportedly poisonous to humans (Kingsbury 1964). This species has been cultivated since 1646 for its attractive foliage and fruit (Rehder 1940).

Flowering and fruiting. The dioecious flowers appear from May to July and the bluish-black drupes ripen from September to November (Grimm 1966; Redher 1940). The seeds are flattened stones in the form of a crescent or ring (figures 1 and 2).

Collection of fruits and seed extraction. Fruits may be collected from September to November (Rehder 1940). Seeds may be extracted by washing the macerated fruits in water. One sample showed 16,758 seeds/kg (7,600/lb) (Brinkman and Phipps 1974).

Germination. Stratification of one seedlot at 5 °C for 60 days resulted in 65% germination in 11 days and 98% in 26 days. An unstratified seedlot showed germination of 83% in 28 days and 92% in 60 days (Brinkman and Phipps 1974). Germination was tested in sand under light at alternating temperatures of 30 (day) and 20 °C (night).

Figure I—Menispermum canadense L., common moonseed: fruit (**top**) and seeds (**bottom**).



Nursery practice. Common moonseed is propagated readily by seeds stratified and sown in the spring or planted as soon as ripe (Bailey 1935). Vegetative propagation also is possible from cuttings.

References

Bailey LH. 1935. The nursery manual, a complete guide to the multiplication of plants. 22nd ed. New York: Macmillan. 456 p.

Brinkman KA, Phipps HM. 1974. *Menispermum*, common moonseed. In: Schopmeyer CS, tech coord. Seeds of woody plants in the United States. Agric. Handbk. 450. Washington, DC: USDA Forest Service: 537–538.

Fernald ML. 1950. Gray's manual of botany. 8th ed. New York: American Book Co. 1632 p.

Grimm W.C. 1966. Recognizing native shrubs. Harrisburg, PA: Stackpole Books. 319 p.

Kingsbury JM. 1964. Poisonous plants of the U.S. and Canada. Englewood Cliffs, NJ: Prentice-Hall. 626 p.

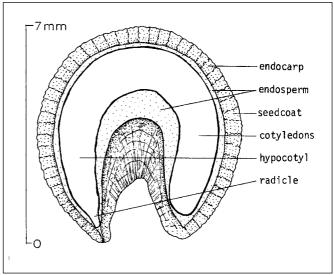
Rehder A. 1940. Manual of cultivated trees and shrubs. 2nd ed. New York: Macmillan. 2996 p.

Van Dersal WR. 1938. Native woody plants of the United States: their erosion-control and wildlife values. Misc. Pub. 303. Washington, DC: USDA Forest Service. 362 p.

Wyman D. 1949. Shrubs and vines for American gardens. New York: Macmillan. 442 p.

*Note: Review of the literature by Jill R. Barbour, germination specialist at the USDA Forest Service's National Seed Laboratory, Dry Branch, Georgia, found no new information.

Figure 2—Menispermum canadense L., common moonseed: longitudinal section through a seed.



Oleaceae—Olive family

Menodora scabra Gray rough menodora

Stanley L. Krugman and John C. Zasada

Dr. Krugman retired from the World Bank and the USDA Forest Service's Research and Development National Office, Washington, DC; Dr. Zasada retired from the USDA Forest Service's North Central Research Station

Growth habit, occurrence, and use. Rough menodora—*Menodora scabra* Gray—is a low herbaceous to woody shrub 0.2 to 0.8 m in height. It is native to dry rocky areas and desert grasslands from 462 to 2,155 m in southern California, Arizona, New Mexico, western Texas, Colorado, and Utah (Munz and Keck 1965; Vines 1960). It provides browse for livestock and game animals (Krugman 1974). Due to the type of habitat in which it is usually found, it should grow on strip-mined land (Sabo and others 1979). The genus *Menodora* is represented by 14 species in North America (Turner 1991). Rough menodora is recommended for use as a rock garden plant.


Flowering and fruiting; seed collection and storage. The yellow, often showy flowers of rough menodora appear from May through August (Krugman 1974; Vines 1960). The fruit, a bispherical thin-walled capsule with 2 seeds in each cell, ripens in September to November. Seeds are dispersed during October and November (Krugman 1974; Munz and Keck 1965; Vines 1960). Seeds should be collected from September to November (Krugman 1974). The mature seeds are about 4 to 5 mm in length and 3 mm wide,

flat greenish to brownish with a yellowish narrow wing (figures 1 and 2) (Munz and Keck 1965; Vines 1960).

Good seedcrops of rough menodora usually occur annually (Krugman 1974). The number of cleaned seeds per weight in 2 samples was 224,000 and 246,000/kg (102,000 and 112,000/lb). Vines (1960) reported that purity of seedlots was 41% and soundness 98%. Storage in a dry place at room temperature has been satisfactory.

Germination. Sabo and others (1979) reported that germination occurred at alternating and constant temperatures between 14 to 40 °C. The best germination (about 80%) was under alternating temperature regimes of 24 °C for 8 hours and 17 °C for 16 hours and 17 °C for 8 hours and 24 °C for 16 hours. The mean day of germination varied from to about 6 to 10 days under these temperature regimes. Light was not required for germination. Percentage and rate of germination of showy menodora—*M. longiflora* Gray—a

Figure 2—*Menodora scabra*, rough menodora: longitudinal section through a seed.



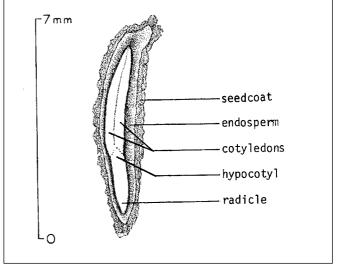


Figure I—Menodora scabra, rough menodora: seed.

related sub-shrub, was improved by acid scarification. However, at a temperature regime of 30/20 °C, 60% of unscarified seeds germinated. Germination rate of scarified seeds increased with increasing temperature up to 30/20 °C but declined at warmer temperatures. Seeds of showy menodora germinated in the dark, but both germination rate and germination percentage were greater in a light regime with 12 hours light (Fulbright and Flenniken 1986).

References

- Fulbright TE, Flenniken KS. 1986. Effects of temperature and presowing treatments on showy menodora seed germination. Journal of Range Management 39(4): 310–313. Krugman SL. 1974. *Menodora scabra* A. Gray, rough menodora. In:
- Schopmeyer CS, tech. coord. Seeds of woody plants in the United States: Agric. Handbk. 450. Washington, DC: USDA Forest Service: 539. Munz PA, Keck DD. 1965. A California flora. Berkeley: University of

California Press. 1681 p.

- Sabo DG, Johnson GV, Martin WC, Aldon EF. 1979. Germination requirements of 19 species of arid land plants. Res. Pap. RM-210. Fort Collins, CO: USDA Forest Service. 23 p.
- Turner BL. 1991. An overview of the North American species of Menodora. Phytologia 71(5): 340-356.
- Vines RA. 1960. Trees, shrubs, and woody vines of the Southwest. Austin: University of Texas Press. I 104 p.

Taxodiaceae—Redwood family

Metasequoia glyptostroboides Hu & W.C. Cheng

John P. Sloan and LeRoy C. Johnson

Mr. Sloan is at the USDA Forest Service's Lucky Peak Nursery, Boise, Idaho; Mr. Johnson retired from the USDA Forest Service's Pacific Southwest Forest and Range Experiment Station

Growth habit, occurrence, and use. Dawn-redwood—*Metasequoia glyptostroboides* Hu & W.C. Cheng—is the only known living example of its genus (Hu and Cheng 1948). It is often called a "living fossil" because until 1946 it was known only from the fossil record (Hu 1948; Merrill 1945; Shao 1982). The natural range is quite restricted: a few trees are found near the village of Mo-tao-chi in eastern Szechuan Province and the bulk of the native groves are found in Shui-hsa-pa Valley (south of Mo-tao-chi) in the northwestern corner of Hupeh Province, People's Republic of China (Chu and Cooper 1950; Shao 1982). It has been introduced to many other parts of China, as well as the United States and Europe, for a total of 50 other countries (Shao 1982).

Since its introduction into the United States in 1948, this deciduous conifer has mostly been planted as an ornamental, especially at museums and in arboreta. The wood is soft, weak, and brittle, so it has little value as a source of lumber (Wyman 1968), although it is used for building timbers in China (Shao 1982). Pulping characteristics are similar to, and its fibers are stronger than, southern pines (Wyman 1968). In the United States, Wyman (1968) reported height growth was as much as 18 m in 20 years. In China, Shao (1982) described 4-year-old dawn-redwood trees averaging 7 m tall and 11 cm dbh. In its natural range, dawn-redwood grows in the submontane zone at elevations between 100 and 1500 m. The species is hardy in Massachusetts, where the winter temperatures may drop to -34 °C, and thrives in Placerville, California, where summer temperatures often exceed 35 °C and there is usually no summer rainfall (Johnson 1974).

Geographic races. Although great phenotypic diversity exists between planted trees, no geographic races are known to exist. Several cultivars have been described (Broekhuizen and Zwart 1967; DeVos 1963). Of the 6 trees growing at the USDA Forest Service's Institute of Forest Genetics at Placerville, California, half are of the normal single-stemmed conifer shape and the others are bush-shaped with no single branch showing dominance. Johnson

(1974) speculates that some of the seeds may have come from self-pollinated trees. According to Shao (1982), dawn-redwood shows a strong apical dominance and produces a straight stem.

Flowering and fruiting. Dawn-redwood is monoecious. Trees that produce female cones begin to do so several years before trees of the same age produce male cones (Em 1972; Li 1957; Wyman 1968). Female trees do not begin to produce seeds until they are 25 to 30 years old and bear heavily until they are 40 to 60 years old, when production diminishes (Shao 1982).

Male cone buds form in leaf axis or on branch tips and become visible in the fall just prior to leaf drop. At this time, they are about 2.5 mm long. Female cones are borne singly, opposite along branches (rarely terminal). Male and female buds begin to grow in late January and are readily seen by early- or mid-February. Pollination takes place in March before the tree puts on needles (Hwa 1945, 1948). This early emergence of the cones makes them susceptible to late winter frosts, which can destroy the cone crop.

Male cone buds are 4 to 6 mm long when closed and 6 to 10 mm long when expanded and shedding pollen. Each staminate strobilus has 20 to 30 distichously arranged microsporophylls with 3 microsporangia per sporophyll. Pollen grains are wingless and covered with a sticky substance that causes them to clump together in masses (Johnson 1968). Female cones have 16 to 26 distichously arranged scales, with 5 to 8 seeds per scale. Mature cones are pendulous (with a 10- to 30-mm peduncle), subquadrangular, and shortly cylindrical; they ripen the same year they are pollinated. Cones ripen in early December and shed their seeds in late December and early January.

Collection, extraction, and storage. Mature cones are light brown, but color is not a good indication of ripeness. Cones should be collected late in the year just before they begin to open. Cones picked when they first turn from green to light brown do not open and the scales must be pried apart. But cones picked when the scales naturally begin to separate will readily open with 1 to 2 weeks of dry-

ing at room temperature. Tumbling is necessary because some seeds are firmly welded to the scales. Because seed wings are minute, de-winging is unnecessary (Johnson 1974).

Seedcoats of dawn-redwood are thin and fragile. Seeds with wings attached are light brown, 5 to 6 mm long, 2 to 4 mm wide, obovate (rarely orbicular-oblong), and notched at the apex (figure 1) (Johnson 1974; Nakai and Furuno 1974). Wings are adnate and appear as tegumentary extensions of the seed (Sterling 1949). Average weight per seed is 8 mg (0.0003 oz) (Nakai and Furuno 1974). Nakai and Furuno (1974) found an average of 70 to 90 seeds per cone, with a range of 50 to 110. One kilogram of cones contains 430,00 to 560,000 seeds (1 lb contains 195,000 to 254,000 seeds) (Shao 1982). Dawn-redwood often produces a high proportion of hollow seeds (CDF 1977). Presumably, seeds can be stored in the same manner as those of other genera in Taxodiaceae such as redwood (Sequoia) and arborvitae (Thuja). Storage of dry seeds in airtight containers at 1 to 4 °C has been satisfactory for these genera (Johnson 1974).

Mechanical separation of seeds is not recommended. Hollow (figure 1) and filled seeds can be identified with x-radiography, but a simpler and more efficient method is to use a light table. The seeds should be scattered 1-layer thick on a light table and then back-lit with the room lights off. The hollow seeds can be picked out with tweezers. However, this method is feasible only on a small scale. If large quantities of seeds become available, all seeds should be stored and then sown, making allowances for seed-fill when the seeding rate is calculating (Johnson 1974).

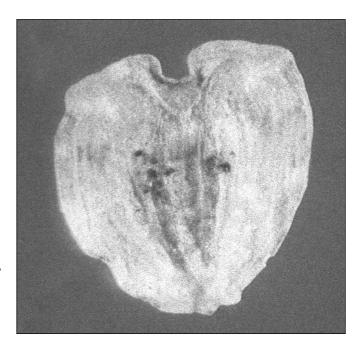
Germination and nursery practice. Seeds of dawn-redwood do not require chilling (Johnson 1968; Shao 1982; Smith 1950). Germination takes 4 to 8 days (Nakai and Furuno 1974) and is epigeal. After germination, the seedcoat sheds in 3 to 5 days, exposing the cotyledons (Johnson 1974). There are no official testing prescriptions for this species.

Seeds sown directly on soil and mulched with fine sand or Sponge Rok® begin germinating within 5 days (Johnson 1968). During the first 5 weeks of growth, the tender succulent seedlings are particularly susceptible to damping-off (Johnson 1974; Shao 1982). Losses can be minimized by sowing on heat-sterilized or fumigated soil. Young seedlings thrive in high humidity like that found in a greenhouse equipped with automatic overhead sprinklers. In hot climates the young seedlings should be shaded during the first growing season (Johnson 1974).

Because seeds of dawn-redwood are scarce, the species is often propagated from cuttings. Although cuttings are very easy to root (Johnson 1968; Mirov and Blankensop

1955; Shao 1982), growing stock can be produced faster from seeds than from cuttings (Johnson 1974). Cuttings root best when they are taken in early summer through late fall. Rooting is promoted by treatment with 50 ppm of α -naphthalene acetic acid (NAA). Rooting capability of cuttings decreases with increasing age of the mother plant (Shao 1982).

Figure 1—Metasequoia glyptostroboides, dawn-redwood: filled seed.



References

Broekhuizen JT, Zwart FN. 1967. A contribution to the knowledge of *Metasequoia glyptostroboides* [English summary]. Agric. Comm. 10. Wageningen, The Netherlands: University of Wageningen Institute of Forest Resources: 439–463.

CDF [China Department of Forestry, Nanking College of Forest Products]. 1977. A preliminary observation on the flowering and seed development of Metasequoia glyptostroboides Hu et Cheng. Acta Botanica Sinica 19(4): 252–256.

Chu K, Cooper WS. 1950. An ecological reconnaissance in the native home of Metasequoia glyptostroboides. Ecology 31(2): 260–275.

DeVos F. 1963. *Metasequoia glyptostroboides* 'National'. American Horticulture Magazine 42(3): 174–177.

Em H. 1972. Metasequoia glyptostroboides and its growth in the Skopje basin. Sumarstvo 24:5–15.

Hu H. 1948. How Metasequoia, the "living fossil," was discovered. Journal of the New York Botanical Garden 49(585): 201–207.

Hu H, Cheng W. 1948. On the new family Metasequoiaceae and on Metasequoia glyptostroboides, a living species of the genus Metasequoia found in Szechuan and Hupeh. Bulletin of Fan Memorial Institute of Biology NS1(2): 153–161.

Hwa CT. 1945. UCB. M 186893. [Herbarium Specimen] Metasequoia glyptostroboides. Shui-hsa-pa Valley, 3550 ft. March 10, 1945.

Hwa CT. 1948. UCB. M 186884. [Herbarium Specimen] Metasequoia glyptostroboides. In ravine; tree. Li-Chuan, Shui-hsa-pa Valley, 3500 ft. Hupeh Province. March 10, 1948.

- Johnson LC. 1968. Crossability of Metasequoia glyptostroboides. Genetics Res. File 36105. Placerville, CA: USDA Forest Service, Pacific Southwest Forest and Range Experiment Station. Institute of Forest Genetics.
- Forest and Range Experiment Station, Institute of Forest Genetics.

 Johnson LC. 1974. *Metasequoia glyptostroboid*es Hu and Cheng, dawn redwood. In: Schopmeyer CS, tech. coord. Seeds of woody plants in the United States. Agric. Handbk. 450. Washington, DC: USDA Forest Service: 540–542.
- Li H. 1957. The discovery and cultivation of Metasequoia. Morris Arboretum Bulletin 5(4): 49–53.
- Merrill ED. 1945. Metasequoia, another "living fossil." Arnoldia 5(1): 1–5. Mirov NT, Blankensop CM. 1955. A note on rooting cuttings of dawn redwood. Journal of the California Horticulture Society 20(1): 9–10.
- Nakai I, Furuno T. 1974. Flowering and fruiting in *Metasequoia*. Journal of Japanese Forestry Society (Nihon Ringakkai Shi) 56(8): 294–296.
- Shao QH. 1982. Silviculture of some important trees species in China. Allgemeine Forst Zeitschrift 11: 314–315.
- Smith CM. 1950. Notes on seeds and seedlings of M[e]tasequoia glyptostroboides. New Zealand Journal of Forestry 6(2): 145–148.
- Sterling C. 1949. Some features in morphology of *Metasequoia*. American Journal of Botany 36(6): 461–471.
- Wyman D. 1968. *Metasequoia* after twenty years in cultivation. Arnoldia 25(10/11): 113–123.

Rubiaceae—Madder family

Mitchella repens L. partridgeberry

Kenneth A. Brinkman, G. G. Erdmann, and Jill R. Barbour

Drs. Brinkman and Erdmann retired from the USDA Forest Service's North Central Forest Experiment Station; Ms. Barbour is a germination specialist at the USDA Forest Service's National Seed Laboratory, Dry Branch, Georgia.

Growth habit, occurrence, and use. Partridgeberry—Mitchella repens L., also called two-eyed berry or running-fox—is an evergreen vine or herb with fruit valuable as food for birds, raccoons (Procyon lotor), and red foxes (Vulpes vulpes) (Van Dersal 1938). The natural range is from Texas to Florida, north to southwest Newfoundland, and west to Ontario and Minnesota (Fernald 1950). This attractive plant was introduced into cultivation in 1761 and is often used in rock gardens (Rehder 1940).

Flowering and fruiting. The distylous flowers appear from June to August and can be separated into 2 genetic compatibility groups (Rehder 1940). Plants with short-styled flowers ("thrums") have exserted stamens 15 mm above the ovary and stigmas 10 mm above the ovary; whereas plants with long-styled flowers ("pins") have stamens 11 mm above the ovary and exserted stigmas 16 mm above the ovary (Ganders 1975). The only pollinations that are compatible are those between anthers and stigmas of the same height, that is, between pin and thrum and thrum and pin. The genetic control is by a single gene (S), with thrums the heterozygotes (Ss) and pins the recessive homozygotes (ss) (Allard 1960). Thrums contribute more than three-quarters of all genes transmitted through ovules, and pins more than three-quarters of all genes transmitted through pollen (Hicks and others 1985). Pins and thrums contribute almost equally to gene flow via pollen and ovules.

The flowers occur in pairs on a short peduncle with the base of the calyces fused. Each flower has 1 style and 4 stamens (Fernald 1950). Fruit-set occurs when both flowers of a pair have been pollinated. Bumble bees (*Bombus* spp.) are the principal pollinators of partridgeberry. They fly around a patch of partridgeberry for a mean of 2.3 ± 2.3 minutes, visiting 34 ± 43 inflorescences per minute (Hicks and others 1985).

Fruits are scarlet drupaceous berries 7 to 10 mm wide that ripen in July but usually persist overwinter (Petrides 1958). The maximum number of seeds that a single full

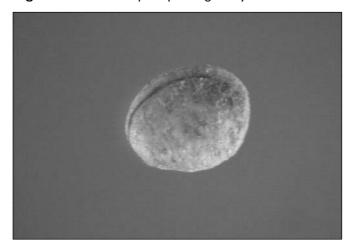
berry may contain is 8 (Hicks and others 1985). The level of natural fruit-set is near 100% for both pins and thrums. In a flowering study in North Carolina, the overall fruit-set level for pins and thrums was 100%, whereas in New York, the fruit-set was 96.1% for pins and 86.5% for thrums (Hicks and others 1985). A Massachusetts study revealed fruit-set values of 96.8% for pins and 96.3% for thrums (Keegan and others 1979).

Collection of fruits; extraction and storage of seeds.

Partridgeberry fruits may be picked in late fall. Fruits should be macerated in water and screened to remove the seeds (figures 1 and 2). About 45 kg (100 lb) of fruit yield about 5.4 kg (12 lb) of cleaned seeds (Swingle 1939). Two samples averaged 427,770 seeds/kg (194,000/lb); 98% of the seeds were sound after cleaning (Brinkman and Erdmann 1974; Swingle 1939). Seeds are orthodox in storage behavior and can be stored for some time in sealed containers at low temperature.

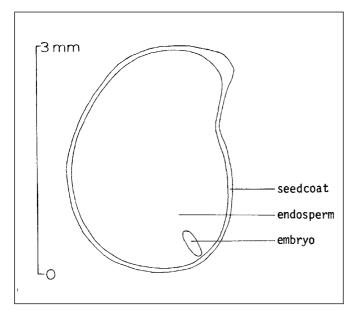
Germination tests. Partridgeberry seeds have internal dormancy, but this can be overcome by 150 to 180 days of stratification at 5 °C (Barton and Crocker 1945). No data are available on results of germination tests.

Figure I — Mitchella repens, partridgeberry: seed



Nursery practice. Seeds of many other species exhibiting embryo dormancy germinate satisfactorily when sown in the fall, so partridgeberry probably can be handled in the same way. Mulching overwinter should reduce drastic temperature changes and maintain adequate moisture.

Figure 2—*Mitchella repens*, partridgeberry: longitudina section through a seed.



References

- Allard RW. 1960. Principles of plant breeding. New York: John Wiley and Sons. 485 p.
- Barton LV, Crocker W. 1945. Twenty years of seed research. London: Faber and Faber. 148 p.
- Brinkman KA, Erdmann GG. 1974. *Mitchella repens* L., partridgeberry. In: Schopmeyer CS, tech. coord. Seeds of woody plants in the United States. Agric. Handbk. 450. Washington, DC: USDA Forest Service: 543.
- Fernald ML. 1950. Gray's manual of botany. 8th ed. New York: American Book Co. 1632 p.
- Ganders FR. 1975. Fecundity in distylous and self-incompatible homostylous plants of *Mitchella repens* (Rubiaceae). Evolution 29(1): 186–188.
- Hicks DJ, Wyatt R, Meacher TR. 1985. Réproductive biology of distylous partridgeberry, *Mitchella repens*. American Journal of Botany 72(10): 1503–1514.
- Keegan CR, Voss RH, Bawa KS. 1979. Heterostyly in Mitchella repens (Rubiaceae). Rhodora 81: 567–573.
- Petrides GA. 1958. A field guide to trees and shrubs. Boston: Houghton Mifflin. 431 p.
- Rehder A. 1940. Manual of cultivated trees and shrubs. 2nd ed. New York: Macmillan. 996 p.
- Swingle CF, comp. 1939. Seed propagation of trees, shrubs, and forbs for conservation planting. SCS-TP-27. Washington, DC: USDA Soil Conservation Service. 198 p
- Van Dersal WR. 1938. Native woody plants of the United States: their erosion-control and wildlife values. Misc. Pub. 303. Washington, DC: USDA. 367. p.

Moraceae—Mulberry family

Morus L.

mulberry

Jill R. Barbour, Ralph A. Read, and Robert L. Barnes

Ms. Barbour is a germination specialist at the USDA Forest Service's National Seed Laboratory, Dry Branch, Georgia; Dr. Read retired from the USDA Forest Service's Rocky Mountain Research Station; Dr. Barnes retired from the USDA Forest Service's Southeastern Forest Experiment Station

Growth habit, occurrence, and use. The mulberry genus—Morus—comprises about 12 species of deciduous trees and shrubs native to temperate and subtropical regions of Asia, Europe, and North America (Rehder 1956). Seeds of 2 native species and 2 naturalized species are described here (table 1). White (sometimes called "Russian") mulberry was introduced to the United States by Mennonites from Russia in 1875. The United States Prairie States Forestry Project planted an average of over 1 million trees of this species annually from 1937 through 1942 for windbreaks in the Great Plains from Nebraska to northern Texas (Read and Barnes 1974). The high drought resistance of white mulberry makes it well suited for shelterbelt planting (Read and Barnes 1974).

There are 2 mulberries indigenous to North America. Littleleaf mulberry occurs in Arizona, New Mexico, Oklahoma, Texas, and Mexico and has not been cultivated (table 1). Red mulberry has a wide range that covers most of the eastern United States, Great Lakes region, and the southern Great Plains. Though once common, red mulberry is decreasing over its range, possibly because of an unidenti-

fied bacterial disease (Moore and Thomas 1977). Its place is being taken by the introduced and naturalized white mulberry (Core 1974).

White mulberry is highly prized in Asia for its leaves, which are eaten by the silkworm—*Bombyx mori* L. The 7 or more forms and varieties of white mulberry differ in their relative drought resistance and in chromosome number and may be climatic races. Both white and red mulberry are diploids (2n=2x=28), but black mulberry has a high polyploidy level (2n=22x=308) (Ottman 1987).

Mulberries are valuable as food for birds and animals. Up to 18 bird species have been recorded eating the fruit in northeastern Kansas, with catbirds (*Dumetella carolinensis*) and robins (*Turdus migratorius*) consuming the most fruit (Stapanian 1982). Opossums (*Didelphis virginiana*), raccoons (*Procyon lotor*), fox squirrels (*Sciurus niger*), and eastern gray squirrels (*S. carolinensis*) eat the fruit in appreciable amounts, and cottontail rabbits (*Sylvilagus floridanus*) feed on the bark in winter (Core 1974).

All the mulberry species have white sap that contains latex (Hora 1981). The heartwood is durable, making it

| Scientific name & synonyms | Common name(s) | Occurrence |
|--|---|--|
| M. alba L. M. alba var. tatarica (L.) Ser. | white mulberry, Russian mulberry, silkworm mulberry | China; naturalized in Europe & North America |
| M. microphylla Buckl. | littleleaf mulberry, Texas mulberry, mountain mulberry | Arizona, New Mexico, Oklahoma, Texas, & Mexico |
| M. nigra L. | black mulberry, Persian mulberry | Iran; widely cultivated in Europe |
| M. rubra L. | red mulberry | Vermont & Massachusetts to New York, extreme S Ontario, Michigan, & Wisconsin, SE Minnesota, SE Nebraska, central Kansas, W Oklahoma, central Texas, E to S Florida |

usable for fenceposts. Other specialty products include farm implements, cooperage, furniture, interior finish, and caskets (Burns and Honkala 1990).

Flowering and fruiting. Mulberry plants are normally dioecious, but they can also be monoecious on different branches of the same plant. The pendulous pistillate (female) and staminate (male) catkins are arranged on spikes and appear in April and May (Rehder 1956). The pistillate catkins in white mulberry are 0.5 to 2 cm long and staminate catkins are 2.5 to 4 cm long (FNAEC 1997; Radford and others 1968). The pistillate catkins in red mulberry are 1 to 3 cm long and the staminate catkins are 3 to 5 cm long (Radford and others 1968).

The green, female flowers have 4 sepals, 1 pistil that is 2-parted at the top, and a 2-locular ovary positioned above the floral organs. The ovary is about 2 mm long (Radford 1968). The style in white mulberry is red-brown and 0.5 to 1 mm long; the styles in red and littleleaf mulberries are whitish and about 1.5 mm long (FNAEC 1997). All mulberries have hairy stigmas. On the average, 44% of the pistillate inflorescences are parthenocarpic, with seedless fruits being somewhat smaller than seeded fruits (Griggs and Iwakiri 1973). Some varieties—such as Illinois everbearing mulberry, a cross between red and white mulberries—do not produce seeds (Reich 1992).

The male flowers are green tinged with red and have 4 sepals and 4 stamens; the filiform filaments vary from 2.7 mm in white mulberry to 3 to 3.5 mm in red mulberry (FNAEC 1997). The anthers open longitudinally (Fernald 1970). The sepals are pubescent and vary from 1.5 mm long in white mulberry to 2 to 2.5 mm in red mulberry (FNAEC 1997).

According to Griggs and Iwakiri (1973), the mulberry ovary is similar to that of other fleshy drupaceous fruits both morphologically and in growth pattern; therefore, the seed should be classified as a drupelet rather than an achene or nutlet. In the development of the mulberry fruit, the calyx adheres to the ovary and becomes an accessory part of the drupelet.

The multiple fruit is composed of many small, closely appressed drupelets (figure 1). Cultivated fruits are about 2 cm long, but fruits from native-grown trees are usually less than 1 cm long and have a cylindrical shape (Hora 1981). White mulberry fruits measure 1.5 to 2.5×1 cm, littleleaf mulberry fruits, 1 to 1.5 cm long, and red mulberry fruits, 1.5 to 6×1 cm (FNAEC 1997).

Red mulberry bears on the average 50 multiple fruits per branch and yields about 8.6 fruits/g or 8,600 fruits/kg (3,900 fruits/lb) (Burns and Honkala 1990; Griggs and Iwakiri

Figure I—Morus, mulberry: fruit and leaves of M. alba, white mulberry (**left**) and M. rubra, red mulberry (**right**).



1973; Halls 1973). Mature trees can produce about 3.7 hl (10 bu) of fruit (Reich 1992). Open-grown trees produce up to about 7 times the amount of fruits per plant than do trees growing in the understory (Halls 1973).

Each fruit contains a dozen or more small drupelets (figures 2 and 3) that have thin, membranous coats and endocarps (stones) (Griggs and Iwakiri 1973). White mulberry yields about 10.7 to 32.0 drupelets per fruit, whereas red mulberry yields 10.7 to 30.0 drupelets per fruit (Stapanian 1982). Red mulberry seeds ("stones") are 2.8 mm long and 1.8 mm wide, white mulberry seeds are 2 to 3 mm long, and littleleaf mulberry seeds are about 2 mm long (FNAEC 1997). Red and littleleaf mulberry seeds are yellowish, whereas white mulberry seeds are light brown. Seed yield is up to 22 g/tree for open-grown plants and up to 3 g/tree for understory plants (Halls 1973). Seed embryos are curved, with cotyledon tips nearly touching the radicle (figure 3).

Fruits ripen and drop from the trees during the months of June to August (table 2), though they are often dispersed by birds and animals. Fruiting season can be extended by applying plenty of water during the summer months (Reich 1992). Varieties differ in size and color of ripe fruit (figure 1 and table 3) and vary in taste from insipid to sweet. The fruits stain everything they touch, so that planting mulberries along patios, sidewalks, driveways, and parking lots is NOT recommended (Reich 1992). Large fruit crops appear nearly every year on white mulberry in the Great Plains (Read and Barnes 1974) (table 3). Seed bearing begins at about 5 years of age for white mulberry, 2 years for opengrown red mulberry, and 4 years for red mulberry in the understory (table 3) (Halls 1973). In forest stands, optimum

Figure 2—*Morus alba*, white mulberry: longitudinal section through a seed.

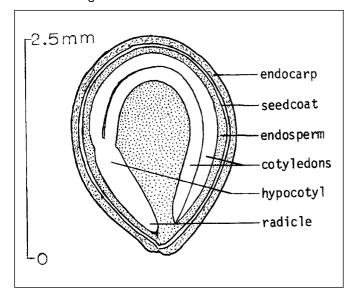


Figure 3—Morus rubra, red mulberry: cleaned seeds.



seed-bearing age is 30 to 85 years; the maximum being 125 years (Lamson 1990).

Collection of fruits. Before the fruits are collected, fruits from every tree should be sampled and checked, because mulberry fruits can develop without seeds. Ripe mulberry fruits may be collected by stripping, shaking, flailing, or waiting for them to fall from the tree onto a ground cloth. Fruits should be collected as soon as most are ripe to avoid loss to birds and animals. Seedlots of red mulberry fruits collected 4 to 5 days after falling yielded 89% germination, whereas seeds from fruits collected 1 to 2 weeks after falling reduced germination to 73% (Huffman 1996). Soaking red mulberry seeds in water for 48 and 72 hours reduced germination to 56 and 33%, respectively, making it advisable to not soak seeds for more than 24 hours (Huffman 1996). Seedlots from white mulberry fruits collected in early July that were cleaned and sown immediately showed 75% germination (Dirr and Heuser 1987). Fresh fruits, placed in tubs, can be stored in a cooler at 3 to 5 °C for up to 2 weeks without harming the seeds. Forty-five kilograms (100 lb) of fresh fruit of either species yields from 0.9 to 1.4 kg (2 to 3 lb) of clean seeds (Read and Barnes 1974) (table 4).

Extraction and storage of seeds. Fresh fruits are usually soaked in water and run through a macerator, where pulp and empty seeds are skimmed or floated off. If the fruits are not sufficiently ripe, soaking them in water for 24 hours will aid in the maceration. Fermentation at moderate indoor temperatures for 1 to 2 days before maceration facilitates extraction and improves viability of white mulberry seeds (Taylor 1941). A more efficient method is to spread the fruits on a clean floor, allow them to soften at room temperature for 4 to 5 days and then run them through a seed macerator with the water adjusted so that only the pulp goes through (the plate should be adjusted to 4 mm) (Engstrom

| Species | Location | Flowering | Fruit ripening |
|----------------|----------|-----------|----------------|
| M. alba | E US | May | July-Aug |
| | Nebraska | May | June-Aug |
| | Oklahoma | Apr | Late May–June |
| M. microphylla | SW US | Apr-May | June-Aug |
| M. rubra | E US | Apr-May | June-Aug |

| | Height at Year f | | Minimum seed-bearing | Years between | Fruit ripeness criteria | | |
|----------------|------------------|------------|----------------------|------------------|-------------------------|--------------------------------|--|
| | maturity (m) | cultivated | age (yr) | large crops | Preripe color | Ripe color | |
| M. alba | 3–14 | 1700s | 5 | _ | White | White, pinkish, or purplish | |
| M. microphyllo | a 7.5 | _ | _ | _ | Dark green | Red, purple, or black | |
| M. nigra | 10 | 1548 | _ | Yearly | Greenish red | Purple to black | |
| M. rubra | 12 | 1629 | 10 | 2–3 | _ | Dark red, dark purple to black | |

1969). The now-clean seeds remain. Small samples may be cleaned by rubbing the fruits gently through a 2.4-mm (#6) round-hole screen and floating off the pulp (Read and Barnes 1974). A 1% lye solution can be used to remove any sticky pulp left on the seeds after maceration.

Cleaned seeds should be spread to air-dry in the shade, then cleaned by fanning before storage or use. Lightweight trash and seeds can be removed with a gravity table (Myatt and others 1991). Subfreezing temperatures of -23 to -18 °C are recommended for storage of dry mulberry seeds (Engstrom 1969). Numbers of seeds per weight are listed in table 4.

Pregermination treatments. Germination of untreated seeds in the laboratory may vary greatly because part of each collection may consist of seeds with dormant embryos and impermeable seedcoats (Read and Barnes 1974). Engstrom (1969) found that some seeds that had no pretreatment—but were extracted from fruits that were fermented before the seeds were extracted—did germinate completely under light at low night and high day temperatures. Fresh seeds sown in the fall are usually not pretreated (Lamson 1990). For spring-sowing, stratification in moist sand at 0.6 to 5 °C for 30 to 120 days has improved germination (Afanasiev 1942; Core 1974; Lamson 1990; Read and Barnes 1974; Taylor 1941).

Germination tests. The International Seed Testing Association (ISTA 1999) recommends testing mulberry seeds on top of moist blotters for 28 days at diurnally alternating temperatures of 30 °C (day) for 8 hours and 20 °C (night) for 16 hours. No pretreatment is stipulated in the rules. Germination is epigeal. Red mulberry requires light to germinate under laboratory conditions (Dirr and Heuser 1987). Germination values of red mulberry seedlots obtained from official laboratory tests vary greatly. The germination after 30 days of cold moist stratification was 88% with 95% full seeds; germination after 60 days of cold moist stratification was 1 to 66% and after 90 days it was 3 to 68% (USDA FS 2002).

Tests on pretreated seeds run on wet absorbent paper, wet sand, and mixtures of sand and peat at the same temperature regime for 15 to 45 days with a daily light period of 8 to 16 hours resulted in germination ranging from 20 to 92% (Heit 1968; Read and Barnes 1974; Taylor 1941). In a laboratory study of seeds planted in sand, red mulberry seeds exhibited very high seedling emergence at 25 °C under moderate moisture conditions (4 to 20%) but did not germinate at 5 or 10 °C (Burton and Bazzaz 1991). Seedling emergence was calculated as 75% of the final emerging seedlings divided by the number of days required to achieve 75% emergence (Burton and Bazzaz 1991).

Nursery practice. In fall or spring, properly pretreated mulberry seeds mixed with sand may be broadcast or sown in drills. Rows can be drilled 20 to 30 cm (8 to 12 in) apart, with 164 seeds/m (50/ft) of row, and barely covered with soil. In Oklahoma, white mulberry is sown with 65 to 82 viable seeds/m (20 to 25/ft) in a 7.5- to 10-cm (3- to 4-in) band to produce 33 usable seedlings/m (10/ft) (Engstrom 1969). One Nebraska nursery uses a seedling density of 197 to 262/m of drill (60 to 80/ft) (Korves 1969). Freshly harvested and processed white mulberry seeds have been successfully hand-sown in July at 312 seeds/m² (29 seeds/ft²), lightly raked, rolled, and then covered with straw mulch: germination occurred 2 weeks later (Peaslee 2002).

Beds should be mulched with straw, leaves, or burlap and kept moist until germination begins. Beds should be half-shaded for a few weeks after germination, which usually begins 1 to 2 weeks after spring-sowing (Dirr and Heuser 1987). Twelve to 50% of the seeds of white mulberry should produce usable seedlings. One-year-old seedling stock is used for field planting; seedlings should be dug about 25 cm (10 in) deep with a very sharp blade—main roots are rather stout and tough (Engstrom 1969).

Bacterial canker can be serious threat to white mulberry seedlings in the southern Great Plains; however, treatment of soil with formaldehyde solution before seeding has provided

Table 4—Morus, mulberry: seed yield data

| Seeds (| χI. | .000 |)/weight |
|---------|-----|------|----------|
| | | | |

| | | Occus (XI, | oog, weight | | _ | |
|----------|-----------|------------|-------------|---------|---------|--|
| | R | Range | | Average | | |
| Species | /kg | /lb | /kg | /lb | Samples | |
| M. alba | 286–770 | 130–350 | 517 | 235 | 18+ | |
| M. rubra | 440–1,100 | 200–500 | 792 | 360 | 4 | |

Sources: Engstrom and Stoeckler (1941), Read and Barnes (1974), Swingle (1939).

adequate control. Mulberry seedbeds should not be located near older mulberry trees (Davis and others 1942). Damping-off may occasionally be a problem, but losses are usually minimal, probably due to nursery cultural methods presently used (Wright 1944). Fungal leaf-spot caused by *Cercospora* spp. and *Mycosphaerella mori* (Fuckel.) E.A. Wolf, as well as bacterial leaf-spot caused by *Pseudomonas mori* (Boy. & Lamb.) Stev. may cause damage.

Mulberries are easy to root from summer softwoods; June and July are optimum months (Dirr and Heuser 1987). When mid-July cuttings were treated with 8,000 ppm IBA in talc and stuck into sand, 100% rooted in 3 weeks (Dirr and Heuser 1987).

References

Afanasiev M. 1942. Propagation of trees and shrubs by seed. Circ.C106. Oklahoma Agricultural Experiment Station. 43 p.

Burton PJ, Bazzaz FA. 1991. Tree seedling emergence on interactive temperature and moisture gradients and in patches of old-field vegetation. American Journal of Botany 78(1): 131–149.

Core EL. 1974. Red mulberry, *Morus rubra* L. In: Gill JD, Healy WM, comp. Shrubs and vines for northeastern wildlife. Gen.Tech. Rep. NE-9. Upper Darby, PA: USDA Forest Service, Northeastern Forest Experiment Station: 106–107.

Davis WC, Wright E, Hartley C. 1942. Diseases of forest-tree nursery stock. For. Pub. 9. Washington, DC: USDA Civilian Conservation Corps. 79 n.

Dirr MA, Heuser CW Jr. 1987. The reference manual of woody plant propagation; from seed to tissue culture. Athens, GA: Varsity Press, 239 p.

Dirr MA. 1998. Manual of woody landscape plants: their identification, ornamental characteristics, culture, propagation and uses. 5th ed. Champaign, IL: Stipes Publishing. 1187 p.

Engstrom A. 1969. Personal communication. Oklahoma City: Oklahoma Department of Agriculture, Forestry Division.

Engstrom HE, Stoeckler JH. 1941. Nursery practice for trees and shrubs suitable for planting on the Prairie-Plains. Misc. Pub. 434. Washington, DC: USDA. 159 p.

FNAEC [Flora of North America Editorial Committee]. 1997. Flora of North America North to Mexico. Volume 3, Magnoliophyta: Magnoliidae and Hamamelidae. New York: Oxford University Press: 390–392.

Griggs WH, Iwakiri BT. 1973. Development of seeded and parthenocarpic fruits in mulberry (*Morus rubra* L.). Journal of Horticultural Science 48: 83–97.

Halls LK. 1973. Flowering and fruiting of southern browse species. Res. Pap. SO-90. New Orleans: USDA Forest Service, Southern Forest Experiment Station. 10 p.

Heit CE. 1968. Thirty-five years' testing of tree and shrub seed. Journal of Forestry 66: 632–634.

Hora B, ed. 1981. The Oxford encyclopedia of trees of the world. Oxford, UK: Oxford University Press. 288 p.

Huffman GR. 1996. Seed handling and propagation of hardwood trees and shrubs at Oklahoma Forestry Services' Forest Regeneration Center. In: Landis TD, South DB, tech coords. National Proceedings, Forest and Conservation Nursery Associations. Gen. Tech. Rep. PNW-389. Portland, OR: USDA Forest Service, Pacific Northwest Research Station: 43–48.

ISTA [International Seed Testing Association]. 1999. International rules for testing seeds: rules 1999. Seed Science and Technology 27 (Suppl.)

333 p

Korves T. 1969. Correspondence. Fremont, NE: Plumfield Nursery.
 Lamson NI. 1990. Morus rubra L., red mulberry. In: Burns RM, Honkala BH. tech. coords. Silvics of North America. Volume 2, Hardwoods. Agric. Handbk 654. Washington, DC: USDA Forest Service: 470–473.

Little EL Jr, Delisle AL. 1962. Time periods in development: forest trees, North American. In: Altman PL, Dittmer DS, eds. Growth including reproduction and morphological development. Washington, DC: Federation of American Societies for Experimental Biology: 382–386. Myatt A, Huffman G, Odell J. 1991. Seed processing manual. Washington,

Myatt A, Huffman G, Odell J. 1991. Seed processing manual. Washington OK: Oklahoma Department of Agriculture, Forestry Division, Forest Regeneration Center.

Moore DM,Thomas WP. 1977. Red mulberry, Morus rubra L. In: Halls LK, ed. Southern fruit-producing woody plants used by wildlife. Gen. Tech. Rep. SO-16. New Orleans: USDA Forest Service, Southern Forest Experiment Station: 55–56.

Ottman Y. 1987. Rediscovering the realm of fruiting mulberry varieties. Fruit Varieties Journal 41(1): 4–7.

Peaslee A. 2002. Personal communication. Jackson, NJ: New Jersey Forest Tree Nursery.

Radford AE, Ahles HE, Bell CR. 1968. Manual of the vascular flora of the Carolinas. Chapel Hill: University of North Carolina Press. I 183 p.

Read RA, Barnes RL. 1974. Morus L., mulberry. In: Schopmeyer CS, tech. coord. Seeds of woody plants in the United States. Agric. Handbk 450. Washington, DC: USDA Forest Service: 544–547.

Rehder A. 1956. Manual of cultivated trees and shrubs hardy in North America. 2nd ed. New York: Macmillan. 996 p.

Reich L. 1992. Native American fruits. Organic gardening 39(2): 52, 54–57.Sargent CS. 1940. Manual of the trees of North America (exclusive of Mexico). 2nd ed., corrected and reprinted. New York: Dover. 934 p.

Small JK. 1933. Manual of the southeastern flora. New York: J.K. Small. 1554 p.

Stapanian MA. 1982. A model for fruiting display: seed dispersal by birds for mulberry trees. Ecology 63(5): 1432–1443.

Swingle CF, comp. 1939. Seed propagation of trees, shrubs, and forbs for conservation planting. SCS-TP-27. Washington, DC: USDA Soil Conservation Service. 198 p.

Taylor CA. 1941. Germination behavior of tree seeds. Washington, DC: USDA Forest Service, Prairie States Forestry Project. 64 p.

USDA FS [USDA Forest Service]. 2002. Unpublished data. Dry Branch, GA: National Tree Seed Laboratory.

Wasson E. 2001. Trees and shrubs: illustrated A–Z of over 8500 plants. Willoughby, NSW, Australia: Global Book Publishing: 483–484.

Wright E. 1944. Damping-off in broadleaf nurseries of the Great Plains region. Journal of Agricultural Research 69:77–94.

Myricaceae—Bayberry family

Myrica L. and Morella Lour.

bayberry

Jason J. Griffin and Frank A. Blazich

Dr. Griffin is assistant Professor at Kansas State University's Department of Horticulture, Forestry, and Recreation Resources, Manhattan, Kansas; Dr. Blazich is alumni distinguished graduate professor of plant propagation and tissue culture at North Carolina State University's Department of Horticultural Science, Raleigh, North Carolina

Synonyms and common names. Considerable disagreement exists regarding taxonomy of the Myricaceae, particularly the number and classification of genera within the family. Inclusion of the genera Myrica and Comptonia L'Hér. ex Aiton in the Myricaceae appears to be universal (Bornstein 1997; Kartesz 1994; Radford and others 1968; Small 1933; Weakley 2000; Wilbur 1994). However, species within the genus Myrica and its division into 2 separate genera are still being debated (Bornstein 1997; Weakley 2000; Wilbur 1994). If the Myricaceae are divided into 3 genera, sweet gale (M. gale L.) and Sierra sweet-bay (M. hartwegii S. Wats.) are the only species that remain in the genus Myrica (Weakley 2000; Wilbur 1994). The other species formerly in the genus Myrica are grouped under a third genus which, depending on the authority, is either Morella Lour. (Weakley 2000; Wilbur 1994) or

Cerothamnus Tidestrom (Small 1933). Radford and others (1968) also divide *Myrica* into 2 genera. However, in their view, sweet gale is removed from *Myrica* and placed in the genus *Gale* Adanson.

The newly standardized plant nomenclature of USDA (the PLANTS database of the National Resources Conservation Service), which is being followed in this publication, places the former *Myrica* species into 2 genera—*Myrica* and *Morella*. Both genera are included in this chapter on *Myrica* because the *Morella* nomenclature is not widely known (table 1). The reader should be aware that further division of *Myrica* is possible in the future and the above cited references should be consulted for more information.

Occurrence, growth habit, and uses. Bayberries—both *Myrica* and *Morella*—include about 35 to 50 species of

| Scientific name & synonym(s) | Common name(s) | Occurrence |
|---|--|--|
| Morella californica (Cham. & Schlecht.) Wilbur Myrica californica Cham. & Schlecht. | California wax-myrtle, California bayberry, Pacific bayberry | Pacific Coast from Washington to California |
| Morella cerifera (L.) Small Myrica cerifera L. Myrica pusilla Raf. Cerothamnus ceriferus (L.) Small C. pumilus (Michx.) Small Morella pumila (Michx.) Small | southern wax-myrtle, southern bayberry waxberry, candleberry | New Jersey to S Florida, W to Texas & N to Arkansas (swampy or sandy soils with low pH) |
| Morella faya (Ait.) Wilbur Myrica faya Ait. | candleberry-myrtle | Canary Islands, Madeira, & Portugal |
| Morelia pensylvanica (Mirbel) Kartesz Myrica pensylvanica Cerothamnus pensylvanica (Mirbel) Moldenke M. caroliniensis auct. non Mill. | northern bayberry bayberry, candleberry | Alaska to Newfoundland, S to Pennsylvania, W to Wisconsin, Washington, & Oregon; isolated areas of Tennessee & North Carolina (swampy soils) Coastal plain from Newfoundland & Nova Scotia S to North Carolina |
| Myrica gale L. Gale palustris Chev. Myrica palustris Lam. | sweet gale, bog-myrtle, meadow-fern | |

deciduous or evergreen shrubs and trees (Bornstein 1997; Huxley 1992; LHBH 1976). Six are native to North America; of these only California wax-myrtle, southern wax-myrtle, sweet gale, and northern bayberry are of any horticultural significance. Another species—candleberry-myrtle, which is native to the Canary and Madeira Islands—was introduced into Hawaii and has achieved considerable ecological impact (Walker 1990).

The evergreen California wax-myrtle and southern wax-myrtle can be maintained as shrubs or allowed to grow to 10.5 m in height, whereas candleberry-myrtle, also evergreen, matures at a shorter height of 7.5 m. The deciduous sweet gale and the deciduous or semi-evergreen, multistemmed northern bayberry are species that attain heights of 1.5 and 2.7 m, respectively (LHBH 1976).

Species of bayberry have both ecological and landscape significance. Their ability to associate with symbiotic nitrogen-fixing bacteria—Frankia Brunchorst spp.—makes them well adapted for land-reclamation efforts. California wax-myrtle, candleberry-myrtle, and northern bayberry have been used for this purpose, as they establish and grow well in near-sterile soils (Everett 1981; Walker 1990). Candleberry-myrtle performs so well under these conditions that it is now considered a noxious weed in Hawaii, becoming a co-dominant species in areas of the Hawaii Volcanoes National Park (Walker 1990). Southern wax-myrtle and northern bayberry are well suited to coastal marine environments because they will tolerate soils high in salt that may be saturated with water or prone to drought (Bir 1992). Both species are extremely versatile and can be used as shrubs or trained to grow as attractive multi-stemmed small trees.


Bayberries are valued also for their ornamental attributes. California wax myrtle has lustrous dark green foliage and attractive purple fruits (Everett 1981). The foliage of southern wax-myrtle and northern bayberry is pleasantly aromatic when crushed. Birds are attracted to the wax-covered fruits of these species, and the wax is used to scent candles and soaps (Fordham 1983). Medicinal properties as well as ornamental characteristics were the rationale for introducing candleberry-myrtle into Hawaii (Walker 1990). Sweet gale also has been used for medicinal purposes, as well as flavoring beer in Europe (Everett 1981).

Geographic races and hybrids. Individual plants of southern wax-myrtle, which inhabit dry, sandy soils, tend to be more rhizomatous and ultimately attain a smaller size with smaller morphological characteristics than individuals growing in fertile soils (Bornstein 1997). These plants are commonly referred to as *Morella cerifera* var. *pumila* Michx. (*M. pusilla* Raf.) and are usually < 1 m in height;

they occur on dry, sandy pinelands and prairies from Texas to North Carolina and Florida (Elias 1971). However, it is uncertain if these differences are genetic or environmentally influenced, and therefore assignment of varietal status is uncertain (Bornstein 1997). Leaf pubescence of sweet gale can be quite variable and is reflected in 2 varieties—*M. gale* var. *subglabra* (Chev.) Fern. and *M. gale* var. *tomentosa* C. DC. (Elias 1971; Kartesz 1994). Other authors, however, do not recognize these as valid varieties (Bornstein 1997). Few selections of particular species have been reported in the literature. However, one—*Morella cerifera* 'Emperor'—is distinguished by elongated, deeply serrate leaves (Brackin 1991).

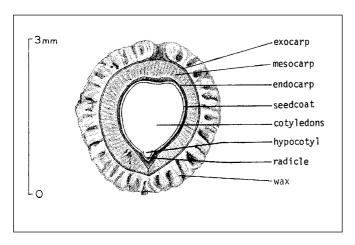
Flowering and fruiting. Flowers of bayberries are small and inconspicuous. Time of flowering is variable, depending on the species (table 2). Male inflorescences consist of catkins usually < 2 cm long; female inflorescences are ovoid and sessile up to 1 cm in length (Huxley 1992). Fordham (1983) reported that southern wax-myrtle, sweet gale, and northern bayberry are all dioecious. However, there are reports of monoecious forms of sweet gale. Even more interesting is the phenomenon that individual plants of sweet gale have been observed altering their sex from year to year (Everett 1981). Plants of California wax-myrtle are monoecious (Krochmal 1974). Fruit maturation generally occurs in late summer to fall (table 2). Fruits are small spherical drupes usually covered with a wax coating (figures 1 and 2) that ranges in color from gray-green to purple (Huxley 1992). Fruits of sweet gale, however, are surrounded by 2 wing-like bracts and form a catkin by clustering around a central axis (Fordham 1983).

Figure I—Morella cerifera, southern wax-myrtle: wax-coated drupe (**left**) and cleaned drupe (**right**).



| | | Fruit | Fruit | | Cleaned seeds/wt | |
|---------------------|-----------|----------|--|------------|------------------|--------|
| Species | Flowering | ripening | Color of ripe fruit | fruit (mm) | /kg | /lb |
| Morella californica | May–June | Sept | Brownish purple with grayish white wax | 6 | 48.000 | 22.000 |
| Morella cerifera | Mar-June | Aug-Oct | Light green with pale blue wax | • | 185,000 | 84.000 |
| Morella faya | Variable | Aug-Nov | Red to purple | 5 | | _ |
| Myrica pensylvanica | Apr–July | Sept-Oct | Covered with grayish white wax | 4 | 121,000 | 55,000 |
| Myrica gale | Mar-Apr | Oct | Lustrous & dotted with resin | 3 | _ | _ |

Figure 2—Morella cerifera, southern wax-myrtle: longitudinal section of a drupe.



Collection of fruits, seed extraction and cleaning.

Ripe drupes can be harvested by stripping branches by hand or shaking them from the branches onto ground sheets. After harvest, they should be handled as seeds (Krochmal 1974). Therefore, seed extraction and cleaning are often unnecessary except as mentioned below.

Seed storage. Fordham (1983) suggested that drupes should be stored intact to avoid desiccation of their seeds; drupes of northern bayberry stored in this manner remained viable for 9 months at room temperature (Krochmal 1974). Most evidence, however, suggests that bayberry seeds are orthodox and should be dried to low moisture contents and stored at low temperatures. Dirr and Heuser (1987) recommend that wax be removed before long-term (10 to 15 years) dry storage at 1 to 3 °C. Seeds of sweet gale airdried at room temperature for 28 days following collection and stored dry at 5 °C remained viable for 6 years (Schwintzer and Ostrofsky 1989). Optimum moisture contents for storage of bayberry seeds are not known, but similar seeds of other orthodox species store well at 6 to 10% moisture.

Pregermination treatments and germination tests.

All species of bayberry discussed herein require pregermination treatments for optimum germination. Those species with wax-covered drupes require that the wax be removed. This can be accomplished by abrasion with a screen or with a warm water soak (Fordham 1983). Following wax removal, stratification (moist-prechilling) for approximately 90 days at 5 °C is necessary to overcome dormancy. However, stratification is ineffective if wax remains (Fordham 1983). Fruits of sweet gale, which lack a wax coating, will germinate in low percentages without stratification. However, best germination occurs following 6 weeks stratification at 5 °C (Schwintzer and Ostrofsky 1989). Seeds of candleberry-myrtle also germinate without any pregermination treatments. However, a fleshy mesocarp and stony endocarp are inhibitory to germination. Removal of the mesocarp and scarification of the endocarp will significantly increase germination (Walker 1990).

Fordham (1983) investigated seed germination of southern wax-myrtle. Seeds were subjected to 4 treatments: no stratification with no wax removal; stratification at 5 °C for 90 days with no wax removal; no stratification with wax removal; and stratification with wax removal. Germination for the first 3 treatments was very poor (6, 17, and 6%, respectively), whereas that for the fourth treatment was significant (data not available).

Schwintzer and Ostrofsky (1989) conducted an extensive study on seed germination of sweet gale. Among factors investigated were the effects of stratification, light, and gibberellic acid (GA) treatment. Some germination (38%) was noted with no stratification or GA treatment. However, stratification for 3, 6, or 12 weeks at 5 °C significantly increased germination with the highest (66%) occurring following 6 weeks of stratification. Without stratification, GA treatment at 500 ppm (0.05%) stimulated germination (48%).

However, germination was reduced when GA was used in combination with stratification. Seeds did not germinate in the dark. Germination was about 12% when seeds were exposed to light for a single 16-hour photoperiod (80 µmol/m²/sec) and then placed in darkness for 28 days. Maximum germination (about 35%) occurred following exposure to 4 such photoperiods.

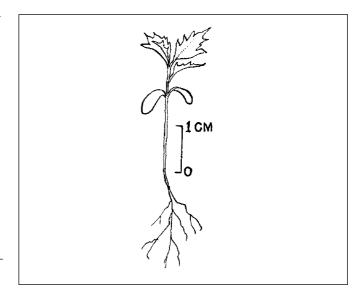
Hamilton and Carpenter (1977) investigated effects of scarification, stratification, and exogenous growth regulator treatment on seed germination of northern bayberry. After their wax was removed, seeds were either scarified with coarse sandpaper or not. Seeds were then soaked in 0, 100 (0.01%), 500 (0.05%), or 900 ppm (0.09%) GA₃ or 6-furfurylamino purine (kinetin) at 0, 25 (0.0025%), or 100 ppm (0.01%) for 24 hours at 22 °C. Following scarification and growth regulator treatments, seeds were sown in flats containing a 1:1 peat/perlite (v/v) medium. Then, flats were placed in sealed polyethylene bags for stratification at 5 °C for 0, 15, or 30 days. After stratification, flats were removed from the bags and placed in a greenhouse at 25 °C for germination periods of 20, 40, 60, or 80 days. Kinetin had no effect on germination unless seeds were scarified and stratified for 30 days. When seeds were scarified and stratified, germination after 80 days was 4, 20, and 28% for seeds treated with 0, 25, or 100 ppm kinetin. Highest germination of scarified seeds followed by stratification for 0 or 15 days was 4 and 8%, respectively. GA₃ proved more effective in promoting germination. Germination after 80 days for scarified seeds was 8, 25, 69, and 65% for seeds treated with 0, 100, 500, or 900 ppm GA₃, respectively. Reducing the length of stratification significantly decreased germination. Germination of nonscarified seeds was similar to scarified seeds following 0 or 15 days of stratification. However, germination was enhanced provided seeds were scarified followed by stratification for 30 days.

Walker (1990) studied the effects of various environmental factors on germination of candleberry-myrtle. He found that storage periods >10 weeks at 20 °C significantly reduced germination. He also noted that germination of seeds collected after passage through the digestive tract of birds (normal method of dissemination) did not differ significantly in comparison to seeds collected directly from trees. Irrigating seeds with water steeped with litter of native woody species and candleberry-myrtle (leachate), densely shading seeds (>55% shade), and covering sown seeds with 0.5 cm of medium all reduced germination. Germination was promoted by removal of the fleshy mesocarp.

Nursery practice and seedling care. For field production, seeds can be sown in fall or spring. Fall-sowing should be sufficiently late to avoid germination before winter, and seedbeds should be mulched. Spring-sowing should follow a period of stratification at 5 °C for 90 days (Krochmal 1974). If container production is desired, seeds may be sown indoors in early spring, and the seedlings repotted before moving outdoors for further growth. Germination is epigeal (figure 3) (Young and Young 1992).

Asexual propagation has been successful to varying degrees depending on species. Blazich and Bonaminino (1984) reported that terminal stem cuttings of southern waxmyrtle, in a transitional growth stage between softwood and semi-hardwood, rooted in high percentages. Cuttings treated with solutions of indolebutyric acid (IBA) at 0, 1,000 (0.1%), 2,000 (0.2%), or 4,000 ppm (0.4%) resulted in rooting of 87, 97, 87, and 90%, respectively. Cutting propagation of northern bayberry is more challenging. However, softwood cuttings can be rooted successfully when treated with a solution of 5,000 ppm (0.5%) IBA (Dirr and Heuser 1987). Most bayberry species produce root suckers and can be propagated by division as well as by root cuttings (Dirr and Heuser 1987).

Figure 3—Morella californica, California wax-myrtle: I-month-old seedling.



References

- Bir RE. 1992. Growing and propagating showy native woody plants. Chapel Hill: University of North Carolina Press. 192 p.
- Blazich FA, Bonaminio VP. 1984. Propagation of southern waxmyrtle by stem cuttings. Journal of Environmental Horticulture 2(2): 45–48. Bornstein AJ. 1997. Myricaceae. In: Flora of North America Editorial
- Committee, eds. Flora of North America north of Mexico. Volume 3, Magnoliophyta: Magnoliidae and Hamamelidae. New York: Oxford University Press: 429-434.
- Brackin RL. 1991. Wax myrtle named Lane. United States Plant Patent
- Dirr MA, Heuser Jr. CW. 1987. The reference manual of woody plant propagation: from seed to tissue culture. Athens, GA: Varsity Press. 239 p.
- Elias TS. 1971. The genera of Myricaceae in the southeastern United States. Journal of the Arnold Arboretum 52(2): 305–318.
- Everett TH. 1981. The New York Botanical Garden illustrated encyclopedia of horticulture. Volume 7. New York: Garland Publishing: 2131–2492.
- Fordham AJ. 1983. Of birds and bayberries: seed dispersal and propagation of three *Myrica* species. Arnoldia 43(4): 20–23. Hamilton DF, Carpenter PL. 1977. Seed germination of *Myrica pensylvan-*
- icum L. HortScience 12(6): 565-566.
- Huxley A, ed. 1992. The new Royal Horticultural Society dictionary of gardening. Volume 3. New York: Stockton Press. 790 p.
- Kartesz JT. 1994. A synonymized checklist of the vascular flora of the United States, Canada, and Greenland. 2nd ed. Volume 1. Portland, OR: Timber Press. 622 p.

- Krochmal A. 1974. Myrica, bayberry. In: Schopmeyer CS, tech. coord. Seeds of woody plants in the United States. Agric. Handbk. 450. Washington, DC: USDA Forest Service: 548-550.
- Krüssmann G. 1984. Manual of cultivated broad-leaved trees and shrubs. Volume 1. Portland, OR: Timber Press. 624 p. LHBH [Liberty Hyde Bailey Hortorium]. 1976. Hortus third: a concise dic-
- tionary of plants cultivated in the United States and Canada. 3rd ed. New York: Macmillan. 1290 p.
- Radford AE, Ahles HE, Bell CR. 1968. Manual of the vascular flora of the Carolinas. Chapel Hill: University of North Carolina Press. 1183 p.
 Schwintzer CR, Ostrofsky A. 1989. Factors affecting germination of Myrica
- gale seeds. Canadian Journal of Forest Research 19(9): 1105-1109.
- Small JK. 1933. Manual of the southeastern flora. Chapel Hill: University of North Carolina Press. 1554 p.
- Walker LR. 1990. Germination of an invading tree species (Myrica faya) in Hawaii. Biotropica 22(2): 140-145.
- Weakley AS. 2000. Flora of the Carolinas and Virginia: working draft of 15 May 2000. Chapel Hill, NC: Nature Conservancy, Southeast Regional Office, Southern Conservation Science Department [available in draft from the author].
- Wilbur RL. 1994. The Myricaceae of the United States and Canada: genera, subgenera, and series. SIDA 16(1): 93-107.
- Young JA, Young CG. 1992. Seeds of woody plants in North America. Portland, OR: Timber Press. 407 p.

Hydrophyllaceae—Waterleaf family

Nama lobbii Gray woolly nama

Eamor C. Nord and Andrew T. Leiser

Dr. Nord (deceased) retired from the USDA Forest Service's Pacific Southwest Forest and Range Experiment Station; Dr. Leiser is professor emeritus at the University of California's Department of Horticulture Davis, California

Other common names. Lobb fiddleleaf.

Growth habit, occurrence, and use. There are 2 perennial species in this genus, both low-growing, suffruticose plants native to California, Nevada, and Utah. Only the sub-shrub woolly nama—Nama lobbii Gray—has potential for revegetation use, as it can provide a rather persistent, dense groundcover. The other species—Rothrock fiddleleaf, N. rothrockii Gray—furnishes only a sparse cover that dies back to the roots each year.

Woolly nama is native to the Sierra Nevada and Cascade ranges in east central and northern California, and western Nevada at elevations of 1,220 to 2,100 m within ponderosa (Pinus ponderosa Dougl. ex Laws.) or Jeffreyi Grev. & Balf.) pine and California red fir (Abies magnifica A. Murr.) forests. It occurs in sunny, exposed locations with slightly to moderately acid soils derived mostly from volcanic mud flows and decomposed granites. Plants 15 to 60 cm tall are generally sparse and widely scattered (McDonald and Oliver 1984). However, where the tree or associated shrub overstory is removed, such as by logging or other mechanical means, woolly nama spreads rapidly to form dense crowns up to 1.5 m in diameter on individual plants (McDonald and Fiddler 1995). Fast-growing roots that extend up to 5 m or more in a single year contain a profusion of adventitious buds that sprout to form new plants.

Woolly nama has many characteristics that make it desirable for revegetation on adapted sites. The low growth habit helps reduce fire hazards in brush-cleared areas, and its abundant, aggressive sprouting habit together with dense foliage provides good groundcover. It is known to offer strong competition and thus reduce growth of young conifers within plantations (McDonald and Oliver 1984). Although it is not regarded as a serious weed pest in areas where it occurs naturally, care should be exercised to prevent introduction and possible spread of this plant into cultivated croplands, mainly because of its aggressive rooting habits, which enable the plant to withstand cultivation.

Flowering and fruiting. The numerous small purple flowers are borne in reduced terminal cymes or in axillary angles along slightly erect stems; they appear from May to September. The fruit is a capsule containing 10 to 12 oval, angular, very dark brown seeds up to 1.5 mm long (figures 1 and 2). The capsules mature in late August, September, and October. In a test of a cleaned seedlot, seeds measured 1 to 1.3 mm in diameter; 85% of the seeds in the lot were filled and there were about 2,000 seeds/g (56,875/oz).

Collection, extraction, and storage. Mature seeds may be hand-stripped or flailed directly into containers, or seed heads together with some foliage may be harvested mechanically during late September and thereafter until snow covers the ground. One means is to use a rotary lawnmower equipped with a collection bag and set at maximum height that clips and gathers the material, which is later dried and threshed. The seeds may be extracted by threshers or hammermills, and cleaned with aspirators or air-screen cleaners. A collection made in the Tahoe basin, using this type of equipment, yielded over 1.8 kg (4 lb) of clean seeds from about 59 kg (130 lb) of dry clippings (Nord and Leiser 1974). Only half of the total number of seeds was released from capsules during clipping and drying, and the remaining seeds had to be extracted and separated by a hammermill and South Dakota Seed Blower. No precise data are available on longevity of woolly nama seeds, but they are presumed to be orthodox in storage behavior and should remain

Figure I—Nama lobbii, woolly nama: seed.


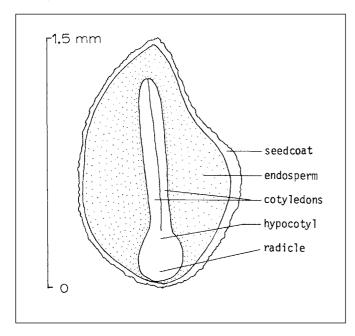


Figure 2—*Nama lobbii*, woolly nama: longitudinal section through a seed.



viable for a number of years when stored dry at low temperatures.

Germination. Woolly nama seeds exhibit what apparently is seedcoat dormancy. Stratification has no effect, but when the seedcoats are removed, up to 60% of the seeds will germinate. The dormancy may be due to a chemical that is found in the seedcoat. Extracts of the colored leachate obtained from seeds kept under intermittent mist contained an anionic polyphenol that may inhibit germination (Nord and Leiser 1974). Leaching woolly nama seeds for 3 days under intermittent mist for 3 seconds at 2-minute intervals, followed by soaking in 200 ppm gibberellic acid, yielded 39% germination. Other treatments in which gibberellic acid was used yielded as much as 30% total germination, but sulfuric acid, thiourea, hydrogen peroxide, and hot water treatments were not effective in improving germination. In laboratory tests, the first observed germination was at 12 days and germination continued intermittently thereafter throughout a 4-month period (Nord and Leiser 1974).

Because of the very low and slow germination, it is most unlikely that woolly nama can establish itself satisfactorily from direct field seeding unless seeds are treated in some manner to break dormancy. This appears to be the case even in native stands, where seedling plants are rarely found; presumably most natural establishment or spread of this species comes from root segments transported during some form of soil disturbance.

Nursery and field practice. The best method known to prepare the seeds for sowing calls for leaching the seeds under intermittent mist or running water for 2 to 3 days, soaking in gibberellic acid that is constantly agitated, and air-drying thoroughly. The seeds should not be rinsed or washed. Soaking for 2 hours in 200 ppm or stronger gibberellic acid solution is suggested if seeds are to be sown within a few days after treatment. If seeding is to be delayed for more than about 10 days and soil moisture conditions are unpredictable, stronger solutions and longer soak times (probably up to 500 ppm for periods up to 24 hours) should be used to reduce risks of leaching should rains occur before seeds germinate. Seeding should be done in the late fall or very early spring to take advantage of the most favorable moisture conditions for germination and seedling establishment. Seeds may be sown separately or mixed with rice hulls as a diluent and carrier at a depth of about 12 mm (1/2) in) on properly prepared, firm seedbeds where competing vegetation has been previously removed.

The plant makes its best development on medium-textured, well-drained soils that are neutral to moderately acid in reaction. The plants are susceptible to gopher damage to the roots in southern California, but they appear to be immune from damage to the foliage by animals, including rabbits, which often damage or destroy many other shrub or herbaceous species.

Rooting either stem cuttings or root sections of woolly nama has not been too successful. In several trials, only 30% of stem cuttings rooted, and none survived when transplanted into pots. Root cuttings failed to regenerate new plants, although some fresh shoots became green and grew slightly (Nord and Goodin 1970).

References

McDonald PM, Fiddler GO. 1995. Development of a mixed shrub-ponderosa pine community in a natural and treated condition. Res. Pap. PSW-224-web. Albany, CA: USDA Forest Service, Pacific Southwest Research Station. 19 p.

McDonald PM, Oliver WW. 1984. Woody shrubs retard growth of ponderosa pine seedlings and saplings. In: Proceedings, 5th Annual Forest Vegetation Management Conference; 1983 November 2–3; Redding, CA. Redding, CA: Forest Vegetation Management Conference: 65–89.

Nord EC, Goodin JR. 1970. Rooting cuttings of shrub species for plantings in California wildlands. Res. Note PSW-213. Berkeley, CA: USDA Forest Service, Pacific Southwest Forest and Range Experiment Station. 4 p. Nord EC, Leiser AT. 1974. Nama lobbii Gray, woolly nama. In: Schopmeyer CS, tech. coord. Seeds of woody plants in the United States. Agric. Handbk. 450. Washington, DC: USDA Forest Service: 551–552.

Berberidaceae—Barberry family

Nandina domestica Thunb.

Laura G. Jull and Frank A. Blazich

Dr. Jull is assistant professor at the University of Wisconsin's Department of Horticulture, Madison, Wisconsin; Dr. Blazich is alumni distinguished graduate professor of plant propagation and tissue culture at North Carolina State University's Department of Horticultural Science, Raleigh, North Carolina

Other common names. heavenly-bamboo, sacred-bamboo, *nanten*.

Occurrence, growth habit, and uses. *Nandina* is a monotypic genus indigenous from India to central China (Huxley and others 1992; Krüssmann 1985; Ohwi 1984). It was introduced into Japan from China before the sixteenth century (Coats 1992). The species is a broadleaf evergreen, upright, flat-topped shrub reaching a height of 1.5 to 2.4 m with a spread of 1.0 to 1.5 m that can spread by root suckers into large colonies (Dirr 1990; Whitcomb 1996). Plants are characterized by numerous, unbranched stems with horizontal branches. However, with age, they tend to become leggy and open, unless pruned properly (Flint 1997). The species is hardy to USDA Zone 6 (Dirr 1990) and will remain evergreen in USDA Zones 7–8. It becomes deciduous when exposed to colder temperatures (Gibson 1982).

In Japan, nandina is called *nanten*, "sacred-bamboo," as fruiting twigs are sold in winter to decorate altars, both in temples and private homes (Coats 1992; Krüssmann 1985; Richards and Kaneko 1988). There, nandina is planted close to the entrances of homes because the plant is used to comfort family members who have bad dreams. The wood is aromatic and very close grained; it is considered by the Japanese to be flavorful and suitable for toothpicks (Coats 1992). The plant is reputed to have medicinal properties effective in treatment of various ailments (Ikuta 1994).

Nandina is cultivated commonly in the United States because of several desirable landscape attributes. The new, finely dissected leaves are bronze to red, becoming bluegreen with age, and turning a dull purple to bright red in winter (Flint 1997). Flowers occur in large panicles held above the foliage and are followed in the fall by showy, bright red berries produced in clusters that persist throughout the winter. The stems give the appearance of bamboo (Flint 1997). Plants are adaptable to many different soils; they tolerate sun, shade, and drought; and they are pest free (Dirr 1990; Whitcomb 1996).

Geographic races and hybrids. Nandina has been in cultivation for centuries. China and Japan are considered as sources of dwarf selections. Cultivars with fern-like foliage, distorted branchlets, and white, yellow, or crimson fruits occur in the nursery trade (Dirr 1990).

Flowering and fruiting. Nandina will flower and produce fruit in heavy shade to full sun (Dirr 1990). Plants fail to set fruit if planted singly, so it is best to plant groupings of several plants to ensure cross pollination (Gibson 1982). Inflorescences are erect, terminal, 20- to 38-cm-long white panicles that appear from May to June. Individual flowers are perfect, 6 to 13 mm across, and pinkish in bud, opening to white with yellow anthers. The fruits are globular, bright red berries that are 8 mm in diameter with 2 seeds; they ripen in the fall and persist through the winter (Dirr 1990).

Collection of fruits, seed extraction, and cleaning. Fruits should be harvested when mature in the fall. Removal of the fleshy pulp is recommended and is accomplished easily by maceration (Dirr and Heuser 1987; Gibson 1982). After fruits are soaked in water for 24 hours and macerated, the seeds (figures 1 & 2) can be separated from the fleshy pulp (Newman 1991).

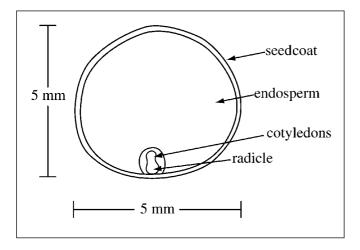
Seed storage. Due to the presence of a rudimentary embryo, seeds should be stored under slightly moist conditions at 4 °C, then sown in late spring or summer to obtain uniform and rapid germination (Dehgan 1984; Hartmann and others 1997). Seeds held in cold storage for 9 to 10 months germinate as well as those sown immediately after seed extraction and do so without appreciable loss in viability (Afanasiev 1943; Dirr and Heuser 1987).

Pregermination treatments. Seeds exhibit delayed germination due to a rudimentary embryo and slow rate of embryo development (Dirr and Heuser 1987). The rudimentary embryo is formed after flowering in August and September and during fruit enlargement in winter. However, further development is arrested during spring and summer months (Afanasiev 1943), although embryo maturation can

Figure I—Nandina domestica, nandina: seeds



Figure 2—Nandina domestica, nanadina: longitudinal section of a seed.



occur during cold storage (Hartmann and others 1997). Embryo development also can occur regardless of whether seeds are stored at high or low temperatures or in moist or dry environments (Dirr and Heuser 1987).

Seeds of nandina have a tendency to germinate only during late fall or early winter, regardless of the sowing date (Afanasiev 1943; Hartmann and others 1997). Attempts to overcome this response—by cold stratification, treatment with various chemical compounds, increased oxygen pressure during germination, or varying the time of planting—have all been unsuccessful (Afanasiev 1943). Afanasiev concluded that cold stratification neither hastened embryo development nor improved germination. To speed embryo development, Dirr and Heuser (1987) recommend warm stratification of seeds for several months, followed by cold stratification for several months. In contrast, Hartmann and others (1997) reported that cold stratification was not necessary for seed germination.

Dehgan (1984) further investigated seed germination of nandina. Seeds were placed under dry or moist conditions at 4 or 30 °C for 0, 6, or 12 weeks. Another group of seeds was first treated with 1,000 ppm (0.1%) gibberellic acid (GA₃) for 24 or 48 hours followed by cold stratification at 4 °C or warm stratification at 30 °C for 0, 6 or 12 weeks. Results demonstrated that cold stratified seeds sown in a greenhouse in February had the greatest germination (78%) with the shortest germination time (3 weeks). Seeds that were cold-stratified for 12 weeks germinated more rapidly and uniformly compared to those stratified for 6 weeks. Neither GA₃ treatment nor warm stratification (30 °C) resulted in greater germination than nontreated seeds. Alternating periods of cold-warm, warm-cold, or warm stratification alone had little effect on increasing germination.

Germination tests. At present, optimum conditions for seed germination of nandina have not been defined. Two years are required for germination if seeds are sown in the fall (Dirr 1990). Dirr and Heuser (1987) reported 65% germination of seeds sown immediately following collection. However, time of actual germination was not reported.

Nursery practice. Although seeds can be germinated, commercial propagation of nandina is typically accomplished by vegetative means. If sexual propagation is desired, nandina seeds should be sown 6 mm ($^{1}/_{4}$ in) deep in a moist, sterile medium at 21 °C. The medium needs to be covered with polyethylene film and the container placed in bright light. Germination tends to be slow and generally occurs in about 60 days (Gibson 1982; Hartmann and others 1997). Seedlings tend to be relatively uniform (Whitcomb 1996).

Stem cuttings can be rooted anytime of year (except during the spring flush) with success rates of 80 to 90% (Barr 1987; Hartmann and others 1997). Auxin treatment of cuttings is beneficial (Barr 1987; Dirr and Heuser 1987). However, rooting tends to be slow (Bean 1976). Once stems have hardened, which is indicated by a reddening of the foliage, they become more difficult to root (Dirr and Heuser 1987; Gwaltney 1983). In addition, division of side shoots and removal of suckers that appear at the bases of plants have been successful, especially on dwarf cultivars (Dirr and Heuser 1987; Gwaltney 1983; Hartmann and others 1997). This is best accomplished in spring before growth begins.

Micropropagation protocols for nandina are currently being used commercially (Briggs and McCulloch 1983; Dirr 1990). *In vitro* techniques have been used to eliminate viruses from nandina (Smith 1983).

References

- Afanasiev M. 1943. Germinating Nandina domestica seeds. American Nurseryman 78 (9): 7-8.
- Barr B. 1987. Propagation of dwarf nandina cultivars. Combined Proceedings of the International Plant Propagators' Society 37: 507-508.
- Bean WJ. 1976. Trees and shrubs hardy in the British Isles. 8th ed. Volume 3. London: John Murray Co. p. 1.
- Briggs BA, McCulloch SM. 1983. Progress in micropropagation of woody plants in the United States and western Canada. Combined Proceedings of the International Plant Propagators' Society 33: 239-248.
- Coats AM. 1992. Garden shrubs and their histories. New York: Simon and Schuster. 223 p.
- Dehgan B. 1984. Germination of Nandina domestica seed as influenced by GA₃ and stratification. Proceedings of the Florida State Horticultural Society 97: 311–313.
- Dirr MA. 1990. Manual of woody landscape plants: their identification, ornamental characteristics, culture, propagation, and uses. 4th ed. Champaign, IL: Stipes Publishing Co. 1007 p.
- Dirr MA, Heuser CW Jr. 1987. The reference manual of woody plant propagation: from seed to tissue culture. Athens, GA: Varsity Press. 239 p.
- Flint HL. 1997. Landscape plants for eastern North America: exclusive of Florida and the immediate Gulf Coast. 2nd ed. New York: John Wiley and Sons. 842 p.
- Gibson G. 1982. The bamboo alternative. American Horticulturist 61(10): 4, 7-10, 36.

- Gwaltney T. 1983. Propagation of dwarf nandina cultivars. Combined Proceedings of the International Plant Propagators' Society 33: 624-628.
- Hartmann HT, Kester DE, Davies Jr FT, Geneve RL. 1997. Plant propagation: principles and practices. 6th ed. Upper Saddle River, NJ: Prentice Hall. 770 p.
- Huxley A, Griffiths M, Levy M. 1992. The new Royal Horticultural Society dictionary of gardening Volume 3. London: Macmillan. 790 p.
- Ikuta A. 1994. Nandina domestica (heavenly bamboo): in vitro culture and the production of jatrorrhizine, berberine, and other alkaloids. In: Bajaj YPS, ed. Biotechnology in agriculture and forestry: Medicinal and aromatic plants VI. Volume 26. Berlin: Springer-Verlag: 259-268.
- Krüssmann G. 1985. Manual of cultivated broad-leaved trees and shrubs. Volume 2. Portland, OR: Timber Press. 624 p.
- Newman SE. 1991. Germination of doubly dormant woody ornamental seeds. Combined Proceedings of the International Plant Propagators' Society 41: 359-364.
- Ohwi J. 1984. Flora of Japan. Washington, DC: Smithsonian Institution. 1067 p.
- Richards BW, Kaneko A. 1988. Japanese plants: know them and use them. Tokyo: Shufunotomo Co.: 98-99.
- Smith RH. 1983. In vitro propagation of Nandina domestica. HortScience 18(3): 304-305.
- Whitcomb CE. 1996. Know it and grow it: 3. A guide to the identification and use of landscape plants. Stillwater, OK: Lacebark Publications and Research. 802 p.

Aquifoliaceae—Holly family

Nemopanthus mucronatus (L.) Loes. mountain-holly

John C. Zasada and C. S. Schopmeyer

Dr. Zasada retired from the USDA Forest Service's North Central Research Station; Dr. Schopmeyer (deceased) retired from the USDA Forest Service's Research National Office

Growth habit, occurrence, and use. Mountain-holly is a deciduous, branchy shrub occasionally attaining small tree stature that occurs in swamps, bogs, and poor fens from Newfoundland to Minnesota and south to Virginia and Indiana. Heights at ages 5, 10, 20, 30, and 40 years for plants in a shrub-dominated peatland in New York were 1.4, 2.0, 3.5, 4.0, and 4.5 m, respectively (LeBlanc and Leopold 1992). It is regarded as an obligate wetland species: 99% of the plants grow in wetlands (Begin and others 1990; Curtis 1959; Reed 1988; Vitt and Slack 1975). It is typically found on acidic to mildly acidic soils in the shrub zone adjacent to bog mats (Cram 1988).

Nemopanthus is a monospecific genus and is closely related to *Ilex* spp. Similarities between *Ilex* and *Nemopanthus* in anatomical characteristics provide a basis for combining the 2 genera, but at this time it is maintained as a separate genus (Baas 1984). Information from Bonner (1974) for *Ilex* seeds is relevant to *Nemopanthus*. The species was introduced into cultivation in 1802.

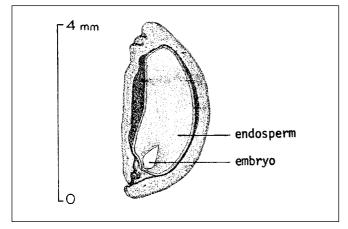
Flowering, fruiting, and seed collection. This species is mainly dioecious, with some monecious individuals (Farrar 1995). Flowering occurs in early May to June; fruits ripen as early as July, continuing into August; animals

disperse the seeds (Gorchov 1990). The fruit is a scarlet, dull-red berrylike drupe, 0.6 to 2.5 cm in diameter, containing 4 to 5 bony nutlets (Rehder 1940), although Gorchov (1990) found a mean of 2.9 seeds/fruit. The latter are somewhat crescent shaped and are bone colored, with 1 rib on the back (figure 1). Because the fruits are somewhat persistent, they may be collected as late as mid-October (Schopmeyer 1974).

Extraction and cleaning of seeds. Seeds in small lots can be prepared by rubbing the fruits through a #10 soil screen (0.7mm) and then floating off the pulp and empty seeds. There are about 1,600 berries in 0.45 kg (1 lb) of fruit. The number of cleaned seeds per weight (3 samples) ranged from 68,355/kg (31,000 to 66,000/lb), with an average of 99,225/kg (45,000/lb). Seed purity in one sample was 96% and average soundness in 4 samples was 80% (Schopmeyer 1974).

Germination. Seeds are doubly dormant and require a period of after-ripening before the immature embryo will develop (figure 1) (Dirr and Heuser 1987). Consequently, germination is very slow. In 3 tests, germination began several months after sowing and continued for about 2 years, when germination capacities of 14 to 66% were observed

Figure I—Nemopanthus mucronatus, mountain-holly: longitudinal section through a nutlet showing small immature embryo (**left**) and nutlet (**right**)





References

(Adams 1927; Schopmeyer 1974). Cold stratification alone did not increase germination rate (Adams 1927; Nichols 1934). Dirr and Heuser (1987) recommended 5 months of warm followed by 3 months of cold stratification. Propagation by greenwood cuttings is feasible (Bailey 1937; Dirr and Heuser 1987).

- Adams J. 1927. The germination of the seeds of some plants with fleshy fruits, American Journal of Botany 14: 415-425.
- Baas P. 1984. Vegetative anatomy and the taxonomic status of Ilex collina and Nemopanthus (Aquifoliaceae). Journal of the Arnold Arboretum 65: 243-250.
- Bailey LH. 1937. The standard cyclopedia of horticulture. 3 vol. New York: Macmillan. 3639 p.
- Begin J, Belanger L, Pfalzgraf J, Pineau M. 1990. Qualite de production dans les erablieres rouges de la plaine Drummondville, Quebec. Forestry Chronicle 66(4): 377-386.
- Bonner FT. 1974. Ilex L., holly. In: Schopmeyer CS, tech. coord. Seeds of woody plants in the United States. Agric. Handbk. 450. Washington DC: USDA Forest Service: 450–453.
- Curtis JT. 1959. The vegetation of Wisconsin: an ordination of plant communities. Madison: University of Wisconsin Press: 655 p.
- Cram H. 1988. A focus on peatlands and peat mosses. Ann Arbor: University of Michigan Press. 306 p.
- Dirr MA, Heuser CW Jr. 1987. The reference manual of woody plant propagation: from seed to tissue culture. Athens, GA: Varsity Press. 239 p.
- Farrar JL. 1995. Trees in Canada. Markham, ON: Fitzhenry and White. 502
- Gorchov DL. 1990. Pattern adaptation and constraint in fruiting synchrony within verterbrate dispersed woody plants. Oikos 58: 169–180.
- LeBlanc CM, Leopold DJ. 1992. Demography and age structure of a central New York shrub-carr 94 years after fire. Bulletin of the Torrey Botanical Club 119(1): 50-64.
- Nichols GE. 1934. The influence of exposure to winter temperatures upon the seed germination in various native American plants. Ecology 15: 364-373.
- Reed PB JR. 1988. National list of plant species that occur in wetlands. Biol. Rep. 88 (26.1), Northeast Region (region 1). Washington DC: USDI US Fish and Wildlife Service, Northeast Region.
- Rehder A. 1940. Manual of cultivated trees and shrubs. 2nd ed. New York: Macmillan. 996 p.
- Schopmeyer CS. 1974. Nemopanthus mucronatus (L.) Trel., mountain holly. In: Schopmeyer CS, tech. coord. Seeds of woody plants in the United States. Agric. Handbk. 450. Washington DC: USDA Forest Service: 553.
- Vitt DH, Slack NG. 1975. An analysis of the vegetation of sphagnum-dominated kettle-hole bogs in relation to environmental gradients. Canadian Journal of Botany 53: 332-359.

Nyssaceae—Sour-gum family

Nyssa L. tupelo

Franklin T. Bonner

Dr. Bonner is a scientist emeritus at the USDA Forest Service's Southern Research Station, Mississippi State, Mississippi

Growth habit and use. The 4 deciduous, arboreal species of tupelo—the genus *Nyssa*—native to North America (table 1) are valued for pulp, veneer, specialty wood products, wildlife food, and honey production. Water tupelo, black tupelo, and swamp tupelo were cultivated in North America before 1750 (Bonner 1974; Brown and Kirkman 1990).

Flowering and fruiting. The minute, greenish white flowers that appear in spring (table 2) may be either perfect or staminate and pistillate; flowers may be borne separately

on different trees. Fruits of the tupelos are thin-fleshed, oblong drupes about 10 to 38 mm long (figure 1). Their colors range from red to blue-black when they ripen in the autumn (table 2). Each fruit contains a bony, ribbed, usually 1-seeded stone (figures 2 and 3). Seeds of water tupelo range in color from white to dark brown or gray, and some are pinkish white. Seeds of all colors have germinated equally well (Bonner 1974). Trees of Ogeechee tupelo will bear fruit when they are about 5 years old (Kossuth and Scheer 1990), and 2-year-old stump sprouts of both swamp

| Scientific name & synonym(s) | Common name(s) | Occurrence | Height at maturity (m) |
|---|--|---|---------------------------|
| N. aquatica L. N. uniflora Wangenh. | water tupelo, tupelo-gum, sourgum, cotton-gum, swamp tupelo | Coastal Plain from Virginia to N Florida & Texas N to Missouri & S Illinois | 24–30 |
| N. biflora Walt. N. sylvatica var. biflora (Walt.) Sarg. N. sylvatica var. ursina (Small) Wen & Stuessy | swamp tupelo, blackgum, swamp, black-gum | Coastal Plain, chiefly from Delaware to S Florida & E Texas, N to W Tennessee | 40 |
| N. ogeche Bartr. ex. Marsh . N. acuminata Small | Ogeechee tupelo, Ogeechee-lime, sour tupelo, sour tupelo-gum, white tupelo | Coastal Plain from South Carolina to NW Florida | 12–15 |
| N. sylvatica Marsh. | black tupelo, blackgum, sourgum, tupelo-gum, pepperidge | Maine W to Michigan & Missouri, S to E Texas & S Florida | 15–18 |

| Species | Flowering | Fruit ripening | Color of ripe fruits | Fruit drop | |
|--------------|-----------|----------------|----------------------|------------|--|
| N. aquatica | Mar-Apr | Sept–Oct | Dark purple | Oct–Dec | |
| N. biflora | Apr-June | Aug-Oct | Blue-black | Sept-Dec | |
| N. ogeche | Mar–May | July-Aug | Red | Nov–Dec | |
| N. sylvatica | Apr-June | Sept-Oct | Blue-black | Sept–Nov | |

Figure 1—Nyssa, tupelo: fruits of N. aquatica, water tupelo (**upper left**); N. sylvatica, black tupelo (**upper right**); N. ogeche, Ogeechee tupelo (bottom).



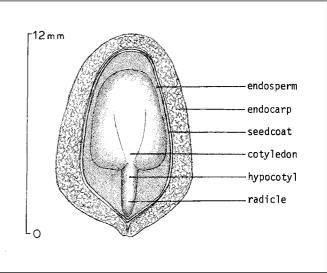
Figure 2—Nyssa, tupelo: stones (seeds) of N. aquatica, water tupelo (upper left); N. ogeche, Ogeechee tupelo (upper right); N. sylvatica, black tupelo (lower right); N. biflora, swamp tupelo (lower right).



tupelo and water tupelo have produced viable seeds (Priester 1979). Major seed production can be expected when trees reach a dbh of about 20 cm, and all of the tupelos typically fruit abundantly each year (Johnson 1990; Kossuth and Scheer 1990; McGee and Outcalt 1990).

Collection, extraction, and storage. Ripe tupelo fruits may be picked from the ground, from standing trees, or from freshly felled logging tops. Newly shed fruits of water tupelo with exocarps intact will float for as long as 100 days, and they may be skimmed from the top of the water or picked from drift piles (Johnson 1990; Schneider and Sharitz 1988). Ogeechee tupelo fruits that are partially

Figure 3—Nyssa sylvatica, black tupelo: longitudinal section through a seed.



dried may float also (Kossuth and Scheer 1990), but fruits of the other tupelos do not (McGee and Outcalt 1990). External fruit color is the best index of maturity in the field (table 2). To extract the seeds, the fruits should be run through a macerator with running water to float off the pulp. Small samples may be de-pulped by rubbing the fruits over a largemeshed screen, such as hardware cloth. For water tupelo, observed numbers of fruits per weight have been from 340 to 600/kg (155 to 270/lb). Fifty kilograms (100 lb) of black tupelo fruits should yield 12 kg (25 lb) of cleaned seeds (Bonner 1974). Seed weights are listed in table 3.

Water tupelo seeds are orthodox in storage behavior. They can be stored for at least 30 months in polyethylene bags at either 3 or -10 °C, if seed moisture contents are <20% or <10%, respectively (Bonner and Kennedy 1973). Seeds of black tupelo can be stored satisfactorily over 1 winter in cold, moist stratification in sand or in just cold storage (Vande Linde 1964). Removal of the pulp did not appear to be essential for retention of viability in either condition. There are no published storage data for other tupelo species, but it is probable that the same methods would be successful for them also.

Pregermination treatment. Tupelo seeds exhibit moderate embryo dormancy, and they benefit from cold, moist stratification. Treatment in moist sand and in plastic bags without medium have been used successfully (Bonner 1974; DeBell and Hook 1969). Good germination has been reported after only 30 days of stratification, but periods up

to 120 days may be needed for some seedlots (Bonner 1974; DuBarry 1963).

Germination tests. Official seed testing prescriptions for tupelos in North America (AOSA 1993) call for a temperature regime of 8 hours at 30 °C in light and 16 hours at 20 °C in the dark. Testing should be on moist blotters or creped cellulose wadding for 21 days (water tupelo) or 28 days (black tupelo). Stratification for 28 to 30 days should precede the test. Germination of stratified seeds has been tested in several other media (table 4), and each of these probably would be satisfactory for seeds of all tupelo species.

Nursery practice. Although untreated seeds may be sown in the fall (Heit 1967) spring-sowing of stratified seeds is recommended, particularly in the South. They may be broadcast or drilled in rows, with 50 seeds/m (15/ft) for water tupelo. Seeds should be planted 12 to 25 mm ($^{1}/_{2}$ to 1 in) deep or sown on the bed surface and rolled into the soil and mulched (Bonner 1974; Vande Linde 1964). Mulching with 2 to 3.5 cm (.8 to 1.4 in) of sawdust is recommended for water tupelo and with 6 mm ($^{1}/_{2}$ in) of sawdust or 1 cm (.4 in) of pine straw for swamp tupelo. After sowing, the seeds and mulch must not be allowed to dry excessively.

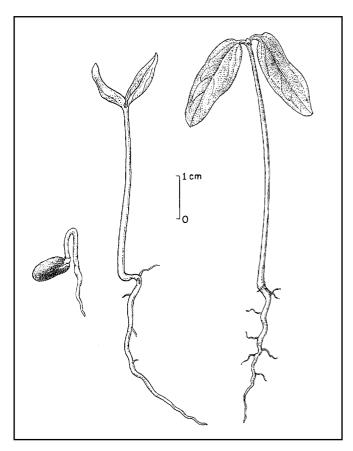
| Table 3—Ny | ssa, tupleo: seed weigh | ights | | | | |
|--------------|-------------------------|----------------------|--------------------------|-------|-------|---------|
| | | Cleaned seeds/weight | | | | |
| | | Ra | nge | Δ | vg | |
| Species | Collection place | /kg | /lb | /kg | /lb | Samples |
| N. aquatica | _ | _ | _ | 1,000 | 456 | _ |
| N. biflora | South Carolina | _ | _ | 5,320 | 2,415 | 10 |
| N. ogeche | | 2,300-3,100 | 1,040-1,420 | 2,700 | 1,230 | 2 |
| N. sylvatica | _ | 4,100-8,820 | 1,850 -4 ,000 | 7,280 | 3,300 | 5 |
| , | North Carolina | 5,750-8,500 | 2,610-3,860 | 7,450 | 3,380 | 10 |
| | Midwest | - | <u> </u> | 5,500 | 2,492 | 2+ |

Table 4—Nyssa, tupelo: germination test conditions and results on stratified seeds **Daily Germination test conditions Germination rate Germination %** Avg light Temp (°C) **Amt Purity Species** (hr) Medium Day Night **Days** (%) **Days** (%) Samples (%) N. aquatica 8 Kimpak 30 20 27 87 18 97 5 100 79 0 Water in petri dish 29 29 28 57 14 24 N. biflora ND Sand 60 51 30 20 69 12 N. ogeche 8 Kimpak 70 85 1 99 27 N. sylvatica var. 8 Kimpak 30 20 71 8 sylvatica

Sources: Bonner (1974), Debell and Hook (1969). ND = natural daylength in a greenhouse.

Sources: Bonner (1974), Earle and Jones (1969).

Figure 4—*Nyssa sylvatica*, black tupelo: seedling development at 1, 4, and 39 days after germination.



Shading with tobacco shade cloth can help keep beds moist and aid the newly emerged seedlings (Vande Linde 1964). Germination is epigeal (figure 4). Desirable seedbed densities for water and black tupelos are 100 to 150 seedlings/m² (9 to 14/ft²) (Williams and Hanks 1976. Vegetative propagation of tupelos is possible by softwood cuttings and grafting (Dirr and Heuser 1987).

References

AOSA [Association of Official Seed Analysts]. 1993. Rules for testing seeds. Journal of Seed Technology 16(3): 1–113.

Bonner FT. 1974. Nyssa L., tupelo. In: Schopmeyer CS, tech. coord. Seeds of woody plants in the United States. Agric. Handbk. 450. Washington, DC: USDA Forest Service: 554–557.

Bonner FT, Kennedy HE Jr. 1973. Storage of water tupelo seeds. Tree Planters' Notes 24(4): 7–8.

Brown CL, Kirkman LK. 1990. Trees of Georgia and adjacent states. Portland, OR: Timber Press. 292 p.

DeBell DS, Hook DD. 1969. Seeding habits of swamp tupelo. Res. Pap. SE-47. Asheville, NC: USDA Forest Service, Southeastern Forest Experiment Station. 8 p.

Dirr MA, Heuser CW Jr. 1987. The reference manual of woody plant propagation. Athens, GA:Varsity Press. 239 p.

DuBarry AP Jr. 1963. Germination of bottomland tree seed while immersed in water Journal of Forestry 61: 225–226.

Earle FR, Jones Q. 1962. Analyses of seed samples from 113 plant families. Economic Botany 16: 221–250.

Heit CE. 1967. Propagation from seed: 8. Fall planting of fruit and hardwood seeds. American Nurseryman 126 (4): 12–13, 85–90.

Johnson RL. 1990. Nyssa aquatica L., water tupelo. In: Burns RN, Honkala BH, tech. coords. Silvics of North America. Volume 2, Hardwoods. Agric. Handbk. 654. Washington, DC: USDA Forest Service: 474–478. Kossuth SV, Scheer RL. 1990. Nyssa ogeche Bartr: ex Marsh., Ogeechee tupelo. In: Burns RM, Honkala BH, tech. coord. Silvics of North America. Volume 2, Hardwoods. Agric. Handbk. 654. Washington, DC: USDA Forest Service: 479–481.

Little EL Jr. 1978. Checklist of United States trees (native and naturalized). Agric. Handbk. 541. Washington, DC: USDA Forest Service. 375 p.

McGee CE, Outcalt KW. 1990. Nyssa sylvatica Marsh., black tupelo. N. sylvatica Marsh. var. sylvatica; black tupelo (typical), N. sylvatica var. biflora (Walt.) Sarg., swamp tupelo. In: Burns RM, Honkala BH, tech. coords. Volume 2, Hardwoods. Agric. Handbk. 654. Washington, DC: USDA Forest Service: 482–489.

Priester DS. 1979. Stump sprouts of swamp and water tupelo produce seeds. Southern Journal of Applied Forestry 3: 149–151.

Radford AE, Ahles HÉ, Bell CR. 1964. Guide to the vascular flora of the Carolinas. Chapel Hill: University of North Carolina Book Exchange.

Schneider RL, Sharitz RR. 1988. Hydrochory and regeneration in a bald cypress—water tupelo swamp forest. Ecology 69: 1055–1063.

Vande Linde F. 1964. Nursery practices for southern oaks and gums. Tree Planters' Notes 65: 24–26.

Williams RD, Hanks SH. 1976. Hardwood nurseryman's guide. Agric. Handbk. 473. Washington, DC: USDA Forest Service. 78 p.

Rosaceae—Rose family

Oemleria cerasiformis (Torr. & Gray ex Hook. & Arn.) Landon

osoberry

William I. Stein

Dr. Stein is a forest ecologist emeritus at the USDA Forest Service's Pacific Northwest Research Station, Corvallis, Oregon

Other common names. Indian plum, squaw-plum, Indian peach.

Growth habit, occurrence, and uses. The genus *Oemleria* contains a single species—osoberry, *Oemleria cerasiformis* (Torr. & Gray ex Hook. & Arn.) Landon. Osoberry was described originally as *Nuttalia cerasiformis*, then identified for decades as *Osmaronia cerasiformis* (Hunt 1970) until an earlier legitimate name was rediscovered about 30 years ago (Landon 1975).

Osoberry is a deciduous, generally multiple-stemmed shrub that is 1.5 to 5 m or taller and sometimes develops into a small tree (Abrams 1944; Hitchcock and others 1961). A plant may have 10 or more stems and can produce new stems throughout its lifetime. Individual stems 7 m tall and 50 years of age have been observed (Allen and Antos 1993). Osoberry's native range is from the Pacific Coast eastward into the Cascade Mountains and the Sierra Nevada from southwest British Columbia southward to California, extending to Tulare County in the Sierras and northern Santa Barbara County in the coastal ranges (Hitchcock and others 1961; McMinn 1970). It is most widely distributed from the Willamette Valley northward to Vancouver Island on stream terraces, alluvial soils, and other moist to moderately dry locations, especially in Oregon white oak (Quercus garryana Dougl. ex Hook.) woodlands and open Douglas-fir (Pseudotsuga menziesii (Mirb.) Franco) forests. Based on a sampling of osoberry stands at 56 locations, Antos and Allen (1990b) concluded that its geographical distribution is related to (1) a fairly mild maritime climate, (2) moist areas over much of its range, (3) an inability to tolerate low light levels or wet soils, and (4) a need for disturbance to allow seedling establishment. It is most common at elevations below 250 m but occurs up to 1,700 m in the southern part of its range (Antos and Allen 1990b; Munz and Keck 1959). Two varieties were described in 1905-lancifolia in British Columbia and nigra in Washington (Hitchcock and others 1961)—but their recognition is now uncertain.

Ripening osoberry fruits are highly attractive to birds such as cedar waxwings (*Bombycilla cedrorum*), and ripe fruits are readily eaten by both birds and mammals (Dayton 1931; Dimock and Stein 1974). The fruits were eaten in small quantities fresh, cooked, or dried by Native American peoples in the Pacific Northwest; twigs and bark were used for several medicinal purposes (Gunther 1945; Mitchem 1993; Pojar and Mackinnon 1994). Flavor of the fruits apparently varies by locality, from sweet to bitter (Dayton 1931). Its attractiveness as an ornamental includes flushing of light green leaves and white flowers much earlier than other plant associates, handsome variegated appearance as scattered leaves throughout the crown turn yellow in early summer, and colorful clusters of fruit (figure 1) that soon disperse or are eaten by wildlife.

Figure 1—Oemleria cerasiformis, osoberry: ripe and nearripe fruits; their color changes from reddish to purple when fully ripe.



Flowering and Fruiting. Anatomical and natural population studies have confirmed strongly that osoberry is dioecious, with male and female plants similar in size, growth form, morphology of vegetative structures, and microhabitats occupied (Allen and Antos 1988, 1993, 1999; Antos and Allen 1990a; Sterling 1964). Flowering period in osoberry is relatively short and varies with latitude and elevation from January to May concurrent with leaf development (Allen 1986; Haskin 1967; Hitchcock and others 1961; McMinn 1970). Both male and female plants flower frequently except in low light; male plants are generally more abundant and may have up to 3 times as many flowers as female plants (Allen 1986; Allen and Antos 1988, 1993). Male plants start flowering earlier than female plants but reach peak abundance and finish flowering later (Allen 1986). First flowering has occurred 2 years after germination on male plants raised from seed (Allen and Antos 1993). The 5-petaled flowers are white, fragrant, and borne on drooping racemes (figure 2). Osoberry pollen is sculptured and distinctive among Rosaceae pollens studied in western Canada (Hebda and others 1991).

Pistillate flowers may yield up to 5 thin-fleshed, single-seeded drupes per flower, but generally fewer than 60% of pistils on a plant bear fruit; production from 10 to 20 of pistils has been reported (Antos and Allen 1994, 1999). Higher light levels favorably influence fruit set; exposure to light is gained by early flowering before deciduous associates leaf out (Allen and Antos 1988). Fruits develop and ripen in 10 to 12 weeks near Victoria, British Columbia (Antos and Allen 1994). Developing fruits become peach colored, then reddish, and finally deep blue-black under a whitish bloom when ripe (figure 1). In the Pacific Northwest, dispersal by gravity, birds, and mammals may begin in May and be nearly finished in July (Dimock and Stein 1974), substantially

Figure 2—*Oemleria cerasiformis*, osoberry: white flowers are borne on drooping racemes.



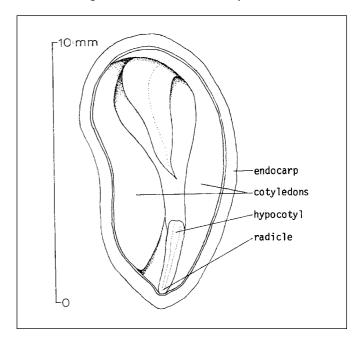
earlier than the August 1 to September 15 collection period listed for California by Mirov and Kraebel (1939).

Collection, extraction, and storage. Clusters of the ripe 1-seeded drupes can be stripped readily from the shrubs by hand. Fruits in small collections are de-pulped easily by rubbing them against a submerged screen or by running them through a macerator followed by repeated washings to float off the loosened pulp. Fruit biomass is about half pulp and half seed (ovendry weight); the seeds have a much higher nitrogen concentration (Antos and Allen 1990a, 1994). Osoberry seeds have a bony endocarp (Abrams 1944) and lack endosperm (figures 3 and 4). Air-drying is needed to minimize molding in cool dry storage.

Figure 3—*Oemleria cerasiformis*, osoberry: seeds have a bony endocarp.



Figure 4—*Oemleria cerasiformis*, osoberry: longitudinal section through a seed shows folded cotyledons



About 11 kg (25 lb) of seeds (cleaned and air-dried for 24 hours) can be obtained from 45 kg (100 lb) of fresh drupes, based on 7 samples (Dimock and Stein 1974). Cleaned seeds air-dried for 4 weeks averaged 10.2/g (4,630/lb) for 12 samples from western Washington. Heavier seed weights have been reported from other parts of the osoberry's range—4.0/g (1,800/lb) in California (Mirov and Kraebel 1939) and 9.2/g (4,175/lb) in British Columbia (Antos and Allen 1994). Seeds generally are full, 98 to 100% in 4 samples (Dimock and Stein 1974).

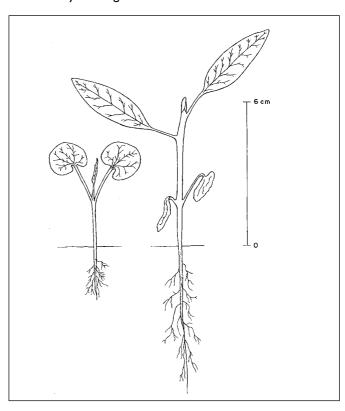
Pregermination treatments and germination tests.

Lengthy cold moist stratification is needed to overcome dormancy in fresh osoberry seeds (Dimock and Stein 1974; Mirov and Kraebel 1939). In a comparison of stratification periods at 3.3 °C in peat moss followed by 21 days at alternating 30 to 20 °C day/night temperatures, Dimock and Stein (1974) found that 60 days of stratification barely triggered germination, whereas 120 days were required for nearly complete germination. Osoberry seeds are capable of germinating at 3.3 °C during lengthy stratification—84% of total germination in 120 days, full germination in 180 days (table 1). Over 90% germination is obtainable from good seeds. Germination is epigeal (figure 5).

Nursery practice. Osoberry was introduced to cultivation by Theodor Hartweg in 1848 (Hunt 1970). It has been propagated primarily from seeds but also from suckers and cuttings. It lacks rhizomes or stolons, but some layering occurs naturally when woody debris presses stems to the ground (Antos and Allen 1990b). Tips of branches have been propagated vegetatively in a frame with bottom heat (Mirov and Kraebel 1939).

Though fruits ripen and are disseminated naturally by early summer, the seeds rarely, if ever, germinate within the year of dispersal (Dimock and Stein 1974). However, in the

Figure 5—Oemleria cerasiformis, osoberry: seedlings at 40 and 120 days after germination.



following year, they may germinate as early as mid-February. Seeds collected in July, cleaned, and stored at room temperature until sown outdoors in flats in late December began germinating in March in Victoria, British Columbia; second-year germination started in early February and varied from 0 to 70% of total germination for individual seedlots (Allen and Antos 1995). Total germination ranged from 1 to 96% among the 25 lots of 100 seeds each representing 5 plants at each of 5 collection areas in British Columbia and Washington.

| ble 1 —Oemleria cerasiformis, osoberry: effect of stratification on germination | | | | |
|--|---------------------------------------|--|--------------------------|--|
| Stratification at 3.3 °C (days) | Germination during stratification (%) | Additional germination during 21 days at 30/20 °C (%) | Total germination (%) | |
| 60 | 0 | ı | 1 | |
| 90 | 21 | 37 | 58 | |
| 120 | 80 | 14 | 94 | |
| 160 | 94 | 0 | 94 | |
| 180 | 95 | 0 | 95 | |

References

- Abrams L. 1944. Illustrated flora of the Pacific States, Stanford, CA: Stanford University Press, Volume 2, 635 p.
- Allen GA. 1986. Flowering pattern and fruit production in the dioecious shrub *Oemleria cerasiformis* (Rosaceae). Canadian Journal of Botany 64: 1216–1220.
- Allen GA, Antos JA. 1988. Relative reproductive effort in males and females of the dioecious shrub *Oemleria cerasiformis*. Oecologia 76: 111–118.
- Allen GA, Antos JA. 1993. Sex ratio variation in the dioecious shrub Oemleria cerasiformis. American Naturalist 141: 537–553.
- Allen GA, Antos JA. 1995. Personal communication. Victoria, BC: University of Victoria.
- Antos JA, Allen GA. 1990a. A comparison of reproductive effort in the dioecious shrub *Oemleria cerasiformis* using nitrogen, energy, and biomass as currencies. American Midland Naturalist 124: 254–262.
- Antos JA, Allen GA. 1990b. Habitat relationships of the Pacific Coast shrub Oemleria cerasiformis (Rosaceae). Madroño 37: 249–260.
- Antos JA, Allen GA. 1994. Biomass allocation among reproductive structures in the dioecious shrub *Oemleria cerasiformis*—a functional interpretation. Journal of Ecology 82: 21–29.
- Antos JA, Allen GA. 1999. Patterns of reproductiive effort in male and female shrubs of *Oemleria cerasiformis*: a six-year study. Journal of Ecology 87: 77–84.
- Dayton WA. 1931. Important western browse plants. Misc. Pub. 101. Washington, DC: USDA. 214 p.
- Dimock EJ II, Stein WI. 1974. Osmaronia (Torr. & Gray) Greene, osoberry. In: Schopmeyer CS, tech. coord. Seeds of woody plants in the United States. Agric. Handbk. 450. Washington, DC: USDA Forest Service: 561–563.

- Gunther E. 1945. Ethnobotany of western Washington. Seattle: University of Washington Press. 61 p.
- Haskin LL. 1967. Wild flowers of the Pacific Coast. Portland, OR: Binfords and Mort. 408 p.
- Hebda RJ, Chinnappa CC, Smith BM. 1991. Pollen morphology of the Rosaceae of western Canada: 4. *Luetka, Oemleria, Physocarpus, Prunus.* Canadian Journal of Botany 69: 2583–2596.
- Hitchcock CL, Cronquist A, Ownbey M, Thompson JW. 1961. Vascular plants of the Pacific Northwest. Seattle: University of Washington Press. Pt. 3, 614 p.
- Hunt DR. 1970. Osmaronia cerasiformis, Rosaceae. Curtis's Botanical Magazine NS 178(1): Tab. 582.
- Landon JW. 1975. A new name for Osmaronia cerasiformis (Rosaceae). Taxon 24: 200.
- McMinn HE, 1970. An illustrated manual of California shrubs, Berkeley: University of California Press, 663 p.
- Mitchem, CM. 1993. Short notes on *Oemleria*. Plantsman 14(4): 252–255. Mirov NT, Kraebel CJ. 1939. Collecting and handling seeds of wild plants. For Pub. 5. Washington, DC: USDA Civilian Conservation Corps. 42 p.
- Munz PA, Keck DD. 1959. A California flora. Berkeley: University of California Press. 1681 p.
- Pojar J, Mackinnon A, eds. 1994. Plants of the Pacific Northwest Coast. Redmond, WA: Lone Pine Publishing. 527 p.
- Sterling C. 1964. Comparative morphology of the carpel in the Rosaceae: 2. Prunoideae: *Maddenia, Pygeum, Osmaronia*. American Journal of Botany 51: 354–360.

Oleaceae—Olive family

Olea europaea L.

George C. Martin

Dr. Martin is professor of pomology emeritus at the University of California, Davis, California

Growth habit. Olive is a member of the Oleaceae, the family that contains the genera Fraxinus (ash), Forsythia (golden bell), Forestiera (F. neomexicana, the California "wild-olive"), Ligustrum (privet), and Syringa (lilac) as well as Olea (olive). Commercial olives belong to the species Olea europaea L. There are about 20 species of Olea found in tropical and subtropical regions of the world, but only O. europaea L. produces edible fruit.

Olive is a long-lived evergreen tree; some specimens have been reported to live for 1,000 years. The wood resists decay, and when the top of the tree is killed by mechanical damage or environmental extremes, new growth arises from the root system. Whether propagated by seed or cuttings, the root system generally is shallow, spreading to 0.9 or 1.2 m even in deep soils. The above-ground portion of the olive tree is recognizable by the dense assembly of limbs, the short internodes, and the compact nature of the foliage. Light does not readily penetrate to the interior of an olive tree unless the tree is well managed and pruned to open light channels toward the trunk. If unpruned, olives develop multiple branches with cascading limbs. The branches are able to carry large populations of fruit on terminal twigs, which are pendulous and flexible—swaying with the slightest breeze.

Olive leaves are thick, leathery, and oppositely arranged. Each leaf grows over a 2-year period. Leaves have stomata on their lower surfaces only. Stomata are nestled in peltate trichomes that restrict water loss and make the olive relatively resistant to drought. Some multicellular hairs are present on leaf surfaces. Olive leaves usually abscise in the spring when they are 2 or 3 years old; however, as with other evergreens, leaves older than 3 years are often present.

Flower bud inflorescences are borne in the axil of each leaf. Usually the bud is formed on the current season's growth and begins visible growth the next season. Buds may remain dormant for more than a year and then begin growth, forming viable inflorescences with flowers a season

later than expected. When each leaf axil maintains a developing inflorescence, there are hundreds of flowers per twig. Each inflorescence contains between 15 and 30 flowers, depending on developmental processes for that year and the cultivar.

The flowers are borne on the inflorescence and are small, yellow-white, and inconspicuous. Each contains a short, 4-segmented calyx and a short-tubed corolla containing 4 lobes. The 2 stamens are opposite on either side of the 2-loculed ovary that bears a short style and capitate stigma. Two types of flowers are present each season: perfect flowers, containing stamen and pistil, and staminate flowers, containing aborted pistils and functional stamens. The proportion of perfect and staminate flowers varies with inflorescence, cultivar, and year. Large commercial crops occur when 1 or 2 perfect flowers are present among the 15 to 30 flowers per inflorescence. As a rule, more staminate flowers than pistillate flowers are present.

The perfect flower is evidenced by its large pistil, which nearly fills the space within the floral tube. The pistil is green when immature and deep green when open at full bloom. Staminate flower pistils are tiny, barely rising above the floral tube base. The style is small and brown, greenish white, or white, and the stigma is large and plumose as it is in a functioning pistil.

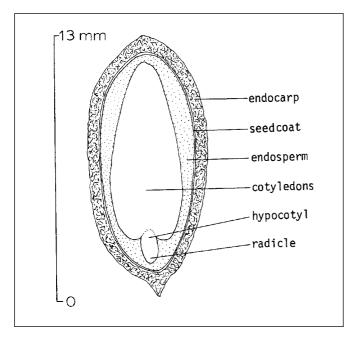
The olive fruit is a drupe, botanically similar to almond, apricot, cherry, nectarine, peach, and plum fruits. The olive fruit consists of carpel, and the wall of the ovary has both fleshy and dry portions. The skin (exocarp) is free of hairs and contains stomata. The flesh (mesocarp) is the tissue eaten, and the pit (endocarp) encloses the seed. Fruit shape and size and pit size and surface morphology vary greatly among cultivars.

The mature seed (figure 1) is covered with a thin coat that covers the starch-filled endosperm (figure 2). The latter surrounds the tapering, flat leaflike cotyledons, short radicle

Figure I—Olea europaea, olive: stone.



Figure 2—*Olea europaea*, olive: longitudinal section through a stone.



(root), and plumule (stem). Seed size and absolute shape vary greatly with cultivar.

The seed undergoes most of its development starting in July and ending in about September. The fruit is horticulturally mature in September or October (ready for the California black-ripe or green-ripe process), and physiologically mature in January or February. The seed is horticulturally mature by October, and if harvested and stratified at that time it will achieve maximum germination (Lagarda and others 1983a). When the fruit is physiologically mature by January, seed germination is greatly reduced.

Occurrence. The origin of olive is lost in prewritten history. The wild olives *Olea chrysophylla* Lam. and *O. europaea* L. var. *oleaster* most probably yielded the domes-

ticated form *O. europaea* L. These wild types are known to have existed in the region of Syria about 6,000 years ago (Zohary and Spiegal-Roy 1975). From the eastern Mediterranean, olive trees were spread west throughout the Mediterranean area and into Greece, Italy, Spain, Portugal, and France. In 1560, the Spanish Conquistadors carried olive cuttings and seeds to Peru. From there or independently, olive was found in Mexico at Jesuit missions. The Franciscan padres carried olive and other fruits from San Blas, Mexico, into California. Sent by Jose de Galvez, Father Junipero Serra established Mission San Diego de Acala in 1769. Though oil production began there in the next decade, the first mention of oil was written in the records of Mission San Diego de Alcala in 1803 as described by Father Lasuen.

Use. By the late 1800s, olive oil production in California was sufficient to supply markets outside of California. By the 1900s, California olive oil production had met the competition from imported olive oil and American vegetable oil and, in an effort to survive, the canning olive industry was born. During the 20th century, the California canning olive occupied a strong market position in America, with olive oil as a salvage industry. Currently, a renewed emphasis in health benefits of monosaturated olive oil has lead to a resurgence of olive oil production in California.

The olive tree has been used widely for shade around homes and as a street tree in cities. Its distribution is only limited by cold weather in the winter, as temperatures below –9.4 °C are lethal (Denney and others 1993).

Varieties. Several hundred varieties of olive are known and can be found at the World's Olive Variety Collection in Cordoba, Spain (del Rio and Caballero 1994). A smaller collection exits at the United States Germplasm Repository at Winters, California. Varieties differ by features of the tree shape, leaves, and fruit. Canning varieties possess larger fruit than do oil varieties. Any of the varieties are useful for landscape purposes. The varieties grown in California for canning are 'Manzanillo', 'Mission', 'Sevillano', 'Ascolano', and 'Barouni'.

Flowering and fruiting. Floral initiation occurs by November (Pinney and Polito 1990), after which, flower parts form in March. Unlike deciduous fruits with a short induction-to-initiation cycle, induction in olive may occur as early as July (about 6 weeks after full bloom), but initiation is not easily seen until 8 months later in February. Complex microscopic and histochemical techniques reveal evidence of floral initiation by November, but the process of developing all the flower parts starts in March. Some olive cultivars,

such as those grown in Crete, southern Greece, Egypt, Israel, and Tunisia, bloom and fruit heavily with very little winter chilling; whereas those originating in Italy, Spain, and California require substantial chilling for good fruiting.

In experiments with the cultivars grown in California, optimum flowering occurred when the temperature fluctuated daily between 15.5 to 19 °C maximum and 2 to 40 °C minimum. Trees held at a constant temperature of 13 °C also bloomed profusely but had poor pistillate flower formation. If temperatures did not rise above 7.5 °C or fall below 15.5 °C, trees did not bloom. At 13 °C, both chilling and warmth are sufficient for flowering but not for complete flower development. In contrast to flower buds, vegetative buds of olive seem to have little if any dormancy, growing whenever the temperatures are much above 21 °C. In addition to winter chilling, inflorescence formation requires leaves on the fruiting shoots. Therefore, it is important to prevent defoliation. The occasional occurrence of hot, dry winds during the blooming period has been associated with reduced fruit set. Winds or heat increase the amount of natural abscission.

Prolonged, abnormally cold weather during April and May, when the olive flower buds should be developing rapidly, can have a detrimental effect on subsequent flowering, pollination, and fruit set. Such weather occurred in California in the spring of 1967, delaying bloom by several weeks and leading to flower abnormalities and a crop of only 14,000 tons, the lightest in modern California history. In California, fruit on the tree by July 1, as a rule, continue on to maturity.

At full bloom, flowers are delicately poised for pollination, when some 500,000 flowers are present in a mature tree; a commercial crop of 7 metric tons/ha (3 tons/ac) or more can be achieved when 1 or 2% of these flowers remain as developing fruit. By 14 days after full bloom, most of the flowers destined to abscise have done so. By that time, about 494,000 flowers have abscised from a tree that started with 500,000 flowers.

Olives are polygamo-monoecious. The flowers are born axially along the shoot in panicles. The panicles of 'Barouni', 'Manzanillo', 'Mission', and 'Sevillano' carry an average of 12 to 18 flowers; 'Ascolano' average 20 flowers. Perfect flowers, those with both pistillate and staminate parts, normally consist of a small calyx, 4 petals, 2 stamens and filaments supporting large pollen-bearing anthers, and a plum-green pistil with a short thick style and a large stigma. Perfect flowers are borne apically in an inflorescence, and within the typical triple-flower inflorescence the middle flower is generally perfect. Imperfect flowers are staminate,

with the pistil either lacking or rudimentary. Flowers with abortive anthers also occur and are common in 'Sevillano'.

Cultivars vary, but most abscission occurs soon after full bloom and final fruit set nearly always occurs within 6 weeks of full bloom. Further fruit abscission can result from pest infestation and environmental extremes. When trees have an inflorescence at nearly every leaf axil a commercial crop occurs with 1 to 2% fruit set; with a small population of inflorescence, a commercial crop may require 10% fruit set.

"Shotberries" (parthenocarpic fruits) occur randomly and for reasons not clearly understood. When shotberries occur, they may be seen in clusters on each inflorescence. Here the interfruit competition for raw materials differs from that of normal olive fruits. Shotberries mature much earlier than normal fruit and may be more prevalent when conditions favor a second large crop in succession.

The endocarp (pit) enlarges to full size and hardens by 6 weeks after full bloom. At that time, the endosperm begins to solidify and embryo development takes place, leading to embryo maturity by September. The mesocarp (flesh) and exocarp (skin) continue their gradual growth. The fruits begin changing from the green color to yellow-white (straw) and accumulate anthocyanin from the distal or base end. The purple to black color eventually bleeds into the mesocarp, signaling fruit overmature for the California black-ripe or green-ripe processing. As has been reported for most other fruit crops, trees with few fruits mature their crops earlier than trees with many fruits.

Collection, extraction, storage, and germination of For seed production, the fruits should be harvested when ripe, but before they turn black. This period extends from late September to mid-November, depending on the cultivar (Largarda and others 1983a&b). Pits are removed from the flesh of the fruit with macerators. Pits can be stored in a dry place for years or planted directly, but germination is slow and uneven. Pregermination treatments are designed to overcome both seedcoat (mechanical) and embryo dormancies. Mechanical or chemical scarification is used to treat mechanical dormancy. In scarification, the endocarp can be cracked mechanically or clipped at the radicle end, with care taken not to damage the embryo. Clipping just the cotyledonary end of the endocarp does not improve germination. Good germination results can be obtained using a seed cracking device before subsequent handling procedures (Martin and others 1986). Pits may be soaked in concentrated sulfuric acid to soften the endocarp. Soaking time depends on the thickness of the endocarp; typical soaking times for 'Manzanillo' are between 24 and 30 hours. The

| | Frui | ts/wt | Seed wt/met | Seed wt/metric ton of fruit | | Seeds/weight | |
|--------|------|-------|-------------|-----------------------------|-------|--------------|--|
| | /kg | /b | kg | lb | Люд | /b | |
| Small | 706 | 320 | 778 | 353 | 4,410 | 2,000 | |
| Medium | 198 | 90 | 584 | 265 | 1,654 | 750 | |
| Large | 99 | 45 | 485 | 220 | 992 | 450 | |

acid bath is followed by 1 to 2 hours of rinsing in water (Crisosto and Sutter 1985).

The pits can be planted directly after the endocarp treatments. Pits should be planted at a depth about 2 to 3 times their diameter. Seeds planted outdoors in December do not germinate until the following spring. Pits can also be planted in pots or seedbeds in a greenhouse maintained at a 21 to 24 °C daytime temperature. Germination takes up to 3 months. It is critical that the seeds do not dry out after germination begins. The number of fruits and seeds per weight for 3 commercial size classes are listed in table 1.

Germination is quicker and more uniform when treatments to overcome internal dormancy are carried out in addition to scarification. The most successful of these treatments on a commercial scale is stratification. Pits are scarified as described above and then soaked in water at room temperature for 24 hours. The pits are mixed with moist

sand or vermiculite and then placed in the dark in a controlled environment. The temperature is kept at 15 °C for 30 days. Stratification is thought to reduce abscisic acid (which inhibits germination) within the embryo or seedcoat. After stratification, pits can be planted outdoors if the weather is suitable; severe weather can cause losses. Pits can be planted in a greenhouse maintained at a 21 to 27 °C daytime temperature. Bottom heat is necessary. Germination should occur within 1 month. Transplanting seedlings from the greenhouse to the nursery should include steps to harden the seedlings, such as partial shade provided by a lathhouse. Adequate irrigation and fertilization are recommended to ensure continued rapid growth.

Nursery practice and seedling care. Virtually all olive trees are produced from rooted cuttings. Seed handling difficulties, low germination percentage, and slow initial seedling growth rate make seedling production impractical.

References

Crisosto C, Suffer EG. 1985. Improving 'Manzanillo' olive seed germination HortScience 20: 100-102.

del Rio C, Caballero JM. 1994. Preliminary agronomical characterization of 131 cultivars introduced in the Olive Germplasm Bank of Cordoba in March 1987. Acta Horticulturae 356: 110-115.

Denney JO, Martin GC, Kammereck R, Ketchie DO, Connell JH, Krueger WH, Osgood JW, Sibbeft GS, Nour GA. 1993. Freeze damage and coldhardiness in olive: findings from the 1990 freeze. California Agriculture 47:

Lagarda A, Martin GC, Kester DE. 1983a. Influence of environment, seed tissue and seed maturity on 'Manzanillo' olive seed germination. HortScience 18: 868-869.

Largarda A, Martin GC, Polito VS. 1983b. Anatomical and morphological development of 'Manzanillo' olive seed in relation to germination. Journal of the American Society of Horticultural Science 108: 741–743.

Martin GC, Kuniyuki AH, Mehlschau JJ, Whisler J. 1986. Semi-automated pit cracking machine for rapid seed removal. HortScience 21: 535-536. Pinney J, Polito VS. 1990. Flower initiation in 'Manzanillo' olive. Acta Horticulturae 286: 203-205.

Zohary D, Spiegal-Roy P. 1975. Beginnings of fruit growing in the world. Science 187: 319-327.

Fabaceae—Pea family

Olneya tesota Gray olneya

Robert Becker

Mr. Becker retired from the USDA Agricultural Research Service's Western Regional Research Center

Other common names. ironwood, desert ironwood, *palo fierro*, *tesota*.

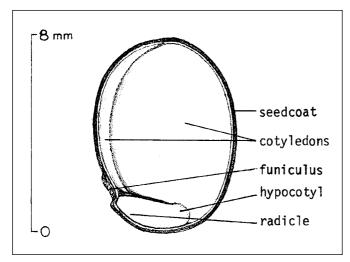
Growth habit, occurrence, and uses. Olneya is a long-lived, multi-trunked, broad-crowned, deciduous tree, 5 to 10 m high, that is commonly found at elevations below 600 m in desert washes and valleys of the Sonora Desert in California, Arizona, Baja California, Baja California Sur, and Sonora (Munz 1974; Shreve and Wiggins 1964). It will grow in areas receiving less water than is required to support mesquite (*Prosopis* spp.) (Felker 1981), has a frost tolerance similar to that of citrus, and will nodulate and fix nitrogen (Felker and Clark 1981). Olneya provides browse for cattle and habitat for native animals; it serves as a nurse plant for cacti and other plants (Nabhan and Carr 1994; Suzan and others 1994). It was also a food source for early cultures of Native Americans (Felger and Moser 1985). The seeds contain large amounts of canavanine, an arginine analog that is a potent growth inhibitor (Becker 1983). The wood is very

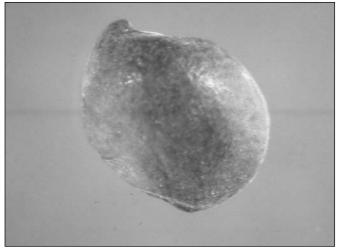
dark, used for carvings, and will not float, its density being 1.22. The tree is threatened by introduced pasture grasses, urbanization, and illegal harvesting for charcoal and artists' wood.

Flowering and fruiting. Flowering occurs from April to June (Munz 1984; Shreve and Wiggins 1964). The pinkish to pale rose-purple flowers, 8 to 9 mm long, produce a legume (pod) that may contain 1 to 2, or sometimes 3 or 4 or more seeds. The legume is light brown, rounded, and hairy, and measures 4 to 6 cm in length (Munz 1984; Shreve and Wiggins 1964). The seeds are chestnut brown to blackish, shiny, ovoid, and 8 to 9 mm long (figure 1) (Irving and Becker 1985).

Collection and storage of fruits. Legumes on the tree may be picked in June or July or fallen legumes and seeds may be hand-gathered. The legumes dehise easily (Felker 1981). Many seeds are infested with insect larvae when collected, so the seeds should be stored cold or fumigated. Seed

Figure I — Olneya tesota, olneya: longitudinal section through a seed (left) and exterior view (right).





counts on 2 samples were 4,400 and 4,850 seeds/kg (2,000 and 2,200/lb) (Krugman 1974), with a reported yield of 8 kg (17.6 lbs) of seeds/tree (Felker 1981).

Germination and nursery practice. Fresh seeds germinate readily when soaked for 12 to 24 hours in water; stored seeds may require longer soaking. Mild scarification before soaking is often helpful (Emery 1964; Krugman 1974). Seeds can be broadcast sown in the spring and covered with 6 mm ($\frac{1}{2}$ in) of soil or sand. Small seedlots can be germinated in planting flats or small containers and then transplanted. Seeds will rot easily, so extra care must be taken in watering (Everett 1957; Krugman 1974). Initial germination is prompt when soaked or watered, often occurring within 18 to 24 hours of sowing (Everett 1957; Krugman 1974). Seedlings appear within 6 days after sowing (Krugman 1974).

References

- Becker R. 1983. Nutritional evaluation and chemical composition of seeds from desert ironwood Olneya tesota. International Tree Crops Journal 2 (3/4): 297-312.
- Emery D. 1964. Seed propagation of native California plants. Leaflet. Santa Barbara Botanical Garden I (10): 81-96.
- Everett PC. 1957. A summary of the culture of California plants at the Rancho Santa Ana Botanic Garden 1927-1950. Claremont, CA: Rancho Santa Ana Botanical Garden. 223 p.
- Felger RS, Moser, MB. 1985. People of the desert and sea: ethnobotany of the Seri Indians. University of Arizona Press. 435 p.
- Felker P. 1981. Uses of tree legumes in semiarid regions. Economic Botany 35(2): 174-186.
- Felker P, Clark PR. 1981. Nodulation and nitrogen fixation (acetylene reduction) in desert ironwood (Olneya tesota). Oecologia 48(2): 292-293.
- Irving DW, Becker R. 1985. Seed structure and composition of potential new crops. Food Microstructure 4(1): 43-53.
- Krugman SL. 1974. Olneya tesota, tesota. In: Schopmeyer CS, tech. coord. Seeds of woody plants in the United States, Agric. Handbk, 450. Washington, DC: USDA Forest Service: 560.
- Munz PA. 1974. A flora of Southern California. Berkeley: University of California Press, 1086 p.
- Nabhan GP, Carr JL, eds. 1994. Ironwood: an ecological and cultural keystone of the Sonoran Desert. Occ. Pap. 1. Washington DC: Conservation International, 92 p.
- Shreve F, Wiggins IL. 1964. Vegetation and flora of the Sonoran Desert. Volume I. Stanford, CA: Stanford University Press, 840 p.
- Suzan H, Nabhan GP, Patten DT. 1994. Nurse plant and floral biology of a rare night-blooming cereus Peniocereus striatus (Brandegee) f. Buxbaum. Conservation Biology 8(2): 461-470.

Betulaceae—Birch family

Ostrya virginiana (P. Mill.) K. Koch

eastern hophornbeam

William B. Leak and Franklin T. Bonner

Dr. Leak is a silviculturist at the USDA Forest Service's Northeastern Research Station, Durham, New Hampshire; Dr. Bonner is a scientist emeritus at the USDA Forest Service's Southern Research Station, Mississippi State, Mississippi

Other common names. hophornbeam, American hophornbeam, hornbeam, leverwood, ironwood.

Growth habit, occurrence, and uses. Three of the 8 species of the hophornbeam genus—Ostrya—are native to the United States; of these, eastern hophornbeam is the most common (Little 1979). It is a small deciduous tree that attains a maximum height of about 18 m and occurs throughout the eastern half of North America, ranging from Nova Scotia and southeastern Manitoba in Canada south to eastern Texas and northern Florida. It also occurs in the mountains of Mexico, El Salvador, and Honduras (Little 1979). Small trees often occur in the understory on a wide variety of sites ranging from deep, moist soils to dry and gravelly or rocky slopes (Metzger 1990).

The heavy, hard, durable wood has been used for fence posts, tool handles, and other specialty items (Schopmeyer and Leak 1974). Eastern hophornbeam also provides food and cover for many birds and some mammals. The seeds are a preferred food for sharp-tailed grouse (*Pedioecetes phasianellus*) and wild turkey (*Meleagris gallopavo*), and the buds and catkins are important winter foods for ruffed grouse (*Bonasa umbellus*) (Metzger 1990). This tree is sometimes planted as ornamental because of its attractive foliage and fruit clusters (Brown and Kirkman 1990), but it does not grow very rapidly. It was first cultivated in 1690 (Rehder 1940).

Flowering and fruiting. The flowers are monoecious. Staminate catkins, 2.5 to 4 cm in length, develop on the branch tips in late summer and overwinter in a dormant state. Pistillate catkins are small, inconspicuous, and 6 mm long; they appear with the leaves in the spring. Both flowers mature and open in March and April in the South and May and June in the North (Brown and Kirkman 1990; Metzger 1990). The fruit is a strobile, usually 2.5 to 7.5 cm long (figure 1), consisting of involucres that each enclose a single nut (figure 2) about 7 mm long and 4 mm in diameter (Brown

Figure I—Ostrya virginiana, eastern hophornbeam: strobile



and Kirkman 1990; Sargent 1965). The fruits ripen from the end of August in Michigan to October in the South. Nuts are dispersed after ripening when the strobiles fall apart. The buoyancy of the papery sacs aids dispersal by wind (Metzger 1990). Trees do not produce seeds abundantly until they are about 25 years old (Schopmeyer and Leak 1974). Seed production in the northern part of the range has averaged 124,000 seeds/ha (50,200/ac) (Metzger 1990).

Collection, extraction, storage. The strobiles may be hand-picked from the trees when they are a pale greenish brown in color. At this stage, they are not yet dry enough to fall apart. When completely ripe, they are light gray to greenish brown (Schopmeyer and Leak 1974). The fruits should be thoroughly dried before seeds are extracted by thrashing or rubbing the dried fruits over screens. Seeds can be separated from the chaff with air-screen cleaners or fractionating aspirators or by fanning. One hectoliter of fruit will yield about 2.5 kg of seed (1 bu yields 2 lb). The number of seeds per weight (5 samples) ranged from 55,100 to 77,200/kg (25,000 to 35,000/lb), with an average of 66,100/kg (30,000/lb). Purities (percentages) in the high 90s are easily obtained with good cleaning. The proportion of sound seeds will vary widely, especially due to insect dam-

Figure 2—Ostrya virginiana, eastern hophornbeam: longitudinal section through a seed (left) and intact seeds (right).

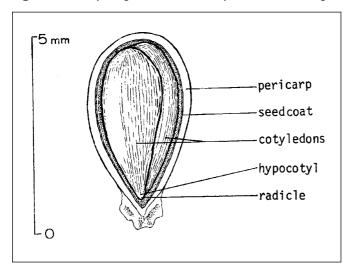
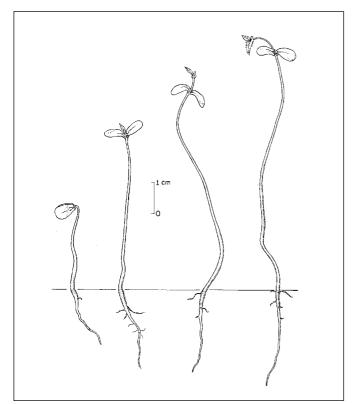


Figure 3—Ostrya virginiana, eastern hophornbeam: seedling development at 2, 4, 23, and 27 days after germination.





age, but 80% has been reported (Schopmeyer and Leak 1974). There are no storage test data for eastern hophornbeam, but the seeds have the ability to survive at least 1 year in the soil and should have good storage potential.

Pregermination treatments and germination tests. Seeds have a hard seedcoat and an internal dormancy that is difficult to overcome. Warm incubation, followed by cold stratification may be best. Three months of warm, followed by 3 to 5 months of cold produced germination of 81 to 92% (Dirr and Heuser 1987). Germination is epigeal (figure 3). Tetrazolium staining can be used to estimate viability. Official seed testing organizations do not include eastern hophornbeam in their recommendations.

Nursery practice. Either fall- or spring-sowing is feasible, but fall-sowing should take place soon after seeds are collected. In Iowa, seeds collected when they were slightly immature (August) and sown immediately germinated 100% the following spring (Titus 1940). Seeds should be covered with 6 mm ($\frac{1}{4}$ in) of firmed soil. Fall-sown beds should be covered with burlap, straw, or other suitable mulch, and uncovered when germination begins. Stratified seeds may be sown in the spring as soon as the soil can be worked, and the beds should be mulched or watered to keep them moist until germination starts (Schopmeyer and Leak 1974).

References

Brown CL, Kirkman LK. 1990. Trees of Georgia and adjacent states. Portland, OR: Timber Press. 292 p.

Dirr MA, Heuser CW Jr. 1987. The reference manual of woody plant propagation. Athens, GA: Varsity Press. 239 p.

Little EL Jr. 1979. Checklist of United States trees (native and naturalized). Agric. Handbk. 45 I. Washington, DC: USDA Forest Service. 375 p.

Metzger FT. 1990. Ostrya virginiana (Mill.) K. Koch, eastern hophornbeam. In: Burns RM, Honkala BH, tech, coord, Silvics of North America, Volume 2. Hardwoods. Agric. Handbk. 654. Washington, DC: USDA Forest Service: 490-496.

Rehder A. 1940. Manual of cultivated trees and shrubs hardy in North America. 2nd ed. New York: Macmillan. 996 p.

Sargent CS. 1965. Manual of the trees of North America (exclusive of Mexico). 2nd ed., corrected and reprinted. New York: Dover. 934 p. Schopmeyer CS, Leak WB. 1974. Ostrya virginiana (Mill.) K. Koch, eastern hophornbeam. In: Schopmeyer CS, tech. coord. Seeds of woody plants in

the United States. Agric. Handbk. 450. Washington, DC: USDA Forest Service: 564-565.

Titus GR. 1940. So-called 2-year seeds germinated 1st year. American Nurseryman 72(11): 22,

Ericaceae—Heath family

Oxydendrum arboreum (L.) DC.

sourwood

Frank A. Blazich and Mark C. Starrett

Dr. Blazich is alumni distinguished graduate professor of plant propagation and and tissue culture at North Carolina State University's Department of Horticultural Science, Raleigh, North Carolina; Dr. Starrett is associate professor at the University of Vermont's Department of Plant and Soil Science, Burlington, Vermont

Synonym. Andromeda arboreum L.

Other common names. sorrel-tree, lily-of-the-valley tree.

Growth habit, occurrence, and uses. Sourwood is a medium-sized, deciduous tree that develops a graceful, pyramidal shape when mature (Dirr 1990). The plant typically grows 9 to 15 m tall in the wild but seldom attains such height outside its native range (DeWolf 1987). This species is indigenous to the eastern United States, extending from Pennsylvania southward into northern Florida, and west to Indiana and Louisiana (Rehder 1986). Sourwood often is found on ridges of gravelly soil adjacent to streams and is hardy to USDA Zone 5 (Dirr 1990). The species has several attributes that create an outstanding specimen plant. It has slender, drooping branches of dark green foliage that contrast sharply with pendulous terminal panicles of white flowers in mid-summer, when few other plants are flowering. In addition, the brilliant scarlet fall foliage is without comparison amongst plants indigenous to the United States (DeWolf 1987). Sourwood should be grown in full sun to attain maximum flower production and the most vibrant fall color. However, the tree will also grow in partial shade (DeWolf 1987). Sourwood prefers an acidic (pH 4.0 to 5.5), moist, well-drained soil high in organic matter (DeWolf 1987; Dirr 1990). Sourwood is best suited for suburban or rural landscapes, as it will not tolerate air pollution occurring in urban areas (DeWolf 1987). Lastly, sourwood honey is highly prized, as is the wood, which is used for tool handles and in crafts (Duncan and Duncan 1988).

Geographic races and hybrids. Sourwood is monotypic, that is, the only species of its genus. No hybrids are described in the literature.

Flowering and fruiting. Fragrant, 6-mm-wide, white, urn-shaped flowers are borne profusely on 15- to 25-cm, pendulous, terminal panicles (Bridwell 1994; Dirr 1990). Flowers open in late June or July and provide a dramatic, mid-summer show. The floral display can completely shroud the dark green foliage in a white, lacy veil (Dirr 1990). Fruits are ovoid-pyramidal, dry, 5-chambered, dehiscent

capsules, borne in clusters, each capsule about 5 to 7 mm long (Bailey 1977; Dirr 1990; Radford and others 1968). Seeds are 2 mm long, 0.5 mm wide, and gray to brown when mature (figure 1) (Olson and Barnes 1974).

Collection of fruits, seed extraction, cleaning, and storage. Capsules and seeds ripen in September and October and can be collected at that time (Olson and Barnes 1974). Capsules are removed from the plant, lightly beaten, and then rubbed to open them completely (Dirr and Heuser 1987). Next, seeds are shaken from the capsules. Viability can be poor if seeds are not graded rigorously. Use of an aircolumn blower is recommended to remove chaff and empty seeds (Barton and Bonaminio 1986). Lots of cleaned, pure seeds average 8,200 seeds/g (230,000/oz) (Olson and Barnes 1974). The seeds are apparently orthodox in storage behavior and may remain viable for several years if stored dry in a sealed container at 4.5 °C (Blazich 1996).

Pretreatment and germination tests. nate readily after harvest and no pretreatments are necessary (Dirr and Heuser 1987; Fordham 1960). Germination is epigeal (figure 2). Seeds of sourwood require light for maximum germination (Barton and Bonaminio 1985). A 30-day test of seeds collected in Yadkin Co., North Carolina, demonstrated that germination in total darkness at 25 °C was minimal (5%) (Barton and Bonaminio 1985). However, a daily photoperiod of $\frac{1}{2}$ hour resulted in 29% germination and daily photoperiods ≥ 4 hours resulted in maximum germination (58%). In another test, seeds were placed at 20, 22.5, 25, 28 °C, or at 9/15-hour thermoperiods of 25/15 or 30/20 °C (Barton and Bonaminio 1985). Seeds received 1 hour of light daily at each temperature. After 21 days, the highest germination occurred at 25/15 °C and 30/20 °C, with germination of 50 and 64%, respectively. Germination began faster at 30/20 °C. These studies utilized cool-white fluorescent lamps as the light source, at 4.3 klux (about 55 umol/m²/sec). Under particular conditions, stratification (moist prechilling) also may be used to stimulate germination (Barton and Bonaminio 1986).

Figure I—Oxydendron arboreum, sourwood: seeds in longitudinal section (**left**) and external view (**right**).

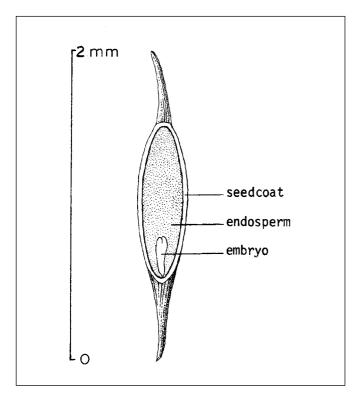
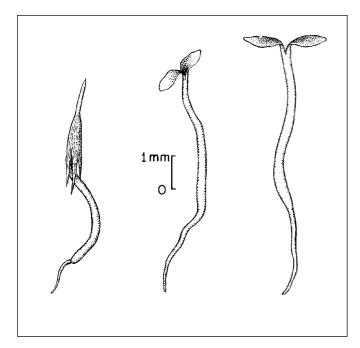
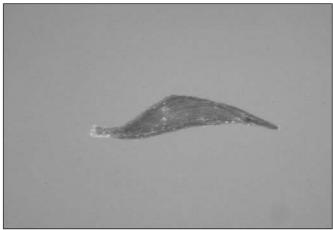


Figure 2—Oxydendron arboreum, sourwood: seedlings of sourwood at 2, 6, and 8 days after germination.





Nursery practice. Johnson (1978) described a commercial method for seed propagation, in which seeds are sown in November soon after harvest. Seeds are spread lightly on the surface of a flat containing fine milled sphagnum and vermiculite (1:1, by vol.) and misted. Then, the flat is wrapped in a clear plastic bag, with supports to keep the bag from touching the surface of the medium, and placed under continuous light, provided by cool-white fluorescent lamps. Typically, the germination medium is maintained at 22 °C using bottom heat. The medium surface should never be allowed to dry. Seeds germinate within 2 weeks, and seedlings develop rapidly. At the 2- to 3-leaf stage, seedlings can be transplanted into peat pots or individual containers containing an acidic, organic medium. After 6 months, seedlings can be potted into 3.8-liter (1-gal) containers containing a well-drained, acidic, organic medium. Growth of 0.6 m (2 ft) can be obtained in 9 months following this production protocol. Blazich and others (1994) reported that commercial production of seedlings of sourwood may be accelerated by utilizing a pine bark medium and a day/night cycle of 26/22 °C or 30/26 °C with long-day conditions.

Stem cuttings are reported as difficult to root (Dirr and Heuser 1987). However, sourwood can be propagated vegetatively by micropropagation (Banko and Stefani 1989).

References

- Bailey LH. 1977. Manual of cultivated plants. New York: Macmillan. 1116 p. Banko TJ, Stefani MA. 1989. In vitro propagation of Oxydendrum arboreum from mature trees. HortScience 24(4): 683-685.
- Barton SS, Bonaminio VP. 1985. Influence of light and temperature on germination of sourwood (Oxydendrum arboreum (L.) DC.). Journal of Environmental Horticulture 3(3): 108–111.
- Barton SS, Bonaminio VP. 1986. Influence of stratification and light on germination of sourwood (*Oxydendrum arboreum* (L.) DC.). Journal of Environmental Horticulture 4(1): 8–11.
- Unpublished data. Raleigh: North Carolina State Blazich FA. 1996. University.
- Blazich FA, Warren SL, Thetford M. 1994. Growth response of sourwood as influenced by temperature, photoperiod, and media. Proceedings, Southern Nurserymen's Association Research Conference, 39th Annual Report: 137.
- Bridwell FM. 1994. Landscape plants: their identification, culture and use. Albany, NY: Delmar Publishers. 560 p.
- DeWolf Jr. GP. 1987. Taylor's guide to trees. New York: Chanticleer Press. 479 p.

- Dirr MA. 1990. Manual of woody landscape plants: their identification, ornamental characteristics, culture, propagation and uses. 4th ed. Champaign, IL: Stipes Publishing Co. 1007 p.
- Dirr MA, Heuser Jr CW. 1987. The reference manual of woody plant propagation: from seed to tissue culture. Athens, GA: Varsity Press. 239 p. Duncan WH, Duncan MB. 1988. Trees of the southeastern United States.
- Athens, GA: University of Georgia Press. 322 p.
- Fordham AJ. 1960. Propagation of woody plants by seed. Arnoldia 20(6): 33-40.
- Johnson H. 1978. Propagation of Oxydendrum arboreum (L.) DC. by seed. Plant Propagator 24(2): 13.
- Olson Jr DF, Barnes RL. 1974. Oxydendrum, sourwood. In: Schopmeyer CS, tech. coord. Seeds of woody plants in the United States. Agric. Handbk. 450. Washington, DC: USDA Forest Service: 566–567.
- Radford AE, Ahles HE, Bell CR. 1968. Manual of the vascular flora of the Carolinas. Chapel Hill: University of North Carolina Press. 1183 p.
- Rehder A. 1986. Manual of cultivated trees and shrubs hardy in North America. 2nd ed. Portland, OR: Dioscorides Press. 996 p.

Fabaceae—Pea family

Paraserianthes falcataria (L.) I. Nielsen

peacock-plume

John A. Parrotta and Franklin T. Bonner

Dr. Parrotta is a research program leader at the USDA Forest Service's Research and Development National Office, Arlington, Virginia; Dr. Bonner is a scientist emeritus at the USDA Forest Service's Southern Research Station, Mississippi State, Mississippi

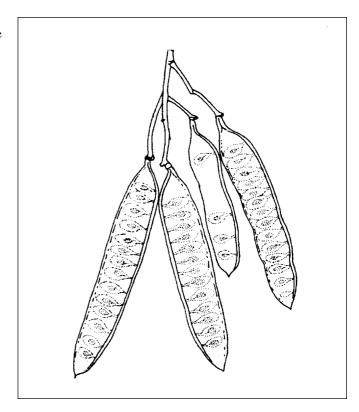
Synonyms. *Albizia falcataria* (L.) Fosberg **Other common names.** Molucca-albizia, *batai*, *sau*, peacock's plume.

Growth habit, occurrence, and uses. Peacock-plume is a large deciduous tree that may reach 30 m in height and 1.2 m in bole diameter. It has a large spreading crown and light gray, smooth bark with small corky warts. This fastgrowing native of the Moluccan Islands of Indonesia in the South Pacific has been widely planted throughout many tropical regions of the world and has become naturalized in many of them. The species was introduced into Hawaii in 1917 for ornamental and timber purposes (Rock 1920). The wood is lightweight; moderately weak in bending and compressing strength, and moderately soft and limber (Desch 1941; Gerhards 1966). It has been used for core-stock veneer, pallets, boxes, shelving, and internal furniture parts (Little and Skolmen 1989). In Asia, the wood has been used for fuel, matches, and pulp (Khullar and others 1992). Its lack of resistance to decay and termites, however, limits the value of the wood (Little and Skolmen 1989).

Flowering and fruiting. The flower clusters of peacock-plume are large, lateral panicles 8 to 25 cm in length that are borne at the branch tips. The numerous flowers are long (13 mm), stalkless, and greenish yellow to whitish in color. The legumes (pods) are narrow and flat; they measure 10 to 15 cm long and about 2 cm wide (figure 1). Each legume may contain 12 to 20 oblong, flattened, dark brown seeds, about 6 mm in length (Little and Skolmen 1989; Little and Wadsworth 1964; Wick and Walters 1974). In Hawaii, peacock-plume flowers in April and May, with legumes maturing in June to August (Wick and Walters 1974); in India, legumes mature in May and June (Khullar and others 1992).

Collection, extraction, and storage. The legumes can be picked from the tree after they turn from green to straw color or from the ground by shaking the branches. After being dried in the sun, the legumes should be run through a

Figure I—Paraserianthes falcataria, peacock-plume: legumes (from Little and Skolmen 1989).



macerator or flailed by hand to extract the seeds. Debris can be removed with aspirators or air-screen cleaners or by simple winnowing. Empty, immature, and damaged seeds can removed by water flotation or by careful blowing in seed aspirators. There are usually 38,000 to 44,000 cleaned seeds/kg (17,000 to 20,000/lb) (Khullar and others 1992; Parrotta 1990; Wick and Walters 1974). Seeds of peacock-plume are orthodox in nature and can be easily stored when dried to about 8 to 10% moisture content. Dried seeds can be stored for at least 2 years in sealed containers at room temperature, but refrigeration at 3 to 5 °C should be used for longer storage (Parrotta 1990). There are no data on the long-term storage potential of these seeds.

Germination. Seeds of peacock-plume exhibit seed-coat dormancy that can be overcome with acid scarification, mechanical scarification, or hot-water soaking (Khullar and others 1992; Wick and Walters 1974). The first 2 methods have often produced slightly better results, but hot water soaking is less likely to damage the seeds. Ten to 15 minutes in concentrated sulfuric acid, followed by washing and then 15 minutes of soaking in water has been recommended (Wick and Walters 1974). In hot-water soaking, seeds are immersed in boiling water for 1 to 3 minutes, then soaked in cool water at room temperature for 24 hours immediately before sowing (Parrotta 1990). In a similar method, seeds are immersed in boiling water that is then removed from the heat source and allowed to cool at room temperature; the seeds should remain in the water for 24 hours. Proper treat-

ment with any of these methods should produce germination of 70 to 99% within 10 days (Khullar and others 1992; Parrotta 1990; Wick and Walters 1974). Germination is epigeal.

Nursery practice. In Hawaii, peacock-plume seeds are sown at densities of 300 to 400 seeds/m² (28 to $37/\text{ft}^2$) and covered with about 6 to 12 mm ($^{1}/_{4}$ to $^{1}/_{2}$ in) of soil. Seedlings are usually thinned to the desired seedbed density at maturity of 200 to $250/\text{m}^2$ (20 to 25 seedlings/ft²) and outplanted at 8 to 12 months of age (Wick and Walters 1974). Container seedlings and stumped seedlings can also be used to establish this species (Parrotta 1990).

References

- Desch HE. 1941. Manual of Malayan timbers, Volume 1. Kuala Lumpur: Malayan Forestry Department. 328 p.
- Gerhards CC. 1966. Physical and mechanical properties of *Molucca albizia* grown in Hawaii, Res. Pap. FPL-55. Madison, WI: USDA Forest Service, Forest Products Laboratory. 9 p.
- Khullar P, Thapliyal RC, Beniwal BS, Vakshasya RK, Sharma A. 1992. Forest seed. Dehra Dun, India: Indian Council of Forestry Research & Education. 409 p.
- Little EL Jr, Skolmen RG. 1989. Common forest trees of Hawaii (native and introduced). Agric. Handbk. 679. Washington, DC: USDA Forest Service. 321 p.
- Little EL Jr, Wadsworth FH. 1964. Common trees of Puerto Rico and the Virgin Islands. Agric. Handbk. 249. Washington, DC: USDA Forest Service. 548 p.
- Parrotta JA. 1990. Paraserianthes falcataria (L.) Nielsen: batai, Moluccan sau. Res. Note SO-ITF-SM-31. New Orleans: USDA Forest Service, Southern Forest Experiment Station. 5 p.
- Rock JF. 1920. The leguminous plants of Hawaii. Honolulu: Hawaii Sugar Planters' Association. 234 p.
- Wick HL, Walters GA. 1974. Albizia Durraz., albizia. In: Schopmeyer CS, tech. coord. Seeds of woody plants in the United States. Agric. Handbk. 450. Washington, DC: 203–205.

Fabaceae—Pea family

Parkinsonia L. palo verde

Kristina F. Connor, Jane E. Rodgers, and Carol Miller

Dr. Connor is a research plant physiologist at the USDA Forest Service's Southern Research Station, Auburn University, Alabama; Ms. Rodgers is now stationed at the Point Reyes National Seashore, Point Reyes, California; Ms. Miller is a former propagationist at the Joshua Tree National Park, Twentynine Palms, California

Growth habit, occurrence, and uses. There are 3 noteworthy species of Parkinsonia grown in the United States. Two of these—blue palo verde and yellow palo verde—were formerly in the genus Cercidium but they are now considered to be in Parkinsonia (table 1). Palo verde is a thorny, green-barked shrub/small tree that can reach a height of 11 m (Vines 1960). The name is of Spanish-Mexican origin and refers to the very noticeable green (verde) color of the smooth trunk of this drought-resistant tree of the hot southern deserts (Jaegar 1940). The opencrowned trees have alternate, bipinnate leaves on slightly zig-zag green twigs (Little and Wadsworth 1964). The species are widely distributed in tropical America and widely planted in the southwestern United States and the Old World tropics (Little 1979; Little and Wadsworth 1964). Palo verde was introduced into Puerto Rico from the southwestern United States and is now naturalized (Francis and Liogier 1991). Blue palo verde and yellow palo verde are 2 closely related species, commonly found on the edges of washes, more occasionally in the washes, and scattered in the bajadas (Bainbridge and Virginia 1989). Both species drop their leaves when drought-stressed and only the green, thorny branches remain.

The 3 species serve as shelter for animals and rodents (Dean and Milton 1991), and the leaves and legumes (pods) as browse for livestock, rodents, rabbits, other mammals, and many species of birds (Bainbridge and Virginia 1989; Jaeger 1940; Little and Wadsworth 1964; Vines 1960). In the past, the legumes were a fairly important food for Native American inhabitants of the Sonoran Desert (Ebeling 1986; Felger and Moser 1985; Vines 1960). They were picked from July to August and dried; the beans were removed, ground in mortars into flour, and used in mush or cakes (Bean and Saubel 1972). The flowers of palo verde serve as a primary source of forage for megachilid bees in India (Jain and Kapil 1980; Sihag 1982), but the species is considered a weed in Australia (Pearce 1984).

Flowering and fruiting. Palo verdes have fragrant 5-petaled, showy, yellow flowers that form in loose racemes 5 to 20 cm long (Little and Wadsworth 1964). Blossoms appear in late March to June and occasionally in August to November after rains. In the past, these trees have been referred to as *fluvia de oro* or "fountain of gold" by Spanish Americans because of their incredible flower show after a generous rainy season. The fruits are 5 to 10 cm long, pointed legumes that contain 1 to 8 oblong, glossy, yellow-brown

| Scientific name & synonym(s) | Common name(s) | Occurrence |
|--|--|---|
| P. aculeata L. | palo verde, Jerusalem-thorn, horsebean, retama, palo de ray, palo rayo | South to trans-Pecos Texas & S Arizona; widely distributed in tropical America; Puerto Rico |
| P. florida (Benth. ex Gray) S. Wats Cercidium floridum Benth. ex Gray | blue palo verde | SW US |
| P. microphylla Torr. Cercidium mycrophyllum (Torr.) Rose & I.M. Johnston | yellow palo verde | SW US |

seeds (figures 1 and 2) (Delorit and Gunn 1986; Vines 1960). Both flowers and legumes can occur throughout the year. The fruits are ripe when the legume turns yellowbrown and the seeds rattle (Bainbridge and Virginia 1989). Most legumes of blue palo verde contain only 1 seed (Siemens and Johnson 1995).

Collection, storage and germination. Seed collection should be timely because harvesting by animals and birds quickly reduces seed availability. Legumes dehisce upon drying, and small quantities of seeds can be hand-cleaned. A disc mill, meat grinder, or hammermill can be used to clean larger quantities. Reports on seeds per weight for palo verde range from 12,345 to 13,300/kg (5,600 to 6,000/lb) (Francis and Rodríguez 1993; Little and Wadsworth 1964). The seeds are obviously orthodox, since Everitt (1983) found no reduction in seed viability after 2 years storage at room temperature.

Some form of seed scarification is necessary in order to achieve rapid and uniform germination. Francis and Rodríguez (1993) germinated mechanically scarified seeds of palo verde on blotter paper and reported that 59% had germinated after 2 days. Everitt (1983) found that soaking seeds in concentrated sulfuric acid for 45 minutes increased germination from 1% to over 50%. Germination rose to over 87% at continuous temperatures of 15 to 35 °C, or at alternating temperatures of 10/20, 15/25, or 20/30 °C. Although percentage germination and radicle length were little affected by pH, results were enhanced if seeds were buried 1 to 7 cm (0.4 to $2^{3}/_{4}$ in) rather than left on the surface. Zodape (1991) reported germination of over 80% of seeds soaked in concentrated sulfuric acid. However, Bainbridge and Virginia (1989) found a negative effect of certain abrasion methods—they can create a dust on the seeds that encourages mold growth during germination.

Figure I—Parkinsonia aculeata, palo verde: seed.



Although the seedcoat serves as a barrier to overcome when germinating, it also serves as a protective shield against insect infestation. Janzen (1977) found that the cause of mortality of larvae of the southern cowpea weevil—

Callosobruchus maculatus F.—in palo verde seeds was not seed toxicity but rather the inability of the larvae to emerge through the seedcoat. Johnson and Siemens (1991) reported a field survival rate of less than 0.1% for Stator spp. larvae on palo verde seeds, also attributed to seedcoat density.

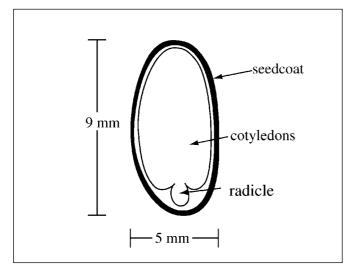
Bainbridge and Virginia (1989) found that freezing the seeds will kill bruchid beetles, which are a major seed pest.

Nursery practice and seedling care. Palo verde seedlings are capable of fast root growth, for example, 35 cm (13.8 in) in 60 days, and may require air- or rootpruning. Young seedlings are susceptible to various damping-off diseases. Washing seeds with dilute hydrogen peroxide or dilute sodium hypochlorite (1:3 laundry bleach with water) before scarification may reduce problems with fungal disease (Bainbridge and Virginia 1989). Seedlings can be grown in a variety of deep, narrow containers. Pots that allow for uninterrupted taproot growth, such as the "tall pot," a 76-cm (30-in) PVC pipe used at the U.S. Department of the Interior National Park Service's Joshua Tree National Park (JTNP) seem to work well for revegetation projects. Soil mix should be sandy and drain well. Mychorrhizal inoculation is not required; however, use of VA-mycorrhizae may be desirable for planting in washes that are usually deficient in soil phosphorous (Virginia 1986).

Palo verde grown in the tall pots have been successfully outplanted without follow-up irrigation at JTNP (Rodgers and Miller 1995). Transplant studies determined that seedlings could be initially established with minimal irrigation. However, seedlings are tempting browse for small mammals, and plants are unlikely to survive without protective screening.

Direct seeding may be successful in the field, provided seeds are pretreated and sown after heavy rains or floods, when moisture and heat stress are low. In 1988, direct seeding trials were undertaken by Bainbridge and Virginia (1989) at the travertine site near the Salton Sea. Seeds were scarified, presoaked, and buried 6 to 12 mm deep in loose soil. Initial treatments of the first trial included control, supplemental water, supplemental water and screening, and supplemental water with screening and shade. After 7 months, only 1 tree was still alive, rated in good condition, in the plot with water and screen. A second trial in the same area in April used presoaked, scarified seeds planted at a density of 100 seeds/m² (9/ft²). Plots were moistened before and after planting. No germination was observed, probably due

Figure 2—Parkinsonia aculeata, palo verde: longitudinal section of a seed.



to the late planting date. Results of both trials showed that seedlings in the 2-leaf stage are sensitive to both high winds and freezing; the best time for direct seeding appears to be in late January or early February. Subsequent trials suggest that the use of remote-site irrigation systems—pitchers, porous capsules, and wicks—can improve direct seeding success.

References

Bainbridge DA, Virginia RA. 1989. Restoration in the Colorado Desert: Species Notes. Unpublished manuscript prepared for the California Department of Transportation.

Bean LJ, Saubel KS. 1972. Temalpakh (from the earth): Cahuilla Indian knowledge and usage of plants. Morongo Indian Reservation, CA: Malki Museum Press, 225 p.

Dean WRJ, Milton SJ. 1991. Patch disturbances in arid grassy dunes: antelope, rodents and annual plants. Journal of Arid Environments 20(2): 231-237 [1992 Herbage Abstracts 62: 2115].

Delorit RJ, Gunn CR. 1986. Seeds of continental United States legumes

(Fabaceae). Park Falls, WI: F.A. Weber & Sons. 134 p. Ebeling W. 1986. Handbook of Indian foods and fibers of arid America. Berkeley: University of California Press. 971 p.

Everitt JH. 1983. Seed germination characteristics of two woody legumes (retama and twisted acacia) from south Texas. Journal of Range Management 36(4): 411-414 [1984 Forestry Abstracts 45: 4409].

Felger RS, Moser MB. 1985. People of the desert and the sea. Tucson: University of Arizona Press, 435 p.

Francis JK, Liogier HA. 1991. Naturalized exotic tree species in Puerto Rico. Gen. Tech. Rep. SO-82. New Orleans: USDA Forest Service, Southern Forest Experiment Station, 12 p.

Francis JK, Rodríguez A. 1993. Seeds of Puerto Rican trees and shrubs: second installment. Res. Note SO-374. New Orleans: USDA Forest Service, Southern Forest Experiment Station. 5 p.

Jaegar EC. 1940. Desert wildflowers. Stanford, CA: Stanford University Press. 322 p

Jain KL, Kapil RP. 1980. Foraging rhythm of megachilid bees in relation to the flowering of Medicago sativa L. and Parkinsonia aculeata L. Indian Bee Journal 42(2): 35-38 [Apicultural Abstracts 1973+].

Janzen DH. 1977. How southern cowpea weevil larvae (Bruchidae:

Callosobruchus maculatus) die on nonhost seeds. Ecology 58(4): 921–927. Johnson CD, Siemens DH. 1991. Expanded oviposition range by a seed beetle (Coleoptera: Bruchidae) in proximity to a normal host. Environmental Entomology 20(6): 1577-1582 [1992 Review of Agricultural Entomology 80: 3799]

Little EL Jr. 1979. Checklist of United States trees (native and naturalized).

Agric, Handbk, 541, Washington, DC: USDA Forest Service, 375 p. Little EL Jr., Wadsworth FH. 1964. Common trees of Puerto Rico and the Virgin Islands. Agric. Handbk. 249. Washington DC: USDA Forest Service: 180-181

Pearce GA, 1984. Research on declared plants and other weeds, Journal of Agriculture of Western Australia 25(1): 34–36 [1985 Weed Abstracts 34: 6081

Rodgers JE, Miller C. 1995. Unpublished data. Twentynine Palms, CA: USDI National Park Service, Joshua Tree National Park.

Siemens DH, Johnson CD. 1995. Number of seeds per pod in three species of perennial legumes: a compromise between ecological and physiological constraints? American Midland Naturalist 133: 197-205.

Sihag RC. 1982. Effect of competition with Parkinsonia aculeata L. on pollination and seed production in Medicago sativa L. Indian Bee Journal 44(4): 89-90 [1986 Apicultural Abstracts 37: 1044].

Vines RA. 1960. Trees, shrubs and woody vines of the Southwest. Austin: University of Texas Press, 1104 p.

Virginia RA. 1986. Soil development under legume tree canopies. Forest Ecology and Management 16: 69-79.

Zodape ST. 1991. The improvement of germination of some forest species by acid scarification. Indian Forester 117(1): 61-66 [1993 Seed Abstracts

Vitaceae—Grape family

Parthenocissus Planch.

creeper

John D. Gill, Franz L. Pogge, and Franklin T. Bonner

Dr. Gill and Mr. Pogge retired from the USDA Forest Service's Northeastern Forest Experiment Station; Dr. Bonner is a scientist emeritus at the USDA Forest Service's Southern Research Station, Mississippi State, Mississippi

Growth habit, occurrence, and use. About 10 species and many varieties of creepers are native to either eastern Asia or North America. Both of the species discussed here (table 1) are adapted to climbing; Virginia creeper may ascend to about 15 m above ground and Japanese creeper to about 18 m (Robinson 1960). In the 1974 edition of this Manual, thicket creeper—P. inserta (Kerner) Fritsch—was treated as a separate species, but it is now considered the same as Virginia creeper. Virginia and Japanese creepers prefer soils that are moist but otherwise grow well in a wide variety of soil types. They are at least moderately tolerant of shading but are most likely to occupy places such as the edges of clearings, fence rows, old walls, and other structures, and stream banks. Chief uses are as ornamentals or for wildlife habitat. The creepers have attractive bluish black fruits and handsome foliage that turns scarlet, crimson, or orange in the fall. They provide food for more than 39 species of wildlife as well as cover for many

small birds and mammals (Fisher and others 1935). The creepers are also used for erosion control. Virginia creeper was first cultivated in 1622 and Japanese creeper was first imported about 1862 (Rehder 1949).

Flowering and fruiting. The flowers are small and greenish and are borne in rather inconspicuous, long-stemmed clusters. Flowers are usually perfect (bisexual), but some vines have both perfect and unisexual flowers. The periods of flowering and fruiting are listed in table 2. Seed dispersal is largely effected by birds and mammals. Ripe berries (figure 1) of both species are bluish black and usually contain 1 to 4 seeds per fruit (Rehder 1949). Seeds have small embryos (figures 2 and 3). Good seedcrops are borne frequently.

Collection, extraction, and storage. After their color has turned to bluish black, fruits can be hand-stripped from the vines. Leaves and other debris mixed with the fruits can be removed by screening or blowing. Seeds can be extracted

| Scientific name & synonym(s) | Common name(s) | Occurrence |
|---|-------------------|--|
| P. quinquefolia (L.) Planch. | Virginia creeper, | Maine to Manitoba & Florida, to Texas |
| P. inserta (Kerner) Fritsch | woodbine | & Rocky Mtns, also California & Mexico |
| Pserda quinquefolia (L.) Greene | | • |
| P. tricuspidata (Sieb. & Zucc.) Planch. | Japanese creeper, | Japan & Central China; escaped from |
| Ampelopsis tricuspidata Sieb. & Zucc. | Boston ivy | cultivation in Massachusetts & Ohio |

| Species | Flowering | Fruit ripening | Fruit drop |
|-----------------|-----------|----------------|------------|
| P. quinquefolia | June-Aug | July–Oct | Aug-Feb |
| P. tricuspidata | June-July | Sept-Oct | |

Figure 1—Parthenocissus quinquefolia, Virginia creeper: cluster of berries.

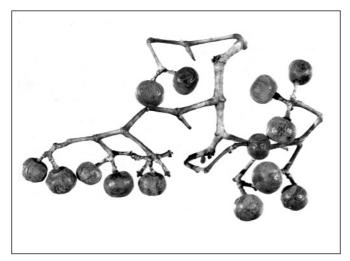


Figure 2—Parthenocissus, creeper: seeds of *P. quinquefolia*, Virginia creeper (**left**) and *P. tricuspidata*, Japanese creeper (**right**).

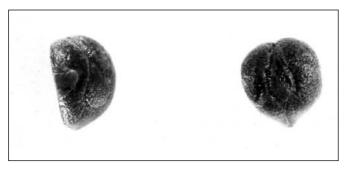
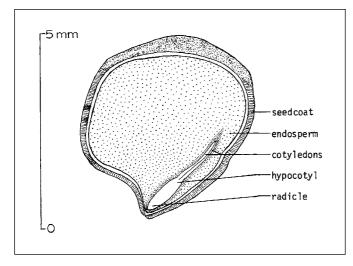


Figure 3—Parthenocissus quinquefolia, Virginia creeper: longitudinal section through a seed.



by running the fruits, with water, through a macerator or a hammermill and then floating off the pulp and empty seeds. Seeds in small lots can be extracted with laboratory blenders run at low speed. Extraction should be done carefully because the seedcoats are often soft and easily injured. An extraction method developed for the soft seeds of wild grapes (Vitis spp.) may be satisfactory for creepers also. In this method (Gill and Pogge 1974), the berries are placed in bags made of 14-mesh soil screen and a solid stream of water at a pressure of 2,800 kN (400 lb/in²) is directed onto the berries. Most of the pulp and skins are washed through the screen. The remaining fragments are floated off in a pail of water, and the seeds are recovered from the bottom of the pail. After cleaning, the seeds should be thoroughly dried before storage. Soundness of cleaned seedlots has ranged from 44 to 99% (Swingle 1939). If seed cleaning is not convenient, whole berries can be dried and stored. Cleaned and dried seeds have been stored at room temperatures (Edminster 1947; Fisher and others 1935), but there are no known studies of seed longevity. These seeds are almost certainly to be orthodox in storage behavior, however, so they should keep well for several years at least if stored with low seed moisture (<12%) and at low temperatures (1 to 5 °C). Seeds of another species—Vitis riparia (Michx.)—in the same family showed no germination loss after storage for over 2 years in sealed containers at 5 °C (Gill and Pogge 1974).

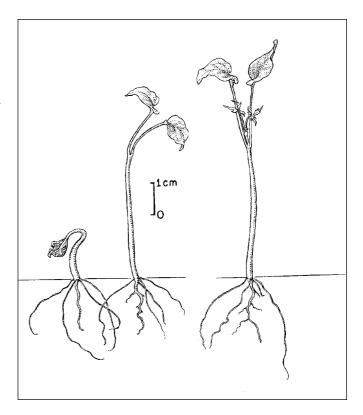
Cleaned Virginia creeper seeds range from 21,600 to 57,800/kg (9,800 to 26,200/lb) and average 36,500/kg (16,560/lb). No seed yield data on Japanese creeper are available, but they are probably similar to those for Virginia creeper.

Germination. Natural germination takes place during the first or perhaps the second spring following dispersal and is epigeal (Fisher and others 1935) (figure 4). The seeds have an internal dormancy that can be overcome by moist stratification for about 60 days at 5 °C (Gill and Pogge 1974). Outdoor stratification in winter, during which the seeds become frozen, has also increased germination (Adams 1927; Howard 1915). There are no official germination test prescriptions for creepers, but tests can be made in sand flats at alternating temperatures of 20/30 °C. About 30 days is a sufficient test length for stratified seeds, but untreated seeds may require >150 days (Gill and Pogge 1974). Results from a small number of tests suggest that germination of stratified seeds should peak at about 15 days and reach 70 to 80% by 30 days. For untreated seeds, germination was less than 5% in 4 tests, but 45% in another that ran for 595 days (Adams 1927; Howard 1915; Gill and Pogge 1974). The excised embryo method has also been used to estimate viability (Flemion 1948; Heit 1955).

Nursery practice. Untreated seeds may be sown in the fall, but spring sowing of stratified seeds is recommended. Seeds should be sown in drills, and covered with about 1 cm (1/2 in) of soil or soil and mulch (Edminster 1947). For Virginia creeper, Edminster (1947) recommended sowing seeds at the rate of 750/m² (70/ft²) with a target bed-density of 108/m² (10/ft²), but these rates depend on viability, of course. Planting is recommended with either 2+0 or 1+0 stock that has a top height about 15 cm and a stem diameter of about 5 cm, measured 12 mm above the root collar (Edminster 1947).

Creepers can also be propagated vegetatively (Dirr and Heuser 1987). Virginia creeper softwood cuttings taken in June through August should root 100% without hormone treatment, and hardwood cuttings can also be rooted. Japanese creeper softwood cuttings should be treated with 8,000 ppm indolebutyric acid (IBA) in talc. Cuttings should not have tendrils, as buds will not form there.

Figure 4—Parthenocissus quinquefolia, Virginia creeper: seedling development at 1, 3, and 33 days after germination.



References

Adams J.1927. The germination of the seeds of some plants with fleshy fruits. American Journal of Botany 15 (8): 415–428.

Bailey LH. 1914. The standard cyclopedia of horticulture. 6 vol. New York: Macmillan. 3639 p.

Dirr MA, Heuser CW Jr. 1987. The reference manual of woody plant propagation: from seeds to tissue culture. Athens, GA: Varsity Press. 239 p.

Edminster FC. 1947. The ruffed grouse: its life story, ecology and management. New York: Macmillan. 385 p.

Fernald ML. 1950. Gray's manual of botany. 8th ed. New York: American Book Co. 1632 p.

Fisher PL, Briggs AH, Elkins WA, Roe EL. 1935. Propagation of game food and cover plants of the Lake States. St. Paul: USDA Forest Service, Lake States Forest Experiment Station. 81 p.

Flemion F. 1948. Reliability of the excised embryo method as a rapid test for determining the germinative capacity of dormant seeds. Contributions of the Boyce Thompson Institute 15: 229–241.

Gill JD, Pogge FL. 1974. *Parthenocissus* Planch., creeper. In: Schopmeyer CS, tech. coord. Seeds of woody plants in the United States. Agric. Handbk. 450. Washington, DC: USDA Forest Service: 568–571.

Heit CE. 1955. The excised embryo method for testing germination quality of dormant seed. Proceedings Association of Official Seed Analysts 1955: 108–117.

Howard WL. 1915. An experimental study of the rest period in plants: seeds. Res. Bull. 17. Columbia: Missouri Agricultural Experiment Station.

Rehder A. 1949. Manual of cultivated trees and shrubs, Rev. ed. New York: Macmillan. 1116 p.

Robinson FB. 1960. Useful trees and shrubs: reference cards [a card file of data on hardy woody plants in common use as ornamentals]. Champaign, IL: Garrard Press. 427 cards.

Swingle CF, comp. 1939. Seed propagation of trees, shrubs, and forbs for conservation planting. SCS-TP-27. Washington, DC: USDA Soil Conservation Service. 187 p.

Van Dersal WR. 1938. Native woody plants of the United States: their erosion-control and wildlife values. Misc. Pub. 303. Washington, DC: USDA. 362 p.

Vines RA. 1960. Trees, shrubs, and woody vines of the Southwest. Austin: University of Texas Press. I 104 p.

Scrophulariaceae—Figwort family

Paulownia tomentosa (Thunb.) Sieb. & Zucc. ex Steud.

royal paulownia

Franklin T. Bonner

Dr. Bonner is a scientist emeritus at the USDA Forest Service's Southern Research Station, Mississippi State, Mississippi.

Other common names. paulownia, empress tree, princess tree.

Growth habit, occurrence, and use. Royal paulownia—Paulownia tomentosa (Thunb.) Sieb. & Zucc. ex Steud.—is a common sight along the sides of roads and railroad tracks, as well as near old house sites, in the Northeast and South. A native of eastern Asia, it has been widely planted in North America from Montreal to Florida and west to Missouri and Texas, as well as in some western states (Bonner 1990). It was introduced for its ornamental value in the 19th century and has escaped from cultivation in many localities. This deciduous tree reaches heights of 9 to 21 m at maturity. It has been planted extensively in the South for specialty wood products and for mine spoil reclamation in surface mine areas (Tang and others 1980).

Flowering and fruiting. The showy, violet or blue, perfect flowers appear in terminal panicles up to 25 cm long in April to May before the leaves emerge. The fruits are ovoid, pointed, woody capsules about 3 to 4 cm long (figure 1). They turn brown when mature in September and October and persist on the tree through the winter (Vines 1960). The trees start bearing seeds at 8 to 10 years of age and are very prolific (Bonner 1990).

Collection, extraction, and storage of seed. The dry fruits can be collected and opened by hand anytime before they disperse their seeds. They can also be collected when still a little green but must be dried completely for seed extraction. One proven extraction method is to place dried capsules in burlap bags and then crush them. Seeds and capsule fragments can then be separated by air (Carpenter and Smith 1979). The tiny, winged, flat seeds are about 1.5 to 3 mm long (figures 2 and 3) and are easily disseminated by wind when the capsules break open on the trees. Fruits collected in southeast Arkansas yielded the following data that appear to be typical for royal paulownia (Bonner and Burton 1974):

| Fruits per volume | 8,800/hl | 3,100/bu |
|---|-----------|------------|
| Seeds per fruit | 2,033 | _ |
| Seeds per volume of fruit | 2.8 kg/hl | 2.2 lb/bu |
| Seeds per weight | 6,200/g | 175,770/oz |
| Percent moisture content (fresh weight) | 7% | _ |

Royal paulownia seeds are orthodox in storage behavior. Carpenter and Smith (1979) reported that samples stored dry at 4 °C germinated 85% or more after 3 years but the rate of germination declined somewhat. Long-term storage performance has not been studied and is therefore unknown.

Germination. Royal paulownia seeds exhibit little or no dormancy, but light is necessary for timely germination of fresh seeds (Borthwick and others 1964; Toda and Isikawa 1952). Moist stratification at 3 or 4 °C for up to 8 weeks effectively removes the light requirement (Barnhill and others 1982; Carpenter and Smith 1981). Fresh seedlots from the 1974 Arkansas collection mentioned above had a germinative capacity of 90% in 19 days (4 samples) when tested on moist Kimpak with alternating temperatures of 20 and 30 °C. Eight hours of light were supplied during the

Figure I—Paulownia tomentosa, royal paulownia: capsule.


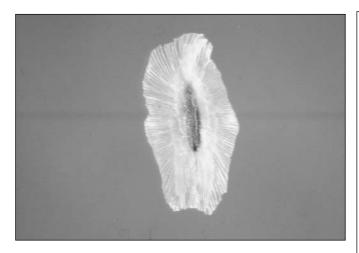


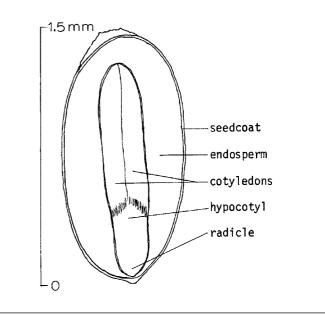
Figure 2—*Paulownia tomentosa*, royal paulownia: winged seed.



30 °C cycle. Germination rate was 86% in 9 days (Bonner and Burton 1974). Excellent germination in the laboratory has also been obtained at a constant 20 °C (Carpenter and Smith 1979) and at alternating temperatures of 10/20 °C (Barnhill and others 1982). Stratification is beneficial at these lower temperatures.

Nursery practice. Royal paulownia seeds should be broadcast on the surface of nursery beds or planted at a depth of about 3 mm ($^{1}/_{8}$ in) with mechanical drills. A desirable bed density is approximately 100 seedlings/m² (9/ft²). Unstratified seeds sown in the fall should be mulched; seeds

Figure 3—*Paulownia tomentosa,* royal paulownia: longitudinal section through a seed.



sown in the spring should have been stratified (Williams and Hanks 1976). Container production systems have also been developed for this species (Beckjord 1982; Immel and others 1980).

Vegetative propagation is relatively easy with lateral root cuttings, and successful tissue culture techniques are also available (Tang and others 1980; Dirr and Heuser 1987).

References

Barnhill MA, Cunningham M, Farmer RE. 1982. Germination characteristics of *Paulownia tomentosa*. Seed Science and Technology 10: 217–221.

Beckjord PR. 1982. Containerized and nursery production of *Paulownia tomentosa*. Tree Planters' Notes 33(1): 29–33.

Bonner FT. 1990. Paulownia tomentosa (Thunb.) Sieb. & Zucc. ex Steud., royal paulownia. In: Burns RM, Honkala BH, tech. coords. Silvics of North America. Volume 2, Hardwoods. Agric. Handbk. 654. Washington, DC: USDA Forest Service: 501–502.

Bonner FT, Burton JD. 1974. *Paulownia tomentosa* (Thunb.) Sieb. & Zucc., royal paulownia. In: Schopmeyer CS, tech. coord. Seeds of woody plants in the United States. Agric. Handbk. 450. Washington, DC: USDA Forest Service: 572–573.

Borthwick HA, Toole EH, Toole VK. 1964. Phytochrome control of *Paulownia* seed germination. Israel Journal of Botany 13: 122–133.

Carpenter SB, Smith ND. 1979. Germination of paulownia seeds after stratification and dry storage. Tree Planters' Notes 30(4): 4–6.

Carpenter SB, Smith ND. 1981. Germination of paulownia seeds in the presence and absence of light. Tree Planters' Notes 32(4): 27–29.

Dirr MA, Heuser CW Jr. 1987. The reference manual of woody plant propagation: from seed to tissue culture. Athens, GA: Varsity Press, 239 p. Immel MJ, Tackett EM, Carpenter SB. 1980. Paulownia seedlings respond to increased daylength Tree Planters' Notes 31(1): 3–5.

increased daylength. Tree Planters' Notes 31(1): 3–5.
Tang RC, Carpenter SB, Wittwer RF, Graves DH. 1980. *Paulownia*: a crop tree for wood products and reclamation of surface-mined land. Southern Journal of Applied Forestry 4: 19–24.

Toda R, Isikawa H. 1952. Effect of diffused light on the germination of Paulownia seeds. Journal of the Japanese Forestry Society 34: 250.

Vines RA. 1960. Trees, shrubs, and woody vines of the Southwest. Austin: University of Texas Press. 1104 p.

Williams RD, Hanks SH. 1976. Hardwood nurseryman's guide. Agric. Handbk. 473. Washington, DC: USDA Forest Service. 78 p.

Scrophulariaceae—Figwort family

Penstemon Schmidel

penstemon, beardtongue

Susan E. Meyer

Dr. Meyer is a research ecologist at the USDA Forest Service's Rocky Mountain Research Station, Shrub Sciences Laboratory, Provo, Utah

Growth habit, occurrence, and use. The genus *Penstemon* comprises about 230 species of perennial herbs and subshrubs, most of which are found in western North America. Although most of the species are herbaceous, there are many more subshrubby species than are treated here. Several shrubby species from California that were formerly included in the genus *Penstemon* have been transferred to the closely related genus *Keckiella* Straw. In the previous edition of the Seed Manual, Hylton (1974) treated these species under the name *Penstemon*.

Subshrubby penstemon species occur in most vegetation types of the western United States, from warm desert shrublands to alpine fell-fields (table 1). They are most often found on well-drained, rocky or sandy, infertile soils with sunny exposure. Some species, such as Bridges penstemon, are widely distributed and of wide ecological amplitude, whereas others, such as crevice penstemon, are restricted

both geographically and ecologically. Many penstemons are pioneer plants that occupy natural disturbances such as rockslides, making them useful for erosion control along roadsides and for mined land reclamation. They are used to some extent as browse by domestic and wild ungulates, and the seeds are used by rodents, birds, and ants. But perhaps the most important use for penstemons is in ornamental horticulture. Many of the penstemons are among our most outstandingly beautiful wildflowers, and the subshrubby species are no exception (Nold 1999). They are easily grown in cultivation, and many species have found their way into garden catalogues specializing in plants for low-maintenance landscapes. One named variety that is commercially available is shrubby penstemon 'Purple Haze'. Some of the warm-desert species are not hardy in cultivation in the North, although some of these, for example, crevice penstemon, can be successfully grown in containers.

| Scientific name(s) | Common name(s) | Habitat* | Geographic distribution |
|--|---|---|--|
| P. ambiguus Torr. | moth penstemon, bush penstemon, gilia beardtongue | Sandy soil; desert shrubland, pinyon–juniper | S Nevada to S Utah, Kansas, & Oklahoma |
| P. fruticosus (Pursh) Greene | shrubby penstemon, bush penstemon | Shallow soils; spruce-fir, lodgepole pine | N Rocky Mtns from British Columbia to Idaho |
| P. leonardii Rydb. | Leonard penstemon, Leonard's beardtongue | Sagebrush-grassland to aspen-conifer | SE Idaho to S Utah |
| P. linarioides Gray | toadflax penstemon | Sagebrush-grassland to ponderosa pine | Utah & Colorado to Arizona & New Mexico |
| P. petiolatus Brandeg. | crevice penstemon, petiole beardtongue | Limestone crevices; warm desert shrubland | E Mojave Desert |
| P. platyphyllus Rydb. | sidehill penstemon, broadleaf beardtongue | Mountain brush; aspen- conifer | Wasatch Mtns, N Utah |
| P. rostriflorus Kellogg P. bridgesii Gray | Bridges penstemon | Warm desert shrubland to alpine | Widespread in W US |
| P. sepalulus Á. Nels. | littlecup penstemon, littlecup beardtongue | Sagebrush-grasssland to aspen-conifer | Wasatch Mtns, N Utah |

Flowering and fruiting. Penstemon flowers are borne in elongate racemes that are often held above the leafy stems, though this habit is often less pronounced in the subshrubby species. The flowers consist of a 5-toothed cuplike calyx, a tubular or snapdragon-like corolla made of 5 fused petals, 5 stamens mounted on the interior of the corolla tube, and a superior 2-chambered ovary that contains many ovules. One of the 5 stamens is sterile, that is, it has no anther, and is often covered with long hairs and exserted from the corolla, hence the name "beardtongue." The flowers are pollinated by a variety of insects and hummingbirds, and flower form, color, and arrangement in each species reflect specialization to attract particular pollinators. Most penstemons flower in the spring or early summer, though some—for example, Bridges penstemon—are midsummerflowering. Flowering is indeterminate, with the youngest flowers at the tip of each flowering stalk. After fertilization, the ovaries develop into 2-valved capsules that split open at the tip and sometimes along the sides. The numerous gray to black, angular seeds are dispersed by the shaking action of the wind.

Seed collection, cleaning, and storage. Penstemon seeds are usually harvested by hand-stripping or clipping the flowering stalks into containers. Capsules generally begin to split open from 6 to 8 weeks after the plants are in full flower, with those at the base of each stalk ripening first. Stalks can be clipped before the capsules start to open, as long as the seeds can be seen darkening through the ovary wall. If the stalks are clipped after the capsules begin to open, care must be taken to avoid excessive spillage during harvest. For most species, the window of opportunity for harvest is quite wide, as capsules are held upright on the plant and seeds are dispersed only gradually. The harvested material should be dried carefully to avoid molding, espe-

cially if it is collected when somewhat green. The capsules will open after harvest, and for small lots, the seeds can be shaken free and collected by screening. For commercial seedlots, processing with a hammermill or barley debearder, followed by a fanning mill, is the usual procedure. Seedlots can readily be cleaned to high purity (>95%).

Penstemon seeds are generally quite small, though size varies considerably among species (table 2). Viability at harvest is usually high (table 2). Damage by seed beetles and other insects during ripening is common, but unfilled and damaged seeds are usually removed in cleaning, so that yield rather than seed quality of the cleaned lot is affected. Penstemon seeds are orthodox in storage behavior, as they keep well in warehouse storage if maintained at moisture contents of 8 to 11%. There is little loss of viability during 5 years, and seeds stored for 15 years may still show viability as high as 50% (Stevens and others 1981, 1996).

Seed germination and testing. The germination requirements of penstemon seeds vary widely, both among and within species (Kitchen and Meyer 1991; Meyer and others 1995). Some species have seeds that are germinable without pretreatment and unaffected by chilling, whereas other species have seeds that are nondormant and negatively affected by chilling, and still others have seeds with a positive requirement for chilling (table 3). In general, seeds of species of the desert Southwest and coastal and cis-montane California are the least likely to have a chilling requirement, whereas those from the Great Basin, Rocky Mountains, and Sierras are more likely to require chilling. Within a species (Bridges penstemon, for example), the length of the chilling requirement is positively correlated with the length of time seeds are likely to spend under snow cover in winter (Meyer 1992; Meyer and Kitchen 1994; Meyer and others 1995).

| | Seeds/weight | | | | | |
|-----------------|--------------|--------|--------------|----------------|-----------|---------|
| | Me | an | Ra | nge | Mean % | |
| Species | /g | /oz | /g | /oz | viability | Samples |
| P. ambiguus | 1,000 | 28,000 | 820–1,270 | 23,000–36,000 | 90 | 6 |
| P. fruticosus | 3,500 | 98,000 | 3,230-3,850 | 90,000-108,000 | 68 | 4 |
| P. leonardii | 1,250 | 35,000 | 900-2,220 | 25,000-62,000 | 84 | 8 |
| P. linarioides | 810 | 23,000 | 720–900 | 20,000-25,000 | 84 | 4 |
| P. petiolatus | 2,700 | 77,000 | 2,640-2,800 | 74,000-78,000 | 98 | 2 |
| P. platyphyllus | 1,460 | 42,000 | 1,390-1,590 | 39,000-45,000 | 95 | 3 |
| P. rostriflorus | 2,260 | 64,000 | 1,560-2,940 | 44,000-82,000 | 87 | 14 |
| P. sepalulus | 1,700 | 48,000 | 1,350-2,000, | 38,000-56,000 | 85 | 6 |

-Penstemon, penstemon, beardtongue: germination data after 0 to 24 weeks of chilling* **Species** 0 wk 4 wk 8 wk 12 wk 16 wk 24 wk **Samples** 19 P. ambiguus 35 21 10 16 31 3 P. fruticosus 19 14 19 40 83 4 6 22 80 2 P. leonardii 0 82 80 P. linarioides 0 0 12 10 2 1 6 P. petiolatus 100 100 100 100 ١ P. platyphyllus 55 66 99 97 100 7 P. rostriflorus 18 17 54 83 98 3 P. sepalulus 25 37 86 100 3 83 2

Sources: Kitchen and Meyer (1991), Meyer (2002), Meyer and others (1995).

The germination requirements of penstemon seeds generally change very little in dry storage; dormancy status is affected only by conditions during time spent in the imbibed state (Meyer and others 1995). For species and populations from middle elevations in the West, there is rarely a natural dormancy-breaking treatment that will remove dormancy in all seeds of a lot. For those that respond positively to chilling, this is manifest as a fraction that will not respond to chilling of any duration. These seeds form a persistent seedbank under natural conditions, and it is not known how they eventually become germinable. Treatment with gibberellic acid can remove seed dormancy or shorten the chilling requirement for many (but not all) species of penstemon (Kitchen and Meyer 1991). This method may or may not be feasible in a production setting, depending on the degree to which gibberellic acid affects seedling quality. Penstemon seeds germinate best at cool temperatures, and germination at temperatures higher than 20 °C may be completely suppressed, a fact to keep in mind when attempting to produce plants from direct sowing in the greenhouse (Allen and Meyer 1990). Light usually has little effect (Meyer and others 1995).

The quality of penstemon seeds may be evaluated using tetrazolium (TZ) staining, a germination test with chilling or gibberellic acid, or a combination of these. A general seed-testing rule for the genus has been adopted by the Association of Official Seed Analysts (Kitchen and others 1999). This test calls for 2 separate procedures. In the first procedure, seeds are placed on blotters saturated with 500 ppm gibberellic acid, chilled at 2 to 5 °C for 60 days, and incubated at 15 or 10/20 °C for 14 days. Post-test viability of ungerminated seeds is then determined with TZ staining. This procedure is used to determine total viability for the seedlot, and TZ staining on non-incubated seeds may be substituted. In the second procedure, seeds are incubated at

15 or 10/20 °C in the light for 28 days. This second procedure is used to determine the size of the nondormant fraction.

Tetrazolium staining is carried out by allowing the seeds to imbibe water for 24 hours, piercing their seedcoats with a needle, immersing them in 1% TZ for 12 hours at room temperature, and then bisecting them longitudinally for evaluation. The embryo is a small, sausage-shaped body embedded in the copious endosperm. Non-viable embryos usually do not stain at all but remain a yellowish color. Even light pink staining indicates a viable embryo, as evidenced by comparisons with maximum germination percentages for numerous seedlots (Kitchen and Meyer 1991). A simple cut test can be used in place of TZ staining for recently harvested seeds, as the presence of a firm, white, viable embryo is quite evident.

Field planting and nursery practice. Most penstemon species can be established from direct seeding. Seeds should be broadcast on a firm seedbed and lightly covered, raked, or pressed in. Planting should take place in late fall or early winter for most species, except in the summer rainfall areas of the Southwest, where seeds of nondormant species should be sown just before summer rains. Nondormant species may be spring-seeded in the North but may require supplemental water to establish. Penstemons are susceptible to fusarium wilt diseases in cultivation and should not be fertilized or overwatered. They are more likely to survive in coarse, rapidly draining soils that have not previously been used for agriculture. The young seedlings cannot survive heavy competition from weeds or aggressive perennial grasses.

Penstemons may also be readily produced from seeds in container culture. They grow well in a coarse medium in elongated containers such as those used to produce conifer seedlings. Seeds of nondormant species may be direct-sown, whereas chilled seeds or germlings may be planted for those

^{*} Germination percentage for seeds subjected to 0 to 24 weeks of chilling at 1 to 2 °C followed by 4 weeks of incubation at 10/20 °C.

species with seeds that require chilling. The seedlings will be ready for hardening-off and outplanting in 3 to 4 months, but they can be held much longer if necessary. Survival of outplanted stock is usually high, as long as plants are watered-in well at the time of transplanting and care is taken

to eliminate air pockets around the roots. Plants both from direct seeding and outplanting usually flower the second year, and individuals of the subshrubby species can live for 10 years or more. If seed stalks are not clipped, most plants will readily self-seed.

References

- Allen PS, Meyer SE. 1990. Temperature requirements for seed germination of three *Penstemon* species. HortScience 25: 191–193.
- Cronquist, A. Holmgren, AH, Holmgren NH, Reveal JL, Holmgren PK. 1984. Intermountain flora. Volume 4, Subclass Asteridae (except Asteraceae). Bronx, NY: New York Botanical Garden. 573 p.
- Hylton LO. 1974. Penstemon Mitch., penstemon. In: Schopmeyer CS, tech. coord. Seeds of woody plants in the United States. Agric. Handbk. 450. Washington, DC: USDA Forest Service: 574–575.
- Kitchen SG, Meyer SE. 1991. Seed germination of intermountain penstemons as influenced by stratification and GA₃ treatments. Journal of Environmental Horticulture 9: 51–56.
- Kitchen SG, Meyer SE, Stevens R, Wilson GR. 1999. Proposed rule: a generalized rule for the genus *Penstemon*, beardtongues. Seed Technologist Newsletter 72(1): 52.
- Meyer SE. 2002. Unpublished data. Provo, UT: USDA Forest Service, Rocky Mountain Research Station.

- Meyer SE. 1992. Habitat-correlated variation in firecracker penstemon (*Penstemon eatonii*: Scrophulariaceae) seed germination response. Bulletin of the Torrey Botanical Club 119: 268–279.
- Meyer SE, Kitchen SG. 1994. Habitat-correlated variation in seed germination response to chilling in *Penstemon* Section Glabri. American Midland Naturalist 132: 349–365.
- Meyer SE, Kitchen SG, Carlson SL. 1995. Seed germination timing patterns in intermountain *Penstemon* (Scrophulariaceae). American Journal of Botany 82: 377–389.
- Nold R. 1999. Penstemons. Portland, OR: Timber Press. 259 p.
- Stevens R, Jorgensen KR, Davis JN. 1981. Viability of thirty-two shrub and forb species through fifteen years of warehouse storage. Great Basin Naturalist 41: 274–277.
- Stevens R, Jorgensen KR, Young SA, Monsen SB. 1996. Forb and shrub seed production guide for Utah. Logan: Utah State University Extension Service. 51 p.

Rosaceae—Rose family

Peraphyllum ramosissimum Nutt. squaw-apple

Janene Auger and Justin G. Smith

Dr. Auger is assistant editor of Western North American Naturalist Monte L. Bean Museum, Brigham Young University, Provo, Utah; Dr. Smith retired from the USDA Forest Service's Pacific Northwest Forest and Range Experiment Station

Growth habit and occurrence. Squaw-apple— Peraphyllum ramosissimum Nutt. — the sole member of its genus, is an intricately and rigidly branched deciduous shrub growing to 2 m tall from numerous, gray-barked basal stems. Leaves are simple, linear-oblanceolate, entire or minutely serrulate, and alternate but fascicled on secondary growth at the ends of short lateral spurs. Squaw-apple occurs mainly in well-drained soils on dry foothill and mountain slopes and is associated with several community types, including oak-sagebrush, mountain brush, pinyon-juniper, and the lower edges of ponderosa pine forests (Hitchcock 1961; Shaw and Monsen 2004; Welsh and others 1987). On a microhabitat scale, squaw-apple often grows in mixed-species clumps. The overall range distribution extends from Grant and Baker Counties in northcentral Oregon, south to northeastern California, and east through Nevada, southern Idaho, Utah, western Colorado and northwestern New Mexico (Harrington 1954; Hitchcock and others 1961; Welsh and others 1987). Dayton (1931) reports an altitudinal distribution of 915 m in Oregon to 2,740 m towards the southern range limit.

Wildlife known to eat squaw-apple fruits and seeds or both in Utah include grouse and wild turkeys (family Phasianidae), deer mice (Peromyscus maniculatus), chipmunks (Eutamias spp.), ground squirrels (Spermophilus spp.), and American black bears (Ursus americanus) (Auger and others 1995). Deer (Odocoileus spp.) browse squawapple lightly during the fall and winter (Shaw and others 2004; Smith 1974), and small birds use the intricately branched shrubs as cover even when leaves are not present (Shaw and Monsen 2004). Livestock also browse squawapple, and opinions vary widely on its forage value. In central Utah, squaw-apple is said to be almost worthless; in western Colorado, it is considered poor to fair; in eastern Oregon and northeastern California, it is commonly considered fair to moderately good sheep and cattle browse in the spring; and finally, in southwestern Utah, squaw-apple ranks as a valuable browse (Dayton 1931; Plummer and others

1968; Smith 1974). On ranges grazed by cattle during late winter and very early spring, individual plants may be severely hedged (Smith 1974). Even though squaw-apple grows slowly, Monsen and Davies (1985) suggest that it can persist in native plant landscaping for arid environments.

Flowering and fruiting. The regular, perfect flowers with their pinkish, spreading, showy petals open in May and June and appear singly or in clusters of 2 to 5. Data from Utah suggest that flowering intensity is greatest for individual plants larger than 1 m in both height and crown (Auger and others 1995). Squaw-apple is pollinated by a variety of insects, and seed production does not appear to be pollenlimited (Auger and others 1995). The fruits, which ripen from late June to early August, are yellowish red, bittertasting pomes measuring 8 to 18 mm in diameter, each containing 1 to 8 plump seeds (figure 1). Seeds consist of a brown, leathery testa entirely filled with embryo (figure 2). At 1,070 m in northeastern Oregon, most of the fruits have either dropped or been partially eaten by birds by mid-August (Smith 1974). At 2,500 m in east-central Utah, initiation of fruit removal precedes ripening, and again, most fruits usually have been consumed by mid-August (Auger and others 1995).

Figure I—Peraphyllum ramosissimum, squaw-apple: seeds.


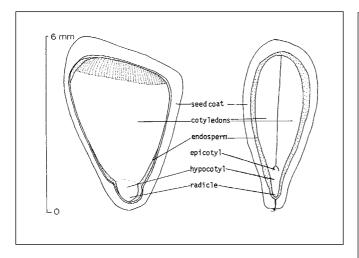


Figure 2—Peraphyllum ramosissimum, squaw-apple: longitudinal sections through a seed.

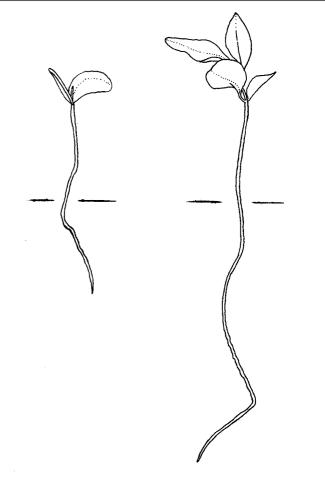


Collection, extraction, and storage. Ripe fruits are easily picked from the shrubs. Seeds can be extracted by mashing the fruits in water and floating off the pulp. Any remaining debris may be removed using a fanning mill after the seeds are dry. Seeds stored in a dry, cool, ventilated metal container remained viable up to 5 years (Plummer and others 1968). The yield of pure seeds from 45.5 kg (100 lb) of fresh fruits ranges from 3.0 to 4.7 kg (6.5 to 10.3 lb), and the number of pure seeds per weight ranges from 52,360/kg (23,750/lb) (Plummer and others 1968) to 110,870 (50,290/lb) (Auger and others 1995; Smith 1974). When individual fruits were examined from 2 squaw-apple stands in Utah, filled seeds averaged 71 and 58% of the lot (Auger and others 1995); in another seedlot, fill value was 68% (Smith 1974).

Germination. Germination of squaw-apple seeds is epigeal (figure 3) and may occur during cold stratification both in the laboratory and the field. For 1 seedlot, the percentage viability of filled seeds (tetrazolium method) was 79.8% (Auger 1994). Dormancy is embryo-induced. Embryos excised from unstratified seeds and placed on blotters did not germinate when incubated at 10/20 °C (12/12 hours, day/night). Excised embryos required 49 days—the same as intact seeds—before beginning to germinate during cold stratification (Auger 2002). Tests at the USDA Forest Service's Eastern Tree Seed Laboratory (now the National Seed Laboratory) (Smith 1974) indicated that stratification of seeds in a plastic bag for about 45 days at 3 °C maximizes total germination while minimizing germination occurring during stratification.

For a seedlot collected at 2,500 m, viable seeds treated to 70 days of stratification at 1 °C followed by incubation at 10/20 °C (12/12 hours, day/night), showed 79% total germination (Auger 1994). This represented a 71% difference in

Figure 3—Peraphyllum ramosissimum, squaw-apple: germinating seedlings.



value for seeds stratified only 35 days. Viable seeds from the same lot kept in low-temperature stratification (1 °C) showed 50% germination by day 82 and about 95% by day 120. Results from seeds collected the next year (1995) were similar. Smith (1974) reported somewhat lower germination percentages at longer chill durations. When seeds were tested at 30/20 °C (8/16 hours, day/night) after 0, 30, 60, and 90 days of cold stratification, germination of squaw-apple averaged 9, 9, 16, and 51% of total seeds.

Nursery practice. Squaw-apple is grown in nursery beds only occasionally, usually when requested for transplantation at age 1 to 2 years into native-plant gardens (Prag and Prag 1996). In the greenhouse, squaw-apple seedlings emerge in 6 to 12 days from seeds planted about 5 mm (0.2 in) deep and covered with a thin layer of fine sand (Smith 1974). Overwatering and transplantation during the growing season increase the risk of seedling mortality (Prag and Prag 1996). Establishment is rated fair and persistence is very good (Plummer and others 1968; Shaw and Monsen 2004).

References

- Auger J. 1994. Viability and germination of seeds from seven fleshy-fruited shrubs after passage through the American black bear (*Ursus americanus*) [MS thesis]. Provo, UT: Brigham Young University. 49 p.
- Auger J. 2002. Unpublished data. Reno: University of Nevada.
- Auger J, Black HL, Meyer SE, 1995. Seed dispersal ecology of squawapple (Rosaceae: *Peraphyllum ramosissimum*). Final report, 29 October 1995 on file. Provo, UT: USDA Forest Service, Intermountain Research Station, Shrub Sciences Laboratory.
- Dayton WA. 1931. Important western browse plants. Misc. Pub. 101. Washington, DC: USDA. 214 p.
- Harrington HD. 1954. Manual of the plants of Colorado. Denver: Sage Books.
- Hitchcock CL, Cronquist A, Ownbey M, Thompson JW. 1961. Vascular plants of the Pacific Northwest. Part 3. Seattle: University of Washington Press. 614 p.
- Monsen SB, Davies JN. 1985. Progress in the improvement of selected western North American rosaceous shrubs. In: Carlson JR, McArthur ED, eds. Range Plant Improvement in Western North America; Proceedings, 38th Annual Meeting of the Society for Range Management; 1985 February 11–15; Salt Lake City, UT. Denver, CO: Society for Range Management: 201–220.
- Plummer AP, Christensen DR, Monsen SB. 1968. Restoring big-game range in Utah. Pub. 68-3. Salt Lake City: Utah Department of Natural Resources, Division of Fish and Game. 183 p.
- Prag P, Prag R. 1996. Personal communication. Williams, OR: Forestfarm. Shaw N, Monsen SB. 2004. The rosaceous shrubs. In: Monsen SB, Stevens R, Shaw NL, eds. Restoring western ranges and wildlands. Gen. Tech. Rep. RMRS–136. Fort Collins, CO: USDA Forest Service, Rocky Mountain Research Station.
- Smith JG. 1974. Peraphyllum ramosissimum Nutt., squawapple. In: Schopmeyer CS, tech. coord. Seeds of woody plants in the United States. Agric. Handbk. 450. Washington, DC: USDA Forest Service: 576–577.
- Welsh SL, Atwood ND, Higgins LC, Goodrich S. 1987. A Utah flora. Great Basin Naturalist Memoir 9: 1–894.

Lauraceae—Laurel family

Persea borbonia (L.) Spreng. redbay

Franklin T. Bonner

Dr. Bonner is a scientist emeritus at the USDA Forest Service's Southern Research Station, Mississippi State, Mississippi

Other common names. shorebay, swampbay, swampbay persea.

Growth habit, occurrence, and uses. There are about 150 species of *Persea*, almost all of which are tropical. The best-known is avocado—P. americana P. Mill. Only 1 species, redbay—P. borbonia (L.) Spreng.—is native to the continental United States (Little 1979). A variety of redbay, swampbay—P. borbonia var. pubescens (Pursh) Little—is considered by some to be a separate species (Brown and Kirkman 1990; Little 1979). Redbay is found mainly along streams and swampy sites, and occasionally dry woodlands, in the coastal plain from southern Delaware south to the Florida Keys and west to southern Texas and southwest Arkansas (Little 1979; Sargent 1965). It is a small to medium-sized tree that occasionally reaches heights of 18 to 21 m (Brown and Kirkman 1990). The wood is used locally for cabinets and boatbuilding. The fruits are eaten by birds, and the leaves are widely used to flavor soups and meat dishes (Brendemuehl 1990; Brown and Kirkman 1990). The tree is also planted as an ornamental because of its fruit and evergreen foliage.

Flowering and fruiting. Redbay's small (6 mm long), yellow, perfect flowers are borne in axillary panicles that appear from May to June. The fruits are oblong, dark blue, single-seeded drupes that are covered with a thin, fleshy tissue; the endocarp is firm, but pliant (figure 1). Average fruit size is 7 to 10 mm in diameter and 10 mm in length. Seed size is 0.5 to 1 mm less than fruits (figures 2 and 3). The fruits, which are borne on yellow-orange peduncles 12 to 25 mm long, mature in September to October (Brown and Kirkman 1990; Radford and others 1968; Vines 1960).

Collection, extraction, and storage. Redbay fruits can be easily collected by hand from the branches when the exteriors of the fruits turn dark blue or purple. Even though the fruits persist for a short while on the trees, early collection may be necessary to prevent predation by birds. Removal of the fleshy exocarp should not be necessary if

Figure I—Persea borbonia, redbay: fruits.


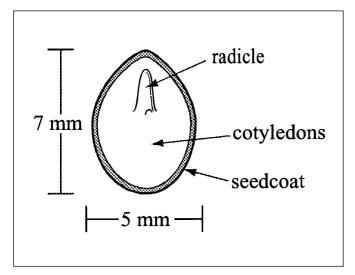


Figure 2—Persea borbonia, redbay: cleaned seed.



seeds are to be planted immediately. If they are to be stored temporarily, removal of this tissue may help avoid damage from pathogens. There are about 3,680 seeds/kg (1,670/lb) (the sample came from Mississippi). Storage data are not available for redbay, so viability retention under typical storage conditions is unknown. Avocado, however, is considered to be recalcitrant in nature and difficult to store (King and

Figure 3—Persea borbonia, redbay: longitudinal section through a seed.



Roberts 1980), and redbay may be the same. Some research is clearly needed on this subject.

Germination tests and nursery practice. Redbay apparently has some type of seedcoat dormancy. Tests with 1 sample from Mississippi yielded 44% germination after 56 days for seeds that had part of their seedcoats removed with a longitudinal cut. Untreated seeds and seeds stratified for 28 days at 3 °C had zero germination in the same test. All seeds were germinated on moist blotter paper at alternating temperatures of 20 °C at night for 16 hours and 30 °C for 16 hours in the light. There are no recommended test procedures from official seed testing organizations for redbay. Germination is hypogeal (Brendemuehl 1990).

There are no specific directions for nursery production of redbay. Avocado is commonly propagated from seeds or cuttings (Vines 1960), and redbay may respond to similar practices.

References

- Brendemuehl RH. 1990. Persea borbonia (L.) Spreng., redbay. In: Burns RM, Honkala BH, tech. coords. Silvics of North America. Volume 2, Hardwoods, Agric. Handbk. 654. Washington, DC: USDA Forest Service: 503-506.
- Brown CL, Kirkman LK. 1990. Trees of Georgia and adjacent states. Portland, OR: Timber Press. 292 p.
- King MW, Roberts EH. 1980. Maintenance of recalcitrant seeds in storage. In: Chin HF, Roberts EH, eds. Recalcitrant crop seeds. Kuala Lumpur: Tropical Press: 53–89.
- Little EL Jr. 1979. Checklist of United States trees (native and naturalized). Agric. Handbk. 541. Washington, DC: USDA Forest Service. 375 p. Radford AE, Ahles HE, Bell CR. 1968. Manual of the vascular flora of the
- Carolinas. Chapel Hill: University of North Carolina Press. 1183 p. Sargent CS. 1965. Manual of the trees of North America (exclusive of Mexico). 2nd. Ed., corrected and reprinted. New York: Dover. 934 p.
- Vines RA. 1960. Trees, shrubs, and woody vines of the Southwest. Austin: University of Texas Press. 1104 p.

Rutaceae—Rue family

Phellodendron amurense Rupr.

Amur corktree

Ralph A. Read and John C. Zasada

Dr. Read retired from the USDA Forest Service Rocky Mountain Research Station; Dr. Zasada retired from the North Central Research Station

Growth habit, occurrence, and use. tree—Phellodendron amurense Rupr.—is native to northern China, Manchuria, Korea, and Japan. This small to medium deciduous tree - 25 to 50 feet tall - has been cultivated in the Far East and eastern Europe. It was introduced into the United States around 1865, and its thick, corky bark and massive, irregular branches have made it of special interest for landscape and environmental plantings in the northern and western United States (Blackburn 1952; Everett 1964; Hoag 1965; Lewis 1957). In tests in Kansas, however, the tree did not perform well and was not recommended for general use (Hensley and others 1991). It is a potential source of industrial cork (Izmodenov 1972; Ota and others 1965), important as a nectar-bearing species in bee-keeping areas of the Russian Far East (Necaev and Pelemenev 1965), and of possible importance for the insecticidal properties of its fruit oils (Schechter 1943). In Byelorussia it is considered a "soil builder" when mixed with Scots pine—Pinus sylvestris L. (Letkovskij 1960). It tolerates a wide range of soil conditions, pH, drought, and pollution; it is easily transplanted and generally free of pests.

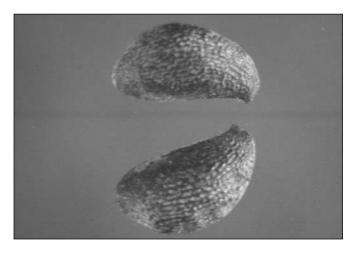
Flowering and fruiting. The species is dioecious, and female plants develop tend to have a bushier form than males (Hensley and others 1991). Small, yellowish green flowers, in large clusters of terminal panicles, appear in May and June (Krecetova 1960; Rehder 1940; Schechter 1943). Climate affects the time of day when flowers open, pollination, and the longevity of flowers (Starshova 1972).

Fruits are subglobose drupes about 1 cm in diameter (figure 1), green to yellowish green, turning black when ripe in September and October (Read 1974). They remain on the terminal panicles long after the leaves have dropped. Fruits are borne singly on short stalks (figure 1) and are very oily and aromatic. Each fruit usually contains 2 or 3 full-sized seeds and 3 or 4 aborted seeds (Read 1974). Seeds are brown to black, 5 mm long, 2 mm wide, and about 1 mm thick (figures 2 and 3); they have a moderately hard, stony coat (Gorokhova 1981; Read 1974).

Figure I—Phellodendron amurense, Amur corktree: fruit cluster.

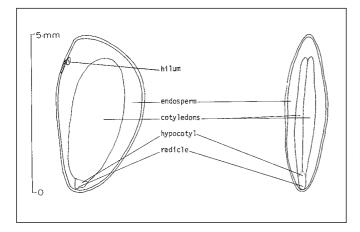


Figure 2—Phellodendron amurense, Amur corktree:



Minimum seed-bearing age is 7 to 13 years, both within the natural range and where the species has been introduced (Atkimockin 1960; Gorokhova 1981; Maljcev 1950; Read 1974; Starshova 1972). No data are available on the frequency of seedcrops. Severe drought had no marked effect on the

Figure 3—Phellodendron amurense, Amur corktree: longitudinal section through 2 planes of a seed.



morphology of fruits and seeds, but appeared to reduce seed quality (Gorokhova 1986).

Collection, extraction, and storage. The terminal panicles of fruit may be harvested with pruning shears in late September through October after leaf fall. After that, although many fruits remain tightly on the tree, some will have fallen. Fruits should be spread out in shallow layers to prevent heating and mildew during air-drying. Fruits may be soaked in water and seeds squeezed from the fleshy matter by hand; large lots can be run through a macerator and separated from the pulp by flotation. Fresh fruits weigh about 57 kg/hl (44 lb/bu) and yield about 0.9 kg (2 lb) of cleaned seeds (Read 1974). Based on seeds from 2 different lots, 1 kg contained 58,960 to 80,000 (26,800 to 36,363/lb) and 96,800 to 105,600 (44,000 to 48,000/lb) cleaned seeds (Read 1974; Swingle 1939). Seeds collected from plants growing in the natural range had similar seed weights (Gorokhova 1981).

Germination. Fresh seeds germinate well without pretreatment (Dirr 1990; Read 1974). However, there are a number of reports of greatly improved germination following stratification. Stratification is recommended for seeds stored any length of time (Dirr and Heuser 1987).

Germination for a seedlot (for which the handling and storage history was not described) was best following cold moist, underground stratification for 166 days (Timm 1989). In another study, seeds stratified for 8 weeks had a higher germination rate and the same germination percentage as seeds stratified 4 weeks; germination of unstratified seeds was less than half that of stratified seeds (Mukai and Yokoyama 1985). Based on the information available, it is recommended that seeds be stratified if the history of collection, handling, and storage is not documented. Seeds of other *Phellodendron* spp. vary in their requirements for stratification (Dirr and Heuser 1987; Lin and others 1994).

Seeds germinate best at alternating temperatures. Both Lin and others (1979) and Mukai and Yokoyama (1985) reported germination of 3% or less at constant temperatures and 75 to 90% at alternating temperatures. The best temperature regimes were 35/5 °C and 35/15 °C (day length and high temperature for 8 hours).

Nursery practice and natural regeneration. natural range, natural regeneration sometimes occurs in dense groups. Although the corktree has been reported to sucker from its roots (Dirr and Heuser 1987), this dense regeneration is believed to be from seeds present in the forest floor (Soludukin 1977). Light fire or disturbances that result in drying and warming of the forest floor are believed to promote this development. There was no indication regarding the longevity of the seeds in the forest floor environment, however the endocarp is moderately hard and might facilitate longevity under these conditions (Soludukin 1977).

In the nursery, untreated seeds may be sown in the fall (Read 1974) or stratified through winter for spring-seeding (Yerkes 1945). It is suggested that the best time for spring sowing is when the mean daily soil temperature has reached 8 to 10 °C (Antonyuk 1987). Trees may also be propagated vegetatively by root cuttings or shoot cuttings (Bailey 1947; Dirr and Heuser 1987).

References

Antonyuk ED. 1987. Growth of seedlings in a polythene greenhouse in relation to sowing times. Lesnoe Khozyaistvo 4: 36-37

Atkimockin NG. 1960. [in Russian: Trials with Phellodendron spp. at the Forest-Steppe Experiment Station [abstract]. Byulleten Glavnogo Botanicheskogo Sada [Moskva] 37: 30-33.

Bailey LH. 1947. Standard cyclopedia of horticulture. 2nd ed. New York: Macmillan. 1388 p.

Trees and shrubs of eastern North America, New Blackburn BC. 1952. York: Oxford University Press. 358 p.

Dirr MA, 1990. Manual of woody landscape plants: their identification, ornamental characteristics, culture, propagation, and uses. Champaign, IL: Stipes Publishing, 1007 p.

Dirr MA, Heuser CW Jr. 1987. The reference manual of woody plant cultivation: from seed to tissue culture. Athens, GA: Varsity Press. 239 p.

Everett TH. 1964. New illustrated encyclopedia of gardening. Volume 8. New York: Greystone Press: 1455–1456.

Gorokhova Gl. 1981. Fruiting of far-eastern species of plants under conditions of the forest steppe zone of western Siberia. Soviet Journal of Ecology 12 (4): 219-222 [translated and published 1982]

Gorokhova Gl. 1986. Effect of drought on the seed quality of exotic plants from the Soviet East [abstract]. Byulleten Glavnogo Botanicheskogo Sada [Moskva] 139: 85-89.

Hensley DL, Wiest SC, Long CE, Pair JC, Gibbons FD III. 1991. Evaluation of 10 landscape trees for the Midwest, Journal of Environmental Horticulture 9(3): 149-155.

- Hoag DG. 1965. Trees and shrubs of the northern plains. Minneapolis: Lund Press. 376 p
- Izmodenov AG. 1972. Multiple use of Pinus koraiensis forests [English abstract]. Moscow: Lenaya Promyshlenoost. 122 p.
- Krecetova NV. 1960. [in Russian: The biology of flowering and fertilization in P. amurense. abstract]. Botanicheskii Zhurnal 45(9): 1336-1340.
- Letkovskij Al. 1960. [in Russian: Planting Phellodendron amurense to increase the productivity of Scots pine forest (in Belorussia.)] Lesnaya Hortus 12(1): 36–37 [Forestry Abstracts 23: 548, 1962].
- Lewis CE. 1957. American elm substitutes. American Nurseryman 106(10): 10-11,50-51.
- Lin TP,TW Hu, Leu ||. 1979. The effect of alternating temperatures on the germination of the seed of Phellodendron spp. [abstract]. Bulletin of the Taiwan Forest Research Institute 322: I-10.
- Lin TP, Chen MH, Lin CH. 1994. Dormancy in seeds of Phellodendron wilsonii is mediated in part by abscisic acid. Plant Cell Physiology 35(1): 115-119.
- Mukai Y, Yokoyama T. 1985. Effect of stratification on seed germination of Phellodendron amurense [abstract], Journal of the Japanese Forestry Society 67(3): 103-104.
- Necaev AD, Pelmenev VK. 1965. [in Russian: The importance of Phellodendron amurense as a nectar-bearing species.] Rastitel'nye Resursy [Moskva] I(3): 419–423 [Forestry Abstracts 28: 621; 1967.

- Ota M and others. 1965. [in Japanese: A study of the manufacturing conditions and properties of SIS hardboard from the inner bark of Kihada (Phellodendron amurense Rupr.).] Wood Industries Tokyo 20(6): 13–16 [Forestry Abstracts 27: 1475; 1966].
- Read RA. 1974. Phellodendron amurense Rupr., Amur corktree. In: Schopmeyer CS, tech. coord. Seeds of woody plants in the United States. Agric. Handbk. 450. Washington, DC: USDA Forest Service: 578-579.
- Rehder A. 1940. Manual of cultivated trees and shrubs. 2nd ed. New York: Macmillan, 996 p.
 Schechter MS, 1943. The insecticidal principle in the fruit of Amur corktree
- (Phellodendron amurense). Journal of Organic Chemistry 8: 194–197.
- Soludukhin ED. 1977. Features of the regeneration of Phellodendron amurense [abstract], Lesnoe Khozyaistvo 4: 32-33.
- Starshova NP. 1972. The anthecology of *Phellodendron amurense* in the middle Volga region: I. Ecology of flowering. Botanicheskii Zhurnal 57(11): 1402–1412.
- Swingle CF, comp. 1939. gle CF, comp. 1939. Seed propagation of trees, shrubs, and forbs for conservation planting. SCS-TP-27, Washington, DC: USDA Soil
- Conservation Service. 198 p.
 Timm GT. 1989. Effect of stratification on the field germination rate of some tree seed. Journal of the Korean Forestry Society 78(1): 26-29.
- Yerkes GE. 1945. Propagation of trees and shrubs. Farm. Bull. 1567 (rev.) Washington, DC: USDA. 54 p.

Hydrangeaceae—Hydrangea family

Philadelphus L.

mock orange

Nancy L. Shaw, Emerenciana G. Hurd, and Peter F. Stickney

Dr. Shaw is a research botanist at the USDA Forest Service's Rocky Mountain Research Station, Forestry Sciences Laboratory, Boise, Idaho; Dr. Hurd and Mr. Stickney retired from the USDA Forest Service's Rocky Mountain Research Station

Growth habit, occurrence, and use. The mock oranges—Philadelphus spp.—have been placed in several families: Saxifragaceae (Harrington 1954), Hydrangeaceae (Hitchcock and others 1961), and more recently, the Philadelphaceae (Hickman 1993). Hydrangeaceae, however, is the most widely accepted placement (Cronquist and others 1997; USDA NRCS 2001). There are about 50 to 65 species of mock orange, occurring primarily in temperate and subtropical areas of the Northern Hemisphere. Four or five species are native to the United States. Two of these-Lewis mock orange (Philadelphus lewisii Pursh) and littleleaf mock orange (P. microphyllus Gray)—occur in the western United States and are used in wildland as well as in ornamental plantings (table 1). Both western species are erect to rounded, multi-stemmed, deciduous shrubs with opposite, entire or nearly entire leaves and fragrant white flowers (Hickman 1993; Munz amd Keck 1973; Welsh and others 1987).

Lewis mock orange, the state flower of Idaho, was named for Captain Meriwether Lewis, who collected the plant in 1806. It is an extremely variable plant, growing from 1.5 to 3 m tall and producing leaf blades that are 25 to 75 mm long. The species is distributed from British Columbia to California and eastward into Montana (table 1).

It exhibits wide ecological amplitude, growing in riparian areas and on cliffs, talus slopes, and rocky hillsides from the big sagebrush (*Artemisia tridentata* Nutt.) zone to ponderosa pine (*Pinus ponderosa* Dougl.) and lodgepole pine (*Pinus contorta* Dougl.) forests at elevations from sea level to 2,440 m (Hitchcock and others 1961; Hopkins and Kovalchik 1983).

Littleleaf mock orange is a smaller plant, ranging from 0.9 to 2 m in height and producing leaf blades 8 to 25 mm long. It is distributed from Utah to central Mexico (table 1) and grows in pinyon–juniper, mountain brush, aspen (*Populus tremuloides* Michx.), lodgepole pine, Douglas-fir (*Pseudotsuga menziesii* (Mirb.) Franco), and white fir (*Abies concolor* Lindl.) communities (Hitchcock 1943; Welsh and others 1987).

Both species furnish excellent cover and habitat for wildlife. Lewis mock orange provides good browse for deer (*Odocoileus* spp.) and elk (*Cervus elaphus*), especially on some winter ranges (Kufeld 1973; Leege 1968; Marchant and Sherlock 1984; USDA Forest Service 1937). It is usually not grazed heavily by livestock, but in some areas it does receive fair amounts of use (Leege 1968; USDA Forest Service 1937). Plants resprout and are often more palatable following fire (Leege and Hickey 1971; USDA Forest

| Scientific name & synonym(s) | Common name(s) | Occurrence |
|---|---|--|
| P. lewisii Pursh P. californicus Benth. P. gordonianus Lindl. P. columbianus Koehne P. gordonianus var. columbianus Rehd. | Lewis mock orange, Indian arrowwood, syringa*, wild mock orange | British Columbia, SW Alberta, Washington, Oregon, Idaho N of the Snake River, Montana E of the Continental Divide, & N Californi |
| P. microphyllus Gray P. nitidus A. Nels. P. stramineus Rydb. | littleleaf mock orange, little-leaf mock orange, desert mockorange | Idaho, Nevada, Utah, SE Wyoming, W Colorado, SE California, Arizona, New Mexico, W Texas, N Mexico |

Service 1937). Quail (*Callipepla* spp.) and squirrels consume Lewis mock orange seeds (Van Dersal 1938). Mule deer (*O. hemionus*) browse littleleaf mock orange (Patton and Ertl 1982).

Mock oranges are valuable plants for revegetating disturbances on steep, rocky, unstable slopes within their native ranges (Stevens and others 2004). Seedlings or larger stock are recommended for planting such sites. Mock oranges are also useful for planting in drier areas of degraded riparian zones.

Mock orange species and their cultivars are used as ornamentals. Lewis mock orange was first cultivated in 1823 or 1884, and littleleaf mock orange in 1883 (Rehder 1940). Both are used as borders, screens, and hedges or as isolated specimens in sunny areas. They can also be used for low-maintenance landscaping and in recreational area plantings (Kruckeberg 1982, Sutton and Johnson 1974, Wright 1980). They do well on a wide variety of soils and require little maintenance. Plants grow vigorously, flower reliably, and are generally free of insect and disease problems.

Native Americans used stems of Lewis mock orange for making arrows (USDA FS 1937). Flowers are used in preparing perfumes and teas (Taylor 1972).

Genetic variation and hybridization. Natural variability in mock orange floral and vegetative characteristics is extensive and has contributed to development of the complex synonymy for each species (Cronquist and others 1997; Hickman 1993; Hitchcock and others 1961; Holmgren and Reveal 1966; Hu 1955; Rydberg 1905). This variability has been exploited to develop numerous hybrids (Rehder 1940; Rydberg 1905) and several ornamental cultivars (Wright 1980). 'Waterton' Lewis mock orange, selected from the Waterton Lakes area of Alberta, is a hardy, bushy shrub with flowers scattered over the crown of the plant (Taylor 1972). The *P. lemoinei* (*P. coronarius* × *P. microphyllus*) group of hybrids exhibit the pineapple scent and beauty of their little-leaf mock orange parent (Sutton and Johnson 1974; Wright 1980).

Flowering and fruiting. Mock orange flowers are white, fragrant, and showy, with 4 (5) petals and numerous stamens. They are produced in few-flowered cymes at the ends of shoots formed the previous year. Western species flower from May to July (Hitchcock and others 1961; Munz and Keck 1973; Orme and Leege 1980). Fruits are woody, turbinate, loculicidal capsules that mature in late summer (figure 1); those of Lewis mock orange dehisce in September or October (Marchant and Sherlock 1984; Orme and Leege 1980). The seeds are dispersed by wind and gravity.

Seeds of both species are slender, 3 mm long, pale brown, and caruncular with a thick, brown seedcoat (Hurd 1995; Taylor 1972) (figures 1 and 2). The embryo is cylindrical and well developed (figure 2). A thin layer of endosperm adheres to the seedcoat. Lewis mock orange plants grown from seed may begin flowering in the second or third year (Everett 1957).

Figure I—Philadelphus lewisii, Lewis mock orange: capsules and cleaned seed.


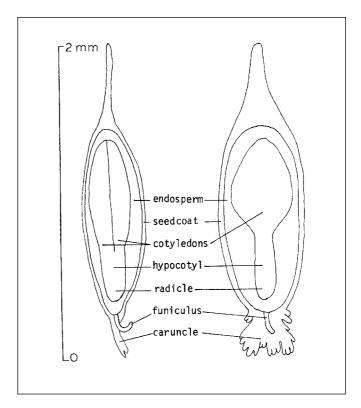


Figure 2—*Philadelphus lewisii*, Lewis mock orange: longitudinal sections of a seed.



Collection, cleaning, and storage of seeds. orange seeds are collected in late summer by hand-stripping the capsules after they have turned dark brown and the valves have just begun to open (Stevens and others 2004). After drying, seeds are extracted by crushing the capsules with a barley de-bearder, or if most capsules have opened, seeds are separated from coarse debris using an aspirator or air-screen machine (Glazebrook 1941). Shaking or crushing the dried capsules and screen to remove debris cleans small lots. The number of cleaned seeds of Lewis mock orange was estimated at 11,600,000/kg (5,300,000/lb), with a range of 7,700,000 to 18,000,000 (3.5 to 8 million/lb) (Glazebrook 1941; Hurd 1995; Mirov and Kraebel 1939; Swingle 1939). Fill of cleaned seedlots varies with rigor of cleaning. Acceptable purity for commercial seed purchases is 95% and acceptable germination is 65% (Jorgensen 2004).

Seeds of Lewis mock orange can be sown as soon as they are ripe or placed in storage for later planting. Reports of longevity vary, but the seeds appear to be orthodox in storage behavior. Refrigerated storage has been recommended (Marchant and Sherlock 1984). Taylor (1972) reported that dry seeds could be stored in airtight containers in a cool place for 1 year.

Germination. Seeds of Lewis mock orange reportedly require light for germination (Dirr and Heuser 1987), but exposure to continuous light or darkness may be inhibitory (Glazebrook 1941). Germination is enhanced by 20 to 75 days of wet prechilling at 0 to 5 °C (Dirr and Heuser 1987; Marchant and Sherlock 1984; Stickney 1974). Germination seeds from 2 sources that were chilled for 8 weeks at 5 °C

and incubated at 22 to 26 °C was 64% (Glazebrook 1941) and 52% (Mirov and Kraebel 1939). Without prechilling, germination of seeds from 4 Idaho and Oregon collections incubated at 15 or 20/10 °C (8/16 hours) for 28 days was 12% or less (Shaw 1995) (table 2). A 28-day prechill at 3 to 5 °C improved germination with the increase greater when seeds were incubated at 15 °C compared to 20/10 °C (table 2).

Littleleaf mock orange is readily propagated from seeds (Sutton and Johnson 1974; Swingle 1939). Germination of untreated seeds collected in New Mexico was 12 times greater when they were incubated at 15 compared to 20/10 °C (8/16 hours) for 28 days (Shaw 1995) (table 2). Prechilling for 28 days at 3 to 5 °C improved germination if seeds were subsequently incubated at 20/10 °C, but decreased germination if they were incubated at 15 °C (table 2). Germination of both species is epigeal.

Nursery practice. Bareroot stock of Lewis mock orange may be produced by fall-seeding untreated seeds or by spring-seeding prechilled seeds (Stevens and others 2004). Uniformity of seed spacing may be improved by diluting the small seeds with rice hulls. Seeds should be covered very lightly. Seedlings develop rapidly and can be transplanted as 1-year-old stock.

Container stock may be grown from seeds (Atthowe 1993). Seedlings should be provided with shade for the first month and not watered excessively, as they are fragile and susceptible to damping-off (Taylor 1972). The 3-leaf stage should be attained before seedlings are transferred to larger containers.

| | Seed fill Viability | | Wet | Percentag | Percentage germination | |
|---------------------------------------|---------------------|-----|-----------------|-----------|------------------------|--|
| Species, seed source, & elevation | (%) | (%) | prechill (days) | I5 °C | 20/10 °C | |
| P. lewisii | | | | | | |
| Banks, ID (830 m) | 98 | 96 | 0 | 1 | I | |
| | 98 | 96 | 28 | 57 | 16 | |
| Craters of the Moon National | 100 | 92 | 0 | 12 | 6 | |
| Monument, ID (1,680 m) | 100 | 92 | 28 | 41 | 23 | |
| Grant Co., OR (1,020 m) | 100 | 90 | 0 | 8 | 5 | |
| | 100 | 90 | 28 | 47 | 33 | |
| Idaho City, ID (1,650 m) | 99 | 96 | 0 | 2 | 2 | |
| · · · · · · · · · · · · · · · · · · · | 99 | 96 | 28 | 34 | 33 | |
| P. microphyllus | | | | | | |
| Sandoval Co., NM (2,380 m) | 98 | 63 | 60 | 5 | | |
| , | 98 | 63 | 28 | 44 | 20 | |

Sources: Shaw (1995)

Note: Seeds were prechilled at 3 to 5 °C and then incubated at 15 or 20/10 °C (8/16 hours) for 0 or 28 days. The percentage germination was then determined. For 28 days of incubation, seeds were exposed to 8 hours of light (PAR=350 µMol/m²/sec) each day. Exposure corresponded to the high temperature period of the alternating temperature regime. Viability is based on the percentage of viable seeds to germinate normally.

Mock orange is easily propagated from softwood or hardwood cuttings, rooted suckers, divisions, or layers (Hartmann and others 1990; Macdonald 1986; Sutton and Johnson 1974). Softwood cuttings harvested in midsummer root readily under a mist system. Root production is enhanced by treatment with 1,000 ppm indole butyric acid (IBA) (Dirr and Heuser 1987; Marchant and Sherlock 1984). Hardwood cuttings may be harvested and planted in fall or early spring (Hartmann and others 1990; Macdonald 1986). These should be treated with 2,500 to 8,000 ppm IBA. Both types of cuttings can also be rooted in a cold frame (Macdonald 1986; Marchant and Sherlock 1984).

Field practice. Mock orange seeds may be broadcast seeded on a rough seedbed and covered lightly or spotseeded on prepared seedbeds (Stevens and others 2004). Seeds may also be surface-planted using a seeder that presses the seeds into the soil surface. Best results are obtained if seeds are planted in well-drained sites free of herbaceous competition. Seeds may be mixed with other shrub seeds that require surface or shallow planting.

Mock orange seedlings quickly develop a fibrous root system and transplant easily as bareroot or container stock (Everett 1957; Sutton and Johnson 1974). Youtie (1991, 1992) obtained good survival of Lewis mock orange planting stock grown from cuttings and planted on a disturbed site in the Columbia River Gorge. Plant growth is reportedly slow for Lewis mock orange (Taylor 1972) and moderate to rapid for littleleaf mock orange (Sutton and Johnson 1974).

References

- Atthowe H. 1993. Propagation of riparian and wetland plants. In: Landis TD, tech. coord. Proceedings, Western Forest Nursery Association; 1992 September 14–18; Fallen Leaf Lake, CA. Gen. Tech. Rep. RM-221. Fort Collins, CO: USDA Forest Service, Rocky Mountain Forest and Range Experiment Station: 78–81.
- Cronquist A, Holmgren NH, Holmgren PK. 1997. Intermountain flora, vascular plants of the Intermountain West, U.S.A. Volume 3, Part A subclass Rosidae (except Fabales). Bronx., NY: New York Botanical Garden. 446 p.
- Dirr MA, Heuser CW. 1987. The reference manual of woody plant propagation. Athens, GA: Varsity Press. 239 p.
- Everett PC. 1957. A summary of the culture of California plants at the Rancho Santa Ana Botanic Garden. Claremont, CA: Rancho Santa Ana Botanic Garden. 223 p.
- Glazebrook TB. 1941. Overcoming delayed germination in the seed of plants valuable for erosion control and wildlife utilization [thesis]. Moscow, ID: University of Idaho. 97 p.
- Harrington HD. 1954. Manual of the plants of Colorado, Denver: Sage Books, 665 p.
- Hartmann HT, Kester DE, Davies FT Jr. 1990. Plant propagation principles and practices. 5th ed. Englewood Cliffs, NJ: Prentice-Hall. 657 p.
- Hickman JC. 1993. The Jepson manual: higher plants of California. Berkeley: University of California Press. 1400 p.
- Hitchcock CL. 1943. The xerophyllous species of *Philadelphus* in southwestern North America. Madroño 17: 35–56.
- Hitchcock CL, Cronquist A, Ownbey M, Thompson JW. 1961. Vascular plants of the Pacific Northwest: 3. Saxifragaceae to Ericaceae. Seattle: University of Washington Press. 614 p.

- Holmgren AH, Reveal JL. 1996. Checklist of the vascular plants of the Intermountain Region. Res. Pap. INT-32. Ogden, UT: USDA Forest Service, Intermountain Forest and Range Experiment Station.
- Hopkins WE, Kovalchik BL. 1983. Plant associations of the Crooked River National Grassland. R6 Ecol. 133-1983. Portland, OR: USDA Forest Service, Pacific Northwest Region. 98 p.
- Hu SY. 1955. A monograph of the genus *Philadelphus*. Journal of the Arnold Arboretum 36: 52–109.
- Hurd EG. 1995. Unpublished data. Boise, ID: USDA Forest Service, Intermountain Research Station.
- Jorgensen K. 2004. Appendix II. In: Monsen SB, Stevens R, Shaw NL, comps. Restoring western ranges and wildlands Gen. Tech. Rep. RMRS-136. Fort Collins, CO: USDA Forest Service, Rocky Mountain Research Station.
- Kruckeberg AR. 1982. Gardening with native plants of the Pacific Northwest. Seattle: University of Washington Press. 252 p.
- Kufeld RC. 1973. Foods eaten by the Rocky Mountain elk. Journal of Range Management 26: 106–113.
- Leege TA. Ĭ968. Prescribed burning for elk in northern Idaho. Proceedings of the Annual Tall Timbers Fire Ecology Conference 8: 235–253.
- Leege TA, Hickey WO. 1971. Sprouting of northern Idaho shrubs after prescribed burning. Journal of Wildlife Management. 35(3): 508–515. Macdonald B. 1986. Practical woody plant propagation for nursery
- Macdonald B. 1986. Practical woody plant propagation for nursery growers. Vol. I. Portland, OR: Timber Press. 669 p.
- Marchant C, Sherlock J. 1984. A guide to selection and propagation of some native woody species for land rehabilitation in British Columbia. For. Res. Rep. RR-84007-HQ. Victoria, BC. Ministry of Forests. 117 p.
- Mirov NT, Kraebel CJ. 1939. Collecting and handling seeds of wild plants. For. Pub. 5. Washington, DC: USDA Civilian Conservation Corps. 42 p.
- Munz PA, Keck DD. 1973. A California flora and supplement. Berkeley: University of California Press. 1681 p.
- Orme ML, Leege TA. 1980. Phenology of shrubs on a north Idaho elk range. Northwest Science 54: 187–198.
- Patton DR, Ertl MG. 1982. Run wild: wildlife/habitat relationships, Wildlife Unit Tech. Ser. Washington, DC: USDA Forest Service. 49 p.
- Rehder A. 1940. Manual of cultivated trees and shrubs, 2d ed. New York: Macmillan. 996 p.
- Rydberg PA. 1905. North American Flora 22: 162-175.
- Shaw NL. 1995. Unpublished data. Boise, ID: USDA Forest Service, Intermountain Research Station.
- Stevens R, Monsen SB, Shaw NL. 2004. Shrubs of other families. In: Monsen SB, Stevens R, comps. Restoring western ranges and wildlands Gen. Tech. Rep. RMRS-136. Fort Collins, CO: USDA Forest Service, Rocky Mountain Research Station.
- Stickney PF. 1974. Philadelphus lewisii Pursh, Lewis mockorange. In:
 Shopmeyer CS, tech. coord. Seeds of woody plants in the United States.
 USDA Agric. Handbk. 450. Washington, DC: USDA Forest Service:
 580–581.
- Sutton R, Johnson CW. 1974. Landscape plants from Utah's mountains. EC-368. Logan: Utah State University. 137 p.
- Swingle CF, comp. 1939. Seed propagation of trees, shrubs, and forbs for conservation planting. SCS-TP-27. Washington, DC: USDA Soil Conservation Service. 198 p.
- Taylor S. 1972. Philadelphus Iewisii Pursh 'mock orange' or 'syringa'. Davidsonia 3: 4–7.
- USDA ARS [USDA Agricultural Research Service], 2001. Germplasm Information Network (GRIN)[online datbase]. Beltsville, MD: National Genetic Resources Program
- Genetic Resources Program.

 USDA Forest Service. 1937. Range plant handbook. Washington, DC. 512 p.

 USDA NRCS [USDA National Resources Conservation Service]. 2001. The

 PLANTS Database, version 3.1[http://plants.usda.gov]. Baton Rouge, LA:

 USDA NRCS National Plant Data Center.
- Van Dersal WR. 1938. Native woody plants of the United States: their erosion control and wildlife values. Misc. Pub. 303. Washington, DC: USDA. 362 p.
- Welsh SL, Atwood ND, Higgins LC, Goodrich S. 1987. A Utah flora. Great Basin Naturalist 9: 1–894.
- Wright D. 1980. Philadelphus. Plantsman 2: 104-116.
- Youtie BA. 1991. Native plants delight visitors at Columbia Gorge plot. Park Science 11: 4–5.
- Youtie BA. 1992. Biscuit scabland restoration includes propagation studies (Oregon). Restoration & Management Notes 10:79–80

Rosaceae—Rose family

Physocarpus (Camb.) Raf.

ninebark

Andrew Youngblood, John D. Gill, and Franz L. Pogge

Dr. Youngblood is a research forester at the USDA Forest Service's Pacific Northwest Research Station, LaGrande, Oregon; Dr. Gill and Mr. Pogge retired from the USDA Forest Service's Northeastern Forest Experiment Station

Growth habit, occurrence, and use. The genus Physocarpus includes about 6 species of deciduous, spiraealike shrubs with exfoliating bark, alternate and lobed leaves resembling Ribes, and small white to pinkish flowers in corymbs. The common name, ninebark, probably refers to the use of the plant in a number of medicinal cures (Stokes 1981) or the numerous layers of bark that peel off (Strausbaugh and Core 1978). Five species are native to North America, and one is introduced from Asia (table 1). Three subspecies of dwarf ninebark—P. alternans ssp. alternans, P. a. ssp. annulatus J.T. Howell, and P. a. ssp. panamintensis J.T. Howell—are recognized (USDA NRCS 2001). Although the genus is not wide-spread, certain species may be locally abundant because of root sprouting. Atlantic ninebark and common ninebark, 2 varieties of opulifolius the specific epithet refers to Viburnum opulus, an introduced species from Europe (Stokes 1981)—are the most common species in the eastern United States and are found along streams, riverbanks, and moist hillsides. Atlantic ninebark grows to 1.5 m, whereas common ninebark may be twice that height. A dense, compact cultivar of Atlantic ninebark named 'Nugget' produces golden yellow foliage in the spring that matures to orange-bronze (Higginbotham 1990). Of the western species, dwarf ninebark is found mostly in rocky canyons and low-elevation forests of California and grows to 1 m in height; mountain ninebark is found from foothill forests to mountain tops of the central and southern Rocky Mountains and grows to 1 m in height; mallow ninebark is found in rocky canyons and low-elevation open forests throughout the Rocky Mountains and grows to 2 m; and Pacific ninebark is found in moist to wet lowlands or foothills mostly west of the Cascade Range and grows to 3 m. A prostrate and rhizomatous cultivar of Pacific ninebark named 'Tilden Park' grows to a height of 1.5 m (Straley 1989).

Ninebark species and cultivars generally are hardy, do best in full sunlight or thin shade, and tolerate a wide variety of soil types (Krüssmann 1985). They are used primarily as ornamentals in landscaping or for watershed protection. Most of the species have been cultivated in the United States for nearly 100 years (table 1). In the wild, mallow ninebark sprouts prolifically from the root crown after spring and fall fires (Lea and Morgan 1993). Although the genus is reported to be remarkably free from insects and diseases (Everett 1981; Gill and Pogge 1974), at least 17 flower-eating, 63 leaf-and-stem-eating, and 4 seed-eating insects have been identified on common ninebark, including the flower-specialist mirids *Plagiognathus punctatipes* Knight and Psallus physocarpi Henry and seed-specialist torymids Megastigmus gahani Milliron and M. physocarpi Crosby (Wheller and Hoebeke 1985).

Flowering and fruiting. Flowers are complete, regular, and clustered together in terminal corymbs consisting of a few in mountain and mallow ninebarks, 3 to 6 in dwarf ninebark, and many in Pacific and common ninebarks. Flowers are from 0.5 to 1 cm in diameter, the corolla mostly white, sometimes pinkish to light pink in Pacific and mountain ninebarks. The 5 sepals are densely stellate pubescent to tomentose, except in Pacific ninebark, where they are sometimes glabrous (Krüssmann 1985). Flowers of Pacific ninebark appear in April through June, those of mountain ninebark appear in May through June, and those of mallow and common ninebarks in June.


The fruits are small, firm-walled, inflated follicles (figure 1); the generic name *Physocarpus* is derived from the Greek *physa* ("bladder" or "bellows") and *karpos* ("fruit"), referring to the bladder-shaped follicles (Stokes 1981). Follicles range in size from 5 mm in dwarf ninebark to 11 mm in Pacific ninebark. They are solitary in dwarf ninebark and sometimes mountain ninebark; paired in mallow ninebark and sometimes mountain ninebark; and

| Scientific name & synonyms | Common name | Occurrence | First cultivated |
|---|-------------------|---|----------------------|
| | | | - I ii se caicivacca |
| P. alternans (M.E. Jones) J.T. Howell Neillia monogyna var. alternans Jones Opulaster alternans Heller | dwarf ninebark | California to Nevada | _ |
| P. amurensis (Maxim.) Maxim. Spiraea amurensis Maxim. | Amur ninebark | Manchuria & Korea | 1856 |
| P. capitatus (Pursh) Kuntze Spiraea capitatus Pursh | Pacific ninebark | Alaska, British Columbia, Montana, south to California | 1827 |
| P. malvaceus (Greene) Kuntze Neillia malvacea Greene Opulaster malvaceus (Greene) Kuntze ex Rydb. Opulaster pauciflorus (Torr. & A. Gray) Heller Opulaster pubescens Rydb. P. pubescens (Torr. & A. Gray) Piper P. pubescens (Rydb.) A. Nels. P. pauciflorus Piper; Spiraea opulifolia L. | mallow ninebark | British Columbia to Montana, south to Oregon, Utah, & Wyoming | 1897 |
| P. monogynus (Torr.) Coult. Opulaster hapmanii Rydb. Opulaster monogynus Kuntze P. torreyi (S. Wats.) Maxim. | mountain ninebark | South Dakota to Texas, Arizona, Nevada | 1889 |
| P. opulifolius (L.) Maxim. Opulaster alabamensis Rydb. O. australis Rydb. O. opulifolius (L.) Kuntze; O. stellatus Rydb. Spiraea opulifolia L. | common ninebark | Maine to Minnesota, S to Tennessee & Florida | 1687 |
| P. opulifolius (L.) Maxim. var. intermedius (Rydb.) Robins. Opulaster intermedius Rydb. | Atlantic ninebark | Quebec to North Dakota, S to Colorado, Arkansas, & | 1908 |
| P. intermedius (Rydb.) Schneid. P. missouriensis Daniels; P. ramaleyi A. Nels. | Missouri | | |

number 3 to 5 in Amur, Pacific, common, and Atlantic ninebarks. When mature, the follicles tend to be brown, reddish, or coppery in color, glabrous in common ninebark and sometimes Pacific ninebark, otherwise stellate-pubescent. Follicles burst open at both sutures when mature. They seldom fall of their own weight but are easily dislodged by wind or snow. Some fruits may persist until the end of winter (Gill and Pogge 1974). Each follicle may contain several seeds, which are shiny and pyriform (figures 1 and 2). Seed ripening is indeterminate and does not always result in good fill (Link 1993).

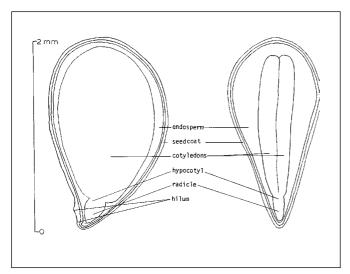
Collection, extraction, and storage. Ripe fruits can be picked from the shrubs or shaken onto dropcloths, dried either naturally or with artificial heat, and then threshed with a hammermill, and cleaned. Seeds of common and Atlantic ninebark are extracted by dry maceration followed by hand-screening to remove debris and follicle fragments (Yoder 1995). Yields are about 1,650 clean seeds/g (46,800/oz) for mallow ninebark (Link 1993), 1,550 clean seeds/g (43,750/oz) for Pacific ninebark (USDA NRCS 2001), and

Figure I—*Physocarpus opulifolius*, common ninebark: follicles (**above**) and seeds (**below**).



1,000 to 3,650 clean seeds/g (28,350 to 103,500/oz) for common ninebark (Gill and Pogge 1974). Viability is usually less than 50%. The seeds are orthodox and may be stored for at least 5 years when cool and dry (Link 1993).

Figure 2—*Physocarpus malvaceus*, mallow ninebark: longitudinal sections through a seed.



Nursery practices. Mallow ninebark seeds may be planted in the fall or planted in the spring after 30 days of prechilling (Link 1993). Seeds of common ninebark and Atlantic ninebarks are sown in raised beds either in the fall or in the spring after 60 days of prechilling (Yoder 1995). Seeds are mixed one part seeds to three parts (by volume) dry, sifted sawdust to provide bulk and facilitate even distribution; sown at a depth of about 3 mm ($\frac{1}{8}$ in); and mulched with a layer of sawdust about 6 mm ($\frac{1}{4}$ in) thick (Yoder 1995). The ninebarks are easily propagated by softwood cuttings planted under mist, or hardwood cuttings planted in the field (Everett 1981; Dirr and Heuser 1987).

References

Dirr MA, Heuser CW Jr. 1987. The reference manual of woody plant propagation: from seed to tissue culture. Athens, GA: Varsity Press. 239 p.

Everett TH. 1981. The New York Botanical Garden illustrated encyclopedia of horticulture. New York: Garland Publishing, 3601 p.

Gill JD, Pogge FL. 1974. *Physocarpus*, ninebark. In: Schopmeyer CS, tech. coord. Seeds of woody plants in the United States. Agric. Handbk. 450. Washington, DC: USDA Forest Service: 584–586.

Higginbotham JS, 1990. New plants for 1990. American Nurseryman 171(4): 26–40.

Lea SM, Morgan P. 1993. Resprouting response of ninebark (*Physocarpus malvaceus*) shrubs to burning and clipping. Forest Ecology and Management 56: 199–210.

Link E, ed. 1993. Native plant propagation techniques for National Parks, interim guide. East Lansing, MI: USDA Soil Conservation Service, Rose Lake Plant Materials Center. 240 p.

Krüssmann G. 1985. Manual of cultivated broad-leaved trees and shrubs. Vol. II. Portland, OR: Timber Press.

Strausbaugh PD, Core EL. 1978. Flora of West Virginia, 2nd ed. Grantsville, WV: Seneca Books. 1079 p.

Stokes DW. 1981. The natural history of wild shrubs and vines. New York: Harper & Row. 246 p.

Straley GB. 1989. A new cultivar of *Physocarpus capitatus* (Rosaceae). Baileya 23(1):51–53.

USDA NŔCS ÙŚDA Natural Resources Conservation Service]. 2001. PLANTS, Version 3.1 [database available at http://plants.usda.gov]. Baton Rouge, LA: National Plant Data Center.

Wheller AG, II, Hoebeke ER. 1985. The insect fauna of ninebark, *Physocarpus opulifolius* (Rosaceae). Proceedings of the Entomological Society of Washington 87(2): 356–370.

Yoder W.G. 1995. Personal communication. Licking, MO: George O. White State Forest Nursery.

Pinaceae—Pine family

Picea A. Dietr.

spruce

Andrew Youngblood and Lawrence O. Safford

Dr. Youngblood is a research forester at the USDA Forest Service's Pacific Northwest Research Station, La Grande, Oregon; Dr. Safford retired from the USDA Forest Service's Northeastern Forest Experiment Station

Growth habit, occurrence, and use. The spruce genus—Picea—includes 40 to 50 species of evergreen conifers native to the temperate and boreal regions of the Northern Hemisphere, occurring in Europe, Asia Minor, the Caucasus, Siberia, China, Japan, the Himalayas, and North America (table 1). The genus evolved from primordial ancestors in the northeastern mainland of Asia, with presentday Korean spruce likely the most primitive species. Most North American species probably arose through eastward migrated and mutation of Ezo spruce (Wright 1955). More recent work suggests a strong relation between the Old World Serbian spruce and the New World black spruce (Fowler 1980). At least 12 species occur in China (Li and others 1990). Seven species are native in North America, excluding the rare and localized occurrence of Chihuahua spruce—P. chihuahuana Martinez—in northwest Mexico (Rushforth 1986; Patterson 1988). The genus name is derived from the Latin pix or picis, "pitch", referring to the resinous qualities of the trees (Everett 1981) or of a pitch pine, probably Scots pine (Pinus sylvestris L.) (Little 1979).

The genus includes medium to tall conifers that range in height at maturity from 9 to over 70 m. Crowns of most species appear conical in outline. The generally small branches occur in whorls with common internodal branches. The needle-like leaves are borne on peg-like projections (pulvini) on the twigs, have angled or flattened cross section, and persist for several years. Needles fall readily from twigs on drying. The slender boles gradually taper along their entire length, sometimes from a buttressed base. The thin and scaly bark sometimes has furrows at the base of old trees. The generally shallow root systems have many long, stringy, and tough rootlets. Open-grown trees retain live branches to the ground, and in black spruce and sometimes Norway, Ezo, and white spruces, layering occurs when branch tips come in contact with moist soil, take root, and develop into full-size trees (Nienstaedt and Zasada 1990; Nikolov and Helmisaari 1992; Stone and McKittrick 1976; Viereck and Johnston 1990).

Members of the spruce genus grow on various soils and at all elevations up to treeline in the more northern latitudes. In more southern latitudes, spruce species usually inhabit cold, wet, or shallow soils of bogs or higher elevations on mountain slopes. Shade-tolerant spruce species often replace stands of birch (*Betula*), quaking aspen (*Populus tremuloides* Michx.), or other pioneer species on disturbed areas (Dallimore and Jackson 1967). Nursery and greenhouse cultivation currently provide seedlings and transplants of 7 North American and 8 introduced species for forestry or horticultural purposes in the United States (table 1).

The strong, light-weight, light-colored, fine-grained, even-textured, long-fibered wood of Engelmann, white, black, red, and Sitka spruces result in high-value timber. However, the restricted range, occurrence in inaccessible locations, and propensity for developing knots limits the commercial timber value of Brewer spruce (Thornburgh 1990). Specialty products have included violin faces and piano soundboards from Engelmann, white, red, and Sitka spruces; aircraft parts from Engelmann and Sitka spruces; and house logs from Engelmann and white spruces. The occurrence of most species at high elevations and on steep slopes or wet soils makes them important watershed protectors. The genus also provides important winter shelter for wildlife in the higher latitudes. Although some animals such as snowshoe hare (Lepus americanus), porcupine (Erethizon dorsatum), and black bear (Ursus americanus) may sometimes browse on spruce foliage or inner bark, neither wild or domestic animals prefer spruce as a food source (Alexander and Shepperd 1990; Blum 1990; Dallimore and Jackson 1967: Harris 1990: Nienstaedt and Zasada 1990: Viereck and Johnston 1990).

Tolerance of extreme exposure to wind and cold temperatures makes spruce especially well-suited to some shelterbelt planting. White, Norway, blue, and Sitka spruces have been widely used for this purpose. The relatively shallow root systems of Engelmann, white, blue, red, and Sitka spruces make these species susceptible to windthrow, how-

| Scientific name & synonym(s) | Common name(s) | Occurrence |
|--|--|---|
| P. abies (L.) Karst. P. excelsa Link | Norway spruce | Native of Fennoscandia, W Europe to Ural Mtns of central Russia; widely planted in NE & central US |
| P. asperata Mast. P. crassifolia Kamarov | dragon spruce, Chinese spruce | Native of NW China; occasionally cultivated in US |
| P. breweriana S. Wats. | Brewer spruce, weeping spruce | NW California & SW Oregon |
| R engelmannii Parry ex Engelm. P. columbiana Lemmon P. glauca ssp. engelmann (Parry ex Engelmann) T.M.C. Taylor P. engelmanii var. glabrata Goodman | Engelmann spruce, mountain spruce | Rocky Mtns from British Columbia S to Arizona & New Mexico; Cascade Range in Washington & Oregon |
| R. glauca (Moench) Voss | white spruce, Canadian | Norton Sound to Gulf of Alaska, E across |
| P. alba (Aiton) Link P. alba var. albertiana (S. Brown) Beiss. P. albertiana S. Brown; P. canadensis B.S.P. P. canadensis var. albertiana (S. Brown) Rehder P. glauca var. albertiana (S. Brown) Sarg. P. glauca var. posildii Raup P. nigra var. glauca Carr. | spruce, skunk spruce, cat spruce, Black Hills spruce, western & white spruce, Alberta spruce, Porsild spruce | Canada from British Columbia SW Alberta to Labrador, Newfoundland; also in Black Hills of South Dakota |
| P. glehnii (Fr. Schmidt) Mast. | Sakhalin spruce | Native to Sakhalin & Hokkaido; planted in N US to Newfoundland |
| P. jezoensis (Siebold & Zucc.) Carr. P. ajanensis (Lindley & Gordon) Fischer ex Carr. P. kamchatkensis LaCassagne P. komarovic Vasiljev P. microsperma (Lindley) Carr. | Ezo spruce, yeddo spruce, yezo spruce | Native of SE Russia, Shantar Islands, Kamchatka Peninsula, Sakhalin Island, S to NE China, N Korea, & N Japan |
| P. koraiensis Nakai | Korea spruce, Koyama spruce | N Korea, NE China, & Sikhote-Alin Mtns of SE Russia |
| P. mariana (Mill.) B.S.P . | black spruce, bog spruce, swamp spruce, eastern spruce | Alaska to Labrador, Newfoundland; NE & N central US |
| P. obovata Ledeb. | Siberian spruce | From White Sea & Kola Peninsula E |
| P. abies var. obovata Lindquist | • | across Russia to Sea of Okhotsk |
| P. omorika (Pancic) Purk. | Serbian spruce | SE Europe |
| P. pungens Engelm. P. commutata Horton P. parryana Sarg. | blue spruce, Colorado spruce, Colorado blue spruce | Rocky Mtns in Wyoming, Utah, & Colorado, scattered in Arizona & New Mexi |
| P. rubens Sarg. P. australis Small P. nigra (Ait.) Link var. rubra (Du Roi) Engelm. P. rubra (DuRoi) Link (not A. Dietrich) | red spruce, West Virginia spruce, eastern spruce, yellow spruce, he-balsam | Nova Scotia, S Quebec, New York, & S in Appalachian Mtns to North Carolina |
| P. sitchensis (Bong.) Carr. P. sitchensis Bong. P. falcata (Rafin.) Suringar P. menziesii (D. Don) Carr. Abies falcata Rafin. A. menziesii (D. Don) Lindley Pinus menziesii Douglas | Sitka spruce, coast spruce, tideland spruce, yellow spruce, Alaska spruce | Gulf of Alaska & Kodiak Island to N California |
| P. smithiana (Wall.) Boss. P. morinda Link P. ramaleyi A. Nels. | Himalayan spruce, west Himalayan spruce | N India & Pakistan |

ever, especially when growing on sites with moist soils or high water tables. The conical form and dense, persistent branches of spruce species make them highly desirable for environmental plantings. All 7 North American species and the introduced Norway, Ezo, dragon, and Serbian spruces are planted as ornamentals. Many cultivars featuring variations or extremes in crown height, shape and symmetry, or thickness; rate of height growth; branch angle and degree of twig droop; and needle color exist (Everett 1981, Huxley 1992). In general, spruce species do not tolerate droughty

sites but do thrive on slightly acidic and moist but well-drained soils. Of all the species, Serbian spruce may best tolerate industrial air pollution (Dallimore and Jackson 1967).

Geographic races and superior strains. The wide ranges and diverse environments to which the spruce species have adapted provide an array of individual, ecological, and geographic variations. Natural hybridization and introgression commonly occur where ranges of compatible species overlap. Hybridization between white spruce and Sitka spruce (first reported by Little 1953 as P. × lutzii), occurs in British Columbia and throughout the Kenai Peninsula in Alaska (Copes and Beckwith 1977). This hybrid has demonstrated a genetically based resistance to attack by the Sitka spruce weevil—Pissodes strobi Peck—which causes severe height growth and stem form reduction in Sitka spruce (Mitchell and others 1990). Hybridization between white spruce and Engelmann spruce occurs in northern Montana and British Columbia (Daubenmire 1974). Artificial crosses of Engelmann spruce with Sitka spruce and with blue spruce suggest the close relatedness of these North American species (Fowler and Roche 1977). Electrophoresis has yet to clearly identify hybrids of Engelmann spruce and blue spruce along a 1,200-m elevational transect in the front range of the Colorado Rocky Mountains, where the species grow together. Morphological similarity between the 2 species, such as number of bud scales, number of stomatal rows, and location of resin sacs, however, suggests either convergent evolution or the influence of environmental variation on the morphological characters (Mitton and Andalora 1981). Natural introgression between the maritime Sitka spruce and the more interior complex of white and Engelmann spruces occurs in a portion of British Columbia, and the hybrid fraction was estimated by restriction fragment length polymorphisms of the nuclear ribosomal RNA genes (Sutton and others 1994). Differences in monoterpene composition from black spruce oleoresin (including

 α -pinene, 3-carene, and terpinolene) vary among geographic origins in an east-west pattern, except for seeds from sources in New England that have close affinity in monoterpene composition to red spruce (Chang and Hanover 1991). Natural introgression of black spruce into red spruce may result in greater height and diameter growth in New Brunswick, yet the hybrid performed unpredictably in managed stands (Fowler and others 1988).

Early crosses within the genus have provided a thorough background in potential crossability of the genus, including specimens from artificial crosses between nonsympatric species (Wright 1955). Analysis of morphological characteristics and monoterpene composition from artificial crosses between white, red, and blue spruces later verified the hybridity of the seedlings, evaluated the utility of spruce hybrids, and clarified the evolutionary relation among members of the genus (Bongarten and Hanover 1982). Height growth of Englemann spruce × Sitka spruce hybrids proved unsuitable for reforestation purposes in the north central interior of British Columbia (Kiss 1989). Hybrids of black spruce and Serbian spruce out-performed the black spruce parents in height and diameter growth and can be produced sexually en masse in seed orchards (Fowler 1980).

Seed source identification and provenance testing of native as well as exotic spruce species are important in selecting suitable races for various purposes. Seeds intended for use in artificial reforestation usually are collected from "superior" trees growing in the same area that is to be replanted. Measurements of phenology and growth—both adaptive characters closely related to survival and optimal utilization of the growing season—indicated a clinal variation pattern with photoperiod and temperature as primary factors in 100 seed sources of black spruce from natural stands in Alaska to Newfoundland. A 1° shift in latitude changed the seedlings' total height 2 to 11% (Morgenstern 1978). On a smaller scale, clinal variation in black spruce in the maritime provinces resulted in 3 overlapping breeding zones (Park and Fowler 1988). Within the range of black spruce, extensive gene flow between stands discourages formation of distinctive provenances. Phenotypic characteristics of cones, needles, twigs, percentage survival, and growth generally differ more within-populations than between-populations (Fowler and Mullin 1977; Parker and others 1983; Thomson and others 1990). In Alberta, black spruce populations growing on strongly contrasting environments, such as uplands adjacent to peatlands, exhibited similarity in isozyme variability (Wang and MacDonald 1992). In contrast, populations near the margins of the range, such as coastal regions in Newfoundland, better reflected provenance effects (Khalil 1984; Yeh and others 1986).

Genetic variation of Engelmann spruce may correlate with latitude and elevation; the species grows at 762 to 1,067 m in British Columbia and as high as 3,658 m in the southern Rocky Mountains (Alexander 1987). After 10 years, seedlings from more northern and lower elevation sources grew better than those from other sources within this wide geographical and elevational distribution when planted together at 2,930 m in central Colorado (Shepperd and others 1981). Lack of genetic variation of red spruce at the provenance level suggests a single broad seed and breeding zone for the maritime provinces (Fowler and others 1988). Genetic variation in natural populations of blue spruce has received considerable attention and seems to conform to a discontinuous (rather than clinal) pattern with extensive stand-to-stand and individual-tree variation

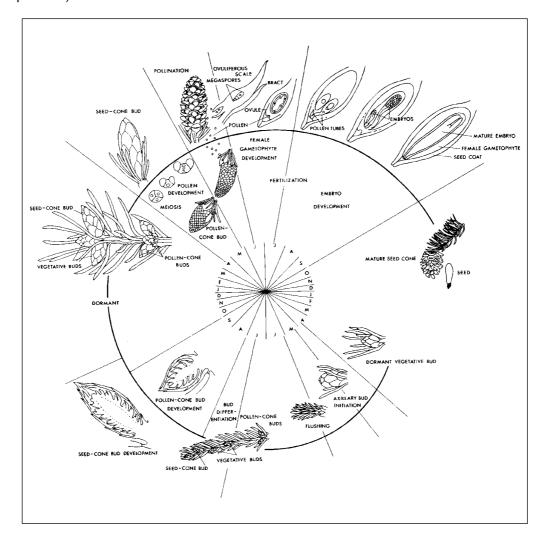
(Diebel and Fechner 1988; Fechner 1985; Hanover 1975). Provenance research in genetic variation of white spruce indicates that distinct populations have evolved within broad ecological regions, thereby resulting in differences in rate of juvenile growth, response to calcium nutrition, wood density, late-season initiation of needle primordia, nuclear volume, DNA content, branch to bud morphology, optimal temperature for seed germination, terpene biochemistry, and isoenzymes (Alden 1985). A range-wide provenance study planted in Minnesota showed large differences for tree height at ages 9 and 19 among populations with relatively poor performance by northern and western populations. Yet, no apparent geographic pattern existed in allozyme variation due to high outcrossing rates and strong inbreeding depression (Furnier and others 1991).

Norway spruce, perhaps the most intensively studied non-native species, shows strong latitudinal and elevational gradients. Seeds from northern latitudes and higher elevations weigh less than seeds from southern latitudes and lower elevations (Heit 1968; Tyszkiewics 1968). Seed source

also influences mineral nutrient content of seeds (Youngberg 1951) and early growth of seedlings in nursery beds (Heit 1968). Seed source of Serbian spruce can affect the crown shape and susceptibility to frost (Dirr and Heuser 1987).

Flowering and fruiting. The reproductive cycle in spruce takes 2 years; timing of various processes has been studied in detail for Engelmann spruce (Harrison and Owens 1983), white spruce (Owens and Molder 1977; 1984) (figure 1), and Sitka spruce (Owens and Molder 1976). Production of cones and filled seed varies with (1) the number of central or fertile ovuliferous scales formed in the coneprimordium; (2) the success of pollination and fertilization; (3) the degree of self-pollination; and (4) the loss to seedeating animals and disease organisms (Caron and Powell 1989). Male and female strobili arise in spring in axils of elongating shoots, usually on different branches of the same tree. Bisexual cones occasionally occur; in interior Alaska, white spruce bisexual cones with the female portion at the apex are more common than those with the male portion at the apex (Zasada and others 1978). The pendant, yellow,

Figure 1—*Picea glauca*, white spruce: reproductive cycle (from Owens and Molder 1984, used with permission of the author and publisher).



bright purple, or crimson male strobili have ovoid to cylindrical shape and uniform distribution over the crown. Each scale (microsporophyll) bears 2 pollen sacs (microsporangia) and are spirally arranged on a central axis. Male strobili dry out and fall off soon after pollen-shedding.

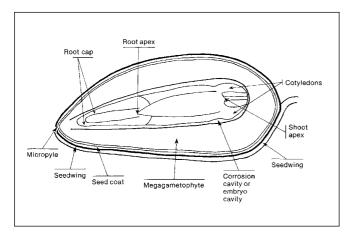
The timing of female strobili differentiation is similar for most species of spruce that have been studied; female strobili become anatomically determined at the end of the period of bud-scale initiation and the end of lateral shoot elongation (Owens 1986). Female strobili arise near the apex of shoots on upper branches in crowns of Engelmann, Sitka, and white spruces; the seed-cone zone in black spruce occurs on the most vigorous 1-, 2-, and 3-year-old branches at the top of the tree (Caron and Powell 1992). Initially the female strobili are erect, yellowish green, crimson, or purple; cylindrical; and 5 to 20 mm in diameter. The ovuliferous scales are spirally arranged on a central axis and each bears 2 ovules (megasporangia) at the base. Each species has a characteristic number of spirals per cone, and the number of seeds per cone depends in part on the pitch and diameter of the spirals as well as the length of the cones (Fogal and Alemdag 1989). The size of the preceding cone crop and climatic conditions at the time of cone bud differentiation influence the number of reproductive buds formed in white spruce (Zasada and others 1978). Checking female strobili in the fall preceding the seed year provides an early means of predicting potential size of the cone crop (Eis 1973).

Female strobili receive pollen when fully open, a period that lasts only a few days. Fechner (1974) determined that female strobili of blue spruce become receptive 1 to 5 days after the first pollen release, depending on elevation, and that cones tip over and become pendent within 3 to 4 weeks of initial receptivity. Fertilization may follow pollination within a few days or may be delayed until after cones become pendent (Fechner 1974); cones mature in late summer or autumn, depending on summer growing conditions (table 2). Embryo development (figure 2) of white spruce seeds in Alaska generally proceeds rapidly during July after completion of shoot, stem, and cone growth, although on any specific date, embryo length, percentage of embryo length, cotyledon length, and relative cotyledon length will differ among trees within a stand (Zasada 1988). Embryos of white spruce-Englemann spruce hybrids in British Columbia typically fill the embryo cavity well before the seeds mature (Eremko and others 1989). Cotyledon number between species differs from 4 to 15 (Dallimore and Jackson 1967) and may be under strong maternal control (Diebel and Fechner 1988).

The size of a cone crop for individual trees and stands tends to follow the phenomenon of alternate bearing, with heavy crops followed by light or no crops, because cones develop in terminal positions on the shoots, leaving fewer available locations for flower production the year after a

| Table 2—P | icea, spruce: h | Table 2 — <i>Picea</i> , spruce: height, seed-bearing age, and phenology of flowering and fruiting | ge, and phenolo | gy of flowering an | d fruiting | | | | |
|-----------------|----------------------|---|----------------------|---------------------------------|-------------------|-----------------------|-------------------------------------|-----------------------|--------------------|
| Species | Mature height (m) | Minimal seed- bearing age (yr) | Howering | Cone Cone ripening size (cm) | Cone size (cm) | Dispersal | Years between large seedcrops | Preripe cone color | Ripe cone color |
| P. abies | 30–60 | 40–60 | Apr-June | Sept-Nov | 81-01 | Sept-Apr | 4–13 | 1 | Brown |
| P. asperata | 45 | 1 | 1 | 1 | 8–13 | 1 | ı | 1 | 1 |
| P. breweriana | 25–30 | 20–30 | ı | Sept-Oct | I | Sept-Oct | 2 | Green | Dark brown, black |
| P. engelmannii | 25–30 | 15-40 | May-June | Aug-Sept | 3-6 | Sept-Oct | 2–6 | Green | Brown |
| P. glauca | 15–30 | 30 | May | Aug | 3–5 | Aug-May | 2–13 | Green | Pale brown |
| P. glehnii | 30 | 1 | 1 | 1 | 9 | I | I | 1 | Shiny brown |
| P. jezoensis | 30-45 | 20–25 | ı | I | 5 <u>-</u> 8 | ı | 24 | Crimson | Brown |
| P. koraiensis | <u>&</u> | 1 | I | ı | I | I | I | Green | Brown |
| P. mariana | 9–27 | 0 | May-June | Sept | 24 | Oct* | 4 | Green | Purple-brown |
| P. obovata | 1 | 1 | 1 | Sept | I | I | 12–13 | 1 | 1 |
| P. omorika | 30 | I | May | ı | 5 | ı | I | Bluish black | Cinnamon brown |
| P. pungens | 21–50 | 20 | Apr-June | ı | 2-10 | I | <u>~</u> | Green | Pale brown |
| P. rubens | 21–30 | 30–50 | Apr-May | Sept-Oct | I | Oct-Mar | 8 8 | Green | Brown |
| P. sitchensis | 18–73 | 20 | May | Aug-Sept | I | Aug-Sept | ж 4 | Yellow-green | Brown |
| P. smithiana | 19 | 20 | Apr-May | Oct-Nov | 81-01 | Oct-Nov | 1 | Bright green | Brown |
| aopt V social C | (1955) Aloxondor (| Sources Alder (1955) Alexander (1974) Sharand Sharand (1994) Edwards (1995) Allerand Halmisman (1997) Sofferd (1974) Zasad Missell (1970) | 01) shamus (1001) ha | O) Eachast (1905) | | (F261) P==3f=3 (C661) | 01) Jones (V bus obeset V | 02 | |

Figure 2—*Picea glauca*, white spruce: diagrammatic longitudinal section of a mature seed at dispersal, showing seedcoat, gametophyte, and fully developed embryo (from Alden 1985, used with permission of the author and publisher).



good crop (Edwards 1986; Fechner 1985). Annual production of cones and seeds differs considerably, however, with the intervals between good cone crops ranging from 2 years in Brewer spruce to as long as 13 years in white and Norway spruces (table 2). Between 1969 and 1994, Engelmann spruce in central Colorado produced good cone crops in 8 of the 26 years (Shepperd 1995). Between 1957 and 1978, irregular production of white spruce cones and seeds in interior Alaska varied with environmental factors such as temperature during cone initiation; nutrient deficiencies; and losses to insects, diseases, and squirrels (Zasada 1980; Zasada and Viereck 1970).

At maturity, the pendent cones open to shed seeds during autumn and winter (table 2). Persistent cone scales on mature cones may have rounded, pointed, irregular, notched, or reflexed ends. Most species shed cones at the end of the season, but some cones may remain on the tree throughout the next growing season. Cones should be harvested before inclement weather reduces workers' productivity or losses to squirrels increase (Curran and others 1987). Cones may be collected before they are fully ripe and, if artificially ripened, release seeds with maximal germination capacity (Edwards 1980). Cones may be collected from standing trees, slash, or animal caches, although cones that have been in contact with the forest floor may acquire seed-killing fungi. Seeds generally reach maturity before cones show their characteristic ripe color (table 2). Time of ripening varies among cones on an individual tree and among trees in a single stand (Fechner 1974; Jensen and others 1967; Zasada 1988). Various measures of estimating seed maturity have emphasized (1) physical attributes such as color and firmness of cones; (2) moisture content and specific gravity of cones; (3) color of testa and brittleness of seeds (Crossley 1953; Edwards 1980); (4) a cone moisture content of 30% or less for Norway spruce; (5) specific gravity between 0.78

and 0.95 (Winston and Haddon 1981; Zasada 1973) and a soft "spongy feel" of cones when squeezed in the fingers for white spruce; or (6) dark brown or black testa and seeds that "snap" when cut with a sharp instrument. All of these indicate that cones are sufficiently ripe for harvest.

Morphological characteristics of seed maturity for white spruce embryos show 75 to 95% complete embryo development by the end of the growing season, depending on site characteristics of the stand. Continued embryo development in seeds of cones collected in high latitude forests at this stage of seed maturity requires careful handling of the cones (Zasada 1988). Changes in sugar content provide a biochemical measure of maturity in ripening seeds of Norway and Sitka spruces (Jensen and others 1967). Computation of average daily temperature and growing degree-day summations also indicates seed maturity. Zasada (1973) recommends 625 growing degree-days (above a threshold of 5 °C and summed from pollination date) as a minimal time for white spruce embryos in interior Alaska to fully develop; this heat sum is reached in early August. Other optimal growing degree-day sums include 912 for white spruce in Ontario (Winston and Haddon 1981) and 955 for white spruce and 1,050 for black spruce in Newfoundland (Curran and others 1987). Maximal cone maturity in blue spruce, measured as seed germinability, occurs 6 weeks before natural seed release for low-elevation trees and 4 weeks before natural seed release for high-elevation trees (Fechner 1974).

Recent work has expanded the understanding of seed production in relation to crown structure and cone size. Cones of black spruce on trees of intermediate crown class initially produce almost twice as many seeds as those of either the dominant or the co-dominant trees, but disperse their seeds at a much faster rate during the first 5 to 6 seedbearing years (Payandeh and Haavisto 1982). The number of black spruce seeds per cone and number of filled seeds per cone relate to cone size: cones in New Brunswick averaged from 26 to 30 mm long with 10 to 37 filled seeds per cone (Caron and Powell 1989) and the most common size of black spruce cones in Ontario averaged 20 to 28 mm long with potential yields of 74 to 94 seeds per cone and 38 to 44 filled seeds per cone (Haavisto and others 1988). Cones of white spruce from Ontario averaged 39 to 47 mm in length and contained an average of 46 to 62 filled seeds per cone; regression models developed from these results estimate the number of sound seeds per cone as a function of seeds per cone section, cone length, and cone diameter (Fogal and Alemdag 1989).

Attempts to enhance seed yields in seed orchard programs have been hampered by the relatively long period of tree growth before flowering begins. Documented minimal seed-bearing age (table 2) for most species ranges from 10 to 60 years, although crops of sufficient quantity to warrant collection may not occur until much later. Efforts to stimulate flowering in younger trees have involved girdling of the


bole, nitrogen fertilization, and root pruning. Top-pruning of grafted white spruce in seed orchards, done to maintain the cone-bearing branches at a height within reach of a short ladder, may also increase cone production and decrease the cost of cone collection (Nienstaedt 1981).

Several lines of research have attempted to define the physiological processes and procedures for large-scale stimulation of flowering to either shorten the length of breeding programs or to increase production of cones and seeds. Application of gibberellins A₄, A₇, and A₉ stimulated female cone production in grafted Norway spruce clones, although the response differed by year and clone (Dunberg 1980). Gibberellin $A_{4/7}$ applied in the top 2 branch whorls of mature Sitka spruce grafts increased female flowering and seed production (Tompsett and others 1980); girdling in combination with stem injections of gibberellin $A_{4/7}$ in grafted clones of Sitka spruce may stimulate pollen-cone production (Philipson 1985a); and top-pruning and stem injection of gibberellin $A_{4/7}$ may increase cone production in the lower crown and increase the ease of cone collection (Philipson 1985b). Heat and drought also promote flowering, although by a different induction mechanism. Potted grafts of Engelmann spruce produced high numbers of both male and female cone buds after exposure to high temperature within heated polyethylene-covered houses when the exposure occurred during the late stage of slow shoot elongation, whereas drought during the period of rapid shoot elongation after vegetative bud burst enhanced female cone production (Ross 1985). Optimal daytime temperature is 22 to 25 °C (Ross 1988a). In contrast, polyhouse temperatures that frequently exceed 30 °C during the pollination sequence of Engelmann spruce resulted in accelerated pollen shed, increased underdevelopment of pollen cones, and reduced yields of seed (Ross 1988b). These results suggest a need for a year's rest between treatments to allow time for cone maturation and vegetative replenishment of shoots. Repeated injection of gibberellin A_{4/7} into container-grown grafts of Sitka spruce in a polyhouse during May and June effectively stimulated flowering (Philipson 1992). Application of gibberellin $A_{4/7}$ also stimulated flowering of white spruce (Ho 1988b; Marquard and Hanover 1984), even though white spruce has been classed as recalcitrant because of its sporadic flowering and usually nominal response to gibberellin A_{4/7} alone (Pharis and others 1986). Stem injection of gibberellin $A_{4/7}$ in combination with nondestructive girdling greatly increases flowering in mature white spruce trees (Pharis and others 1986) and grafted clones (Ross 1992). Whole-tree spraying of branches at relatively high concentrations (800 mg/liter gibberellin 4/7) during May through July promoted cone production the next year (Ho 1988b). In the Great Lakes region, elongating shoots sprayed in May produced more male and female strobili than shoots sprayed in June (Cecich 1985). Flowering of white spruce responded to heat similar to that of Engelmann spruce by enhanced

pollen-cone production after subjecting potted grafts to 30 °C for 10 hours, whereas seed-cone production was enhanced after 5 hours at 20 °C (Ross 1991). Seed-cone production of black spruce also has been stimulated by application of gibberellin; the greatest increase occurred with 200 mg/liter of gibberellin $A_{4/7}$ sprayed repeatedly on young grafts during the period of rapid shoot elongation (Ho 1991). Seed-cone production also may be enhanced in fieldgrown seed orchards by applying a foliar spray of 400 mg/liter gibberellin $A_{4/7}$ during the period before lateral shoot elongation and bud-type differentiation (Ho 1988a), and in seed orchards of seedling origin by applying a foliar spray of 200 to 800 mg/liter gibberellin $A_{4/7}$ (Hall 1988). Attempts with several species to promote male flowering preferentially by the synthetic auxin naphthalene acetic acid (NAA) have been inconclusive (Hall 1988; Ross 1992).

Spruce seeds are small (2.5 to 5.0 mm long), oblong to acute at the base, with a single well-developed wing that is 2 to 4 times the length of the seed (figure 3). Wind is the primary agent for dispersal (Dobbs 1976; McCaughey and Schmidt 1987; Youngblood and Max 1992; Zasada and Lovig 1983). Dispersal of white spruce seeds begins in late August and extends throughout winter; however, seeds released before mid-October have higher viability because they tend to come from well-developed central cone scales, whereas seeds released either earlier or later tend to come from less-developed basal and apical scales (Dobbs 1976; Youngblood and Max 1992; Zasada and others 1978). Cones of red spruce release seeds in a similar manner. The semiserotinous cones of black spruce remain partially closed, and disperse seeds for several years as the cone scales flex with repeated wetting and drying (Haavisto and others 1988; Viereck and Johnston 1990). Seed viability decreases only slightly during the first 3 years, then decreases rapidly to about 5% in cones up to 12 years old, and may remain almost constant for older cones (Payandeh and Haavisto 1982). Nonlinear equations have been developed to model dispersal of filled seeds into openings for Engelmann spruce (Alexander 1986; McCaughey and Schmidt 1987), white spruce (Dobbs 1976; Youngblood and Max 1992) and black spruce (Payandeh and Haavisto 1982). Once dispersed, spruce seeds remain viable for only a short period; Fraser

Figure 3—*Picea*, spruce: seeds with wings of *P. breweriana*, Brewer spruce; *P. engelmannii*, Engelmann spruce; *P. glauca*, white spruce; *P. mariana*, black spruce; *P. rubens*, red spruce; and *P. sitchensis*, Sitka spruce (**left to right**).



| Table 3—Picea, spruce: common cone- and seed-damaging insects | on cone- and seed-damaging insc | ects | |
|---|---------------------------------|--------------------------------------|---|
| Insect species | Common name | Damage | Affected species* |
| Choristoneura occidentalis Freeman | western spruce budworm | Larvae feed externally on cones | P. engelmannii |
| Dasineura canadensis Felt | spruce cone gall midge | Larvae form gall on cone scale | P. glauca |
| Dasineura rachiphaga Tripp | spruce cone axis midge | Larvae mine through scales into axis | R. engelmannii, P. glauca, P. sitchensis, P. mariana |
| Dioryctria abietivorella Grote | fir cone moth | Larvae mine & riddle cone | P. mariana, P. glauca, P. engelmannii, P. pungens, |
| Henricus fuscodorsanus Kearfott | cone cochylid | Larvae feed on scales & seeds | P. sitchensis, P. glauca |
| Hylemya anthracina Czerny | spruce cone seed maggot | Larvae tunnel around cone axis | P. mariana, P. glauca, P. engelmannii, P. sitchensis |
| Laspeynesia youngana Kerfott | spruce seed moth | Larvae feed on seeds | P. engelmannii, P. glauca, P. mariana, P. pungens, P. rubens, P. sitchensis |
| Mayetiola carpophaga Tripp | spruce seed midge | Larvae feed on seeds | P. glauca |
| Megastigmus atedius Walker | spruce seed chalcid | Larvae feed on seeds | All native Picea |
| Strobilomyia neanthracina Michelson | spruce cone maggot | 1 | P. mariana |
| | | | |

Sources: Cameron and Jenkins (1988), Schmid and others (1981)

Maior hosts in **boldface type.**

(1976) reported that on a natural forest floor seedbed, black spruce seeds may lose viability completely after 16 months.

Cone and seed losses. Various agents destroy cones and seeds, including killing frosts, insects, diseases, birds, and mammals. Late frost during the spring may damage cones of white spruce; affected conelets become flaccid, die and turn black and do not produce seeds (Zasada 1971). Frost also commonly damages cones of Engelmann spruce (Cameron and Jenkins 1988).

Many insects feed on seeds and cone parts (table 3). Just 2 species—spruce cone seed maggot (Hylemya anthracina Czerny) and spruce seed moth (*Laspeyresia* \times = *Cydia*) youngana Kearfott)—cause the most widespread damage (Cameron and Jenkins 1988; Hedlin 1973; Hedlin and others 1980; Schmid and others 1981). Insect populations fluctuate with cone crop abundance and differ among spruce communities having dissimilar stand structure (Fogal and Larocque 1992). Greater seed and cone losses usually occur in years of below-average cone production (Schmid and others 1981; Werner 1964). Above-average summer temperatures may ameliorate seed losses in Ontario from Laspeyresia by contributing to greater insect mortality and preventing prolonged insect diapause (Fogal 1990). Damage to cones and seeds by insects has been reduced by soil application of carbofuran (Cerezke and Holmes 1986) or stem implants of acephate (West and Sundaram 1992).

Basidiospore production of the inland spruce cone rust—Chrysomyxa pirolata Winter—coincides with the period when most spruce cones are receptive to pollen. This fungus sometimes causes severe damage to the cones of white, blue, Engelmann, and black spruces. Diseased cones contain fewer seeds, with reduced viability, and germinants may be abnormal (Summers and others 1986, Sutherland 1990). Coastal spruce cone rust—*Chrysomyxa monesis* Ziller causes similar damage in Sitka spruce (Bega and Scharpf 1993). Pre-emergence seed losses caused by a soil-borne fungus—Geniculodendron pyriforme G.A. Salt—in Sitka spruce nurseries occur after cones come in contact with the ground during collection and cleaning of seeds (Sutherland and Woods 1978). Similarly, another fungus—Caloscypha fulgens (Pers.) Boudier—infects cones lying on the forest floor or in squirrel caches; spreads during stratification and presowing storage; and kills seeds of white, black, and Sitka spruces (Sutherland 1990). The seed-borne blight caused by Sirococcus strobilinus Preuss may damage seedlings of Engelmann, Sitka, and white spruces, and their hybrids (Sutherland and others 1981).

Many species of birds consume spruce seeds. Several finches (families Fringillidae and Estrildidae) feed almost exclusively on conifer seeds, including the common (red) crossbill (*Loxia curvirostra*), the two-barred (white-winged) crossbill (*L. leucoptera*), and the pine siskin (*Carduelis pinus*). Spruce seeds often provide an important winter food source for the American goldfinch—*C. tristis*. In addition,

the pine siskin and the pine grosbeak—*Pinicola* enucleator—may feed on reproductive buds (Benkman 1987; Clement and others 1993).

Pine squirrels (*Tamiasciurus hudsonicus fremonti*) harvest and cache Engelmann spruce cones (Alexander 1987). Red squirrels (*T. hudsonicus*) and northern red-backed voles (*Clethrionomys rutilus*) consume great quantities of seeds of white spruce during winter (Brink and Dean 1966; West and deGroot 1990; West and others 1980). Red squirrels also consume seeds of black spruce and clip twigs and terminals and eat reproductive and vegetative buds of red spruce (West 1989). In Newfoundland, the proportion of black spruce cones per tree harvested by red squirrels in years with small cone crops ranged from 64 to 96%, whereas in a year with a good cone crop, less than 1% of cones were taken (West 1989).

Extraction and storage of seeds. Spruce seeds require careful extraction and storage because cones often are collected before fully mature and seeds may continue to ripen within the cones (Caron and others 1990; Edwards 1980, 1986; Zasada 1973). Post-harvest ripening of prematurely collected cones, however, allows flexibility in collecting operations and extends the collection period by allowing the use of immature cones (Edwards 1986). Cones of white spruce may air-dry in half-filled burlap sacks or on open screens for a few weeks at 5 to 15 °C and 60 to 75% relative humidity (Alden 1985), or for up to 3 months at 5 °C and 75 to 90% relative humidity (Winston and Haddon 1981). Cones also may dry under field conditions of outside storage if ventilation is good (Caron and others 1990; Zasada 1973). Cones of Engelmann Sitka, and white spruces have been safely stored for up to 5 months without loss of seed quality (Edwards 1986).

Improper extraction, even from mature cones, will reduce viability of spruce seeds. Mature cones usually require additional drying with heat to fully flex the cone scales and ensure maximal seed recovery. Cones of Engelmann, Sitka, and white spruces require exposure to an air flow of gradually decreasing moisture content and increasing temperature in a convection kiln for 6 to 24 hours at 38 to 49 °C (Edwards 1986). Other workers suggest slightly lower maximal temperatures for white spruce (Alden 1985; Curran and others 1987). Kiln-drying requires careful monitoring of temperature because high temperature can cause physiological injury (Carmichael 1958). After drying, tumbling or shaking loosens seeds from opened cones. If cones fail to open fully, complete extraction of seeds may require remoistening and redrying followed by additional tumbling or crushing (Alden 1985; Edwards 1986).

Black spruce cones present a greater challenge for seed extraction because of the tightly bonded scales. The following special extraction procedure has been developed for these semi-serotinous cones (Haavisto and others 1988):

- 1. Cones are soaked in lukewarm water for 2 hours.
- 2. Cones are oven-dried at 40 °C for 20 to 22 hours.
- 3. Cones are tumbled in a revolving screened drum for 30 minutes.
- 4. Steps 1 to 3 can be repeated for up to 16 times for complete extraction of seeds.

The weakly bonded seedwings separate readily from the seeds with little abrasive action (Edwards 1986). For small seedlots, the seeds can be gently rubbed by hand inside a moistened cotton bag (Alden 1985; Caron and others 1990). For larger lots, wings and chaff are separated from seeds using any commercial seed-processing device: an oscillating screen scalper, a fanning mill, an air-screen cleaner, or a small rotating cement mixer, for example (Alden 1985; Edwards 1986; Stiell 1976). In some cases, seeds may need remoistening with a fine mist to aid in cleaning, after which they can be dried again. Air and gravity separators not only remove empty seeds, wings, and debris, but also sort seeds into different density fractions. Cleaned seeds are prepared for storage by conditioning with low heat to achieve 4 to 8% moisture content. The number of cleaned seeds per weight ranges from about 50,000 to almost 900,000/kg (110,200 to 1,984,200/lb) for the various species (table 4).

Because cone- and seed-crops differ between years, seeds collected during good to excellent years are stored for use during poor crop years. Seeds from most species of spruce seem fairly similar in longevity characteristics and storage requirements; seeds have been safely stored for 10 to 20 years at moisture content of 4 to 8% and temperatures between -10 and +3 °C (Wang 1974). Seeds of Norway spruce, stored at 0 to 2 °C and 6 to 8% moisture content in glass carboys sealed with cork and wax, retained high percentage germination for 17 years (Hill 1976). Seeds of white spruce stored at -18 to +3 °C and 7% moisture content for 7 years retained their initial percentage germination (Stiell 1976). To assure maximal seed longevity, the specified moisture content must be maintained during the entire storage period. Polyethylene bags (4- to 10-mil) make satisfactory storage containers. Seeds treated with rodent repellent have longevity characteristics similar to untreated seeds (Radvanyi 1980). For longer storage, metabolic processes are halted; Ahuja (1986) found that Norway spruce seeds stored in liquid nitrogen (-196 °C) retained full germinability, suggesting this as a long-term storage method.

Pregermination treatments. Seeds of most species of spruce germinate promptly without pretreatment, but seeds of black, blue, Brewer, Engelmann, Ezo, Norway, Sakhalin, Sitka, and white spruces may germinate more rapidly after a stratification treatment. Seeds of Norway spruce may be stratified by conditioning for 3 weeks at cold temperature and may be soaked in water for 24 hours ("priming") before planting (Dirr and Heuser 1987). Seeds of red and white spruces stratified in newspaper and moist sand at 0 to 3 °C

| Table 4—Picea, | spruce: weight of clean | ed seeds, methods of tes | sting for laborator | y germination | Table 4 — <i>Picea</i> , spruce: weight of cleaned seeds, methods of testing for laboratory germination, and additional directions |
|----------------|-------------------------|--------------------------|---------------------|---------------|---|
| | Seeds | Seeds/weight | | Test | |
| Species | Ag | /P | Substrate | (days) | Additional directions |
| P. abies | 105,600–462,300 | 47,000–209,700 | TB | 91 | 1 |
| P. asperata | 154,300-165,400 | 70,000–75,000 | I | I | 1 |
| P. breweriana | 112,500–163,200 | 51,000–74,000 | 1 | 1 | Prechill |
| P. engelmannii | 152,200-710,000 | 69,000–322,000 | TB,P | 91 | Prechill; light; sensitive to excess moisture; if dormant, use KNO ₃ |
| P. glauca | 298,000–884,200 | 135,000—401,000 | TB | 21 | Prechill 14–21 days at 3–5 °C; light |
| P. glehnii | 1 | | TB,P | 4 | Prechill 21 days at 3–5 °C |
| P. jezoensis | 395,100–508,500 | 179,200–230,600 | TB,P | 4 | Prechill 21 days at 3–5 °C |
| P. koraiensis | 209,500–242,500 | 95,000-110,000 | <u>B</u> | 21 | Light |
| P. mariana | 739,000–1,464,100 | 335,000-664,000 | TB | 1 | Prechill or soak; light |
| P. omorika | 277,000–377,500 | 125,600-171,200 | TB | 91 | Light; sensitive to excess moisture |
| P. pungens | 176,400–359,000 | 80,000–163,000 | TB,P | 91 | Prechill |
| P. rubens | 220,500—637,000 | 100,000–289,000 | TB | 28 | Light |
| P. sitchensis | 342,000—882,000 | 155,000-400,000 | TB,P | 21 | Soak; prechill; light; sensitive to excess moisture; if dormant, use KNO ₃ |
| P. smithiana | 53,000-88,200 | 24,000-40,000 | l | l | 1 |
| | | | | | |

Dirr and Heuser (1987), Jeglum and Kennington (1993), Nikolov and Helmisaari (1992), Safford (1974), Stein and others (1986), Willan (1985) = top of blotters; P = petri dishes covered with blotters, filter paper, or sand. ТВ

for 14 months showed only a slight loss of percentage germination; under these conditions black spruce lost about one-third of its percentage germination and germination of all 3 species declined to about 10% of the original capacity after 27 months (MacGillivary 1955). Prechilling, or cold stratification, may widen the range of temperatures over which seeds can subsequently germinate, increase the maximal percentage germination at some temperatures, and increase the rate of germination at almost any temperature (Gosling and Rigg 1990). Prechilling of white spruce seeds at 2 to 4 °C for 6 weeks results in high percentage germination (Caron and others 1990). Other researchers have prechilled white spruce seeds by soaking them in cold running water for 24 hours, blotting them dry, and then refrigerating them at 4 °C for 3 weeks (Chanway and others 1991). Storage of cones at 5 °C for 4 weeks, however, may eliminate any subsequent need for stratification of white spruce seeds (Winston and Haddon 1981). White spruce seeds from high-latitude sites in Alaska (> 55° latitude) do not undergo dormancy, and stratification is detrimental for mature seeds (Alden 1995). Before nursery sowing, Engelmann spruce seeds need to be primed for 24 hours, then prechilled for 6 to 8 weeks at 2 °C in loosely closed polyethylene bags (Tanaka and others 1986). Unstratified seeds of black spruce incubated for 24 days at 3 or 20 °C germinated completely within 18 days with 14:10 (light:dark) hours of fluorescent light, whereas moist seeds prechilled for 24 hours at 3 °C in a polyethylene bag in the dark reached 95% germination within 12 days when incubated at 5 to 30 °C, regardless of lighting regime (Farmer and others 1984). Priming black spruce seeds for 5 to 6 days in water (until the radicles nearly emerge) and surface-drying before sowing accelerated germination by about 1 week (Malek 1992). Seeds of black spruce from high latitudes in Alaska, collected and immediately extracted in the spring, will germinate in 2 to 6 days after becoming fully imbibed with water; no dormancy exists and stratification is not required (Alden 1995). Dormancy of Sitka spruce seeds is broken and 95% germination is possible after priming for 72 hours (until seeds reach 30% moisture content), then chilling for 6 weeks in loosely closed polyethylene bags at 4 °C (Gosling and Rigg 1990).

Treating seedlots with various fumigants, insecticides, fungicides, and rodent repellents in storage or before sowing may reduce germination of seeds. Germination of white spruce seeds treated with a finely ground rodent repellent mixed with graphite declined slightly from that of untreated seeds after more than 5 years of storage (Radvanyi 1980). Aluminum powder, which is used as a lubricant on Sitka and white spruce seeds in bareroot nurseries in Canada, may decrease the percentage germination of treated seeds and reduce first-year survival of seedlings (Sutherland and others 1978). Embedding black spruce seeds in pellets may discourage their consumption by small mammals, depending

on the material surrounding the seeds (Martell 1981). As always, pesticide users should closely follow the manufacturer's recommended dosages.

Seedlots of all spruce species should meet the quality standards of 95% purity and 80% viability recommended by the International Seed Testing Association and the Association of Official Seed Analysts for most species. Many spruce seedlots contain a fairly high percentage of empty seeds when extracted from the cones. Failure to remove these empty seeds during the cleaning process can seriously affect germination test results. Methods of germination testing are summarized in table 4 (Safford 1974; Stein and others 1986). In all species, germination tests call for alternating temperatures of 20 °C for 16 hours and 30 °C for 8 hours (Stein and others 1986).

Germination and nursery practices. Germination of spruce seeds is epigeal (figure 4). Growers raise seedlings of spruce species in North America either as bareroot stock (2+0 or 3+0) in nursery beds or as container seedlings (1+0 or 2+0) in greenhouses. Nursery-grown transplants (2+2) of slow-growing species such as black spruce may have greater survivability (Mullin 1980). Seeds of blue, Engelmann, and Korean spruces may germinate at low temperatures in the fall and die over winter, making fall-sowing of these species in nursery beds highly risky (Heit 1968).

Under natural conditions, most species of spruce germinate on various media, including rotten wood, shallow duff, and mixtures of mineral and organic soil. Mineral soil makes an ideal seedbed because of greater water availability. Commercial growers raise white spruce seedlings with high stem caliper and stem height and heavy stem and root weights as container seedlings in either (1) a commercially prepared mixture composed of equal parts of sphagnum peat moss and vermiculite or (2) a mixture of equal parts of sphagnum peat moss, peat moss, and vermiculite (Lackey and Alm 1982). Germination of some seedlots of Sitka spruce has been improved by moistening the substrate with a 0.2% solution of potassium nitrate (Safford 1974).

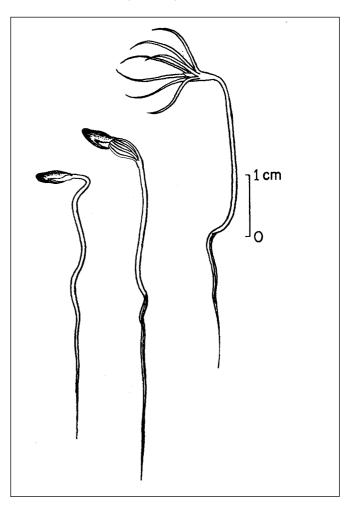
Seeds of most species germinate promptly and completely under a wide range of temperatures either with or without light. Once germinated, seedlings in greenhouses require extended daylength to accelerate growth and prevent dormancy. Continuous fluorescent lighting providing about 150 μ mol/m²/sec photosynthetically active radiation at 25 °C allows continuous vigorous growth of blue spruce seedlings (Young and Hanover 1978). White spruce seedlings respond favorably to photoperiodic lighting intensities of about 414 to 4,150 μ mol/m²/sec, although Engelmann spruce has a much narrower response range of about 210 to 520 μ mol/m²/sec (Arnott and Macey 1985). Seedlings of white spruce also have been grown with photosynthetically active radiation at the seedling canopy level of about 300 μ mol/m²/sec in a 16-hour photoperiod at 23 °C and a night temperature of 17 °C (Chanway and others

1991). Failure of the lighting system for only a few days reduced the effectiveness of extended or intermittent photoperiod, leading to increased root rather than shoot growth in white spruce seedlings (Arnott and Simmons 1985). Under laboratory or greenhouse conditions, newly germinated seedlings of red spruce require a light period of at least 16 hours to prevent the onset of dormancy (Safford 1974).

In greenhouse management, imposing a reduced photoperiod will induce bud scale formation leading to dormancy and hardening-off in spruce seedlings. Without this stimulus, first- or second-year seedlings may not enter dormancy, regardless of temperature. Imposing nitrogen stress and moisture stress will also induce dormancy (Young and Hanover 1978). Once dormant, seedlings of most species require 4 to 6 weeks of cold treatment at 0 °C or lower to initiate new growth (Safford 1974).

Macro- and micro-nutrients introduced in the irrigation system commonly support spruce seedlings in accelerated growth conditions within a greenhouse (Landis and others 1989). In addition to fertilizer, addition of growth-promoting rhizobacteria such as *Bacillus* strains may stimulate the

Figure 4—*Picea pungens*, blue spruce: seedling development at 2, 5, and 7 days after germination.



emergence rate of white spruce seedlings, possibly through induction of root elongation and the formation of lateral and adventitious roots (Chanway and others 1991). In nurseries in the Great Lakes region, stunting of first-year white spruce seedlings—described as early cessation of growth, purple discoloration of foliage, and low foliage phosphorus concentration without a soil phosphorus deficiency—may result from poor mycorrhizal development after soil fumigation (Croghan and others 1987).

Ectomycorrhizae may play an important role in seedling establishment, and a growing number of researchers are investigating the formation of mycorrhizae on seedlings. Black spruce seedlings inoculated soon after emergence with fungal plugs of the ectomycorrhizae-forming *Laccaria bicolor* (Maire) Orton or *L. laccata* (Fries) Berkely & Broome showed more second-order lateral roots and greater seedling dry weight and height (Thomson and others 1990).

References

- Ahuja MR. 1986. Storage of forest tree germplasm in liquid nitrogen (–196 °C). Silvae Genetica 35: 5–6.
- Alden J. 1985. Biology and management of white spruce seed crops for reforestation in subarctic taiga forests. Bull. 69. Fairbanks: University of Alaska, School of Agriculture and Land Resources Management, Agricultural and Forestry Experiment Station. 51 p.
- Alden J. 1995. Personal communication. Fairbanks: University of Alaska.
 Alexander RR. 1986. Engelmann spruce seed production and dispersal, and seedling establishment in the central Rocky Mountains. Gen. Tech. Rep. RM-134. Fort Collins, CO: USDA Forest Service, Rocky Mountain Forest and Range Experiment Station. 9 p.
 Alexander RR. 1987. Ecology, silviculture, and management of the
- Alexander RR. 1987. Ecology, silviculture, and management of the Engelmann spruce—subalpine fir type in the central and southern Rocky Mountains. Agric. Handbk. 659. Washington, DC: USDA Forest Service. 144 p.
- Alexander RR, Shepperd WD. 1990. *Picea engelmannii*. In: Burns RM, Honkala BH, tech. coords. Silvics of North America. Volume 1, Conifers. Agric. Handbk. 654. Washington, DC: USDA Forest Service: 187–203.
- Arnott JT, Macey DE. 1985. Effect of supplemental light intensity on white spruce, Engelmann spruce, and mountain hemlock seedlings grown under an extended photoperiod. Canadian Journal of Forest Research 15: 295–300.
- Arnott JT, Simmons CS. 1985. The effect of failure in extended and intermittent photoperiodic lighting on the growth of white spruce container seedlings. Canadian Journal of Forest Research 15: 734–737.
- Bega RV, Scharpf RF. 1993. Rusts. In: Scharpf RF, tech. coord. Diseases of Pacific Coast conifers. Agric. Handbk. 521. Washington, DC: USDA Forest Service: 83–111.
- Benkman CW. 1987. Food profitability and the foraging ecology of cross-bills. Ecological Monographs 57: 251–267.
- Blum BM. 1990. *Picea rubens*. In: Burns RM, Honkala BH, tech. coords. Silvics of North America. Volume 1, Conifers. Agric. Handbk. 654. Washington, DC: USDA Forest Service: 250–259.
- Bongarten BC, Hanover JW. 1982. Hybridization among white, red, blue, and white x blue spruces. Forest Science 28: 129–134.
- Brink CH, Dean FC. 1966. Spruce seed as a food of red squirrels and flying squirrels in interior Alaska. Journal of Wildlife Management 30: 503–512.
- Cameron DE, Jenkins MJ. 1988. Engelmann spruce cone losses caused by insects in northern Utah in a year of low cone production. Great Basin Naturalist 48: 508–511.
- Carmichael AJ, 1958. Determination of the maximum air temperature tolerated by red pine, jack pine, white spruce and black spruce seeds at low relative humidities. Forestry Chronicle 34: 387–392.
- Caron GE, Powell GR. 1989. Cone size and seed yield in young *Picea mariana* trees. Canadian Journal of Forest Research 19: 351–358.
- Caron GE, Powell GR. 1992. Patterns of cone distribution in crowns of young *Picea mariana*: 1. Effect of tree age on seed cones. Canadian Journal of Forest Research 22: 46–55.
- Caron GE, Wang BSP, Schooley HO. 1990. Effect of tree spacing, cone storage, and prechilling on germination of *Picea glauca* seed. Forestry Chronicle 66: 388–392.
- Cecich RA, 1985. White spruce (*Picea glauca*) flowering in response to spray application of gibberellin A_{4/7}. Canadian Journal of Forest Science 15: 170–174.
- Cerezke HF, Holmes RE. 1986. Control studies with carbofuran on seed and cone insects of white spruce. Info. Rep. NOR-X-280. Edmonton, AB: Canadian Forest Service, Northern Forest Centre. 10 p.
- Chang J, Hanover JW. 1991. Geographic variation in the monoterpene composition of black spruce. Canadian Journal of Forest Research 21: 1796–1800.
- Chanway CP, Radley RA, Holl FB. 1991. Inoculation of conifer seed with plant growth promoting *Bacillus* strains causes increased seedling emergence and biomass. Soil Biology and Biochemistry 23: 575–580.

- Clement P, Harris A, Davis J. 1993. Finches and sparrows: an identification guide. Princeton, NJ: Princeton University Press. 500 p.
- Copes DL, Beckwith RC. 1977. Isoenzyme identification of *Picea glauca, P. sitchensis*, and *P. lutzii* populations. Botanical Gazette 138: 512–521.
- Croghan CF, Palmer MA, Wolosiewicz M. 1987. Stunting of white spruce (*Picea glauca* (Moench) Voss) associated with ectomycorrhizal deficiency. Tree Planters' Notes 38: 22–23.
- Crossley DI. 1953. Seed maturity in white spruce (*Picea glauca*). Silviculture Research Notes [Canadian Forest Service, Research Division] 104: 1–16.
- Curran WJ, Tricco P, Hall JP. 1987. Optimal dates for collection of conifer seed in central Newfoundland. Info. Rep. N-X-248. St. John's, NF: Canadian Forestry Service, Newfoundland Forestry Centre. 15 p.
- Dallimore W, Jackson AB. 1967. A handbook of Coniferae and Ginkgoaceae. 4th ed. Harrison SG, rev. New York: St. Martin's Press. 779 p.
- Daubenmire R. 1974. Taxonomic and ecologic relationships between *Picea glauca* and *Picea engelmannii*. Canadian Journal of Botany 52: 1545–1550.
- Diebel KE, Fechner GH. 1988. Natural variation among seedlings from Colorado sources of blue spruce. Western Journal of Applied Forestry 3: 106–109.
- Dirr MA, Heuser CW Jr. 1987. The reference manual of woody plant propagation: from seed to tissue culture. Athens, GA: Varsity Press. 239 p.
- Dobbs RC. 1976. White spruce seed dispersal in central British Columbia. Forestry Chronicle 52: 225–228.
- Dunberg A. 1980. Stimulation of flowering in *Picea abies* by gibberellins. Silvae Genetica 29:51–53.
- Edwards DGW. 1980. Maturity and quality of tree seeds: a state of the art review. Seed Science and Technology 8: 625–657.
- Edwards DGW. 1986. Cone prediction, collection, and processing. In: Shearer RC, comp. Proceedings, Conifer Tree Seed in the Inland Mountain West Symposium; 1985 August 5–6; Missoula, MT. Gen. Tech. Rep. INT-203. Ogden, UT: USDA Forest Service, Intermountain Forest and Range Experiment Station: 78–102.
- Eis S. 1973. Predicting white spruce cone crops. Tech. Note BC-P-7. Victoria, BC: Environment Canada, Pacific Forest Research Centre. 4 p.
- Eremko RD, Edwards DGW, Wellinger D. 1989. Guide to collecting cones of British Columbia conifers. Forest Resource Development Agreement Rep. 055. Victoria, BC: Forestry Canada, British Columbia Ministry of Forestry. 114 p.
- Everett TH. 1981. The New York Botanical Garden illustrated encyclopedia of horticulture. New York: Garland Publishing 3601. p.
- of horticulture. New York: Garland Publishing. 3601 p.
 Farmer RE, Charrette P, Searle IE, Tarjan DP. 1984. Interaction of light, temperature, and chilling in the germination of black spruce. Canadian Journal of Forest Research 14: 131–133.
- Fechner GH. 1974. Maturation of blue spruce cones. Forest Science 20: 47–50
- Fechner GH. 1985. Silvical characteristics of blue spruce. Gen. Tech. Rep. RM-117. Fort Collins, CO: USDA Forest Service, Rocky Mountain Forest and Range Experiment Station. 19 p.
- Fogal WH. 1990. White spruce cone crops in relation to seed yields, cone insect damage, and seed moth populations. In: West RJ, ed. Proceedings, Cone and Seed Pest Workshop; 1990 October 4; St. John's, NF. Info. Rep. N-X-274. St. John's, NF: Forestry Canada, Newfoundland and Labrador Region: 76–88.
- Fogal WH, Alemdag IS. 1989. Estimating sound seeds per cone in white spruce. Forestry Chronicle 65: 266–270.
 Fogal WH, Larocque G. 1992. Development of flowers, cones, and seeds in
- Fogal WH, Larocque G. 1992. Development of flowers, cones, and seeds i relation to insect damage in two white spruce communities. Forest Ecology and Management 47: 335–348.
- Fowler DP, 1980. Hybridization of black spruce and Serbian spruce. Info. Rep. M-X-112. Fredericton, NB: Canadian Forestry Service, Maritimes Forest Research Centre. 30 p.

- Fowler DP, Mullin RE. 1977. Upland–lowland ecotypes not well developed in black spruce in northern Ontario, Canadian Journal of Forest Research 7: 35-40.
- Fowler DP, Roche L. 1977. Genetics of Engelmann spruce, Res. Pap. WO-30, Washington, DC: USDA Forest Service. 13 p.
 Fowler DP, Park YS, Gordon AG. 1988. Genetic variation of red spruce in
- the Maritimes. Canadian Journal of Forest Research 18: 703-709.
- Fraser JW. 1976. Viability of black spruce seed in or on a boreal forest seedbed. Forestry Chronicle 52: 229-231.
- Furnier GR, Stine M, Mohn CA, Clyde MA. 1991. Geographic patterns of variation in allozymes and height growth in white spruce. Canadian Journal of Forest Research 21: 707–712.
- Gosling PG, Rigg P. 1990. The effect of moisture content and prechill duration on the efficiency of dormancy breakage in Sitka spruce (Picea
- sitchensis). Seed Science and Technology 18: 337–343.

 Haavisto VF, Fleming RL, Skeates DA. 1988. Potential and actual yields of seed from black spruce cones. Forestry Chronicle 64: 32–34.
- Hall JP. 1988. Promotion of flowering in black spruce using gibberellins. Silvae Genetica 37: 135-138.
- Hanover JW. 1975. Genetics of blue spruce. Res. Pap. WO-28. Washington, DC: USDA Forest Service. 12 p.
- Harris AS. 1990. Picea sitchensis. İn: Burns RM, Honkala BH, tech. coords. Silvics of North America. Volume 1, Conifers. Agric. Handbk. 654. Washington, DC: USDA Forest Service: 260-267.
- Harrison DLS, Owens JN. 1983. Bud development in *Picea engelmannii*: 1. Vegetative bud development, differentiation, and early development of reproductive buds. Canadian Journal of Botany 61: 2291-2301
- Hedlin AF. 1973. Spruce cone insects in British Columbia and their control. Canadian Entomologist 105: 113–122. Hedlin AF, Yates HO, Tovar DC, Ebel BH, Koerber TW, Merkel EP. 1980.
- Cone and seed insects of North American conifers. Victoria, BC Environment Canada, Canadian Forestry Service [with USDA Forest Service and Secretaria de Agricultura y Recuros Hidraulicos, Mexico].
- 122 p. Heit CE. 1968. Propagation from seed: 13. Some western and exotic spruce species. American Nurseryman 127: 12-13, 51-63.
- Hill JA. 1976. Viability of several species of conifer seeds after long term storage. Tree Planters' Notes 27: 2-3.
- Ho RH. 1988a. Gibberellin $A_{4/7}$ enhances seed-cone production in fieldgrown black spruce. Canadian Journal of Forest Research 18: 139-142.
- Ho RH. 1988b. Promotion of cone production on white spruce grafts by gibberellin $A_{4/7}$ application. Forest Ecology and Management 23: 39–46. Ho RH. 1991. Promotion of cone production in potted black-spruce grafts,
- using gibberellins, heat-treatment and root-pruning. Forest Ecology and Management 40: 261-269.
- Huxley A. ed. 1992. The new Royal Horticultural Society dictionary of gardening. New York: Stockton Press. 3353 p.
 Jeglum JK, Kennington DJ. 1993. Strip clearcutting in black spruce: a guide
- for the practicing forester. Sault Ste. Marie, ON: Forestry Canada, Ontario Region, Great Lakes Forestry Centre. 102 p.
 Jensen A, Stephansen K, Løken A. 1967. Seed ripening of Norwegian conif-
- erous trees: 2. Variation in the chemical content and germination of seeds of *Picea abies* (L.) Karst. and *Picea sitchensis* (Bong.) Carr. Forest Research Institute West Norway Report 44: 191-222.
- Khalil MAK. 1984. All-range black spruce provenance study in Newfoundland: performance and genotypic stability of provenances. Silvae Genetica 33: 63-71.
- Kiss GK. 1989. Engelmann x Sitka spruce hybrids in central British Columbia, Canadian Journal of Forest Research 19: 1190-1193.
- Lackey M, Alm A. 1982. Evaluation of growing media for culturing containerized red pine and white spruce. Tree Planters' Notes 33: 3–7.

 Landis TD, Tinus RW, McDonald SE, Barrett JP. 1989. The container tree
- nursery manual. Volume 4, Seedling nutrition and irrigation. Agric. Handbk, 674, Washington DC: USDA Forest Service. 112 p.
- Li J, Than H, Ge J. 1990. Spruce forests in northeast China. In: Titus BD, Lavigne MB, Newton PF, Meades WJ, eds. The silvics and ecology of boreal spruces: Proceedings of the IUFRO Working Party \$1.05-12 Symposium; 1989 August 12–17; St. John's, NF. Info. Rep. N-X-271. St. John's, NF: Forestry Canada: 91-95
- Little EL Jr. 1953. A natural hybrid spruce in Alaska. Journal of Forestry 51: 745-747
- Little EL Jr. 1979. Checklist of United States trees (native and cultivated).
- Agric. Handbk. 541. Washington, DC: USDA Forest Service. 375 p. MacGillivary JH. 1955. Germination of spruce and fir seeds following different stratification periods. Forestry Chronicle 31: 365.
- Malek L. 1992. Priming black spruce seeds accelerates container stocking in techniculture single-seed sowing system. Tree Planters' Notes 43: 11–13.

 Marquard RD, Hanover JW. 1984. Sexual zonation in the crown of *Picea*
- glauca and the flowering response to exogenous GA_{4/7}. Canadian Journal of Forest Research 14: 27-30.

- Martell AM. 1981. Effects of pelleting and repellent coating of conifer seeds on feeding by deer mice. Info. Rep. O-X-330. Sault Ste. Marie, ON: Canadian Forestry Service, Great Lakes Forest Research Centre. 9 p.
- McCaughey WW, Schmidt WC. 1987. Seed dispersal of Engelmann spruce in the Intermountain West. Northwest Science 61: 1-6.
- Mitchell RG, Wright KH, Johnson NE. 1990. Damage by the Sitka spruce weevil (Pissodes strobi) and growth patterns for 10 spruce species and hybrids over 26 years in the Pacific Northwest, Res. Pap. PNW-434. Portland, OR: USDA Forest Service, Pacific Northwest Research Station. 12 p.
- Mitton JB, Andalora R. 1981. Genetic and morphological relationships between blue spruce, Picea pungens, and Engelmann spruce, Picea engelmannii, in the Colorado Front Range. Canadian Journal of Botany 59: 2088-2094.
- Morgenstern EK, 1978. Range-wide genetic variation of black spruce. Canadian Journal of Forest Research 8: 463–473.
- Mullin RE. 1980. Comparison of seedling and transplant performance following 15 years of growth. Forestry Chronicle 56: 231-232.
- Nienstaedt H. 1981. Top pruning white spruce seed orchard grafts. Tree
- Planters' Notes 32(2): 9–13. Nienstaedt H, Zasada JC. 1990. *Picea glauca*. In: Burns RM, Honkala BH, tech. coords. Silvics of North America. Volume 1, Conifers. Agric. Handbk. 654. Washington, DC: USDA Forest Service: 204-226.
- Nikolov N, Helmisaari H. 1992. Silvics of the circumpolar boreal forest tree species. In: Shugart HH, Leemans R, Bonan GB, eds. A systems analysis of the global boreal forest. Cambridge, UK: Cambridge University Press: 13-84.
- Owens JN. 1986. Cone and seed biology. In: Shearer RC, comp. Proceedings, Conifer Tree Seed in the Inland Mountain West Symposium; 1985 August 5–6; Missoula, MT. Gen. Tech. Rep. INT-203. Ogden, UT: USDA Forest Service, Intermountain Forest and Range Experiment Station: 14-31
- Owens N, Molder M. 1976. Bud development in Sitka spruce: 2. Cone differentiation and early development. Canadian Journal of Botany 54:
- Owens JN, Molder M. 1977. Bud development in Picea glauca: 2. Cone differentiation and early development. Canadian Journal of Botany 55: 2746-2760.
- Owens JN, Molder M. 1984. The reproductive cycle of interior spruce. Victoria: British Columbia Ministry of Forestry, Information Services
- Park YS, Fowler DP. 1988. Geographic variation of black spruce tested in the Maritimes. Canadian Journal of Forest Research 18: 106–114.
- Parker WH, Knowles P, Bennett F, Gray A, Krickl T. 1983. Habitat-dependent morphological and chemical variation in Picea mariana from northwestern Ontario. Canadian Journal of Botany 61: 1573-1579.
- Patterson TE. 1988. A new species of Picea (Pinaceae) from Nuevo León, Mexico, SIDA 13(2): 131–135.
- Payandeh B, Haavisto VF. 1982. Prediction equations for black spruce seed production and dispersal in northern Ontario. Forestry Chronicle 58: 96–99.
- Pharis RP, Tomchuk D, Beall FD, Rauter RM, Kiss G. 1986. Promotion of flowering in white spruce (Picea glauca) by gibberellin A_{4/7}, auxin (naphthaleneacetic acid), and the adjunct cultural treatments of girdling and Ca(NO₃)₂ fertilization, Canadian Journal of Forest Research 16: 340-345
- Philipson JJ. 1985a. The promotion of flowering in large field-grown Sitka spruce by girdling and stem injections of gibberellin $A_{4/7}$. Canadian Journal of Forest Research 15: 166-170.
- Philipson JJ. 1985b. The effect of top pruning, girdling, and gibberellin $A_{4/7}$ application on the production and distribution of pollen and seed cones in Sitka spruce. Canadian Journal of Forest Research 15: 1125-1128.
- Philipson JJ. 1992. Optimal conditions for inducing coning of containergrown Picea sitchensis grafts: effects of applying different quantities of GA_{4/7}, timing and duration of heat and drought treatment, and girdling. Forest Ecology and Management 53: 39-52.
- Radvanyi A. 1980. Germination of R-55 repellent treated and non-treated seeds of white spruce following prolonged cold storage. Forestry Chronicle 56: 60–63.
- Ross SD. 1985. Promotion of flowering in potted Picea engelmannii (Perry) grafts: effects of heat, drought, gibberellin A_{4/7}, and their timing. Canadian Journal of Forest Research 15: 618-624.
- Ross SD. 1988a. Effects of temperature, drought, and gibberellin $A_{4/7}$, and timing of treatment, on flowering in potted Picea engelmannii and Picea glauca grafts. Canadian Journal of Forest Research 18: 163-171.
- Ross SD. 1988b. Pre- and post-pollination polyhouse environment effects on pollen and seed development in potted Picea engelmannii grafts. Canadian Journal of Forest Research 18: 623-627.
- Ross SD. 1991. Effect of heat sums and of heat applied separately to shoot and roots on flowering in potted *Picea glauca* grafts, Canadian Journal of Forest Research 21: 672–679.

- Ross SD. 1992. Promotion of flowering in Engelmann—white spruce seed orchards by $GA_{4/7}$ stem injection: effects of site, clonal fecundity, girdling and NAA, and treatment carry-over effects. Forest Ecology and Management 50: 43–55.
- Rushforth K. 1986. Mexico's spruces: rare members of an important genus. Kew Magazine 3: 119-124.
- Safford LO. 1974. *Picea*, spruce. In: Schopmeyer CS, tech. coord. Seeds of woody plants in the United States. Agric. Handbk. 450. Washington, DC: USDA Forest Service: 587–597.
- Schmid JM, Mitchell JC, Stevens RE. 1981. *Cydia youngana* (Kearfott) (Lepidoptera:Tortricidae) and associates in Engelmann spruce cones, Fraser Experimental Forest, Colorado 1974–1977. Res. Note RM-394. Fort Collins, CO: USDA Forest Service, Rocky Mountain Forest and Range Experiment Station. 5 p.
- Shepperd WD. 1995. Personal communication. Fort Collins, CO: USDA Forest Service, Rocky Mountain Forest and Range Experiment Station.
- Shepperd WD, Jeffers RM, Ronco F, II. 1981. An Engelmann spruce seed source study in the central Rockies. Res. Pap. RM-231. Fort Collins, CO: USDA Forest Service, Rocky Mountain Forest and Range Experiment Station. 5 p.
- Stein WI, Danielson R, Shaw N, Wolff S, Gerdes D. 1986. Users guide for seeds of western trees and shrubs. Gen. Tech. Rep. PNW-193. Portland, OR: USDA Forest Service, Pacific Northwest Research Station. 45 p.
- Stiell WM. 1976. White spruce: artificial regeneration in Canada. Info. Rep. FMR-X-85. Ottawa: Forest Management Institute. 275 p.
- Stone EL, McKittrick RC. 1976. On the layering of white spruce. Tree Planters' Notes 27: 14.
- Summers D, Sutherland JR, Woods TAD. 1986. Inland spruce rust (*Chrysomyxa pirolata*) control: relation of ferbam application to basidiospore production, rainfall, and cone phenology. Canadian Journal of Forest Research 16: 360–362.
- Sutherland RJ. 1990. Cone and seed diseases of conifers in Canada. In: West RJ, ed. Proceedings, Cone and Seed Pest Workshop; 1990 October 4; St. John's, NF. Info. Rep. N-X-274. St. John's, NF: Forestry Canada, Newfoundland and Labrador Region: 24–36.
- Sutherland JR, Woods TAD. 1978. The fungus *Geniculodendron pyriforme* in stored Sitka spruce seeds: effects of seed extraction and cone collection method on disease incidence. Phytopathology 68: 747–750.

 Sutherland JR, Lock W, Farris SH. 1981. Sirococcus blight: a seed-borne dis-
- Sutherland JR, Lock W, Farris SH. 1981. Sirococcus blight: a seed-borne disease of container-grown spruce seedlings in coastal British Columbia forest nurseries. Canadian Journal of Botany 59: 559–562.
- Sutherland JR, Woods TAD, Lock W, Hamilton MR, Braulin RR. 1978.

 Dusting seeds with aluminum powder: Tree Planters' Notes 29: 14–16.
- Sutton BCS, Pritchard SC, Gawley JR, Newton CH. 1994. Analysis of Sitka spruce—interior spruce introgression in British Columbia using cytoplasmic and nuclear DNA probes. Canadian Journal of Forest Research 24: 278–285
- Tanaka Y, Kleyn NJ, Harper LM. 1986. Seed stratification of Engelmann spruce and lodgepole pine: the effect of stratification duration and timing of surface drying. Forestry Chronicle 62: 147–151.
- Thomson J, Matthes-Sears U, Peterson RL. 1990. Effects of seed provenance and mycorrhizal fungi on early seedling growth in *Picea mariana*. Canadian Journal of Forest Research 20: 1739–1745.
- Tompsett PB, Fletcher AM, Arnold GM. 1980. Promotion of cone and seed production on Sitka spruce by gibberellin application. Annals of Applied Biology 94: 421–429.

 Thomburgh D. 1990. *Picea breweriana*. In: Burns RM, Honkala BH, tech.
- coords. Silvics of North America. Volume 1, Conifers. Agric. Handbk. 654. Washington, DC: USDA Forest Service: 181–186.
- Tyszkiewics Š. 1968. Population studies of Norway spruce in Poland. Warsaw: Forest Research Institute. 180 p.
- USDA ARS [USDA Agriculture Research Service]. 2002. Germplasm Resources Information Network (GRIN) [database available at http://www.ars-grin.gov]. Beltsville, MD: USDA ARS National Germplasm Resources Laboratory.
- USDA NRCS [USDA Natural Resources Service]. 2001. PLANTS, Version 3.1 [database available at http://plants.usda.gov]. Baton Rouge, LA: USDA NRCS National Plant Data Center.
- Viereck LA, Johnston WF. 1990. Picea mariana. In: Burns RM, Honkala BH, tech. coords. Silvics of North America. Volume 1, Conifers. Agric. Handbk. 654. Washington, DC: USDA Forest Service: 227–237.

- Wang BSP. 1974. Tree seed storage. Pub. 1335. Ottawa: Canadian Forestry Service, Department of the Environment. 32 p.
- Wang ZM, MacDonald SE. 1992. Peatland and upland black spruce populations in Alberta, Canada: isozyme variation and seed germination ecology. Silvae Genetica 41: 117–122
- ecology. Silvae Genetica 41: 117–122.

 Werner RA. 1964. White spruce seed loss caused by insects in interior Alaska. Canadian Entomologist 96: 1462–1464.
- West RJ. 1989. Cone depredations by the red squirrel in black spruce stands in Newfoundland: implications for commercial cone collection. Canadian Journal of Forest Research 19: 1207–1210.
- West RJ, deGroot P. 1990. Red squirrels and cone crops: damage and management. In: West RJ, ed. Proceedings, Cone and Seed Pest Workshop; 1990 October 4; St. John's, NF. Info. Rep. N-X-274. St. John's, NF: Forestry Canada, Newfoundland and Labrador Region: 118–128.
- West RJ, Sundaram KMS. 1992. First- and second-year effects of ACECAPS® implants against cone insects of black spruce. Canadian Entomologist 124: 577-585.
- West SD, Ford RG, Zasada JC. 1980. Population response of the northern red-backed vole (*Clethrionomys rutilus*) to differentially cut white spruce forest. Res. Note PNW-362. Portland, OR: USDA Forest Service, Pacific Northwest Forest and Range Experiment Station. 15 p.
- Willan RL, comp. 1985. A guide to forest seed handling, with special reference to the tropics. For, Pap. 20/2, Rome: FAO, 379 p.
- reference to the tropics. For. Pap. 20/2. Rome: FAO. 379 p.
 Winston DA, Haddon BD. 1981. Effects of early cone collection and artificial ripening on white spruce and red pine. Canadian Journal of Forest Research 11: 817–826.
- Wright JW. 1955. Species crossability in spruce in relation to distribution and taxonomy. Forest Science 1: 319–349.
- Yeh FC, Khalil MAK, El-Kassaby YA, Trust DC. 1986. Allozyme variation in *Picea mariana* from Newfoundland: genetic diversity, population structure, and analysis of differentiation. Canadian Journal of Forest Research 16: 713–720.
- Young E, Hanover JW. 1978. Effects of temperature, nutrient, and moisture stresses on dormancy of blue spruce seedlings under continuous light. Forest Science 24: 458–467.
- Youngberg CT. 1951. Effect of origin and growth conditions of Norway spruce (*Picea excelsa*) on the chemical composition of seed and physiological characteristics of nursery stock. Soil Science Society of America Proceedings 15: 376–379.
 Youngblood A, Max TA. 1992. Dispersal of white spruce seed on Willow
- Youngblood A, Max TA. 1992. Dispersal of white spruce seed on Willow Island in interior Alaska. Res. Pap. PNW-443. Portland, OR: USDA Forest Service, Pacific Northwest Research Station. 17 p.
- Zasada J [C]. 1980. Some considerations in the natural regeneration of white spruce in interior Alaska. In: Murray M, Van Veldhuizen RM, eds. Proceedings, International Workshop on Forest Regeneration at High Latitudes; 1979 November 15–17; Fairbanks, AK. Gen. Tech. Rep. PNW-107. Portland, OR: USDA Forest Service, Pacific Northwest Forest and Range Experiment Station: 25–29.
- Zasada JC. 1971. Frost damage to white spruce cones in interior Alaska. Res. Note PNW-149. Portland, OR: USDA Forest Service, Pacific Northwest Forest and Range Experiment Station. 7 p.
- Zasada JC. 1973. Effect of cone storage method and collection date on Alaskan white spruce (*Picea glauca*) seed quality. In: Proceedings, International Symposium on Seed Processing; IUFRO, working party S2.01.06; Bergen, Norway. Volume 1, Pap. 19. 10 p.
- Zasada JC. 1988. Embryo growth in Alaskan white spruce seeds. Canadian Journal of Forest Research 18: 64–67.
- Zasada JC, Lovig D. 1983. Observations on primary dispersal of white spruce, *Picea glauca*, seed. Canadian Field-Naturalist 97: 104–106.
- Zasada JC, Viereck LA. 1970. White spruce cone and seed production in interior Alaska, 1957–68. Res. Note PNW-129. Portland, OR: USDA Forest Service, Pacific Northwest Forest and Range Experiment Station. 11 p.
- Zasada JC, Foote MJ, Deneke FJ, Parkerson RH. 1978. Case history of an excellent white spruce cone and seed crop in interior Alaska: cone and seed production, germination, and seedling survival. Gen. Tech. Rep. PNW-65. Portland, OR: USDA Forest Service, Pacific Northwest Forest and Range Experiment Station. 53 p.

Ericaceae-Heath family

Pieris floribunda (Pursh) Benth. & Hook.

mountain andromeda

Mark C. Starrett and Frank A. Blazich

Dr. Starrett is associate professor at the University of Vermont's Department of Plant and Soil Science, Burlington, Vermont; Dr. Blazich is alumni distinguished graduate professor of plant propagation and tissue culture at North Carolina State University's Department of Horticultural Science, Raleigh, North Carolina

Synonym. Andromeda floribunda Pursh.

Other common names. mountain pieris, fetterbush, mountain fetterbush.

Growth habit, occurrence, and uses. Mountain andromeda—*Pieris floribunda* (Pursh) Benth. & Hook.—is a broadleaf, evergreen, erect shrub 1 to 2 m in height and of equal or greater spread (Kruse 1987). The plant forms a rounded or flat-topped shape when mature and is covered with dense medium green foliage (Sabuco 1990). This species is indigenous to the Appalachian Mountains of the United States, extending from West Virginia southward into northern Georgia (Judd 1982). Mountain andromeda has a limited and scattered distribution along the Blue Ridge Mountains in the southern Appalachians (Spongberg 1990). It is typically found on mountain balds at high elevations and is hardy to USDA Zone 4 (Dirr 1990; Radford and others 1968).

The species is rare in cultivation, due in part to difficulties in propagation. This handsome, evergreen shrub has several desirable landscape attributes: a dense, compact growth habit; white, upright inflorescences; a tolerance of higher soil pH (pH 7.5) than typical for species in the Ericaceae; a greater cold tolerance than shown by other species in *Pieris* D. Don; and resistance to leaf damage by lacebug—

Stephanitis takeyai Drake and Maa. (Kruse 1987; Sabuco 1990). The plant is best suited for landscape use in lightly shaded sites with a well-drained soil high in organic matter (Kruse 1987).

Geographic races and hybrids. There is only 1 known interspecific hybrid of mountain andromeda—*Pieris* × 'Brouwer's Beauty'. The hybrid resulted spontaneously when a plant of *Pieris floribunda* was pollinated by nearby plants of Japanese andromeda—*Pieris japonica* (Thunb.) D. Don ex G. Don (Jaynes and Dunbar 1976). The resultant hybrid has morphological characteristics that are intermediate between both parents (Jaynes 1975). The interspecific hybrid has an increased numbers of flowers that may be attributed to the sterility of the plant (Jaynes 1975). Lack of

seed-set apparently gives the cultivar added vigor, as well as improved flowering over mountain andromeda (Jaynes 1975).

Flowering and fruiting. Fragrant, white flowers are borne on upright panicles that open beginning in late March and last until early May. Inflorescences are held well above the leaves at the top of the shrub, where they can be seen easily (Sabuco 1990). The floral display will last from 4 to 6 weeks. After flowering and a flush of new vegetative growth, the plant develops the inflorescences for the next year. Decorative, greenish white flower buds are produced in midsummer and stand out from the foliage during the fall and winter (Hillier Nurseries 1994). These panicles of buds serve to extend the period of landscape interest of this shrub. Flowers are pollinated by small bees (Gibson 1901). Fruits are globular, dry, 5-chambered, dehiscent, capsules borne in clusters, each 1 about 3 mm in diameter (Bailey 1977). Seeds are 3 mm long and 1.5 mm wide, are flattened with 2 inconspicuous wings, and have a dark golden-yellow color (figures 1 and 2).

Collection of fruits, seed extraction, cleaning, and storage. Capsules and seeds ripen in mid- to late autumn and can be collected at that time (Kruse 1987). Capsules are removed from the plant, lightly beaten and rubbed to open them completely (Dirr and Heuser 1987), and then shaken to loosen the seeds. Viability can be poor if seeds are not graded rigorously. Use of an air column blower is recommended to remove chaff and empty seeds (Starrett and others 1992). When dried to a moisture content of 6% and cleaned, the number of pure seeds was 7,500/g (210,000/oz) (Starrett and others 1992).

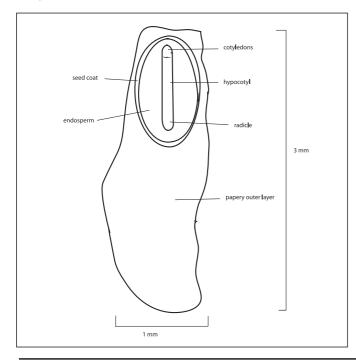
Seeds of mountain andromeda are orthodox in storage behavior. They can be stored at room temperature if used within a year but can remain viable for several years if stored in a sealed container at 4.5 °C (Blazich and Starrett 1996).

Germination tests. There are no test methods prescribed for official seed tests of mountain andromeda, but

Figure I—*Pieris floribunda*, mountain andromeda: seeds.



Figure 2—Pieris floribunda, mountain andromeda: longitudinal section of a seed.



the seeds germinate readily without pretreatment (Kruse 1987). Seeds do not require light for germination, but daily photoperiods as short as 1/2 hour will maximize germination (Starrett and others 1992). A 30-day test of seeds from a source in the Blue Ridge Mountains of western North Carolina demonstrated that a daily photoperiod as short as 1/2 hour at 25 °C or an 8/16-hour thermoperiod of 25/15 °C resulted in 90% germination (Starrett and others 1992). Photoperiods of longer duration did not significantly improve germination of seeds from this source, regardless of temperature (Starrett and others 1992). The germination study of Starrett and others (1992) utilized cool-white fluorescent lamps as the light source, which provided a photosynthetic photon flux (400 to 700 nm) of 69 μ mol/m²/sec (5.3 klux). Germination is epigeal.

Nursery practice. Typically, a germination medium is warmed to 24 °C via bottom heat (Bir 1987). Seeds are sown on the surface of a steam-pasteurized medium such as pine bark sifted through a 6-mm (1/4-in)-mesh screen and irrigated slightly. The surface of the germinating medium should never be allowed to dry completely (Bir 1987). Once seeds have germinated, seedlings have very slow initial growth. The authors have observed that seedlings will often produce 1 true leaf above the cotyledons and then fail to exhibit any further growth for several weeks. Current practice is to fertilize seedlings at the first-true-leaf stage with a half-strength solution of a 15-45-5 (N:P₂O₅:K₂O) complete fertilizer (Bir 1987). After 2 weeks, nursery workers then shift the seedlings to a full-strength fertilizer with weekly application until they transplant the seedlings into liner flats or pots (Bir 1987).

Mountain andromeda can also be propagated vegetatively by rooting stem cuttings (Dirr and Heuser 1987) and by micropropagation (Starrett and others 1993). However, stem cuttings are reportedly difficult to root (Leach 1976).

References

Bailey LH. 1977. Manual of cultivated plants. New York: Macmillan. 1116 p. Bir RE. 1987. Native plant production using a multidisciplinary approach. American Nurseryman 166(12): 74–83. Blazich FA, Starrett MC. 1996. Unpublisher

Unpublished data, Raleigh: North Carolina State University

Dirr MA. 1990. Manual of woody landscape plants: their identification, ornamental characteristics, culture, propagation and uses. 4th ed. Champaign, IL: Stipes Publishing. 1007 p.

Dirr MA, Heuser CW Jr. 1987. The reference manual of woody plant propagation: from seed to tissue culture. Athens, GA: Varsity Press. 239 p. Gibson WH. 1901. Blossom hosts and insect guests. New York: Newson

and Co. 197 p. Hillier Nurseries, 1994. The Hillier manual of trees and shrubs, 6th ed. Newton Abbot, Devon, UK: David and Charles. 704 p.

'Brouwer's Beauty' pieris, a new interspecific hybrid. laynes RA, 1975. HortScience 10(2): 185-186.

Jaynes RA, Dunbar D. 1976. Pieris 'Brouwer's Beauty', a spontaneous hybrid of P. floribunda and P. japonica. American Nurseryman 143(2):15, 54-55.

Judd WS. 1982. A taxonomic revision of Pieris (Ericaceae). Journal of the Arnold Arboretum 63(2): 103-144.

Kruse K. 1987. Field note: Pieris floribunda. American Nurseryman 166(12):

Leach DG. 1976. Successful rooting of cuttings of Pieris floribunda. Plant Propagator 22(2): 13-14

Radford AE, Ahles HE, Bell CR. 1968. Manual of the vascular flora of the Carolinas. Chapel Hill: University of North Carolina Press. 1183 p Sabuco ||. 1990. Mid-sized models: Part 11. American Nurseryman 172(11): 42-44, 46-51

Spongberg SA, 1990. A reunion of trees, Cambridge, MA: Harvard University Press. 270 p.

Horticulture 10(2): 121-124.

Starrett MC, Blazich FA, Acedo IR, Warren SL, 1993. Micropropagation of Pieris floribunda. Journal of Environmental Horticulture 11(4): 191-195. Starrett MC, Blazich FA, Warren SL. 1992. Seed germination of Pieris floribunda: influence of light and temperature. Journal of Environmental

Pinaceae—Pine family

Pinus L. pine

Stanley L. Krugman and James L. Jenkinson

Dr. Krugman retired from the World Bank and the USDA Forest Service's Washington Office; Dr. Jenkinson, plant physiologist emeritus, retired from the USDA Forest Service's Pacific Southwest Research Station

Growth habit, occurrence, and use. The genus *Pinus* comprises about 100 species and numerous varieties and hybrids. It is one of the largest of the conifer genera, and one of the most important and widely distributed genera of forest trees in the Northern Hemisphere. Globally, the genus spans latitudes from Alaska to Nicaragua, Scandinavia to North Africa, and Siberia to Sumatra and inhabits a diversity of sites at altitudes ranging from sea level to timberline (Critchfield and Little 1966). Various pines exemplify the extremes of coastal and subalpine habitats in different regions of the world, including shore and whitebark pines in western North America; Italian stone and Swiss stone pines in Europe; and Japanese black and Siberian stone pines in Asia (table 1).

Some of the pines occur naturally over vast geographic ranges; others occur only in narrow or highly restricted ones. Those of limited natural range include Canary Island pine in the Canary Islands off the western coast of North Africa; Monterey pine in 3 distinct but quite small coastal areas of central California; and Torrey pine, with its total population of a few thousand trees, in 2 isolated island and coastal areas of southern California. The natural range of Scots pine, the most widespread of all the pines, crosses Eurasia, extending from Scotland and the Iberian Peninsula to eastern Siberia and northern Mongolia.

Evergreens of diverse heights, the pines supply major amounts of the world's most valuable timber and wood fiber, continue to yield the bulk of naval stores, and produce seeds that are valuable food sources for humans and wildlife. Pines are widely planted to protect watersheds, form shelterbelts and windbreaks, and provide wildlife habitats; they also are being increasingly planted to improve environments in rural and urban areas.

Sixty-seven species and varieties of pines are planted in or are known to have potential in the United States (table 1). Forty-three of these pines are native to the United States, and at least 13 of them are native to Mexico. Two are native solely to Mexico; one is native to the Caribbean region; 12

are indigenous to Europe, North Africa, and the Near East; and 12 are native to Asia.

Most of these pines grow tall, but some do not, and a few are shrubby in form (table 2). Eastern white, ponderosa, and sugar pines often surpass 61 m in height at maturity; Parry and Mexican piñyons and Japanese stone pines, by contrast, rarely attain 9, 8, and 2.5 m in height, respectively.

Pines are widely planted in the United States. Most survive and grow well in plantations within their areas of seed origin but largely fail outside their ranges. Nevertheless, successful plantations outside the native range have extended the geographic distributions of many pines in the United States, particularly those of jack, slash, Rocky Mountain ponderosa, Monterey, red, eastern white, loblolly, and Virginia pines (Fowells 1965; Harris and Harrar 1946; Wright 1962). Still, abundant plantation experience has also shown that the eastern pines, and especially the southern ones, survive and grow poorly in the western United States, and reciprocally, that western pines perform poorly in the eastern United States (Krugman and Jenkinson 1974; Schmitt and Namkoong 1965).

Many exotic pines have been introduced into the United States and, depending on region, have survived and grown well. Some have regenerated extensively and at least 4—namely Japanese red and Japanese black pines from Asia and Austrian and Scots pine from Europe—have naturalized in parts of New England and the Great Lakes region (Krugman and Jenkinson 1974; York and Littlefield 1942).

Many pine species have been successfully planted outside their native range, in various regions and on other continents around the world. The best of a host of known thriving introductions include the following species: Canary Island pine in North Africa and South Africa; Caribbean pine in Australia, Fiji, and South Africa; lodgepole, Austrian, eastern white, and Scots pines in Europe; slash, longleaf, maritime, and loblolly pines in Australia, New Zealand, China, and South Africa; Aleppo pine in South America; Khasi pine in East Africa; Merkus pine in Borneo and Java; bishop and

| Scientific name & synonym(s) | Common name(s) | Occurrence |
|--|--|--|
| P. albicaulis Engelm. | whitebark pine | Subalpine; Sierra Nevada–Cascade Ranges; coastal ranges & Rocky Mtns; S British Columbia, adjacent Alberta S to central California, N Nevada; Idaho, Montana, to NE Oregon, W Wyoming |
| P. aristata Engelm. P. balfouriana var. aristata (Engelm.) Engelm. | bristlecone pine, foxtail pine, hickory pine | Subalpine; E central California, Nevada, Utah, N Arizona; central Colorado & N New Mexico |
| P. arizonica Engelm. P. ponderosa var. arizonica (Engelm.) Shaw | Arizona pine, Arizona ponderosa pine, Arizona yellow pine | Sierra Madre Occidental; NW Durango, central Mexico, N into SE Arizona, SW corner New Mexico |
| P. armandii Franch. | Armand pine | Mid-high elevations of mtns in central China to SW China, N Burma, E Tibet; Hainan, Taiwan; Japan (N Ryuku Islands) |
| P. attenuata Lemmon P. tuberculata Gord. | knobcone pine | Rocky slopes & ridges of Klamath Mtns, coastal ranges & Sierra Nevada in SW Oregon & California; Baja Californ Norte |
| P. balfouriana Grev. & Balf. | foxtail pine, Balfour pine | Subalpine California; central, S Klamath Mtns, S Sierra Nevada |
| P. banksiana Lamb. P. divaricata (Ait.) DumCours. | jack pine, scrub pine, banksiana pine, black/gray pine, Hudson Bay pine | Canada, NE US: S Mackenzie to central Alberta, E through Ontario to Nova Scotia, S through Great Lakes region to SW Wisconsin, Michigan to NW Indiana; upstate New York, New Hampshire, Maine |
| P. brutia Tenore P. halepensis var. brutia (Ten.) Elwes & Henr | Calabrian pine | Crete, Cyprus, Lebanon, W Syria, Turkey to NE Greece, Black Sea; Caucasus Mtns; N Iraq |
| P. canariensis C. Smith | Canary Island pine, Canary pine | Dry slopes of Canary Islands (Hierro, La Palma, Tenerife, Gomera, & Gran Canaria), Spain |
| P. caribaea Morelet P. bahamensia Griseb. P. hondurensis Loock | Caribbean pine | W Bahamas; W Cuba, Isle of Pines; Caribbean Central America, Belize S to Nicaragua |
| P. cembra L. P. montana Lam. | Swiss stone pine, cembrian pine, arolla pine | High elevations in Alps & Carpathian Mtns; N Italy, SE France, Switzerland, Austria, W tip of Yugoslavia; Romania, SW Ukraine, NW [Czecho]slovakia |
| P. cembroides Zucc. | Mexican piñyon, nut pine, pinyon | Semiarid, low elevations of Sierra Madre Oriental & Occidental; Puebla, Tlaxcala N in E, W Mexico to SE Arizona, SW New Mexico, SW Texas; S Baja California Sur, Mexico |
| P. clausa (Chapman ex Engelm.) Vasey ex Sarg. | sand pine, scrub pine, spruce pine | Sandy plains; throughout central Florida to coastal NE & S Florida; also W Florida Panhandle W into Baldwin Co., coastal Alabama |
| P. contorta var. bolanderi (Parl.) Vasey | Bolander pine | Coastal N California: acid podsol soils of Mendocino White Plains in Mendocino Co. |
| P. contorta var. contorta Dougl. ex Loud. | shore pine, coast pine, beach pine, lodgepole pine | Pacific Coast mtns, low elevations down to sea level; California north coastal ranges N to Yakutat Bay, SE Alaska |
| P. contorta var. latifolia Engelm. ex S. Wats. | Rocky Mountain lodgepole pine, black pine | Rocky Mtns & intermountain region; Colorado & Utah N through W Canada to central Yukon; Black Hills, South Dakota |
| P. contorta var. murrayana (Grev. & Balf.) Engelm. | Sierra Nevada lodgepole pine, tamarack pine | Subalpine; Sierra Nevada–Cascade Ranges, transverse– peninsular ranges; California to Baja California Norte, W Nevada, Oregon N to SW Washington |
| P. coulteri D. Don | Coulter pine, | Mtns; California south coastal ranges S through |
| P. ponderosa ssp. coulteri (D. Don) E. Murr P. densiflora Sieb. & Zucc. | nut pine, big-cone pine Japanese red pine | transverse-peninsular ranges to N Baja California Norte Mtns, low-mid elevations in Japan (Honshu to Kyushu), South Korea, E North Korea to SE Manchuria, adjoining Chabarovsk, Siberia |
| P. echinata P. Mill | shortleaf pine, southern yellow pine, oldfield pine | Coastal plains, Piedmont, Appalachian Mtns, Ozark Plateau; tip SE New York S to NW Florida, W to E Texas, E Oklahoma, SE Missouri, S Ohio |
| P. edulis Engelm. P. cembroides var. edulis (Engelm.) Voss | piñyon, Colorado pinyon, nut pine, two-needle pinyon | Semiarid regions; Arizona, Utah, Colorado, New Mexico; crosses into W Oklahoma, SW Texas, & SE California |

| Table 1 — <i>Pinus</i> , pine: nomenclature a | | |
|--|--|--|
| Scientific name & synonym(s) | Common name(s) | Occurrence |
| P. elliottii var. densa Little & Dorman | - | Sandy plains of central to S Florida, E & W Florida coasts; lower Florida Keys |
| R elliottii var. elliottii Engelm. P. caribaeu Morelet | slash pine, pitch pine, swamp pine, yellow slash pine, Honduras pine | Coastal plains of lower South Carolina S to central Florida, W to S Mississippi, SE Louisiana |
| P. engelmannii Carr. P. latifolia Sarg. P. apacheca Lemmon | Apache pine, Arizona longleaf pine | Sierra Madre Occidental; Aguascalientes, SW Zacatecas N through W Mexico into SE Arizona, SW corner of New Mexico |
| P. flexilis James | limber pine, Rocky Mountain white pine | Subalpine; Sierra Nevada, Great Basin ranges, Rocky Mtns; New Mexico N to Alberta, Canada; W in Idaho, Utah, Nevada, into S California |
| P. gerardiana D. Don P. aucklandii Lodd. P. chilghoza Ehh. | chilgoza pine, Gerard pine | Himalayas, dry valleys; E Afghanistan, contiguous N Pakistan, N India |
| P. glabra Walt. | spruce pine, cedar pine, bottom white pine | Coastal plains of E South Carolina to N Florida, W to S Mississippi, SE Louisiana |
| P. halepensis P. Mill. P. alepensis Poir. | Aleppo pine, Jerusalem pine | Mediterranean region: E Spain, SE France, Italy, S Adriatic Coast to Greece; NE Libya; Israel, Morocco to N Tunisia; Pantalleria, Sicily; W Jordan N to extreme S central Turke |
| P. heldreichii Christ P. heldreichii var. leucodermis (Ant.) Markgr. P. eucodermis Ant. P. nigra var. leucodermis (Ant.) Rehd. | Heldreich pine, Balkan pine, Bosnian pine, graybark pine | High elevations of Balkan Peninsula, Albania to SW Yugoslavia, extreme N Greece, SW to SW Bulgaria, & SW Italy |
| P. jeffreyi Grev. & Balf. P. ponderosa var. jeffreyi (Grev. & Balf.) E. Murr. | Jeffrey pine | Sierra Nevada–Cascade & Klamath Mtns, coastal & transverse–peninsular ranges of California to SW Oregon, Baja California Norte, W Nevada |
| P. kesiya Royle & Gordon P. khasya Royle P. insularis Endl. | Khasi pine, Benguet pine | High elevations of E India, SE Tibet, Burma, SW Yunnan to N Thailand, Laos, S Vietnam, W Luzon, Philippines |
| P. koraiensis Sieb. & Zucc. | Korean pine, cedar pine | Mtns of South Korea to North Korea through E Manchuria, S Chabarovsk, Siberia; Japan (central Honshu & Shikoku) |
| P. lambertiana Dougl. | sugar pine, piño real | Sierra Nevada–Cascade & Klamath Mtns, coastal & transverse–peninsular ranges of California to N Oregon, Baja California Norte, W Nevada |
| P. leiophylla var. chihuahuana (Engelm.) Shaw P. chihuahuana Engelm. | Chihuahua pine, yellow pine, biño real | Sierra Madre del Sur, trans–Mexico volcanic belt, Sierra Madre Occidental; Oaxaca, Vera Cruz W to Michoacán; N in W Mexico to SE Arizona, SW New Mexico |
| R merkusii Junghuhn & Vriese ex Vriese | Merkus pine, Tenasserim pine | Mtns, low elevations of SE Burma, N Thailand, Cambodia, Laos, Vietnam, Hainan, N Sumatra, Philippines (W Luzon & N Mindoro) |
| P. monophylla Torr. & Frém. P. cembroides var. monophylla (Torr. & Frém.) Voss | singleleaf piñyon, nut pine, pinyon, piñon | Semiarid mtns of NW Arizona, W Utah to SE Idaho, W through Nevada to E California, S to Baja California Norte |
| R monticola Dougl. ex D. Don | western white pine, Idaho white pine, silver pine | Sierra Nevada, Cascade & coastal ranges; Klamath & Rocky Mtns; California, W Nevada, Oregon through Washington, N Idaho, NW Montana, Vancouver Island, S British Columbia, SW corner Alberta |
| P. mugo Turra P. montana Miller | Swiss mountain pine, mugho (or mugo) pine, dwarf mountain pine | Subalpine areas in central & S Europe: Pyrenees, Alps, Carpathian Mtns, Balkan Mtns; Austria, Switzerland, N Italy, E France; N to Germany, Czech Republic & Slovakia into S Poland, E into W Ukraine, Romania; Yugoslavia to N Albania, W Bulgaria; central Italy; S France, NE Spain |
| P. muricata D. Don P. remorata Mason | bishop pine , prickle-cone pine, Santa Cruz Island pine | Coastal mtns; California Coast Ranges, Santa Rosa & Santa Cruz Islands; Baja California Norte, Cedros Island, Mexico |
| P. nigra Arnold P. nigra var. austriaca (Hoess) Aschers. & Graebn. | Austrian pine, European black pine, black pine | S Europe, Mediterranean, Asia Minor; Spain to Corsica, Italy, Sicily; Yugoslavia to E Austria, SW Romania, Bulgaria, Albania, Greece, Turkey; Black Sea Coast in Ukraine, Russia; Cyprus; NE Morocco; N Algeria |

| Scientific name & synonym(s) | Common name(s) | Occurrence |
|---|--|---|
| P. palustris P. Mill. | longleaf pine, | Coastal plains of SE Virginia to central Florida, |
| ? australis Michx. f. | southern pine, longstraw pine | W to N Louisiana, E Texas |
| ? parviflora Sieb. & Zucc. | Japanese white pine | Mtns of Japan (Kyushu, Tsushima, Shikoku, Honshu, |
| pentaphylla Mayr himekomatsu Miyabe & Kudo | | Sado, & Š Hokkaido); South Korea (Ullung Island) |
| ? patula Schiede ex Schtdl. | Mexican weeping pine | Sierra Madre Oriental, Mexico; central Oaxaca N to |
| & Cham. | | Querétaro, SW Tamaulipas; Guatemala, El Salvador, Honduras, Nicaragua |
| Peuce Griseb. | Balkan pine, | High elevations of Balkan Peninsula: SW |
| excelsa var. peuce (Griseb.) Beissn. | Macedonian pine, Greek stone pine | Yugoslavia, E Albania, SW Bulgaria, extreme N Greece |
| ? pinaster Aiton | maritime pine, | SW Europe & Mediterranean Basin: Iberian Peninsula, |
| maritima Poir. | cluster pine, pinaster pine | SE France + Corsica; W Italy + Sardinia & Pantalleria; Morocco, coastal E Algeria |
| ? pinea L. | Italian stone pine, | Iberian Peninsula& Mediterranean Coast of France, |
| | umbrella pine, stone pine | W Italy, Albania, Greece, Turkey; NE Turkey; Lebanon; Ibiza, Majorca; Sardinia, Sicily; Corfu, Crete, & Cyprus |
| ? ponderosa var. ponderosa | Pacific ponderosa | Sierra Nevada–Cascade Mtns, coastal & transverse– |
| P. & C. Lawson. | pine, western yellow | peninsular ranges, Klamath Mtns; California to W |
| | pine, bull pine, rock | Nevada, N through Oregon, Washington, Idaho, |
| | pine, blackjack pine | W Montana, to S British Columbia |
| ? ponderosa var. scopulorum | Rocky Mountain | Rocky Mtns, Sierra Madre Oriental; Montana, SW |
| Engelm. | ponderosa pine, | North Dakota S in Wyoming, Colorado, New Mexico, trans-Pecos Texas to Coahuila, San Luis Potosi; E |
| | western yellow pine, blackjack pine | to central Nebraska; W in Utah, Arizona to Nevada |
| ? pumila Regel | Japanese stone pine, | NE Asia; E Siberia, Lake Baikal, Lena River regions |
| . cembra var. pumila Pall. | dwarf Siberian pine | E to Bering Sea & Sea of Okhotsk; N Mongolia; |
| | | E Manchuria to South Korea; Sakhalin; Kamchatka, |
| D burners I amala | Table Marmatain nine | Kuril Islands to central Honshu, Japan |
| P. pungens Lamb. | Table Mountain pine, hickory pine, mountain | Appalachian Mtns of SW Pennsylvania,W Maryland through E West Virginia,W Virginia to E |
| | pine, prickly pine | Tennessee, W North Carolina, extreme NE Georgia |
| P. quadrifolia Parl. ex Sudworth | Parry piñyon, | Semiarid, low elevations of San Jacinto Mtns, SW |
| | nut pine, pinyon | California, S to Sierra San Pedro Mártir, Baja |
| P. radiata D. Don | Monterey pine, | Coastal central California, in Año Nuevo Point, |
| ? insignis Dougl. | radiata pine, insignis pine | Monterey, & Cambria areas; Cedros Island & N Guadalupe Island, Mexico |
| ? resinosa Soland. | red pine, Norway | Great Lakes region, Appalachian Mtns; SE Manitoba |
| | pine, hard pine, | E to Nova Scotia, N Newfoundland; S to Wisconsin, |
| | pitch pine | N Illinois, Pennsylvania, New Jersey; NE West Virginia |
| P. rigida P. Mill. | pitch pine, | Appalachian Mtns in N Georgia, Kentucky, E Tennessee |
| | hard pine, bull pine | N through Pennsylvania, Delaware to SE Ontario, & |
| P. roxburghii Sarg. | Chir pine, | central Maine Himalayas, monsoon belt; N Pakistan E through N |
| P. longifolia Roxb. | longleaf Indian pine | India, Nepal, Sikkim, Bhutan |
| P. sabiniana Dougl. ex Dougl. | Digger pine, bull pine, | Dry slopes, low-mid elevations; California, in S |
| | gray pine | Klamath Mtns, coastal ranges, Cascade Mtns-Sierra Nevada |
| P. serotina Michx. | pond pine, marsh | SE US, coastal plains of central & N Florida N to |
| Prigida var. serotina (Michx.) Clausen | bay pine, pocosin pine | lower New Jersey, W to central & SE Alabama |
| P. sibirica Du Tour | Siberian stone pine | Ural Mtns of Russia, E across central Siberia to |
| ? cembra var. sibirica Loud. | | Stanovoy Mtns, S through Sayan Mtns, Lake Baikal region to N Mongolia |
| ? strobiformis Engelm. | southwestern white | Sierra Madre Occidental & Oriental; S Rocky Mtns; |
| P. flexilis var. reflexa Engelm. | pine, border limber | Durango, central Mexico N to E Arizona, SW San |
| P. reflexa (Engelm.) Engelm. | pine, Mexican white pine | Luis Potosi N to extreme W Texas, |
| P. ayacahuite var. brachyptera Shaw | | N through New Mexico to SW Colorado |

| Scientific name & synonym(s) | Common name(s) | Occurrence |
|--|--|--|
| P. strobus var. chiapensis Martinez | Chiapas white pine | Mtns of S Mexico (Chiapis) & Guatemala |
| P. sylvestris L. | Scots pine, Scotch pine | Eurasia: Scotland, Scandinavia, Germany, France, & Spain E to Turkey, Caucasus Mtns; Central & E Europe through Ural Mtns, N Kazakhstan, Siberia to Sea of Okhotsk, N Mongolia, N Manchuria |
| P. taeda L. | loblolly pine, Arkansas pine, North Carolina pine, oldfield pine | Coastal Plains, Piedmont; Delaware S to central Florida; W through Georgia, S Tennessee, Gulf Coast states to SE corner Oklahoma, E Texas |
| P. thunbergiana Franco P. thunbergii Parl. | Japanese black pine | Maritime Japan (Honshu to N Ryukyu Islands), South Korea (Cheju Island) |
| P. torreyana Parry ex Carr. | Torrey pine, Soledad pine, Del Mar pine | Maritime S California (NE Santa Rosa Island) & coastal bluffs of San Diego County |
| P. virginiana P. Mill | Virginia pine, scrub pine, Jersey pine, spruce pine | Piedmont & Appalachian Mtns; Long Island, New York to Chesapeake Bay, S to N Georgia, central Alabama; W to Ohio, S Indiana, W Kentucky, Tennessee, NE Mississippi |
| P. wallichiana A.B. Jacks. P. excelsa Wall. | blue pine, Bhutan pine, | Himalayas, mid-high elevations: NE Afghanistan, N Pakistan, N India E through Nepal, Bhutan, NE |
| P. griffithii McClelland P. nepalensis de Chambr. | Himalayan pine | India, S Tibet to N Burma, NW Yunnan |
| P. washoensis Mason & Stockwell | Washoe pine | W edge of Great Basin; E slope Mt Rose, W Nevada; Bald Mtn Range in N Sierra Nevada; S Warner Mtns, NE California |

ponderosa pines in Australia and New Zealand; Mexican weeping pine in South Africa; and Monterey pine in Australia, New Zealand, Spain, South Africa, and South America. Nine of these 17 pines are native to North America (Leloup 1956; Magini and Tulstrup 1955; Mirov 1967; Wright 1962).

Geographic races. Abundant field experience and provenance research have shown that genetic adaptation mandates sowing seeds and outplanting seedlings grown from seeds from the proper source. Seed origin critically controls a species' ability to survive and grow in a particular environment. Pines that have extensive natural ranges (and even some with highly restricted ones) have evolved geographic races that are distinct both morphologically and physiologically (Callaham 1963). The resultant genetic—that is, seed-source—differences make each race the best suited for growth and survival in a particular environment.

As a general rule, seeds from pines growing in moist regions are smaller than those from sources in dry regions and seeds from moist regions normally produce seedlings that are faster growing and less deeply rooted than those from dry regions. Seeds from southern sources differ from those from northern sources. Seeds from northern sources often require longer moist chilling times than seeds from southern ones to release seed dormancy and enable germination. Trees from southern sources grow faster, are able to

grow for a longer time during the growing season, and are more prone to winter freezing damage and less prone to damage from hard frosts in late spring and early autumn than are trees from northern sources (Krugman and Jenkinson 1974; Squillace and Silen 1962; Wells 1969; Wright 1962).

Detailed data on geographic races are ample for some pines and still lacking for many others. In some cases, our knowledge of races in pines native to the United States derives from species introduction trials and provenance tests in other countries. We have recapped the knowledge on geographic variation for the following 52 pines, all of those for which sufficient information was available.

Pinus aristata—Bristlecone pines in western and eastern parts of the range differ sufficiently in chemical composition and morphological traits that some suggest calling western populations *P. longaeva* D.K. Bailey and eastern populations *P. aristata* (Bailey 1970; Zavarin and Snajberk 1973). This very low crossing ability between western and eastern populations supports the naming of 2 distinct species (Critchfield 1977).

Pinus attenuata—For knobcone pine, differences in nursery and morphological traits tend to define 2 major groups, 1 north and 1 south of the Monterey County–San Luis Obispo County line in California. Seed weight generally increases from north to south. Seeds with northern origins

Table 2 —Pinus, pine: mature tree height, earliest cultivation, seed bearing age, and interval between large cone crops Mature tree Year first Age at onset Years between cultivated **Species** height (m) seed bearing (yr) cone crops P. albicaulis 6-33 1852 20-30 3-5 6-15 102 P. aristata 1861 20 23-27 15-20 P. arizonica 2-3 18-37 1895 P. armandii 20 P. attenuata 5-15 1847 5-8 1 P. balfouriana 11-18 1852 20 5-6 P. banksiana 17-30 1783, earlier 3-15 3-4 P. brutia 20-30 7-10 -P. canariensis 30 15-20 3-4 18-30 P. caribaea 10-23 1746 25-30 6-10 P. cembra P. cembroides 5–8 1830 5-8 P clausa 5-24 1832 5 1-2 P. contorta var. contorta 6-12 1855 4-8 I 5-10 var. latifolia 8-46 1853 1 15-30 var. murrayana 4-8 P. coulteri 9-23 1832 8-20 3-6 P. densiflora 21-37 1854 20-30 2 P. echinata 2-30 1726 5-20 3-10 P. edulis 3-12 1848 25-75 2-5 P. elliottii var. densa 8-26 8-12 1-5 var. elliottii 24-30 7-10 3 P. engelmannii 15-21 28-30 3-4 1861 P. flexilis 6-24 20-40 2-4 P. gerardiana 15-24 1839 P. glabra 24-27 10 P. halepensis 15-24 1683 15-20 ı P. heldreichii 18-30 1865 2–4 P. jeffreyi 18-55 1853 8 P. kesiya 30-46 5-10 27-46 P. koraiensis 1861 15-40 1-5 P. lambertiana 30-69 1827 40-80 3-5 P. leiophylla var. chihuahuana 9-24 28-30 3-4 P. merkusii 18–30 10-20 1–2 P. monophylla 6-15 1848 20-25 1-2 7-20 3-7 P. monticola 27-61 1851 P. mugo 1779 2-12 10 Т P. muricata 12-27 1846 5-6 2–3 20-50 15-40 1759 2-5 P. nigra P. palustris 24-37 5-7 1727 20 P. patula 18-34 12-15 P. parviflora 5-30 1861 4–5 P. peuce 10-30 1863 12-30 3-4 P. pinaster 27-37 1660, earlier 10-15 3–5 P. pinea 14-23 Long history P. ponderosa var. ponderosa 18-70 1826 16-20 2-5 15-35 2-5 var. scopulorum 6-20 1807 P. pumila 0.3 - 2.5P. pungens 9-18 1804 5 5-9 1885 1-5 P. quadrifolia

5-10

2-46

1833

P. radiata

Table 2 —Pinus, pine: mature tree height, earliest cultivation, seed bearing age, and interval between large cone crops (continued)

| Species | Mature tree height (m) | Year first cultivated | Age at onset seed bearing | Years between cone crops | |
|-----------------|---------------------------|-----------------------|---------------------------|--------------------------|--|
| P. resinosa | 21–46 | 1756 | 20–25 | 3–7 | |
| P. rigida | 6–30 | 1759, earlier | 3–4 | 4–9 | |
| P. roxburghii | 46–55 | 1807 | 15 –4 0 | 2–4 | |
| P. sabiniana | 12–24 | 1832 | 10–25 | 2–4 | |
| P. serotina | 12–24 | 1713 | 4–10 | I | |
| P. sibirica | 40 | 1837 | 25–35 | 3–8 | |
| P. strobiformis | 8–38 | 1840 | 15 | 3–4 | |
| P. strobus | 24–67 | 1705 | 5–10 | 3–10 | |
| P. sylvestris | 24-40 | Long history | 5–15 | 4–6 | |
| P. taeda | 27–34 | Ĭ7I3 [^] | 5–10 | 3–13 | |
| P. thunbergiana | 30–40 | 1855 | 6–40 | | |
| P. torreyana | 8–18 | 1853 | 12–18 | | |
| P. virginiana | 15–30 | 1739 | 5 | l | |
| P. wallichiana | 15–46 | 1827 | 15–20 | I – 2 | |
| P. washoensis | 18 -4 6 | _ | 15–20 | 2–5 | |

Sources: Altman and Dittmer (1962), Bailey (1970), Bates (1930), Britton and Shafer (1908), Carlisle and Brown (1968), Cooling (1968), Dallimore and Jackson (1967), Day (1967), den Ouden and Boom (1965), Dimitroff (1926), Duff (1928), Fowells (1965), Fritts (1969), Goor (1955), Harlow and Harrar (1950), Iroshnikov (1963), Iroshnikov and others (1963), Jacaline and Lizardo (1958), Krugman and Jenkinson (1974), Little EL (1941a, 1950), Loock (1950), Luckhoff (1964), Magini and Tulstrip (1955), McIntyre (1929), Mirov (1956), NBV (1946), Otter (1933), Pearson (1931), Poynton (1961), Pravdin (1963), Rehder (1940), Rohmeder and Loebel (1940), Rossi (1929), Sargent (1905, 1965), Sudworth (1908), Troup (1921), Veracion (1966), Wahlenberg (1946), Wakeley (1954), Wakeley and Barnett (1968), Wappes (1932), Wellner (1962).

Note: See table 3 for cone ripening and seed dispersal dates and table 4 for cone ripeness criteria.

require longer stratification times (3 weeks or more) than seeds with southern origins (less than 3 weeks). Seedlings from northern sources tend to be more frost resistant than seedlings from southern sources. Trees in the northern part of the species' range are somewhat larger than those in the southern part. The source differences appear to be clinal and largely reflect the species' latitudinal distribution (Brown and Donan 1985; Newcomb 1962).

Pinus balfouriana—Foxtail pine seeds of northern origin in California (Lake Mountain, in the eastern Klamath Mountains) are longer than those of southern origin (Mineral King, in the southern Sierra Nevada). Seeds of northern origin have persistent wings, and seeds of southern origin have detachable wings (Mastrogiuseppe 1968).

Pinus banksiana—Jack pine seeds from various sources differ in seed size, cone traits, seedling and tree growth, tree form, and susceptibility to insect and disease damage (King 1971; Yeatman 1974). Cone serotiny in Minnesota changes from closed cones in the north to chiefly open cones in the south (Rudolph and others 1959). Seeds tend to be larger from trees growing in warmer parts of the range (Fowells 1965), and seedlings from lower latitudes show less winter needle coloration than those from higher latitudes (Stoeckeler and Rudolf 1956). In Canada, height growth was greater for seeds from areas with longer growing seasons; height growth of selections moved north was better than that of those moved south (Holst 1962). Growth in provenance

tests follows a largely clinal pattern that is linked to environmental gradients of latitude and length and temperature of the growing season at seed origin (Rudolph and Laidly 1990; Rudolph and Yeatman 1982).

Pinus brutia—Calabrian pine has 2 known varieties, both in the northernmost parts of its range. The var. pithyusa Stev. occurs along the north central and northeast shores of the Black Sea and var. eldarica Medw. occurs in the central Caucasus Mountains (Magini and Tulstrup 1955). Trees from an Afghanistan source related to var. eldarica outgrew trees of var. pithyusa, had good form, and were both frost and drought hardy in California (Harris and others 1970; Krugman and Jenkinson 1974). Altitudinal variation in a number of seed and seedling traits is manifested in Greece and in Turkey (Isik 1986; Panetsos 1986).

Pinus canariensis—Canary Island pine is native only to the Canary Islands, where it is found at 640 to 2,195 m above sea level (Magini and Tulstrup 1955). Seedlings grown from seeds from the various islands and an array of elevations showed marked differences in winter cold hardiness when grown at the USDA Forest Service's Institute of Forest Genetics nursery near Placerville, California. Seedlings from a seed source at 1,220 m on Tenerife Island showed more cold damage than those from a source at 1,890 m there. Seedlings from a source from 1,890 m on Palma Island, however, were badly damaged, suggesting that

sources on different islands differ in their susceptibility to cold (Krugman and Jenkinson 1974).

Pinus caribaea—Caribbean pine has 3 geographic variants. The var. caribaea, native to Cuba and the Isle of Pines, has persistent seed wings. The others do not. The var. bahamensis Barr. & Golf., in the Bahama Islands, has the smallest seeds, and var. hondurensis (Seneclauze) W.H.G. Barret & Golfari has the largest. In tests in South Africa, var. caribaea outgrew var. hondurensis from mainland Central America (Luckhoff 1964; Styles and Huges 1983).

Pinus cembra—Swiss stone pine has several recognized cultivars (Dallimore and Jackson 1967; den Ouden and Boom 1965). No distinct geographic races have been described, but there is genetic variation in needle width and in height growth (Holzer 1975)

Pinus cembroides—Mexican piñyon has 2 known varieties at the species' northernmost limits. The var. bicolor Little occurs in southeastern Arizona and southwestern New Mexico. The var. remota occurs on the Edwards Plateau of southwestern Texas and has very thin seedcoats (Little 1968).

Pinus clausa—Sand pine has 2 geographic races that are distinguished primarily on the basis of cone characteristics (Brendemuehl 1990). The wider ranging var. clausa (Ocala sand pine) occurs in central and eastern Florida and bears closed cones. The var. immuginata Ward (Choctawhatchee sand pine) occurs in the western Florida Panhandle and bears cones that ripen in September and shed seeds in October (Krugman and Jenkinson 1974; Little and Dorman 1952a). The varieties differ in important physiological traits. Seedlings grown from Choctawhatchee seed sources show higher survival rates after planting, better growth form, and greater resistance to root rot (Burns 1975).

Pinus contorta—Lodgepole pine has 5 highly differentiated geographic races that differ morphologically and ecologically (Critchfield 1980; Lotan and Critchfield 1990). The races include 4 recognized varieties—bolanderi, contorta, latifolia, and murrayana—and 1 poorly known race (not named). The var. bolanderi (Bolander pine) is restricted to the narrow strip of highly acid podsol soils (the Mendocino White Plains) that parallels the coast in Mendocino County in northern California and bears serotinous cones similar to those of the interior var. latifolia (Rocky Mountain lodgepole pine). Both the var. contorta (shore pine) and the var. murrayana (Sierra Nevada lodgepole pine) bear cones that open at maturity or shortly thereafter. The open cones of var. contorta persist indefinitely, whereas those of var. murrayana do not. The fifth race is endemic to ultramafic soils in the low coastal mountains in Del Norte County in

northern-most California. Its cones are heavier and more reflexed than those of any other race and often are serotinous. The var. *murrayana* produces the largest seeds, and var. *latifolia* has seeds that germinate twice as fast at 10 to 20 °C as those of coastal origins (Critchfield 1957). In provenance tests in northern Europe, seedlings of var. *contorta* grew faster but were less winter hardy and more branchy than those of var. *latifolia* from the Rocky Mountains and interior British Columbia (Edwards 1954–55).

Seed-source differences exist within varieties. Seeds from high-elevation populations in central British Columbia germinated fastest at 20 °C; those low-elevation populations germinated faster at temperatures above 20 °C (Haasis and Thrupp 1931). Trees from southern seed sources commonly grow faster than those from northern sources (Critchfield 1980).

Pinus coulteri—Coulter pine has no known races but grows in isolated stands on fertile to very poor soils at altitudes ranging from 152 to 2,134 m in central California to northern Baja California. Seeds from the species' northernmost populations, at Mount Diablo, the north end of the southern coastal range, are judged to have the poorest form, with greater branching than those from any other source (Zobel 1953).

Pinus densifloria—Japanese red pine is widely planted and shows hardy growth in the Great Lakes region, New England, and southern Ontario (Krugman and Jenkinson 1974). Cultivars have been described (Ouden and Boom 1965).

Pinus echinata—Shortleaf pine shows wide geographic and racial variation (Dorman 1976; Lawson 1990). Tree growth and survival in a rangewide seed source test in the southern United States showed that seeds from sources east of the Mississippi River were superior to northern sources and that those from northern sources should be planted in the northernmost parts of the species' range (Little 1969; Wells 1969, 1973, 1979; Wells and Wakeley 1970). Important differences in tree height, bole diameter at breast height, and stem volume were found among the various sources planted in Oklahoma (Tauer and McNew 1985). An Arkansas source performed the best in an Oklahoma test, surpassing even a local source (Posey and McCullough 1969).

Pinus edulis—Piñyon has 2 forms (Ronco 1990). The single-needle form, var. *fallax* Little, ranges near 1,830 m in the mountains of central and eastern Arizona, in the Grand Canyon, and in parts of New Mexico. Seeds of var. *fallax* tend to be larger and have a thicker seedcoat than seeds of

the 2-needle form, var. *edulis*. Moreover, the var. *fallax*, unlike the more widespread var. *edulis*, seldom produces seeds in quantity (Little 1968).

Pinus elliottii—Slash pine has 2 distinct varieties (Lohrey and Kossuth 1990). Geographic variation in the widespread var. elliottii is clinal in numerous form and growth traits (Dorman 1976; Frampton and Rockwood 1983; Gansel and Squillace 1976). Seeds from northeast Florida sources are susceptible to ice damage and are less resistant to drought than those from northern and western sources. The var. densa (Little & Dorman) Gaussen in south Florida germinates faster than the var. elliottii, shows a grasslike seedling stage with crowded needles, and has heavy wood with wide summer growth rings (Kraus 11963; Little and Dorman 1952b, 1954; Squillace 1966, Wells 1969).

Pinus flexilis—Limber pine generally shows genetic variation in a north—south pattern, but the overall variability for any one trait is small (Steele 1990; Steinhoff and Andresen 1971). Seedlings of southern origins grow faster than those of northern origins (Steinhoff 1964).

Pinus halepensis—Aleppo pine is distributed extensively around the Mediterranean basin and shows broad geographic variation in seed germination, seedling growth, trunk straightness, branch size and angle, and cone shape (Falusi and others 1983; Giordano 1960). Two elevational ecotypes are known in Israel, and others are expected in other parts of the species' range (Karschon 1961; Magini and Tulstrup 1955).

Pinus heldreichii—Heldreich pine is viewed as a timberline tree by some and has 4 varieties. The var. leucodermis (Ant.) Markgr. ex Fitschen, the main variety, grows on drier sites and on soils formed on limestones (Dallimore and Jackson 1967). The var. heldreichii forms open forests in mountains at 915 to 1,524 m of elevation (Ouden and Boom 1965). The other, minor varieties are var. longiseminis and var. pancici (Vidacovic 1991).

Pinus jeffreyi—Jeffrey pine has 2 distinct distributions, one linked to climatic and altitudinal factors and the other to ultramafic soils, edaphic factors that signal geographic races (Jenkinson 1990). Seedlings from sources from east of the crest of the Sierra Nevada grow more slowly and are more drought resistant and cold hardy than those from sources west of the Sierra crest (Haller 1957). Seeds from high-elevation sources in the Sierra Nevada grew more slowly than those from lower elevations when planted in the west-ern Sierra Nevada but showed ranking changes when planted in the northern California coastal range (Callaham and Liddicoet 1961; Callaham and Metcalf 1959). Seasonal pat-

terns of seedling top and root growth capacity (RGC) vary with region and altitude of seed origin (Jenkinson 1980). Allele frequencies in populations on ultramafic soils in the Klamath Mountains of southwest Oregon and northwest California differ from those in the Sierra Nevada and transverse-peninsular ranges (Furnier and Adams 1986). Trees derived from populations on ultramafic soil in the Sierra Nevada, with allele frequencies similar to those of Klamath Mountains sources, show resistance to dwarf mistletoe (Scharpf and others 1992). New Zealand provenance tests showed that trees grown from a seed source at 514 m in the northern California coastal range—at low altitude, undoubtedly one on ultramafic soil-were distinct from those from a Sierra Nevada source in having higher resistance to needle blight, faster tree growth on moister sites, and higher wood density (Burdon and Low 1991).

Pinus kesiya—Khasi pines of Philippine seed origin had greater vigor and better form than those of Burmese, Indian, or Vietnamese origins in tests in what is now northern Zimbabwe (Magini and Tulstrup 1955; Savory 1962).

Pinus koraiensis—Korean pines from Siberia, mainland China, and Korea should likely be considered a geographic race distinct from those of Japanese origins (Krugman and Jenkinson 1974). Several horticultural cultivars have been identified (Vidacovic 1991).

Pinus lambertiana—Sugar pine, the tallest and largest of all pines, grows on diverse sites at altitudes from near sea level to more than 3,000 m and ranges through California into north central Oregon, west Nevada, and Baja California Norte. It is one of the more genetically variable pines (Kinloch and others 1996; Kinloch and Scheuner 1990). Pronounced differences among rangewide seed sources in seedling growth and in tree growth and survival were demonstrated in common garden tests in nurseries in the western Sierra Nevada and on cleared sites at low and high altitudes in the western Sierra Nevada and sites in coastal and inland regions of southwest Oregon. Genetic variation in adaptive traits is associated with altitude, latitude, and geographic region of seed origin (Harry and others 1983; Jenkinson 1996; Jenkinson and McCain 1993, 1996). Differences in xylem resin monoterpenes distinguish stands in the Cascade Range-Sierra Nevada from stands in the transverse–peninsular ranges of southern California (Smith and Green 1996). Gametic frequency of the dominant allele for resistance to white pine blister rust increases clinally from zero in the Oregon Cascade Range to 0.08 in the southern Sierra Nevada, then declines in the transverse-peninsular ranges to zero in the Sierra San Pedro Mártir in Baja California Norte (Kinloch 1992).

Pinus leiophylla var. chihuahuana—Chihuahua pine shows both good and poor growth forms. Trees of good form grow up to 24 m in height. Trees of poor form have short, crooked boles and many branches (Magini and Tulstrup 1955).

Pinus merkusii—Merkus pine shows distinct races on the Asian mainland and on Sumatra. Seeds of mainland origins are larger than seeds of Sumatra origins. Trees of mainland origins pass through a grasslike stage and tend to develop a straight, cylindrical bole, but they do not grow so tall as trees of Sumatran origins. Sumatran origins tend to sinuous growth and may reach 61 m in height (Cooling 1968). Some classify these races as 2 distinct species, placing P. merkusiana Jungh & Vriese on the Asian mainland and P. merkusii on Sumatra (Cooling and Gaussen 1970).

Pinus monophylla—Singleleaf piñyon grows over a wide geographic and altitudinal range, and differences in growth form, foliage color, and cone production are commonly observed among trees on identical sites (Meeuwig and others 1990). No variety has been named, but variants have partly or mostly 2 needles per fascicle, rather than the typical 1 needle per fascicle (Little 1968).

Pinus monticola—Western white pine varies by geographic region and elevation of seed origin. Seeds of northern Idaho sources are smaller than seeds of Washington and California sources, and progenies of high-elevation sources grow faster at high elevation than those of low-elevation sources (Squillace and Bingham 1958; USDA Forest Service 1948). Idaho populations differ from California populations, but populations in northern Idaho differ little from those in coastal Washington and western British Columbia (Rehfeldt and others 1984; Steinhoff 1981). Adaptation to different geographic, climatic, topographic, and edaphic conditions reflects phenotypic plasticity more than selective genetic differentiation (Graham 1990; Rehfeldt 1979; Steinhoff 1979).

Pinus mugo—Swiss mountain pine has many horticultural varieties, with growth forms ranging from the sprawling shrubs of var. pumilio (Haenke) Zenari to the small trees of var. rostrata (Antoine) Hoopes (den Ouden and Boom 1965; Vidacovic 1991). Varieties differ in seed size and germination capacity (Rafn 1915), and seedlings of sources from low elevations are not cold hardy at high elevations (Wappes 1932).

Pinus muricata—Bishop pine populations north of Fort Ross in the northern coastal range of California differ from those south of Fort Ross in tree growth form, foliage color, and cone shape. Trees of northern sources tend to grow larger and have fuller, more compact crowns than trees of southern sources (Duffield 1951). In tests in Australia, trees of

northern sources maintained better growth rate and form than trees of southern sources (Fielding 1961).

Pinus nigra—Austrian pine has an extensive, disjunct distribution; the species encompasses a host of recognized varieties and cultivars (Magini and Tulstrup 1955; Rafn 1915; Van Haverbeke 1990; Vidacovic 1991). The var. caramanica (Loudon) Rehder in Cyprus, Turkey, and the Crimea tends to have the largest seeds, 38,500 to 45,760/kg (17,500 to 20,800/lb); var. corsicana (Loudon) Hyl. in Corsica has the smallest seeds, 61,600 to 79,000/kg (28,000 to 36,000/lb). The Corsican variety has notably better wood than typical Austrian pine, the var. austriaca (Hoess) Aschers. & Graebn. in the eastern Alps and on the Balkan Peninsula. Planted stands of the var. calabrica C.K. Schneid. in Belgium are believed to represent one of the more coldhardy varieties. Other distinct varieties include the var. cebennensis (Godr.) Rehder in the Pyrenees of France, the var. hispanica in Spain, and the ssp. mauritanica (Maire & Peyerimh.) Heywood in Morocco and Algeria. Physiological traits delimit 3 regional seed source groups (Magini and Tulstrup 1955): (1) Western sources in France and Spain have often proved to be both drought resistant and indifferent to soil type. (2) Central sources in Corsica and Italy grow well and have good form, but all need high humidity and grow poorly on limestone soils. (3) Eastern sources in the Balkan and Crimean regions appear to grow well on poorer limestone soils.

In provenance tests in the north central United States, trees grown from seed sources in the eastern half of the species' natural range were the fastest growing and most winter hardy, but those from western Europe were more susceptible to frost damage (Wheeler and others 1976). A disease-resistant seed source from Yugoslavia had the fastest growing trees in a provenance test in eastern Nebraska (Read 1976; Van Haverbeke 1986b).

Pinus palustris—Longleaf pines of different geographic origins differ in seedling survival, height growth, and cold resistance. Southeastern and central Louisiana seed sources performed poorly and southern Florida sources failed outside their area of seed origin. Trees from central Gulf Coast seed sources grow well throughout the Gulf Coast region and are expected to outgrow those from other sources on coastal plains sites from Louisiana to northern Florida and Georgia (Boyer 1990; Fowells 1965; Snyder and others 1977; Wells 1969). Longleaf pines grown from seed sources west of the Mississippi River are more susceptible to brown spot needle blight than are those from Gulf Coast sources east of the Mississippi River (Dorman 1976; Lantz and Kraus 1987).

Pinus parviflora—Japanese white pine is thought to consist of 2 geographical varieties that merge in central Honshu (Critchfield and Little 1966). Several horticultural forms of the species are cultivated (Krüssmann 1960).

Pinus patula—Mexican weeping pine grows rapidly and has been widely introduced. It grows well in Australia, New Zealand, and East Africa and has become an important source of wood in the summer-rainfall areas of South Africa (Leloup 1956; Loock 1950; Magini and Tulstrup 1955). Two varieties are known. The typical var. patula bears closed cones and has entirely black seeds. The var. longepedunculata ssp. tecumumanii Loock, found in the Mexican states of Oaxaca and Chiapas, opens cones quickly at maturity and yields seeds that are black with brown marks (Loock 1950).

Pinus peuce—Balkan pine of the best quality in Europe is believed to come from seed sources in the Rila and Pirin Mountains of Bulgaria (Müller 1932). Two distinct varieties have been identified, one in the mountains near Rodopes, Bulgaria, and the other in the western part of the species' range near Prokletije, Albania (Vidacovic 1991).

Pinus pinaster—Maritime pine has 5 major races. The highly variable French or Atlantic race typically inhabits coastal sands. The Portuguese race also inhabits coastal sands, but surpasses the French race in tree form, growth rate, and drought resistance. It grew well in tests in South Africa and western Australia and appears to have dormant seeds (Hopkins 1960; Wright 1962). The Iberian Mountains race is continental and slow growing (Resch 1974). The Corsican race occurs mainly in the mountains. In the Moroccan race, trees grown from seeds of mountain origins differ from near-coastal ones, as trees grown from seeds of mountain origins fail when they are planted in coastal areas. Trees of more southern origins are highly susceptible to frost damage. Trees of mountain origins are believed to be frost resistant (Magini and Tulstrup 1955).

Pinus ponderosa—Ponderosa pine, one of the most widely ranging pines in North America, has 2 distinct varieties: Pacific (var. ponderosa) and Rocky Mountain (var. scopulorum) Engelm. (Oliver and Ryker 1990). The varieties differ in a host of traits, including needle length and number per fascicle, xylem resin monoterpenes, cone and seed size, seed isozymes, seed dormancy and germination rate, seasonal patterns of seedling top and root growth capacity (RGC), seedling and tree survival, growth rate, stem form, drought tolerance, cold hardiness, disease resistance, and susceptibility to hail (Callaham 1962; Conkle and Critchfield 1988; Eldridge and Dowden 1980; Fowells 1965; Hoff 1988; Jenkinson 1976, 1980; Larson 1966; Read 1980, 1983; Read and Sprackling 1981; Rehfeldt 1986a&b; Smith 1977;

Squillace and Silen 1962; Van Haverbeke 1986a; Wang 1977; Weidman 1939; Wells 1964).

Interpretation of this vast genetic diversity suggests that there are 5 major geographic races, including 3 in var. *ponderosa* and 2 in var. *scopulorum* (Conkle and Critchfield 1988). In var. *ponderosa*, the Pacific race occurs west of the crest of the Cascade Range–Sierra Nevada from northern Oregon to the transverse ranges in southern California; the southern California race ranges through the transverse–peninsular ranges; and the North Plateau race ranges along the east side of the Cascade Range–Sierra Nevada and extends east to the Continental Divide in Montana. In var. *scopulorum*, the Rocky Mountain race occurs in the northeast part of the species' range and joins the southwest race along a broad and ill-defined front in southern Colorado, Utah, and Nevada.

Provenances within varieties and races differ in a host of traits. Seeds from sources in the Pacific Northwest, Rocky Mountain, and Southwest differed in germination rate at different temperatures (Callaham 1962). In Oregon and Washington, growth rate generally increased with seed origin from east to west, and from south to north in eastern parts of the range. Seeds from sources from eastern and southeastern parts of the range produced seedlings showing the slowest growth (Squillace and Silen 1962). In northern Arizona, seedlings from eastern and southeastern sources grew well, but those from northern and western sources and the southernmost one failed (Larson 1966). Northern sources of var. scopulorum showed comparatively good growth and frost resistance, while southern sources were slower growing but also frost resistant (Weidman 1939). In California, seedlings of var. ponderosa from sources west of the crest of the Cascade Range-Sierra Nevada grow faster but are more subject to frost injury than those from east of the crest (Krugman and Jenkinson 1974). Important differences exist between sources in adaptation to ultramafic soils on the west slope (Jenkinson 1974, 1977), and the seasonal pattern of seedling RGC in the nursery depends on climatic region and altitude of seed origin in the Cascade Range-Sierra Nevada and transverse-peninsular ranges (Jenkinson 1976, 1980).

Tree growth rate increased with decrease in source elevation in early years in plantations at low, middle, and high elevations in the western Sierra Nevada, but in later years, performances of high-elevation sources at high elevation overtook those of low-elevation sources and neared those of mid-elevation sources. Wind and snow damage reduced the superiority of mid- and low-elevation sources. Wood specific gravity increased with decrease in source elevation in all

plantations (Callaham and Liddicoet 1961; Conkle 1973; Echols and Conkle 1971; Namkoong and Conkle 1976). Elevational differentiation in growth also exists in Idaho populations (Rehfeldt 1986a). New Zealand provenance tests confirm and elaborate the complex combination of differences between discrete races and clinal variation, particularly for the Pacific and North Plateau races and show that the patterns of differentiation vary according to the traits assessed (Burdon and Low 1991).

Pinus pungens—Table Mountain pine has no distinct races. Seed weight and cone length and width appear to decrease with increase in seed source elevation and decrease in source latitude. Stands in which most cones open the first and second year after they ripen are found in the northern end of the species range. Cone serotiny is commonest in the southern part of the range (Della-Bianca 1990; Zobel 1969).

Pinus radiata—Monterey pine, native to just 5 limited areas, is the most widely introduced of all pines (Critchfield and Little 1966; McDonald and Laacke 1990). Rapid growth and valuable timber and pulp qualities have made it a major timber species in plantation forestry in Australia, New Zealand, Chile, Argentina, Uruguay, Spain, South Africa, and Kenya. The varieties from native mainland sources— Año Nuevo, Monterey, and Cambria—situated on the central California coast are faster growing than the 2-needled var. binata (S. Wats.) Lemm., isolated on Cedros and Guadalupe Islands, Mexico, in the Pacific Ocean west of Baja California Norte.

Cambria populations have the largest cones and seeds, and Monterey populations the smallest ones (Forde 1964). Seedlings from Año Nuevo and Monterey seed sources grew better than those from Cambria sources in Australia (Fielding 1961). Moran and others (1988) found little genetic differentiation among the native populations, which indicates that most of the genetic variation occurs within stands. Cedros and Guadalupe Island populations are more resistant to western gall rust than those on the mainland, and Año Nuevo populations are more resistant than the Monterey and Cambria ones (Old and others 1986).

Pinus resinosa—Red pine is one of the least variable pines and one of the most widely planted species in the northern United States and Canada. It has no described varieties or subspecies, yet northern and southern races may exist (Rudolf 1990; Wright and others 1972). Differences in height growth, tree form, and wood quality appear among sources in the Great Lakes region, New England, and West Virginia. Seeds usually are smaller, lammas frequency is less, and frost resistance is higher in northern sources than in southern ones (Fowler and Lester 1970; Wright 1962).

Pinus rigida—Pitch pine lacks distinct races but exhibits differences between populations in cone serotiny, tree growth, and form (Kuser and Ledig 1987; Ledig and Fryer 1974; Little and Garrett 1990). In a test of Atlantic Coastal Plain provenances, trees from southern seed sources grew faster than trees of northern sources, but adaptation of all sources decreased with distance from seed origin. Throughout most of the species' range, pitch pine promptly opens cones and sheds seeds at maturity, but in southern New Jersey, pitch pine mostly bears closed cones that open only at irregular intervals. The latter populations developed in areas that have a history of wild fire (Andresen 1963; Fowells 1965).

Pinus roxburghii—Chir pine has no reported varieties, but seeds from sources in different regions of India show differences in tree growth, wood quality, and oleoresin yield and quality (Dogra 1987).

Pinus sabiniana—Digger pine has no distinct races or varieties but shows genetic differences between populations and geographic regions in cone shape and size, seed size and germination traits, seedling growth traits, and adaptation to highly infertile (serpentinite) soil (Griffin 1962; Powers 1990). Larger cones are more frequent in the northern coastal ranges and Klamath Mountains than in the Sierra Nevada. Seeds from stands in milder climates germinate faster after cold, moist stratification than seeds from stands in colder climates. Seedlings of southern origins grow for a longer time during the growing season than those of northern origins (Griffin 1964, 1965, 1971).

Pinus serotina—Pond pine has no distinct races (Bramlett 1990). Slight differences were found between trees from the coastal plain and trees from drier inland areas. Cone serotiny is greater in southern and coastal populations than in northern and Piedmont populations (Smouse 1970).

Pinus sibirica—Siberian stone pine showed important growth and morphological differences in a series of seedsource studies in Russia (Pravdin and Iroshnikov 1982). Differences in growth rate, branching habit, and seed fat content between certain populations have also been reported. No varieties are recognized, but distinct forms exist: the form coronans has a wide, dense crown, is fairly drought resistant, and extends from sea level to 2,012 m; the form humistrata is a dwarf form found on mountain summits and ridges; and the form turfosa grows on peat (Pravdin 1963).

Pinus strobus—Eastern white pine in Canada and the United States is the typical var. strobus. One of the more wide ranging and widely planted American trees, it is geographically variable and is separated by a discontinuity of more than 1,932 km from its variant in southern Mexico and Guatemala, the var. *chiapensis* Martinez (Chiapas white pine) (Critchfield and Little 1966; Wendel and Smith 1990). Within the var. strobus, seeds from western sources are lighter than those from eastern sources, and seeds from southern sources require longer times in stratification than seeds from northern ones (Fowler and Dwight 1964; Krugman and Jenkinson 1974; Mergen 1963). Seedlings grown from eastern seed sources had blue-green foliage in fall; seedlings of northwestern sources had yellow-green foliage (Wright and others 1963). Trees from sources in the southern Appalachian Mountains tend to grow faster and continue shoot elongation longer in autumn than trees from northern seed sources (Fowler and Heimburger 1969; Wright 1970). Artificial freezing studies and field observations in the northern Great Lakes region showed that seedlings from northern sources are less sensitive to cold than seedlings from southern sources (Krugman and Jenkinson 1974; Mergen 1963). Geographic differences in flower production, winter injury, susceptibility to blister rust, and sensitivity to air pollution are also known (Wendel and Smith 1990; Wright and others 1979). Horticultural varieties have been described (Waxman 1977).

Pinus sylvestris—Scots pine is the most widely planted introduced pine species in the United States, especially in the Northeast, Great Lakes region, central states, and the Pacific Northwest. It is now is naturalized in parts of New England and the Great Lakes region (Skilling 1990). The pine with the greatest natural range of all the pines, it grows in a host of different ecological situations, was involved in the first comparative seed source trials of pine, and is likely the most intensively studied of all pines. Its geographic varieties conservatively number from 21 to 52, and numerous forms and ecotypes have been described. Abundant variation exists within varieties, and seed sources differ in many traits, including flowering; needle, cone, and seed color; seed size, dormancy, and germination rate; root system structure, seedling and tree growth rate and form, and susceptibility to heat, cold, and drought (Brown 1969; Genys 1976; Giertych 1976; Pravdin 1964; Read 1971; Steven and Carlisle 1959; Wright 1962; Wright and others 1966). Seed size decreases from south to north, ranging from 97,240 seeds/kg (44,200/lb) in Spain to 279,400/kg (127,000/lb) in Lapland (Heit 1969). Seeds from sources in the extreme northern parts of the range and certain areas in Greece and Turkey show the highest seed dormancy (Heit 1969). Incompletely developed embryos explain part of the dormancy of northern sources (Kamra 1969). Growth rate typically decreases and cold hardiness increases from south to north. Trees from Finnish and Russian sources survived

better in prairie conditions in Canada than did trees from more southern sources (Cram and Brack 1953). In Michigan, trees from certain French sources grew 3 times taller than trees from northern sources from Finland and Siberia, but northern sources were more cold hardy than southern ones (Wright 1962; Wright and others 1966). Needles of trees with origins in Asia Minor, the Balkans, southern France, and Spain remained green in winter, whereas those with Siberian and Scandinavian origins turned yellow. In Sweden, seeds from sources at north latitudes or high elevations germinated well over a wider range of temperatures than did seeds from sources at south latitudes or low elevations, and seedlings trees of southern sources grew faster and later in autumn than trees of northern sources (Kamra and Simak 1968). Trees from introduced sources produced better trees than did local sources in some European localities (Vidacovic 1991).

Pinus taeda—Loblolly pine, commercially the most important forest tree in the southern United States, has repeatedly demonstrated important geographic variation in seedling and tree survival, growth rate, cold hardiness, drought hardiness, and disease resistance (Baker and Langdon 1990; Dorman 1976; Dorman and Zobel 1973). Local seed sources have often proved to be the best. Seedlings from southern sources are more prone to cold damage than those from northern ones, and seedlings grown from seeds from west of the Mississippi River are more drought tolerant and disease resistant than those from most sources east of the Mississippi. Seedlings from Maryland sources tend to grow less than those from other sources when planted in different areas (Wells 1969; Wells and Wakeley 1966). Trees of southern sources outgrew trees of northern sources in South Africa (Sherry 1947).

Pinus thunbergiana—Japanese black pine of inland origin show better growth form than those of coastal origin (Krugman and Jenkinson 1974).

Pinus torreyana—Torrey pines with mainland California origins in a planting on the California mainland had a single trunk and grew taller than trees with a Santa Rosa Island origin, which were bushy and branched freely. Trees from the Santa Rosa Island source produced larger cones (Haller 1967). The populations differ morphologically and biochemically as well (Ledig and Conkle 1983).

Pinus virginiana—Virginia pine has no known varieties or races, but populations in the Talledega Mountains of central Alabama and on deep sands of the mid-Atlantic Coast conceivably are distinct ecotypes (Carter and Snow 1990; Dorman 1976; Kellison and Zobel 1974). Seeds from local sources or sources from locations with climate similar to

that of the planting site generally yield the best survival and growth rates. Southern seed sources produce fast-growing trees on southern sites but on northern sites these trees grow slowly and suffer winter injury (Dorman 1976; Genys 1966; Genys and others 1974). Genetic variation in growth rate, stem form, wood traits, and monoterpene content in Kentucky and Tennessee occurs mainly among and within stands, rather than among geographic origins (Carter and Snow 1990).

Pinus wallichiana—Blue pine ranges through the Himalayan region in discontinuous distribution from eastern Afghanistan to eastern-most India, north Burma, and adjoining China. Although no distinct varieties have been reported, at least 7 broad provenances have been proposed, including 4 in the western Himalayas and 3 in the eastern Himalayas (Dogra 1987).

Pinus washoensis—Washoe pine ranges in limited areas along the western edge of the Great Basin in western Nevada and northern California, notably on the east slope of Mount Rose in the Carson Range in Nevada, in the Bald Mountain Range in the northern Sierra Nevada, and in the South Warner Mountains and several intervening areas in northeastern California (Critchfield 1984; Critchfield and Allenbaugh 1965; Niebling and Conkle 1990; Smith 1981). Closely related in appearance to and often wrongly identified as Pacific ponderosa pine, this rare pine ranges at higher altitudes than ponderosa pine, the same as Jeffrey pine. Washoe pine flowers in July, and its male and developing second-year female cones are purple to purplish black. The latter mature in August–September, turn to a dull purple, purplish brown, or light brown, and open in September. Cones are assessed and processed like those of Pacific ponderosa pine. Stored seeds germinate quickly after 60 days of moist, cold stratification (Jenkinson 1980; Krugman and Jenkinson 1974).

Hybrids. Pine hybrids are myriad. More than 260 first- and second-generation hybrids—as well as backcrosses, crosses between varieties of the same species, and crosses that involve 3 or more different species—either occur naturally or have been produced artificially (Critchfield 1963, 1966a, 1977, 1984; Critchfield and Krugman 1967; Krugman and Jenkinson 1974; Little and Righter 1965; Mirov 1967; Vidacovic 1991; Wright 1962). We provide no yield statistics for hybrids because such data are highly variable. Yields of sound seeds depend on species and individual trees, as well as on the environmental conditions under which the cross is made.

Natural hybrids are common, and we list but few of the many known. *P. palustris* × *taeda* (Sonderegger pine) occurs

frequently in Louisiana and east Texas and is the best-known southern pine hybrid (Baker and Langdon 1990; Chapman 1922). Most natural hybrids occur infrequently in the overlaps of their parent species' ranges. Some of the better-known examples include the following:

- P. contorta var. murrayana × banksiana in western Canada (Zavarin and others 1969)
- *P. ponderosa* × *jeffreyi*, *P. jeffreyi* × *coulteri*, and *P. radiata* × *attenuata in California* (Critchfield and Krugman 1967; Mirov 1967)
- P. flexilis × strobiformis in north central Arizona and north central New Mexico (Steinhoff and Andresen 1971)
- $P. taeda \times echinata$ in east Texas
- P. taeda × serotina throughout the species' common range in southern United States (Critchfield 1963; Smouse 1970; Wright 1962)

The hybrid *P. densiflora* × *thunbergiana*, natural in Japan, has formed spontaneously in plantations of its parent species in Michigan (Krugman and Jenkinson 1974). In Europe, Scots pine crosses occasionally with Austrian pine and with mugo pine where the species are planted near one another (Wright 1962), and Austrian pine crosses with Heldreich pine var. *leucodermis* where they overlap in Herzegovina (Vidacovic 1991).

Several pine hybrids have been produced in relatively large numbers by controlled pollination methods. They include *P. rigida* × *taeda* in Korea where the hybrid is important in plantation forestry (Hyun 1962), and *P. attenuata* × *radiata*, tested in California and Oregon (Griffin and Conkle 1967). Many other pine hybrids have been produced in small numbers and tested for fitness in various parts of the United States (Burns and Honkala 1990).

Flowering and fruiting. Reproductive structures in certain pines first form when the trees are 5 to 10 years old, as in knobcone, jack, sand, lodgepole, and Monterey pines, among others (table 2). In other pines, reproductive structures form when the trees are 25 to 30 years old (as in Swiss stone and Siberian stone pines; piñyon; and Apache and Chihuahua pines) or 40 years old (as in sugar pine).

Pines are monoecious. Male and female "flowers"—
properly strobili (microsporangiate and megasporangiate
strobili)—are borne separately on the same tree. Male strobili predominate on the basal part of new shoots, mostly
those on older lateral branches in the lower crown. Female
strobili occur most often in the upper crown, chiefly at the
apical ends of main branches in the position of subterminal

| Species | Location | Flowering | Cone ripening | Seed dispersal |
|---------------------------|-----------------------------|----------------|----------------------|------------------|
| • | C 1:6 | | | <u> </u> |
| P. albicaulis | California | July | Aug-Sept | Not shed † |
| P. aristata | Arizona | July-Aug | Sept-Oct | Sept-Oct |
| P. arizonica | Arizona | May | Sept-Oct | Oct |
| P. armandii | California | Apr-May | Aug | Aug-Sept |
| ? attenuata | California | Apr | Jan–Feb | Closed cone‡ |
| P. balfouriana | California | July–Aug | Sept-Oct | Sept-Oct |
| P. banksiana | Great Lakes | May–June | Sept | Sept§ |
| P. brutia | California | Mar-May | Jan-Mar | Closed cone‡ |
| P. canariensis | California | Apr-May | Sept | Sept-Oct |
| P. caribaea | Cuba | Jan–Feb | July-Aug | Sept |
| P. cembra | Germany | May | Aug-Oct | Not shed† |
| P. cembroides | California | , May–June | Nov–Dec | Nov-Dec |
| P. clausa | Florida | Sept-Dec | Sept | Sept§ |
| P. contorta | | , | | , v |
| var. contorta | California | May-June | Sept-Oct | Fall§ |
| var. latifolia | Rocky Mtns | June-July | Aug–Sept | Sept-Oct § |
| var. murrayana | California | May-June | Sept-Oct | Sept-Oct § |
| P. coulteri | California | May-June | Aug-Sept | Octê |
| P. densiflora | California | | Aug-Sept Aug-Sept | Sept–Oct |
| P. echinata | South Carolina | Apr Mar–Apr | Oct-Nov | Oct–Nov |
| P. edulis | Arizona | · · | | Sept-Oct |
| r. edulis P. elliottii | ATIZOTIA | June | Sept | зері-Осі |
| | Elawida | lan Ann | A S | Cond NI |
| var. densa | Florida | Jan-Apr | Aug-Sept | Sept–Nov |
| var. elliottii | Florida | Jan-Feb | Sept-Oct | Oct |
| P. engelmannii | Arizona | May | Nov–Dec | Nov–Feb |
| P. flexilis | California, Montana | June-July | Aug-Sept | Sept-Oct |
| P. gerardiana | India, California | May–June | Sept-Oct | Nov |
| P. glabra | Mississippi | Feb-Mar | Oct | Oct-Nov |
| . halepensis | France | May–June | Sept | Fall § |
| . heldreichii | Italy, California | May-July | Aug-Sept | Sept-Oct |
| jeffreyi | California | June-July | Aug-Sept | Sept-Oct |
| kesiya | Philippines | Jan-Mar | Oct–Jan | Feb–Mar |
| ? koraiensis | Japan | May-June | Sept | Oct |
| P. lambertiana | California | June-July | Aug-Sept | Aug-Oct |
| ? leiophylla var. | | J: - J: / | . O Fr | . 6 |
| chihuahuana | California | May-June | Nov* | Dec–Jan |
| P. merkusii | Thailand | Jan | Apr–Jun | May–Jul |
| P. monophylla | California, Nevada | May | Aug | Sept–Oct |
| P. monticola | Idaho | June-July | Aug | Aug-Sept |
| P. mugo | Europe | May–June | Oct | Nov–Dec |
| . mugo ?. muricata | California | Apr-June | Sept | Midwinter § |
| P. nigra | Ontario, Canada | May-June | Sept-Nov | Oct–Nov |
| | SE US | Feb-Mar | | Oct–Nov |
| P. palustris | | | Sept-Oct | |
| P. parviflora | Japan Marrian California | May–June | Sept | Nov |
| P. patula | Mexico, California | Feb-Apr | Dec | Midwinter § |
| . peuce | Europe | May | Fall | Fall |
| þinaster | Europe, California | Apr | Nov–Dec | Dec–Jan § |
| ? pinea | Europe | May–June | Late summer* | Late summer |
| ponderosa | | | | |
| var. ponderosa | California | Apr–June | Aug-Sept | Aug-Sept |
| var. scopulorum | South Dakota, Colorado | May–June | Aug-Sept | Sept–Jan |
| P. pumila ' | Russia | July | | Fall or not shed |
| P. pungens | West Virginia, California | Mar-Apr | Fall | Fall § |
| P. quadrifolia | California | lune | Sept | Sept-Oct |
| | | J | | |

| Table 3—Pinus, pine: | phenology of flowering a | nd fruiting (continue | d) | |
|----------------------|---------------------------|-----------------------|---------------|----------------|
| Species | Location | Flowering | Cone ripening | Seed dispersal |
| P. resinosa | Great Lakes, California | Apr–June | Aug-Oct | Oct-Nov |
| P. rigida | New Jersey | May | Sept | Fall § |
| P. roxburghii | India | Feb-Apr | Winter | Apr–May§ |
| P. sabiniana | California | Mar-Apr | Oct | Oct II |
| P. serotina | SE US | Mar-Apr | Sept | Spring § |
| P. sibirica | Russia | May | Aug-Sept | Not shed † |
| P. strobiformis | Arizona | June | Sep | Sept-Oct |
| P. strobus | NE US | May-June | Aug–Sept | Aug-Sept |
| P. sylvestris | Great Britain, California | May-June | Sept-Oct | Dec-Mar |
| P. taeda | SE US | Feb-Apr | Sept-Oct | Oct–Dec |
| P. thunbergiana | Japan, Long Island | Apr–May | Oct–Nov | Nov-Dec |
| P. torreyana | California | Feb-Mar | Jun–Jul* | Sept II |
| P. virginiana | E US | Mar-May | Sept-Nov | Oct–Nov § |
| P. wallichiana | India | Apr–June | Aug-Oct | Sept-Nov |
| P. washoensis | Nevada, California | July | Aug-Sept | Sept |

Sources: Andreev (1925), Britton and Shafer (1908), Carlisle and Brown (1968), Cocozza (1961), Cooling (1968), Critchfield (1966b), Dallimore and Jackson (1967), Dimitroff (1926), Dorman and Barber (1956), Duffield (1953), Fowells (1965), Goor (1955), Jacaline and Lizardo (1958), Krugman and Jenkinson (1974), Lamb (1915), Letourneux (1957), Little EL (1938a & b, 1940), Little S (1941, 1959); Loiseau (1945), Loock (1950), Luckhoff (1964), Mikhalevskaya (1960), Mirov (1962), NBV (1946), Ohmasa (1956), Pearson (1931), Rehder (1940), Rohmeder and Loebel (1940), Sargent (1905), Snow (1960), Sudworth (1908), Tkachenko (1939), Troup (1921), Veracion (1964), Vines (1960), Wahlenberg (1946).

- * Cones and seeds mature in the third year.
- † Seeds are dispersed when the detached cones disintegrate.
- ‡ Cones open after several years, if at all. Seed dispersal normally requires fire.
- § Many cones remain closed for several months or years.
- Il Cones are massive, open slowly, and shed seeds over several months.

or lateral buds. Exceptions to this general scheme are common. Trees of knobcone, jack, sand, and Monterey pines are multinodal in the bud, and female strobili occasionally arise in secondary whorl positions. Trees of knobcone, Monterey, and Virginia pines usually produce female strobili in all parts of the crown. In temperate climates, the earliest stages of male and female strobili can be detected in the developing buds in summer or fall. Male strobili appear from 1 to several weeks before the female strobili (Fowells 1965; Gifford and Mirov 1960; Krugman and Jenkinson 1974; Mirov 1967).

Male and female strobili of the southern and tropical pines emerge from buds in late winter, as in slash pine × var. *densa* and var. *elliottii)* and spruce and longleaf pines (table 3). Strobili of other pines emerge from the winter bud in early spring or in late spring and early summer.

Male strobili are arrayed in indistinct spirals in clusters that range from 13 to 51 mm in length (Dallimore and Jackson 1967; Pearson 1931; Shaw 1914; Sudworth 1908). Immature male strobili are green or yellow to reddish purple; mature male strobili at the time of pollen shed are light brown to brown. In most pines, male strobili fall soon after ripening.

Female strobili emerge from the winter bud shortly after the male strobili and are green or red to purple (Dallimore and Jackson 1967; Fowells 1965; Pearson 1931; Sudworth 1908). At the time of pollination, they are nearly erect and range from 10 to 38 mm long and sometimes longer. After pollination, the female strobili close their scales, begin a slow development, and grow to nearly one-eighth to one-fifth the length of mature cones at the end of their first growing season. Cone development continues through the winter where temperatures are favorable, as in knobcone and ponderosa pines at low elevations in the Sierra Nevada of California and south Florida slash pine (Krugman and Jenkinson 1974; Wakeley 1954).

Fertilization occurs in spring or early summer, about 13 months after pollination, and the young cones begin to grow rapidly. New shoot growth leaves the developing cones in a lateral position. As they mature, the developing cones gradually change color from green or purple to yellow, light brown, reddish brown, or dark brown (table 4).

Cones and seeds of most pines mature rapidly in late summer or fall of the second year (table 3). Cones of a few pines mature in late winter of the second year or in early spring of the third year, as in knobcone, Calabrian, and Merkus pines (Boskok 1970; Cooling 1968; Krugman and Jenkinson 1974). Seeds of knobcone and Calabrian pines mature in fall, about 16 to 18 months after pollination, but their cones do not develop fully until late winter (Boskok

| Species | Pro-ripo color | Ripe color |
|---------------------------|--------------------------------------|---|
| species | Pre-ripe color | Ripe Color |
| P. albicaulis | Dark purple | Dull purple to brown |
| P. aristata | Green to brown-purple | Deep chocolate brown |
| ?. arizonica | Green | Green-brown to dull yellowish buff or brown |
| P. armandii | Green | Yellowish brown |
| ?. attenuata | Greenish brown | Lustrous tawny yellow to light brown |
| ?. balfouriana | Deep purple | Dark brown, red-brown, or russet-brown |
| ?. banksiana | Green | Lustrous tawny yellow to brown |
| ? brutia | Green | Yellow to reddish brown |
| ? canariensis | Yellow-green | Nut brown |
| ?. caribaea | Green | Yellow-tan, light brown to reddish brown |
| P. cembra | Greenish violet | Purplish brown |
| P. cembroides | Green | Yellowish to reddish brown or lustrous brown |
| P. clausa | Green | Dark yellow-brown |
| ? contorta | | , , , , , , , , , , , , , , , , , , , |
| var. contorta | Purple-green | Lustrous light yellowish brown to yellow-brown |
| var. latifolia | Purple-green | Light brown |
| var. murrayana | Purple-green | Clay brown |
| P. coulteri | Green | Shiny brown to yellowish brown |
| ? densiflora | Green | Dull tawny yellow to brown |
| . echinata | Green | Green to light brown or dull brown |
| edulis | Green | |
| P. elliottii | Green | Light yellow-brown |
| | C | D |
| var. densa | Green | Brown |
| var. elliottii | Green | Brown-yellow to brown |
| P. engelmannii | Brownish purple-green | Light brown |
| P. flexilis | Green | Lustrous yellowish brown to light brown |
| P. gerardiana | Green | Brown |
| P. glabra | Green | Green |
| P. halepensis | Green | Lustrous yellowish brown or reddish brown |
| P. heldreichii | Yellow-green | Yellowish or light brown to dull brown |
| P. jeffreyi | Dark purple to black | Dull purple to light brown |
| P. kesiya | Green | Bright brown to dark brown |
| P. koraiensis | Green | Yellowish brown |
| P. lambertiana | Green | Lustrous greenish brown to light brown |
| P. leiophylla | | |
| var. chihuahuana | Green | Light brown |
| P. merkusii | Green | Light brown |
| P. monophylla | Green | Shiny deep russet brown |
| ? monticola | Green to purple-black | Yellowish beige-brown to reddish, dark brown |
| P. mugo | Violet purple | Lustrous tawny yellow to dark brown or cinnamon brown |
| P. muricata | Green to purple | Shiny light chestnut brown |
| ? nigra | Yellowish green | Shiny yellow brown to light brown |
| P. palustris | Green | Green to dull brown |
| P. patula | Green | Yellow ochre to nut brown |
| . patala P. parviflora | Yellow-green | Leathery-woody brownish red to reddish brown |
| | Green to yellow | Tawny yellow to light brown |
| P. peuce | | |
| P. pinaster | Purplish | Lustrous light brown |
| P. pinea | Green | Shiny nut brown |
| ? ponderosa | | |
| var. ponderosa | Green to yellow-green, rarely purple | Lustrous brownish green or yellow-brown to russet brown |
| var. scopulorum | Green | Purplish brown |
| ? pumila | Green to violet-purple | Dull reddish or yellowish brown |
| ? pungens | Deep green to brown | Lustrous light brown |
| ?. quadrifolia | Green | Yellowish or reddish brown |
| P. radiata | Green | Lustrous nut brown to light brown |
| ? resinosa | Green | Purple with reddish-brown scale tips to nut brown |
| P. rigida | Green | Lustrous brown or light yellow-brown |
| P. roxburghii | Green to brown | Light brown |
| P. sabiniana | Green to light brown | Reddish to red-brown or chestnut brown |


| Species | Pre-ripe color | Ripe color |
|-----------------|--------------------------|---|
| P. serotina | Green to yellow | Lustrous light yellow to brown |
| P. sibirica | Green | Violet to light gray or brown |
| P. strobiformis | Green | Greenish brown to dark brown |
| P. strobus | Green | Yellow green to light brown |
| P. sylvestris | Green | Dull tawny yellow, greyish or dull brown, or cinnamon brown |
| P. taeda | Green | Green, shiny light or dull pale reddish brown |
| P. thunbergiana | Deep lustrous purple | Nut brown or reddish brown |
| P. torreyana | Green to dark violet | Shiny deep chestnut brown to chocolate brown |
| P. virginiana | Green | Lustrous dark purple to reddish and dark brown |
| P. wallichiana | Green | Tawny yellow to light brown |
| P. washoensis | Purple to purplish black | Dull purple to purplish brown or light brown |

Sources: Bailey (1939), Barnett and McLemore (1967b), Britton and Shafer (1908), Cerepnin (1964), Cooling (1968), Dallimore and Jackson (1967), den Ouden and Boom (1965), Fowells (1965), Jacaline and Lizardo (1958), Krugman and Jenkinson (1974), Little EL (1940, 1950), Lizardo (1950), Lock (1950), Luckhoff (1964), McIntyre (1929), McLemore (1961a&b), Pravdin (1963), Rehder (1940), Sargent (1965), Sudworth (1908), Troup (1921), Wahlenberg (1946), Wakeley (1954).

Note: See table 2 for intervals between large cone crops and table 3 for cone ripening and seed dispersal dates.

Figure IA — Pinus, pine: mature cones, collected before seed dispersal, of P. albicaulis, whitebark pine (upper left); P. aristata, bristlecone pine (upper center); P. attenuata, knobcone pine (upper right); P. banksiana, jack pine (center left); P. cembroides, Mexican piñyon (center middle); P. clausa, sand pine (center right); P. engelmannii, Apache pine (bottom left); P. flexilis, limber pine (bottom center); P. leiophylla var. chihuahuana, Chihuahua pine (bottom right).

Figure 1B — Pinus, pine: mature cones, collected before seed dispersal, of P. monophylla, singleleaf piñyon (upper left); P. arizonica, Arizona pine (upper center); P. ponderosa var. scopoulorum, Rocky Mountain ponderosa pine (upper right); P. rigida, pitch pine (center left); P. pungens, Table Mountain pine (center middle), P. serotina, pond pine (center right); P. strobiformus, southwestern white pine (bottom left); P. sylvestris, Scots pine (bottom center); P. virginiana, Virginia pine (bottom right).






1970; Krugman and Jenkinson 1974). Seeds and cones of Italian stone and Chihuahua pines require 3 years to ripen (Dallimore and Jackson 1967; Little 1950). Seeds of Torrey pine are said to take 3 years to mature, but evidence suggests that the seeds of this pine mature in 2 years, whereas the cones require 3 years (Krugman and Jenkinson 1974).

Intervals between large cone crops vary and apparently depend on species and environment (table 2). Some pines consistently produce large cone crops. Others show cyclic or erratic patterns of 2 to 10 years between large crops.

Mature cones of pines vary greatly in size (figure 1). At one extreme, cones of mugo pine range from 2.5 to 5.1 cm in length and weigh about 1.7 g. At the opposite extreme, cones of sugar pine range from 30 to 64 cm in length and weigh from about 0.45 to 0.91 kg. Cones of Digger and Coulter pines, the California big-cone pines, often weigh more than 0.91 kg (Dallimore and Jackson 1967; den Ouden and Boom 1965; Sudworth 1908).

Mature cones consist of overlapping woody scales, each bearing 2 seeds at the base on its upper surface. In most

Figure 2A—Pinus, pine: seeds (although most are shed naturally from their cones, some are shed wingless) of **ROW I, left to right**: *P. albicaulis*, whitebark pine; P. aristata, bristlecone pine; P. armandii, Armand pine; P. attenuata, knobcone pine; P. balfouriana, foxtail pine. **ROW 2, left to right:** *P. banksiana*, jack pine; *P. brutia*, Calabrian pine; P. cembroides, Mexican piñyon; P. clausa, sand pine. **ROW 3, left to right:** P. contorta var. murrayana, Sierra Nevada lodgepole pine; P. coulteri, Coulter pine; P. densiflora, Japanese red pine; P. echinata, shortleaf pine. ROW 4, left **to right:** P. edulis, piñyon; P. elliottii var. elliottii, slash pine; P. engelmannii, Apache pine; P. flexilis, limber pine; P. gerardiana, chilgoza pine. **ROW 5, left to right**: spruce pine; P. halepensis, Aleppo pine; P. heldreichii, Heldrich pine; P. kesiya, Khasi pine; P. jeffreyi, Jeffrey pine. ROW 6, **left to right:** P. koraiensis, Korean pine; P. lambertiana, sugar pine; P. leiophylla var. chihuahuana, Chihuahua pine; P. merkusii, Merkus pine; P. monophylla, singleleaf piñyon.



pines, cones open on the tree shortly after ripening and seeds are rapidly dispersed (table 3). As the cone drys, the cone scales separate by differential contraction of 2 tissue systems. One system consists of woody strands of short, thick-walled, tracheid-like cells that extend from the cone axis to the scale tip, and the other has thick-walled sclerenchyma cells in the abaxial zone of the scale (Allen and Wardrop 1964; Thompson 1968). In species with massive cones—Coulter, Chir, Digger, and Torrey pines—the scales separate slowly and seeds are shed over a period of several months (Sudworth 1908; Troup 1921).

In pines with serotinous cones—including knobcone, jack, Calabrian, sand, Rocky Mountain lodgepole, Aleppo, bishop, maritime, Table Mountain, and Monterey pines—some or all of the mature cones remain closed for several to many years, or they open on the tree only at irregular intervals (Dallimore and Jackson 1967; Fowells 1965; Sudworth 1908). Besides their closed-cone habit, jack, sand, lodgepole/shore, and pitch pines have forms whose cones open promptly at maturity (Fowells 1965; Krugman and

Jenkinson 1974; Rudolph and others 1959). The closed-cone habit results from 3 factors: an extremely strong adhesion between adjacent, overlapping cone scales beyond the ends of the winged seeds (LeBarron and Roe 1945, Little and Dorman 1952a); cone structure; and the nature of the scale tissue systems described. The scales appear to be bonded by a resinous substance. The melting point of this resin seal is between 45 and 50 °C for Rocky Mountain lodgepole pine (Critchfield 1957). Heat, especially that of fire, melts the resin so that the cones open. Still other pines, such as whitebark, Japanese stone, Swiss stone, and Siberian pines, shed partly opened or unopened cones, and their seeds are dispersed only when the cones disintegrate on the ground (Dallimore and Jackson 1967; Mirov 1967; Pravdin 1963; Sudworth 1908).

Cones that open on the tree are usually shed within a few months to a year after the seeds are shed. Pines such as knobcone, Rocky Mountain lodgepole, and pitch pine, how-

Figure 2B—Pinus, pine: seeds (although most are shed naturally from their cones, some are shed wingless) of **ROW I, left to right:** *P. monticola*, western white pine; P. muricata, bishop pine; P. nigra, Austrian pine; P. palustris, Iongleaf pine; P. patula, Mexican weeping pine. ROW 2, left to **right:** P. peuce, Balkan pine; P. pinaster, maritime pine; P. pinea, Italian stone pine; P. arizonica, Arizona pine; P. ponderosa var. ponderosa, ponderosa pine. ROW 3, left to P. ponderosa var. scopulorum, Rocky Mountain ponderosa pine; P. pumila, Japanese stone pine; P. pungens, Table Mountain pine; P. quadrifolia, Parry piñyon. ROW 4, left to P. radiata, Monterey pine; P. resinosa, red pine; P. rigida, pitch pine; P. sabiniana, Digger pine; P. serotina, pond pine. **ROW 5, left to right:** S. sibirica, Siberian stone pine; P. × sondereggeri, Sonderegger pine; P. strobiformis, southwestern white pine; P. strobus var. strobus, eastern white pine; P. sylvestris, Scots pine. **ROW 6, left to right:** P. taeda, loblolly pine; P. torreyana, Torrey pine; P. virginiana, Virginia pine; P. wallichiana, blue pine; P. washoensis, Washoe pine.

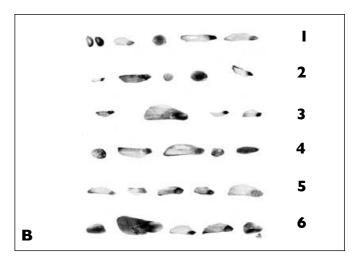
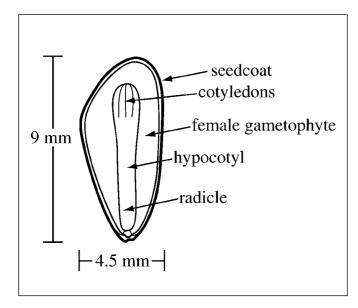


Figure 3—Pinus ponderosa, ponderosa pine: longitudinal section through a mature seed.



ever, may retain opened cones on the trees for up to 5 years or indefinitely (Fowells 1965; Sudworth 1908).

Mature seeds vary widely in size, shape, and color (figure 2). De-winged seeds vary from 1.6 to 2.5 mm in length for jack pine and range up to more than 19 mm long for Digger pine. Seeds are cylindric in shape for chilgoza pine, ovoid for Balkan pine, convex on the inner side and flat on the outer side for Italian stone pine, pear-shaped for Japanese stone pine, variously triangular for Table Mountain pine, and ellipsoid for Monterey pine (Dallimore and Jackson 1967; den Ouden and Boom 1965; Uyeki 1927). Mature seedcoats may be reddish, purplish, grayish brown, or black, and are often mottled. Depending on species, the seedcoats can be thin and papery, or thick and hard, or even stony (Dallimore and Jackson 1967; Shaw 1914; Sudworth 1908).

The seedcoat of the mature seed encloses a whitish food-storage tissue—female gametophyte tissue, the conifer analog of endosperm—which in turn encases the embryo (figure 3). A brown papery cap, the remnant of the nucellus, is attached to the micropylar end of the food-storage tissue. A thin, brown, membranous skin, the remnant inner layer of the ovules integument, covers the papery cap and the foodstorage tissue.

Seeds of most pines have a membranous seedwing (figure 2). Seedwings detach readily in the hard pines (except for Canary Island, Italian stone, and Chir pines) but adhere firmly in the soft pines (except bristlecone and certain sources of foxtail pine). In nut pines such as Mexican, singleleaf, and Parry piñyons and chilgoza pine, the wings or

modified wings may stay attached to the cone scale when the seeds are shed. In pines such as whitebark, Armand, Swiss stone, limber, chilgoza, Korean, Japanese stone, Siberian, and southwestern white pines, seedwings are rudimentary or nonexistent (Mirov 1967; Shaw 1914; Sudworth 1908; Troup 1921; Uyeki 1927).

Cone collection. Cones should be collected from trees that are free of disease and have superior growth and form characteristics. Larger cones generally contain more seeds, but normally all cones are collected except those with obvious disease and insect damage. Dominant, widely spaced trees with full crowns produce the most seeds per cone, given that other trees supply sufficient amounts of viable pollen. Seed yields tend to be low when trees are isolated and incur limited amounts of pollen from other trees. Spacing among trees in seed orchards is regulated to produce large crowns and plenty of pollen. With proper irrigation and fertilization, 20-year-old loblolly pine orchards in the South can average around 100 kg of seeds/ha (88 lb/ac) of orchard (Bonner 1991). Most pines growing in dense, young stands produce few or no seeds. Pines that commonly form fire thickets, such as knobcone, jack, sand, pitch, and pond pines, are prominent exceptions (Fowells 1965).

Ripe cones can be collected from standing trees, newly felled trees, and animal caches. To avoid large yields of immature seeds, collections from animal caches should be made in late fall, after seeds have matured (Schubert and others 1970). Because the mature cones of most pines open and shed seeds promptly, collections from standing trees should begin when cones are ripe and just cracking. Collections from closed-cone pines can be safely delayed, and such delay is often desirable. Although the seeds may be mature, closed cones are difficult to open and added maturation on the tree facilitates both cone opening and seed extraction (Boskok 1970; Krugman and Jenkinson 1974).

To avoid extensive collections of immature or empty seeds, it is wise to check seed ripeness in small samples of cones from a number of typical individual trees. Mature seeds have a firm, white to yellow or cream-colored "endosperm," or female gametophyte tissue, and a white to yellow embryo that nearly fills the endosperm cavity (figure 3). This simple visual check is useful for most pines, and critical for some.

Cone ripeness in some pines can be usefully estimated by change in cone color (table 4). In Pacific ponderosa pine, for example, cones are mature when their color changes from green or yellow-green to brownish green, yellowbrown, or russet brown. In red pine, cones are mature when they turn from green to purplish with reddish brown on the

Table 5—*Pinus*, pine: specific gravity of ripe cones and flotation liquids used to assess cone ripeness*

| Species | Specific gravity of ripe cones | Flotation liquid † |
|----------------------------|--------------------------------|-----------------------|
| P. aristata | 0.59–.80 | Kerosene |
| P. arizonica | .88–.97 | _ |
| P. contorta var. latifolia | .43–.89 | _ |
| P. densiflora | 1.10 | _ |
| P. echinata | .88 | SAE 20 oil ‡ |
| P. edulis | .80–.86 | Kerosene |
| P. elliottii | | |
| var. densa | <.89 | SAE 20 oil |
| var. elliottii | <.95 | SAE 20 oil |
| P. glabra | .88 | SAE 20 oil |
| P. jeffreyi | .81–.86 | SAE 30 oil |
| P. lambertiana | .70–.80 | Kerosene |
| P. merkusii | 1.00 | _ |
| P. palustris | .80–.89 | SAE 20 oil |
| P. ponderosa | | |
| var. ponderosa | .80–.89 | Kerosene |
| , | .84–.86 | SAE 30 oil |
| var. scopulorum | <.8586 | Kerosene |
| P. radiata [°] | <1.00 | Water |
| P. resinosa | .80–.94 | Kerosene § |
| P. serotina | .88 | _ |
| P. strobiformis | .85–.95 | 95% ethanol |
| P. strobus | .90–.97 | Linseed oil |
| P. sylvestris | .88–1.00 | _ |
| P. taeda | .88–.90 | SAE 20 oil‡ |
| P. virginiana | <1.00 | _ · |

Sources: Barnett (1976), Barnett and McLemore (1967b), Bonner (1986a&b), Bonner and others (1994), Eliason and Hill (1954), Fenton and Sucoff (1965), Fowells (1965), Krugman and Jenkinson (1974), Lindquist (1962), Schubert (1955), Schubert and Adams (1971), Stoeckeler and Slabaugh (1965), Wakeley (1954), Yanagisawa (1965).

scale tips, and in eastern white pine, when they turn from green to yellow-green with brown on the scale tips, or to light brown. In certain other pines, however, cone color changes too late to be a useful index to ripeness. In longleaf pine, for example, ripe cones are still green in color and may have already started to open before turning brown (Wakeley 1954).

In species for which cone color changes may not be useful, seed maturity may be assessed by flotation tests of the cone's specific gravity (table 5). Although the crucial factor in cone ripening is moisture content, not specific gravity, measuring specific gravity is the quickest and easiest way to estimate cone moisture content (Bonner 1991). To determine whether cones have reached a desired specific gravity, sam-

ples of newly picked cones are floated in liquids of known specific gravity. Thus, seeds of ponderosa pine are mature if the cones float in kerosene; seeds of eastern white pine, if the cones just float in linseed oil; and seeds of spruce pine, if the cones just float in SAE 20 motor oil. A very simple, workable method uses water displacement in a graduated cylinder (Barnett 1979). Cone weight equals the volume displaced when the cone is floated, cone volume equals the displacement of the fully immersed cone, and the cone's specific gravity is its weight divided by its volume. Sampled cones should be assessed immediately, as drying results in false conclusions about seed ripeness.

Oils and other organic liquids are seldom used on cones of the southern pines anymore; if measurements of specific gravity are required, the water flotation and volume method is used. In large-scale collections of loblolly pine in seed orchards, cones are typically picked when sample cones float in water, indicating a specific gravity of <1.0. The scale of the operations is so large that every tree cannot be harvested at the ideal time. Proper storage of the cones, however, ensures complete ripening of the seeds without damage. Good orchard managers keep records of the ripening sequence and dates for all families to aid in scheduling of collections.

To avoid risks of harvesting immature seeds, cones should not be collected from felled trees until the seeds are mature. Nearly mature cones ripen in the crowns of felled trees of some pines, such as loblolly and shortleaf pines, but not in others (Wakeley 1954). Slightly immature seeds can be ripened successfully in harvested cones of some pines, including after picking for slash pine (Bevege 1965; Wakeley 1954); in moist cold storage for sugar pine (Krugman 1966); and in dry cold storage in closed containers for Virginia pine (Church and Sucoff 1960). Ripening by such methods should be attempted only if mature seeds cannot be collected.

Cones usually are hand-picked from ladders and hydraulic lifts or by climbing the trees. In a typical loblolly pine seed orchard, it has been estimated that 9 bucket trucks and 14 workers can harvest 40 ha (100 ac) of trees with a "good" cone crop in 20 days (Edwards 1986). Less often, helicopters may be used where the trees are difficult to reach (Tanaka 1984). For some pines, hand-cutters or a cutting hook must be used to detach the cones, and hooks may be needed to pull the cone-laden branches to the picker. Mechanical tree shakers are used to harvest cones rapidly from species such as slash and longleaf pines (Kmecza 1970). Good shaker operation should remove 80% or more of the cones (Edwards 1986).

^{*}Test sample cones promptly after picking to avoid excessive drying. Five or more cones should float before the crop is considered ripe.

 $[\]uparrow$ Specific gravity of kerosene is 0.80; 95% ethanol, 0.82; SAE 20 motor oil, 0.88; and $\,$ linseed oil, 0.93.

[‡] Alternatively, use a 1:4 kerosene-linseed oil mix.

[§] Cones that float in a 1:1 kerosene-linseed oil mix should be ripe within 10 days

| | Cone processing schedule* | | | | | |
|--------------------|-------------------------------|----------------------|---------------------|----------------------|--------------------------|--|
| Species | Boiling water dip (sec) | Air-drying (day) | Kiln-drying (hr) | Kiln temp (°C) | Seed storage (yr)† | |
| albicaulis‡ | 0 | 15–30 | 0 | _ | 8 | |
| ! aristata | 0 | 2–8 | 0 | _ | 9 | |
| arizonica | 0 | _ | 60 | 43 | _ | |
| armandii | Ŏ | 15 | 0 | - | _ | |
| | ~ | | | | | |
| attenuata | 15–30 | I-3 | 48 | 49 | 16 | |
| balfouriana | 0 | 2–8 | 0 | _ | 16 | |
| ! banksiana | 0 | _ | 2–4 | 66 | 17–18 | |
| | 10–30 | 3–10 | 0 | _ | _ | |
| brutia | 0 | 3–20 | 0 | _ | 3 | |
| | Ö | | 10 | 54 | | |
| canariensis | 0 | 2–10 | 0 | | 18 | |
| | U | 4-10 | U | - | 3 | |
| ! caribaea | _ | _ | _ | _ | ~ | |
| cembra‡ | _ | _ | _ | _ | >1 | |
| : cembroides§ | 0 | 2–8 | 0 | _ | _ | |
| ! clausa | 10-30 | I | 2–4 | 63 | 5 | |
| . contorta | | | | | | |
| var. contorta | 0 | 2–20 | 0 | _ | 17 | |
| , a contor to | 0 | | 96 | 49 | | |
| var latifolia II | 30–60 | 2–30 | 0 | 7/ | 20 | |
| var. latifolia II | _ | 2-30 | | _ | 20 | |
| | 0 | _ | 6–8 | 60 | _ | |
| var. murrayana | 0 | 2–20 | 0 | _ | 17 | |
| ! coulteri | 0–120 | 3–15 | 0 | _ | 5 | |
| | 0 | _ | 72 | 49 | _ | |
| . densiflora | 0–30 | 3–4 | 0 | _ | 2–5 | |
| echinata | 0 | _ | 48 | 41 | 35 | |
| edulis § | 0 | 2 | 0 | _ | 33 | |
| | U | 7 | U | | _ | |
| elliottii | _ | | 0.10 | 40 | | |
| var. densa | 0 | _ | 8–10 | 49 | _ | |
| | 0 | 4 | 0 | _ | | |
| var. elliottii | 0 | _ | 8–10 | 49 | 50 | |
| | 0 | 42 | 0 | _ | _ | |
| . engelmannii | 0 | | 60 | 43 | _ | |
| ! flexilis | 0 | 15–30 | 0 | | 5 | |
| | | | | | | |
| gerardiana | 0 | 15 | 0 | _ | _ | |
| glabra | 0 | | 48 | 38 | > | |
| halepensis | 0 | _ | 10 | 54 | 10 | |
| | 0 | 3–10 | 0 | _ | _ | |
| . heldreichii | 0 | 5–20 | 0 | _ | _ | |
| ! kesiya | 0 | 5–20 | 0 | _ | _ | |
| l jeffreyi | Ŏ | | 24 | 49 | 18 | |
| الااران | | <u> </u> | 0 | 7/ | 10 | |
| t | 0 | 5 –/ | | | _ | |
| l lambertiana | 0 | _ | 24 | 49 | 21 | |
| | 0 | 5–7 | 0 | _ | _ | |
| merkusii | 0 | 5–7 | 0 | _ | 7 | |
| ! monophylla § | 0 | 2–3 | 0 | _ | _ | |
| ! monticola | 0 | _ | 4 | 43 | 20 | |
| | Ö | 5–7 | Ó | | _ | |
| mugo | | J-/ | 48 | <u>—</u> 49 | <u> </u> | |
| . mugo | 0 | | | | 5 | |
| . muricata | 0 | | 48 | 49 | | |
| ! nigra | 0 | _ | 24 | 46 | >10 | |
| | 0 | 3–10 | 0 | _ | _ | |
| . palustris | 0 | _ | 48 | 38 | 5–10 | |
| : parviflora | 0 | 5–15 | 0 | _ | | |
| . p 11/101 u | 15–30 | I-2 | 48 | 46 | 21 | |
| hatula | 1.3-30 | 1-4 | 70 | | | |
| patula Dinastor | | | | AZ | - 11 | |
| patula pinaster | 0 | - 4–10 | | 46 | - 11 | |

Table 6—Pinus, pine: cone processing schedules and safe times to cold- or freeze-store dry, mature seeds (continued)

| | Cone processing schedule* | | | | | |
|-----------------|-------------------------------|---------------------|---------------------|----------------------|--------------------------|--|
| Species | Boiling water dip (sec) | Air-drying (day) | Kiln-drying (hr) | Kiln temp (°C) | Seed storage (yr)† | |
| P. pinea | _ | _ | _ | _ | 18 | |
| P. ponderosa | | | | | | |
| var. ponderosa | 0 | _ | 3 | 49 | 18 | |
| | 0 | 4–12 | 0 | _ | | |
| var. scopulorum | 0 | _ | 2 | 74 | >15 | |
| | 0 | 4–12 | 0 | _ | | |
| P. pumila‡ | _ | _ | _ | _ | _ | |
| P. pungens | 0 | _ | 72 | 49 | 9 | |
| | 0 | 30 | 0 | _ | | |
| P. quadrifolia§ | 0 | 2–8 | 0 | _ | _ | |
| P. radiata | 60-120 | 0 | 48–72 | 49 | 21 | |
| | 60-120 | 3–7 | 0 | _ | | |
| P. resinosa | 0 | _ | 13–20 | 54 | 30 | |
| P. rigida¶ | _ | _ | _ | _ | 11 | |
| P. roxburghii | 0 | _ | _ | _ | >4 | |
| P. sabiniana | 0 | _ | 48 | 49 | 5 | |
| P. serotina | 0 | _ | 48 | 41 | _ | |
| P. sibirica‡ | _ | _ | _ | _ | >2 | |
| P. strobiformis | 0 | 14 | 0 | _ | _ | |
| P. strobus | 0 | _ | 15–20 | 54 | 10 | |
| P. sylvestris | 0 | _ | 10–16 | 49 | 15 | |
| | 0 | 3–7 | 0 | _ | _ | |
| P. taeda | 0 | _ | 48 | 41 | >9 | |
| P. thunbergiana | 0–30 | 5–20 | 0 | _ | 11 | |
| P. torreyana | 0 | 5–20 | 0 | _ | 6 | |
| P. virginiana | 0 | _ | 2 | 77 | >5 | |
| P. washoensis | 0 | 4–12 | 0 | _ | 8 | |

Sources: Barnett (1969, 1970), Barnett and McLemore (1967a&b), Bonner (1990), Church and Sucoff (1960), Dent (1947), FAO (1993), Goor and Barney (1968), Heit (1967b), Jones (1962, 1966), Kamra (1967), Karschon (1961), Krugman and Jenkinson (1974), LeBarron and Roe (1945), Little and Dorman (1952a), Lizardo (1950), Luckhoff (1964), McLemore (1961b), Mirov (1946), Nather (1958), NBV (1946), Nyman (1963), Ohmasa (1956), Schubert (1952), Schubert and Adams (1971), Simak and others (1961), Steinhoff (1964), Stoeckeler and Jones (1957), Swingle (1939), Troup (1921), Wakeley (1954), Wakeley and Barnett (1968).

Large numbers of seeds of certain other pines, such as piñyon and singleleaf and Parry piñyons, are harvested by shaking or beating the tree crowns and gathering extracted seeds from the ground (Krugman and Jenkinson 1974). This technique has been expanded with the net retrieval system that is used in many seed orchards of loblolly, Virginia, and eastern white pines (Bonner 1991). The system, originated in the early 1970s by the Georgia Forestry Commission (Wynens and Brooks 1979), employs large rolls of polypropylene netting (carpet backing) spread out beneath the trees. As the cones open naturally on the trees, seeds fall onto the netting, usually aided by light mechanical shaking.

When most of the crop is on the netting, it is rolled up and the seeds recovered. The recovered seeds are usually very moist and trashy, so they must be carefully dried and cleaned. If this is properly done, the seed quality is not damaged (Bonner and Vozzo 1986a). The net retrieval system can be used only where an orchard mix of families is desired for seedling production. If families are to be kept separate for site-specific planting, as is becoming increasingly common for loblolly pine, cones must be collected by hand from each tree.

Cone processing and seed extraction. In general, cones should be dried quickly after collection to avoid inter-

^{*} Air drying temperatures are 15.6 to 32.2 °C. Kiln drying, if used, should follow air drying. Recommended air drying time is 3 to 7 days, where none is listed. † Seed germination was at least 50% after storage. Seeds of most pines were stored at 0.5 to 5 °C or -15.6 to -18.8 °C. Freezing is preferred. Seed moisture contents were between 5 and 10%.

[‡] Cones of P. albicaulis, P. cembra, P. pumila, and P. sibirica must be broken up to free and extract the seeds.

[§] An alternate extraction method for P. cembroides, P. edulis, P. monophylla, and P. quadrifolia is to shake the trees mechanically and collect shed seeds from cloths spread on the ground.

Il Time needed in boiling water is estimated. Reported treatment was 5 to 10 minutes in water at 64 °C or higher.

[¶] Cones were soaked in water overnight and dried in a warm room.

nal heating, mold development, and rapid seed deterioration (table 6). Cones may be dried in 2 to 60 days by immediately spreading them in thin layers on dry surfaces in the sun or on trays in well-ventilated buildings, or by hanging them in sacks from overhead racks protected against rain (Schubert and others 1970; Stoeckeler and Jones 1957; Stoeckeler and Slabaugh 1965; Wakeley 1954). Cones should be dried slowly to avoid "case hardening." After initial drying, cones can be stored temporarily in well-ventilated bags or trays. Ripe cones of many pines open quickly under such conditions, but those of others may require additional drying in either a heated shed or a cone-drying kiln.

In large-scale collections of cones of the southern pines, cones are frequently stored in burlap bags or 704-liter (20-bu) wire-bound boxes for as long as several months before going into heated kilns to complete drying. During this storage period, significant amounts of cone moisture are lost (thereby reducing fuel costs in later drying) and seeds in cones that were picked a little early complete the maturation process (Bonner 1991). There are species with "sensitive" seeds, such as longleaf and eastern white pines, that are more easily damaged during cone storage, and a maximum of 1 week is suggested for bulk storage of these cones. For loblolly, slash, shortleaf, and Virginia pines, cone storage in bags or boxes for 3 to 5 weeks appears to benefit seed yield and quality (Bonner 1991).

Properly air-dried cones may open amply after just a few hours in a kiln, or they may take several days, depending on species. With the exception of the white pines and perhaps others, cones must reach moisture contents of 10% for maximum seed release (Belcher and Lowman 1982). Seeds of most trees are killed at temperatures around 66 °C. Many kilns operate at temperatures of 32 to 60 °C. Maximums of 43 °C and lower have been recommended for most species (Tanaka 1984), but such temperatures are not always effective. Cones of most pines open at a kiln temperature of 54 °C or lower and relative humidity near 20% (table 6). Cones of a few pine species, including jack, sand, and Rocky Mountain ponderosa pines, need temperatures higher than 54 °C to open (Schubert and others 1970; Stoeckeler and Jones 1957; Stoeckeler and Slabaugh 1965). For all species, however, kiln temperatures will depend on initial cone moisture content, relative humidity, kiln load, and the type of kiln in use. The common types of cone kilns are rotating tumbler driers, progressive kilns, and tray kilns (Bonner 1991). For additional information on kilns, see chapter 3.

Cones that have been stored in containers long enough to dry without opening and cones that have been dried under cool conditions may not open properly during kiln drying. Such cones first should be soaked in water for 12 to 24 hours and then kiln-dried to open satisfactorily (Stoeckeler and Slabaugh 1965). In the South, most producers place their storage containers in the open, where the alternating wetting and drying in natural weather patterns facilitates cone opening (Bonner 1991).

Serotinous cones normally can be opened by dipping them in boiling water for 10 seconds to 2 minutes (table 6). Immersion times of up to 10 minutes in boiling water have been needed to open some lots of serotinous cones (Krugman and Jenkinson 1974). This procedure melts the resins bonding the cone scales, fully wets the woody cone, and causes maximum scale reflexing (LeBarron and Roe 1945; Little and Dorman 1952a). If serotinous cones are partially open, dipping them in boiling water may damage the seeds (Belcher 1984). To avoid this, the cones should be sprayed with water to close the scales, then dipped. Cones of sand pine are sometimes opened by quick exposure to live steam, a process that may be safer than dipping in boiling water (Bonner 1997).

Once opened, cones are shaken to extract the seeds. Most seeds are extracted by placing the opened cones in a large mechanical tumbler or shaker for large lots, or in a small manual shaker for small lots. Seeds from the extractor still must be separated from cone fragments, dirt, and other debris. Seeds are cleaned by rapid air movement, vibration, or screening or by a combination of these methods (Tanaka 1984). Extracted seeds are de-winged by using machines of various types, by flailing them in a sack, or by rubbing.

Table 7—Pinus, pine: flotation liquids used to separate empty seeds from full seeds **Species** Flotation liquid for empty seeds P. brutia Water P. coulteri Water P. echinata 95% ethanol P. echinata Water P. elliottii var. elliottii Water P. glabra 95% ethanol P. halebensis 95% ethanol P. nigra 95% ethanol P. palustris Pentane P. pinaster 95% ethanol P. pinea Water P. sabiniana Water P. strobus 100% ethanol Petroleum ether P. sylvestris P. taeda Water Sources: Barnett (1970), Goor (1955), Karschon (1961), Krugman and

lenkinson (1974), Lebrun (1967), McLemore (1965), NBV (1946), Stoeckeler and

Jones (1957), Wakeley (1954).

| | | | Seed | weight | | | Clean seeds | (x1,000) | /wt | |
|---------------------------------|--------------------------|---------|---------|---------|------------------|----------|----------------------|----------|------|----------|
| | Place | /con | e wt | | e vol | | Range | | vg | |
| Species | collected | g/kg | oz/lb | kg/hl | lb/bu | /kg | /b | /kg | /b | Lot |
| P. albicaulis | Idaho | _ | | _ | _ | 4.8–6.6 | 2.2–3.0 | 5.7 | 2.6 | 3 |
| P. aristata | Arizona | 40 | 0.6 | 1.42 | 1.1 | 39-42 | 17–19 | 40 | 18 | 4 |
| P. arizonica | Arizona | 9–23 | .14–.35 | .90-1.3 | .7-1.0 | 24–26 | 11–19 | 25 | 11 | 10 |
| P. armandii | France | _ | _ | _ | _ | 2.6-4.1 | 1.2-1.9 | 3.5 | 1.6 | 2 |
| P. attenuata | California & | | | | | | | | | |
| | Oregon | _ | _ | 0.13 | .l | 33–71 | 15-32 | 56 | 25.4 | 6 |
| P. balfouriana | California | _ | _ | _ | | 31–49 | 14–22 | 37 | 17 | 3 |
| P. banksiana | Great Lakes | 10 | .15 | .26–.9 | .2–.7 | 156–551 | 71–250 | 289 | 131 | 423 |
| P. brutia | Europe | | | | | 17–26 | 7.6–11.6 | 20.1 | 9.1 | 5 |
| P. canariensis | South Africa | _ | _ | _ | 8.8-9.9 | 4.0-4.5 | 9.3 | 4.2 | 10 | |
| P. caribaea | | | _ | _ | - U.U-7.7 | 52–81 | 24–37 | 68.3 | 31 | >10 |
| P. cembra | — Germany | | | | | 3.5–5.1 | 1.6–2.3 | 4.4 | 2.0 | >10 |
| P. cembroides | | | _ | _ | _ | 1.4-4.6 | 0.6–2.1 | 2.4 | 1.1 | 5 |
| P. clausa | — Florida | 35 | .52 | .77–1.2 | .6–.9 | 1.4-4.6 | 65–85 | 165 | 75 | د 10< |
| P. contorta | TOTIUd | 33 | .52 | .//-1.2 | .07 | 173-10/ | 63-63 | 100 | /5 | -10 |
| var. contorta var. latifolia | California Montana to | _ | _ | .64–1.5 | .5–1.2 | 245–364 | 111–165 | 298 | 135 | 28 |
| , | Colorado | 8–10 | .1–.15 | .26-1.0 | .2–.8 | 174-251 | 79–114 | 207 | 94 | 39 |
| var. murrayana | California | 5.5 | .1 | .26 | .2 | 256-262 | 116-119 | 258 | 117 | 4 |
| P. coulteri | California | 22 | .33 | 1.03 | .8 | 2.6-3.5 | 1.2-1.6 | 3.1 | 1.4 | 8 |
| P. densiflora | Japan | 20 | .3 | .64-1.0 | .5–.8 | 79–141 | 36–64 | 115 | 52 | 26 |
| P. echinata | _ | 20-30 | .3–.45 | .52-1.4 | .4-11.1 | 71–161 | 32–73 | 102 | 46 | 144 |
| P. edulis | Arizona | 28 | .4 | 3.3 | 4.25 | 3.3–5.5 | 1.5–2.5 | 4.2 | 1.9 | 9 |
| P. elliottii | , <u>-</u> | | • • | 5.0 | | 0.0 0.0 | 2.0 | = | .,, | |
| var. densa | S Florida | _ | _ | .64-1.3 | .5–1.0 | 31-37 | 14–17 | 34 | 15 | 30 |
| var. elliottii | _ | 10-20 | .15–.3 | .77-1.0 | .6–.8 | 21-43 | 10-19 | 30 | 13 | 404 |
| P. engelmanni | Arizona | II | .16 | .52 | .4 | | | 22 | 10 | |
| P. flexilis | _ | _ | _ | _ | _ | 7.1-15.0 | 3.2-6.8 | 10.8 | 10.0 | 44 |
| P. gerardiana | India | _ | _ | _ | _ | 2.4–2.9 | 1.1–1.3 | 2.4 | 4.9 | 10 |
| P. glabra | Louisiana | _ | _ | .13–1.3 | .1–1.3 | 88-115 | 40–52 | 101 | 1,1 | 8 |
| P. halepensis | Italy | _ | _ | — | | 48–88 | 22–40 | 62 | 46 | >10 |
| P. heldreichii | — | <u></u> | | | _ | 35–71 | 16–32 | 46 | 28 | 18 |
| P. jeffreyi | California | 35 | .52 | 1.2-2.6 | .9–2.0 | 5.8–11.7 | 2.6–5.3 | 8.2 | 3.7 | 26 |
| P. keisya | SE Asia | | .52 | - | ., 2.0 | 44–76 | 20–34 | 59.5 | 27 | >5 |
| P. koraiensis | Korea | | _ | _ | _ | 1.6–2.0 | 0.7–0.9 | 1.8 | 3.7 | 3 |
| P. lambertiana | California | 37 | .56 | 1.9–2.6 | 1.5–2.0 | 3.3–6.0 | 1.5–2.7 | 4.6 | 2.1 | 27 |
| P. leiophylla var. | Camorria | 3, | .50 | 1.7-2.0 | 1.5 2.0 | 3.3 0.0 | 1.5 2.7 | 1.0 | ۷.۱ | |
| chihuahuana | | | | .90-1.2 | .7–.9 | | | 88 | 40 | > |
| P. merkussi | _ | _ | | .70-1.2 | ./, | 28–59 | 13–27 | 40 | 18.2 | |
| P. monophylla | — Nevada | _ | _ | 2.2–6.0 | 1.7 <u>–4.</u> 7 | 2.3–2.6 | 1.0-1.2 | 2.4 | 10.2 | 2 |
| P. monticola | Utah | 10 | .15 | .4–1.03 | .3–.8 | 31–71 | 1.0–1.2 | 59 | 27 | >99 |
| P. mugo | Germany | — — | .13 | 1.03 | .s–c. 8. | 126–201 | 57–91 | 152 | 69 | 10 |
| r. mugo P. muricata | California | 4 | _ | .26 | .0 | 86-112 | 40–50 | 103 | 46.8 | 3 |
| | — | 20–40 | .3–.6 | .52–1.5 | .4 4–1.2 | 31–86 | 14–39 | 57 | 26 | >159 |
| P. nigra | — Louisiana | | .3–.6 | 1.03 | | 6.6–15.4 | | 10.8 | | 220 |
| P. palustris | LouisidHa | 21 | | | .8 | | 3–7 | | 4.9 | |
| P. parviflora | Court Africa | _ | _ | _ | _ | 6.8–10.1 | 3.1 –4 .6 | 8.6 | 3.9 | >3 |
| P. patula | South Africa & Mexico | _ | _ | _ | _ | 88–132 | 40–60 | 116 | 53 | >3 |
| P. peuce | _ | | | _ | _ | 22–31 | 10–14 | 24 | 11 | 6 |
| P. pinaster | | 35–55 | .53–.82 | | | 15–29 | 7–13 | 22 | 10 | 16 |
| P. pinea | Europe | _ | _ | _ | _ | 1.1–1.6 | 0.5-0.7 | 1.3 | 0.6 | 4 |

Southern species, except for longleaf pine, are de-winged in mechanical de-wingers that spray a fine mist of water on the seeds as they slowly tumble; capacities are about 90 kg/hr. The seeds and wing fragments must be dried for separation, and if seed moisture goes above 10% during the process, additional drying may be necessary (Bonner 1991).

Longleaf pine must be de-winged dry. In a few pines, dewinging can be simplified by first wetting the seeds and then drying them. Proper redrying precludes loss in seed quality (Wang 1973). The loose seedwings can be fanned out (Stoeckeler and Slabaugh 1965; Wakeley 1954). Mechanical

 Table 8—Pinus, pine:
 cone and seed yields (continued)

| | | | Seed v | weight | | Clea | n seeds (x | I.000)/wt | : | |
|-----------------|---------------------|-------|--------|---------|--------|----------|------------|-----------|-----|------|
| | Place | /cor | ne wt | /cone | e vol | Rar | | Avg | | |
| Species | collected | g/kg | oz/lb | kg/hl | lb/bu | /kg | /b | /kg | /b | Lot |
| P. ponderosa | | | | | | | | | | |
| var. ponderosa | _ | 20-70 | .3-1.0 | .8-2.6 | .6-2.0 | 15–51 | 7–23 | 26 | 12 | 185 |
| var. scopulorum | Black Hills | 39 | .6 | 1.93 | 1.5 | 22-34 | 10–15 | 29 | 13 | 74 |
| P. pumila | _ | _ | _ | _ | _ | _ | _ | 24 | П | - 11 |
| P. pungens | West Virginia | 30 | .45 | .52 | .4 | 68–84 | 31–38 | 75 | 34 | 3 |
| P. quadrifolia | California | _ | _ | _ | _ | 1.8-2.6 | 0.8-1.2 | 2.1 | 1.0 | 3 |
| P. radiata | California | 9 | .14 | .39 | .3 | 23-35 | 10–16 | 29 | 13 | 7 |
| P. resinosa | Lake States | 10-20 | 1.53 | .64–1.0 | .5–.8 | 66-166 | 30–76 | 115 | 52 | 529 |
| P. rigida | Pennsylvania/ | | | | | | | | | |
| 3 | New York | 20-30 | .345 | 1.03 | .8 | 94–181 | 42-82 | 136 | 62 | 10 |
| P. roxburghii | India | _ | _ | _ | _ | 6.8–25 | 3–11 | 12 | 25 | 36 |
| P. sabiniana | California | | _ | _ | | 1.2-1.4 | 0.5-0.6 | 1.3 | 0.6 | 3 |
| P. serotina | SE US | _ | _ | .52 | .4 | 104-139 | 47–63 | 119 | 54 | 4 |
| P. sibirica | Siberia | _ | _ | _ | _ | 3.5-4.6 | 1.6-2.1 | 4.0 | 1.8 | >10 |
| P. strobiformis | Arizona | 80 | 11.2 | 3.5 | 2.7 | 5.5-6.4 | 2.5-2.9 | 6.0 | 2.7 | 10 |
| P. strobus | _ | 20-30 | .345 | .4-2.2 | .3–1.7 | 39-117 | 17.5-53 | 58 | 26 | 300 |
| P. sylvestris | Europe, E US | 20 | .3 | .5–0.8 | .4–.6 | 74–245 | 33.8-111 | 165 | 75 | >346 |
| P. taeda | _ ' ` | 20-30 | .345 | .8–1.7 | .663 | 27–58 | 12-26 | 40 | 18 | 652 |
| P. thunbergiana | Japan, Korea, NE US | _ | _ | .26-1.0 | .2–.8 | 57-110 | 26-50 | 75.0 | 34 | 50 |
| P. torreyana | California | _ | _ | _ | | 8.8-17.6 | .4–.8 | 11.0 | 0.5 | 7 |
| P. virginiana | _ | 30 | .45 | .64–1.2 | .5–.9 | 101-201 | 46-91 | 122 | 55 | 30 |
| P. wallichiana | India | _ | _ | _ | _ | 16–23 | 7–10 | 20 | 9 | 163 |

Sources: Barnett and McLemore (1967b), Cooling (1968), Curtis (1955), Debazac (1964), Delevoy (1935), Eliason (1942), Heit (1963, 1969), Karschon (1961), Krugman and Jenkinson (1974), Letourneux (1957), Luckhoff (1964), Magini and Tulstrup (1955), Miller and Lemmon (1943), Mirov (1936), Nather (1958), NBV (1946), Ohmasa (1956), Poynton (1961), Pravdin (1963), Rafn (1915), Read (1932), Sen Gupta (1936), Steinhoff (1964), Stoeckeler and Jones (1957), Sudworth (1908), Swingle (1939), Takayama (1966), Troup (1921), Wappes (1932).

de-wingers can cause severe damage to seeds if they are not used properly. Seeds of 3 pines—bristlecone (Krugman and Jenkinson 1974), longleaf (Wakeley 1954), and Scots pine (Kamra 1967)—are highly susceptible to such damage and demand careful de-winging. De-winged seeds are cleaned by using air-screen cleaners, aspirators, or fanning mills to remove the broken wings, pieces of cone scale, and other impurities. The increasing use of family lots of known genetic identity has increased the use of small tumblers, dewingers, and cleaners and decreased the use of large equipment for many species.

After de-winging and cleaning are completed, empty seeds of many pines can be separated from the filled ones with gravity tables or aspirators (see chapter 3). This separation can also be done by simple flotation in water for many species, such as loblolly, Coulter, and Italian stone pines. It is also possible to use organic liquids of suitable specific gravity on small lots of other species (table 7), but immersing seeds in an organic liquid like ethanol, pentane, or petroleum ether may reduce seed viability. Such reduction can be minimized by using a short immersion time and evaporating all traces of the organic liquid from the seeds retained before use (Barnett 1970). Seeds sorted in organic solvents should be used right away and not stored, as the potential for dam-

age increases in storage (Bonner 1997). If plain water is used to float off empty seeds, the retained seeds should be dried to moisture contents between 5 and 10% before they are stored. Seedlots of some pines, notably lodgepole pine, can be upgraded with the IDS (incubation-drying-separation) method developed in Sweden (Simak 1984) (see chapter 3). Cleaned seeds per weight are known for 65 species and varieties, and cone and seed yields are available for many of them (table 8).

Seed storage. Pine seeds are orthodox in storage behavior, and seeds of most species can be stored easily for extended periods of time without serious losses in viability (table 6). Seeds of red pine that had been stored for 30 years still produced vigorous seedlings in the nursery, as did seeds of shortleaf and slash pines that were stored for 35 years (Krugman and Jenkinson 1974; Wakeley and Barnett 1968). Lots of slash and shortleaf pine seeds stored for 50 years still germinated at 66 and 25%, respectively (Barnett and Vozzo 1985). Seeds of many pines are now routinely stored for 5 to 10 years and more. They should be dried to a moisture content between 5 and 10% and stored in containers that prevent absorption of ambient moisture. For long-term storage of most pine seeds, temperatures of –18 to –15 °C or

Table 9—*Pinus*, pine: recommended moist seed chilling times, stratification at 0.5 to 5 °C

| | Seed chil | ling (days) |
|-----------------|-----------|-------------|
| Species | Fresh | Stored |
| P. muricata | 0 | 20–30 |
| P. nigra | 0 | 0–60 |
| P. palustris | 0 | 0–30 |
| P. parviflora † | 90 | 90 |
| P. patula | 60 | 60 |
| P. peuce § | 0–60 | 60–180 |
| P. pinaster ‡ | 0 | 60 |
| P. pinea ‡ | 0 | 0 |
| P. ponderosa | | |
| var. ponderosa | 0 | 30–60 |
| var. scopulorum | 0 | 0–60 |
| P. pumila | 120-150 | 120-150 |
| P. pungens | 0 | 0 |
| P. quadrifolia | 0 | 0–30 |
| P. radiata | 0–7 | 7–20 |
| P. resinosa | 0 | 60 |
| P. rigida | 0 | 0–30 |
| P. roxburghii | 0 | 0 |
| P. sabiniana II | 60-120 | 60–120 |
| P. serotina | 0 | 0–30 |
| P. sibirica † | 60–90 | 60–90 |
| P. strobiformis | 60–120 | 60–120 |
| P. strobus | 30–60 | 60 |
| P. sylvestris | 0 | 15–90 |
| P. taeda | 30–60 | 30–60 |
| P. thunbergiana | 0 | 30–60 |
| P. torreyana | 30–90 | 30–90 |
| P. virginiana | 0–30 | 30 |
| P. wallichiana | 0–15 | 15–90 |
| P. washoensis | 60 | 60 |

Sources: Andresen (1965), Asakawa (1957), Barnett (1970), Barton (1930), Bonner (1991), Dent (1947), Goor and Barney (1968), Hartmann and Hester (1968), Heit (1963, 1967a, 1968b, 1969), Hopkins (1960), ISTA (1966), Jones (1962), Krugman and Jenkinson (1974), Luckhoff (1964), Magini and Tulstrup (1955), Malac (1960), McLemore and Barnett (1967), McLemore and Czabator (1961), Mirov (1936), Rohmeder and Loebel (1940), Shafiq and Omer (1969), Swingle (1939), Swofford (1958), Wakeley (1954).

-6 to −5 °C are preferred (Krugman and Jenkinson 1974; Wakeley and Barnett 1968), but those of 0.5 to 5 °C are sufficient for 2 to 3 years (Bonner 1991). Seeds of Khasi and blue pines have remained viable at ordinary room temperatures for several years (Claveria 1953; Dent 1947), but such ambient storage is risky and not recommended. Seeds deteriorate rapidly if they are held long at room temperature after cold storage. Seeds in cold storage should be pulled within

days of cold, moist stratification, sowing, or testing (Wakeley 1954).

Liquid nitrogen at -196 °C has been used to store seeds of several pines in research studies with no loss of viability for short periods, including shortleaf pine seeds for 4 months and ponderosa seeds for 6 months (Bonner 1990). This method is under study for germplasm conservation purposes, however, and not for routine storage.

Pregermination treatments. Seeds of most pines in temperate climates are shed in the autumn and germinate promptly the next spring. Seeds of certain others, such as Swiss stone and Balkan pines, may not germinate until the second or even third year after seed dispersal. Pine seeds display highly variable germination behavior when sown after extraction or after storage. Seed dormancy varies in type and degree among species, among geographic sources within species, and among seedlots of the same source. Secondary dormancy may result from prolonged extraction at too-high temperatures and may increase with extended time in cold storage (Heit 1967a; Krugman and Jenkinson 1974). Seeds of many pines germinate without pretreatment, but germination rates and amounts are greatly increased by pretreating the seeds, and especially stored seeds, using moist, cold stratification. Recommended moist chilling times for fresh and stored seeds are available for 65 species and varieties (table 9).

Air-dried and stored seeds of most pines are effectively readied for rapid, complete germination by first soaking them in clean, constantly aerated water at temperatures of 20 to 25 °C for 36 to 40 hours, or until they sink (Jenkinson and McCain 1993; Jenkinson and others 1993). The soaked seeds are promptly drained of free water, placed naked in polybags, and chilled at 0 to 1 °C for the times shown (table 9). Both the development of molds on and visible germination of seeds in the polybags are prevented by surface drying the seeds after their first 4 weeks of chilling.

Seeds of some pines show strong dormancy, that is, they require 60 to 90 days or more of moist chilling to attain rapid and complete germination (table 9). Such dormancy may be caused by physiological or physical factors. Pretreatment may be needed to overcome a physiological block in the embryo, as in sugar pine (Krugman 1966), or to effect a physical change in the seedcoat to make it more permeable to water, as in Digger pine (Griffin 1962; Krugman 1966). Seed dormancy can be even more complex. An anatomically immature embryo with a physiological block may be coupled with an impermeable seedcoat, as in Swiss stone pine. Acid scarification of seedcoats has been used for a few pines, including Swiss stone, Balkan, and Digger

^{*} Chilling time can be held to 90 days if seeds first are scarified mechanically or soaked for 3 to 5 hours in sulfuric acid. Acid soaks are not advised.

[†] Seeds of *P. cembra*, *P. koraiensis*, *P. parviflora*, and *P. sibirica* with immature embryos may need a warm, moist treatment, 60 days at 21 to 26 °C, before the cold one. ‡ Good germination of *P. edulis*, *P. pinaster*, and *P. pinea* can be obtained by soaking the seeds in cold water for 24 hours at 5 °C.

[§] A 60-day moist chilling treatment was sufficient when the seeds first were soaked 30 minutes in sulfuric acid. Acid soaks are not advised.

Il Seed germination is faster if the seedcoats are cracked before the moist chilling treatment.

| Table 10— | -Pinus, pine: | seed ge | ermination te | st conditions | and result | s | | | | |
|----------------|------------------|---------------|----------------|---------------|-------------------|-----------|---------------|----------------|-------------------|--------------|
| | | | Germina | tion test con | dition | | | minative e | nergy | |
| | | Daily | | _ | (0 (2) -1: | | Rate | | Total | |
| Species | Seeds treated | light (hr) | Seed medium | Temp Light | Dark | Days | amt (%) | Time (days) | (mean %) | Samples |
| P. albicaulis | + + | 8 | A, P | 30 21 | 20 10 | 28 365 | _ | _ | 30 | |
| P. aristata | • | 0 | pe, s A, P | 30 | 20 | 14 | _ | | | _ |
| | | 24 | P | 32 | 21 | 22 | 75 | 7 | 91 | 74 |
| | | 0 | pe, s | 35 | 20 | 30 | _ | _ | 86 | >7 |
| P. arizonica | | 0 | P, pl | _ | 24 | 20 | 52 | 10 | 75 | 8 |
| P. attenuata | + | 24 8 | A, P | 22 30 | 26 20 | 30 120 | 79 69 | 5 10 | 92 85 | 1 4 |
| P. banksiana | | 8 | s A, P | 30 | 20 | 14 | 86 | 10 | 87 | 14 |
| r. banksiana | + † | 8 | S | 30 | 20 | 8 | 54 | 5 | 69 | 29 |
| | • | 8 | s | 30 | 20 | 23 | 72 | 9 | 75 | 6 |
| P. canariensis | + | 0 | Α | _ | 20 | 28 | 58 | 20 | 74 | 9 |
| D 1 | | 8 | A | 20 | 20 | 21 | 63 | 7 | 76 72 | 4 |
| P. caribaea | _ | >8 0 | P P, s | 30 30 | 20 20 | 21 28 | _ | _ | 72 | 3 |
| P. cembra | + | 0 | r, s A | 30 | 20 | 90 | 21 <u>–42</u> | 17–37 | 37 | 8 |
| | + | Ö | s | 22 | 20 | 60 | 55 | 28 | 62 | Ĭ |
| P. cembroides | | 0 | B, P | _ | 20 | 28 | _ | _ | _ | _ |
| P. clausa | | 8 | K | 20 | 20 | 21 | 86 | 14 | 90 | 19 |
| | | 8 | s + v | 21 | 16–18 | 30 | 85 | 20 | 90 | |
| P. contorta | + | >8 | A, P, v | 30 | 20 | 28 | | | 40 | 2 |
| var. contorta | т | 0 | pe, s | 30 | 20 | 50 | | | 60 80 | 3 29 |
| var. latifolia | + | 8 | ре, з А, Р | 30 | 20 | 21 | 73 | 10 | 80 | 10 |
| , | + | Ö | s | 28 | 14 | 62 | _ | | 73 | 9 |
| | - † | 0 | s | 28 | 14 | 62 | _ | _ | 65 | 12 |
| var. murrayar | | 10 | S | 26 | 26 | 30 | _ | _ | 75 | 3 |
| P. coulteri | + | 0 | P, s | 30 | 20 | 28 | _ | _ | 27 | 7 |
| P. densiflora | + | 8 8 | s, v A, P | 30 30 | 20 20 | 28 21 | _ | _ | 37 | _ |
| r. derisijioru | | 0 | S, I | 30 | 20 | 30 | — 75 | 15 | — 87 | 3 |
| | + | Ö | s | 30 | 20 | 24–60 | 54 | 15 | 83 | 4 |
| | | 0 | Α | _ | 24 | 30 | _ | _ | 74 | 20 |
| P. echinata | | >8 | A, P | 30 | 20 | 28 | | | _ | - |
| | | 8 | s + v | 22 | 22 | 28 | 88 | 14 | 90 | 139 |
| P. edulis | + | 8 | pl + s A | 22 30 | 22 20 | 27 28 | 81 | 10 | 90 | 148 — |
| r. edulis | + | 0 | P | 32 | 21 | 16 | 80 | 7 | <u> </u> | 4 |
| P. elliottii | · | • | • | 32 | | 10 | 00 | , | ,0 | |
| var. densa | | >8 | s + v | 22 | 22 | 32 | 30-79 | 7–11 | 32-82 | 30 |
| | | 16 | K | 22 | 22 | 28 | 86 | 7 | 87 | 28 |
| var. elliotti | | >8 | A, P | 30 | 20 | 28 | _ | | _ | |
| | | 16 | K | 22 22 | 22 22 | 26 | 80 75 | 10 9 | 89 84 | 392 |
| P. engelmannii | + | 16 0 | K P | 32 | 21 | 26 16 | 75 70 | 4 | 88 | 83 4 |
| P. flexilis | + | 0 | ь, В, Р | 30 | 20 | 21 | - | _ | _ | _ |
| • | + | 8 | A | 30 | 20 | 21 | _ | _ | _ | _ |
| | | 8 | s + v | 22 | 22 | 27 | _ | _ | 42 | l |
| D | + | 8 | A | 30 | 20 | 30 | 69 | 14 | 82 | l |
| P. gerardiana | _ | 0 | A A, P | 30 | 21 | 30–60 | _ | _ | 47 | 2 |
| P. glabra | + | 8 16 | A, P s + v | 30 22 | 20 22 | 21 30 | — 85 | 13 | 98 | 25 |
| | • | 16 | s + v | 22 | 22 | 30 | 46 | 30 | 98 | 30 |
| P. halepensis | | 0 | A, P | _ | 20 | 28 | _ | _ | _ | _ |
| | | 0 | Α | _ | 20–22 | 30 | 50–66 | 20 | 79 | <u> </u> |
| | | 0 | Α | _ | 18–19 | 30 | 65–80 | 16–20 | 89 | 12 |
| | | | | | | | | | | |
| | | | | | | | | | | |

| | Lines, pinic. | | ermination te | | | _(Joinelliaed) | | | | |
|-------------------|---------------|---------------|---------------|---------------|--------|----------------|--------------|------------|--|--------|
| | | | Germinat | tion test con | dition | | | minative e | | _ |
| | Seeds | Daily | Seed | Temp | (°C)* | | Rate amt | Time | Total (mean | |
| Species | treated | light (hr) | medium | Light | Dark | Days | (%) | (days) | (mean %) | Sample |
| | + | 8 | A, P | 30 | 20 | 28 | _ | _ | _ | _ |
| | + | 8 | A | 30 | 20 | 40 | _ | _ | 72 | 14 |
| | | _ | Α | _ | 21 | 40 | _ | _ | 69 | 1 |
| P. jeffreyi | + | 8 | A, P, s | 30 | 20 | 28 | _ | _ | _ | _ |
| , , | + | 24 | P | 22 | 26 | 30 | 95 | 5 | 99 | 1 |
| | | 0 | V | 30 | 20 | 21 | _ | _ | 79 | 5 |
| P. kesiya | | 8 | Α | 30 | 20 | 28 | 82 | 14 | 86 | 1 |
| P. koraiensis | + | 0 | S | 30 | 20 | 60 | 14 | 25 | 18 | |
| | + | >8 | Р | 30 | 20 | 28 | _ | _ | 85-95 | 4 |
| P. lambertiana | + | 0 | P, s | 30 | 20 | 28 | _ | _ | _ | _ |
| | + | _ | V | 30 | 20 | 28 | _ | _ | 59 | 5 |
| | + | 24 | P, s | 22 | 26 | 30 | 49 | 21 | 55 | 1 |
| P. leiophylla vai | | | | | | | | | | |
| chihuahuana | | 0 | pl | | 24 | 22 | 60 | 6 | 70 | 3 |
| P. merkusii | | 8 | Α | 30 | 20 | 21 | _ | _ | 59 | I |
| | | 8 | Α | 20 | 20 | 21 | _ | _ | 67 | |
| P. monophylla | | 24 | pl | 75 | 21 | 35 | 39–50 | 7 | 86–90 | 2 |
| P. monticola | + | 0 | P, s | 30 | 20 | 28 | _ | _ | _ | _ |
| | + | 8 | pl + s | 22 | 22 | 71 | 39 | 11 | 44 | 11 |
| P. mugo | | 8 | А, Р | 30 | 20 | 14–21 | _ | _ | _ | _ |
| J | | 0 | A | _ | 20 | 30 | 25 | 10 | 45 | 30 |
| | | 8 | Α | 30 | 20 | 20 | 76 | 10 | 80 | 30 |
| P. muricata | | 0 | A | 30 | 20 | 35 | _ | _ | _ | _ |
| | + | Ö | v | 30 | 20 | 21 | | _ | 38 | 5 |
| | + | 24 | P | 22–26 | _ | 30 | 70 | 7 | 85 | Ĭ |
| P. nigra | • | 8 | А, Р | 30 | 20 | 14 | 91 | 10 | 92 | 49 |
| i. Iligiu | | 0 | A | 30 | 20 | 30 | 54 | 10 | 86 | 49 |
| P. palustris | | 16 | P | 20 | 20 | 21 | | | | |
| i. pulusti is | | 16 | s + v | 22 | 22 | 30 | 90 | 10 | 95 | 100 |
| P. parviflora | | 0 | P P | 22 | 18 | 10–14 | | 10 | —————————————————————————————————————— | |
| r. parvijiora | + | 8 | S | 30 | 20 | 28 | — 71 | 35 | _ | _ |
| | + | >8 | S A | 25 | 25 | 28 | / 1 | 33 | 80 | |
| Dhausa | + | 0 | | 30 | 20 | 28 | _ | <u>—</u> | 00 | |
| P. peuce | т | 0 | s A | 20 | 22 | 30 | _ | _ | <u></u> | 4 |
| D binastor | | 8 | A | 20 | 20 | 35 | _ | _ | 07 | 4 |
| P. þinaster | | | | | | | 41 | _ | 70 | _ |
| | + | 8 | A, P | 20 | 20 | 28 | 41 | 7 | 79 | 8 |
| D 4. * | + | 0 | Α | _ | 20 | 30 | 70 | 20 | 83 | 5 |
| P. þinea | + | 0 | S | _ | 20 | 21 | | _ | | _ |
| | + | 8 | A | 20 | 20 | 21 | 30 | 7 | 81 | 4 |
| | | 0 | Α | _ | 18 | 22 | 88 | 14 | 98 | 3 |
| P. ponderosa | | • | | 20 | 20 | 21 | | | | |
| var. ponderos | | 8 | A | 30 | 20 | 21 | _ | _ | | |
| | + | >8 | Α | 30 | 20 | 21 | == | | 67 | 100 |
| | | 0 | pe, s | 29 | 18 | 30–60 | 14–87 | 7–29 | 59 | 186 |
| var. scopulori | ım | 16 | K | 22 | 22 | 30 | 84 | П | 86 | 4 |
| | | 0 | S | 20 | 30 | 30–60 | 50 | 19 | 64 | 40 |
| P. pumila | + | >8 | Α | 30 | 20 | 21 | _ | _ | 77 | 9 |
| P. þungens | | 0 | pe + s | _ | 21–29 | 45–60 | _ | _ | 55 | 3 |
| | | 0 | pe, s | _ | 24 | 40 | _ | _ | 65 | 9 |
| P. quadrifolia | + | 24 | Α | 22–26 | | 30 | 46 | 9 | 69 | |
| P. radiata | + | 8 | Α | 30 | 20 | 28 | _ | _ | _ | _ |
| | | >8 | Р | 20 | 20 | 25 | 16 | 7 | 81 | 9 |
| | | >8 | ٧ | 30 | 20 | 28 | _ | _ | 67 | 15 |
| P. resinosa | | 0 | A, P | 30 | 20 | 14 | 69 | 10 | 83 | 23 |
| | | 0 | s | 30 | 20 | 30 | 25-75 | 7–25 | 75 | 551 |
| P. rigida | | 8 | A, P | 30 | 20 | 14 | 77 | 10 | 86 | 6 |
| 3 | + | Ö | A | 30 | 20 | 30 | 24 | 10 | 47 | 6 |
| | | 8 | Ä | 30 | 20 | 45 | 60 | 18 | 70 | 19 |
| | | | | | | | | | , , | . , |

Table 10—Pinus, pine: seed germination test conditions and results (continued)

| | | Germination test condition | | | | | Germinative energy | | | | |
|-----------------|------------------|----------------------------|----------------|---------------------|------------------|------|--------------------|----------------|----------------------|-----------------|--|
| Species | Seeds treated | Daily light (hr) | Seed medium | <u>Tem</u> Light | np (°C)* Dark | Days | Rate amt (%) | Time (days) | Total (mean %) | Sample s | |
| P. roxburghii | | 0 | A | | 20–22 | 30 | | | 83 | 5 | |
| 1. TOXDUI gilli | | 0 | S | _ | <u></u> | 30 | | 10 | 81 | 135 | |
| P. sabiniana | + | 0 | s | _ | 22 | 30 | | | 76 | 3 | |
| | + | 24 | Ā | 22–26 | _ | 30 | _ | _ | 13 | Ī | |
| P. serotina | | 8 | pl + s | 22 | 22 | 21 | 90 | 10 | 73 | I | |
| P. sibirica | + | 0 | S | 20 | 30 | 60 | _ | _ | 7 | - 1 | |
| | | 0 | Α | 20 | 22 | >60 | _ | _ | 40 | 4 | |
| P. strobiformis | | 0 | Α | 30 | 20 | 35 | _ | _ | 94 | 8 | |
| - | | 0 | рl | _ | 24 | 46 | _ | _ | 39 | 31 | |
| P. strobus | + | >8 | A, P | 30 | 20 | 21 | _ | _ | _ | _ | |
| | + | >8 | K | 30 | 20 | 40 | 33 | 8 | 100 | 20 | |
| | + | >8 | K | 22 | 22 | 40 | _ | _ | 93 | 28 | |
| P. sylvestris | | 8 | A, P | 30 | 20 | 14 | 78 | 10 | 81 | 99 | |
| | | 8 | Α | 30 | 20 | 30 | 46 | 10 | 59 | 99 | |
| | | 24 | S | 22–25 | _ | 50 | _ | _ | 89–99 | 36 | |
| | | 8 | Α | 20 | 20 | 30 | 18–99 | 14 | 21–99 | 18 | |
| P. taeda | | >8 | A, P | 30 | 20 | 28 | _ | _ | _ | _ | |
| | | 16 | pl + s | 22 | 22 | 30 | 90 | 17 | 90 | 481 | |
| P. thunbergiana | 1 | >8 | A, P | 30 | 20 | 21 | 50 | 10 | 75 | 4 | |
| | | >8 | A | 24 | 24 | 30 | 69 | 10 | 76 | 19 | |
| | + | 0 | Α | 25 | 21 | 28 | _ | _ | 85 | 100 | |
| P. torreyana | + | 0 | pe, s | 27 | 18 | 60 | _ | _ | 81 | 21 | |
| P. virginiana | | >8 | A | 30 | 20 | 21 | | _ | _ | _ | |
| | | >8 | K | 22 | 22 | 28 | 87 | 10 | 90 | 29 | |
| ~ #: I · | | 0 | pe, s | 30 | 20 | 30 | | _ | 65 | 5 | |
| P. wallichiana | | >8 | A, P | 30 | 20 | 28 | | _ | _ | _ | |
| | | 0 | Α | 24 | 21 | 60 | 44 | 20 | 64 | 12 | |

Sources: Andresen (1965), Asakawa (1957), AOSA (1965, 1996), Graber (1965), Heit (1958, 1963), Heit and Eliason (1940), ISTA (1966), Kamra (1969), Krugman and Jenkinson (1974), Luckhoff (1964), Magini (1955), McIntyre (1929), McLemore (1961a), Nather (1958), Ohmasa (1956), Rafin (1915), Rohmeder and Loebel (1940), Rossi (1929), Sen Gupta (1936), Simak and others (1961).

Note: The + symbol shows that the seeds were pretreated, usually by moist chilling. Letters show the seed germination media that were used, as follows: A = absorbent paper (filter, blotter), B = blotters supporting and covering seeds, K = Kimpak, P = absorbent medium in covered petri dish, pe = peat, pl = perlite, s = sand or soil, y = vermiculite.

pines, but extended cold stratification, 6 to 9 months of moist chilling, is much more effective (Heit 1968b; Krugman 1966). In any case, acid scarification is not recommended for pine seeds (Krugman and Jenkinson 1974).

Seeds of some pines, including Swiss stone pine, Korean, Japanese white, and Siberian pine, may have immature embryos at the time of cone collection. Seed germination has been increased by placing seeds first in moist, warm stratification for several months and then in cold stratification for several more months (Asakawa 1957; Krugman and Jenkinson 1974).

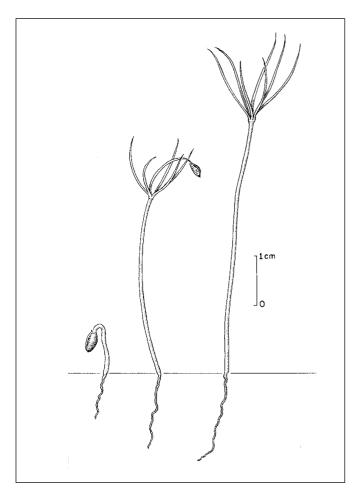
Germination tests. For reliable tests of seed viability, seeds are germinated in near-optimum conditions of aeration, moisture, temperature, and light. Standardized tests for many of the pines have been established by the Association

of Official Seed Analysts (AOSA 1996), International Seed Testing Association (ISTA 1996), and regional organizations such as the Western Forest Tree Seed Council (WFTSC 1966). Extensive research and abundant practical experience have developed reliable test conditions and germination data for seeds of 61 species and varieties (table 10).

Seed germination can be effectively tested in any medium or container that provides adequate aeration and moisture. Seeds of a few pine species need light for reliable tests. Light, when used, usually is supplied by cool white fluorescent lamps operated for 8 or 16 hours in each 24-hour period. Several different temperature regimes are employed, but the commonest are a constant 20 °C and an alternating 30/20 °C. Alternating regimes typically maintain the higher temperature for 8 hours and the lower one for 16 hours.

^{*} Alternating periods of high and low temperatures typically were 8 and 16 hours (8/16). The light period normally coincided with the warmer temperature. Temperatures of 10, 15, 20, 25, 30, and 35 °C equal 50, 59, 68, 77, 86, and 95 °F, respectively. † Seeds were extracted from old cones.

Figure 4—*Pinus resinosa*, red pine: seedling development at 1, 7, and 30 days after emergence.



Most tests of viable seeds are clear within 2 weeks and ended within 3 to 4 weeks. Sample sizes of 400 seeds per lot (4 replications of 100) are ample for most pines, but in some cases, up to 1,000 per lot may be used. Germination is epigeal (figure 4).

Cutting methods are often used to obtain fast, rough assessments of seed quality. Cutting seeds provides a visible check of seed soundness, and serves to guide fall-sowings of fresh seeds that have embryo dormancy. It is a surprisingly accurate method with fresh seeds. X-radiography can also provide visible estimates of seed soundness without destroying the seeds. Another rapid estimate of viability is the leachate conductivity test (Bonner and Vozzo 1986b). Because no seeds are actually germinated, cutting, x-ray, and conductivity tests provide only estimates of viability and are somewhat prone to error (Stoeckeler and Jones 1957; Stoeckeler and Slabaugh 1965; Wakeley 1954).

Biochemical methods, such as staining with tetrazolium chloride to indicate viability, are recommended in official

testing for the very dormant stone pines (ISTA 1996), but they are used on other species for rapid tests only. Tetrazolium test estimates are highly dependent on the analyst's experience and seed age, and too often exceed the percentages attained in standard germination tests (Stoeckeler and Slabaugh 1965; Tanaka 1984).

Nursery and field practices. Pines are grown successfully in diverse soil types in most regions of the United States. Various regional handbooks, manuals, and reports on forest tree nursery and reforestation practices describe bareroot seedling production, illustrate typical nursery equipment and facilities, and provide critical guides on soil management, bed preparation, seed treatment, seed sowing, seedling cultural regimes and pest control, undercutting, wrenching, lifting, packing, transplanting, cold and freeze storage, shipping, field handling, and safe planting times (Cleary and others 1978; Duryea and Landis 1984; Heit 1964; ICIA 1963; Jenkinson 1980; Jenkinson and others 1993; Lowman and others 1992; Schubert and Adams 1971; Schubert and others 1970; Stoeckeler and Jones 1957; Stoeckeler and Slabaugh 1965; Wakeley 1954). Together, these references and work cited therein capture the bulk of knowledge and practical experience gained on pine seedling production and planting in the United States.

Productive nursery soils are invariably deep, arable, fertile, and drain rapidly to ensure root aeration. Most of the large mechanized nurseries fumigate their soils (in late summer–early fall) to control soil-borne diseases, insects, nematodes, and weeds before the scheduled sowing in fall or spring (Thompson 1984). Nursery climates, soils, seed sources, and their interactions have resulted in a wide range of cultural regimes and practices. Recommended practices for 35 different species and varieties show the wide ranges encountered in seed chilling time, in sowing time, density, and depth, in bed mulches, and in yields and types of planting stock produced (table 11).

In temperate regions, seeds can be sown in fall or spring. Seeds with embryo dormancy can be sown in fall without pretreatment. Normally, both dormant seeds and nondormant seeds are sown in spring more often than in fall. Dormant seeds in spring-sowings must be pretreated to enable rapid and complete germination. Applying the same treatment to the dormant seeds of all pines is inadvisable. Success of the treatment applied depends on species and seed source, and the one applied should be the one that achieves the highest germination and seedling emergence for the particular seedlot. Seedlings produced in fall-sowings after 1 growing season are often larger and better developed than those produced in spring-sowings. But fall-sowings are inherently risky. They typically incur excessive overwinter

| | ius, pinc. | nursery prac | .uces | | | | | | | |
|------------------------------|--------------------|-------------------|----------|--------|------------------------------|--------------|-------------|---------------------------------------|--|--|
| | | Seed se | owing | | ed mulch | Planti | ng stock | | | |
| | Seed chill | | Density† | | | Depth | Yield | | | |
| Species | (days) | Season | (/ft²) | (mm) | Material | (mm) | (%) | Туре§ | | |
| P. attenuata | 60 | Spring | 25 | 10 | None | _ | 80 | 1+0 | | |
| P. banksiana | 0 | Fall or | 30 | 6 | None | _ | 50–60 | $1+0, 2+0, \frac{1}{2}+1\frac{1}{2},$ | | |
| | • | spring | | Ū | | | | 1+1, 1+2 | | |
| P. canariensis | 0 | Spring | _ | 6 | Sponge Rok [®] | 6–13 | 35–50 | $1+0, 2+0, \frac{1}{2}+1\frac{1}{2}$ | | |
| P. clausa | Ŏ | Spring | _ | 6–13 | None | _ | 70 | 1+0 | | |
| P. contorta | • | 3pi 1116 | | 0 13 | THORIC | | , , | 1.0 | | |
| var. contorta | 28 | Spring | 30 | 3 | None | _ | 48 | 1+0 | | |
| var. latifolia | 28–35 | Spring | 48 | 3 | Sawdust | 13 | 60 | 2+0 | | |
| var. murrayana | | Spring | 25–60 | 10 | Peat mossll | 6–13 | 70–75 | 1+0, 2+0 | | |
| P. coulteri | 60 | Spring | 25-00 | 13 | None | - | 80 | 1+0, 2+0 | | |
| P. densiflora | 0 | Spring | 50 | 3–6 | Sand | | | 2+0, 3+0, 1+1 | | |
| r. densijiora P. echinata | 15–60 | | 40 | Press | Pine straw | _ | 60 | 1+0 | | |
| r. ecninata P. edulis | 60 | Spring | 30 | | Sawdust | 13 | 80 | 2+0 | | |
| | 60 | Spring | 30 | 6 | Sawdust | 13 | 60 | 2+0 | | |
| P. elliottii | 0 | c | 25 | D | D' | 12 | 00 | 1.0 | | |
| var. densa | 0 | Spring | 35 | Press | Pine straw | 13 | 80 | 1+0 | | |
| var. elliotti | 0 | Spring | 30–35 | Press | Sawdust or | _ | 58–74 | 1+0 | | |
| | | | | | pine straw | | | | | |
| P. jeffreyi | 28–60 | Spring | 25–30 | 6–10 | None | | 58–80 | 1+0, 2+0, 1+1 | | |
| P. kesiya | 0 | Spring | 30 | 10 | None | _ | 50 | 1+0 | | |
| P. lambertiana | 90 | Spring | 30–35 | 10-13 | None | _ | 21–80 | 1+0, 2+0, 1+1 | | |
| P. monophylla | 90 | Spring | 25–30 | 13 | Sawdust | 6–13 | 33 | 2+0 | | |
| P. monticola | 42–90 | Spring | 35-120 | 6–10 | Sawdust II | 6-13 | 32–90 | 2+0, 3+0 | | |
| P. mugo | 40-50 | Spring | 50 | 10 | Peat moss | 6–13 | 55 | 3+0 | | |
| P. muricata | 28 -4 0 | Spring | 30–75 | 3–19 | Peat moss II | 6-13 | 37–60 | I+0 | | |
| P. nigra | 0 | Fall | 50–60 | 13–19 | Peat moss | 6-13 | 60–65 | 2+0, 2+1, 2+2 | | |
| J | 35-45 | Spring | _ | _ | _ | _ | _ | _ ` ` | | |
| P. palustris | 0 | Spring | 15 | Press | Pine straw | _ | 75 | 1+0 | | |
| P. þinaster | 0 | Spring | 30 | 6–13 | _ | _ | | 1+0 | | |
| P. ponderosa | | -1 0 | | | | | | | | |
| var. ponderosa | 28-60 | Spring | 25-46 | 6–10 | None | _ | 48-80 | 1+0, 2+0, 3+0, | | |
| van ponderosa | | -Fr6 | | | | | | 1+1, 1+2 | | |
| var. scopulorum | 20-30 | Spring | 35-40 | 3–6 | None | _ | 70 | 1+0, 2+0 | | |
| vai. scopulorum | 0 | Fall or | 50–65 | 13 | None | _ | 70 | 1+2, 2+1, 2+2 | | |
| | · | spring | 30-03 | | TAOTIC | | , 0 | 1 . 2, 2 . 1, 2 . 2 | | |
| P. pungens | 0 | Fall or | 20-33 | 6–13 | Straw | | 19–28 | I+0, 2+0 | | |
| r. pungens | U | | 20-33 | 0-13 | Straw | _ | 17-20 | 110, 210 | | |
| P. radiata | 35–45 | spring Spring | 25–75 | 3–19 | Peat moss II | 6–13 | 34–70 | 1+0 | | |
| | | Spring Fall or | | | | 0-13 | | 2+0, 3+0, 2+1, | | |
| P. resinosa | 0 | | 30–50 | 6–10 | None | _ | 65–80 | | | |
| D 1 - | ^ | spring | 20.25 | D | C I | , | | 2+2 | | |
| P. rigida | 0 | Spring | 30–35 | Press | Sand | 3 | 20 25 | 2+0 | | |
| P. roxburghii | 0 | Spring | | 3–13 | _ | | 30–35 | 1+1, 2+1 | | |
| P. strobus | 0 | Fall | 20–50 | 16, or | Sawdust, or | 3–6 | 55–85 | 2+0, 3+0, 2+1, | | |
| | 30 | Spring | | Press | wood fiber | | | 2+2 | | |
| P. sylvestris | 0 | Fall | 30–60 | 3–13 | Peat moss II | 6–13 | 25–70 | 1+0, 2+0, 2+1, | | |
| | 2–60 | Spring | _ | _ | _ | _ | _ | 2+2 | | |
| P. taeda | 30–60 | Spring | 40 | Press | Pine straw | _ | 60 | 1+0 | | |
| P. thunbergiana | 0 | Fall or spring | 50–100 | 3 | Burlap or straw in winter | _ | 31 | 2+0, 1+1 | | |
| P. virginiana | 0 | Fall | 30–35 | 6 or | Sand, pine | 6–13 | 63–90 | 1+0, 2+0 | | |
| , 8 | 14 | Spring | 55 55 | press | Needles or | _ | | _ | | |
| | | | | | sawdust | | | | | |
| P. wallichiana | 0 | Fall | cast | 13 | None | _ | 46 | + , + + | | |
| | 15–20 | Spring | _ | | _ | _ | _ | _ | | |
| P. washoensis | 60 | Spring | 25-30 | 6-10 | None | _ | 50–80 | I+0, 2+0 | | |

Sources: Claveria (1953), Derr (1955), Goor (1955), Heit (1968a), Krugman and Jenkinson (1974), Letourneux (1957), Magini and Tulstrup (1955), NBV (1946), Schubert and Adams (1971), Shoulders (1961), Stoeckeler and Jones (1957), Stoeckeler and Rudolf (1956), Stoeckeler and Slabaugh (1965), Troup (1921), Veracion (1964, 1966).

^{*} Seeds were chilled in a moist medium at 0.5 to 5 °C.

[†] Multiply number per square foot by 10.758 to convert to number per square meter.

[‡] The word "press" indicates that seeds were pressed flush to the soil surface.

[§] Type of planting stock codes the number of growing seasons and transplant operations for seedlings in the nursery: 1+0 stock is lifted and shipped to the field for outplanting after I nursery growing season, and 2+0 stock, after 2 seasons; I+1 stock is transplanted after its first growing season and shipped to the field after its second season.

II Mulch was not always used.

losses to birds and rodents, and they must be delayed until the soils are cold enough to prevent germination in fall and avoid winter freeze damage and mortality of germinants.

Seeds can be drill-sown or broadcast by hand or machine, but mechanized nurseries drill-sow in prepared seedbeds because it is most efficient and economical (Thompson 1984). Quantity of seeds sown per unit area of nursery bed varies with species, seed size, expected germination and emergence percentages, and the target seedling density, that is, stems per unit bed area. Sowing density controls seedling density, which markedly affects both the size and vigor of seedlings and transplants. Target density depends on species and stock type, on when seedlings are to be lifted and on whether they are to be transplanted.

Seeds are sown at rates that are selected to produce from 160 to 800 seedlings/m² (15 to 75/ft²). Higher seedling survivals are obtained when medium and lower densities are used. Most nurseries sow seeds at slightly higher densities if the seedlings are to be grown in transplant beds for 1 or 2 additional years, and higher sowing densities are used for 1+0 than for 2+0 seedlings. Sowing densities range from 61 to 610 g of seeds/10 m² (2 to 20 oz/100 ft²) of bed, depending on species, nursery, and seedlot. To produce 2+0 planting stock of western white pine, for example (Krugman and Jenkinson 1974), one western nursery drill-sows 115 seeds/m (35/ft) in rows spaced 9 cm (3 $^{1}/_{4}$ in) apart to get 1,290 seedlings/m² (120/ft²), whereas another drill-sows 60 seeds/m (18/ft) in rows spaced 15 cm (6 in) apart to get 375 seedlings/m² (35/ft²). Experience is the ultimate guide to sowing density for a given species and seed source in a particular nursery situation. Seed germination in the nursery has varied from just 20 to 85% of that obtained in laboratory tests. On average, 55% of the seeds germinated in nursery beds, with a range of 19 to 90%, have yielded acceptable seedlings.

At sowing time, seeds are drilled or pressed firmly into the soil and then uniformly covered with 3 to 19 mm ($^{1}/_{8}$ to 3/4 inch) of soil, sand, or other mulch, with depth depending on seed size and the nursery (table 11). Fall-sown seeds are set slightly deeper than spring-sown seeds to protect them against frost heaving and wind erosion. For large-seeded pines such as whitebark and sugar pines and singleleaf piñyon, seeds may be covered to a depth of 13 mm ($\frac{1}{2}$ inch). Seeds of small-seeded pines require the least covering. Seeds of the southern pines—such as shortleaf, slash, longleaf, loblolly, and Virginia pines—are pressed into the soil surface and covered with burlap or chopped pine straw. Mulching protects seeds against rain displacement, helps protect against predations by birds, and slows evaporative loss of soil moisture. Seeds of shore, Rocky Mountain lodgepole, Japanese red, and Japanese black pines are typically sown 3 mm ($^{1}/_{8}$ in) deep, and seeds of jack, Canary Island, and western white pines as well piñyon, 6 mm ($^{1}/_{4}$ in) deep. Sowing seeds deeper than advised is to be avoided, because deep sowing at best delays and often disables seedling emergence.

Germination of most pines is completed 10 to 50 days after spring-sowing. Pretreated dormant seeds of certain lots of whitebark, Swiss stone, Balkan, and southwestern white pines, however, have taken from several months to a year to germinate after sowing (Krugman and Jenkinson 1974).

Fungicides are often needed during and after seedling emergence to limit damping-off in most nurseries, and both insecticide and fungicide sprays are needed during the growing season to control insects and foliar diseases. Repeated nursery applications of fungicides are needed to control fusiform rust (*Cronartium quercuum* (Bark.) Miy. ex Shirai f. sp. *fusiforme* Bards. et Snow) on slash and loblolly pines and brown spot (*Scirrhia acicola* (Dearn.) Sigg.) on longleaf pines in southern United States, and to control sweetfern blister rust (*Cronartium comptoniae* Arth.) on jack, ponderosa, and Scots pines in the Great Lakes region (Krugman and Jenkinson 1974).

Transplants and older planting stock types are generally recommended for more difficult planting sites (table 11). In the Great Lakes regions and the prairie-plains, stock types used for jack pine are 1+0 or $1+\frac{1}{2}$ for usual sites; 1+1 or 2+0 for tough sites; and 1+2, 2+1, or 2+2 for windbreaks. Stock types used for most white pines are 2+0 and 3+0, or 2+1 and 2+2 transplants.

Pines are also routinely grown in specialized container nurseries. In general, seeds are sown or new germinants are transplanted in containers filled with a standard rooting medium or soil mix, partial shade is provided during seed germination and seedling establishment phases, and seedlings are cultured for 1 growing season before planting. Care must be taken not to grow pines in too small containers for prolonged times, as they become rootbound and grow poorly after planting. Container-grown longleaf pine has performed exceptionally well in the South (Brissette and others 1991), and this species is now widely regenerated with container stock. A vast literature details every aspect of container stock production which is fully captured in the 6 current volumes in the Container Tree Nursery Manual (Agric. Handbk. 674) (Landis and others 1989, 1990a&b, 1992, 1994, 1999). An updated directory of forest tree nurseries in the United States indicates their ownership (private, industry, state, federal, and other), location by state, stock offered (bareroot, container, rooted cuttings), and amount shipped in fall 1992-spring 1993 (Okholm and Abriel 1994).

All pines can be vegetatively propagated by rooting or grafting (Krugman and Jenkinson 1974; O'Rourke 1961; Ticknor 1969). Rooting success for most pines, however, decreases rapidly when scions are taken from trees older than 5 years. A few, such as Monterey, knobcone, Japanese red, and Japanese black pines, are relatively easy to root, but only Monterey pine is widely propagated by rooting cuttings under nursery and greenhouse conditions (Thulin and Faulds 1968). Considerable progress has been made in the last 20

years, but for many species, production costs for vegetative propagules still cannot compete with seedling production (Greenwood and others 1991). Selected trees of many pines are cloned by rooting cuttings. Grafting is routinely used to propagate rare materials and to clone selected superior forest trees, particularly in orchards designed to supply genetically improved seeds for intensive forest management programs (Krugman and Jenkinson 1974).

References

- Allen R, Wardrop AB. 1964. The opening and shedding mechanism of the female cones of Pinus radiata. Australian Journal of Botany 12: 125-134.
- Altman PL, Dittmer DS. 1962. Biological handbook of growth. Washington, DC: Federation American Society Experimental Biology, 608 p. Andreev VN. 1925. Pinus peuce Griseb. [in Russian]. In: Dendrology. Volume
- I, Gymnosperms. Kiev: Ukraine State Printing Office: 96
 Andresen JW. 1963. Germination characteristics of *Pinus rigida* seed borne
- in serotinous cones. Broteria 32(3/4): 151-178.
- Andresen JW. 1965. Stratification of seed of Pinus strobiformis. Tree Planters' Notes 72: 5-7
- Asakawa S. 1957. Studies on hastening germination of the seeds of fiveleaved pines [in Japanese]. Government Forest Experiment Station, Meguro (Tokyo) Bulletin 100: 41–54.
- AOSA [Association of Official Seed Analysts], 1965. Rules for testing seeds. Proceedings Association of Official Seed Analysts 54(2): 12-112.
- AOSA [Association of Official Seed Analysts]. 1996. Rules for testing seeds. Journal of Seed Technology 16(3): I-II3.
- Bailey DK. 1970. Phytogeography and taxonomy of *Pinus* subsection Balfourianae. Annals Missouri Botanical Garden 57: 210–249.
- Bailey LH. 1939. The standard cyclopedia of horticulture. New York: , Macmillan. 3 vol., 3639 p.
- Baker JB, Langdon OG. 1990. Pinus taeda L., loblolly pine. In: Burns RM, Honkala BH, tech. coords. Silvics of North America. Volume 1, Conifers.
- nett JP. 1969. Long-term storage of longleaf pine seeds. Tree Planters' Notes 20(2): 22–25. Barnett JP. 1969.
- Barnett JP. 1970. Flotation in ethanol affects storability of spruce pine seeds. Tree Planters' Notes 21(4): 18-19.
- Barnett JP. 1976. Cone and seed maturation of southern pines. Res. Pap. SO-122, New Orleans: USDA Forest Service, Southern Forest Experiment Station, II p.
- Barnett JP. 1979. An easy way to measure cone specific gravity. In: Karrfalt RP, comp. Proceedings, Seed Collection Workshop; 1979 May 16–18; Macon, GA. SA-TP-8. Atlanta: USDA Forest Service, State and Private Forestry: 21-23.
- Barnett JP, McLemore BF. 1967a. Improving storage of spruce pine seed. Tree Planters' Notes 18(2): 16
- Barnett JP, McLemore BF. 1967b. Study of spruce pine cone maturity and seed yield. Tree Planters' Notes 18(2): 18.
- Barnett JP, Vozzo JA. 1985. Viability and vigor of slash and shortleaf pine seeds after 50 years of storage. Forest Science 31: 316-320.
- Barton LV. 1930. Hastening the germination of some coniferous seeds. American Journal of Botany 17: 88–115.
- s CG. 1930. The production, extraction, and germination of lodgepole pine seed. Tech. Bull. 191. Washington, DC: USDA. 92 p. Bates CG. 1930.
- Belcher EW Jr. 1984. Seed handling. In: Southern pine nursery handbook. Atlanta: USDA Forest Service, Region 8: 5.1-5.29.
- Belcher EW Jr, Loman BJ. 1982. Energy considerations in cone drying. Tree Planters' Notes 33(4): 31-34.
- Bevege Dl. 1965. An investigation of cone and seed maturity of slash pine in southern Queensland. Australian Forests 29(3): 135–148.
- Bonner FT, 1986. Cone storage and seed quality in eastern white pine (Pinus strobus L.). Tree Planters' Notes 37(4): 3-6.
- Bonner FT. 1990. Storage of seeds: potential and limitations for germplasm conservation. Forest Ecology and Management 35: 35-43.
- Bonner FT. 1991. Seed management. In: Duryea ML, Dougherty PM, eds. Forest regeneration manual. Dordrecht, The Netherlands: Kluwer Academic Publishers: 51-53.
- Bonner FT. 1997. Personal communication, Starkville, MS: USDA Forest Service, Southern Research Station.
- Bonner FT, Vozzo JA. 1986a. Seed quality of loblolly pine in the net collection system [unpublished report, FS-SO-1108-1.4]. Starkville, MS: USDA Forest Service, Southern Forest Experiment Station.

- Bonner FT, Vozzo JA. 1986b. Evaluation of tree seeds by electrical conductivity of their leachate. Journal of Seed Technology 10: 142-150.
- Bonner FT, Vozzo JA, Elam WW, Land SB Jr. 1994. Tree seed technology training course. Instructor's manual. Gen. Tech. Rep. SO-106. New Orleans: USDA Forest Service, Southern Forest Experiment Station.
- Boskok TE. 1970. Seed maturation period in Pinus brutia, Picea orientalis and Abies bornmuelleriana [in Turkish]. Orman Arastirma Enstitusa Tek. Bulteria 42: LL-64
- Boyer WD. 1990. Pinus palustris Mill., longleaf pine. In: Burns RM, Honkala BH, tech. coords. Silvics of North America. Volume 1, Conifers. Agric. Handbk. 654. Washington, DC: USDA Forest Service: 405–412.
- Bramlett DL. 1990. Pinus serotina Michx., pond pine. In: Burns RM, Honkala BH, tech. coords. Silvics of North America. Volume 1, Conifers. Agric. Handbk. 654. Washington, DC: USDA Forest Service: 470-475.
- Brendemuehl RH. 1990. demuehl RH. 1990. *Pinus clausa* (Chapm. ex Engelm.) Vasey ex Sarg., sand pine. In: Burns RM, Honkala BH, tech. coords. Silvics of North America. Volume 1, Conifers. Agric. Handbk. 654. Washington, DC: USDA Forest Service: 294–301.
- Brissette JC, Barnett JP, Landis TD. 1991. Container seedlings. In: Duryea ML, Dougherty PM, eds. Forest regeneration manual. Dordrecht, The Netherlands: Kluwer Academic Publishers: 117-141.
- Britton NL, Shafer JA. 1908. North American trees. New York: Henry Holt.
- 849 p.

 Brown AG, Donan JC. 1985. Variation in growth and branching characteristics of *Pinus attenuata*. Silvae Genetica 34(2/3): 100–104.
- Brown JH. 1969. Variation in roots of greenhouse grown seedlings of different Scotch pine provenances. Silvae Genetica 4(4): 111–117.
- Burdon RD, Low CB. 1991. Performance of Pinus ponderosa and Pinus jeffreyi provenances in New Zealand. Canadian Journal of Forest Research . 21: 1401–1414.
- Burns RM. 1975. Sand pine: fifth-year survival and height on prepared and unprepared sandhill sites. Res. Note SE-217. Asheville, NC: USDA
- Forest Service, Southeastern Forest Experiment Station. 5 p. Burns RM, Honkala BH, tech. coords. 1990. Silvics of North America. Volume 1, Conifers. Agric. Handbk. 654. Washington, DC: USDA Forest Service. 675 p.
- ham RZ. 1962. Geographic variability in growth of forest trees. In: Kozlowski TT, ed. Tree growth. New York: Ronald Press: 31 I 325. Callaham RZ, 1962.
- Callaham RZ. 1963. Provenance research: investigation of genetic diversity associated with geography. Unasylva 18(2/3): 73–74.
- Callaham RZ, Liddicoet AR. 1961. Altitudinal variation at 20 years in ponderosa and Jeffrey pines. Journal of Forestry 59(11): 814-820.
- Callaham RZ, Metcalf W. 1959. Altitudinal races of Pinus ponderosa confirmed. Journal of Forestry 57: 500-502
- Carlisle H, Brown AHF. 1968. Biological flora of the British Isles: Pinus sylvestris L. Journal of Ecology 56(1): 269–307
- Carter KK, Snow AG Jr. 1990. Pinus virginiana Mill., Virginia pine. In: Burns RM, Honkala BH, tech. coords. Silvics of North America. Volume 1, Conifers. Agric. Handbk. 654. Washington, DC: USDA Forest Service: 513-519.
- Cerepnin VL. 1964. The importance of Pinus sylvestris seed origin, weight, and colour in selection [in Russian], Sel. Drev. Porod v Vost, Sibiri. p.: 58-68
- Chapman HH. 1922. A new hybrid pine (*Pinus palustris* × *Pinus taeda*).
- Journal of Forestry 20: 729–734.
 Church TW Jr, Sucoff El. 1960. Virginia pine seed viable two months before natural cone opening. Res. Note 102. Radnor, PA: USDA Forest Service, Northeastern Forest Experiment Station, 4 p.
- Claveria JR. 1953. Growing Benguet pine (Pinus insularis) in Cebu Province. Philippine Journal of Forestry 9: 57–76.
 Cleary BD, Greaves RD, Hermann RK, comp. 1978. Regenerating Oregon's
- forests. Corvallis: Oregon State University Extension Service. 287 p.

- Cocozza MA. 1961. Osservazioni sul circlo riproduttivo di Pinus heldreichii Christ, var. leucodermis Ant. del monte pollino [in Italian]. Accademia Italiana di Scienze Forestalia 10: 97-110.
- Conkle MT. 1973. Growth data for 29 years from the California elevational transect study of ponderosa pine. Forest Science 19(1): 31–39.
 Conkle MT, Critchfield WB. 1988. Genetic variation and hybridization of
- ponderosa pine. In: Ponderosa pine: the species and its management. Pullman: Washington State University Cooperative Extension: 27–43.
- Cooling ENG. 1968. Fast growing timber trees of the lowland tropics. Volume 4, Pinus merkusii. Oxford, UK: Commonwealth Forestry Institute,
- Department of Forestry, 169 p. Cooling ENG, Gaussen H. 1970. In Indo China: *Pinus merkusiana* sp. nov. et non P. merkusii Jungh, et de Vriese, Travaux du Laboratoirer Forestier de Toulouse Tome 1 8(7): 1–8.

 Cram WH, Brack CGE. 1953. Performance of Scotch pine races under
- prairie conditions. Forestry Chronicles 29(4): 334-342.
- Critchfield WB. 1957. Geographic variation in Pinus contorta. Pub. 3. [Cambridge, MA]: Harvard University, Maria Moors Cabot Foundation.
- Critchfield WB. 1963. Hybridization of the southern pines in California. Pub. 22. Macon, GA: Southern Forest Tree Improvement Committee: 40-48.
- Critchfield WB. 1966a. Crossability and relationships of the California bigcone pines. Res. Pap. NC-6. St. Paul: USDA Forest Service, North Central Forest Experiment Station; 36-44.
- Critchfield WB, 1966b. Phenological notes on Latin American *Pinus* and *Abies*. Journal of the Arnold Arboretum 47(4): 313–318.
- Critchfield WB. 1977. Hybridization of foxtail and bristlecone pines. Madroño 24(4): 193-211.
- Critchfield WB. 1980. Genetics of lodgepole pine. Res. Pap. WO-37. Washington, DC: USDA Forest Service. 57 p.
- Critchfield WB. 1984. Crossability and relationships of Washoe pine. Madroño 31(3): 144-170.
- Critchfield WB, Allenbaugh GL. 1965. Washoe pine on the Bald Mountain
- Range, California, Madroño 18(2): 63–64.
 Critchfield WB, Krugman SL. 1967. Crossing the western pines at Placerville, California. University of Washington Arboretum Bulletin 30(4): 78-81, 92.
- Critchfield WB, Little EL Jr. 1966. Geographic distribution of the pines of the world. Misc. Pub. 991. Washington, DC: UDSDA Forest Service. 97 p.
- Curtis JD. 1955. Effects of origin and storage method on the germinative capacity of ponderosa pine seed. Res. Note 26. Ogden, UT: USDA Forest Service, Intermountain Forest and Range Experiment Station. 5 p.
- Dallimore W, Jackson AB. 1967. A handbook of Coniferae and Gingkoaceae. 4th ed. Harrison SG, rev. New York: St. Martin's Press. 729 p
- Day RJ. 1967. Whitebark pine in the Rocky Mountains of Alberta. Forestry Chronicles 43(3): 278-282
- Debazac EF. 1964. Manuel des conifères [in French]. Nancy: Ecole Naturel Èaux Forêts. 172 p.
- Delevoy G. 1935. Note preliminaire sur l'influence de l'origine des graines chez le pin maritime [in French]. Bulletin de la Societe Centre Forestier
- Della-Bianca L. 1990. *Pinus pungens* Lamb., Table Mountain pine. In: Burns RM, Honkala BH, tech. coords. Silvics of North America. Volume 1, Conifers, Agric. Handbk. 654. Washington, DC: USDA Forest Service: 425-432.
- den Ouden P, Boom BK, 1965. Manual of cultivated conifers. The Hague:
- Martinus Nijhoff. 526 p.

 Dent TV. 1947. Seed storage with particular reference to the storage of seed of Indian forest plants. Indian Forest Record (N.S.) Silviculture 7(1): 1 - 134
- Derr HJ. 1955. Seedbed density affects longleaf pine survival and growth. Tree Planters' Notes 20: 28-29.
- Dimitroff I. 1926. Study of the seed material of *Pinus peuce* [in Bulgarian]. Annales de l'Universite de Sofia Faculte Agricultra 4: 259-306.
- Dogra PD. 1987. Forestry, environmental and tree breeding potential of Himalayan conifers. In: Pangtey YPS, Joshi SC, eds. Western Himalaya Nainital, India. Gyanodaya Prakashan 1/2: 99–120.
- Dorman KW. 1976. The genetics and breeding of southern pines. Agric. Handbk, 471, Washington, DC: USDA Forest Service, 407 p.
 Dorman KW, Barber JC. 1956. Time of flowering and seed ripening in
- southern pines. Pap. 72. Asheville, NC: USDA Forest Service, Southeastern Forest Experiment Station, 15 p.
- Dorman KW, Zobel, BJ. 1973. Genetics of loblolly pine. Res. Pap. WO-19.
- Washington, DC: USDA Forest Service. 21 p.

 Duff CE. 1928. The varieties and geographical forms of *Pinus pinaster*Soland., in Europe and South Africa, with notes on the silviculture of the species. South Africa Department of Forestry Bulletin 22-a: 1–55.

 Duffield JW. 1951. Interrelationships of the California closed-cone pines with reference to Pinus muricata D. Don [PhD thesis] Berkeley.
- with reference to Pinus muricata D. Don. [PhD thesis]. Berkeley: University of California. 114 p.
 Duffield JW. 1953. Pine pollen collections dates: annual and geographic vari-
- ation. Res. Note 85. Berkeley, CA: USDA Forest Service, California

- Forest and Range Experiment Station. 9 p.
- Duryea ML, Landis TD, eds. 1984. Forest nursery manual: production of bareroot seedlings. The Hague: Martinus Nihoff/Dr. W. Junk Publishers.
- Echols RM, Conkle MT. 1971. The influence of plantation and seed-source elevation on wood specific gravity of 20-year-old ponderosa pines. Forest Science 17(3): 388–394.
- Edwards JL. 1986. Mechanical tree shakers [unpublished paper presented at Mississippi State University/Forest Service Forest Tree Seed Shortcourse; 1986 August 12-14; Starkville, MS].
- Edwards MU. 1954–55. A summary of information on Pinus contorta. Forestry Abstracts 15: 389-396 and 16: 3-13.
- Eldridge RH, Dowden H. 1980. Susceptibility of five provenances of ponderosa pine to Dothistroma needle blight. Plant Disease 64(4): 400-401.
- Eliason El. 1942. Data from cone collections of various species in New York, Notes For, Invest. 39. Albany: New York Conservation Department.
- Eliason EJ, Hill J. 1954. Specific gravity as a test for cone ripeness with red pine. Tree Planters' Notes 17: 1–4.
- Falusi M, Calamassi R, Tocci A. 1983. Sensitivity of seed germination and seedling root growth to moisture stress in four provenances of *Pinus halepensis* Mill. Silvae Genetica 32(1/2): 4–9.
- Fenton RH, Sucoff El. 1965. Effects of storage treatments on the ripening and viability of Virginia pine seed. Res. Note NE–31. Radnor, PA: USDA Forest Service, Northeastern Forest Experiment Station. 6 p.
- Fielding JM. 1961. Provenances of Monterey and Bishop pines. Commonwealth Forestry Bureau Bulletin 38: 1–30.
- FAO [Food and Agriculture Organization]. 1993. Ex situ storage of seeds, pollen and in vitro culture of perennial woody plant species. For, Pap. . 113. Rome: FAO, 84 p.
- Forde MB. 1964. Variation in natural population of Pinus radiata in California: Part 3, cone characters and Part 4, discussion. New Zealand
- Journal of Botany 2(4): 459–485.
 Fowells HA. 1965. Silvics of forest trees of the United States. Agric. Handbk. 271. Washington, DC: USDA Forest Service. 762 p.
- Fowler DP, Dwight TW. 1964. Provenance differences in the stratification requirements of white pine. Canadian Journal of Botany 42: 669-673.
- Fowler DP, Heimburger C. 1969. Geographic variation in eastern white pine 7-year results in Ontario. Silvae Genetica 18(4): 123-129.
- Fowler DP, Lester DT. 1970. Genetics of red pine. Res. Pap. WO-8.
- Washington, DC: USDA Forest Service. 13 p.
 Frampton LJ, Rockwood DL. 1983. Genetic variation in traits important for energy utilization of sand and slash pines. Silvae Genetica 32(1/2): 18–23.
- Fritts HC. 1969. Bristlecone pine in the White Mountains of California: growth and ring-width characteristics. Tree-Ring Pap. 4. Tucson: University of Arizona Press. 44 p.
- Furnier GR, Adams WT. 1986. Geographic patterns of allozyme variation in Jeffrey pine. American Journal of Botany 73(7): 1009–1015. Gansel CR, Squillace AE. 1976. Geographic variation of monoterpene in
- cortical oleoresin of slash pine. Silvae Genetica 25(5/6): 150–154. Gardner JL, Berenson RJ. 1987. Reader's Digest atlas of the world.
- Pleasantville, NY: Reader's Digest Association. 240 p.
 Genys JB. 1966. Geographic variation in Virginia pine. Silvae Genetica 15: 72–75.
- Genys JB. 1976. Growth rates of eighty Scotch pine populations at fourteen years in Maryland, In: Proceedings, 23rd Northeastern Forest Tree Improvement Conference. Upper Darby, PA: USDA Forest Service,
- Northeastern Forest Experiment Station; 108–120.

 Genys JB, Wright JW, Forbes DC. 1974. Intraspecific variation in Virginia pine: results of a provenance trial in Maryland, Michigan, and Tennessee. Silvae Genetica 23: 99–104.
- Giertych M. 1976. Racial variation: genetics of Scots pine (Pinus sylvestris L.). Annales des Sciences Forestieres 7(3): 59–105.
- Gifford EM, Mirov NT. 1960. Initiation and ontogeny of the ovulate strobilus in ponderosa pine. Forest Science 6(1): 19–25, Giordano E. 1960. Osservazion: su alcuna provenienze italiane di *Pinus*
- halepensis [in Italian]. Centro di Sperimentale Agrie, Forest. 5: 13–43. or AY. 1955. Tree planting practices for arid areas. For. Dev. Pap. 6. Rome: Goor AY, 1955. FAO. 126 p.
- Goor AY, Barney CW. 1968. Forest tree planting in arid zones. New York: Ronald Press. 409 p.
- Graber RE. 1965. Germination of eastern white pine seed as influenced by stratification. Res. Pap. NE-36. Radnor, PA: USDA Forest Service, Northeastern Forest Experiment Station. 9 p.
- Graham RT. 1990. *Pinus monticola* Dougl. ex D. Don., western white pine. In: Burns RM, Honkala BH, tech. coords. Silvics of North America. Volume 1, Conifers. Agric. Handbk. 654. Washington, DC: USDA Forest Service: 385–394.
- Greenwood MS, Foster GS, Amerson HV. 1991. Vegetative propagation of southern pines. In: Duryea ML, Dougherty PM, eds. Forest regeneration manual. Dordrecht, The Netherlands: Kluwer Academic Publishers: 75-86.

- Griffin JR. 1962. Intraspecific variation in Pinus sabiniana Dougl. [PhD thesis]. Berkeley: University of California. 274 p.
- Griffin JR. 1964. Cone morphology in Pinus sabiniana. Journal of the Arnold Arboretum 45(2): 260-273.
- Griffin JR. 1965. Digger pine seedling response to serpentinite and non-serpentinite soil. Ecology 46(6): 801–807.

 Griffin JR. 1971. Variability of germination in Digger pine in California. Res. Note PSW-248. Berkeley, CA: USDA Forest Service, Pacific Southwest
- Forest and Range Experiment Station. 5 p. Griffin JR, Conkle MT. 1967. Early performance of knobcone and Monterey pine hybrids on marginal timber sites. Res. Note PSW-156. Berkeley, CÁ: USDA Forest Service, Pacific Southwest Forest and Range Experiment Station, 10 p.
- Griffin JR, Critchfield WB. 1976. The distribution of forest trees in California. Res. Pap. PSW-82 (reprinted with supplement). Berkeley, CA: USDA Forest Service, Pacific Southwest Forest and Range Experiment Station.
- Haasis FW, Thrupp AC. 1931. Temperature relations of lodgepole pine seed germination. Ecology 12: 728–744.
- Haller JR. 1957. Taxonomy, hybridization and evolution in Pinus ponderosa and Pinus jeffreyi [PhD thesis]. Los Angeles: University of California.
- Haller R. 1967. A comparison of the mainland and island populations of Torrey pine. In: Philbrick RN, ed. Symposium proceedings, Biology of the California Islands. Santa Barbara, CA: Santa Barbara Botanic Garden.
- Harlow WM, Harrar ES. 1950. Textbook of dendrology. 3rd ed. New York: McGraw-Hill. 555 p. Harrar ES, Harrar JG. 1946.
- Guide to southern trees. New York: Whittlesey House, McGraw-Hill. 712 p.
- Harris RW, Leiser AT, Chan FJ. 1970. Vegetation management on reservoir recreation sites [annual report]. Rep. Davis: University of California, Department of Environmental Horticulture. 17 p.

 Harry DE, Jenkinson JL, Kinloch BB. 1983. Early growth of sugar pine from
- an elevational transect. Forest Science 29: 660–669.

 Hartmann HT, Hester DE. 1968. Plant propagation: principles and practices.
- 2nd ed. Englewood Cliffs, NJ: Prentice-Hall. 702 p.
 Heit CE. 1958. The effect of light and temperature on germination of certain hard pines and suggested methods for laboratory testing Proceedings of the Association of Official Seed Analysts 48: 111–117.
- Heit CE. 1963. Balkan pine: promising new exotic conifer. American Nurseryman 118(12): 10–11, 32, 34, 36.

 Heit CE. 1964. Tips on growing healthy, vigorous conifer seedlings and transplants. New York Christmas Tree Growers Bulletin 2(1). 5 p.

 Heit CE. 1967a. Propagation from seed: 9, Fall sowing of conifer seeds.
- American Nurseryman 126(6): 10-11, 60-69
- Heit CE. 1967b. Propagation from seed: 10. Storage method for conifer seeds. American Nurseryman 126(8): 14-54 (not inclusive).
- Heit CE. 1968a. Propagation from seed: 12. Growing choice, less common pines. American Nurseryman 127(2): 14–15, 112–120.
- Heit CE, 1968b. Thirty-five year's testing of tree and shrub seeds. Journal of
- Forestry 66(8): 632–634.

 Heit CE. 1969. Propagation from seed: 19. Testing and growing Scotch pine seeds from different sources. American Nurseryman 129(7): 10–15, 110-118
- Heit CE, Eliason EJ. 1940. Coniferous tree seed testing and factors affecting germination and seed quality. Tech. Bull. 255. Geneva, NY: New York State Agricultural Experiment Station, 45 p.
- Hoff RJ. 1988. Susceptibility of ponderosa pine to the needle cast fungus Lophodermium baculiferum. Res. Pap. INT-386. Ogden, UT: USDA Forest Service, Intermountain Research Station. 6 p.
- Holst M. 1962. Seed selection and tree breeding in Canada. Tech. Note 115. Petawawa, ON: Canadian Department of Forestry, Forest Research Branch. 20 p.
- Holzer K. 1975. Genetics of Pinus cembra L. Annales Forestiere 6/5:139-158.
- Hopkins ER. 1960. Germination stimulation in Pinus pinaster. Bull. 66. Perth: Western Australia Forestry Department, 10 p.
- Hyun SH. 1962. Improvement of pines through hybridization. 13th IUFRO Proceedings, Volume 1(2): 1-2.
- ICIA [International Crop Improvement Association]. 1963. Minimum seed certification standards. International Crop Improvement Association 20:
- ISTA [International Seed Testing Association]. 1966. International rules for seed testing. Proceedings of the International Seed Testing Association 1966: 1–152.
- Iroshnikov Al, 1963. Fruit bearing of stone pine forests in the northwestern part of the eastern Sayan. In: Shimanyuk AP, ed. Fruiting of the Siberian stone pine in east Siberia. Akad. Nauk SSSR Sibirskoe Otdel 62: 98–109 [English translation TT65-50123, Springfield, VA: USDC CFSTI].

- Iroshnikov Al, Lebkov VF, Cherednikova YuS. 1963. Fruit bearing of stone pine forests of the Lena-Ilim interfluvial area. In: Shimanyuk AP, ed. Fruiting of the Siberian stone pine in east Siberia. Akad. Nauk SSSR Sibirskoe Otdel 62: 35–79 [English translation TT65-50123, Springfield, VA: USDC CFSTI].
- Isik K. 1986. Altitudinal variation in Pinus brutia Ten.: seed and seedling characteristics. Silvae Genetica 35(2/3): 58-67.
- Jacaline DV, Lizardo L. 1958. Silvical characteristics of Benguet pine (Pinus insularis Endl.). Silv. Leaflet 2. Manila: Philippines Bureau of Forestry 32 p.
- Jenkinson JL. 1974. Ponderosa pine progenies: differential response to ultra-mafic and granitic soils. Res. Pap. PSW-101. Berkeley, CA: USDA Forest Service, Pacific Southwest Forest and Range Experiment Station, 14 p.
- Jenkinson JL. 1976. Seasonal patterns of root growth capacity in western yellow pines. In: America's renewable resource potential—1975: the turning point. Proceedings, Society of American Foresters National Convention, Washington, DC: Society of American Foresters: 445–453.
- Jenkinson JL. 1977. Edaphic interactions in first-year growth of California ponderosa pine. Res. Pap. PSW-127. Berkeley, CA: USDA Forest Service, Pacific Southwest Forest and Range Experiment Station. 16 p.
- Jenkinson JL, 1980. Improving plantation establishment by optimizing growth capacity and planting time of western yellow pines. Res. Pap. PSW-154. Berkeley, CA: USDA Forest Service, Pacific Southwest Forest and Range Experiment Station, 22 p.
- Jenkinson JL. 1990. *Pinus jeffreyi* Grev. & Balf., Jeffrey pine. In: Burns RM, Honkala BH, tech. coords. Silvics of North America. Volume 1, Conifers. Agric. Handbk. 654. Washington, DC: USDA Forest Service: 359-369.
- Jenkinson JL. 1996. Genotype-environment interaction in common garden tests of sugar pine. In: Kinloch BB Jr, Marosy M, Huddleston ME, eds. Sugar pine: status, values, and roles in ecosystems. Pub. 3362. Davis: University of California, Division of Agriculture and Natural Resources: 5474.
- Jenkinson JL, McCain AH. 1993. Winter sowings produce 1–0 sugar pine planting stock in the Sierra Nevada. Res. Pap. PSW-219. Albany, CA: USDA Forest Service, Pacific Southwest Research Station. 10 p.
- Jenkinson JL, McCain AH. 1996. Improving nursery management of sugar pine in the Sierra Nevada. In: Kinloch BB Jr, Marosy M, Huddleston ME, eds. Sugar pine: status, values, and roles in ecosystems. Pub. 3362. Davis: University of California, Division of Agriculture and Natural Resources: 152-161
- Jenkinson JL, Nelson JA, Huddleston ME. 1993. Improving planting stock quality: the Humboldt experience. Gen. Tech. Rep. PSW-143. Albany, CA: ÚSDÁ Forest Service, Pacific Southwest Research Station. 219 p.
- Jones L. 1962. Recommendation for successful storage of tree seed. Tree Planters' Notes 55: 9-20.
- Storing pine seed: what are best moisture and temperature Jones L. 1966. conditions? Res. Pap. 42. Macon, GA: Georgia Forest Research
- Kamra SH. 1967. Studies on storage of mechanically damaged seed of Scots pine (Pinus sylvestris L.). Studia Forestalia Suecica 42: 1-19.
- Kamra SH. 1969. Investigations on the suitable germination duration for Pinus
- sylvestris and Pinus abies seed. Studia Forestalia Suecica 73: 1–16.

 Kamra SH, Simak M. 1968. Germination studies on Scots pine (Pinus sylvestris L.) seed of different provenances under alternating and constant temperatures. Studia Forestalia Suecica 62. 14 p.
- Karschon R. 1961. Studies in nursery practice for pines. La-Yaaran 11(1): 1-12.
- Kellison RC, Zobel BJ. 1974. Genetics of Virginia pine. Res. Pap. WO-21.
- Washington, DC: USDA Forest Service. 10 p.
 King JP. 1971. Pest susceptibility variation in Lake States jack pine seed sources. Res. Pap. NC-53. St. Paul: USDA Forest Service, North Central Forest Experiment Station, 10 p.
- Kinloch BB Jr. 1992. Distribution and frequency of a gene for resistance to white pine blister rust in natural populations of sugar pine. Canadian Journal of Botany 70: 1319-1323
- Kinloch BB Jr, Marosy M, Huddleston ME, eds. 1996. Sugar pine: status, values, and roles in ecosystems. Pub. 3362. Davis: University of California, Division of Agriculture and Natural Resource. 225 p.
- Kinloch BB Jr, Scheuner WH. 1990. Pinus lambertiana Dougl., sugar pine. In: Burns RM, Honkala BH, tech. coords. Silvics of North America. Volume 1, Conifers, Agric. Handbk. 654. Washington, DC: USDA Forest Service: 370-379
- Kmecza NS. 1970. Using tree shakers for pine cone collections in Region 5. Tree Planters' Notes 21(1): 9-11.
- Kraus JF. 1963. The Olustee arboretum. Res. Pap. SE-4. Asheville, NC: USDA Forest Service, Southeastern Forest Experiment Station. 47 p.
- Krugman SL. 1966. Artificial ripening of sugar pine seeds. Res. Pap. PSW-32. Berkeley, CA: USDA Forest Service, Pacific Southwest Forest and Range Experiment Station, 7 p.
- Krugman SL, Jenkinson JL. 1974. Pinus L., pine. In: Schopmeyer CS, tech coord. Seeds of woody plants in the United States. Agric. Handbk. 450.
- Washington, DC: USDA Forest Service: 598–638. Krüssmann G. 1960. Die Nadelgehölze. 2nd ed. Berlin: Paul Parey. 335 p. Kuser JE, Ledig FT. 1987. Provenance and progeny variation in pitch pine from the Atlantic Coastal Plain. Forest Science 33(2): 558-564.

- Lamb GN. 1915. A calendar of the leafing, flowering and seeding of the common trees of the eastern United States. US Monthly Weather Review (Suppl.) 2: 3-19.
- Landis TD, Tinus RW, McDonald SE, Barnett JP. 1989. The container tree nursery manual.Volume 4, Seedling nutrition and irrigation. Agric. Handbk. 674. Washington, DC: USDA Forest Service. 119 p.
- Landis TD, Tinus RW, McDonald SE, Barnett JP. 1990a. The container tree nursery manual. Volume 2, Containers and growing media. Agric. Handbk, 674, Washington, DC: USDA Forest Service, 88 p.
 Landis TD, Tinus RW, McDonald SE, Barnett JP. 1990b. The container tree
- nursery manual. Volume 5, The biological component: nursery pests and mycorrhizae. Agric. Handbk. 674. Washington, DC: USDA Forest Service.
- Landis TD, Tinus RW, McDonald SE, Barnett JP. 1992. The container tree nursery manual. Volume 3, Atmospheric environment, Agric. Handbk.
- 674. Washington, DC: USDA Forest Service. 145 p.
 Landis TD, Tinus RW, McDonald SE, Barnett JP. 1994. The container tree nursery manual. Volume 1, Nursery planning, development, and manage-ment. Agric. Handbk. 674. Washington, DC: USDA Forest Service. 188 p.
- Landis TD, Tinus RW, McDonald SE, Barnett JP. 1999. The container tree nursery manual. Volume 6, Seedling propagation. Agric. Handbk, 674. Washington, DC: USDA Forest Service. 167 p.
- Lantz CW, Kraus JF. 1987. A guide to southern pine seed sources. Gen. Tech. Rep. SÉ-43, Asheville, NC: USDA Forest Service, Southeastern Forest Experiment Station, 34 p.
- Larson MM. 1966. Racial variation in ponderosa pine at Fort Valley, Arizona. Res. Note RM-73. Fort Collins, CO: USDA Forest Service, Rocky Mountain Forest and Range Experiment Station. 7 p
- Lawson RE. 1990. Pinus echinata Mill., shortleaf pine. In: Burns RM, Honkala BH, tech. coords. Silvics of North America. Volume 1, Conifers. Agric.
- Handbk, 654, Washington, DC: USDA Forest Service: 316–326. LeBarron RH, Roe El. 1945. Hastening the extraction of jack pine seeds. Journal of Forestry 43: 820–821. Lebrun C. 1967. Separation of (full and empty) seeds by specific gravity
- measurement through immersion in liquids [in French]. Revue Forestiere
- Francaise 19(11): 786–789. Ledig FT, Conkle MT, 1983. Gene diversity and genetic structure in a narrow endemic, Torrey pine (Pinus torreyana Parry ex Carr.). Evolution 37:
- Ledig FT, Fryer JH. 1974. Genetics of pitch pine. Res. Pap. WO-27. Washington, DC: USDA Forest Service. 14 p.
 Leloup M. 1956. Tree planting practices in tropical Africa. For. Dev. Pap. 8.
- Letourneux C. 1957.
- Lindquist CH. 1962. Maturity of Scots pine seeds: summary report for the Forest Nursery Station. Indian Head, SK: Canadian Department of Agriculture, Résearch Branch: 20-21
- Little EL Jr. 1938a. The earliest stages of piñyon cones. Res. Note 46. USDA Forest Service, Southwestern Forest and Range Experiment Station. 4 p. Little EL Jr. 1938b. Stages of growth of piñyons in 1938. Res. Note 50.
- USDA Forest Service, Southwestern Forest and Range Experiment
- Station. 4 p. Little EL Jr. 1940. Suggestions for selection cutting of piñyon trees. Res. Note 90. USDA Forest Service, Southwestern Forest and Range Experiment Station. 3 p.
- Little EL Jr. 1941. Managing woodlands for piñyon nuts. Chronicles of Botany 16: 348-349.
- Little EL Jr. 1950. Southwestern trees: a guide to the native species of New Mexico and Arizona. Agric. Handbk. 9. Washington, DC: USDA Forest Service. 109 p. Little EL Jr. 1968. Two new pinyon varieties from Arizona. Phytologia 17(4):
- 329-342.
- Little EL Jr, Dorman KW. 1952a. Geographic differences in cone opening in
- sand pine. Journal of Forestry 50(3): 204–205.

 Little EL Jr, Dorman KW. 1952b. Slash pine (*Pinus elliottii*), its nomenclature and varieties. Journal of Forestry 50: 918–923.

 Little EL Jr, Dorman KW. 1954. Slash pine (*Pinus elliottii*) including South Florida slash pine. Pap. 36. Asheville, NC: USDA Forest Service,
- Southeastern Forest Experiment Station, 82 p. Little EL Jr, Righter Fl. 1965. Botanical descriptions of forty artificial pine hybrids. Tech. Bull. 1345. Washington, DC: USDA Forest Service. 47 p.
- Little S. 1941. Calendar of seasonal aspects for New Jersey forest trees. Forest Leaves 31(4): 1-2, 13-14.
- Little S. 1959. Silvical characteristics of pitch pine (Pinus rigida). Pap. 119. Radnor, PA: USDA Forest Service, Northeastern Forest Experiment
- Station. 22 p.
 Little S. 1969. Local seed sources recommended for loblolly pine in Maryland and shortleaf pine in New Jersey and Pennsylvania. Res. Pap. NE-134. Radnor, PA: USDA Forest Service, Northeastern Forest Experiment Station. 16 p.

- Little S, Garrett PW. 1990. Pinus rigida Mill. pitch pine. In: Burns RM, Honkala BH, tech. coords. Silvics of North America. Volume 1, Conifers. Agric. Handbk. 654. Washington, DC: USDA Forest Service: 456-462.
- Lizardo L. 1950. Benguet pine (Pinus insularis Endl.) as a reforestation crop. Philippine Journal of Forestry 7(1/4): 43–60. Lohrey RE, Kossuth SV. 1990. *Pinus elliottii* Engelm., slash pine. In: Burns RM,
- Honkala BH, tech. coords. Silvics of North America. Volume 1, Conifers. Agric. Handbk, 654, Washington, DC: USDA Forest Service: 338–347.
- Loiseau J. 1945. Les arbres et la forêt [in French]. Volume 1. Paris: Vigot Freres, 204 p.
- Loock EEM. 1950. The pines of Mexico and British Honduras. Bull. 35. Pretoria: Union of South Africa, Department of Forestry. 244 p.
- Lotan JE, Critchfield WB. 1990. Pinus contorta Dougl. ex Loud., lodgepole pine. In: Burns RM, Honkala BH, tech. coords. Silvics of North America. Volume 1, Conifers. Agric. Handbk. 654. Washington, DC: USDA Forest Service: 302-315.
- Lowman BJ, Landis TD, Zensen F, Holland BJ. 1992. Bareroot nursery equipment catalog. Proj. Rep. 9224-2839-MTDC. Missoula, MT: USDA Forest Service, Missoula Technology and Development Center. 198 p.
- Luckhoff HA. 1964. Natural distribution, growth, and botanical variation of Pinus caribaea and its cultivation in South Africa. Annals of the University of Stellinbosch (A) 39(1): I-160.
- Magini E. 1955. Conditions of germination of Aleppo and Italian stone pines [in Italian]. Italia Forestale e Montana 10(3): 106–124.
- Magini E, Tulstrup NP. 1955. Tree seed notes. For. Dev. Pap. 5. Rome: FAO. 354 p.
- Malac BF. 1960. More on stratification of pine seed in polyethylene bags. Tree Planters' Notes 42: 7-9.
- Mastrogiuseppe RJ. 1968. Geographic variation in foxtail pine. Prog. Rep. Placerville, CA: USDA Forest Service, Pacific Southwest Forest and Range Experiment Station, Institute of Forest Genetics. 15 p.
- McDonald PM, Laacke RJ. 1990. *Pinus radiata* D. Don, Monterey pine. In: Burns RM, Honkala BH, tech. coords. Silvics of North America. Volume I, Conifers. Agric. Handbk. 654. Washington, DC: USDA Forest Service: 433-441.
- McIntyre AC. 1929. A cone and seed study of the mountain pine (Pinus pungens Lambert). American Journal of Botany 16: 402-406.
- McLemore BF, 1961a. Hila of full and empty longleaf pine seeds are distinguishable. Forest Science 7: 246.
- McLemore BF. 1961b. Storage of longleaf pine seed. Tree Planters' Notes 47: 15-19
- McLemore BF, 1965. Pentane flotation for separating full and empty longleaf pine seeds. Forest Science 11: 242–243.

 McLemore BF, Barnett JP. 1967. Effective stratification of spruce pine seed. Tree Planters' Notes 18(2): 17–18.

 McLemore BF, Czabator FJ. 1961. Length of stratification and germination
- of loblolly pine seed. Journal of Forestry 58: 267–269. Meeuwig RO, Budy JD, Everett RL. 1990. *Pinus monophylla* Torr. & Frem.,
- singleleaf pinyon. In: Burns RM, Honkala BH, tech. coords. Silvics of North America. Volume 1, Conifers. Agric. Handbk. 654. Washington, DC: USDA Forest Service: 380-384.
- Mergen F. 1963. Ecotypic variation in *Pinus strobus* L. Ecology 44: 716–727. Mikhalevskaya OB. 1960. The biology of *Pinus pumila* Rgl. in Kamchatka [in Russian]. Nauchnye Doklady Vysshei Shkoly, Biologicheskie Nauki 3: 136–141.
- Miller H, Lemmon PE. 1943. Processing cones of ponderosa pine to extract, dewing, and clean seed. Journal of Forestry 41(12): 889–894.
- Mirov NT. 1936. A note on germination methods for coniferous species.
 Journal of Forestry 34(7): 719–723.
 Mirov NT. 1946. Viability of pine seed after prolonged cold storage. Journal of Forestry 44(3): 193–195.
 Mirov NT. 1962. Photographic and flowering of pine Forest Science 2:
- Mirov NT. 1956. Photoperiod and flowering of pine. Forest Science 2: 328-332.
- ov NT. 1962. Phenology of tropical pines. Journal of the Arnold Arboretum 43(2): 218–219. Mirov NT. 1962.
- Mirov NT. 1967. The genus *Pinus*. New York: Ronald Press. 602 p. Moran GF, Bell JC, Eldridge KG. 1988. The genetic structure and the conservation of the five natural populations of *Pinus radiata*. Canadian Journal of Forest Research 18:506–514.
- Müller KM. 1932. *Pinus peuce*, the Macedonian white pine as a substitute for *Pinus strobus*. Blister Rust News 16(3) Suppl.: 62–70.
- Namkoong G, Conkle MT. 1976. Time trends in genetic control of height growth in ponderosa pine. Forest Science 22(1): 2–12.
- Nather H. 1958. Germination of Swiss stone pine seed [in German]. Centralblatt für das Gesamte Forstwesen 75(1): 161–170.
- NBV [Nederlandsche Boschbouw Vereeniging]. 1946. Boomzaden: handleiding inzake het oogsten, behandelen, bewaren en uitzaaien van boomzaden [in Dutch]. Wageningen, The Netherlands: Ponsen and Looijen, 171 p.
- Newcomb GB. 1962. Geographic variation in Pinus attenuata Lem. [PhD thesis]. Berkeley: University of California. 190 p.

- Niebling CR, Conkle MT. 1990. Diversity of Washoe pine and comparisons with allozymes of ponderosa pine races. Canadian Journal of Forest Research 20: 298-308.
- Nyman B. 1963. Studies on the germination in seeds of Scots pine. Studia Forestalia Suecica 2: 1–164. Ohmasa M. 1956. Tree planting practices in temperate Asia: Japan. For. Dev.
- Pap. 10. Rome: FAO. 156 p.

 Okholm DJ, Abriel RD. 1994. Directory of forest and conservation tree nurseries in the United States. R6-CP-TP-02-94. Portland, OR: USDA Forest Service, Pacific Northwest Region, State and Private Forestry. 99
- Old KM, Libby WJ, Russell JH, Eldridge KG. 1986. Genetic variability in susceptibility of Pinus radiata to western gall rust. Silvae Genetica 35(4):
- Oliver WW, Ryker RA. 1990. Pinus ponderosa Dougl. ex Laws., ponderosa pine. In: Burns RM, Honkala BH, tech. coords. Silvics of North America. Volume 1, Conifers. Agric. Handbk. 654. Washington, DC: USDA Forest
- Service: 413–424, O'Rourke FLS. 1961. The propagation of pines. Proceedings of the International Plant Propagator's Society 11: 16-22
- Otter FL. 1933. Idaho's record trees. Idaho Forester 15: 37–39.
- Panetsos KP. 1986. Genetics and breeding in the group halepensis. Foret Mediteranienne 7(1): 5–13.
 Pearson GA. 1931. Forest types in the Southwest as determined by climate
- and soil. Tech. Bull. 247. Washington, D.C.: USDA. 144 p.
 Posey CE, McCullough RB. 1969. Tenth year results of a shortleaf pine seed
- source study in Oklahoma. Oklahoma Agricultural Experiment Station Bulletin B-668: I-14.
- Powers RF. 1990. Pinus sabiniana Dougl., Digger pine. In: Burns RM, Honkala BH, tech. coords. Silvics of North America. Volume 1, Conifers. Agric. Handbk, 654. Washington, DC: USDA Forest Service: 463–469.
 Poynton RJ. 1961. A guide to the characteristics and uses of trees and
- shrubs quoted in the price list of the Forest Department, Republic of South Africa Bulletin 39: 1-50.
- Pravdin LF. 1963. Selection and seed production of the Siberian stone pine. In: Shimanyuk AP, ed. Fruiting of the Siberian stone pine in east Siberia. Akad. Nauk SSSR Sibirskoe Otdel 62: I-20 [English translation TT65-50123. Springfiled, VA: USDC CFSTI]. din LF. 1964. Scots pine variation, intraspecific taxonomy and selection.
- Pravdin LF. 1964. Acad. Nauk SSSR. 208 p. [English translation TT69-55066. Springfield, VA: USDC CFSTI]
- Pravdin LF, Iroshnikov Al. 1982. Genetics of Pinus sibirica Du Tour, P. koraiensis Sieb et Zucc., and P. pumila Regel. Annales Forestieres 9/3: 79–123.
- Rafn J. 1915. The testing of forest seeds during 25 years, 1887–1912. Copenhagen: Langkjaers Bogtrykkeri. 91 p.
- Read AD. 1932. Notes on Arizona pine and Apache pine. Journal of Forestry 30: 1013-1014.
- Read RA. 1971. Scots pine in eastern Nebraska: a provenance study. Res. Pap. RM-78. Fort Collins, CO: USDA Forest Service, Rocky Mountain Forest and Range Experiment Station. 13 p.
- Read RA. 1976. Austrian (European black) pine in eastern Nebraska: a provenance test. Res. Pap. RM–180. Fort Collins, CO: USDA Forest Service, Rocky Mountain Forest and Range Experiment Station. 8 p.
- Read RA. 1980. Genetic variation in seedling progeny of ponderosa pine provenances. For. Sci. Monogr. 23. Washington, DC: Society of American Foresters, 59 p.
- Read RA. 1983. Ten-year performance of ponderosa pine provenances in the Great Plains of North America. Res. Pap. RM-250. Fort Collins, CO: USDA Forest Service, Rocky Mountain Forest and Range Experiment Station, 17 p.
- Read RA, Sprackling JA. 1981. Hail damage variation by seed source in a ponderosa pine plantation. Res. Note RM-410. Fort Collins, CO: USDA Forest Service, Rocky Mountain Forest and Range Experiment Station.
- Rehder A. 1940. Manual of cultivated trees and shrubs hardy in North America. 2nd ed. New York: Macmillan. 996 p.
- Rehfeldt GE. 1979. Ecotypic differentiation in populations of Pinus monticola in north Idaho: myth or reality? American Naturalist 114: 627-636.
- Rehfeldt GE. 1986a. Adaptive variation in Pinus ponderosa from Intermountain regions: I. Snake and Salmon River basins. Forest Science 32(1): 79-92.
- Rehfeldt GE. 1986b. Adaptive variation in Pinus ponderosa from Intermountain regions: 2. Middle Columbia River system, Res. Pap. INT-373. Ogden, UT: USDA Forest Service, Intermountain Forest and Range Experiment Station. 9 p. Rehfeldt GE, Hoff RJ, Steinhoff RJ. 1984. Geographic patterns of genetic
- variation in Pinus monticola. Botanical Gazette 145: 229-239.
- Resch T. 1974. Essai de description morphologique des races majeours de Pinus pinaster [in French]. Annales de Recherche Forestiere du Maroc
- Rohmeder E, Loebel H. 1940. Keimversuche mit Zirbelkiefer [in German]. Forstwissenschaft Centralblatt 62: 25-366.

- Ronco FP Jr. 1990. Pinus edulis Engelm., pinyon. In: Burns RM, Honkala BH, tech. coords. Silvics of North America. Volume 1, Conifers. Agric. Handbk, 654, Washington, DC: USDA Forest Service: 327–337.
- Rossi E. 1929. Sulla germinabilita de seme di Pinus maritima in rapporto alla temperatura [in Italian]. Istituto Botanica R. Univ. Pavia Atti., Series IV 1: 107-115.
- Rudolf PO. 1990. Pinus resinosa Ait., red pine. In: Burns RM, Honkala BH, tech. coords. Silvics of North America. Volume 1, Conifers. Agric. Handbk, 654. Washington, DC: USDA Forest Service: 442–455
- Rudolph TD, Laidly PR. 1990. Pinus banksiana Lamb., jack pine. In: Burns RM, Honkala BH, tech. coords. Silvics of North America. Volume 1, Conifers. Agric. Handbk. 654. Washington, DC: USDA Forest Service: 280-293.
- Rudolph TD, Schoenike RE, Schantz-Hansen T. 1959. Results of one-parent progeny tests relating to the inheritance of open and closed cones in jack pine. For. Note 78. St. Paul: University of Minnesota. 2 p. Rudolph TD, Yeatman CW. 1982. Genetics of jack pine. Res. Pap. WO-38.
- Washington, DC: USDA Forest Service. 60 p.
 Sargent CS. 1905. Manual of the trees of North America. New York:
- Houghton Mifflin. 826 p.
- Sargent CS. 1965. Manual of trees of North America (exclusive of Mexico). 2nd ed. New York: Dover, 934 p. Savory BH. 1962. The taxonomy of *Pinus khasya* (Royle) and *Pinus insularis*
- (Endlicher). Empire Forestry Review 41(1): 67-80.
- Scharpf RF, Kinloch BB, Jenkinson JL. 1992. One seed source of Jeffrey pine shows resistance to dwarf mistletoe. Res. Pap. PSW-207. Berkeley, CA:
- USDA Forest Service, Pacific Southwest Research Station. 8 p. Schmitt D, Namkoong G. 1965. Pine species in the Harrison Experimental Forest Arboretum, Res. Pap. SO-18. New Orleans: USDA Forest Service, Southern Forest Experiment Station, 18 p.
- Schubert GH. 1952. Germination of various coniferous seeds after cold storage. Res. Note 83. Berkeley, CA: USDA Forest Service, California
- Forest and Range Experiment Station. 7 p. Schubert GH. 1955. Effect of ripeness on the viability of sugar, Jeffrey, and ponderosa pine seed. Society of American Foresters Proceedings 55: 67-69.
- Schubert GH, Adams RS. 1971. Reforestation practices for conifers in California. Sacramento: California Department of Conservation, Division of Forestry. 359 p.
- Schubert GH, Heidmann LJ, Larson MM. 1970. Artificial reforestation practices for the Southwest, Agric. Handbk. 370. Washington, DC: USDA
- Forest Service. 25 p.
 Sen Gupta JN. 1936. Seed weights, plant percents, etc., for forest plants in India. Indian Forest Records Silviculture 2(5): 175–221. Shafiq Y, Omer H. 1969. The effect of stratification on germination of *Pinus*
- brutia seed. Mesopotamian Agriculture 4: 96-99.
- Shaw GR. 1914. The genus *Pinus*. Pub. 5. Boston: Arnold Arboretum. 96 Sherry SP. 1947. The potentialities of genetic research in South African The genus Pinus. Pub. 5. Boston: Arnold Arboretum. 96 p. forestry. Pretoria: Department of Forestry. 11 p.
- Shoulders E. 1961. Effect of nurserybed density on loblolly and slash pine
- seedlings, Journal of Forestry 59: 576–579.
 Simak M. 1984. A method for removal of filled-dead seeds from a sample of *Pinus contorta*. Seed Science and Technology 12: 767–775.
- Simak M, Ohba K, Suszka B. 1961. Effect of X-irradiation on seeds of different weight from individual trees of Scots pine (Pinus sylvestris L.). Botaniska Notiser 114(3): 300-312.
- Skilling DD. 1990. Pinus sylvéstris L., Scotch pine. In: Burns RM, Honkala BH, tech. coords. Silvics of North America. Volume 1, Conifers. Agric.
- Handbk, 654, Washington, DC: USDA Forest Service: 489–496.
 Smith RH. 1977. Monoterpenes of ponderosa pine xylem resin in western United States. Tech. Bull. 1532. Washington, DC: USDA Forest Service. 48 p.
- Smith RH. 1981. Variation in immature cone color of ponderosa pine (Pinaceae) in northern California and southern Oregon. Madroño 28(4): <u>272–275.</u>
- Smith RH, Greene LE. 1996. Xylem monoterpenes of Pinus lambertiana. In: Kinloch BB Jr, Marosy M, Huddleston ME, eds. Sugar pine: status, values, and roles in ecosystems. Pub. 3362. Davis: University of California,
- Division of Agriculture and Natural Resources: 100–108. Smouse PE. 1970. Population studies in the genus *Pinus* L. [PhD thesis]. Raleigh: North Carolina State University. 126 p.
 Snow AG Jr. 1960. Silvical characteristics of Virginia pine. Stn. Pap. 131.
- Radnor, PA: USDA Forest Service, Northeastern Forest Experiment Station, 22 p.
- Snyder EB, Dinus RJ, Derr HJ. 1977. Genetics of longleaf pine. Res. Pap. WO–33. Washington, DC: USDA Forest Service. 24 p.
- Squillace AE, 1966. Geographic variation in slash pine. For. Sci. Monogr. 10. Washington, DC: Society of American Foresters. 56 p.
- Squillace AE, Bingham RT. 1958. Localized ecotypic variation in western white pine. Forest Science 4(1): 20-33.
- Squillace AÉ, Silen RR. 1962. Racial variation in ponderosa pine. For. Sci. Monogr. 2. Washington, DC: Society of American Foresters. 27 p.
- Steele R. 1990. Pinus flexilis James., limber pine. In: Burns RM, Honkala BH, tech. coords. Silvics of North America. Volume 1, Conifers. Agric. Handbk. 654. Washington, DC: USDA Forest Service: 348–354.

- Steinhoff RJ. 1964. Taxonomy, nomenclature, and variation within the Pinus flexilis complex [PhD thesis]. Ann Arbor: Michigan State University. 81 p.
- Steinhoff RJ. 1979. Variation in early growth of western white pine in north Idaho. Res. Pap. INT–222. Ogden, UT: USDA Forest Service,
- Intermountain Forest and Range Experiment Station, 22 p.
 Steinhoff RJ. 1981. Survival and height growth of coastal and interior western white pine saplings in north Idaho. Res. Note INT-303. Ogden, UT: USDA Forest Service, Intermountain Forest and Range Experiment Station. 3 p.
- Steinhoff RJ, Andresen JW. 1971. Geographic variation in Pinus flexilis and Pinus strobiformis and its bearing on their taxonomic status. Silvae Genetica 20(5/6): 159-167.
- Steven HM, Carlisle Á. 1959. The native pinewoods of Scotland. Edinburgh: Oliver and Boyd, 368 p.
- Stoeckeler JH, Jones GW. 1957. Forest nursery practice in the Lake States. Agric. Handbk. 110. Washington, DC: USDA Forest Service. 124 p.
- Stoeckeler JH, Rudolf PO. 1956. Winter coloration and growth of jack pine in the nursery as affected by seed source. Zeitschrift für Forstgenetika und Forstpflanzenzücht 5: 161-165.
- Stoeckeler JH, Slabaugh PE. 1965. Conifer nursery practice in the prairie-plains, Agric, Handbk, 279, Washington, DC: USDA forest Service, 93 p. Styles BT, Hughes CE. 1983. Studies of variation in Central American pines:
- 3. Notes on the taxonomy and nomenclature of the pines and related gymnosperms in Honduras and adjacent Latin American republics. Brenesia 21: 269–291. Sudworth GB. 1908. Forest trees of the Pacific slope. Washington, DC:
- USDA Forest Service. 441 p.
 Swingle CF, comp. 1939. Seed propagation of trees, shrubs, and forbs for conservation planting. SCS-TP-27. Washington, DC: USDA Soil Conservation Service, 198 p.
- Swofford TF. 1958. Stratification harmful to some loblolly and slash pine seed. Tree Planter's Notes 32: 5-6.
- Takayama Y. 1966. Studies on the seed orchard of Japanese red pine (*Pinus densiflora* Sieb. & Zucc.): I. On the 1000-seed weight of the crops from the grafted clones of Japanese red pine [in Japanese]. Journal of the Japanese Forestry Society 48(5): 199-208
- Tanaka Y. 1984. Assuring seed quality for seedling production: cone collection and seed processing, testing, storage, and stratification. In: Duryea ML, Landis TD, eds. Forest nursery manual: production of bareroot seedlings. The Hague: Martinus Nijhoff/Dr. W. Junk Publishers: 27–39
- Tauer CG, McNew RW. 1985. Inheritance and correlation of growth of shortleaf pine in two environments. Silvae Genetica 34(1): 5–11.
- Thompson BE. 1984. Establishing a vigorous nursery crop: bed preparation, seed sowing, and early seedling growth. In: Duryéa ML, Landis TD, eds. Forest nursery manual: production of bareroot seedlings. The Hague: Martinus Nijhoff/Dr.W. Junk Publishers: 41–49.
- Thompson NS. 1968. The response of pine cone scales to changes in moisture content. Holzforschung 22(4): 124-125.
- Thulin II, Faulds T. 1968. The use of cuttings in the breeding and afforestation of Pinus radiata. New Zealand Forestry Science 13(1): 66-77.
- Ticknor RL. 1969. Review of the rating of pines. Proceedings of the International Plant Propagator's Society 19: 132–137.
- Tkachenko, ME. 1939. General forestry [in Russian]. Leningrad: Goslestekhizdat. 745 p.
- Troup RS. 1921. The silviculture of Indian trees. Volume 3. Oxford, UK: Clarendon Press: 1013-1095.
- USDA Forest Service. 1948. Woody-plant seed manual. Misc. Pub. 654.
- Washington, DC: USDA FS. 416 p.

 Uyeki H. 1927. The seeds of the genus *Pinus* as an aid to the identification of species [in Korean]. Suigen Agriculture and Forestry College Bulletin 2: 1-129
- Van Haverbeke DF, 1986a. Genetic variation in ponderosa pine: a 15-year test of provenances in the Great Plains. Res. Pap. RM-265. Fort Collins, CO: USDA Forest Service, Rocky Mountain Forest and Range
- Experiment Station. 16 p.

 Van Haverbeke DF. 1986b. Twenty-year performance of Scotch, European black (Austrian), red, and jack pines in eastern Nebraska. Res. Pap. RM-267. Fort Collins, CO: USDA Forest Service, Rocky Mountain
- Forest and Range Experiment Station. 14 p.

 Van Haverbeke DF. 1990. *Pinus nigra* Arnold., European black pine. In: Burns RM, Honkala BH, tech. coords. Silvics of North America. Volume 1, Conifers. Agric. Handbk. 654. Washington, DC: USDA Forest Service: 395-404.
- Veracion VP. 1964. Correlation of cone size and weight with the numbers, size and weight of seeds of Benguet pine (Pinus insularis Endl.). Occ. Pap. 16. Manila: Philippines Bureau of Forestry. 11 p.
- Correlation of the size of seeds to the germination and Veracion VP. 1966. early growth of Benguet pine (Pinus insularis Endl.). Occ. Pap. 26. Manila: Philippines Bureau of Forestry. 7 p.
- Vidacovic M. 1991. Conifers: morphology and variation. Zagreb, Croatia:
- Graficki Zavod Hrvatske. 755 p.
 Vines RA. 1960. Trees, shrubs, and woody vines of the Southwest. Austin: University of Texas Press. I 104 p.

- Wahlenberg WG. 1946. Longleaf pine. Washington, DC: Charles Lathrop Park Forestry Foundation, 429 p.

- Wakeley PC. 1954. Planting the southern pines. Agric. Monogr. 18.
 Washington, DC: USDA Forest Service. 233 p.
 Wakeley PC, Barnett JP. 1968. Viability of slash and shortleaf pine seed stored for 35 years. Journal of Forestry 66: 840–841.
 Wang BSP. 1973. Collecting, processing, and storing tree seed for research use. In: Proceedings, IUFRO Symposium on Seed Processing; Bergen, Norway. Volume I, paper 17. 12 p.
- Wang CW. 1977. Genetics of ponderosa pine. Res. Pap. WO-34. Washington, DC: USDA Forest Service. 24 p.
- Wappes L. 1932. Wald und Holz, ein Nachschlagebuch für die Praxis der Forstwirte, Holzhändler und Holzindustriellen. Volume 1. Berlin: J.
- Neumann. 872 p.
 Waxman S. 1977. Four white pine introductions from the University of Connecticut, Bull. 445. Storrs: University of Connecticut Agricultural Experiment Station. 4 p.
- Weidman RH. 1939. Evidence of racial influences in a 25-year test of ponderosa pine. Journal of Agricultural Research 59: 855-888.
- Wellner CA. 1962. Silvics of western white pine. Misc. Pub. 26. Ogden, UT: USDA Forest Service, Intermountain Forest and Range Experiment Station. 24 p.
- Wells OO. 1964. Geographic variation in ponderosa pine: 1. The ecotypes and their distribution. Silvae Genetica 13(4): 89–103.
- Wells OO. 1969. Results of the Southwide pine seed source study through 1968–69. In: Proceedings, 10th Southern Conference Forest Tree Improvement: 117–129
- Wells OO, 1973. Variation among shortleaf pines in a Mississippi seed source planting. Res. Note SO-162. New Orleans: USDA Forest Service, Southern Forest Experiment Statio. 8 p.
- Wells OO. 1979. Geographic seed source affects performance of planted shortleaf pine. In: Proceedings, Symposium for the Management of Pines of the Interior South. Tech. Pub. SA-2. Atlanta: USDA Forest Service, Southeastern Area State and Private Forestry: 48–57.
- Wells OO, Wakeley PC. 1966. Geographic variation in survival, growth and fusiform-rust infection of planted loblolly pine. Forest Science Monograph II: I-40.
- Wells OO, Wakeley PC. 1970. Variation in shortleaf pine from several geographic sources. Forest Science 16(4): 415-423.
- Wendel GW, Smith HC. 1990. Pinus strobus L., eastern white pine. In: Burns RM, Honkala BH, tech. coords. Silvics of North America. Volume 1, Conifers. Agric. Handbk. 654. Washington, DC: USDA Forest Service:
- WFTSC [Western Forest Tree Seed Council]. 1966. Sampling and service testing western conifer seeds. Portland, OR: WFTSC, 36 p.
- Wheeler NC, Kriebel HB, Lee CH, Read RA, Wright JW. 1976. 15-year performance of European black pine in provenance tests in North Central United States. Silvae Genetica 25(1): 1-6.
- Wright JW. 1962. Genetics of forest tree improvement. Forestry & Forest Prod. Studies 16. Rome: FAO. 399 p.
- Wright JW, 1970. Genetics of eastern white pine. Res. Pap. WO-9. Washington, DC: USDA Forest Service. 16 p. Wright JW, Amiel RJ, Cech FC, and others. 1979. Performance of eastern
- white pine from the southern Appalachians in eastern United States, New Zealand, and Australia. In: Proceedings, 26th Northeastern Forest Tree Improvement Conference: 203-217.
- Wright JW, Lemmien WL, Bright J. 1963. Geographic variation in eastern white pine: 6 year results. Michigan Agricultural Experiment Station Quarterly Bulletin 45(4): 691–697.
 Wright JW, Pauley SS, Polk RB, John JR, Read RA, 1966. Performance of
- Scotch pine varieties in the North Central Region. Silvae Genetica 15(4): 101-110.
- Wright JW, Read RA, Lester DT, Merritt C, Mohn C. 1972. Geographic
- variation in red pine. Silvae Genetica 21(6): 205–210. Wynens J, Brooks T. 1979. Seed collection from loblolly pine. Res. Pap. 3.
- Macon: Georgia Forestry Commission. 3 p. Yanagisawa T. 1965. Effect of cone maturity on the viability and longevity of coniferous seed. Government Forest Experiment Station, Meguro [Japan] Bulletin 172: 45-94.
- Yeatman CW. 1974. The jack pine genetics program in Petawawa Forest Experiment Station 1950–1970. Pub. 1331. Ottawa: Canadian Forest
- Service, Department of the Environment. 30 p. York HH, Littlefield EW. 1942. The naturalization of Scotch pine, northeastern Oneida County, Journal of Forestry 40(7): 552–559. Zavarin E, Critchfield WB, Snajberk K. 1969. Turpentine composition of
- Pinus contorta × Pinus banksiana hybrids and hybrid derivatives. Canadian Journal of Botany 47(9): 1443–1453.

 Zavarin E, Snajberk K. 1973. Variability of the wood monoterpenes from
- Pinus aristata. Biochemical Systematics and Ecology 1: 39-44.
- Zobel B. 1953. Geographic range and intraspecific variation of Coulter pine. Madroño 12: 1-7.
- Zobel DB. 1969. Factors affecting the distribution of Pinus pungens, an Appalachian endemic. Ecological Monographs 39(3): 303–333.

Fabaceae—Pea family

Pithecellobium dulce (Roxb.) Benth.

guamúchil

Franklin T. Bonner

Dr. Bonner is a scientist emeritus at the USDA Forest Service's Southern Research Station, Mississippi State, Mississippi

Nomenclature. *Pithecellobium* is a genus of about 110 species, mostly native to Asia and tropical America. The taxonomy of this genus has been changed in recent years, and the names of some species are still in debate. *Pithecellobium saman* (Jacq.) Benth., which was included in the 1974 edition of this work (Walters and others 1974), became *Albizia saman* (Jacq.) F. Muell., then *Samanea saman* (Jacq.) Merr. In the current book, it is included in *Albizia*. Texas ebony (*P. flexicaule* (Benth.) Coult.) is now *Ebenopsis ebano* (Berl.) Barneby & Grimes and appears under that name in this book.

Growth habit, occurrence, and use. *Guamúchil*, also known as Madras thorn and monkeypod, is valued primarily for its fuelwood, fodder, and ornamental properties (Parrotta 1991). It is found on the Pacific slopes of Mexico and southern California, south to Colombia and Venezuela. Guamúchil has been planted in Florida, Puerto Rico, and Hawaii (Little and Wadsworth 1964) and has been introduced to India and Pakistan as a hedge plant (Khatra and others 1994). The species has become naturalized where planted and is now considered a pest in Florida (Morton 1976). It is a medium-sized tree that reaches heights of 22 m.

Flowering and fruiting. Guamúchil's white flowers are umbels, about 3 cm in length, that are borne in paniculate clusters on branch ends (figure 1). The species flowers primarily from December to May but is known to fruit throughout the year in Puerto Rico (Parrotta 1991). Fruits are linear, curved legumes (pods) that range in length from 10 to 13 cm (figure 1). They turn from green to brown or black when they ripen in February to August. The legumes may contain 5 to 12 seeds each, and they are dehiscent (Parrotta 1991). The seeds are reddish brown to black, elliptical, beanlike, and about 1 cm in length. As the legumes split open, the seeds often hang down partially enclosed in a pulpy aril that may be 2 cm long (figure 2). Seeds vary widely in size, ranging from 6,000 to 26,000/kg (2,720 to 11,800/lb) (Little and Skolmen 1989; Parrotta 1991).

Collection, extraction, and storage. Legumes may be picked from the trees or from the ground, and air-dried in the sun. Seeds can be removed by hand-flailing or by use of a macerator, and pod fragments can be removed with screens. There are no long-term seed storage data for guamúchil, but these are typical hardseeded legumes with orthodox storage behavior. The seeds should be easy to store at low moisture contents (<10%) and low temperatures (any refrigeration) for a number of years.

Germination. Official seed testing organizations do not include guamúchil in their prescriptions for testing, but tests with a single seedlot in Costa Rica found that germina-

Figure 1—*Pithecellobium dulce*, guamúchil: flowering twig, leafy twig, legumes, and seeds (from Little and Wadsworth 1964).


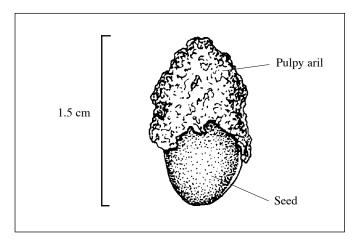


Figure 2—*Pithecellobium dulce*, guamúchil: seed partially enclosed in the pulpy aril (from Gunn 1984).



tion averaged 93% over a wide range of conditions (Castro 2000). Temperatures of 24, 27, 30, and 32 °C were equally good, and light from 0 to 24 hours made no difference either. Scarification with sulfuric acid or by clipping the seedcoats gave germination above 90%, but hot water treatments and long soaks at room temperature were not as successful. Good germination of this species without pretreatment has also been reported (Parrotta 1991).

Nursery practice. Guamúchil seeds germinate 1 to 2 days after sowing without treatment in Puerto Rico. Seedlings reach a good outplanting height of 40 cm about 3 months after sowing. This species can also be grown from cuttings (Parrotta 1991).

References

- Castro KL. 2000. Estudios de germinación en Jaúly Cenízaro. Boletín-Mejoramiento Genético y Semillas Forestales. 24: 1–5 [Seed Abstracts 24:3606, 2001].
- Gunn CR. 1984. Fruits and seeds of genera in the subfamily Mimosoideae (Fabaceae). Tech. Bull. 1681. Washington, DC: USDA Agricultural Research Service, 194 p.
- Khatra LM, Nasir MKA, Saleem R, Valhari MU. 1994. The fatty acid composition of *Pithecellobium dulce* seed oil. Pakistan Journal of Scientific and Industrial Research 37: 216. (Seed Abstracts 18(11): 3554, 1995).
- Industrial Research 37: 216. (Seed Abstracts 18(11): 3554. 1995).

 Little EL Jr, Skolmen RG. 1989. Common forest trees of Hawaii (native and introduced). Agric. Handbk. 679. Washington, DC: USDA Forest Service. 321 n
- Little EL Jr, Wadsworth FH. 1964. Common trees and shrubs of Puerto Rico and the Virgin Islands, Agric. Handbk. 249, Washington, DC: USDA Forest Service. 548 p.
- Morton JF. 1976. Pestiferous spread of many ornamental and fruit species in South Florida. Proceedings, Florida State Horticultural Society 89: 348–353 [Weed Abstracts 28(5): 1618; 1979].
- Parrotta JA. 1991. Pithecellobium dulce (Roxb.) Benth, Guamúchil, Madras thorn, SO-ITF-SM-40. New Orleans: USDA Forest Service, Southern Forest Experiment Station, 5 p.
- Walters GA, Bonner FT, Petteys EQP. 1974. *Pithecellobium* Mart., blackbead. In: Schopmeyer CS, tech. coord. Seeds of woody plants in the United States. Agric. Handbk. 450. Washington, DC: USDA Forest Service: 639–640.

Platanaceae—Planetree family

Platanus L.

sycamore

Franklin T. Bonner

Dr. Bonner is a scientist emeritus at the the USDA Forest Service's Southern Research Station, Mississippi State, Mississippi

Growth habit, occurrence, and uses. Sycamores genus *Platanus*—are deciduous trees that range from 24 to 43 m in height at maturity. Two native and 1 introduced species are included in this manual (table 1). American sycamore is a large and valuable timber species in the eastern United States and has been widely planted in the Southeast for fiber production, wetlands restoration, and mine spoil reclamation (Haynes and others 1988; Wells and Schmidtling 1990). California sycamore is valued for watershed protection and wildlife food, whereas oriental planetree is primarily planted for ornamental purposes. London plane—P. × aceriolia (Ait.) Willd.—a hybrid between sycamore and oriental planetree, is also widely planted as an ornamental in the United States because of its tolerance of air pollution and alkali (Little 1961; Dirr and Heuser 1987). No geographic races of these species are recognized, but there is sufficient variation within American sycamore for

growth (Ferguson and others 1977) and disease resistance (Cooper and others 1977) to justify tree improvement programs.

Flowering and fruiting. The minute monoecious flowers of sycamores appear in the spring (table 2). The dark red staminate flower clusters are borne on branchlets of the previous year's growth, and the light green pistillate flowers are found on older branchlets (Vines 1960; Wells and Schmidtling 1990). Sycamore fruiting heads are usually solitary, but California sycamore may have 2 to 7 heads grouped on a single stem (Bonner 1974) (figure 1).

Fruit heads are greenish brown to brown at maturity in the autumn (table 2). Those of sycamore are 25 to 40 mm in diameter, and those of the other species are closer to 25 mm. The true fruits are elongated, chestnut-brown, single-seeded achenes with a hairy tuft at the base (figure 2). They are closely packed, with their bases anchored in a hard central

| Scientific name & synonym(s) | Common name(s) | Occurrence |
|--|--|--|
| P. occidentalis L. P. occidentalis var. Sarg. glabrata (Fern.) | American sycamore, American planetree, buttonwood, planetree, buttonball-tree | Maine to Iowa, S to central Texas & NW Florida; also in NW Mexico; planted in South Dakota, Colorado, Nebraska, & Kansas |
| P. orientalis L. | oriental planetree | SE Europe, W Asia to India; planted in US as an ornamental |
| P. racemosa Nutt. | California sycamore, California planetree, western sycamore, <i>aliso</i> | Central to S California & into NW Mexico; below 1,200 m elevation |

| Species | Location | Flowering | Fruit ripening | Seed dispersal |
|-----------------|----------|-----------|----------------|----------------|
| P. occidentalis | E US | Mar-May | Sept-Nov | Jan-Apr |
| P. orientalis | NE US | May | Sept–Oct | <u> </u> |
| P. racemosa | _ | | June–Aug | June-Dec |

core. The elongated embryo is surrounded by a thin endosperm (figure 3). Sycamore usually bears good seed-crops every 1 to 2 years and light crops in the intervening years. Open-grown trees of this species as young as 6 years have produced seeds, but trees in dense natural stands are usually much older (25 years) before large crops are evident (Briscoe 1969; Wells and Schmidtling 1990). Fruit heads persist on the trees through the winter and break up the following spring. The hairy tufts at the base of the fruits act as parachutes for dissemination by wind. Sycamore fruits float easily and are therefore widely distributed by moving water (Wells and Schmidtling 1990).

Collection of fruits. Fruit heads of sycamore can be collected any time after they turn brown, but the job is easiest if done after leaf-fall. Because the heads are persistent, collections can be made into the next spring, usually making

Figure 1—*Platanus*, sycamore: fruiting heads of *P. occidentalis*, American sycamore (**top**) and *P. racemosa*, California sycamore (**bottom**).




Figure 2—*Platanus*, sycamore: single achenes of *P. occidentalis*, American sycamore (**top**) and *P. racemosa*, California sycamore (**bottom**).

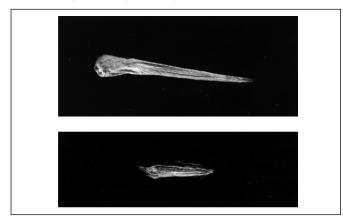
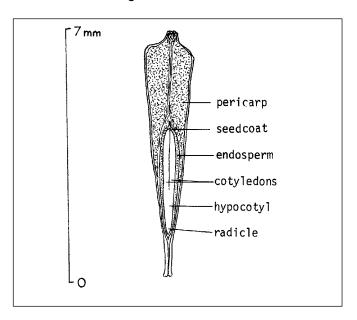


Figure 3—*Platanus occidentalis*, American sycamore: long-tudinal section through a seed.



sycamore the last fall-maturing species to be collected in the East. This additional time on the tree after full maturity apparently does not harm seed quality (Briscoe 1969). Picking fruit heads by hand from the tree is the most common method of collection. At the northern and western limits of the range of sycamore, intact heads can sometimes be collected from the ground late in the season. As fruit heads begin to fall apart in the early spring, the seeds may sometimes be shaken loose by tapping the branches (Briscoe 1969). Once collected, fruit heads should be spread in single layers and dried in well-ventilated trays until they can be broken apart, no matter how dry they look at collection. This step is essential with fruit heads collected early in the season, as their moisture contents can be as high as 70% (Bonner 1972b).

Extraction and cleaning of seeds. Seeds should be extracted by crushing the dried fruit heads and removing the dust and fine hairs that are attached to the individual achenes. Small lots can be broken up in small mechanical scarifiers or by hand-rubbing through hardware cloth (2 to 4 wires/cm) (Briscoe 1969). Medium-sized lots of up to 2 hl can be quickly broken up in mechanical macerators. Larger lots can be broken up in fertilizer distributors, hammermills, or centrifugal disks (Briscoe 1969; Bonner 1979). No matter which method is used, some method of dust removal should be provided and dust masks should be worn by workers! The fine hairs that are dislodged during extraction and cleaning are a danger to respiratory systems. The fertilizer distributor method is widely used, and the dust problem is

lessened when the operation is carried out in the open. The distributor can be loaded with fruits and pulled along with ejection gates closed, or a powered belt can be attached to a jacked-up wheel. With the jacked-up wheel arrangement, clean seeds will work out through the gates, while fruit cores and fluffs of the hairs will collect at the top.

Dust, fine hairs, and large trash can also be removed from seedlots with air-screen cleaners or aspirators. Studies with sycamore have shown that a $3 \times 19 \text{ mm} \left(\frac{7}{64} \times \frac{3}{4} \text{ in}\right)$ oblong-hole screen will remove twigs, leaves, and fruit cores, while dust, hairs, and small trash can be removed with 1.2 mm (1/21) round-hole screens (Bonner 1979). If the seedlot is especially trashy, 2 runs through the air-screen cleaner may be needed. The smaller cleaners can clean 5 to 7 kg of seeds/hour, and purities of greater than 99% are possible. Electrostatic seed cleaners can also do a good job cleaning sycamore. In a test by Karrfalt and Helmuth (1984), purity was increased from 88 to 99%. Louisiana and Mississippi collections of sycamore yielded 9 to 14 kg of seed/hl of fruitheads, and 55 to 66 kg of seeds/100 kg of fruitheads (Briscoe 1969). Some representative seed weight data for sycamore are listed in table 3.

Sycamore is noted for its low proportion of filled seeds, a condition due to poor cross-pollination and self-incompatibility in isolated trees (Beland and Jones 1967). Effective control of bed density in nurseries can be severely hampered by this condition, so upgrading of seedlots by mechanical means is highly desirable. Such operations are possible with gravity separators, aspirators, and electrostatic separators (Bonner 1979; Karrfalt and Helmuth 1984). For exmaple, a single pass on a gravity separator upgraded a sycamore seedlot from 27% filled seeds to 56% (Bonner and Switzer 1974).

Storage of seeds. Seeds of all sycamore species are orthodox in storage behavior and can be easily stored for long periods in cold, dry conditions. Storage tests with sycamore have shown that seed moisture contents of 5 to

10% and temperatures of 0 to 5 °C are suitable for short-term storage of up to 5 years. For longer storage periods, sub-freezing temperatures (–18 °C) at the same moisture content are recommended (Bonner 1979). The upper limit of storage potential for sycamore is not yet known, but current research suggests that it will be far beyond 10 years under optimum conditions (Bonner 1994). To maintain low seed moisture in moist surroundings, the dried seeds must be stored in moisture-proof containers, such as polyethylene bags or fiber drums with plastic liners (Bonner 1979). Several species of *Aspergillus* fungi have been identified as pathogens that harm viability of sycamore seeds in storage (Fakir and others 1971), but they have never been a major problem.

Pregermination treatments. Moist stratification for 60 to 90 days at 5 °C in sand, peat, or sandy loam has been reported as beneficial for germination of California sycamore (Bonner 1974). The other sycamores have no dormancy, and pregermination treatments are usually not required for prompt germination (Bonner 1972a; Webb and Farmer 1968). Germination rate of sycamore can be increased by treating with gibberellin (GA₃) at 100 to 1,000 mg/liter, but this increase seems to be simple growth stimulation that is not involved in seed dormancy (Bonner 1976).

Germination tests. Germination can be easily tested on wet paper or sand or even in shallow dishes of water (table 4). Official testing prescriptions call for alternating day/night temperatures of 30/20 °C on the top of moist blotters for 14 days (AOSA 1993). A large percentage of the sound seeds will usually germinate, but the great variation in number of sound seeds among lots will result in varied germination percentages. Surface sterilization of the seeds with a 30-second dip in a 1% commercial bleach solution is often beneficial to laboratory germination (Mullins 1976). Rapid viability tests can also be made on sycamore with tetrazolium staining and x-radiography (Bonner 1974).

| | | CI | eaned seeds/weight | | | |
|-----------------|------------------------|-----------------|--------------------|---------|---------|---------|
| | | Ran | ge | Ave | | |
| Species | Place of collection | /kg | /b | /kg | /lb | Samples |
| P. occidentalis | Louisiana-Mississippi* | 294,370–589,620 | 133,500–267,400 | 426,160 | 193,270 | 100+ |
| | SE US | 192,340-500,100 | 87,2330-226,800 | 330,530 | 149,900 | 28 |
| P. orientalis | Denmark | 178,600-357,200 | 81,000-162,000 | 282,240 | 128,000 | 8 |
| | United States | 249,160-370,440 | 113,000-168,000 | 308,700 | 140,000 | 2+ |

Nursery practice. Sycamores are usually sown in the spring by broadcasting or by mechanically drilling. For drilling, seeds should be placed no deeper than 3 mm ($^{1}/_{8}$ in) in rows 15 to 20 cm (6 to 8 in) apart. If sown on the surface of the beds, they should be covered with no more than 6 mm ($^{1}/_{4}$ in) of light mulch (Williams and Hanks 1976). Seedling density will depend on the intended use of the stock. For those wanting small seedlings, 110 seedlings/m² (10/ft²) is recommended; for larger stock, $55/m^{2}$ ($5/ft^{2}$) (Vande Linde 1960; Williams and Hanks 1976).

Bed surfaces must be kept moist through germination, and shading, while not necessary, can be helpful for the first month (Briscoe 1969; Engstrom and Stoeckler 1941). On

neutral to slightly alkaline soils, damping-off may be a problem. Root pruning in midsummer is recommended to promote growth of smaller roots, and some nurseries prune seedling tops in late July or August to reduce size. Seedlings should not be both root- and top-pruned during the growing season (Briscoe 1969). Sycamore is usually outplanted as 1+0 stock, and oriental planetree is often planted as 1+1 or 2+0 seedlings in Europe (Bonner 1974). The sycamores are easy to propagate vegetatively by dormant or greenwood cuttings (Dirr and Heuser 1987), and many plantations of sycamore have been established in the South by these techniques. Some tests show no difference in growth after 1 year between seedlings and cuttings (Garrett 1975).

References

- AOSA [Association of Official Seed Analysts]. 1993. Rules for testing seeds. Journal of Seed Technology 16(3): 1–113.
- Beland JW, Jones L. 1967. Self-incompatibility in sycamore. In: Proceedings, 9th Southern Conference on Forest Tree Improvement; 1967 June 8–9; Knoxville, TN. Spons. Publ. 28. Macon, GA: USDA Forest Service, Eastern Tree Seed Laboratory: 56–58.
- Bonner FT. 1972a. Laboratory germination testing of American sycamore. Proceedings of the Association of Official Seed Analysts 62: 84–87.
- Bonner FT. 1972b. Maturation of sweetgum and American sycamore seeds. Forest Science 18: 223–231.
- Bonner FT. 1974. *Platanus L.*, sycamore. In: Schopmeyer CS, tech. coord. Seeds of woody plants in the United States. Agric. Handbk. 450. Washington, DC: USDA Forest Service: 641–644.
- Bonner FT. 1976. Effects of gibberellin on germination of forest tree seeds with shallow dormancy. In: Hatano K, Asakawa S, Katsuta M, Sasaki S, Yokoyama T, eds. Proceedings, Second International Symposium on Physiology of Seed Germination; 1976 October 18–30; Fuji, Japan. Tokyo: Government Forest Experiment Station: 21–32.
- Bonner FT. 1979. Collection and care of sycamore seeds. Southern Journal of Applied Forestry 3(1): 23–25.
- Bonner FT. 1994. Predicting seed longevity for four forest tree species with orthodox seeds. Seed Science and Technology 22: 361–370.
- Bonner FT, Switzer GL. 1974. Mechanical separation of full and empty sycamore seeds. In: 1974 Southeastern Nurserymen's Conferences; 1974 July 17–18; Nacogdoches, TX and August 6–8; Gainesville, FL. Atlanta: USDA Forest Service, Southeastern Area State & Private Forestry: 95–100.
- Briscoe CB. 1969. Establishment and early care of sycamore plantations. Res, Pap. SO-50. New Orleans: USDA Forest Service, Southern Forest Experiment Station. 18 p.
- Cooper DT, Filer TH Jr, Wells OO. 1977. Geographic variation in disease susceptibility of American sycamore. Southern Journal of Applied Forestry 1 (4): 21–24.
- Dirr MA, Heuser CW Jr. 1987. The reference manual of woody plant propagation: from seed to tissue culture. Athens, GA: Varsity Press. 239 p.
- Engstrom HE, Stoeckeler JH. 1941. Nursery practice for trees and shrubs. Misc. Pub. 434. Washington, DC: USDA. 159 p.
- Fakir GA, Welty RE, Cowling EB. 1971. Prevalence and pathogenicity of fungi associated with achenes of sycamore in the field and in storage. Phytopathology 61: 660–668.

- Ferguson RB, Land SB Jr, Cooper DT. 1977. Inheritance of growth and crown characters in American sycamore. Silvae Genetica 26: 180–182.
- Garrett HE. 1975. Root initiation and development in sycamore seedlings and cuttings. Tree Planters' Notes 26(3): 19–20, 29.
- Haynes RJ, Allen JA, Pendleton EC, Grau GA. 1988. Reestablishment of bottomland hardwood forests on disturbed sites: an annotated bibliography. Biol. Rep. 88(42). Washington, DC: USDI Fish and Wildlife Service, Research and Development. 104 p.
- Karrfalt RP, Helmuth RE. 1984. Preliminary trials on upgrading Platanus occidentalis with the Helmuth electrostatic seed separator. In: Murphy PM, comp. The challenge of producing native plants for the Intermountain area. Proceedings, Intermountain Nurseryman's Association; 1983 August 8–11; Las Vegas, NV. Gen. Tech. Rep. INT-168. Ogden, UT: USDA Forest Service, Intermountain Forest and Range Experiment Station: 79–81
- Little EL Jr. 1961. Sixty trees from foreign lands. Agric. Handbk. 212. Washington, DC: USDA Forest Service. 30 p.
- Little EL Jr. 1979. Checklist of United States trees (native and naturalized). Agric. Handbk. 541. Washington, DC: USDA Forest Service. 375 p.
- Mullins JA. 1976. Variation in seed quality of American sycamore (*Platanus occidentalis* L.) [MSc thesis]. Starkville: Mississippi State University, School of Forest Resources. 57 p.
- Swingle CF (comp.). 1939. Seed propagation of trees, shrubs, and forbs for conservation planting. SCS-TP-27. Washington, DC: USDA Soil Conservation Service. 198 p.
- Vande Linde F. 1960. Nursery practice for growing sycamore seedlings. Tree Planters' Notes 41: 15–16.
- Vines RA. 1960. Trees, shrubs, and woody vines of the Southwest. Austin: University of Texas Press. I 104 p.
- Webb CD, Farmer RE Jr. 1968. Sycamore seed germination: the effects of provenance, stratification, temperature, and parent tree. Res. Note SE-100. Asheville, NC: USDA Forest Service, Southeastern Forest Experiment Station 6. p.
- Experiment Station. 6 p.
 Wells OO, Schmidtling RC. 1990. Platanus occidentalis L., sycamore. In:
 Burns RM, Honkala BH, tech. coords. Silvics of North America. Volume
 2, Hardwoods. Agric. Handbk. 654. Washington, DC: USDA Forest
 Service: 511–517.
- Williams RD, Hanks SH. 1976. Hardwood nurseryman's guide. Agric. Handbk. 473. Washington, DC: USDA Forest Service. 78 p.

Cupressaceae—Cypress family

Platycladus orientalis (L.) Franco

oriental arborvitae

Franklin T. Bonner and G. J. Brand

Dr. Bonner is a scientist emeritus at the USDA Forest Service's Southern Research Station, Mississippi State, Mississippi; Mr. Brand is a research forester at the USDA Forest Service's North Central Forest Experiment Station, St. Paul, Minnesota

Synonym. *Thuja orientalis* L., *T. acuta* Moench., *Platycladus stricta* Spach., *Biota orientalis* (L.) Endl.

Other common names. Chinese arborvitae, biota. Growth habit, occurrence, and use. Oriental arborvitae is native to northern and western China and Korea (Vidakovic 1991). This species was previously included in the genus *Thuja* (Schopmeyer 1974), but it has now been placed in *Platycladus*, a monotypic genus. It is a medium-sized tree (approximately 12 m tall) that is widely cultivated as an ornamental in the United States. Many ornamental cultivars have been developed (Dirr and Heuser 1987; LHBH 1976). The foliage of oriental arborvitae is not as aromatic as that of Thuja species, and its cones are rather fleshy (Rushforth 1987). It can be planted in many different soils and will tolerate drier soils than northern whitecedar - Thuja occidentalis L. Oriental arborvitae should be restricted to regions where the minimum temperature is above -24 °C (Rushforth 1987).

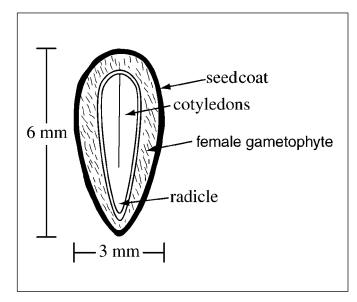
Flowering and fruiting. Flowering occurs in the spring, and the cones mature in the fall of the same year. The cones range from 1.5 to 2.5 cm in length and typically have 4 fertile scales. The seeds are dark reddish purple and wingless (figures 1 and 2) (Schopmeyer 1974).

Extraction, cleaning, and storage of seeds. Cones are usually collected by hand from the branches after they turn yellow or brown but before they open. Cones will open partially with only air-drying in the sun or inside at room temperature, but auxiliary heating is needed for complete extraction. Most cones should open in 24 to 36 hours when heated at 30 °C (Dirr and Heuser 1987). Seeds can be shaken from the cones with small cone tumblers or similar devices, then scales and trash can be removed with screens or seed blowers. If large numbers of empty seeds are present, seedlots can be upgraded with the careful use of seed blowers. Oriental arborvitae seeds range from 44,100 to 55,125/kg (20,000 to 25,000/lb) (Schopmeyer 1974).

Figure 1—*Platycladus* orientalis, oriental arborvitae: seeds.



Figure 2—*Platycladus orientalis*, oriental arborvitae: longitudinal section through a seed.



Seeds of this species are orthodox in storage behavior. If dried to moisture contents of 5 to 10% and stored at near-freezing (0 to 5 °C) temperatures, viability should be main-

tained for at least 5 years. For longer storage periods, subfreezing temperatures of about –18 °C are recommended (Bonner 1991).

Germination tests. For most seedlots, pretreatments are not needed for germination tests, although beneficial effects have been reported for cold stratification for 1 to 1 ½ months and for short soaks in weak solutions of gibberellic acid (Dirr and Heuser 1987; Schopmeyer 1974). Both AOSA (1993) and ISTA (1993) recommend testing oriental arborvitae on the top of moist paper media at a constant 20 °C for 21 days; no pretreatments are prescribed. Germination is epigeal.

Nursery practice. Sowing outdoor nursery beds should take place in the spring at a depth of 6 to 9 mm (1 /₄ to 3 /₈ in) and no mulch. A bed density of 375 to 430/m² (35 to 40/ft²) has been recommended (Schopmeyer 1974). Under most conditions, seedlings are grown for 2 years before outplanting, although this may vary according to individual nursery practices. Container production in greenhouses is also possible, using techniques that are successful with the closely related *Thuja* species.

Vegetative reproduction, while more difficult than it is with *Thuja* species, is possible with oriental arborvitae and is widely used for ornamental cultivars. Dirr and Heuser (1987) recommend taking cuttings from June to August, treating with indole-butyric acid (IBA) in talc and Benlate®, then rooting with mist and bottom heat in a peat and perlite mixture (2:1, v/v).

References

- AOSA [Association of Official Seed Analysts], 1993. Rules for testing seeds. Journal of Seed Technology 16(3): 1–59.
- Bonner FT. 1991. Seed storage. In: Gordon AG, Gosling P, Wang BSP, eds. Tree and shrub seed handbook. Zurich: International Seed Testing Association: 13: 1–4.
- Dirr MA, Heuser CW Jr. 1987. The reference manual of woody plant propagation: from seed to tissue culture. Athens, GA:Varsity Press. 239 p.
- ISTA [International Seed Testing Association]. 1993. Rules for testing seeds: rules 1993. Seed Science and Technology 21 (Suppl.): 1–259.
- LHBH [Liberty Hyde Bailey Hortorium]. 1976. Hortus third: a concise dictionary of plants cultivated in the United States and Canada. New York: Macmillan. 1290 p.
- Rushforth KD, 1987. Conifers. New York: Facts on File. 232 p.
- Schopmeyer CS. 1974. Thuja, arborvitae. In: Schopmeyer CS, tech. Coord. Seeds of woody plants in the United States. Agric. Handbk. 450. Washington, DC: USDA Forest Service: 805–809.
- Vidakovic M. 1991. Conifers: morphology and variation. Zagreb, Croatia: Graficki zavod Hrvatske. 754 p.

Salicaceae—Willow family

Populus L.

poplar, cottonwood, aspen

Gary W. Wyckoff and John C. Zasada

Mr. Wyckoff is a forester at Mead-Westvaco in Escanaba, Michigan; Dr. Zasada retired from the USDA Forest Service's North Central Research Station

Growth habit, occurrence, and use. The Salicaceae, the family that includes poplars, cottonwoods, and aspens (Populus spp.) and willows (Salix spp.), is the most widespread group of woody plants in North America. The poplar genus—Populus—is subdivided into 5 sections (Aigeros, Leucoides, Leuce, Tacamahaca, and Turanga) and comprises 30 species, under the common names of poplar, cottonwood, and aspen. The taxonomy of the genus is complex because natural variation and hybridization are common among some sympatric species. In addition, species have been introduced from Europe, and both planned and natural hybrids have been produced for use in forestry and horticulture (Barnes 1961; Brayshaw 1966; Ceulemans 1990; Dickmann and Stuart 1983; Eckenwalder 1977, 1980; Einspahr and Benson 1964; Little and others 1957; Pregitzer and Barnes 1980; Rehder 1940; Schreiner and Stout 1934; Spies and Barnes 1982; Stettler and others 1996; Viereck and Foote 1970). The nomenclature and occurrence of the North American species and some of the exotic species and cultivars are presented in table 1. A thorough coverage of the nomenclature, distribution, genetics, evolution, hybridization, biology, and ecology of the genus can be found in Burns and Honkala (1990), Ceulemans (1990), Dickmann and Stuart (1983), Dickmann and others (2001), Einspahr and Winton (1977), FAO (1980), Hyun and others (1984), Schreiner (1971), Smith (1943), Stettler and others (1996), and Stout and Schreiner (1933).

The genus is wide ranging in North America (Burns and Honkala 1990). There are some unique aspects to the distribution of the poplar genus. Balsam poplar has the northernmost (and westernmost) range of any tree in North America, as it grows in the foothills transition from the Brooks Range to the Arctic coastal plain in northern Alaska and in the Mackenzie River delta in the Yukon (Viereck and Little 1972). These northernmost stands are associated with riparian areas. The distribution of poplar species within their natural ranges varies considerably. Quaking aspen, which has

the most widespread range of any North American tree species, can form large monospecific stands of 40 to 50 ha consisting of only one clone. In fact, an aspen clone in Colorado is reputed to be the largest living organism known (Mitton and Grant 1996). Quaking aspen clones in the Great Lakes region, Alaska, and adjacent Canadian provinces, however, are generally small, seldom greater than .03 to 1.5 ha (Barnes 1966, 1969; Kemperman 1976; Kemperman and Barnes 1976; Parkerson 1977; Steneker 1973). Aspen in pure and mixed stands covers thousands of hectares in north temperate and boreal forests. Although some poplar species may have fairly large geographic ranges, they are restricted in occurrence and often exhibit their best development in (or are restricted to) riparian areas. Plains cottonwood, for example, occurs primarily in riparian areas in the Great Plains and occupies little of the dry upland area (Burns and Honkala 1990; Friedman and others 1997; Rood and others 1995; Stromberg 1993).

Species of the poplar genus occur mainly in early successional plant communities. They can quickly colonize after natural or human disturbances and grow rapidly where light, exposed mineral soil, and moisture are readily available. Depending on the species and site, they are usually replaced by more shade-tolerant species in 60 to 100 years. However, stands of some species have remained intact for more than 200 years in boreal forest environments in the Rocky Mountains. In areas with fire return intervals of 50 to 100 years, single clones of a species like aspen may persist for many centuries or, as some theorize, thousands of years (Barnes 1966; Burns and Honkala 1990; Mitton and Grant 1996). Although poplars are often viewed as being replaced by more tolerant trees, stands in the western Great Plains are replaced by grassland communities if they are not disturbed by periodic flooding (Friedman and others 1997).

Utilization and value of the genus can be considered in relation to their use in intensive culture and agroforestry plantations and in naturally occurring forests. Natural stands

| Scientific name & synonym(s) | Common name(s) | Occurrence |
|---|--|--|
| P. x acuminata Rydb. (pro sp.) | lanceleaf cottonwood, | S Alberta, Montana, W North Dakota, |
| P. accuminata var. rehderi (Sarg.) | lanceleaf poplar, smooth-bark cottonwood, & Andrews poplar | Wyoming, W Nebraska, E Colorado, & New Mexico |
| P. alba L. | white poplar, abele | Central & S Europe to W Siberia & |
| . 4.54 _ | wines popular, assert | Central Asia |
| P. angustifolia James | narrowleaf cottonwood, | S Saskatchewan & Alberta S to Arizona, |
| | narrowleaf poplar, black cottonwood, mountain cottonwood, álamo | W Nebraska, & trans-Pecos Texas; also in N Mexico (Chihuahua) |
| P. balsamifera L. | balsam poplar, tacamahac poplar, | Alaska to Labrador, S to New York |
| | cottonwood, hackmatack, tacamahac | & Oregon |
| P. balsamifera L. spp. trichocarpa | black cottonwood, California | S Alaska & S Yukon to S California |
| (Torr. & Gray ex Hook.) Brayshaw | poplar, cottonwood, balsam | & W Nevada; local in Wyoming, SW |
| P. trichocarpa Torr. & Gray P. x canescens (Ait.) Sm. (pro sp.) | cottonwood, western balsam poplar gray poplar | North Dakota, & Lower California Europe & W Asia |
| P. deltoides Bartr. ex Marsh. | eastern cottonwood, | Quebec to North Dakota, S to Texas & |
| | eastern poplar | Florida |
| P. deltoides Bartr. ex Marsh. | plains cottonwood, plains | SW Utah, Nevada, to N California, S |
| ssp. monilifera (Ait.) | poplar, cottonwood, Texas cottonwood | to Arizona & New Mexico, NW Mexico |
| P. deltoides var. occidentalis Ryb. P. deltoides Bartr. ex Marsh. ssp. | Rio Grande cottonwood, Rio | S Colorado, S Utah, New Mexico, W |
| wislizeni S.Wats. | Grande poplar, cottonwood, | Texas, & N Mexico |
| P. fremontii var. wislizeni S.Wats. | valley cottonwood, Wislizenus | |
| D | cottonwood, álamo | C 0 \ M \ M |
| P. euphratica Olivier | Euphrates poplar, bahan, Gharab-Palk-Saf-Saf | Spain & W Morocco to Kenya, E to Central Asia |
| P. fremontii S.Wats. | Fremont cottonwood, Fremont | SW Utah, Nevada, to N California, |
| | poplar, cottonwood, Arizona | S to Arizona & New Mexico, NW Mexico |
| | cottonwood, Macdougal cottonwood, álamo | |
| P. grandidentata Michx. | bigtooth aspen , largetooth | Nova Scotia to NE North Dakota, S to |
| 3 | aspen, aspen, poplar, popple | Iowa & Pennsylvania, & along |
| | | Appalachian Mtns to North Carolina |
| P. heterophylla L. | swamp cottonwood, swamp poplar, cottonwood, black | Coastal plain from Connecticut & SE New York to Georgia & NW Florida, |
| | cottonwood, river cottonwood, | W to Louisiana, N in Mississippi |
| | downy poplar | Valley to Indiana, Ohio, & S Michigan |
| P. laurifolia Lebed. | laurel poplar | Siberia |
| P. maximowiczii A. Henry | Japanese poplar | NE Asia & Japan |
| P. nigra L. P. x petrowskiana R.I. Schrod. ex Regel | black poplar , European black poplar Petrowsky poplar , Russian poplar | Europe & W Asia Europe |
| P. sieboldii Miq. | Siebold aspen, Japanese aspen | Japan |
| P. simonii Carriere | Simon poplar | NW China to Korea |
| P. tremula L. | European aspen , tremble, Zitterpappel | Europe, North Africa, & NE Asia |
| P. tremuloides Michx. | quaking aspen, quaking asp, | Labrador to Alaska, S to Pennsylvania, |
| | aspen, golden aspen, mountain | Missouri, N Mexico, & Lower |
| | aspen, trembling aspen, Vancouver aspen poplar, popple, <i>alamo blanco</i> | California |

of aspen, in particular, but other species too, are the basis for the pulp and paper industry in the north central United States and western Canada (Einspahr and Wyckoff 1990). Their ability to rapidly reoccupy a site by root suckering following harvest makes management of the species relatively easy. There is essentially no regeneration cost provided that care is taken to protect the root system of the har-

vested stand. Poplars have provided lumber for various uses and are important in the manufacture of reconstituted board products. Throughout human association with these species, virtually every part of the tree has been used for purposes that range from medicines to livestock feed to providing bark for carving art objects. Pure and mixed forests are important wildlife habitat. In the Great Plains areas of the

western United States and Canada, where they are the only tree cover, cottonwoods provide critical habitat for some species (Friedman and others 1997; Rood and others 1995; Stromberg 1993). They provide bark and male flowerbuds for specialist species such as beaver (*Castor canadensis*) and ruffed grouse (*Bonasa umbellus*) as well as forage for generalist browsers such as moose (*Alcea alcea*), elk (*Cervus ela-phus*), and deer (*Odocoileus* spp.) (Burns and Honkala 1990; Dickmann and Stuart 1983; Dickmann and others 2001; Graham and others 1963; MacKinnon and others 1992; Peterson and Peterson 1995; Viereck 1987).

Poplars have long been important as ornamentals and in horticulture (tables 1 and 2). They were commonly used for amenity plantings in urban areas as ornamentals and land-scaping. In rural areas, they have been used in shelterbelts and as ornamentals. The most rapidly increasing use of the species today is in intensive culture for wood fiber and biomass for energy in such diverse climates as the lower Mississippi Valley, western and eastern Washington, and western Minnesota. Shortages of fiber due to regulation of harvesting to protect critical wildlife habitat and old-growth forests, declining traditional forest land base, and concerns about effects of carbon dioxide (CO₂) from combustion of fossil fuels have renewed interest in intensive culture.

Poplars are ideal for short-rotation, intensive-culture management systems because (a) species and hybrids can be produced easily and propagated vegetatively, (b) juvenile growth is rapid, (c) response to cultural treatments is rapid, and (d) coppicing following harvest is prolific (Mitchell and others 1992; Stettler and others 1996). Poplar species are also readily propagated from tissue culture (Ostry and Ward 1991). Indeed, the first tree derived from tissue culture with both a shoot and attached root was a quaking aspen clone (Winton 1968a). Tree growth models are available for examining and predicting growth of poplar clones under different cultural regimes (Isebrands and others 1990; Stettler and others 1996).

In addition to classic tree breeding, advances have occurred due to the development of new genotypes using molecular genetics techniques (FAO 1980; Mitchell and others 1992; Stettler and others 1996).

Despite the large geographic range of the Salicaceae and the huge variation in growth form, there is remarkable uniformity in many aspects of the seed biology, dispersal, and germination. Thus information for willows, *Salix* spp. (Zasada and others 2005)—particularly those dispersing seeds during the summer—is relevant to poplar, *Populus* spp.

| Table 2 — <i>Populus</i> , poplar, cottonwood, aspen: | height at maturity, first cultivation, | minimum seed-bearing age, and seed |
|--|--|------------------------------------|
| crop frequency | | |

| Species | Height at maturity* (m) | Year first cultivated† | Minimum seed-bearing age (yr) | Years between large seedcrops |
|------------------------------------|----------------------------|---------------------------|-------------------------------------|-------------------------------------|
| P. x acuminata | 10.7–15.4 (18.5) | 1898 | 5–10 | I |
| P. alba | 15.4 <u>–4</u> 2.1 | LC | 10–15 | _ |
| P. angustifolia | 10.7–15.4 (18.5) | 1893 | _ | I |
| P. balsamifera | 18.5–36.3 ` | Before 1689 | 8–10 | _ |
| P. balsamifera spp. trichocarpa | 15.4–61.5 | 1892 | 10 | I |
| P. x canescens | 29.2–30.8 (40) | LC | 8–15 | _ |
| P. deltoides | 24.6–58.5 `´ | Before 1750 | 10 | I |
| spp. monilifera | 12.3-30.8 | 1908 | 10 | I |
| spp. wislizeni | 2.3-30.8 (40) | 1894 | 5 | I |
| P. fremontii | 15.4–30.8 `´ | 1904 | 5–10 | |
| P. grandidentata | 9.2-27.7 (30.8) | 1772 | 10–20 | 4–5 |
| P. heterophylla | 24.6–27.3 (30.8) | 1656 | 10 | |
| P. laurifolia | to 15.4 | 1830 | 8–10 | _ |
| P. maximowiczii | to 30.2 | Before 1890 | 10 | |
| P. nigra | 18.5–30.8 | LC | 8–12 | I |
| P. simonii | to 12.3+ | 1862 | 10 | _ |
| P. tremula | 21.5-38.5 | LC | 8–10 | 4.5 |
| P. tremuloides | 15.4–27.7 (30.8) | 1812 | 10–20 | 4–5 |

Source: Schreiner (1974).

^{*} Figures in parentheses indicate occasional heights on favorable sites.

[†] LC=long cultivated.

Flowering and fruiting. Poplars are mostly dioecious (Rehder 1940); but *P. lasiocarpa* Oliver (from China) has been described as a monoecious, self-fertilizing species (FAO 1980). Deviations from strict dioecism have been found in individual trees and catkins (Einspahr 1960a; Lester 1961, 1963; Maini and Coupland 1964; Pauley 1950; Pauley and Mennel 1957; Santamour 1956; Stettler 1971; Spies 1978). In addition, Santamour (1956), Pauley and Mennel (1957), and Lester (1963) reported that quaking aspen had bisexual frequencies of 7, 8.7 and 38%, respectively, and that hermaphroditism was higher among females (10.7, 20.6, and 32.3%) than among males (5.1, 4, and 27.4%). Stettler (1971) reported variation in sex expression among females of black cottonwood but not among males. Year-to-year variation in the frequency of abnormal flowers among individual trees was also reported.

Sex ratios in natural populations are not well-documented in the genus but appear to be male-dominated or equal, at least for quaking aspen (Einspahr 1960b; Einspahr and Benson 1971; Farmer 1964b; Grant and Mitton 1979; Lester 1963; Mitton and Grant 1996; Valentine 1975). Grant and Mitton (1979) and Comtois and others (1986) reported that sex ratios in quaking aspen and balsam poplar, respectively, were 1:1 on a regional or landscape basis, but the sexes seemed to be segregated to some extent within the regions studied. Grant and Mitton (1979) found that male quaking aspen trees were more common at higher elevations than females and that male balsam poplar trees tended to be more common on relatively drier and less fertile sites (Comtois and others 1986). Sex ratio reports have been criticized because of the biased sampling technique used in many of the studies. Generally, only flowering trees were sampled. Einspahr (1960b) attempted to eliminate this bias by girdling non-flowering trees within the sample population and returning to record sex the following year. Einspahr and Benson (1971) and Valentine (1975) also recorded the sex of individual trees within test plantings of quaking aspen over a period of years and thus observed flowering over enough years to determine the sex of all individuals in a population.

Aspen ramet growth rate and density, clone size, and rate of clone expansion appear to differ among male and female clones, with female clones surpassing males in the characteristics studied (Mitton and Grant 1996). Farmer (1964b) did not find differences among male and female trees in eastern cottonwood.

Age of first flowering shows considerable inter- and intraspecific variation (table 2). Cottonwoods and balsam poplars generally reach flowering age at 10 to 15 years. Usually, few seeds can be collected from plains and eastern

cottonwood trees that are less than 10 inches in diameter or less than 10 years old (Maisenhelder 1951). Precocious flowering of seedlings a few months after germination has been observed in the poplar genus, but it is difficult to keep young seedlings alive to produce mature seeds (Riemenschneider 1996). Genetically engineered aspen that flower within months after germination have been developed (Weigel and Nilsson 1995).

Flowering and seed maturation differ within and among individual species (table 3). For example, aspen in the north temperate and boreal forests flowers in April or early May and seeds begin to disperse 4 to 6 weeks after flowering and finish in a few weeks. Winton (1968b) examined quaking aspen and eastern cottonwood fertilization under greenhouse and growth chamber conditions. Quaking aspen pollen germinated 6.5 hours after pollination and fertilization occurred after 8 to 72 hours, depending upon temperature. At 25 °C, aspen seeds mature in about 2 weeks in a controlled environment (Fechner 1972) and in 3 to 4 weeks in an environment with more variable temperatures (Brown 1989; Wyckoff 1975). By contrast, cottonwood in the lower Mississippi Valley flowers from March to early April; maximum dispersal of seeds occurs 8 to 10 weeks after flowering, with some dispersal occurring after 16 weeks (Farmer 1964a, 1966). In a controlled environment, viable cottonwood seeds are obtained in May to June following pollination in late February to early March (Farmer and Nance 1968). Cottonwood fertilization occurred between 24 to 72 hours after pollination.

Within these general flowering and dispersal patterns, there is significant variation among trees in local populations for most of the species studied. There are also observations of very early flowering and seed dispersal that are well outside the general ranges (table 3) attesting to the temperature controls over flowering. For example, Shafroth (1996) observed flowering in Fremont cottonwood in January and seed dispersal by mid-late February. Quaking aspen flowers have broken bud during warm spells in mid-February in interior Alaska; subsequent temperatures of -30 to -40 °C arrested development, but it resumed with the onset of higher temperatures in April (Barnes 1961; Farmer 1966; Pregitzer and Barnes 1980; Spies and Barnes 1982). Flowering in hybrids may be intermediate between or similar to one of the parents (Pregitzer and Barnes 1980; Spies and Barnes 1982).

Interspecific crossing between desired species or intraspecific crossing of selected individuals of the same species in a controlled environment is a common practice in breeding poplars. The general steps in this process are sum-

| Species | Location | Flowering | Seed ripening & dispersal |
|---------------------------------|---|--|--|
| P. × acuminata | Nebraska | May | July |
| P. alba | Nebraska NE US S Michigan | Apr–May Apr–May Mar–Apr | Early June May–June May–June |
| P. balsamifera | Alberta Lake States Interior Alaska | Late Apr Apr–May May–June | Early June—early July May—June July |
| P. balsamifera spp. trichocarpa | Vancouver Island, British Columbia | Apr-June | Late May-mid-July |
| P. x canescens | Great Lakes region | Late Apr | Late May |
| P. deltoides | Lower Mississippi Valley NE US | Early Mar–early Apr Apr–early May | Mid-May–late Aug May–mid-June |
| spp. monilifera | Alberta Lincoln, Nebraska | — Apr–May | late June–early Aug June |
| spp. wislizeni | Albuquerque, New Mexico | Apr–May | June-July |
| P. fremontii | Central Arizona | mid-Feb-mid-Mar | Mar-Apr |
| P. grandidentata | Syracuse, New York S Michigan New England N Great Lakes region | Mid-Mar-mid-Apr Late Mar-min-May Mid-Mar-Apr Late Apr-early May | Mid-May—late May early May—late June May—early June Late May—early June |
| P. heterophylla | Mississippi | Mar-May | Apr–July |
| P. maximowiczii | Rochester, New York | Late Apr | Aug |
| P. nigra | Rochester. New York | Apr | Late May |
| P. tremula | N Great Lakes region | Mid-Apr | Mid-May |
| P. tremuloides | Great Lakes region Alberta, Canada New England Interior Alaska | Late Mar–early May Early Apr–early May Mid-Mar–Apr Apr–May | Mid-May—mid-June Mid-May—mid-June May—early June Late May—early June |
| P. tremula | N Great Lakes region | Mid-Apr | Mid-May |

marized below, but for more detail refer to Einspahr and Benson (1964), Farmer and Nance (1968), Gladysz (1983), Johnson (1945), Larsson (1975), Stanton and Villar (1996), Stettler and others (1980, 1996), Wettstein (1933), and Wyckoff (1975).

- Branches with flower buds are collected from male clones in late winter after cold requirements for dormancy have been satisfied. The branches are incubated in a controlled environment in water-filled containers. (Water should be changed 2 to 3 times per week. Before branches are placed in water and each time the water is changed, their ends should be recut. This removes 1 to 2 cm of wood and exposes fresh xylem to maintain water uptake.) Pollen is usually produced in 1 to 2 weeks, depending on species and temperature conditions. Pollen can be collected and stored in a desiccator for 1 to 2 months at about 0 to 1 °C and low humidity. For longer storage, the pollen should be kept under vacuum at -20 °C according to the procedure described by Hermann (1969).
- Branches or grafted material from female clones are brought into a controlled environment after cold requirements have been satisfied. This is usually timed to be several days after male branches are collected or after pollen has been extracted. The best length for cut branches is about 1 m. The cut stems are treated as described above for male branches. Alternatively, grafted or rooted cuttings have been recommended for species with large catkins or with longer flowering and seed maturation periods such as occur in eastern cottonwood.
- As the female flowers begin to elongate, pollen is applied with a brush or atomizer. Pollen is sometimes applied to flowers over several days to ensure good pollination and seed yield. Small quantities of viable, select pollen are often mixed with heat-killed pollen to extend the amount available. To make crosses between individuals with poor compatibility, irradiated or otherwise sterile pollen (mentor pollen) from a compatible source is mixed with the desired viable pollen (Stettler and Guries 1976). It may be necessary to remove a sig-

nificant number of flowers from the branches in order to ensure enough water, nutrition, and carbohydrate for full development of a limited number of catkins. Cooler greenhouse temperatures (15 to 21 °C) are better than warmer temperatures. Seeds are collected as the ripened capsules open. *In vitro* embryo culture has also been used in hybrid breeding programs where seed yield is low or non-existant.

An individual eastern cottonwood tree, measured to be 12.3 m in height with a stem diameter of 0.6 m and a crown spread of 13.8 m, bore about 32,400 catkins. These produced about 27 capsules per catkin and about 32 seeds per capsule. The average weight of 100 seeds (with cotton) was 0.065 g. On this basis, it was estimated that this tree produced nearly 28 million seeds, weighing about 18.2 kg (Bessey 1904). Aspen species also produce seeds in large quantities. Reim (1929) reported the following estimates of seed production for sample trees of European aspen in Estonia and Finland:

| Age of tree (yr) | Catkins (no.) | Seeds (no.) |
|------------------|---------------|-------------|
| 8 | 9 | 8,700 |
| 25 | 1,200 | 1,275,000 |
| 25 | 500 | 205,000 |
| 45 | 10,000 | 3,300,000 |
| 100 | 40,000 | 54,000,000 |

Although poplar seeds seem to be available each year, there have been few studies thoroughly documenting annual periodicity (Burns and Honkala 1990). Cottonwoods and balsam poplar (Figure 1) produce large seedcrops almost every year; aspens produce some seeds almost every year, and bumper crops are produced at intervals of 3 to 5 years. Six-year records for seed shedding by balsam and Petrowsky poplars in Alberta indicated an abundance of seeds in all years; aspen produced heavy seedcrops about 3 of every 7 years and comparatively little or no seeds in the other years (Moss 1938). During a 3-year period in interior Alaska, there was 1 excellent and 2 poor seedcrops (Zasada 1996).

Annual flowering records of 25- to 33-year-old quaking aspen clones (17 female and 16 male) established as grafts in a Wisconsin breeding arboretum indicated that the females flowered in 70% of the years of a 20- to 26-year period; males in 80% of the years and 2 bisexual clones in 78% of the years. (Note: these clones were randomly selected based on superior phenotypic characteristics, with no prior knowledge of tree gender. The male to female ratio for this collection covering a wide geographic area was basical-

ly 1:1 and substantiates studies cited above.) Individual female clones flowered in as few as 41% and as high as 100% of the years; individual male clones flowered in as few as 55% and as high as 100% of the years. Males tended to flower more frequently than females, with 38% of the male clones flowering in at least 95% of the years compared to 18% of the female clones flowering in at least 95% of the years. Eleven grafted clones established in the arboretum flowered 1 year after planting. Years when widespread flowering occurred in a Wisconsin arboretum appeared to be related to below normal rainfall in May of the previous years (Wyckoff 1996).

One clone of quaking aspen was established in the same year as both grafts and rooted root sprouts. The grafted ramets flowered in 70% of the years in a 23-year period; the rooted ramets flowered in 4% of the those years (Wyckoff 1996).

Figure 1—Populus balsamifera, balsam poplar: tree at peak stage of seed dispersal.



Flowering of 24- to 36-year-old grafted clones of bigtooth aspen (3 female and 7 male) was also followed in the above-mentioned Wisconsin arboretum. The female clones flowered in 35% of the years in a 20- to 25-year observation period and the males in 18% of the years. Flowering of individual female clones occurred in from 29 to 40% of the years; male clones flowered in 0 to 50% of the years (Wyckoff 1996).

Mature catkins are made up of many capsules, each developed from an individual flower (figures 1 and 2). The number of viable seeds per capsule has been reported to vary from 2 to 7 for quaking aspen (Brown 1989; Henry and Barnes 1977; Nagaraj 1952; Spies 1978); 2 to 10 for bigtooth aspen (Henry and Barnes 1977); 2 to 4 for bigtooth-quaking aspen hybrids (Henry and Barnes 1977); about 1 for white poplar (Spies 1978); 1 to 2 for white poplar hybrids with bigtooth aspen (Spies 1978); and 8 to 15 (Nagaraj 1952), 32 (Bessey 1904), and 40 to 60 for eastern cottonwood (Farmer and Nance 1968). Estimates of seed production per catkin for quaking aspen have varied considerably among studies and locations: 500 in central Alberta (Brown 1989), 77 in northern Wisconsin (Rudolph 1978) 280 to 290 in southern Michigan, (Henry and Barnes 1977; Spies 1978), and 150 to 300 in central Wisconsin (Einspahr and Benson 1964). Henry and Barnes (1977) reported 500 seeds per catkin for bigtooth aspen. Spies (1978) reported about 11 seeds per catkin for white poplar, 281 for quaking aspen, and 102 for the hybrid P. × rouleauiana Boivin.

Figure 2—*Populus*, poplar: catkins consisting of mature but unopened capsules.—*P.deltoides* ssp. *monilifera*, plains cottonwood (**top**); *P. fremontii*, freemont cottonwood (**middle**); *P. freemontii* ssp. *wislizeni*, Rio Grande cottonwood (**bottom**).



The distance traveled by poplar seeds during primary dispersal equals or exceeds that for any tree species in North America. If seeds should land in a river, the distance of

secondary dispersal can also be great. Aspen seed rain and seedling establishment have been observed in significant quantities at distances of 5 to 10 km from the nearest seed source (Dyrness and others 1988; Zasada 1996; Zasada and Densmore 1979). Large quantities of seeds are deposited in the parent stand too. The dispersal unit—seed plus hairs, also referred to as "cotton" and "coma" (Fechner 1972; Fechner and others 1981; Roe and McCain 1962)—is very buoyant and ideally suited for both vertical and horizontal long distance movement by wind and air turbulence. The hairs are an outgrowth of epidermal cells of the ovule and are attached to the seed near the radicle (Fechner 1972). The deployment of these hairs has been described by Lautenschlager (1984) and Lautenschlager and Lautenschlager (1994) for Willow and briefly summarized by Zasada and others (2005).

Estimating seed rain in the Salicaceae is more difficult than in other trees because of the small size and short life of seeds and the type of dispersal unit. Water-filled seed traps and germination seed traps have proved useful (Walker and others 1986; Zasada 1996; Zasada and Densmore 1979), as have traps that use sticky substances. Water is a particularly good medium in which to catch seeds because once the dispersal unit lands on water it remains and because Salicaceae seeds germinate in water, allowing an assessment of viability.

A seed consists of an embryo surrounded by a thin transparent seedcoat. Seeds are very small, measuring but a few millimeters in length and width (figures 3, 4, and 5). There may be a rudimentary endosperm, but it apparently contributes nothing to the vigor of seeds during germination (Simak 1980). Nagaraj (1952) reports that the endosperm is completely consumed by the developing embryo in both quaking aspen and eastern cottonwood. The dry seeds tend to be tan to straw-colored in some species and green in others. Seed weights can vary substantially within a species and among sympatric species. For example, quaking aspen seeds were reported to weigh 0.127 g/1,000 seeds (223,200/oz) (Spies 1978), 0.133 g/1,000 seeds (212,000/oz) (Benson 1972), and 0.035 g/1,000 seeds (818,000/oz) (Henry and Barnes 1977) and bigtooth aspen, 0.091 g/1,000 seeds (312,000/oz), 0.093 g/1,000 seeds (306,000/oz), and 0.021 g/1,000 seeds (1,350,000/oz), respectively, for seeds of the 2 species collected in different years. The seed size of hybrids may be intermediate or smaller than that of their parents (Henry and Barnes 1977; Spies 1978). Tables 4 and

Figure 3—*Populus balsamifera*, balsam poplar: catkins in different stages of capsule opening. Capsules on the catkin in the foreground are unopened whereas those on the catkin in the background, and on the same branch as catkin in foreground, are fully opened and their cotton is fully expanded. The small dark dots in the cotton mass are individual seeds.



Figure 4—*Populus*, poplar: cleaned seeds of quaking aspen, *P. tremuloides* (**left**); cottonwood, *P. deltoides* (**center**); and bigtooth aspen, *P. grandidentata* (**right**); units on the scale at right are millimeters.



5 provide seed weight information for several poplar species and their hybrids (Wyckoff and Harder 1996). These seed weights are in agreement with other published information (Schreiner 1974) and support the reports of intermediate seed weight of hybrids. Section Leuce poplars tend to have smaller and lighter weight seeds than do species of other sections.

Collection, extraction, and cleaning of seeds. Seeds can be safely collected when a small percentage of capsules begin to open (Brown 1989; Fung and Hamel 1993; Johnson 1946; Maisenhelder 1951; Moss 1938; Wyckoff 1975). For aspen, it has been suggested that catkins should be picked from the trees when the seeds are a light straw color; those collected before reaching this stage do not ripen completely, reducing the yield of viable seeds (Brown 1989; Faust 1936). Branches with attached, immature catkins can be collected, placed in water, and ripened in a greenhouse. Seeds are collected as open capsules.

Care must be taken in handling catkins after they have been removed from the tree. They should be transported in a container, for example a large paper bag, that allows some air circulation and from which water can evaporate; this is particularly true if the catkins are to be kept in the container for several days during transport. For rapid drying, catkins should be spread out in thin layers in pans or on screens at room temperatures as soon as possible. Seeds will be shed in 1 to 5 days, depending on the ripeness of the catkin. Eastern cottonwood seeds also have been extracted by putting the ripe catkins through a standard seed macerator with the cylinder teeth 1.3 cm (½ inch) apart and running the macerated catkins over a clipper fanning mill (Engstrom 1948).

If the catkins are permitted to mature on cut branches in water culture, the seeds can be collected with a shop vacuum cleaner using a clean cloth bag substituted for the dust bag (Harder 1970; Roe and McCain 1962). Seeds from detached catkins spread out to dry in a thin layer can also be collected with this machine.

The most efficient method for freeing poplar seeds from the cotton is by tumbling them in a rotating drum or stream of relatively high pressure air. For small quantities of seeds, separation can be done by placing the seeds with cotton in a container over a nest of soil sieves or between 2 soil sieves and applying a stream of air at high velocity to tumble the seeds in the container. The seeds fall through to the lower screen of smaller sieve openings (Einspahr and Schlafke 1957; Fung and Hamel 1993; Roe and McCain 1962). Compressed air from any source or air from a vacuum cleaner exhaust can be used. Screen mesh size (openings per inch) will depend on seed size (table 4); a larger-seeded

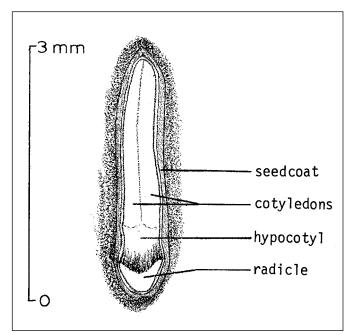
Table 4—*Populus,* poplar, cottonwood, aspen: seed weights by soil sieve size (20 to 50 mesh) st Seeds (millions)/weight 20-mesh 28-mesh 50-mesh 40-mesh **Species** /g /oz /oz Æ /oz /oz /g P. alba 5.09 2.31 8.89 4.03 19.71 8.94 P. balsamifera 7.90 3.58 8.69 3.94 1.23 2.06 spp. trichocarpa 2.71 4.54 7.50 3.40 13.87 P. x canescens 6.29 2.93 1.33 P. deltoides 4.92 2.23 P. grandidentata 21.52 9.76 39.58 17.95 P. tremula 17.46 7.92 13.19 5.98 10.70 P. tremuloides 18.46 8.37 23.62 Some hybrid crosses+ 10.61 4.81 17.68 8.02 38.68 17.54 P tremuloides x P. tremula P. tremula x P. tremuloides 18.43 8.36 44.10 20.00 P. tremuloides x P. canescens 16.27 7.38 P. canescens x P. tremuloides 7.74 3.51 13.38 6.07 35.57 16.13 P. grandidentata x P. alba 23.09 10.47 47.83 21.69 P. alba x P. grandidentata 4.81 2.18 10.52 4.77 15.79 7.16 35.10 15.92 14.04 19.45 30.96 8.82 P. grandidentata x P. canescens P. canescens x P. grandidentata 7.08 3.21 10.36 31.00 14.06 4.70 P. deltoides x P. balsamifera 1.97 4.34 5.18 2.35 60.86 P. deltoides x P. nigra 4.43 2.01 6.90 3.13 27.60 P. deltoides x P. trichocarpa 3.00 1.36 4.54 2.06 P. trichocarpax P. balsamifera 3.20 1.45 4.83 2.19 Source: Wyckoff (1999).

species, for example cottonwood, requires larger mesh screens (Einspahr and Schlafke 1957). Nests of sieves recommended for aspen are 20-, 28-, 40-, and 50-mesh soil screens from top to bottom (Harder 1970). Seeds were collected on the 40- and 50-mesh screens, with the best seeds on the 28- and 40-mesh screens for aspen and 20- to 28 mesh screens for cottonwood (Fung and Hamel 1993; Harder 1970; Rudolph 1978). Larger quantities of seeds may be cleaned efficiently in a rotating drum with or without a fan to blow the seeds through the wire seed screen; the cotton will remain in the drum. Small quantities of seeds can be separated from the cotton by rubbing them over a wire soil screen with suitably small mesh, by hand, or with a heavy brush (Faust 1936; Maisenhelder 1951). However, only about 20% of the seedlot can be extracted by this method (Maisenhelder 1951). Simak (1980) stresses that dried seeds can be brittle and damaged with rough handling during the extraction process.

Sieve=standard soil screen sieve openings per square inch.
In hybrid crosses, the female parent is listed first.

Debris can be partially removed from poplar seedlots by carefully applying low-pressure air to seeds placed in a 500-ml Erlenmeyer flask held at a 30 to 45% angle. A highly efficient technique used routinely by the University of

Figure 5—*Populus*, poplar: longitudinal section through the embryo of a seed.



| | Seeds (x million)/weight | | | | |
|------------------------------|--------------------------|-----------|---------|-------|---------|
| Species | Range | | Average | age | |
| | Лeg | /b | kg | /b | Samples |
| P. deltoides | 0.44–3.31 | 0.20-1.50 | 0.77 | 0.425 | 6+ |
| P. deltoides spp. monilifera | 0.55-1.06 | 0.25-0.48 | _ | _ | 4+ |
| P. grandidentata | _ | _ | 6.62 | 3.00 | I |
| P. heterophylla | 0.31-0.36 | 0.14-0.16 | 0.34 | 0.15 | 4 |
| P. tremula | 5.89-16.65 | 2.66-7.55 | 8.09 | 3.67 | 30 |
| P. tremuloides | 5.51-6.62 | 2.5-3.0 | 6.00 | 2.75 | _ |

Minnesota's Aspen and Larch Genetics Cooperative employs a vacuum seed sorter built after the one described by Edwards (1979). Seedlots cleaned by this technique are virtually free of contamination, an important consideration when seeds are to be sown mechanically in containers.

Storage of seeds. Under natural conditions, poplar seeds have been reported to maintain viability from 2 weeks to a month, varying with species, season, and microenvironment. There is some evidence that poplar seeds may have a longer lifespan under apparently adverse conditions such as in colder soils (Graham and others 1963; McDonough 1979; Moss 1938; Trappe 1964; Zasada and Densmore 1977).

Poplar seeds are one of the best examples of seeds with a short life-span (microbiotic seeds) among tree species. However, with proper drying and storage at subfreezing temperatures in sealed containers, the viability of seeds of eastern cottonwood (Tauer 1979, 1995; Wang 1982), and quaking and bigtooth aspen (Benson and Harder 1972, 1996; Wang 1982) have been maintained at fairly high levels for 10 to 12 years. Loss in viability during these relatively long storage periods varies among species and trees within species (Asakawa 1980; Benson and Harder unpublished data; Fechner and others 1981; Simak 1980; Tauer 1979, 1995; Wang 1982; Zasada and Densmore 1977, 1980). For example, Tauer (1995) found that percentage germination varied from 3 to 53% among individual trees after 12 years of storage, whereas initial germination ranged from 47 to 100%.

There is no single method of storage found to be generally acceptable for all species (Simak 1980). There are several elements that are important for maintaining long-term viability. Prestorage drying during capsule opening and immediately after extraction is essential for successful storage (Simak 1980). The desired moisture content for several species seems to lie between 6 and 10% (dry weight basis) (Simak 1980; Tauer 1979; Zasada and Densmore 1977,

1980), although Wang (1982) reported good long-term storage at 11 to 15% moisture content (dry-weight basis). Seed viability is maintained at lower moisture contents, but there is an indication that seedling vigor is reduced under these conditions (Simak 1980). Recommendations for drying time to achieve these approximate moisture contents have varied: for example, 2 to 3 days at 21 °C (Moss 1938); 3 to 8 days at 24 °C (Faust 1936); air-drying for 7 days (Tauer 1979); 1 day at 35 to 40 °C, and 1 day of drying over calcium chloride (CaCl₂) (Simak 1980). If achieving a specified moisture content is important, a method should be used that attains the desired content as quickly as possible while not affecting seed viability.

A number of research trials have compared storage under vacuum and with various desiccants to storage in sealed containers; unfortunately, the results are not definitive. In some cases, they work and in others they seem to be of no benefit or may even have a negative effect on viability.

Benson and Harder (1972) compared 4-year germination results from 40-mesh aspen and aspen hybrid seeds stored over calcium chloride in a desiccator at 4.4 °C and -24 °C. Freezer storage maintained higher levels of viability in each of the 4 years with the exception of 2 hybrids of bigtooth aspen during the first year. By year 4, all seedlots stored at 4.4 °C were either nonviable or had considerably reduced germination. Freezer-stored seeds maintained a high level of germinative ability at the end of 4 years, with the exception of gray poplar hybrids. Benson and Harder's study (1977, 1996) indicates that germination of freezer-stored seed of quaking aspen dropped from an average of 98% to 65% over a 10-year period. Hybrid seeds and 50-mesh seeds generally had lower germination than quaking aspen and 40-mesh seeds after 10 years of freezer storage. Seed viability of 3 of 4 open-pollinated cottonwood seedlots stored at -24 °C over calcium chloride did not decrease during 8 years of storage.

Hellum (1973) found that balsam poplar seedlots stored in sealed containers without desiccant at 7 °C and 21 to 24 °C rapidly lost viability after 130 days at both temperatures. Cold-stored seedlots retained viability longer (40 vs 5% at 200 days) but viability dropped to 5% at 245 days.

Simak (1980) reported that storage of European aspen seeds with a desiccant reduced viability because it dried seeds to a sub-optimal moisture content. Simak (1980) concluded that, when using desiccants, the desired moisture content of the seeds should be known and the type and quantity of desiccant should be selected to achieve the desired conditions. For example, seeds will equilibrate at the desired moisture content in an atmosphere of 10 to 30% relative humidity, and thus the desiccant should be selected that provides these conditions (Simak 1980). The optimum rate of drying is not known. Tauer (1979, 1995) reported that there was no difference in viability between cottonwood seeds stored with and without a vacuum at -22 °C after about 6 years. However, after 12 years, seeds from different families stored in a vacuum germinated at 10 to 99%, whereas those without vacuum germinated at 3 to 53%.

The one aspect of storage about which there seems to be no question is temperature conditions for long-term storage. Seeds should be extracted and placed in subfreezing storage as soon as possible. Seeds from boreal and Arctic species and those from warm climate species all seem to have the same general requirements. Temperatures from –5 to –24 °C seem acceptable and easy to achieve and maintain (Benson and Harder 1972; Fechner and others 1981; Moss 1938; Simak 1980; Tauer 1979; Wang 1982; Zasada and Densmore 1977, 1980). Seeds can be stored at 0 to 5 °C, but longevity is shorter and high levels of abnormal germination may occur sooner than at sub-freezing temperatures.

Germination tests. The criteria used to define germination are important when evaluating germination in the Salicaceae. The standards proposed by Simak (1980) for Salix and Populus germination provide a basis for assessing germination (figure 6). The work of Simak (1980) illustrates convincingly that use of criteria that do not include all of the stages leading up to appearance of a "normal" seedling may be suspect. Development of the hypocotyl hairs—or "coronet" as described by Fechner and others (1981)—and attachment of these hairs to the substrate is a departure from the usual pattern of epigeal germination (other species do not have these specialized hairs) and should be an assessment criteria for germination. The average time elapsed to achieve the various stages of development under greenhouse conditions are shown in figure 6; they will, however, vary depending on temperature and water availability (McDonough

1979; Schreiner 1974; Simak 1980).

Poplar seeds do not exhibit dormancy; they germinate at temperatures ranging from 2 to 40 °C (figure 7). Simak (1980) provides a thorough description of abnormal germination in Salicaceae. Average time required for aspen seeds to achieve various stages of germination under greenhouse conditions are indicated in hours and days (Wyckoff 1996). Optimum temperatures for germination may vary with species and possibly within widely distributed species like quaking aspen, but they appear to be in the range of 20 to 30 °C. Germination rate increases with temperature but appears to be fairly uniform above 15 to 20 °C and may decline slightly above 30 to 35 °C (figure 7). Temperatures above 35 °C caused a large decline in germination in aspen but had little effect on eastern cottonwood (Farmer and Bonner 1967; Faust 1936; Moss 1938; McDonough 1979; Zasada and Densmore 1980; Zasada and Viereck 1975). Seeds germinate fully in complete darkness, but rate of germination may be less than in light (Asakawa 1980; McDonough 1979).

Germination occurs on a wide variety of substrates. Some *Populus* species appear to have fairly exacting requirements for germination whereas others are less affected. Substrates with a steady supply of water during germination and early seedling development and a neutral or slightly acidic to slightly basic pH provide conditions for maximum germination (Dickmann and Stuart 1983; Farmer and Bonner 1967; Faust 1936; Fechner and others 1981; McDonough 1979; Segelquist and others 1993). Seeds germinate while floating in water or when fully submerged (Hosner 1957; Krasny and others 1988). Substrates with high salt concentrations appear to reduce germination potential (Faust 1936; Krasny and others 1988; McDonough 1979; Shafroth and others 1995).

At the University of Minnesota's Aspen and Larch Genetics Cooperative, seeds are germinated on damp filter paper in petri dishes for viability checks. However, for estimates of germination and vigor of seedlots to be used in nursery beds and containers, seeds are sown in clay saucers filled with commercial soil-less mix. This technique is more important for seedlots with germination less than 70 to 80% because it gives a more accurate prediction of cell occupancy in containers and seedlings per area in seedbeds (Wyckoff 1996).

Aspects of germination outlined above apply to newly collected seeds. Results may vary for the following reasons:

• Seeds stored for varying lengths of time may germinate slowly and exhibit poorer germination than would be

Figure 6—*Populus*, poplar: stages in the normal germination of a seed (adapted from Simak (1980) and McDonough (1979).

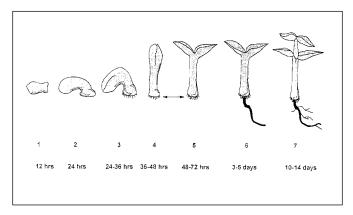
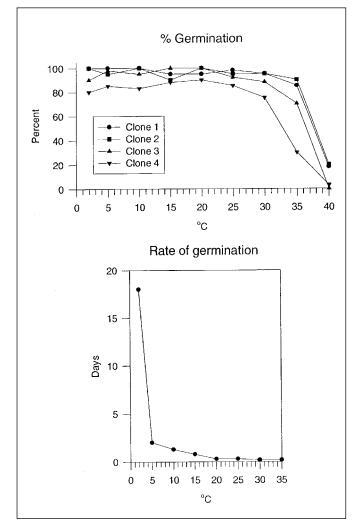


Figure 7—*Populus tremuloides*, quaking aspen: effects of temperature on percentage germination and germination rate in seeds (from McDonough 1979); rate is expressed as time for 10% of seeds to germinate.



- expected for fresh seeds; this may be particularly true when germinating outside the optimum temperature range (Farmer and Bonner 1967; McDonough 1979).
- Small seeds may not germinate as well as large seeds.
 For example, Faust (1936) found that seeds graded to a 40-mesh soil screen showed a germination percentage of less than half that of seeds graded to a 30-mesh soil screen. The same relation holds true for seeds from 40-and 50-mesh soil screens (Rudolph 1978).
- Germination of stored seeds of white poplar was reduced due to too rapid imbibition of water (Polya 1961).

Seed testing rules (ISTA 1993) recommend that germination tests consist of four 100-seed replications and that tests be conducted at temperatures between 20 and 30 °C, with initial counts after 3 days. The results of the research summarized above suggest that using temperatures of 20 to 25 °C might be best for all seeds, including those tested following storage. Because of the rapid rate of germination and germinant development, there will be instances where evaluation would be desirable after 1 or 2 days, particularly when comparing germination rates of stored vs. newly collected seeds. Earlier versions of seed testing rules (ISTA 1966) called for using 0.25 g of seeds per replicate. Because of the small size of poplar seeds (table 4), this is an unmanageable number of seeds for most species.

Nursery practice. Poplar, aspen, and cottonwood seedlings can be produced in containers or as bareroot stock. High-quality seedlings can be grown under either system or a combination of the two (for example, plug+1 stock). The choice of a seedling production system will be determined by climate, economics, the method/system of planting, available facilities and equipment, and the type of seedling (diameter and root system characteristics) that will best meet management objectives. Containerized production seems to be more common, particularly in northern areas where greenhouse production can provide a longer and warmer growing season.

Early nursery techniques for direct-sowing cottonwood seeds into seedbeds have been described by Bull and Muntz (1943), Einspahr (1959), Engstrom (1948), Gammage and Maisenhelder (1962), Maisenhelder (1951), Peterson and Peterson (1992), Schreiner (1974), and Wycoff (1960). Currently, both bareroot and container-grown aspen and aspen hybrid seedlings are being produced on a commercial scale. Bareroot seedlings are grown by direct-sowing cleaned seedlots onto seedbeds that are formed with sideboards and watered prior to sowing. Seeds are sown at a

density of 265 viable seeds/m² (25/ft²) to produce 42 to 63 plantable seedlings/m² (4 to 6/ft²) at lifting. The beds are lightly watering again after sowing, then covered with 1.3-cm ($\frac{1}{2}$ -in) mesh hardware cloth and 50% shadecloth (Wyckoff 1996). Sowing is often done by hand: enough seeds to cover a given area of bed space are weighed out and sprinkled from vials with small holes drilled in the caps. Mechanical sowing is used where seeders capable of handling such small seeds are available.

Seedbeds are watered from an overhead irrigation system as needed during the first 3 weeks to maintain a moist surface without runoff or standing water; the seedbed covers are left in place during irrigation. The shadecloth is removed at 3 weeks, having served primarily to reduce surface drying and allowing irrigation without removal of seedbed covers. The hardware cloth is left in place until seedlings begin to reach it, for it can serve as protection against hail. Seedlings are lifted in the fall after leaf drop, then graded and placed in polyethylene lined boxes for storage at -2 to -4 °C. Packing material such as sphagnum moss, shredded wet newsprint, and hydromulch have been used to keep roots from desiccating during storage. The same technique has also been used successfully with cottonwood, balsam poplar, and poplar hybrids (Wyckoff 1996).

Containers of different sizes and shapes have been used to produce aspen seedlings. However, plug-type containers with cavity volumes of 350 to 450 cm³ (21 to 27 in³) provide sufficient growing space to produce a large seedling with 5 to 7 mm (0.2 to 0.3 in) root collar diameters and 60 cm (2 ft) heights in 1 growing season (Burr 1985; Wyckoff and others 1995). The containers are typically sown by hand or with precision mechanical seeders, germinated in a greenhouse, then moved outside for the remainder of the growing season. Seedlings are planted in the same year that they are grown or stored for planting the following year. The time of planting will determine the sowing schedule, provided greenhouses can be heated (Carlson and Fung 1996).

A third technique, using both greenhouse and nursery beds to produce plug+1 bareroot aspen seedlings, combines the advantage of seed-use efficiency of greenhouse containers with the production of a high number of large-diameter seedlings from seedbeds (Wyckoff 1996). Typically, seeds are mechanically sown into horticulture bedding flats with cavity volumes of 15 to 25 cm³ (0.9 to 1.5 in³) and 1,280 cavities/m² (119/ft²). These are kept under greenhouse conditions for 8 to 9 weeks. At the end of this time, 8- to 10-cm

(3- to 4-inch) tall seedlings are transplanted into seedbeds at densities of 43 to 54 seedlings/m² (4 to 5 seedlings/ft²) and grown for one season. On average, it requires 1.5 to 2 viable seeds to produce 1 container seedling with a minimum 5-mm (0.2-in) root collar diameter; 5 to 6 viable seeds to produce a bareroot seedling with a minimum 7-mm (0.3-in) root collar diameter; and 2.7 seeds to produce a plug+1 bareroot seedling with a minimum 7-mm (0.3-in) root collar diameter. Seedlings grown in the plug +1 regime attain heights of 1 m (3.2 ft) in a single growing season (Wyckoff 1996).

The following features are common to all growing systems:

- Sowing is most efficient when seeds are separated from the hair, which makes it easier to control seeding density and distribution in nursery beds and containers.
- It is necessary to determine seedlot viability prior to sowing; this is particularly important for seeds that have been stored for several or more years.
- Covering seeds with more than a few millimeters of soil may significantly reduce germination (Maisenhelder 1951; McDonough 1979; Richter 1936).
- · Maintaining adequate water content of the seedbed surface is critical for germination and establishment. Application of a fine spray of water causes less flooding of the seedbed and less seed movement, resulting in more rapid seedling establishment and more efficient use of seeds.
- Shading may be beneficial during germination, but seedlings will grow most rapidly in full light (Burns and Honkala 1990).
- Use of a fungicide may be necessary because of the continuous high moisture levels during early development (Shea and Kuntz 1956). This may be more critical in greenhouse production where temperature and relative humidity are more conducive to development of damping-off fungi.

Seedling production is important in breeding and clone development, but once desirable clones have been identified for use in intensively managed biomass and energy plantations they are propagated exclusively by vegetative reproduction. For a discussion of various aspects of vegetative reproduction see Dickmann and Stuart (1983), FAO (1980), Stettler and others (1996), and Dickmann and others (2001).

References

- Andrejak GE, Barnes BV. 1969. A seedling population of aspens in southeastern Michigan. Michigan Botanist 8: 189-202
- Asakawa S. 1980. Storage of Populus maximowiczii seeds. In: Proceedings, International Symposium on Forest Tree Seed Storage; 1980 September 23-27; Chalk River, ON. Ottawa: Canadian Forestry Service: 136-141.
- Baker S. 1925. Aspen in the central Rocky Mountain Region, Dept. Bull.
- 1291. Washington, DC: USDA Forest Service. 47 p.
 Barnes BV. 1961. Hybrid aspens in the lower peninsula of Michigan. Rhodora 63(775): 311–324.

 Barnes BV. 1966. The clonal growth habit of American aspens. Ecology
- 47(3): 439-447.
- Barnes BV. 1969. Natural variation and delineation of clones of Populus tremuloides and P. grandidentata in northern lower Michigan. Silvae Genetica 18: 130-142.
- Benson MK. 1972. Breeding and establishment—and promising hybrids. In Aspen: Symposium Proceedings, Gen, Tech, Rep, NC-1, St, Paul: USDA Forest Service, North Central Forest Experiment Station: 88–96.
- Benson MK, Harder ML. 1972. Storage of aspen seed. Genetics and Physiology Notes 11. Institute of Paper Chemistry. 4 p.
- Benson MK, Harder ML. 1996. Unpublished data. Grand Rapids, MN: University of Minnesota Aspen and Larch Genetics Cooperative and USDA Forest Service, North Central Experiment Station.
- Bessey CE. 1904. The number and weight of cottonwood seeds. Science 20(499): 118-119.
- Brayshaw TĆ. 1966. Native poplars of southern Alberta and their hybrids. Pub. 1109. Ottawa: Canada Department of Forestry. 40 p.
- Brown KR, 1989. Catkin growth, seed production, and development of seed germinability in quaking aspen in central Alberta. Tree Planters' Notes 40(20): 25-29.
- Bull H, Muntz HH. 1943. Planting cottonwood on bottomlands. Bull. 391. [Starkville], MS: Mississippi State College Agricultural Experiment Station.
- Burns RM, Honkala BH, tech. coord. 1990. Silvics of North America. Volume 2, Hardwoods. Agric. Handbk. 654. Washington, DC: USDA Forest Service. 877 p.
- Burr KE, 1985. Greenhouse production of quaking aspen seedlings. In: Intermountain Nurseryman's Association Meeting; 1985 August 13-15; Fort Collins, CO: 31-37.
- Carlson M, Fung MYP. 1996. Personal communication. Vernon, BC: British Columbia Forest Service, Kalamalka Research Station.
- Ceulemans R. 1990. Genetic variation in functional and structural productivity determinants in poplar. Amsterdam: University of Antwerp, Thesis Publishers, 99 p.
- Comtois PJ, Simon P, Payette S. 1986. Clonal constitution and sex ratio in northern populations of balsam poplar. Holarctic Ecology 9(4): 251-260.
- DeByle NV, Winokur RP, eds. 1985. Aspen: ecology and management in the western United States. Gen. Tech. Rep. RM-119. Fort Collins, CO: USDA Forest Service, Rocky Mountain Forest and Range Experiment Station.
- Dickmann DI, Stuart KW. 1983. The culture of poplars in eastern North America, East Lansing: Michigan State University, Department of Forestry.
- Dickmann DI, Isebrands JG, Eckenwalder JE, Richardson J, eds. 2001. Poplar culture: North America. Ottawa: NRC Press.
- Dyrness CT, Viereck LA, Foote MJ, Zasada JC. 1988. The effect on vegetation and soil temperature of logging flood-plain white spruce. Res. Pap. PNW-392. Corvallis, OR: USDA Forest Service, Pacific Northwest Forest and Range Experiment Station. 45 p.
- Eckenwalder JE. 1977. North American cottonwoods (Populus Salicaceae) of sections Abaso and Aigeros. Journal of the Arnold Arboretum 58: 193-208.
- Eckenwalder JE. 1980. Foliar heteromorphism in Populus (Salicaceae), a source of confusion in the taxonomy of tertiary leaf remains. Systematic Botany 5: 366-383.
- Edwards DGW. 1979. An improved air seed-sorter for laboratory use. BC-X-188. Victoria, BC: Environment Canada, Pacific Forest Research
- Einspahr DW, Schlafke D. 1957. A method for aspen and cottonwood seed extraction. Tree Planters' Notes (28): 10.
- Einspahr DW. 1959. Nursery production of aspen seedlings. Tree Planters' Notes 35: 22-24.
- Einspahr DW. 1960a. Abnormal flowering behavior in aspen. Iowa State
- Journal of Science 34(4): 623–630. Einspahr DW. 1960b. Sex ratio in quaking aspen and possible sex-related characteristics. 5th World Forestry Congress Proceedings 2: 747–750. Einspahr DW, Benson MK. 1964. Production and evaluation of aspen
- hybrids. Journal of Forestry 62: 806-809.

- Einspahr DW, Benson MK. 1971. Sex ratio and flowering in quaking aspen. Annual Report 23. Project 1800, Genetic Improvement of Aspen Basic and Applied Studies During 1971. Appleton, WI: Institute of Paper Chemistry: 37-41.
- Einspahr DW, Winton LW. 1977. Genetics of quaking aspen. Res Pap. WO-25, Washington, DC: USDA Forest Service, 23 p. Einspahr DW, Wyckoff GW. 1990. North American aspen: timber supply,
- utilization, and research. Northern Journal of Applied Forestry 7(4): 168-171
- Engstrom A. 1948. Growing cottonwood from seed. Journal of Forestry 46: 130-132.
- Farmer RE Jr. 1964a. Cottonwood flowering as related to cold requirement of flower buds. Forest Science 10(3): 296-299.
- Farmer RE. 1964b. Sex ratio and sex-related characteristics in eastern cottonwood. Silvae Genetica 13(4): 116-118.
- Farmer RE. 1966. Variation in time of flowering and seed dispersal of eastern cottonwood in the lower Mississippi valley. Forest Science 12(3): 343-347.
- Farmer RE, Bonner FT. 1967. Germination and initial growth of eastsern cottonwood as influenced by moisture stress, temperature, and storage.
- Botanical Gazette 128 (3/4): 211–215.
 Farmer RE, Nance WL. 1968. Crossing eastern cottonwood in the greenhouse. Proceedings, International Plant Propagator's Society 17th Annual Meeting, 17: 333-338.
- Faust ME. 1936. Germination of Populus grandidentata and P. tremuloides, with particular reference to oxygen consumption. Botanical Gazette 97: 808-821
- Fechner GH. 1972. Development of the pistillate flower of Populus tremuloides following controlled pollination. Canadian Journal of Botany 50: 2503-2509.
- Fechner GH, Burr KE, Myers JF. 1981. Effects of storage, temperature, and moisture stress on seed germination and early seedling development of trembling aspen. Canadian Journal of Forest Research 11:718–722.
- FAO [Food and Agriculture Organization of the United Nations]. 1980. Poplars and willows in wood production and land use. For Series 10. Rome: FAO, 328 p.
- Friedman JM, Scott ML, Auble GT. 1997. Water management and cottonwood forest dynamics along prairie streams. In: Knopf FL, Samson F, eds. Ecology and conservation of Great Plains vertebrates. Ecological Studies.
- New York: Springer-Verlag. Fung MYP, Hamel BA. 1993. Aspen seed collection and extraction. Tree Planters' Notes 44(3): 98–100.
- Fung MYP. 1996. Personal communication. Fort McMurray AB: Syncrude Canada Ltd.
- Galloway G, Worrall J. 1979. Cladoptsis: a reproductive strategy in black cottonwood. Canadian Journal of Forest Research 9(1): 122-125.
- Gammage JL, Maisenhelder LC. 1962. Easy way to sow cottonwood nursery beds. Tree Planters' Notes (51): 19-20.
- Gladysz A. 1983. Jakosc nasion osiki produkowanych w warunkach szklarniowych [Quality of aspen seed produced in greenhouse conditions]. Sylwan 127(2): 9-20.
- Graham SA, Harrison RP Jr, Westell CE Jr. 1963. Aspens, phoenix trees of the Great Lakes Region, Ann Arbor: University of Michigan Press. 272 p. Grant MC, Mitton JH. 1979. Elevational gradients in adult sex ratios and
- sexual differentiation in vegetative growth rates of Populus tremuloides Michx. Evolution 33(3): 914-918.
- Harder ML, 1970. Procedures for collection and extraction of Populus seed.
- Institute of Paper Chemistry, Genetics and Physiology Notes 9: 1–3. Hellum AK. 1973. Seed storage and germination of black poplar. Canadian Journal of Plant Science 53: 227-228.
- Henry RM, Barnes BV. 1977. Comparative reproductive ability of bigtooth and trembling aspen and their hybrid. Canadian Journal of Forest Research 55: 3093-3098.
- Hermann S, 1969. Practical method to conserve pollen of forest trees under vacuum. In: Proceedings, 2nd World Consultation on Forest Tree Breeding; 1969 August 7–16; Washington, DC. Rome: FAO & IUFRO.
- Holmes KW. 1982. Natural revegetation of gold dredge tailings at Fox, Alaska [master's thesis]. Fairbanks: University of Alaska. 197 p.
- Hosner JF. 1957. Effects of water upon the seed germination of bottomland trees. Forest Science 3(1): 67-70.
- Hyun SK, Noh ER, Hyun JO. 1984. A study for the nomenclature and registration for poplar species of the Section Leuce and their hybrids. In: Report to International Poplar Commission, 32nd Session of the Executive Committee, Subcommittee on Poplar Nomenclature and Registration, 1984 October 1; Ottawa. 53 p.
- ISTA [International Seed Testing Association], 1966. International rules for seed testing, Proceedings of the International Seed Testing Association 31(1): 1-152.

- ISTA [International Seed Testing Association]. 1993. International rules for seed testing: rules 1993. Seed Science and Technology 21 (Suppl.): 1-259
- Isebrands JG, Rauscher HM, Crow TR, Dickmann DI. 1990. Whole-tree process models based on structural-functional relationships, In: Dixon RK, Meldahl RS, Ruark GA, Warren WG, eds. Process modeling of forest growth responses to environmental stress. Portland, OR: Timber Press: 96-112
- Johnson LPV. 1945. Development of sexual and vegetative organs on detached forest tree branches cultured in the greenhouse. Forestry Chronicle 21: 130-136.
- Johnson LPV. 1946. Effect of humidity on the longevity of Populus and Ulmus seeds in storage. Canadian Journal of Research (Sect. C) (24): 298-302
- Johnson RL, 1965. Regenerating cottonwood from natural seedfall. Journal
- of Forestry 63(1): 33–36. Kaszkurewicz A. 1975. Establishment and early growth of *Poplus deltoides* Bartr. [PhD dissertation]. Baton Rouge: Louisiana State University, School of Forestry and Wildlife Management. 229 p.
- Kay CE, 1993. Aspen seedlings in recently burned areas of Grand Teton and Yellowstone National Parks. Northwest Science 67: 94–104.
- Kemperman, JA. 1976. Aspen clones: development, variability, and identification. For. Res. Info. Pap. 101. Sault Ste. Marie: Ontario Ministry of Natural Resources, Division of Forests, Forest Research Branch. 11 p.
- Kemperman JA, Barnes BV. 1976. Clone size in American aspens. Canadian Journal of Botany 4: 2603-2607.
- Krasny ME, Vogt KA, Zasada JC. 1988. Establishment of four Salicaceae species on river bars in interior Alaska. Holarctic Ecology 11: 210-219.
- Larsson HC. 1975. Techniques of mass-producing Jackii poplar under greenhouse conditions. Proceedings, 23rd Northeastern Tree Improvement Conference, Maple, ON: Ontario Ministry of Natural Resources: 158-164.
- Lautenschlager E. 1984. Keimungsbeobachtungen bei einigen Weidenspecies. Bauhinia 8(1): 31-35.
- Lautenschlager Fl, Lautenschlager E. 1994. Die Weiden von Mittel- und Nordeuropa. Berlin: Birkhauser Verlag. 171 p.
- Lester DT. 1961. Observation on flowering in the aspens. Northeastern Forest Tree Improvement Conference 8 (1960): 35-39.
- Lester DT. 1963. Variation in sex expression in Populus tremuloides Michx. Silvae Genetiva 12(5): 141–151. Little EL Jr, Brinkman K, McComb AL. 1957. Two natural lowa hybrid
- poplars. Forest Science 3(3): 253-262.
- MacKinnon A, Pojar J, Coupe R, eds. 1992. Plants of northern British Columbia. Edmonton, AB: Lone Pine Publishers. 35 I p.
- Maini JS, Coupland RT. 1964. Anomalous floral organization in Populus tremuloides. Canadian Journal of Botany 42: 835-839.
- Maisenhelder LC. 1951. Planting and growing cottonwood on bottomlands. Bull. 485. Mississippi Agricultural Experiment Station. 23 p.
- McDonough WT. 1979. Quaking aspen: seed germination and early seedling growth. Res. Pap. INT-234. Ogden UT: USDA Forest Service. 13
- McDonough WT. 1985. Sexual reproduction, seeds, and seedlings. In: Debyle NV, Winokur RP, eds. Aspen ecology and management in the western United States. Gen. Tech. Rep. RM-119. Fort Collins, CO: USDA Forest Service: 25-28.
- Mitchell CP, Ford-Robertson JB, Hinckley T, Sennerby-Forsse L, eds. 1992. Ecophysiology of short rotation forest crops. New York: Elsevier Applied Science. 308 p.
- Mitton JB, Grant MC. 1996. Genetic variation and the natural history of quaking aspen. Bioscience 46: 25-31.
- Moss EH. 1938. Longevity of seed and establishment of seedlings in species of Populus. Botanical Gazette 99(3): 529-542.
- Nagaraj M. 1952. Floral morphology of Populus deltoides and P. tremuloides.
- Botanical Gazette 114: 222–243. Ostry ME, Ward KT. 1991. Bibliography of *Populus* cell and tissue culture. Gen. Tech. Rep. NC-146. St. Paul: USDA Forest Service, North Central Forest Experiment Station. 26 p.
- Parkerson RH. 1977. The effects of N, P, and K fertilization on the lower stem xylem of quaking aspen in interior Alaska [PhD thesis]. Fairbanks: University of Alaska. 128 p.
- Pauley SS. 1950. Flowering habits in *Populus* [abstract]. Genetics 35: 684. Pauley SS, Mennel GF. 1957. Sex ratio and hermaphroditism in a natural population of quaking aspen. [University of Minnesota] Forest Notes 55:
- Peterson EB, Peterson NM. 1992. Ecology, management, and use of aspen and balsam poplar in the prairie provinces. Edmonton, AB: Forestry Canada, Northwest Region, Northern Forestry Center. 252 p.
- Peterson EB, Peterson NM. 1995. Aspen managers' handbook for British Columbia: Canada-British Columbia Partnership agreement on forest resource development (FRDA II). Victoria: British Columbia Ministry of Forests. 110 p.

- Polya L. 1961. Injury by soaking of *Populus alba* seeds. Nature 189(4759): 159-160.
- Pregitzer KS, Barnes BV. 1980. Flowering phenology of Populus tremuloides and P. grandidentata and the potential for hybridization. Canadian Journal of Forest Research 10 (2): 218-223.
- Rehder A. 1940. Manual of cultivated trees and shrubs. 2nd ed. New York: Macmillan. 996 p.
- Reim P. 1929. Die Vermehrung biologie der Aspe auf Grundlage des in Estland und Finnland gesamelten Untersuchungsmaterial [Rudolf PE, trans. 1935. Regeneration biology of aspen on the basis of data collected Esthonia and Finland. Silvic. Transl. 220. Washington, DC: USDA Forest Service. 23 p.]
- Richter H. 1936. Über Pappelsaaten. Forstwissenschaftliche Centralblatt 58: 813-818.
- Riemenschneider D. 1996. Personal communication. Rhinelander, WI: USDA Forest Service, North Central Research Station.
- Roe El, McCain DP. 1962. A quick method of collecting and cleaning aspen seed. Tree Planters' Notes 51: 17–18.
- Rood SB, Mahoney JM, Reid DE, Zilm L. 1995. Instream flows and the decline of riparian cottonwoods along the St. Mary River, Alberta. Canadian Journal of Botany 73: 1250–1260.
- Rudolph TD. 1978. Seed yield and quality in Populus tremuloides with gamma-irradiated pollen. Canadian Journal of Botany 56: 2967–2972.
- Santamour FS. 1956. Hermaphroditism in Populus. Northeast. In: Proceedings, Forest Tree Improvement Conference 3(1955): 28-30.
- Schreiner EJ, Stout AB. 1934. Description of ten new hybrid poplars. Bulletin of the Torrey Botanical Club 61: 449-460.
- Schreiner EJ. 1971. Genetics of eastern cottonwood. Res Pap. WO-11. Washington, DC: USDA Forest Service. 19 p.
- Schreiner EJ. 1974. Populus L., poplar. In: Schopmeyer CS, tech. coord. Seeds of woody plants in the United States. Agric. Handbk. 450. Washington, DC: USDA Forest Service: 645-655.
- Segelquist CA, Scott ML, Auble GT. 1993. Establishment of Populus deltoides under simulated alluvial groundwater declines. American Midland Naturalist 130: 274-285.
- Shafroth PB, Friedman JM, Ischinger LS. 1995. Effects of salinity on establishment of Populus fremontii (cottonwood) and Tamarix ramosissima (saltcedar) in southwestern United States. Great Basin Naturalist 55(1): Š8-65.
- Shafroth PB. 1996. Personal communication. Tempe: Arizona State University, Center for Environmental Studies.
- Shea KR, Kuntz JE. 1956. Prevention of damping-off of poplar seedlings. Forestry Science 2(1): 54-57.
- Simak M. 1980. Germination and storage of Salix caprea L. and Populus tremuloides L. seeds. In Proceedings, International Symposium on Forest Tree and Seed Storage; 1980 Sept. 23-27; Chalk River, ON. Ottawa: Canadian Forestry Service: 142-160.
- Smith CE, 1943. A study of cytology and speciation in the genus Populus L. Journal of the Arnold Arboretum 24: 275-305.
- Spies TA. 1978. The occurrence, morphology, and reproductive biology of natural hybrids of Populus alba in southeastern Michigan [MS thesis]. Ann Arbor: University of Michigan.
- Spies TA, Barnes BV. 1982. Natural hybridization between Populus alba L. and the native aspens in southeastern Michigan, Canadian Journal Forestry Research 12 (3): 653–660. Stanton BJ, Villar M. 1996. Controlled reproduction of *Populus*. In: Stettler
- RF, Bradshaw HD, Heilman PE, Hinckley TM, ed. Biology of Populus and its implications for management and conservation. Ottawa: NRC Press: 113-138.
- Steneker GA. 1973. The size of trembling aspen (Populus tremuloides) clones in Manitoba. Canadian Journal of Forest Research 3: 472-478.
- Stettler RF. 1971. Variation in sex expression of black cottonwood and related hybrids. Silvae Genetica 20: 42-46.
- Stettler RF, Guries RP. 1976. The mentor pollen phenomenon in black cottonwood. Canadian Journal of Botany 54(9): 820–830. Stettler RF, Koster R, Steenackers V. 1980. Interspecific crossability studies in
- poplars. Theoretical and Applied Genetics 58: 273-292.
- Stettler RF, Bradshaw HD, Heilman PE, Hinckley TM, ed. 1996. Populus and its implication for management and conservation. Proceedings, International Symposium; 1995 August 20-25; Seattle. Ottawa: NRC Press.
- Stout AB, Schreiner EJ. 1933. Results of a project in hybridizing poplars. Journal of Heredity 24: 216-229
- Stromberg JC. 1993. Fremont cottonwood-Gooding willow riparian forests: a review of their ecology, threats, and recovery potential. Journal of the Arizona-Nevada Academy of Science 3: 98-110.
- Stromberg JC, Patten DT, Richter BD. 1991. Flood flows and dynamics of Sonoran riparian forests. Rivers 2(3): 221-235.
- Tauer CG. 1979. Seed tree, vacuum, and temperature effects on eastern cottonwood seed viability during extended storage. Forest Science 25: 112-114.

- Tauer CG. 1995. Unpublished data. Stillwater: Oklahoma State University, Department of Forestry.
- Trappe M. 1964. Populus trichocarpa seeds endure adversities. Tree Planters' Notes 65: 31.
- Valentine FA. 1975. Genetic control of sex ratio, earliness and frequency of flowering in Populus tremuloides. In: Proceedings, 22nd Northeastern Forest Tree Improvement Conference: III-I29.
- Viereck EG. 1987. Alaska's wilderness medicines: healthful plants of the Far North. Edmonds, WA: Northwest Publishing. 107 p.
- Viereck LA. 1970. Forest succession and soil development adjacent to the Chena River in interior Alaska, Arctic and Alpine Research 2(1): 1-26.
- Viereck LA, Foote MJ. 1970. The status of Populus balsamifera and P. trichocarpa in Alaska. Canadian Field-Naturalist 84(2): 169-173.
- Viereck LA, Little EL Jr. 1972. Alaska trees and shrubs. Agric. Handbk. 410. Washington, DC: USDA Forest Service. 265 p.
- Walker LR, Žasada JC, Chapin FS III. 1986. The role of life history processes in primary succession on an Alaskan floodplain. Ecology 67(5): 1243-1253.
- Wang BSP, 1982. Long-term storage of Abies, Betula, Larix, Picea, Pinus, and Populus seeds. In: Proceedings, International Symposium on Forest Tree and Seed Storage; 1980 September 23–27; Chalk River, ON. Ottawa: Canadian Forestry Service: 142–160.
- Wettstein WV. 1933. Die Kreuzungsmethode und die Beschreibung von FI bastarden bei Populus. Zeitschrift für Zuchtung A [Pflanzenzuchtung] 18(4): 597-626.
- Weigel D, Nilsson O. 1995. A developmental switch sufficient for flower initiation in diverse plants. Nature 377: 495–500.
- Williamson AW. 1913. Cottonwood in the Mississippi Valley. Bull. 24. Washington, DC: USDA. 62 p.
- Winton LL. 1968a. Plantlets from aspen tissue cultures. Science 160: 1234-1235
- Winton LL. 1968b. Fertilization in forced aspen and cottonwood. Silvae Genetica 17(1): 20-21.

- Wycoff HB. 1960. Cottonwood seeding at the Mason State Tree Nursery. Tree Planters' Notes 41:13.
- Wyckoff GW. 1975. Procedures for crossing bigtooth and quaking aspen [unpublished manuscript]. Appleton, WI: Institute of Paper Chemistry. ÌЗ р.
- Wyckoff GW. 1996. Unpublished data. Grand Rapids, MN: University of Minnesota, Aspen & Larch Genetics Cooperative and USDA Forest Service, North Central Experiment Station.
- Wyckoff GW, Li B, Enebak S. 1995. Annual Report of the University of Minnesota/Institute of Paper Science and Technology Aspen & Larch Genetics Cooperative. Rep. 6, 75 p. Wyckoff GW, Harder ML. 1996. Unpublished data. Grand Rapids, MN:
- University of Minnesota Aspen & Larch Genetics Cooperative and USDA Forest Service, North Central Experiment Station.
- Zasada JC. 1996. Unpublished data. Grand Rapids, MN: USDA Forest Service, North Central Research Station.
- Zasada JC, Densmore RA. 1977. Changes in seed viability during storage for selected Alaskan Salicaceae. Seed Science and Technology 5: 509-518.
- Zasada JC, Densmore RA. 1979. A trap to measure Populus and Salix seedfall, Canadian Field-Naturalist 93(1): 77–79.

 Zasada J[C], Densmore R[A], 1980. Alaskan willow and balsam poplar seed
- viability after 3 years storage. Tree Planters' Notes 31(2): 9-10.
- Zasada JC, Viereck LA. 1975. Effect of temperature and stratification on germination of Alaska Salicaceae. Canadian Journal of Forest Research 5: 333–337
- Zasada JC, Viereck LA, Parkerson RH, Foote MJ, Wolff JO, Lankford LA. 1981. Natural regeneration of balsam poplar following harvesting in the Susitna Valley, Alaska. Forestry Chronicle 57(2): 57–65.
- Zasada JC, Norum RA, Van Veldhuizen RM, Teutsch CE. 1983. Artificial regeneration of trees and shrubs in experimentally burned upland black spruce/feather moss stands in Alaska. Canadian Journal of Forest Research 3: 903-913

Fabaceae—Pea family

Prosopis L.

mesquite

Franklin T. Bonner

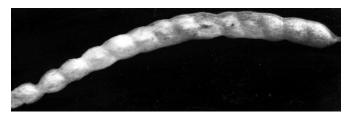
Dr. Bonner is a scientist emeritus at the USDA Forest Service's Southern Research Station, Mississippi State, Mississippi

Growth habit, occurrence, and use. Mesquites—the genus *Prosopis*—are deciduous, thorny shrubs or small trees native to the tropical or subtropical regions of the Western Hemisphere, Africa, the Middle East, and India (Sargent 1965). Three native and 1 naturalized species are considered here (table 1); all are small trees, rarely exceeding heights of 15 m. Mesquite wood is an excellent source of fuel and charcoal and enjoys heavy local use for fenceposts, crossties, and furniture. Mesquite legumes make high-quality forage for livestock and wildlife, and the seeds were widely used by native American peoples in the Southwest (Davis and others 1975; Martin and Alexander 1974; Vines 1960). The crude protein contents of honey and velvet mesquite seeds are 31 and 24%, respectively (Becker and Grosjean 1980), and the legumes of honey mesquite are high in carbohydrates (Harden and Zolfaghari 1988). Mesquite flowers are a source of excellent honey, especially in Hawaii (Skolmen 1990). The tree is a hardy nitrogen-fixer and has been planted for erosion control in Hawaii, as well as for highway landscaping and mine spoil reclamation in the Southwest (Day and Ludeke 1980).

Flowering and fruiting. Mesquite's tiny, perfect flowers are greenish white or greenish yellow in color. They are 2 to 3 mm in diameter and are borne in spike-like axillary racemes some 3 to 10 cm long. Flowering of the

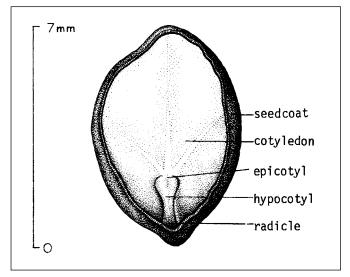
mesquites occurs generally from late March to September in the Southwest (Sargent 1965; Vines 1960). In Hawaii, mesquite begins to flower at ages of 3 to 4, and although flowering can occur throughout the year, it is most frequent in January to March (Skolmen 1990). The fruit is an indehiscent legume (pod) that ripens from August to September (figure 1) (Martin and Alexander 1974). Ripe legumes are typically yellowish in color, although legumes of velvet mesquite may also be a mottled red and black at maturity (Ffolliott and Thames 1983). Legumes of mesquite, honey mesquite, and velvet mesquite are flat in shape and vary from 10 to 30 cm in length. Those of screwbean mesquite are coiled and may be as long as 70 cm. The flat, tan or brown seeds range from 1.5 to 7 mm in length (Ffolliott and Thames 1983; Sargent 1965) (figure 2).

Figure I—Prosopis juliflora, mesquite: legume.



| Scientific name & synonym(s) | Common name(s) | Occurrence | |
|--|--|---|--|
| P. glandulosa Torr. | honey mesquite | E Texas & Oklahoma to Utah, S California, & N Mexico | |
| P. chilensis var. glandulosa (Torr.) Standl. | | | |
| P. juliflora var. glandulosa (Torr.) Cockerell | | | |
| P. juliflora (Sw.) DC. | mesquite, kiawe (Hawaii) | Mexico, S to Brazil & Peru | |
| P. pubescens Benth. | screwbean mesquite, screwbean, tornillo | Trans-Pecos Texas to Utah & S California | |
| P. velutina Woot. | velvet mesquite, | SW New Mexico, central Arizona, NW Mexico | |
| P. juliflora var. velutina (Woot.) Sarg. | mesquite | | |

Figure 2—Prosopis juliflora, mesquite: longitudinal section through a seed (left) and seeds (right).



Good seed production data are lacking, but there is a record from southern California of an average of 7.2 kg (16 lb) of fruits per tree from velvet mesquite (Felker and others 1984). In the same record, other yield averages were 2.2 kg/tree (5 lb) for honey mesquite, and less than 1 kg/tree (2 ¹/₄ lb) for screwbean mesquite. There are numerous species of insects that feed on seeds of the mesquites; seed beetles (Bruchidae) are the most important group (Johnson 1983; Solbrig and Cantino 1975).

Collection, extraction, and storage. Ripe legumes may be stripped from trees by hand or picked up from the ground. Seed extraction and cleaning are not easy. One suggested method is to dry the legumes thoroughly (which may require oven-drying in humid climates) then running them through mechanical scarifiers or hammermills, and then screening out or blowing away the trash (Brown and Belcher 1979; Martin and Alexander 1974). Another method is to soak the legumes to soften them, then force the pulpy legumes and seeds through a sausage grinder with holes large enough for the seeds to pass. Hand grinders will suffice for small lots and commercial meat grinders have been successful for large lots (Skolmen 1990). Filled seeds may be separated from insect-damaged or immature seeds with aspirators or other blowers. If the seeds are dry, water flotation can also be used to separate good from damaged seeds. There are few seed yield and weight data for these 4 mesquite species: 1 kg of mesquite legumes may yield from 19,900 to 35,300 seeds (1 pound yields 9,025 to 16,000 seeds) (Goor and Barney 1968). Mesquite and honey mesquite average 8,000 to 30,000 seeds/kg (3,625 to 13,600/lb) (Glendening and Paulsen 1955; Von Carlowitz



1986), while as many as 38,300/kg (17,400/lb) have been reported for mesquite (Martin and Alexander 1974). Detailed studies of seed longevity are not available, but mesquite seeds, like those of most leguminous species, are orthodox in storage behavior. This means that seeds with low moisture contents may be stored at low temperatures for long periods without loss of viability. Air-dried seeds can be stored at ambient room temperature for at least 9 months with little loss in viability (Skolmen 1990). Martin (1948) reported that herbarium samples of velvet mesquite germinated after 44 years. Furthermore, mesquite seeds have been stored in liquid nitrogen (–196 °C) for 30 days without loss of viability (González-Benito and others 1994).

Pregermination treatments. Like most Fabaceae, mesquites have very hard seedcoats (that is, hardseededness) that require scarification as a pretreatment for timely germination. Small samples, such as those used in germination tests, can be scarified effectively by nicking each seed with a knife (Martin and Alexander 1974) or rubbing it on rough sandpaper, or by treating a small seedlot with a mechanical scarifier. For seedlots of any size, water soaks are often effective. For mesquite and honey mesquite, 48 hours in cold or tepid water or 1 hour in boiling water has been recommended (Von Carlowitz 1986). Seedcoat hardness may vary by year or seed source, however, and acid scarification may be required on some seedlots. For mesquite, 10 minutes in sulfuric acid increased the germination of a seedlot from 64 to 88% (Skolmen 1990). The safest procedure to use with hot water or acid treatments is to treat a few small samples to determine the best treatment period.

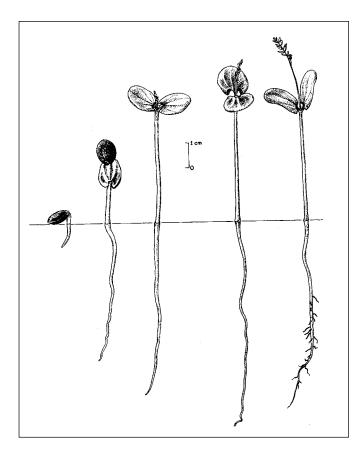
Germination. Some increases in germination capacity of mesquite seeds that resulted from scarification are shown in table 2. Germination of scarified seeds was complete 10 days after exposure to the test conditions. When velvet

| Seed | Scarification | carification Germination | | Temp (°C) | | |
|----------|--------------------------------|--------------------------|-----|-----------|-------------|--|
| ige (yr) | e (yr) treatment | medium | Day | Night | germination | |
| П | Nicking | Wet paper | 27 | 27 | 98 | |
| 50 | Nicking | Wet paper | 27 | 27 | 60 | |
| _ | None | Wet paper | 27 | 27 | 18 | |
| _ | H ₂ SO ₄ | Wet sand | 30 | 20 | 88 | |

mesquite seeds were scarified with a knife, 94 to 100% of the seedlot germinated when kept at a constant 27 °C in the dark (Glendening and Paulsen 1955). Germination is epigeal (figure 3).

Nursery practices. There are few published guidelines for nursery practices, but growing mesquite seedlings should not be too difficult. Cox and others (1993) recommended a sowing depth of 1 to 2 cm ($^{2}/_{5}$ to $^{4}/_{5}$ in) for velvet mesquite. Greenwood cuttings from young plants of mesquite, honey mesquite, and velvet mesquite can be rooted in mist chambers (Felker and Clark 1981).

Figure 3—*Prosopis juliflora*, mesquite: seedling development at 1, 2, 5, 10, and 25 days after germination.



References

Becker R, Grosjean OKK. 1980. A compositional study of pods of two varieties of mesquite (*Prosopis glandulosa*, *P. velutina*). Journal of Agricultural and Food Chemistry 28: 22–25.

Brown FM, Belcher E. 1979. Improved technique for processing *Prosopis* seed. Tree Planters' Notes 30(3): 19.

Cox JR, De Alba-Avila A, Rice RW, Ćox JN. 1993. Biological and physical factors influencing *Acacia constricta* and *Prosopis velutina* establishment in the Sonoran Desert. Journal of Range Management 46: 43–48.

Davis CA, Barkley RC, Haussamen WC. 1975. Scaled quail foods in southeastern New Mexico. Journal of Wildlife Management 39: 496–502.

Day AD, Ludeke KL. 1980. Direct seeding of tree species on copper mine wastes in the southwestern United States, Journal of Environmental Quality 9: 304–306.

Felker P, Clark PR. 1981. Rooting of mesquite (*Prosopis*) cuttings. Journal of Range Management 34: 466–468.

Felker P, Clark PR, Osborn JF, Cannell GH. 1984. *Prosopis* pod production: comparison of North American, South American, Hawaiian, and African germplasm in young plantations. Economic Botany 38: 36–51.

Ffolliott PF, Thames JL. 1983. Handbook on taxonomy of *Prosopis* in Mexico, Peru and Chile. Rome: FAO. 31 p.

Glendening GE, Paulsen HA Jr. 1955. Reproduction and establishment of velvet mesquite, as related to invasion of semidesert grasslands. Tech. Bull. 1127. Washington, DC: USDA Forest Service. 50 p.

González-Benito ME, Čazé-Filho J, Pérez C. 1994. Cryopreservation of seeds of several legume species. Plant Varieties and Seeds 7:23–27 [Seed Abstracts 18(2): 499; 1995].

Goor AY, Barney Č.W. 1968. Forest tree planting in arid zones. New York: Roland Press. 344 p.

Harden ML, Zolfaghari R. 1988. Nutritive composition of green and ripe pods of honey mesquite (*Prosopis glandulosa*, Fabaceae). Economic Botany 42: 522–532.

Johnson CĎ. 1983. Handbook on seed insects of *Prosopis* species. Rome: FAO. 55 p.

Little EL Jr. 1979. Checklist of United States trees (native and naturalized). Agric. Handbk. 541. Washington, DC: USDA Forest Service. 375 p.

Martin SC. 1948. Mesquite seeds remain viable after 44 years. Ecology 29:

Martin SC, Alexander RR. 1974. Prosopis juliflora (Sw.) DC., mesquite. In: Schopmeyer CS, tech. coord. Seeds of woody plants in the United States. Agric. Handbk. 450. Washington, DC: USDA Forest Service: 656–657.

Sargent CS. 1965. Manual of the trees of North America (exclusive of Mexico). 2nd ed. New York: Macmillan. 996 p.

Skolmen R.G. 1990. Prosopis pallida (Humb. & Bonpl. ex Willd.) H.B.K., kiawe. In: Burns RM, Honkala BH, tech. coords. Silvics of North America. Volume 2, Hardwoods. Agric. Handbk. 654. Washington, DC: USDA Forest Service: 583–586.

Solbrig OT, Cantino PD. 1975. Reproductive adaptations in *Prosopis* (Leguminosae, Mimosoideae). Journal of the Arnold Arboretum 56: 185–210.

Vines RA. 1960. Trees, shrubs and woody vines of the Southwest. Austin: University of Texas Press. 1104 p.

Von Carlowitz PG, 1986. Multipurpose tree and shrub seed directory. Nairobi: International Council for Research in Agroforestry. 265 p.

Rosaceae—Rose family

Prunus L.

cherry, peach, and plum

Ted J. Grisez, Jill R. Barbour, and Robert P. Karrfalt

Dr. Grisez retired from the USDA Forest Service's Northeastern Forest Experiment Station; Ms. Barbour is a germination specialist at and Mr. Karrfalt is the director of the USDA Forest Service's National Tree Seed Laboratory, Dry Branch, Georgia

Growth habit, occurrence, and use. The genus *Prunus*—often called the stone fruits—is one of the most important genera of woody plants. Its 5 well-marked subgenera include the plums and apricots (*Prunophora*), the almonds and peaches (*Amygdalus*), the umbellate cherries (*Cerasus*), the deciduous racemose cherries (*Padus*), and the evergreen racemose or laurel cherries (*Laurocerasus*). Plums can be distinguished from peaches and almonds by lack of a terminal bud, multiple flowers from a bud, and an elongated pedicel (Janick and Moore 1996). Plums can be distinguished from cherries by the lack of a terminal bud, the presence of a suture, a waxy bloom on the fruit, and a flatter pit.

Nearly 200 species—ranging from prostrate shrubs to trees over 30 m tall—are found in the Northern Temperate Zone, with a few in Central and South America (Harlow and Harrar 1958; LHBH 1978; Rehder 1940). By far the greatest number of species of cherries occur in eastern Asia (Hedrick 1915), but most of the long-cultivated food-producing species originated in Europe and western Asia (table 1). Over 100 species have been brought under cultivation, mostly as food crops or ornamentals (Rehder 1940), and 32 of the more important species for planting in the United States are described in table 1.

Many of the stone fruits have been cultivated since ancient times for their edible fruits and a few for edible seeds (almonds). Wild species have also been a source of food for Native Americans and early European settlers in this country and are still used to some extent. Many selections of wild plums have been propagated for fruit production. Several species are useful as ornamentals because of their showy flowers, variety of growth habits, relatively fast growth and ease of cultivation, and adaptability to a wide variety of soils and climates (Hedrick 1915; Olson and Nagle 1965; Rehder 1940; Strausbaugh and Core 1964).

Trees for fruit production and many ornamentals are propagated by budding or grafting, but seed production is necessary to grow the rootstocks and in breeding programs. The most important rootstock species and their scion combinations include almond rootstock for almonds and plums; apricot for apricots; mazzard cherry for sweet cherries; mahaleb cherry for sweet and sour cherries; peach for peaches, almonds, apricots, and plums; American plum for plums in cold climates; Bessey cherry for dwarf peaches; bullace plum (St. Julien types) for plums; myrobalan plum (mariana types) for almonds and plums; and myrobalan plum (myrobalan types) for plums (Cochran and others 1961; Sudworth 1908). Certain strains of peach, mahaleb cherry, and myrobalan plum are preferred for use as rootstocks because of their resistance to pests or for other qualities (Cochran and others 1961; Hedrick 1915).

Black cherry is the most important timber-producing species in the genus, but several others that attain sufficient size, such as mazzard cherry and mahaleb cherry in Europe and Japanese flowering cherry (P. serrulata Lindl.) in Japan, are used for wood products. Minor products include drugs, cordials, flavorings, honey, and perfume oil (Edlin 1967; Hedrick 1915). Probably all wild species are useful to wildlife as food. Birds and mammals eat the fruit, rodents eat the seeds, and deer (Odocoileus spp.) and beaver (Castor canadensis) use the leaves, twigs, and bark (Grisez 1974; Martin and others 1951; Van Dersal 1938). Several thicketforming species of plums and cherries provide cover. Livestock feed on several species but others can be poisonous (Van Dersal 1938). Several species are used for erosion control and in shelterbelts (Engstrom and Stoeckeler 1941; Grisez 1974). In addition to those indicated in table 1, sour cherry, European bird cherry, and sloe are used for erosion control in Russia; and the same species plus mazzard cherry, apricot, myrobalan plum, garden plum, and pin cherry are used in shelterbelts (Al'benskii and Nikitin 1956; Koreisho and Morozov 1955).

Geographic races and cultivars. Very few racial differences affecting seed characteristics have been recognized.

| Table I —Prunus, cherry, peac | | | |
|---|---|---------------------------|---|
| Scientific name synonym(s) | Common name(s) | Growth habit | Occurrence |
| P. alleghaniensis Porter | Allegheny plum, sloe, Allegheny sloe, Porter plum | Tree or shrub | Connecticut to Pennsylvania & S in mtns to Georgia; also in Michigan |
| P. americana Marsh. | American plum, wild yellow plum, red plum, goose plum, hog plum | Tree or shrub | Massachusetts to Manitoba, New Mexico, central Texas & NW Florida |
| P. angustifolia Marsh. | Chickasaw plum, sand plum | Tree or shrub | Missouri, S Nebraska to NW Texas & Louisiana; naturalized E to central Florida, New Jersey, & Illinois |
| P. armeniaca L. Armeniaca vulgaris Lam. | apricot | Tree | W Asia; occasional escape from cultivation |
| P. avium (L.) L. P. cerasus avium L. Cerasus avium Moench | mazzard cherry, sweet cherry, gean,* bird cherry* | Tree | Europe & W Asia; naturalized locally in SE Canada & E US |
| P. caroliniana (P. Mill.) Ait. | Carolina laurel cherry, wild orange | Tree (evergreen) | North Carolina to Texas |
| P. cerasifera Ehrh. P. domestica var. myrobalan L. | myrobalan plum,* cherry plum, marianna plum, | Tree | W Asia; spread from cultivation from Washington to California, also in Michigan to Vermont, S to Ohio, New Jersey, & in Tennessee |
| P. myrobalana Loisel. P. korolkowi Vilm. | flowering plum | | |
| P. cerasus L. Cerasus vulgaris Mill. | sour cherry, pie cherry | Tree | W Asia & SE Europe; naturalized locally from Nova Scotia & Michigan to N Florida & W-ward |
| P. domestica L. P. damascena Dierb. P. communis Huds. | garden plum, plum, European plum | Tree | W Asia & Europe; naturalized locally in SE Canada, NE US & Oregon |
| P. domestica var. insititia (L.) Fiori & Paoletti P. domestica insititia Fiori & Paoletti | bullace plum, damson, damson plum | Tree or shrub | W Asia & Europe; naturalized locally from Nova Scotia & Maine to New York SW-ward |
| R dulcis (P. Mill) D.A. Webber Prunus amygdalus Batsch Amygdalus dulcis P. Mill. P. communis (L.) Arcang. Amygdalus communis L. | almond | Tree | W Asia & possibly North Africa; occasional escape from cultivation |
| P. emarginata (Dougl. ex Hook.) D. Dietr. P. mollis Walpers | bitter cherry, wild cherry, narrowleaf cherry | Shrub or tree | British Columbia to S California, Arizona, & Montana |
| Cerasus prunifolia Greene P. fasciculata (Torr.) Gray | desert almond | Shrub | California to Utah |
| P. fremontii S. Wats | desert apricot | Shrub | S California |
| P. gracilis Engelm. & Gray | Oklahoma plum | Shrub | Arkansas to Texas |
| P. hortulana Bailey | hortulan plum | Tree | S Indiana to Iowa, Oklahoma, Arkansas, Alabama & W Tennessee |
| P. ilicifolia (Nutt. ex Hook & Arn.) D. Dietr. | hollyleaf cherry, islay, evergreen cherry | Tree or shrub (evergreen) | Pacific Coast region, central to S California & in N Lower California, & Mexico |

Differences in seed size, germination percentages, and other characteristics have been recognized, but these are likely to be treatment differences or simply random variations. For example, the moisture content of seeds (which is seldom reported) and tree-to-tree variation can have more effect than place of origin on numbers of seeds per weight (Grisez 1974). According to Hedrick (1915), "Cherries of any variety grown on poor soils or in uncongenial climates tend to

have large stones and little flesh, while the pits are smaller and there is more flesh with the opposite extremes in environment." The weights of black cherry seeds increase with latitude (Pitcher 1984), ranging from 7 g in Florida to 14 g in northern Michigan. There is a significant negative correlation (r = -0.35) between seed size and germination in that smaller seeds have better germination (Pitcher 1984).

| Scientific name synonym(s) | Common name(s) | Growth habit | Occurrence |
|--|--|------------------------|---|
| P. laurocerasus L. | laurel cherry, cherry-laurel | Tree (evergreen) | SE Europe, SW Asia |
| R mahaleb L. Cerasus mahaleb Mill. | mahaleb cherry, mahaleb, St. Lucie cherry, perfumed cherry | Tree | W Asia & Europe; naturalized locally in SW Canada & NE US |
| P. maritima Marsh. P. munsoniana W. Wight & Hedrick | beach plum wildgoose plum, Munson plum | Shrub Tree or shrub | Maine to Delaware Kansas, Kentucky, Texas & N Mississippi; naturalized E to S Ohio & Georgia |
| P. padus L. P. racemosa Lam. Padus racemosa (Lam.) Schneid. Cerasus padus (L.) DC. | European bird cherry, mayday tree | Tree | Europe & N Asia to Korea & Japan; spread from cultivation in Canada & NE US |
| P. pensylvanica L. f. P. persicifolia Desf. P. montana Marsh. P. lanceolata Willd. | pin cherry, fire cherry, wild red cherry, bird cherry | Tree or shrub | Newfoundland to British Columbia S to Colorado, South Dakota, Pennsylvania, & in mtns to Georgia |
| P. persica (L.) Batsch Amygdalus persica L. Persica vulgaris Mill. | peach, common peach | Tree | China; naturalized locally, New England, S Ontario & Michigan to E Texas & Florida |
| P. pumila L. P. depressa Pursh | sand cherry | Shrub | New Brunswick to Manitoba, Illinois, & New Jersey |
| P. pumila var. besseyi Bailey (Gleason) P. prunella Daniels P. pumila besseyi (Bailey) Waugh. P. susquehanae Willd. Cerasus canadensis Mill. | Bessey cherry, western sand cherry, Rocky Mountain cherry | Shrub | Manitoba to Wyoming S to Kansas & Colorado |
| P. serotina Ehrh. P. virginiana L. Padus virginiana (L.) Mill. Padus serotina Borkh. | black cherry, rum cherry, wild cherry wild black cherry, | Tree | Nova Scotia, S Ontario & Minnesota to E Nebraska, E Texas, & central Florida; also in Mexico & Guatemala |
| P. spinosa L. | sloe, blackthorn | Shrub or tree | Europe, N Africa, & W Asia; naturalized locally in SE Canada & NE US |
| P. subcordata Benth. | Klamath plum, Pacific plum, Sierra plum, western plum | Tree or shrub | W & S Oregon to central California |
| P. tomentosa Thunb. P. trichocarpa Bge. Cerasus tomentosa Wall. | Manchu cherry, Nanking cherry downy cherry | Shrub | China, Japan, & Himalayas; central & N Great Plains |
| R umbellata Ell. | hog plum | Tree | North Carolina to Florida, Alabama, & Mississippi |
| P. virginiana L. P. nana DuRoi P. demissa (Nutt.) D. Dietr. Padus nana (DuRoi) Borkh. | common choke cherry | Tree or shrub | Newfoundland to British Columbia, S to S California, New Mexico, Kansas, Illinois, Maryland, & S in mtns to Georgia |

There often are great differences among cultivars or groups within each of the domesticated fruit species, particularly in the percentage of viable seeds. In mazzard and sour cherries, the late-ripening cultivars, which require 80 days from flowering to fruit ripening, produce seedcrops with nearly 100% sound seeds. On the other hand, early cultivars, which require 60 days or less to ripen, produce

almost no sound seeds. Those ripening in 60 to 75 days are

intermediate (Tukey 1927). The final stage of fruit development is the rapid growth of the pericarp, and in early ripening cultivars of these species and peach, this stage begins before the embryo reaches full size (Tukey 1936). Garden plum also shows wide variation in germination capacity among cultivars tested under identical conditions (Suszka 1967). Immature embryos have been brought to a germinable stage by (1) growing excised embryos in artificial

culture, (2) storing whole fruit (Hesse and Kester 1955), and (3) not picking until the fruit is over-mature (Zielinski 1958). Current technology allows the successful culture of ovules as small as 0.6 mm (Janick and Moore 1996). Only 32% of embryos <10 mm long produce plants, compared to 78% for larger embryos (Ramming 1990).

Non-viability of apparently normal seeds derived from crossbreeding cherries or plums has been a problem (Cochran and others 1961). The Duke cherries—hybrids of mazzard cherry and sour cherry—often have empty seeds (Hedrick 1911).

Flowering and fruit-ripening dates vary among cultivars of a species grown in the same location (Hedrick 1911, 1915; Kester 1969). Individual trees of black cherry vary in a similar manner (Grisez 1974), and the same variation can be expected in other wild species. The food quality of fruit varies greatly among wild plants of Bessey cherry and the plums. Selections of 15 species of plums have been grown under cultivation for their fruit (Hedrick 1911, 1915).

American plum seeds from northern Minnesota germinate much better at a temperature of 10 °C than at higher temperatures, whereas those from Nebraska germinated as well and more rapidly at 21 °C (night) to 27 °C (day) (Grisez 1974).

In apricots, the variety called Russian apricot is hardier than the typical form (Grisez 1974). Mazzard cherry cultivars require 5 to 6 days longer to begin germination in stratification than wild mazzard cherry (Suszka 1967).

In a provenance study of black cherry, Cech and Kitzmiller (1968) found that the pattern of variation for seed traits is random throughout most of its range. However, seeds from the southern and southwestern parts of the range in the United States were characteristically lighter in weight and smaller in diameter as well as having thinner endocarps than seeds from other areas. Geographic locations and mother trees contributed about equally to the variability in total germination.

Flowering and fruiting. The flowers of nearly all species are bisexual. They normally have 5 white or pink petals and 15 to 20 or more stamens. In general, the pistil matures 3 or 4 days before the stamens (Hedrick 1915). The flowers are solitary, in umbel-like clusters or racemes, and usually appear before or with the leaves. The flowers are insect-pollinated. Except for plums and sweet cherries, most species are self-fertile and thus a tree will set fruit without a cross-pollinator (Janick and Moore 1996).

Of the 2 ovules, only 1 normally develops, resulting in a 1-seeded drupe. The drupe is thick and fleshy (except in the almonds) and has a hard, bony endocarp surrounding the seed itself (figures 1–3) (Fernald 1950; LHBH 1976; Kester

1969; Knuth 1906–09; Rehder 1940). The developed endocarp and seed are commonly called the stone or pit. Dates of flowering and fruiting are listed in table 2. Seeds are distributed mainly by birds and mammals (Grisez 1974). Fruit diameters of most species are between 5 and 25 mm, but

Figure I—*Prunus*, cherry, peach, plum: seeds of *P. americana*, American plum (**upper left**), *P. angustifolia*, Chickasaw plum (**upper middle**); *P. armenica*, apricot (**upper right**); and *P. persica*, peach (**bottom**).





Figure 2—Prunus, cherry, peach, plum: seeds of P. avium, mazzard cherry (top left); P. padus, European bird cherry (top right); P. pumila var. besseyi, Bessey cherry (second row left); P. pensylvanica, pin cherry (second row right); P. cerasus, sour cherry (third row left); P. pumila, sand cherry (third row right); P. marginata, bitter cherry (fourth row left); P. serotina, black cherry (fourth row right); P. mahaleb, mahaleb cherry (fifth row left); P. virginiana, common choke cherry (fifth row right); P. subcordata, Klamath plum (bottom left); and P. umbellata, hog plum (bottom right).



| Species | Location | Flowering | Fruit ripening | Seed dispersal |
|-------------------------|--|--|--|--|
| P. alleghaniensis | Scattered | Late Apr–May | Aug-Sept | _ |
| P. americana | _ | Mar-May | June–Oct. | June-Oct |
| P. angustifolia | _ | Mar-Apr | May–July | May-July |
| P. armeniaca | California USSR | Feb–Mar Mar–Apr | May–June July | — July–Aug* |
| P. avium | NE US | Apr–May | June-July | |
| P. caroliniana | SE US | Mar-Apr | Sept-Oct | _ |
| P. cerasifera | Geneva, New York USSR | May 12† Apr–May | July 15–Aug 10 Aug | _ |
| P. cerasus | — Geneva, New York | Apr–May May 8–18† | June–July June–July | _ |
| P. domestica | Geneva, New York USSR | May 12–21† May | July 15–Oct 1 Aug | _ |
| P. d. var. insititia | US & Canada Geneva, New York | Late Apr–May May 16–21† | Aug–Sept Aug 20–Oct I | _ _ |
| P. dulcis | California | Mid Feb-Mar | Late Aug-Oct* | _ |
| P. emarginata | | Apr-June | July-Sept | Aug-Sept* |
| P. hortulana | SE US | Mar-May | Aug-Oct | — |
| P. ilicifolia | _ | Mar-May | Sept-Oct* | Oct–Dec |
| P. laurocerasus | SE Europe & Asia Minor | Apr-May | July-Aug | _ |
| P. mahaleb | NE US & SE Canada | Apr-May | July | _ |
| P. maritima | Maine to Delaware | Apr–June | Sept–Oct | _ |
| P. munsoniana | — Geneva, New York | Mar-May May 20-24† | July-Sept* July 15-Sept 10 | _ |
| P. padus | Philadelphia & vicinity USSR | End Apr–early May May–early June | Late June–July June–Aug | — Aug* |
| P. pensylvanica | — Warren Co., Pennsylvania | Late Mar–early July May 1–15 | July–Sept Late July–early Aug | <u> </u> |
| P. persica | NE US SE US | Apr–May Feb–Apr | July–Sept May–Aug | _ |
| P. pumila | _ | May-July | July-Sept | _ |
| P. pumila. var. besseyi | Nebraska | Apr–May | July–Sept | July-Sept |
| P. serotina | Central Mississippi N Pennsylvania — | Early Apr Late May–early June Late Apr–June 10 | June-July Late Aug-Sept June-Sept. | July Aug 20–Sept; rarely N July 1–Sept |
| P. spinosa | USSR | Apr-May | Aug-Sept | Sept |
| P. subcordata | _ | Mar-May | Aug-Sept | |
| P. tomentosa | Cheyenne, Wyoming Bismarck, N Dakota | Early May May 10–15 | Late July July 10–15 | Early Aug July 15–Sept 1 |
| P. umbellata | SE United States | Mar-Apr | Aug-Sept | — |
| P. virginiana | E US Warren Co., Pennsylvania | Late Apr–early June May 10–20 | July-Oct Early Aug | _ |
| | California | | Aug-Sept* | _ |

Sources: Altman and Dittmer (1962), Bailey (1976), Bonner (1975), Fernald (1950), Grisez (1974), Hedrick (1911), Hedrick (1915), Hitchcock and others (1961), Kester (1969), Koreisho and Morozov (1955), Long (1923), McMinn (1959), Mirov and Kraebel (1937, 1939), Munz and Keck (1959), Pane (1966), Petrides (1958), Radford and others (1964), Rehder (1940), Sudworth (1908), Van Dersal (1938).

those of almonds, apricots, plums, and peaches are larger (table 3).

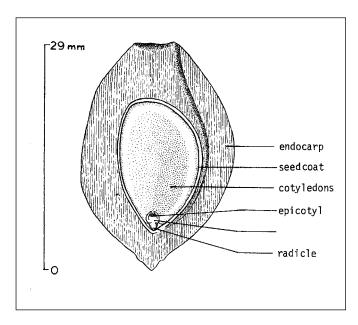
Collection of fruits. *Prunus* fruits should be collected when fully mature (Al'benskii and Nikitin 1956; Swingle 1925; Zielinski 1958); doing so facilitates cleaning and is more likely to result in good germination (Grisez 1974; Huntzinger 1968). It is especially important in certain cultivars when the seeds are in a critical stage at the time the fruits are ripe and may not develop to a sound condition if

the fruits are picked prematurely (Tukey 1927). Height, seed-bearing age, seedcrop frequency, and fruit descriptions of 24 species are listed in table 3. Color and condition of the fruits indicate maturity. For those species in which the ripe fruit color is nearly black, the preripe color is red. In red-fruited species, the preripe color may be yellowish or partly green and red (Grisez 1974). Almonds are ready to harvest when the husks (mesocarps) of fruits in the inner parts of the tree crown have split (Kester 1969).

^{*} Collecting dates.

 $[\]dagger$ Average dates of height of bloom for one to several cultivars.

Figure 3—*Prunus persica*, peach: longitudinal section through a seed showing no endosperm. Seven species of *Prunus* have seeds without endosperm and 20 species have seeds with endosperm.



Fruits are collected by hand-stripping or by spreading sheets of suitable material under trees to catch the natural fall or fruits that are shaken or beaten off the tree (Grisez 1974; Huntzinger 1968; Stoeckeler and Jones 1957). Small quantities can be picked from the ground (Huntzinger 1971). Black cherry fruits may be collected from trees felled in logging, but when fruits have reached the dead-ripe stage, a high proportion of them will be knocked off during felling (Huntzinger 1968). Mechanical tree shakers are used in many commercial fruit orchards (Kester 1969; Miller 1960). There is even a machine to pick prunes (certain cultivars of garden plum) from the ground (Miller 1960).

Fruits may be carried in bags in small quantities—or in large quantities if they are to be processed immediately (Huntzinger 1971)—but boxes or baskets provide better protection against bruising and spoilage (Al'benskii and Nikitin 1956). Commercial cherries are often transported in water (Tennes and others 1968). Although this method was designed to protect the fruit, it could also be used to prevent spoilage and fermentation until the seeds are cleaned.

Extraction of seeds. Although satisfactory results have been obtained in a few cases by handling and sowing whole fruits (Engstrom and Stoeckeler 1941; Huntzinger 1968), it is generally desirable to clean the seeds of all pulp and juice (Heit 1945; Huntzinger 1968; Marcet 1951; Nyholm 1951; Robertson 1948–49; Shumilina 1949).

Cleaning is done by macerators or hammermills with water to float off or screen out the pulp (Defler 1937; Dorn and Flick 1969; Grisez 1974; Hartman and Kester 1959; Huntzinger 1968; Steavenson 1940; Stoeckeler and Jones 1957). Hammermills should have worn or rounded hammers and be run at low speed (Mugford 1969). Small quantities may be cleaned by soaking and rubbing the fruits over a screen (Haut 1938; Jones 1963; Paton 1936) or by use of a household food blender (Huntzinger 1968).

Fermentation has been used to soften fruit to facilitate cleaning (Engstrom and Stoeckeler 1941; Grisez 1974; Rudolf 1961), but it is risky because the germination capacity of seeds may be severely reduced if seeds are allowed to become too warm or ferment too long (Cochran and others 1961; Engstrom and Stoeckeler 1941; Fogle 1958; Heit 1967). Fruits that are badly infested with brown rot should be discarded because this disease can spread through the seedlot (Janick and Moore 1996).

There is little need to separate out sound seeds in most species because the percentage of sound seeds is usually 96 to 100%, but it may be desirable in certain cultivars of commercial fruits. Separation of sound seeds of sour cherry has been done with 95% ethyl alcohol, density 0.8114 (Tukey 1927). A 17% salt solution (density 1.176) has been used to separate the heavy seeds of mazzard cherry, mahaleb cherry, and pin cherry, but the method is not always reliable (Cummings and others 1933). Seeds that float in water can be removed in the cleaning process, but some seeds that sink are not viable (Swingle 1925; Tukey 1927). The same methods should not be used with dried seeds because included air spaces can cause good seeds to float.

Seed yields and weights are listed in table 4. Additional data include the following weights per volume of fruit: sour cherry nested in water, 77 kg/hl (60 lb/bu) (Tennes and others 1968); black cherry, 72 kg/hl (56 lb/bu) (Stoeckeler and Jones 1957); and Manchu cherry, 77 to 85 kg/hl (60 to 66 lb/bu) (Grisez 1974). A bushel of black cherry fruit yields 5 kg (11 lb) of seed (Stoeckeler and Jones 1957).

Storage. Early experiences suggested that excessive drying for storage was detrimental (Cochran and others 1961; Engstrom and Stoeckeler 1941; Fogle 1958; Grisez 1974; Huntzinger 1968; Olson and Nagle 1965; Stoeckeler and Jones 1957); however, what was excessive was not defined. Very early ripening female parents may not produce fruits with fully mature embryos and these fruits should not be allowed to dessicate (Janick and Moore 1996). Apricot seeds can be dried to 6% moisture, mazzard cherry to 9 to 11%, and mahaleb cherry to 8% for storage without impair-

 Table 3—Prunus, cherry, peach, and plum:
 height, seed-bearing age, seedcrop frequency, fruit color, and fruit size

| Height at maturity | | Year first | Min seed- Years ar first bearing between large | | | Fruit size (mm) | | |
|-----------------------|-----------|------------|---|--------------|---------------------------------|-----------------|--------|--|
| Species | (m) | cultivated | age (yrs) | crops | Ripe fruit color | Diameter | Length | |
| P. alleghaniensis | 4.9 | 1889 | 4 | | Dark purple | 10 | _ | |
| P. americana | 3–9 | 1768 | 4 | I-2 | Red or yellowish | 20-30 | _ | |
| P. angustifolia | 4.3–7.6 | ~ 1874 | 2 | _ | Red or yellow | 10-20 | _ | |
| P. armeniaca | 10.4 | Early | 5 | 2 | Yellowish with red | 30+ | _ | |
| P. avium | 9–30.5 | Early | 6–7* | I | Yellow to red or purplish black | 20–25 | _ | |
| P. caroliniana | 5.5-12 | _ | _ | _ | Black | 10-13 | 10-13 | |
| P. cerasifera | 8.2 | Early | 3 | 2–3 | Red | 16–25 | _ | |
| P. cerasus | 9–15 | Early | 6-7* | I | Light to dark red | 8–25 | _ | |
| P. domestica | 9–12 | Early | 5 | _ | Often blue-purple | 30+ | _ | |
| P. d. var. insititia | 6–7.6 | Early | _ | _ | Yellow to bluish black | 25+ | 15-20 | |
| P. dulcis | 3–9 | Early | 4†,6–7 | I | Brownish | 30+ | 30–60 | |
| P. emarginata | 1–15 | 1918 | | _ | Bright red | 8–12 | _ | |
| P. fasciculata | I-2.4 | _ | _ | _ | _ ~ | 13 | | |
| P. fremontii | 1.5-3.7 | _ | _ | _ | Yellowish | 15–20 | 13 | |
| P. gracilis | 4.6 | _ | _ | _ | Red | 13 | _ | |
| P. hortulana | 9 | _ | 3 | _ | Red to yellow | 25 | _ | |
| P. ilicifolia | 7.6–9 | Pre-1925 | 3 | _ | Purple or black | 13–17 | 25 | |
| P. laurocerasus | 5.5 | _ | _ | _ | Purple to black | 10 | 8–13 | |
| P. mahaleb | 6–10 | Early | 3 | I – 2 | Black | 8–10 | 6–10 | |
| P. maritima | 3 | | 3 | _ | Purple | 13-25 | 20 | |
| P. munsoniana | 6–9 | Pre-1909 | 3 | _ | Red or yellow | 20–30 | 15–25 | |
| P. padus | 15 | Early | _ | 2 | Black in typical variety | 6–8 | _ | |
| P. pensylvanica | 3–12 | 1773 | 2 | _ | Light red | 5–7 | _ | |
| P. persica | 3–7.6 | Early | 3 | I – 2 | Yellow to red | 30–60 | 30–75 | |
| P. pumila | 0.3-2.4 | 1756 | _ | _ | Purple-black | 10 | 10 | |
| P.var. besseyi | 0.3-1.2 | 1892 | 2–3 | _ | Purple to black | 15 | _ | |
| P. serotina | 15.3-33.5 | 1629 | 5 | I – 5 | Black | 7–10 | 6–10 | |
| P. spinosa | 4 | Early | _ | I – 2 | Blue-black | 10-15 | 15 | |
| P. subcordata | 3–7.6 | ~ 1850 | _ | 2 | Red or yellow | 20–30 | 15–30 | |
| P. tomentosa | 1.8–3 | 1870 | 2–3 | I – 2 | Red | 10-31 | 15 | |
| P. umbellata | _ | _ | 3 | _ | Black, red, yellow | 10–15 | 10–13 | |
| P. virginiana | 1.8–9 | 1724 | _ | _ | Red-purple to dark purple | 8 | _ | |

Sources: Bailey (1976), Everett (1957), Fernald (1950), Giersbach and Crocker (1932), Grisez (1974), Gysel and Lemien (1964), Hedrick (1911, 1915), Huntzinger (1971), Kester (1969), Koreisho and Morozov (1955), Munz and Keck (1959), Peck (1961), Petrides (1958), Rehder (1940), Strausbaugh and Core (1964), Van Dersal (1938).

* Minimum commercial seed-bearing age.

ing their germination (Suszka 1964). Seeds to be sown or stratified immediately need not be dried at all. Seeds to be used within a few weeks or months should only be surfacedried; apparently, excessive drying of seeds to be used within a year of collection is often harmful (Grisez 1974; Huntzinger 1968). For storage of 1 year or more, it is desirable to reduce the moisture content of seeds below the surface-dry condition. For mazzard cherry, the optimum moisture content is 9 to 11%, with optimum temperatures of –1 to 3 °C for storage up to 3 years and –10 °C for longer storage (Suszka and others 1996). The results of several storage studies are reported in table 5. In most cases, drying is done at room temperatures or lower. Surface drying usual-

ly requires only a few hours (Huntzinger 1968). The moisture content of black cherry seeds has been reduced from about 14% to 5% by drying at 32 °C for 3 hours (Huntzinger 1971).

Sealed containers are preferred for Prunus seeds if the moisture content is to be closely controlled. Seeds of mazzard cherry were dried to a moisture content of 11% and stored in sealed bottles at 1 °C for 4 ½ years. During this period, viability decreased from 93% to 84% (Suszka 1970). Plastic bags have been satisfactory for storage of black cherry seeds for at least 3 years at cold temperatures (Huntzinger 1971). Cloth sacks may serve for short periods in cool temperatures (Suszka 1967). Maheleb cherry and

[†] Ages are for seedling stock; grafted or budded stocks bear seeds 1 or 2 years younger (Wright 1966).

Table 4—Prunus, cherry, peach, and plum: seed data

| | | Seed weig (100 lb) | | | c | Cleaned seeds/ | weight | | |
|----------------------|----------|-----------------------|-----|------|--------------|----------------------|--------|-------|---------|
| | | Range | Ave | rage | Range | | Ave | rage | |
| Species | kg | lb | kg | lb | /kg | /b | /kg | /b | Samples |
| P. alleghaniensis | _ | _ | _ | _ | _ | _ | 2,950 | 338 | 1 |
| P. americana | 3–15 | 7–34 | 9 | 19 | 550-1,500 | 250–680 | 870 | 395 | 27+ |
| P. angustifolia | 4–14 | 8–30 | 7 | 16 | 770-1,530 | 350–694 | 1,030 | 467 | 14+ |
| P. armeniaca | | | | | | | | | |
| USA | 14–18 | 30-40 | _ | _ | 200-560 | 91–254 | 317 | 144 | 10+ |
| USSR | 5–7 | 10–15 | _ | _ | 270-495 | 123-225 | 382 | 173 | _ |
| P. avium | | | | | | | | | |
| USA | 3–11 | 7–25 | 3 | 12 | 1,450-3,000 | 658-1,361 | 2,360 | 1,070 | 9+ |
| USSR | 7–8 | 15–18 | _ | _ | 1,640-2,770 | 3,616-6,108 | 4,740 | 2,150 | _ |
| P. cerasifera | _ | 5 | 10 | | 782-1,330 | 355-603 | 994 | 451 | 7+ |
| P. cerasus | _ | _ | 9 | 20 | 1,510-4,000 | 685-1,815 | 2,910 | 1,320 | 6+ |
| P. domestica | _ | _ | 5 | 10 | 416–907 | 189 -4 11 | 597 | 271 | 5+ |
| P. d. var. insititia | _ | _ | 3 | 7 | 625-1,920 | 284-871 | 1,380 | 626 | 3+ |
| P. dulcis | _ | _ | _ | _ | 126-225 | 57-102 | 181 | 82 | 3+ |
| P. emarginata | _ | _ | Ш | 25 | 4,120-8,790 | 1,869-3,987 | 7,020 | 3,184 | 6+ |
| P. ilicifolia | _ | _ | _ | _ | 200-240 | 91-109 | 220 | 100 | 2+ |
| P. mahaleb | 9–11 | 20-25 | _ | _ | 4,800-5,600 | 2,177-2,540 | 5,200 | 2,359 | _ |
| P. munsoniana | _ | _ | _ | _ | 900-2,240 | 408-1,016 | 1,690 | 767 | 3+ |
| P. padus | _ | _ | 9 | 20 | 6,600-12,300 | 2,994-5,580 | 8,910 | 4,042 | 5+ |
| P. pensylvanica | 7–12 | 16–27 | _ | _ | 8.000-21.800 | 3,629-9,889 | 14,200 | 6,442 | 6+ |
| P. persica | _ | <u> </u> | 9 | 20 | 72–244 | 33-111 | 156 | 71 | 6+ |
| P. pumila | | | | | | | | | |
| typical | _ | _ | _ | _ | 2,460-4,000 | 1,116-1,815 | 2,920 | 1.325 | 4+ |
| var. bessevi | 7–13 I | 5–28 10 | 21 | | 1,500–4,000 | 681–1,815 | 2,400 | 1.090 | 10+ |
| P. serotina | | | | | ,, | , , , , , | , | , | |
| fresh seeds | _ | _ | 9 | 20 | 2,800-6,040 | 1,270-2,740 | 4,240 | 1.923 | 68 |
| fresh & stored seeds | 6–15 | 14–33 | 10 | 21 | 2,840–13,800 | 1,288–6,260 | 5,370 | 2,436 | 197 |
| P. spinosa | _ | _ | 5 | 10 | 1,970–2,670 | 894–1,211 | 2,240 | 1,016 | _ |
| P. subcordata | | _ | _ | _ | 450–631 | 204–286 | 556 | 252 | 4+ |
| P. tomentosa | 3–5 | 7–12 | 5 | 10 | 1.730–6.400 | 785–2,903 | 4,740 | 2,150 | 9+ |
| P. virginiana | 8–11 | 18–25 | 9 | 20 | 3,010–8,400 | 1,315–3,810 | 4,790 | 2,173 | 19 |
| | J | 10 23 | • | 20 | 3,010 0,100 | .,515 5,510 | 1,7 70 | 2,173 | ., |

Sources: Benjdl (1954), Cech and Kitzmiller (1968), Chittenden (1927), Cumming and others (1933), Defler (1937), Engstrom and Stoeckeler (1941), Everett (1957), Glazebrook (1941), Grisez (1974), Huntzinger (1971), King (1947), Koreisho and Morozov (1955), Krefting and Roe (1949), Krier (1948), Mirov and Kraebel (1937, 1939), Swingle (1939), USDA (1961), Van Dersal (1938).

myrobalan plum can be stored up to 2 winters at room temperature in jute sacks without loss of viability (Grzeskowiak and others 1983). Pin cherry seeds retained high viability after 10 years of storage at 1 to 3 °C under sealed conditions (Dirr and Heuser 1987).

Normally, storage temperatures should be within the range 0.6 to 5 °C, although American plum, mazzard cherry, and mahaleb cherry have been successfully stored at room temperatures for 2 to 5 years. American plum seeds can be stored at room temperature up to 30 months without loss of germinative capacity (Giersbach and Crocker 1932). Manchu cherry seeds stored for 21 months at room temperature did not lose viability (Dirr and Heuser 1987). Dried seeds of mazzard and mahaleb cherries and myrobalan plum can be stored up to 3 winters at –1 or –3 °C without signifi-

cant loss of viability (Grzeskowiak and others 1983). Over 80% germination was obtained on black cherry seedlots containing 5% moisture after storage for 3 years in a freezer, but seedlots with about 15% moisture were completely spoiled when frozen (Huntzinger 1971).

Warm storage at a high moisture content for only a few months is harmful to seeds of mazzard cherry (Coe and Gerber 1934; Suszka 1967), black cherry (Huntzinger 1968), common choke cherry (Engstrom and Stoeckeler 1941), and probably other species as well. Black cherry seedlots should not be stored warm and moist more than 4 or 5 weeks, although about 2 weeks of such storage immediately after cleaning may be helpful for seeds about to be stratified (Huntzinger 1971).

| pecies & storage period | Storage temp (°C) | Moisture content (%) | Germination (%) |
|-------------------------|-------------------|----------------------|-----------------|
| americana | | | |
| 18 months | 7–10 | Dry | 70 |
| 53 months | 7–10 | Dry | 45 |
| 18 months | Lab temp | Dry | 72 |
| 53 months | Lab temp | Dry | 16 |
| 18 months | 30+ | Dry | 62 |
| 53 months | 30+ | Dry | 0 |
| างium | | , | |
| 7 years | – 5 | ~10? | 91–97 |
| 15 years | - 5 | ~10? | 98 |
| 55 months | Ĭ | ΙΪ | 84 |
| 55 months | i | ii | 88† |
| 8-12 months | 3 | 9–11 | 98–100 |
| 207 days | _3 _3 | 8.6 | 100* |
| 214 days | _3 _3 | 9.0 | 99† |
| 570 days | _3 _3 | 8.6 | 100+ |
| 571 days | _3 _3 | 9.5 | 94† |
| 935 days | -J -l | 7.3 8.3 | 99 † |
| 213 days | -1 -3 | 9.0 | 99† |
| | -3 -3 | 8.9 | 98† |
| 214 days | -3 -3 | | |
| 568 days | – 3 | 8.6 | 100† |
| pensylvanica | -18 | Б. | 95 |
| 2 months | | Dry | |
| 6 years | I–3 I–3 | Low | 74 76 |
| 10 years | 1–3 | Low | 76 |
| erotina | 10 . 14 | 4.4 | F2 |
| l year | -18 to -14 | 4–6 | 52 |
| 2 years | -18 to -14 | 4–6 | 81 |
| 3 years | -18 to -14 | 4–6 | 81 |
| 5 years | -18 to -14 | 4–6 | 47 |
| 8 years | -18 to -14 | 4–6 | 66 |
| l year | -18 to -14 | 11–13 | 4 |
| 2 years | -18 to -14 | 11–13 | 7 |
| 3 years | -18 to -14 | 11–13 | Ļ |
| 5 years | -18 to -14 | 11–13 | 4 |
| 8 years | -18 to -14 | 11–13 | 0 |
| l year | 0.5–5 | 4–6 | 63 |
| 2 years | 0.5–5 | 4–6 | 81 |
| 3 years | 0.5–5 | 4–6 | 90 |
| 5 years | 0.5–5 | 4–6 | 69 |
| 8 years | 0.5–5 | 4–6 | 56 |
| l year | 0.5–5 | 11–13 | 72 |
| 2 years | 0.5–5 | 11–13 | 88 |
| 3 years | 0.5–5 | 11–13 | 77 |
| 5 years | 0.5–5 | 11–13 | 0 |
| 8 years | 0.5–5 | 11–13 | Ö |

Sources: Ellis and Hong (1986), Giersbach and Crocker (1932), Grisez (1976), Heit (1967), Huntzinger (1971), Laidlaw (1983), Michalska and Suszka (1980c&d), Solovieva (1966, 1978), Suszka (1970).

†Viability determined by indigo carmine embryo-staining test (2 hours in 0.05% solution at 20 °C).

Pregermination treatments and germination tests.

Prunus seeds have embryo dormancy and require a period of after-ripening in the presence of moisture and oxygen to overcome it. Because of their stony endocarps, *Prunus* seeds are often been thought to have seedcoat dormancy. The endocarp may offer some resistance to germination, but it is permeable to water and *Prunus* is not truly hard-seeded (Hartman and Kester 1959; Heit 1967; Tukey 1924).

Several mechanical and chemical methods have been used in attempts to crack, remove, or soften the endocarp, including freezing, mechanical scarification, boiling water, sulphuric acid, citric acid, lye, or hydrogen peroxide. In most cases, no advantage could be shown, and in many cases the treatments were detrimental. Peach seeds can be removed from the endocarp by applying pressure in the dorsal–ventral axis with a vise or special hand-clippers with a 2-sided blade (Janick and Moore 1996).

Removal of the endocarp by hand hastened or increased germination in American plum (Giersbach and Crocker 1932), almond (Gaudio and Pedone 1963), mazzard cherry (Zielinski 1958), sour cherry (Havis and Gilkeson 1949), peach (Crocker 1927, 1931), and sloe (Shumilina 1949). There was no advantage for bullace plum (Grisez 1974). Soaking for 48 hours in 0.1% citric acid resulted in 89% germination of black cherry; untreated seeds in this study germinated 57% (Jones 1963). In other studies, no advantage could be shown for citric acid treatments (Huntzinger 1968). Notching the endocarp and notching plus a hydrogen peroxide soak increased germination of an early-ripening mazzard cherry cultivar but had no effect on a late-ripening cultivar (Zielinski 1958). Gibberellin treatments apparently can substitute for a portion of the stratification period in apricot (Chao and Walker 1966), mazzard cherry (Fogle and McCrory 1960; Pillay 1962), garden plum (Janick and Moore 1996), and peach (Chao and Walker 1966), but it was effective only when the endocarp had been removed. Germination of mahaleb cherry seeds that were stored dry for several months was improved by 3 days of water-soaking prior to stratification (Swingle 1925).

Because good germination has been attained on stratified seeds of nearly all species of *Prunus* (table 6), it is evident that other pregermination treatments are not necessary if a seedlot is handled properly.

Although sand has often been used as a stratification medium, peat or sand-peat mixtures are preferred (Crocker 1930; Fogle and McCrory 1960; Huntzinger 1968; Shumilina 1949). Vermiculite was as good as peat in a test with black cherry seeds (Huntzinger 1971). Peat provides a larger and more constant supply of both air and water than sand (Crocker 1930; Shumilina 1949). The seeds are thoroughly mixed with the moist stratification medium. When peat is used, it should be soaked, then squeezed to remove all free water. The seeds should be mixed with about 1 to 3 times their volume of the medium (Crocker 1930; Grisez 1974; Huntzinger 1971). Seeds that had been dried for storage or those requiring a long period of after-ripening are sometimes stratified underground, in basements, or in shade prior to cold stratification or fall-sowing (Koreisho and Morozov 1955; Shumilina 1949).

Published results of experimental comparisons among various stratification temperatures for several species show that constant temperatures from 2 to 5 °C are more favorable than those below 1.7 °C or above 8 °C (Coe and Gerber 1934; Crocker 1931; Haut 1938). Seeley and Damavandy (1985) found that the optimum chilling temperature was

between 4 and 6 °C for apricot, mazzard cherry, mahaleb cherry, and peach. The most suitable temperature for stratification of almond (cv. 'Truioto') with endocarp was 10 °C for 26 days (Therios 1982). A regularly alternating temperature range of 2 to 4 °C was better than constant 3 °C for 2 cultivars of mazzard cherry (Zielinski 1958).

Stratification periods necessary for after-ripening vary by species (table 6). In general, species and cultivars from warm climates require less chilling than those from cold climates. Satisfactory germination of the many cultivated species not included here can probably be attained by following general recommendations and the stratification requirements for closely related species of the same climatic zones.

Lockley (1980) stratified 13 open-pollinated families of common choke cherry for 10, 16, and 24 weeks at 3 °C and germinated the seeds at 3 alternating temperature regimes of 10 to 16 °C, 16 to 21 °C, and 21 to 27 °C. All germinating seeds were provided with 14 hours of light during the hightemperature portion of the cycle. Stratification for 10 weeks was inadequate. The best results, 77% germination on the average, were found with 16 weeks of stratification and germination at 21 to 27 °C. After 24 weeks of cold stratification, over 50% of the common choke cherry seeds germinated in stratification. There was a significant correlation (r = 0.67) between field emergence and laboratory germination at 16 to 21 °C and 21 to 27 °C when the seeds received 16 weeks of stratification. Common choke cherry families with low germination at 21 to 27 °C after 10 weeks of stratification were also low germinators in the nursery (r = 0.68).

In a comprehensive study on stones of 7 widely planted species of Prunus including several cultivars and seed sources, germination was much higher after warm plus cold stratification than after cold stratification only. The schedule was 14 days at 20 °C followed by 189 days at 3 °C (Suszka 1967). Seedlots of sloe given 2 weeks of warm stratification treatment followed by 18 weeks of chilling yielded 80% germination (Gordon and Rowe 1982). Myrobalan plum and garden plum germination was promoted by 2 weeks of warm stratification at 20 °C before chilling (Michalska and Suszka 1980b). Muller and others (1990) found that 3 cycles of warm and cold stratification at a moisture content of 30% improved the germination of mazzard cherry. Virtually full germination of Mazzard cherry seedlots was achieved with 2 weeks at 20 °C, 8 weeks at 3 °C, 2 weeks at 25 °C, then 3 °C for the remainder of the treatment (Michalska and Suszka 1980a).

 Table 6—Prunus, cherry, peach, and plum:
 stratification periods, germination test conditions, and results
 Recommended **Germ. test conditions** Avg stratification (days) Temp (°C) germination **Viability** Warm* Day Night **Species** Cold† **Samples** Days (%) (%) P. alleghaniensis P. americana 90-150 P. angustifolia 60-120 P. armeniaca endocarp removed ‡ ‡ endocarp intact 80-90 endocarp intact P. avium endocarp removed 90-125 120-180 10+ endocarp intact ‡ endocarp intact P. caroliana 30-60 åΙ å7 P. cerasifera P. cerasus 90-150 P. domestica ‡ 120-150 P. domestica var. insititia 84-112 ± P. dulcis 90-126 P. emarginata 3+ P. ilicifolia fresh seed stored seed 60-90 P. laurocerasus P. mahaleb 80-100 P. maritima P. munsoniana 80-100 P. padus fresh seeds 100-120 ‡ stored seeds P. pensylvanica P. persica endocarp intact 98-105 5(§41) 5(§41) ‡ endocarp removed 70-105 5(§41) 5(§41) ‡ P. pumila var. besseyi 40-60 P. serotina ‡ P. spinosa

Sources: Afanasiev (1940, 1942), Al'benshkii and Nikitin (1956), Chadwick (1935), Chao and Walker (1966), Coe and Gerber (934) Crocker (1927, 1931), Defler (1937), Dirr and Heuser (1987), Emery (1964), Engstrom and Stoeckeler (1941), Everett (1957), Fogle (1958), Fogle and McCrory (1960), Glazebrook (1941), Giersbach and Crocker (1932), Grisez (1974), Haut (1932, 1938), Havis and Gilkeson (1949), Hesse and Kester (1955), Heit (1938), Kester (1969), Koreisho and Morozov (1955), Krefting and Roe (1949), Morov and Kraebel (1937), Pollock (1959), Probocskal (1963), Roe (1941), Suszka (1964, 1967), Swingle (1939), Tukey (1924), USDA (1961).

 Π

60-90

120-160

P. subcordata

P. tomentosa

P. virginiana

^{*} Seeds were in a moist medium at a constant temperature of 20 °C or at a temperature alternating diurnally from 30 °C (8 hours) to 20 °C (16 hours).

[†] Seeds were in a moist medium at a temperature between 0.6 °C and 5 °C; 2.8 to 5 °C was better.

[‡] Germination occurred during the stratification period.

[§] Results were similar at 10 °C.

II Adequate germination was reported at unspecified temperatures.

To achieve germination greater than 90%, Seeley and Damavandy (1985) found that apricot seeds need 50 days of chilling; mazzard cherry seeds, 120 days; mahaleb cherry seeds, 100 days; and peach seeds, 90 days of chilling before germination. Zigas and Coombe (1977) reported that 10 weeks of stratification at 3 °C was enough time to remove any inhibitory properties of the testa of peach seeds. The best treatment reported for mazzard cherry seeds in Europe is alternating cold and warm stratification without medium, with seeds at 28 to 30% moisture: 2 weeks at 20 °C, 6 weeks at 3 °C, 2 weeks at 25 °C, 4 weeks at 3 °C, 2 weeks at 25 °C, then 11+ weeks at 3 °C, with the treatment ending when 40 to 50% of the seeds readily germinate at 3 °C (Suszka and others 1996).

Seeds usually are held in cold stratification until incipient germination occurs (Giersbach and Crocker 1932; Huntzinger 1968; Suszka 1967). Visible signs of incipient germination are split endocarps or emerging radicles. When the cold period was interrupted with warmer temperatures before these stages were reached, secondary dormancy was induced (Huntzinger 1971; Suszka 1967). Michalska (1982) reported a 10-week delay in root growth of mazzard cherry when a thermal induction treatment was interjected into a 3 °C chilling period. Root growth was activated only after 12 to 16 weeks of chilling at 3 °C. In a test by Suszka (1967), seedlots of mazzard cherry were stratified for 154 days at 3 °C and then separated into 3 fractions: intact seeds, cracked seeds, and those with emerging radicles. A sample of each fraction was sown separately at a depth of 1 cm $(^{3}/_{8}$ in) and subjected to a temperature of 20 °C. Epicotyls emerged from only 8% of the intact stones, but from 90% of the cracked seeds and from 95% of those with emerging radicles. The optimum temperature for epicotyl emergence from cracked seeds of European bird cherry, however, was between 5 and 10 °C (Suszka 1967). Seedlings have developed from up to 100% of cracked seeds of black cherry after sowing (Defler 1937; Huntzinger 1971).

Maximum germination, as judged by the presence of radicles at least 3 mm long, was obtained at 3 or 5 °C on seeds of apricot, mazzard cherry, myrobalan plum, garden plum, mahaleb cherry, European bird cherry, and black cherry (Suszka 1967). For many other species in table 6, temperatures somewhat higher than 5 °C were used for germination. Information is not available, however, on the proportion of seeds that had started to germinate during the cold stratification period before the temperature was raised. The diurnally alternating temperatures of 30 and 20 °C specified for *Prunus* in the International Rules for Seed

Testing (ISTA 1996) apparently are much too high. The Association of Official Seed Analysts (AOSA 1996) specify a germination temperature of 18 to 22 °C for mazzard cherry and peach. ISTA (1996) rules specify 90 to 120 days of chilling for mazzard cherry, European bird cherry, and black cherry. Germination is hypogeal in many species as (figure 4), but epigeal in common choke cherry (figure 5).

Viability tests are usually preferred over germination tests because of the long stratification time required to break

Figure 4—*Prunus americanum*, American plum: seedling development at 1, 3, 5, and 9 days after hypogeal germination.

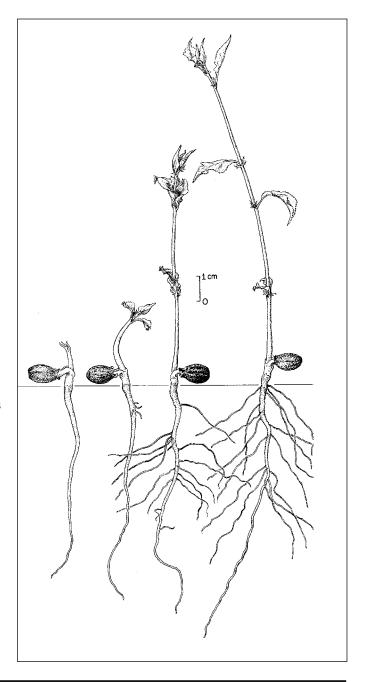
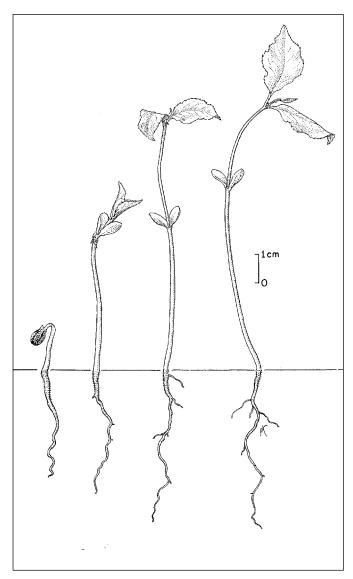


Figure 5—*Prunus virginianna*, common chokecherry; seedling development at 1, 3, 7, and 11 days after epigeal germination.



dormancy of most species. The excised embryo procedure is recommended by both AOSA (1996) and ISTA (1996) for all species, and it has been commonly used on American plum, almond, apricot, peach, sloe, and both wild and cultivated cherries (Chao and Walker 1966; Heit 1955; Shumilina 1949; Tukey 1944). Once the seedcoats are removed, the seeds are placed on dampened blotter paper in a 20 °C germinator for 10 days. The embryos are viable when the radicles begin to grow or the cotyledons turn green or open up.

The seeds of *Prunus* species also are easily stained with tetrazolium chloride, and they usually have high viability (table 6). The viability percentage is highly correlated with field emergence. Tetrazolium staining is recommended as an alternative method for viability tests on all *Prunus* species

(AOSA 1996; ISTA 1996). The seed should be cracked and a small piece of cotyledon removed at the distal end, then soaked for 18 hours at 20 °C. The seedcoat should then be removed before incubation in a 1.0% solution for 8 to 12 hours at 30 °C (or 12 to 18 hours in 0.5%). Large-seeded species may require longer staining times. To be considered viable, the radicle tip and $^{1}/_{3}$ of the distal area of the cotyledons should be stained (ISTA 1996).

Nursery practice. Untreated *Prunus* seeds may be sown in the fall or stratified seeds may be sown in spring. Some species that require long periods for after-ripening are stratified warm and cool even before fall-sowing, or they may be planted as soon as collected (Al'benskii and Nikitin 1956; Grisez 1974; Koreisho and Morozov 1955). American and Chickasaw plums and common choke cherry seeds benefit from 30 days of warm stratification followed by 45 days of cold stratification before sowing (Huffman 1996). In fallsowing, it is important to sow early enough to allow seeds to after-ripen before the ground freezes (Swingle 1925). Secondary dormancy can be induced in partially afterripened seeds by high soil temperatures (Grzeskowiak and others 1983). Suszka (1978) recommends covering the nurserybed with 10 cm (4 in) of straw mulch. Seeds should be sown in early September, or by mid-October at the latest, in the northern states (Grisez 1974; Heit 1938, 1967; Huntzinger 1971). Mulching and deeper sowing help overcome the effects of late sowing and dry climates.

Stratified seeds should be sown as early in spring as possible because high temperatures and drying can reduce germination (Haut 1932; Huntzinger 1971; Koreisho and Morozov 1955; Suszka 1967). It is best if a high proportion of the seeds in the seedlot are cracked but have not yet begun radicle elongation (Koreisho and Morozzov 1955; Suszka 1964, 1967). Long radicles are easily broken in handling and sowing. For this reason, seeds should be checked toward the end of the stratification period for emerging radicles (Huntzinger 1968, 1971). Transparent containers are ideal for this purpose. If radicle elongation starts when it is too early to sow, the temperature should be reduced to near-freezing (Afanasiev 1942).

Normal precautions may be taken against fungi during stratification and sowing, but they do not appear necessary if seedlots are properly cleaned and handled. Rodents must be kept out of the nursery, however (Grisez 1974; Huntzinger 1971).

Prunus seedlings reach suitable planting size in 1 or 2 years. Low seedbed densities help assure adequate size the first year and reduce the proportion of culls (Grisez 1974; Stoeckeler and Jones 1957).

Seedlings may be planted 1 m (3 ft) apart in rows 3 to 4 m (10 to 13 ft) apart to produce 3,000 seedlings/ha (7,400 seedlings/ac) (Janick and Moore 1996). Seedlings that set terminal buds may be forced by gibberellin sprays or can be cut back to stimulate growth (Janick and Moore 1996). It has been observed in the nursery that apricot trees with large leaves and unbranched shoots are more likely to produce

medium or large sized fruits, but plants with much branching, very thin shoots, and small leaves are likely to have small fruit and fruit at an older age (Janick and Moore 1996). Nursery practices that have been successful are listed in table 7.

| | Stratification periods* (days) | | | | | |
|------------------------|--------------------------------|-------------------|-------------------------------|-----------------------|-------------|----------------------|
| Species | Fall- sowing | Spring- sowing | Seeds sown/ft ² | Sowing depth (in) | Tree % | Outplanting age (yr) |
| P. americana | 0–90 | 120 | 4 | I-2† | 33–50 | I |
| P. angustifolia | 0 | 15–20 | 1 | 33 | | _ |
| P. armeniaca | 0 | 90 | 9 | 2 | 50 | I |
| P. avium | 60‡ | 120 | 13 | I – 2 | _ | I or 2 |
| P. cerasifera | 0‡ | _ | 10 | 2 | 64§ | I |
| P. cerasus | 90 ‡ | 90 | 21 | _ | | I or 2 |
| P. domestica | 0 | _ | 13 | 2 | _ | I or 2 |
| P. mahaleb | 0–60 | 60 | _ | I – 2 | 45§ | _ |
| P. padus | 60‡ | 120 | 50 | 1/2-111 | _ | I or 2 |
| P. persica | 0 | 85 | 0.75 | 2 | | _ |
| P. pumila var. besseyi | 0 | 120 | 6–7 | _ | 77 | - |
| P. serotina | 0 | 120 | 10-20 | I I/2-2 _{II} | 7–83 | ļ |
| P. spinosa | 0‡ | 170 | 17–28 | I – 2 | 70–75§ | I or 2 |
| P. tomentosa | 0 | 60 | 15–30 | I II | 72 | I |
| P. virginiana | 0 | 120-160 | 25 | | 3-34 | I or 2 |

Sources: Afanasijev (1962), Al'benskii and Nikitin (1956), Bailey (1969), Bejdl (1954), Engstrom and Stoeckeler (1941), Grisez (1974), Heit (1938, 1967), Huntzinger (1971), Koreisho and Morozov (1955), Nyholm (1951), Rudolf (1961), Schaaf (1938, 1940), Shoemaker and Teskey (1959), Shumilina (1940, 1949), Stoeckeler and Jones (1957), Swingle (1939), Talbert (1946).

- * Stratified in a moist medium at a temperature between 2.8 and 5 °C.
- † Add a 10 to 15 cm (4- to 6-in) soil ridge to the nurserybed.
- ‡ Or stratify from time of collection to time of sowing when fresh seeds are used.
- § Germination percent (not tree percent).
- II On fall-sown beds, add ~8 cm (3 in) of straw or moss for a mulch.

References

- Afanasiev M. 1940. New seed-handling methods facilitate growing native trees. Oklahoma Agricultural Experiment Station Biennial Report 1938-40: 124-126.
- Afanasiev M. 1942. Propagation of trees and shrubs by seed. Circ. C-106. Oklahoma Agricultural Experiment Station. 43 p.
- Afanasijev D. 1962. Seed stimulation [translated from Serbo-Croatian]. Washington, DC: National Science Foundation and USDA. 15 p.
- Al'benskii AV, Nikitin PD, eds. 1956. Agrolesomeliortsiya. 3rd ed. Gos. Izd. Skh. Lit., Moskva. [Handbook of afforestation and soil amelioration.Transl. TT 66-51098. 1967. Springfield, VA: USDC, CFSTI. 516 p.]
- AOSA [Association of Official Seed Analysts]. 1996. Rules for testing seeds. Journal of Seed Technology 16 (3): 113.
- Altman PL, Dittmer DS. 1962. Biològical handbook on growth. Washington, DC: FASEB [Federation of American Societies for Experimental Biology].
- Bejdl R. 1954. Tresen, cilova drevina blizke budoucnosti. Lesnicka Prace 33: 354-357 [Prunus avium, the tree of the future. Forestry Abstracts 16:

- Bonner FT. 1975. Maturation of black cherry fruits in central Mississippi. Res. Note SO-205. New Orleans: USDA Forest Service, Southern Forest Experiment Station. 4 p.
- Cech FC, Kitzmiller JH Jr. 1968. Geographic variation in seed and seedling characteristics of black cherry (Prunus serotina Ehrh.). 15th Northeastern Forest Tree Improvement Conference Proceedings 1968: 53-62.
- Chadwick LC. 1935. Practices in propagation by seed. American Nurseryman 62(12): 3-9.
- Chao L, Walker DR. 1966. Effects of temperature, chemicals, and seed coat on apricot and peach seed germination and growth. Proceedings of the American Society of Horticultural Science 88: 232-238.
- Chittenden AK. 1927. Forest planting in Michigan. Michigan Agricultural
- Experiment Station Technical Bulletin 163. 24 p.
 Cochran LC, Cooper WC, Blodgett EC. 1961. Seeds for rootstocks of fruit and nut trees. In: Yearbook of Agriculture: Seeds. Washington, DC: USDA: 233-239.
- Coe FM, Gerber RK. 1934. Preliminary studies of the after-ripening and germination of cherry seeds. Proceedings of the Utah Academy of Science, Arts and Letters 11: 185-187.

- Crocker W. 1927. Dormancy in hybrid seeds. Boyce Thompson Institute Professional Papers 6: I-6.
- Crocker W. 1930. Harvesting, storage, and stratification of seeds in relation to nursery practice. Florists Exchange 73(3): 9, 29, 34.
- Crocker W. 1931. After-ripening germination, and storage of certain rosaceous seeds. Contributions of the Boyce Thompson Institute 3: 385–404.
- Cummings MB, Jenkins EW, Dunning RG. 1933. Rootstock effects with cherries: seed and phyton propagation. Vermont Agricultural Experiment Station Bulletin 352: I–36.
- Defler SE. 1937. Black cherry: characteristics, germination, growth, and yield [master's thesis]. Syracuse, NY: Syracuse University School of Forestry.
 Dirr MA, Heuser CW Jr. 1987. The reference manual of woody plant prop-
- agation: from seed to tissue culture. Athens, GA: Varsity Press. 239 p.
- Dorn D, Flick V. 1969. Seed cleaning equipment for removing pulp from black cherry. Tree Planters' Notes 20(3): 11–12.
- Edlin HL, 1967. A modern sylva or a discourse of forest trees: 22, Rose tribe trees: Family Rosaceae. Quarterly Journal of Forestry 61: 189-197.
- Emery D. 1964. Seed propagation of native California plants. Leaflets of the Santa Barbara Botanical Garden 1(10).
- Engstrom HE, Stoeckeler JH. 1941. Nursery practice for trees and shrubs suitable for planting in the Prairie-Plains. Misc. Pub. 434. Washington, DC: USDA. 159 p.
- Everett PC. 1957. A summary of the culture of California plants at the Rancho Santa Ana Botanic Garden, 1927-1950. Claremont, CA: Rancho Santa Ana Botanical Garden. 223 p.
- Fernald ML. 1950. Gray's manual of botany. 8th ed. New York: American Book Co. 1632 p.
- Fogle HW. 1958. Effects of duration of after-ripening, gibberellin and other pretreatments on sweet cherry germination and seedling growth. Proceedings of the American Society of Horticultural Science 72:
- Fogle HW, McCrory CS. 1960. Effects of cracking, after-ripening and gibberellin on germination of Lambert cherry seeds. Proceedings of the American Society of Horticultural Science 76: 134-138.
- Gaudio S Del, Pedone L. 1963. Germinability of almond seeds. Annali della Sperimentazione Agraria (n.s.) 17(1/2): 91–138.
- Giersbach J, Crocker W. 1932. Germination and storage of wild plum seeds. Contributions of the Boyce Thompson Institute 4: 39-51.
- Glazebrook TB. 1941. Overcoming delayed germination in the seed of plants valuable for erosion control and wildlife utilization [unpublished master's thesis]. Moscow, ID: University of Idaho School of Forestry.
- Gordon AG, Rowe DCF, 1982. Seed manual for ornamental trees and shrubs. For. Comm. Bull. 59. London: Her Majesty's Stationery Office. 132
- Grisez TJ. 1974. Prunus, L., cherry, peach, and plum. In: Schopmeyer CS, tech coord. Seeds of woody plants in the United States. Agric. Handbk. 450. Washington, DC: USDA Forest Service: 658–673.
- Grisez TJ. 1976. Black cherry seeds stored 8 years. Tree Planters' Notes 27: 20-21.
- Grzeskowiak H, Miara B, Suszka B. 1983. Long term storage of seeds of Rosaceae species, used as rootstocks for cherry, plum, apple, and pear cultivars. Arboretum Kornickie 28: 283–320.

 Gysel LW, Lemner WA. 1964. An eight-year record of fruit production.
- Journal of Wildlife Management 28: 175-177.
- Harlów WM, Harrar ES. 1958. Textbook of dendrology. 4th ed. New York: McGraw-Hill Book Co. 561 p.
 Hartman HT, Kester DE. 1959. Plant propagation: principles and practice.
- Englewood Cliffs, NJ: Prentice Hall. 559 p.
- Haut IC. 1932. The influence of drying on the after-ripening and germination of fruit tree seeds. Proceedings of the American Society of Horticultual Science 29: 371–374.
- Haut IC. 1938. Physiological studies on after-ripening and germination of fruit tree seeds. Maryland Agricultural Experiment Station Bulletin 420:
- Havis L, Gilkeson AL. 1949. Starting seedlings of Montmorency cherry. Proceedings of the American Society of Horticultural Science 53:
- Hedrick UP, 1911. The plums of New York, In: New York Department of
- Agriculture 18th Annual Report, Volume 3, Part 2, 616 p. Hedrick UP. 1915. The cherries of New York. In: New York Department of Agriculture 22nd Annual Report, Volume 2, Part 2, 371 p.
- Heit CE. 1938. Additional data on black cherry germination. Notes For. Invest. 16. Albany: New York Conservation Department. 1 p.
- Heit CE. 1945. Fall planting of hardwood tree seed. Farm Research 11(3): 14-15
- Heit CE, 1955. The excised embryo method for testing germination quality of dormant seed. Proceedings of the Association of Official Seed Analysts 45: 108-117.

- Heit CE, 1967a. Propagation from seed: 6. Hard seededness—a critical factor. American Nurseryman 125(10): 10-12, 88-96.
- Heit CE, 1967b. Propagation from seed: 8. Fall planting of fruit and hard-
- wood seeds. American Nurseryman 126(4): 12–13, 85–90.
 Heit CE, 1967c. Propagation from seed: 11. Storage of deciduous tree and shrub seeds. American Nurseryman 126(10): 12-13, 86-94.
- Hesse CO, Kester DE. 1955. Germination of embryos of Prunus related to degree of embryo development and method of handling. Proceedings of the American Society of Horticultural Science 65: 25 I – 264.
- Hitchcock CL, Cronquist A, Ownbey M, Thompson JW. 1961. Vascular plants of the Pacific Northwest: 3. Saxifragaceae to Ericaceae. Seattle: University of Washington Press. 614 p.
- Huffman GR, 1996. Seed handling and propagation of hardwood trees and shrubs at Oklahoma Forestry Services' Forest Regeneration Center. In: Landis TD, South DB, tech. coords. National Proceedings, Forest and Conservation Nursery Associations. Gen. Tech. Rep. PNW-389. Portland, OR: USDA Forest Service, Pacific Northwest Research Station: 43-48.
- Huntzinger HJ. 1968. Methods for handling black cherry seed. Res. Pap. NE-102. Upper Darby, PA: USDA Forest Service, Northeastern Forest Experiment Station, 22 p.
- Huntzinger HJ. 1971. Long-term storage of black cherry seed—is it effective? Tree Planters' Notes 22(4): 3-4.
- ISTA [International Seed Testing Association]. 1996. International rules for seed testing. Seed Science and Technology 24 (suppl.): 335.
- Janick J, Moore JN. 1996. Fruit breeding. Volume 1, Tree and tropical fruits.
- New York: John Wiley & Sons. 616 pp.
 ss L. 1963. Effect of various pregermination treatments on germination Jones L. 1963. of black cherry seed. Res. Note SE-8. Asheville, NC: USDA Forest Service, Southeastern Forest Experiment Station. 2 p.
- Kester DE. 1969. Almonds. In: Handbook of North American nut trees. Knoxville, TN: Northern Nut Growers Association: 302-314.
- King JE. 1947. The effect of various treatments to induce germination of seeds of some plants valuable for soil conservation and wildlife [master's thesis]. Moscow, ID: University of Idaho School of Forestry. 97 p.
- Knuth P. 1906–1909. Handbook of flower pollination. 3 vol. Oxford: Clarendon Press.
- Koreisho EG, Morozov DN, eds. 1955. Manual of afforestation and soil melioration. 2nd ed. [enl. and rev. 1966]. Israel Program for Scientific Translations 1609, 363 p.
- Krefting LW, Roe El. 1949. The role of some birds and mammals in seed germination. Ecology Monographs 19: 269-286.
- Krier JP. 1948. Effects of treatments to induce germination of seeds of several species valuable for soil conservation plantings [master's thesis]. Moscow, ID: University of Idaho School of Forestry. 47 p.
- Laidlaw TF. 1983. Studies on pin cherry germination: 2. The impact of temperature and temperature fluctuation in a 30 day initial treatment period preceding continuous cold stratification. Internal NOVA Rep. 1-61. Tofield, AB: Laidlaw Vegetation Consulting Ltd.
- LHBH [Liberty Hyde Bailey Hortorium]. 1976. Hortus third: a concise dictionary of plants cultivated in the United States and Canada. New York: Macmillan. 1290 p.
- Lockley GC. 1980. Germination of chokecherry (*Prunus virginiana*) seeds. Seed Science and Technology 8(3): 237–244.
- Long B. 1923. Naturalized occurrence of *Prunus padus* in America. Rhodora 25: 169–177.
- Marcet E. 1951. Beitrag zur Verbesserung des Keimprozentes bei der Vogelkirsche (*Prunus avium* L.). Schweizerische Zeitschrift für Forstwesen 102: 524-526 [Increased plant percent in sowings of Prunus avium. Biological Abstracts 26: 16431; 1952].
- Martin AC, Zim HS, Nelson AL. 1951. American wildlife and plants. New York: McGraw-Hill. 500 p. McMinn HE, 1959. An illustrated manual of California shrubs. Berkeley:
- University of California Press. 663 p.
- Michalska S. 1982. Embryonal dormancy and induction of secondary dormancy in seeds of mazzard cherry (Prunus avium L.). Arboretum Kornickie 27: 311-332.
- Michalska S, Suszka B. 1980a. The effect of multiple induction of dormancy in Prunus avium L. seed. In: Secondary dormancy of seeds of Prunus species. Kornik: Polish Academy of Sciences, Institute of Dendrology: 13 - 24
- Michalska S, Suszka B. 1980b. Effects of multiple induction of domancy on germination of seeds of various Prunus L. species. In: Secondary dormancy of seeds of Prunus species. Kornik: Polish Academy of Sciences,
- Institute of Dendrology: 27–40.

 Michalska S, Suszka B. 1980c. Testing of the effectivness of a warm-followed-by-cold stratification of Prunus avium L. seeds, with a 3-week warm phase, when combined with an early induction of secondary dormancy. In: Secondary dormancy of seeds of Prunus species, Kornik: Polish Academy of Sciences, Institute of Dendrology: 51-56.

- Michalska S, Suszka B. 1980d. Warm-followed-by-cold stratification of Prunus avium L. seeds as a case of the earliest possible induction of secondary dormancy. In: Secondary dormancy of seeds of Prunus species. Kornik: Polish Academy of Sciences, Institute of Dendrology: 61-67.
- Miller HF Jr. 1960. Swift, untiring harvest help. In: Yearbook of Agriculture: Power to produce. Washington, DC: USDA: 164-183.
- Mirov NT, Kraebel CJ. 1937. Collecting and handling of the seeds of California wild plants. Res. Note 18. Berkeley, CA: USDA Forest Service, California Forest and Range Experiment Station. 27 p.
- Mirov NT, Kraebel CJ. 1939. Collecting and handling seeds of wild plants. For. Pub. 5. Washington, DC: USDA Civilian Conservation Corps. 42 p.
- Mugford DG. 1969. Seed handling of fleshy-fruited species in forest nurseries. In: Proceedings, Northeastern Area Nurserymen's Conference:
- Muller C, Bonnet-Masimbert M, Laroppe E. 1990. Nouvelles voies dans le traitement des graines dormates de certains feuillus: hetre, frene, merisier Revue Forestiere Francaise XLII: 329-345.
- Munz PA, Keck DD. 1959. A California flora. Berkeley: University of California Press, 1681 p.
- Nyholm I. 1951. Spiringsforsog med tjorn, myrobalan og seljeron [Germination experiments with hawthorn, myrobalan plum, and Swedish mountain ash]. Gartner Tidende 67: 79-81.
- Olson RJ, Nagle JP. 1965. Adaptation tests of trees and shrubs for the intermountain area of the Pacific Northwest. Circ. 450. Pullman: Washington Agricultural Experiment Station, 43 p.
- Pane MJ. 1966. Fruit setting of almonds. Cultivador Moderno 49: 343–346. Paton RR. 1936. Preplanting treatment of black cherry seed. Journal of Forestry 34: 730.
- Peck ME. 1961. A manual of the higher plants of Oregon, 2nd ed. Corvallis: Oregon State University Press. 936 p.
- Petrides GA.1958. A field guide to trees and shrubs. Boston: Houghton Mifflin, 431 p.
- Pillay DTN.1962. A study of the relationship of growth substances to rest period and germination of mazzard cherry seeds (Prunus avium L.). Dissertation Abstracts 22: 3830.
- Pitcher IA. 1984. Geographic variation patterns in seed and nursery characteristics of black cherry. Res. Pap. SO-208. New Orleans: USDA Forest Service, Southern Forest Experiment Station. 8 p.
- Pollock BM, Olney HO. 1959. Studies of the rest period: I. Growth, translocation, and respiratory changes in the embryonic organs of the afterripening cherry seed. Plant Physiology 34: 131-142
- Probocskal E. 1963. [Stratification examinations with seeding material of bitter almonds (Prunus amygdalus v. amara (D.C.) Focke) and wild apricot (Prunus armeniaca L.)]. Kiserletugyi Kozlemenyek 56(2): 47–70.
- Radford AE, Ahles HE, Bell CR. 1964. Guide to the vascular flora of the Carolinas. Chapel Hill: University of North Carolina. 383 p.
- Rehder A. 1940. Manual of cultivated trees and shrubs hardy in North America. 2nd ed. New York: Macmillan. 996 p.
- Ramming DW. 1990. The use of embryo culture in fruit breeding. HortScience 25(4): 393-398.
- Robertson FCF. 1948-49. The pretreatment of forest seed to hasten germination. Forestry Abstracts Reprint 8: I-I2.
- Roe El. 1941. Effect of temperature on seed germination. Journal of Forestry 39: 413-414.
- Rudolf PO. 1961. Collecting and handling seeds of forest trees. In: Yearbook of Agriculture: Seeds. Washington, DC: USDA: 221–226.
- Schaaf M. 1938. Ninth biennial report (1937-38). Michigan Department of Conservation, Division of Forestry: 267–290.
- Schaaf M. 1940. Tenth biennial report (1939-40). Michigan Department of Conservation, Division of Forestry: 279-309.
- Seeley SD, Damavandy H. 1985. Response of seed of seven deciduous fruits to stratification temperatures and implication for modeling. Journal of the American Society for Horticultural Science 110(5): 726-729.
- Shoemaker JS, Teskey BJE. 1959. Tree fruit production. New York: John Wiley
- and Sons. 456 p. Shumilina ZK. 1940. Stratifikatsiya semyan drevesnykh i kustarnikovykh porod. Vses. Nauchnoissled Inst. Agrolesomelior. Goslestekhizdat, Moskva [Stratification of seeds of trees and shrubs. Transl. OTS-60-51012. 1961. Springfield, VA: USDC, CFSTI. 64 p.].

- Shumilina ZK. 1949. Podgotovka posevu semyan drevesnykh i kustarnikovykh porod. Vses. Nauchnoissled Inst. Agrolesomelior., Goslesbumizdat, Moskva-Leningrad [Preparation of tree and shrub seed for sowing. Transl. TT 67-51300. 1967. Springfield, VA: USDC, CFSTI. 36
- Solovieva MA. 1966. Long-term storage of fruit seeds. Proceedings, 17th International Horticulture Congress 1: 238.
- Solovieva MA. 1978. Method of storing fruit seeds and determining their storage quality. Byulleten 'Vsesoyuznogo Instituta Rastenievodstva 77: 64-65
- Steavenson HA. 1940. The hammer mill as an important nursery implement, Journal of Forestry 38: 356-361.
- Stoeckeler JH, Jones GW. 1957. Forest nursery practice in the Lake States. Agric. Handbk. 110. Washington, DC: USDA Forest Service. 124 p.
- Strausbaugh PD, Core EL. 1964. Flora of West Virginia. Bull. Ser. 65(3-1). Morgantown: West Virginia University. 1075 p.
- Sudworth GB. 1908. Forest trees of the Pacific slope. Washington, DC: USDA Forest Service. 441 p.
- Suszka B. 1964. Wplyw sposobu i dlugosci okresu przechowywania pestek na zdolnosc kielkowania nasion czeresni dzikiej (Prunus avium L.) [The influence of method and duration of stone storage on the germination capacity of mazzard cherry (Prunus avium L.)]. Arboretum Kornickie 9: 223-235.
- Suszka B. 1967. Studia nad spoczynkiem i kielkowaniem nasion róznych gatunków z rodzaju Prunis L. Jin Polish with English summary: Studies on dormancy and germination of seeds from various species of the genus Prunus L.j. Arboretum Kornickie 12: 221–282.
- Suszka B. 1970. Storage of mazzard cherry (Prunus avium L.) seeds over many years. Arboretum Kornickie 15: 129-137.
- Suszka B. 1978. Germination of tree seed stored in a partially afterripened condition, Acta Horticulturae 83: 181-187.
- Suszka B, Muller C, Bonnet-Masimbert M. [Gordon A, transl.]. 1996. Seeds of forest broadleaves, from harvest to sowing. Paris: Institut National de la Recherche Agronomique. 294 p.
- Swingle CF. 1925. Heavy losses follow late stratification of plum and cherry seeds. National Nurserymen 33: 197-200.
- Swingle CF, comp. 1939. Seed propagation of trees, shrubs, and forbs for conservation planting, SCS-TP-27, Washington, DC: USDA Soil Conservation Service. 197 p.
- Talbert TJ. 1946. General horticulture: principles and practices of orchard, small fruit, and garden culture. Philadelphia: Lea and Febiger. 452 p.
- Tennes BR, Anderson RL, Levin JH. 1968. Weight to volume relationship of tart cherries. Res. Rep. 70. East Lansing: Michigan State University Agricultural Experiment Station and Cooperative Extension Service. 4 p.
- Therios IN. 1982. Effects of temperature, moisture stress and pH on the germination of seeds of almond (Prunus dulcis 'Truoito'). Seed Science
- and Technology 10: 585–594.

 Tukey HB. 1924. Studies of fruit seed storage and germination. New York State Agricultural Experiment Station Bulletin 509: 1-119.
- Tukey HB. 1927. The viability of seed from certain cherry varieties American Society of Horticultural Science Proceedings 24: 129-132.
- Tukey HB. 1936. Development of cherry and peach fruits as affected by destruction of the embryo. Botanical Gazette 98(1): 1–24.
- Tukey HB. 1944. The excised embryo method of testing the germinability of fruit seed with particular reference to peach seed. American Society of Horticultural Science Proceedings 45: 211–219.
- USDA [U.S. Department of Agriculture]. 1961. Yearbook of Agriculture: Seeds, Washington, DC: USDA. 591 p.
- Van Dersal WR. 1938. Native woody plants of the United States: their erosion-control and wildlife values. Misc. Pub. 303. Washington, DC: USDA. 362 p
- Wasson É. 2001. Trees and shrubs: illustrated A–Z of over 8500 plants. Willoughby, NSW, Australia: Global Publishing: 568–575
- Wright JW. 1966. Unpublished data. East Lansing: Michigan State University. Zielinski QB. 1958. Some factors affecting seed germination in sweet cherries. Proceedings of the American Society of Horticultural Science 72: 123-128.
- Zigas RP, Coombe BG. 1977. Seedling development in peach, Prunus persica (L.) Batsch. I. Effects of testas and temperature. 2. Effects of growth regulators. Australian Journal of Plant Physiology 4(3): 349-369.

Pinaceae—Pine family

Pseudotsuga Carr.

Douglas-fir

William I. Stein and Peyton W. Owston

Dr. Stein is a forest ecologist emeritus at the USDA Forest Service's Pacific Northwest Research Station, Corvallis, Oregon; Dr. Owston retired from USDA Forest Service's Pacific Northwest Research Station

Growth habit, occurrence, and uses. Seven species are currently included in the genus *Pseudotsuga*; they are Douglas-fir (*P. menziesii* (Mirb.) Franco) and bigcone Douglas-fir (*P. macrocarpa* (Vasey) Mayr) in North America and *P. japonica* (Shirasawa) Beissner, *P. wilsoniana* Hayata, *P. sinensis* Dode, *P. forrestii* Craib, and *P. gausseni* Flous in eastern Asia (Hermann 1982; Little 1979). The generic name—*Pseudotsuga*, meaning "false hemlock"—reflects the difficulties taxonomists had in classifying the genus (Little 1952).

Fossil records indicate that *Pseudotsuga* has been present in western North America since the Early Tertiary Epoch, and later also in Japan and perhaps in Europe (Hermann 1985). Its limited early range in North America expanded during interglacial intervals to approximately its current range.

Only 1 species, Douglas-fir, is widely distributed; the other 6 species are relatively sparse and their natural distributions are narrow and restricted. The range of Douglas-fir extends from latitude 19°N in central Mexico to 55°N in

central British Columbia, and from longitude 97°W in Mexico northwesterly to the Pacific Ocean and to 128°W in British Columbia (Little 1971; Silen 1978). Two varieties are recognized—coastal Douglas-fir (var. menziesii) and interior Douglas-fir (var. glauca) (table 1). The 2 varieties adjoin and introgress in British Columbia (Li and Adams 1989; Rudloff 1972) but occur in separate territories from southern British Columbia southward. Bigcone Douglas-fir occurs only in southwestern California and is separated by 34 km from the southernmost known locality for coastal Douglas-fir (Griffin 1964). Both North American species have been propagated successfully in Europe but only Douglas-fir has gained worldwide prominence. It is the most important exotic grown in western and central Europe and is also very important in Chile, New Zealand, and Australia (Kleinschmit and Bastien 1992), becoming naturalized in several countries (Jones 1946; Ledgard 1988).

In North America, Douglas-fir naturally occupies a wide span of elevations and climatic conditions. Coastal Douglasfir is found on soils derived from marine, glacial, and vol-

| Scientific name & synonyms | Common name(s) | Occurrence |
|--|--|--|
| P. macrocarpa (Vasey) Mayr Abies douglasii var. macrocarpa Torr. A. macrocapa Vasey | bigcone Douglas-fir , bigcone-spruce, desert-fir | Mtns of SW California |
| P. menziesii var. glauca (Beissn.) Franco P. douglasii var. glauca Mayr P. menziesii var. caesia (Schwerin) Franco P. taxifolia var. glauca (Beissn.) Sudworth | interior Douglas-fir, blue Douglas-fir, Rocky Mountain Douglas-fir, Colorado Douglas-fir, inland Douglas-fir | Central British Columbia & SW Alberta, S in mtns to N & central Mexico, from E Washington, Oregon, Nevada, & W Arizona to E Montana, Wyoming, Colorado, New Mexico. & NW Texas |
| P. menziesii var. menziesii (Mirb.) Franco P. douglasii var. viridis Schwerin P. menziesii var. viridis (Schwerin) Franco P. mucronata (Raf.) Sudworth P. taxifolia (Lamb.) Britton | coastal Douglas-fir, green Douglas-fir, Oregon Douglas-fir, Douglas-fir, Douglas-spruce | SW British Columbia through Washington & Oregon to central California, E into Cascade & Sierra Nevada ranges to W Nevada |

canic origins at elevations from sea level to 1,250 m in the north to 2,300 m near its southern limits in the Sierra Nevada (Hermann and Lavender 1990). Interior Douglas-fir is found on soils derived from many parent materials at elevations from 550 to 2,440 m in the north and from 1,550 to 3,260 m in southern Arizona. Bigcone Douglas-fir is also found on a wide variety of soils at elevations from 275 to 2,400 m on gentle to steep slopes (McDonald 1990). The altitudinal distribution of these species shifts from southerly slopes at high elevations or in northern parts of their ranges to northerly slopes in the southern parts in response to the interacting limitations of temperature and moisture. The presence of large canyon live oaks — Quercus chrysolepis Liebm.—apparently modifies fire intensity and appears to be a third crucial influence on distribution of bigcone Douglasfir (Minnich 1977, 1980).

Both species are found in pure and mixed stands, generally as dominants or codominants, and grow to large sizes that vary by elevation and site. On favorable sites, mature bigcone Douglas-fir trees average 24 to 30 m tall and 61 cm or more in dbh; the largest living individual is 44.2 m tall and 213 cm dbh (AFA 2000). Interior Douglas-fir trees average 30 to 37 m tall and 38 to 102 cm dbh; the largest individual now on record is 42.4 m tall and 255 cm dbh (AFA 2000). Coastal Douglas-fir grows much larger; heights of 76 m and diameters of 150 to 180 cm are common on favorable sites. The largest living tree is 85.6 m tall and 408 cm in diameter (AFA 2000). The lifespan of bigcone and interior Douglas-firs is up to 400 years and that for coastal Douglasfir about 500 years (Hermann and Lavender 1990; McDonald 1990). The recorded maximums are 622 years for bigcone Douglas-fir and 1,400 years for coastal Douglas-fir (McArdle and others 1961; McDonald 1990).

Because of its wide distribution and many desirable characteristics, Douglas-fir is a major factor in timber production, watershed protection, wildlife habitat, and aesthetics whereas bigcone Douglas-fir's contribution is primarily local and limited. Douglas-fir is the premier species used where strength is needed in construction—laminated beams and arches, timbers, poles, piling, and structural plywood—and also for general construction, fiberboard, millwork, furniture, and specialty products. It is also the leading species used in the West for sulfate pulp (Panshin and Zeeuw 1970) and for Christmas trees.

To further its propagation within and beyond its native range, Douglas-fir's genetic and regeneration traits have been studied intensively. Clinal genetic variation has been demonstrated in both the coastal and interior varieties for many traits, including survival, growth, form, phenology,

insect and disease resistance, cold hardiness, wood characteristics, and chemical composition (Campbell 1986; Campbell and Sorensen 1978; Campbell and Sugano 1993; Ching and Bever 1960; Griffin and Ching 1977; Joly and others 1989; Li and Adams 1989; Read and Sprackling 1976; Rehfeldt 1979, 1989; Schowalter 1988; Silen 1978; Sorensen 1983; St. Clair and Adams 1991; Strauss and Tsai 1988). Because the survival and growth of Douglas-fir at a given location varies by the genetic source used, much effort has been expended in defining guidelines and zones for informed use of seeds and stock beyond the local geographic and climatic area of origin (Campbell 1991; Kleinschmit and Bastien 1992; Randall 1996; Rehfeldt 1981, 1983a&b.) Inspection systems have been developed to ensure that Douglas-fir seedlots and stock are correctly labeled and their origins certified (Portlock 1992; Schrumpf and Pfeifer 1993.)

Efforts to genetically improve Douglas-fir began over 50 years ago (Isaac 1949) and have developed into large longterm cooperative programs in western North America and abroad. In the Pacific Northwest, most of the seeds used in reforestation of coastal Douglas-fir now come from seed orchards (Daniels 1995). The species' use in the breeding zone of origin and other breeding zones is guided by results of outplanting tests and general rules for seed transfer (Randall 1996). A 10% gain in juvenile height growth is predicted for selections representing 6 low-elevation breeding zones in western Oregon and Washington (Stonecypher and others 1996). An international program for genetic improvement of Douglas-fir was started in 1967 and is continuing under IUFRO agencies involving 59 institutions in 36 countries (Kleinschmit and Bastien 1992). Other genetic improvement efforts involve selection for Christmas trees (Douglass and TerBush 1975; Silen 1978) hybridization (Rehfeldt 1977), and clonal propagation (Silen 1978). Many cultivars of Douglas-fir have been propagated by horticulturists (Hermann 1982).

Flowering and fruiting. Male and female strobili burst bud during late winter and spring (table 2), about a year after their initiation as axillary bud primordia (Allen and Owens 1972). Male strobili are generally borne abundantly over much of the crown on the proximal half of year-old shoots; these strobili become somewhat pendant when mature and are about 2 cm long. Female strobili develop more distally on year-old shoots that are located primarily in the upper half of the crown. The female strobili are erect at the time of pollen shedding and measure about 3 cm long; their appearance is dominated by large trident bracts (Allen and Owens 1972). The color of female strobili (seed cones) ranges from deep green to deep red, and that of male strobili

| Species | Location | Flowering | Cone ripening | Seed dispersal |
|-----------------------------|---|---------------------|---------------------|--------------------|
| P. macrocarpa | S California | February-mid-Apr | Early Aug-early Oct | Late Aug-late Oct |
| P. menziesii var. glauca | Central Colorado (elev. 2,060–2,880 m) | Mid-Apr-early May | _ , , | _ |
| | Montana (elev. 700–1,700 m) | Late May–early June | Late July-early Aug | Late Aug-mid-Sept* |
| | Northern Idaho (elev. 820–1,000 m) | Early May-late June | Mid-Aug | Early Sept* |
| | Central Oregon | Mid-May-mid-June | _ | Mid-Aug-mid-Sept* |
| P. menziesii var. menziesii | Coastal British Columbia | Late Mar-mid-May | Aug | Sept-late Mar |
| | W-central Oregon & W Washington | Mid-Mar–early June† | Aug | Late Aug-late Mar‡ |
| | S Oregon | Early Apr-early May | _ | Mid-Aug* |
| | N California | | August | Sept-early winter§ |

Sources: Allen (1942), Allen and Owens (1972), Ching and Ching (1962), Gashwiler (1969), Gause (1966), Griffith (1968), Isaac (1943), McDonald (1990, 1992), Morris (1952), Owston and Stein (1974), Roeser (1942), Silen (1963), Sorensen and Campbell (1971), Sudworth (1908).

from yellow to deep red. Strobili of the same sex tend to be of uniform color on individual trees, but the color of the males and females may differ (Griffith 1968).

Seed cones become receptive to pollination when they have emerged by half to two-thirds from the bud scales, and they remain so for at least 6 to 10 days (Ho 1980; Owens and others 1991; Silen 1978). Pollen dispersal occurs for 20 to 30 days in a given locality (Silen 1963). Seed cones soon become pendant, and fertilization takes place about 10 weeks after pollination (Allen and Owens 1972). Seeds develop through late spring and summer, reaching maturity in August or early September. Cones generally begin to dry and turn brown in August or September, and most seeds are released in September and October (table 2).

Calendar dates for phenological events vary with latitude and elevation (Silen 1963), between individual trees in a locality (Orr-Ewing 1956), and by position within the crown (Orr-Ewing 1956; Roeser 1942). Timing also varies from year to year, depending on weather conditions. Because cones open by drying, time of seed dispersal is particularly influenced by low humidity and drying winds in late summer and fall.

The mature cones of Douglas-fir are readily identified by their 3-lobed bracts, which protrude beyond the cone scales (figure 1). On each scale are 2 seeds that have relatively large wings (figure 2). One side of the seed is variegated light brown; the other is more glossy and dark brown. Embryos are linear (figure 3). The number of filled seeds per cone varies widely and tends to be greater for large

Figure 1—Pseudotsuga menziesii var. menziessii, coast Douglas-fir: mature, closed cones have characteristic 3-lobed protruding bracts.



cones (Willis 1917). In interior Douglas-fir, filled-seed numbers ranged from 20 to 30 per cone in some collections (Owston and Stein 1974). For coastal Douglas-fir, filled-seed numbers ranged from 4 to 54 per cone in 309 collections from individual 35-year-old trees in northwestern Oregon (Olson and Silen 1975). Numbers averaged 16 per cone in collections from 127 individual trees in 10 westside areas located from north-central Washington to south-central Oregon (Willis and Hofmann 1915) and 19.4 per cone (range 2 to 35) in collections made between 1966 and 1978

^{*} Beginning dates only.

[†] Upslope progression in pollen shedding and female receptivity averaged 23.5 m of elevation per day on 4 transects in western Oregon and Washington (Silen 1963). ‡ About 70 to 90% of the seeds usually disperse in September and October; most of the remainder disperse between November and March (Allen 1942; Isaac 1943).

[§] Seedfall usually greatest in October (McDonald 1992).

Figure 2—Pseudotsuga, Douglas-fir: seeds of *P. macrocarpa*, bigcone Douglas-fir (**top**) and *P. menziesii*, Douglas-fir (**bottom**); the 2 varieties of the latter bear seeds similar in appearance and anatomy.

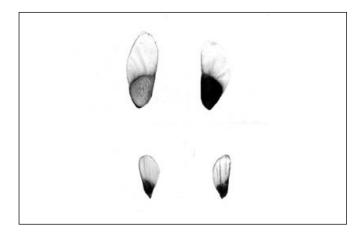
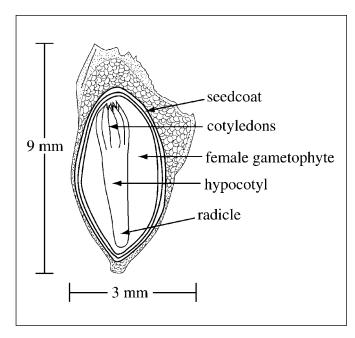


Figure 3—Pseudotsuga menziesii, Douglas-fir: longitudinal section through a seed showing fully developed embryo.



from 923 individual trees with sparse to good crops in 95 coastal and Cascade stands in Oregon and Washington (Sorensen 1997).

The seeds of Douglas-fir are disseminated by gravity and wind; their distribution varies widely—it is influenced by crop abundance, tree height and position, wind velocity, and other factors (Isaac 1930). Most seeds of bigcone Douglas-fir fall beneath the tree of origin; wider dissemination occurs primarily during high winds (McDonald 1990). Some Douglas-fir cones remain attached to the tree for a year or more after seed dispersal.

Seed production in Douglas-fir is highly variable from tree to tree. In a good seed year, an average mature, forestgrown coastal Douglas-fir produces about 0.45 kg (1 lb) of cleaned seeds (Isaac 1943), whereas widely spaced trees may produce 0.91 kg (2 lb) or more (Allen 1942; Isaac 1943). Because not all trees produce seeds, stand production averages considerably less than 0.45 kg (1 lb) of seeds per tree (Isaac 1943). Trees 100 to 200 years old are most prolific, but cones on younger trees are larger and contain more viable seeds (Willis 1917; Willis and Hofmann 1915). In young stands, seed production of coastal Douglas-fir begins at 7 to 10 years of age and somewhat later for interior Douglas-fir (table 3). When cultural and chemical techniques are used to stimulate precocious flowering, seeds have been produced on 2- to 5-year-old Douglas-firs, but pollen production is sparse (Silen 1978). Bigcone Douglasfirs may bear cones beginning about age 20, but they are rare on trees less than 40 years old (McDonald 1990).

Generally, some seeds are produced annually by coastal Douglas-fir except for about 1 year in any 4- to 5-year period (Isaac 1943; Reukema 1982); however, higher crop failure rates have been reported (McDonald 1992). Stand conditions as well as environmental and internal factors make the crop cycle erratic (Baron 1969; Eis 1973; Lowry 1966; Owens and others 1991). Abundant crops have occurred from 2 to 11 years apart (table 3). The seed production cycle for interior Douglas-fir is quite similar. Bigcone Douglas-fir usually has small cone crops; abundant crops occur infrequently and usually only in localized areas (USDA FS & CDF 1955–1971).

The existence of a cone crop cannot be confirmed until about 2 months before seedfall; poor pollination, frost, cone abortion, insects, and other factors may cause widespread failure after cones are visible (Owens and others 1991). Forecasts of crop potential are possible 12 months in advance of seedfall by counts of female buds (Allen 1941) or 17 months in advance by counts of male buds (Silen 1967). Bud counts are more accurate in predicting crop failures than in forecasting successful crops.

The high economic value of Douglas-fir seeds, especially genetically improved seeds, has prompted many studies, including those on the following topics: (1) factors affecting seed set (Owens and others 1991); (2) effects of inbreeding level on filled seed production (Woods and Heaman 1989); (3) influence of reproductive phenology on genetic diversity of seed crops (Copes and Sniezko 1991; El-Kassaby and Askew 1991); and (4) differences in fruitfulness between clonal and seedling orchards (El-Kassaby and others 1989). Cultural practices to stimulate seed production in natural

Table 3—Pseudotsuga, Douglas-fir: height, seed-bearing age, crop frequency, and cone length

| Species | Mature height (m) | Minimum seed-bearing age (yr) | Years between large seedcrops | Cone length (cm) |
|---|----------------------|-------------------------------------|-------------------------------------|---------------------|
| P. macrocarpa | 9–30 | 20* | _ | 11–17 |
| P. menziesii var. glauca var. menziesii | 23–49 27–91 | 20 7–10† | 3–10 2–11 | 4–7 6–10 |

Sources: Allen (1942), Boe (1954), Gause (1966), Hermann and Lavender (1990), Lowry (1966), McArdle and others (1961), McDonald (1990), Roeser (1942), Sudworth (1908).

stands or seed orchards include thinning and spacing (Reukema 1982, Williamson 1983); fertilization (Edwards 1986); girdling (Wheeler and others 1985; Woods 1989); top pruning (Copes 1973); and use of growth regulators alone (Ross and others 1980) or in combination with girdling, root-pruning, top-pruning, and branch-thinning (Ross and Bower 1991; Ross and Currell 1989; Ross and others 1985). In 1990, Cress and Daniels reported that existing coastal Douglas-fir seed orchards had the production potential to reforest 11 million acres with genetically improved stock by the year 2000.

Hedlin and others (1980) have developed a key for the many insects that damage cones and seeds of Douglas-fir. The Douglas-fir cone moth (Barbara colfaxiana Kearfott) causes major damage throughout the range of Douglas-fir but is most persistent in dry areas (Miller and Ruth 1989). As few as 3 larvae can destroy all of the seeds in a cone. The Douglas-fir cone gall midge (Contarinia oregonensis Foote) is another major destroyer of seeds, particularly in wet areas; severe infestations can destroy an entire crop. The Douglas-fir seed chalcid (Megastigmus spermotrophus Wachtl.) is found on both Douglas-fir and bigcone Douglasfir and frequently destroys 2 to 15% of the crop. Other insect pests include the western flower thrips (Frankliniella occidentalis Pergande), which feeds on Douglas-fir pollen in California; Douglas-fir cone scale midge (Contarinia washingtonensis Johnson); coneworms (Dioryctria abietivorella Groté, D. pseudotsugella Munroe, and D. reniculelloides Mutuura and Munroe); western conifer seed bug (Leptoglossus occidentalis Heidemann); and the fir cone looper (Eupithecia spermaphaga Dyar). The western spruce budworm (Choristoneura occidentalis Freeman) has also caused heavy damage to flower buds, flowers, and developing cones (Dewey 1970; Frank and Jenkins 1987).

A variety of efforts have been made to assess and curb insect damage to cones and seeds of Douglas-fir. The effects

of cone and seed insects were evaluated in natural stands (Shearer 1984) and in Douglas-fir seed orchards (Schowalter and Haverty 1989; Schowalter and others 1985). Dombrosky and Schowalter (1988) suggested an inventory monitoring system to better identify causes of seed loss, and Miller (1986) described damage prediction systems to judge the need for protection from the Douglas-fir cone gall midge and other insects. Rappaport and Volney (1989) found that control of one pest resulted in increased damage from another. Insecticide treatments have been tested for protecting against all cone and seed insects (Stein and Koerber 1989; Stein and Tilden 1987; Summers and Miller 1986), and specifically from the cone gall midge and seed chalcid (Stein and Markin 1986) and the western spruce budworm (Stipe and Green 1981). The role of 2 recently identified pests, the Douglas-fir twig mining beetle (Pityophthorus orarius Bright) and a flightless weevil (Lepesoma lecontei (Casey), have also been investigated (Rappaport and Wood 1989; Sexton and Schowalter 1991).

Douglas-fir flowers, cones, and seeds are also affected by frost, small mammals, and birds. Buds, flowers, and conelets are periodically damaged by spring frosts (Roeser 1942; Silen and Keene 1969; Timmis 1977). Squirrels start clipping cones early, but they cut cones in large quantities mainly after seeds mature (Lavender and Engstrom 1956; Moore 1940; White and White 1985).

Collection of cones. Douglas-fir cones are collected from untended natural stands; from natural stands tended for seed production; from seed orchards; and even from trees growing in yards, playgrounds, and parks. The scope of collection ranges from a few cones for scientific or personal purposes to region-wide collections to achieve technical or commercial objectives. Thus, collection techniques range from simple hand methods to highly mechanized efforts with commensurate preharvest planning and organization

^{*} Occasionally earlier on good, open sites (Gause 1966).

[†] The minimum age for commercial collections has been considered 20 to 25 years (Allen 1942).

(Brown 1983; Maxwell and Aldhous 1967). Whatever the size of the collection, the same key considerations are involved—where, when, and how to collect and how to care for the cones afterward.

With 2 varieties to choose from and demonstrated genetic, geographic, and ecologic adaptation within each, choosing the right source from which to collect Douglas-fir cones is complex. Fortunately, the general axiom to collect seeds from sources ecologically similar to where they are to be used has been implemented by designation of seed zones (Rudolf 1974; Stein and others 1986) and development of seed transfer guidelines (Campbell 1986, 1991; Campbell and Sugano 1993; Randall 1996; Rehfeldt 1981, 1983a&b). Though much less is known about genetic variation in bigcone Douglas-fir, the same attention should be given to ecologically matching the seed source to the planting location.

Seeds are sufficiently ripe and ready for collection from 3 to 4 weeks before cones begin to open and shed seeds (Allen 1958a; Finnis 1950; Rediske 1969). This short collection period may start as early as August at low elevations and latitudes and as late as October at high elevations and latitudes (table 2), and it also varies with yearly weather conditions and from tree to tree (Allen 1958a; Brown 1983).

In general, cone color is not a good indicator of seed ripeness; browning of the external bracts is more diagnostic (Ching and Ching 1962). Ripeness is best determined by cutting cones open to reveal the seeds' color and appearance. The seedcoat should be golden brown to dark brown and the seed-wing light brown to tan; the endosperm should be full and firm; and the embryo should be yellowish green and fill most of its cavity (Brown 1983; Ching and Ching 1962; Finnis 1950; Willis 1917). Sample cones are cut longitudinally to check on seed ripeness and estimate seed yield. The count of filled seeds visible on one cut surface multiplied by 4.5 approximates the number of filled seeds per cone (Olson and Silen 1975). An average of 5 filled seeds per cut surface is generally needed for an economic large-scale harvest; lesser yields may be sufficient when supplies are scarce or only minor quantities are needed (Douglass and TerBush 1975; Portlock 1996; Schaefer and Miller 1985).

Douglas-fir cones are collected from standing trees, from felled trees or tops, and from squirrel caches. A whole array of spurs, ladders, cable methods, lifts, and axillary devices are used to assist climbers in getting into the crowns of tall trees and safely collecting cones (Matusz 1964; Portlock 1996). Vehicle-mounted lifts are often used in seed orchards. Shaking the cones from trees has been accomplished without serious crown damage (Copes 1985; Copes and Randall 1983; USDA FS 1972). Cost-effective methods

have been devised to aerially rake crowns or clip tops by helicopter (Camenzind 1990; Wallinger 1985). Gathering squirrel-cut cones from the ground or from caches is still a key method of obtaining cones from tall trees in natural stands (Brown 1983; Maxwell and Aldhous 1967; White and White 1985). Squirrel caches provide a means of extending the harvest season, as the cones are usually cached in moist areas and remain closed. However, damage from molds may be greater than in cones harvested from trees. Silvicultural and practical advantages and disadvantages of each collecting method have been summarized by Edwards (1985).

Picked cones are bagged, then transported either first to a collection station or directly to a processing plant where they may be held before seeds are extracted, cleaned, and stored. Two concerns are paramount: keeping the collected cones adequately identified and ensuring good ventilation to prevent killing seeds from overheating or molding. A label on the inside and outside of each bag or container should at least indicate the species, geographic location, elevation, date, and signature of the collector (Stein and others 1986). Plastic mesh bags are preferred over burlap sacks because of better aeration and thus decreased likelihood of contamination by molds. To facilitate air circulation and cone expansion, bags are usually filled only half full, loosely tied, and kept in shade on racks at field sites, collection stations, and even during transport (Brown 1983).

Cones may be stored for 2 to 4 months under dry, wellventilated conditions without impairing seed viability (Bloomberg 1969; Lavender 1958; Rediske 1961; Rediske and Shea 1965). In fact, under good cone storage conditions, seeds may benefit from after-ripening (Bloomberg 1969; Rediske 1961), whereas lengthy storage of green cones under warm moist conditions can result in severe seed losses from increased molding (Rediske and Shea 1965). Because of tree-to-tree variation in time of seed ripening, any broadscale collection contains cones with immature seeds that need after-ripening (Allen 1958a; Olson and Silen 1975; Rediske 1961; Silen 1958). Currently, some processors afterripen cones in well-ventilated, refrigerated vans at temperatures of 7 to 10 °C (Lippitt 1996). Air-drying cones in protected, well-ventilated storage for several weeks or longer is more common, however (Brown 1983; Schaefer and Miller 1985).

Extraction, cleaning, and storage of seeds. At most extractories, Douglas-fir cones are at least partially air-dried during storage, then kiln-dried to fully open them. Where warm, low-humidity conditions prevail, air-drying may be sufficient, but in much of the West, some supplemental heat is necessary. Slow drying at moderate temperature is recom-

mended (table 4), as high heat applied to green cones and seeds of high moisture content can be very damaging (Allen 1958b; Hall 1984; Morris 1936; Willis 1917). Cones may be moistened just before kiln-drying to overcome any case-hardening and to facilitate a uniform rate of drying (Brown 1983). Cones of coastal Douglas-fir open fully with loss of 35 to 51% of their wet weight (Willis 1917).

Seeds are extracted from fully open cones in a variety of tumbling devices, ranging from a hand-turned, screen-covered wooden frames to large rotary combination dryer-tumblers (Stein and others 1974). Because both heat and sharp impacts can damage Douglas-fir seeds (Allen 1958b), loose seeds are often removed at several stages of processing—before kiln-drying, during drying, and during tumbling. A seed moisture content of 7.5% (wet weight basis) or less is sought during kiln-drying or by later supplemental conditioning (Brown 1983).

Post-extraction processing of seeds usually includes (1) screening to separate seeds from cone scales, dirt, and debris, (2) de-winging, and (3) fanning or blowing to remove hollow seeds, wings, and dust. Vibrating, air, or gravity separators; soaking and drying; and other methods may be used to get seedlots extra clean (Hergert and others 1971; Lowman 1975; Sweeney and others 1991). Elimination of small seeds by sizing is not recommended, however, as this reduces genetic diversity (Silen and Osterhaus 1979). In every stage of cleaning, sharp impacts need to be minimized to produce Douglas-fir seedlots of highest quality (Allen 1958b). An attainable processing standard for Douglas-fir is 98% for purity and 80% or higher for viability (Brown 1983; Lippitt 1996; Stein and others 1986).

Cone sizes and seed weights of Douglas-fir vary by variety, year, geographic location, elevation, aspect, stand age and density, tree and family, and time of collection (Hermann and Lavender 1968; Kozak and others 1963; Olson and Silen 1975; Silen and Osterhaus 1979; Sorensen 1967, 1980, 1983; St. Clair and Adams 1991; Willis and

Hofmann 1915). Bigcone Douglas-fir has much larger cones and yields more seeds per weight of cones (table 4). Its smallest seeds average 5 times the weight of the largest seeds of interior and coastal Douglas-firs (table 5).

For coastal Douglas-fir, the number of cones per volume ranged from 977 to 5,067/hl (344 to 1,784/bu) in collections from 309 individual 35-year-old trees (Olson and Silen 1975); in collections from 127 individual 15- to 600-yearold trees, cones per volume ranged from 1,988 to 5,441/hl (700 to 1,916/bu) (Willis and Hofmann 1915). For both coastal and interior Douglas-fir, size of seeds tends to decrease from southern to northern latitudes, that is, to increase in number per weight (table 5). Douglas-fir seeds near the coast tend to be smaller than those from further inland, and seeds from lower elevations are sometimes smaller than those from higher elevations (Griffin and Ching 1977; Hermann and Lavender 1968; Lippitt 1996; Sorensen 1967, 1983; Sorensen and Miles 1978; Sweet 1965). Seeds produced in a seed orchard from trees of coastal Oregon origins were similar in weight to those produced by trees in untended stands (table 5).

Seeds of Douglas-fir are usually stored at or near –18 °C at moisture contents of 5 to 9% (wet weight basis) in sacks or plastic-lined fiberboard drums (Brown 1983; Stein and others 1986). Viability of good seedlots can be maintained for many years under these storage conditions; 85 to 87% germination of several coastal Douglas-fir seedlots has been maintained for 27 years (Lippitt 1996). Moderate to good seed viability has been maintained for varying lengths of storage around 0 to 5 °C, but viability declines rapidly in storage at room temperature and at high moisture content (Allen 1957, 1962a; Barton 1954; Schubert 1954).

Pregermination treatments and germination tests. Pregermination treatment of Douglas-fir seeds strongly influences their subsequent response to various germination conditions. Most seedlots benefit from stratification, but some do not require stratification, some are harmed by it,

| | Cone drying schedule | | | | | | | | |
|----------------|----------------------|--------------------|--------------------|------------------|-------|------------------|---------|----------------|--|
| Species | Air-drying (days) | Kiln-drying | | | | Seed yield | | | |
| | | Time | Temp (°C) | Cone wt/cone vol | | Seed wt/cone vol | | Ratio seed wt/ | |
| | | (hr) | | kg/hl | lb/bu | kg/hl | lb/bu | 100 cone wt | |
| P. marocarpa | 8–10 | _ | _ | 32–39 | 25–30 | 1.03 | 0.8 | 2.8 | |
| P. menziesii | | | | | | | | | |
| var. glauca | 4–60 | 2-10 | 38 –4 3 | 32–77 | 25-60 | 0.65-1.03 | 0.5-0.8 | 1.0-1.3 | |
| var. menziesii | 8–60 | 16 –4 8 | 32-43 | 39–64 | 30–50 | 0.26-1.03 | 0.2-0.8 | 0.5-2.0 | |

| Table 5 —Pseudotsuga, Douglas-fir: | cleaned see | ds per weight | | | | |
|---|-------------|---------------|-----------------|----------------|------------------------|--|
| | Ave | erage | Ra | | | |
| Species & location | Лeg | /b | Лeg | /b | Samples ^a | |
| P. macrocarpa | | | | | | |
| S California | 7,145 | 3,241 | 6,137-8,115 | 2,800-3,681 | 2 | |
| S California | 7,716 | 3,500 | 6,614–9,921 | 3,000-4,500 | 2 | |
| S California | 11,001 | 4,990 | 9,259-13,927 | 3,460-6,317 | 3 | |
| S California | 6,748 | 3,061 | _ | _ | 1 | |
| P. menziesii var. glauca | | | | | | |
| Arizona | 70,768 | 32,100 | 52,911–75,619 | 24,000-34,300 | 8 | |
| New Mexico | 83,555 | 37,900 | 72,312–90,830 | 32,800-41,200 | 8 | |
| Colorado | 85,539 | 38,800 | 73,414–96,122 | 33,300-43,600 | 33 | |
| Montana | 88,405 | 40,100 | 79,807–99,869 | 36,200-45,300 | 14 | |
| E Washington | 102,354 | 46,427 | 101,834-103,093 | 46,191–46,762 | 3 | |
| British Columbia | 97,665 | 44,300 | 62,832-117,506 | 28,500-53,300 | 19 | |
| British Columbia | 119,905 | 54,388 | 104,166–163,398 | 47,249–74,116 | 23 | |
| P. menziesii var. menziesii | , | , | • | , , | | |
| Coastal California | | | | | | |
| Fog-belt | 86,882 | 39,409 | 80,257-104,058 | 36,404-47,200 | 4 b | |
| Inland | 70,028 | 31,764 | 55,618-78,493 | 25,228-35,604 | 5c | |
| California | 71,752 | 32,546 | 33,951-116,845 | 15,400-53,000 | 41 | |
| N California | 67,250 | 30,504 | 40,858-109,171 | 18,409-49,519 | 20 ^d | |
| California | | | | | | |
| Zones 090 | 72,305 | 32,797 | 63,268-93,268 | 28,698-42,605 | 62 | |
| Zones 300 | 65,538 | 30,181 | 54,780-81,359 | 24,848-36,904 | 29 | |
| Zones 500 | 56,906 | 25,812 | 48,028-69,867 | 21,785-31,691 | 37 | |
| W Oregon | 76,278 | 34,599 | 58,343-99,109 | 26,464-44,955 | 8 d | |
| W Oregon | 110,498 | 50,121 | 84,104-126,263 | 38,149-57,272 | 10 | |
| NW Oregon | 99,503 | 45,134 | 69,589-182,150 | 31,565-82,622 | 309e | |
| W-central Oregon | 83,333 | 37,799 | 62,501-109,409 | 28,350-49,627 | 39 | |
| W Oregon | 78,626 | 35,664 | 59,000-98,000 | 26,762-44,452 | 8 f | |
| Oregon & Washington | 84,336 | 38,254 | 77,162-125,664 | 35,000-57,000 | 127g | |
| Oregon & Washington | 86,589 | 39,276 | 73,634–102,458 | 33,400–46,474 | 97 | |
| Coastal Oregon (seed orchard) | 87,268 | 39,584 | 76,128–110,972 | 34,531–50,336 | 23 | |
| Washington Cascades | 81,183 | 36,824 | 75,074–87,336 | 34,053–39,615 | 2 d | |
| W Washington | 77,499 | 35,153 | 74,999–79,999 | 34, 019–36,287 | 2 ^f | |
| W Washington | 116,822 | 52,990 | 82,576–153,845 | 37,456–69,783 | 46 | |
| British Columbia | 86,999 | 39,462 | 65,001–99,999 | 29,484–45,359 | 4 ^f | |
| British Columbia | 130,891 | 59,371 | 107,411–173,012 | 48,721–78,749 | 21 | |
| British Columbia | 93,584 | 42,449 | 79,807–120,593 | 36,200–54,700 | 16 | |

Sources: Allen (1942), Bialobok and Mejnartowicz (1970), Ching and Bever (1960), Griffin and Ching (1977), Heit (1968), Lippitt (1996), Olson and Silen (1975), Owston and Stein (1974), Rafn (1915), Randall (1997), St. Clair and Adams (1991), Sweet (1965), Willis and Hofmann (1915).

- a Data represent seedlots of unknown size and number of trees unless otherwise noted.
- b Four locations representing 41 elevation points (stands) totaling 87 trees.
- c Five locations representing 44 elevations points (stands) totaling 94 trees.
- d Each provenance (sample) represented by 10 trees under 50 years of age.
- e Collected over the entire season (August 12 to September 15) from individual 35-year-old trees growing at 122 to 518 m of elevation.
- f Each sample collected from 14 to 89 trees within a 40-km radius.
- g From individual open-pollinated parent trees.

and some that need it are harmed by too lengthy stratification (Allen 1960; Allen and Bientjes 1954; Gosling 1988; Jensen and Noll 1959; Taylor and others 1993). Based on accumulated experience, seeds of coastal Douglas-fir generally require or benefit from stratification, those of interior Douglas-fir from northern sources may benefit, those from southern sources may not benefit, and the response to stratification by bigcone Douglas-fir is unknown (Allen 1960, 1962c; Heit 1968).

Stratification overcomes different degrees of seed dormancy that may be related to seed source and family, year of collection, cone and seed drying conditions, length and kind of storage, and other causes (Allen 1960; Allen and Bientjes 1954; El-Kassaby and others 1992; Jensen and Noll 1959; Sorensen 1991). Several pretreatments used with or in lieu of stratification also stimulate germination or reduce pathogen damage. These include a light rinse with cold or hot water, fungicide, bleach, hydrogen peroxide, ethanol, polyethylene glycol, or ethylene (Borno and Taylor 1975;

Ching 1959; Dumroese and others 1988; James and others 1988; Li and others 1994; Paci 1987; Shearer and Tackle 1960; Trappe 1961; Wenny and Dumroese 1987).

For seedlots that benefit, stratification speeds the rate of germination; for many, it also increases total germination (table 6). Although the increase in total germination was often not large, it occurred in 76.1% of samples submitted for standard service testing (Jensen and Noll 1959). The increase in germination may be substantial after lengthy stratification when seeds are tested at low temperatures or have been produced in seed orchards (Allen 1960, 1962c; Campbell and Sorensen 1984; Jones and Gosling 1994; Muller and others 1999; Sorensen 1991). Even small gains are important when using valuable improved seeds.

Douglas-fir seeds are usually stratified "naked," that is, without medium. For testing, dry seeds are often placed directly on the moistened substratum in a closed dish, or soaked in tap water for 24 hours, drained, and then placed in a closed container or bag to prechill at 2 to 5 °C for 3 weeks (AOSA 2001).

The official germination test procedures for both coastal and interior Douglas-firs require paired samples—one prechilled for 21 days at 2 to 5 °C and one not—then subjected to alternating day and night temperatures of 30 °C for 8 hours and 20 °C for 16 hours, with light at least during the high temperature period (AOSA 2001; ISTA 1996). Test duration is 21 days. A variety of absorbent blotters and other materials may be used as substratum—Sponge Rok[®], ver-

miculite, Terralite®, and mixtures with sand. Alternating temperatures are prescribed because these yielded the highest and most consistent germination in comparison tests (Jensen and Noll 1959). But given appropriate prechilling and germinating periods, Douglas-fir will germinate with or without light in constant temperatures from 10 to 30 °C but higher temperatures cause damage (Allen 1960, 1962c; Gosling 1988; Jones and Gosling 1994; Sorensen 1991; Wright 1931). Seed position influences rate of germination; when the side of the seed that developed against the cone scale is on top, 50% germination on a moist surface is obtained in 4.6 days versus 6.3 days for those of opposite orientation, and response varies among seeds of different geographic origin (Sorensen and Campbell 1981). Rate of germination also varies among seedlots and is not directly linked with total viability (Thomson and El-Kassaby 1993). Average germination and germinative energy data from source-paired comparisons and other test experiences are listed in table 6.

Germination conditions for bigcone Douglas-fir are relatively untested (table 6). Techniques that work well for the other Douglas-fir species may prove satisfactory.

Several methods are used to quickly appraise the quality and vitality of Douglas-fir seeds when approximations are adequate or time is too short for germination tests. Determining viability by a tetrazolium (TZ) test is officially recognized and standard procedures have been designated (AOSA 2000). Seeds are soaked in water at room temperature (20 to 25 °C) overnight, then sliced longitudinally,

| Species | Stratifi- cation* (days) | Germination conditions | | | | Germinative energy | | | | |
|--------------------------------|--------------------------------|-------------------------|-----------|--------|-------|--------------------|--------|--------------------|--------|---------|
| | | Moist medium | Temp (°C) | | | Amt | Time | Germ. capacity (%) | | |
| | | | Day | Night† | Days | (%) | (days) | Avg | Range | Samples |
| P. macrocarpa | 28 | Vermiculite | 30 | 20 | 28 | _ | _ | 31 | _ | 3 |
| | | _ | _ | | 100 | 14 | 60 | 28 | 14-36 | 3 |
| | | Sand | 27 | 21 | 20-90 | | _ | 30 | 15–57 | 5 |
| P. menziesii var. glauca | 21 | Sponge Rok [®] | 30 | 20 | 14-21 | 60 | 9 | 68 | 24-83 | 8 |
| | 0 | Sponge Rok | 30 | 20 | 21-35 | 40 | 12 | 60 | 27–75 | 8 |
| | 30 | Paper | 30 | 20 | 17 | 70 | 10 | 78 | _ | 3‡ |
| | 0 | Paper | 30 | 20 | 29 | 76 | 9 | 84 | _ | 3‡ |
| | 20-40 | Vermiculite | 25 | 25 | 30 | _ | _ | 95 | 86-100 | 6 |
| | 0 | Vermiculite | 25 | 25 | 50 | _ | _ | 93 | 88–98 | 6 |
| P. menziesii var. menziesii | 21 | Sponge Rok | 30 | 20 | 14-35 | 55 | 10 | 81 | 38–95 | 194 |
| | 0 | Sponge Rok | 30 | 20 | 28-35 | 54 | 17 | 75 | 29–93 | 194 |
| | 20-40 | Vermiculite | 25 | 25 | 30 | | | 87 | 34-100 | 20 |
| | 0 | Vermiculite | 25 | 25 | 50 | | | 84 | 42-100 | 20 |
| | 28 | _ | 30 | 20 | 28 | _ | _ | 84 | 66–98 | 129 |

Sources: Allen (1962c), Lippitt (1996), Owston and Stein (1974), Rafn (1915).

^{*} Seeds stratified "naked" (Allen and Bientjes 1954) or on moist Sponge Rok, vermiculite, or paper at 0 to 5 °C.

[†] Alternating temperatures included 8 hours of light during the high temperature period; light apparently was provided with constant temperature.

[‡] Var. glauca from north-central Colorado seed sources.

soaked in a 1% TZ solution at 30 to 35 °C for 4 to 6 hours (or longer at lower temperatures), and evaluated. Healthy endosperm and embryo tissue stains uniformly pink to red. Vitality can also be determined by 2 other tests. In the one test, embryos are excised and placed in conditions favorable for growth for several days (Heit 1955); in the other test, radicle tips are cut and the seeds soaked in weak hydrogen peroxide solution under conditions that promote radicle elongation (Ching and Parker 1958). In a visual test, the oldest and simplest, seeds are cut open to determine if they are full or empty, insect damaged, or shriveled and their quality judged by the appearance and color of the endosperm and embryo; this test is still useful for a quick evaluation, particularly in the field. Seeds can be evaluated non-destructively from x-ray views, which can reveal full, empty, shriveled, and insect-filled contents, as well as any damage to the seedcoat and interior (Belcher and Vozzo 1979). Estimates of Douglas-fir seed viability are now similar if measured by x-radiography and by germination, TZ, or hydrogen peroxide testing (Hardin 1981).

Nursery practices. Millions of Douglas-fir seedlings are grown in both bareroot and container nurseries. Bareroot production predominates in the United States; container production predominates in Canada. Many sizes of seedlings are produced, ranging from small 1+0 to 3+0 bareroot stock; 1-year-old container (plug) stock; and 1+1, 1+2, 2+1, 2+2, or plug+1 transplants. Use of 1+1 transplants is now very common and plug+1s are gaining attention. Extra large stock is often used to combat animal damage or competing vegetation and for restoration plantings in riparian areas.

Technology for the production of Douglas-fir seedlings is detailed and varies by nursery and the type and size of stock to be produced. Careful management of growing-medium fertility and drainage in both bareroot and container nurseries is critical for growth and hardiness of Douglas-fir. The factors and specific techniques involved in producing bareroot Douglas-fir seedlings are presented in the Forest Nursery Manual (Duryea and Landis 1984); those for containers in the multiple-volume Container Tree Nursery Manual (Landis and others 1989, 1990a&b, 1992, 1995). The concept and practices for producing seedlings with morphological and physiological characteristics targeted for specific field conditions were brought together in a symposium (Rose and others 1990).


Production and grading practices have the potential of influencing the genetic composition as well as the physical characteristics of the seedling populations produced (Campbell and Sorensen 1984; El-Kassaby and Thomson

1996; Sorensen and Campbell 1993; St. Clair and Adams 1993). Thus, every nursery practice needs scrutiny to avoid severely altering the intrinsic characteristics for which each seedlot is valued.

Both bareroot and container nurseries usually sow stratified seeds as early in late winter or spring as possible to maximize growth and vigor of first-year seedlings (Sorensen 1996). Fall-sowings can produce even larger seedlings, but the risk of seed losses over winter from natural causes is usually too great (Duryea 1984). Before sowing outdoors or in containers, seeds are commonly soaked in tap water at 10 to 22 °C for 24 to 48 hours, drained of excess water, perhaps surface-dried, and then prechilled in 2-kg (5-lb) quantities per plastic bag in a cooler at 1 to 5 °C (Allen 1962b; Allen and Bienjes 1954; Johnson 1983; Tanaka 1984). A breather tube may be inserted in the neck of the bag and such intermediate tending as rinsing, addition of water, and turning may be done during 28 to 60 or even 90 days of stratification. Results from germination tests help guide the choice and length of pretreatments applied to individual seedlots. Germination is epigeal (figure 4).

When necessary, stratified Douglas-fir seeds can be stored for later use. Stratified seeds that were air-dried and stored at relatively high moisture content at 2 °C for 3 months or oven-dried to 7 to 15% moisture content and

Figure 4—Pseudotsuga menziesii var. menziesii, coast Douglas-fir: epigeal seedling development at 2, 5, 8, and 22 days after emergence from a peat moss—vermiculite potting mixture.



stored at –7 to 3 °C for 9 months or more retained the viability and stratification effect (Allen 1962b; Belcher 1982; Danielson and Tanaka 1978; Jones and Gosling 1994; Muller and others 1999). In other trials, viability was retained by partial drying of stratified seeds followed by low temperature storage, but the stratification effect was lost (Hedderwick 1970; Malavasi and others 1985). Seeds cannot be held in stratification indefinitely; seeds of some lots will deteriorate and those of others will germinate (Allen 1960; Danielson and Tanaka 1978; Sorensen 1980, 1991).

For bareroot production, most Douglas-fir seeds are drill-sown at a depth of 3 to 6 mm (0.1 to 0.2 in). The larger seeds of bigcone Douglas-fir are usually sown at a depth of 13 mm (0.5 in). Seedbed density varies depending on the stock size desired. For 2+0 Douglas-fir stock, seedling densities vary from 161 to 323/m² (15 to 30/ft²); for 1+1s, bed densities of first-year seedlings range from 538 to 753/m² (50 to 70/ft²) (Thompson 1984). Seedbed density has more effect on size of seedlings produced, and on their subsequent field survival and growth, than does irrigation frequency or undercutting and wrenching (Stein 1988).

Irrigation is used in bareroot nurseries to supply moisture to seeds and seedlings, prevent overheating or frost damage, promote growth, and augment other practices such as fertilizing and root wrenching (Duryea 1984). Carefully planned irrigation regimes are also used to control moisture stress, harden seedlings, and initiate dormancy. Specific irrigation regimes should be developed for each nursery and kind of stock—seedlings can be harmed by either too much or too little water.

The fertilizer mix and the timing and number of applications must also be developed for each bareroot nursery. Physical and chemical characteristics of the soil and irrigation water and the density of the seedling crop are critical influencing factors. A pH of 5.0 to 6.0 has been suggested for nurseries in the Pacific Northwest and 5.5 to 6.5 for nurseries in Intermountain region, as well as concomitant target levels for key mineral elements (Youngberg 1984). Most nurseries stop fertilizing in July or early August to promote seedling hardening (Duryea 1984).

Almost all bareroot nurseries undercut Douglas-fir seedlings to stimulate root growth in the upper soil layers (Duryea 1984). Timing, frequency, and depth vary by nursery and stock type. Eighty percent of nurseries in the Pacific Northwest also wrench the roots of Douglas-fir seedlings to promote fibrous root systems, stress and harden seedlings, control shoot height, and aerate the soil.

Many other cultural techniques including transplanting, weed and pest control, top pruning, and mycorrizhal inoculation are used to condition bareroot Douglas-fir seedlings for specific field conditions. Emphasis continues on fine tuning and evaluating seedling quality. Thus, an array of morphological and physiological tests have been developed to assess the quality of Douglas-fir seedlings (Duryea 1985; Jenkinson and others 1993; Rose and others 1993, 1997). Grading criteria and target sizes have been recognized for different types of stock (Iverson 1984), but more importantly, the trend is to specify seedlings by height and stem caliper as well as by stock type.

In containers, plantable stock can be produced in one season in greenhouses, outdoors under shade, or in the open. Douglas-fir grows well in the containers commonly used in forestry. High-quality, well-stratified seeds are particularly important in producing container-grown Douglas-fir. Other important considerations include keeping the pH of the potting mixture between 4.5 and 6.0; using growing practices that produce seedlings with tops and roots in balance; and hardening the seedlings to withstand direct sunlight and cold.

Fast growth of Douglas-fir is achieved in containers by providing greater control of the growth environment than possible in a bareroot nursery (Landis and others 1995). A precise growing regime must be developed suited to the capabilities at the individual container facility and the requirements of the stock to be produced. For example, Wenny and Dumroese (1992) describe a regime for producing interior Douglas-fir container stock at a facility in Idaho. Producing this variety in a single season requires use of artificial light to lengthen the photoperiod early in the growing season.

To produce extra hardy, compact stock, seedlings are grown in containers for the first year and in outdoor beds for a second year. The resulting plug+1 stock has a very fibrous root system and is usually larger and sturdier than 1+1 stock (Iverson 1984).

Douglas-fir is also propagated commercially by adventitious rooting of cuttings (Myers and Howe 1990; Ritchie 1991). Cuttings are rooted in 1 season, transplanted to a bareroot nursery in the fall to overwinter, and then grown for 1 year as bareroot stock. Over 5 years, stock from cuttings has performed similarly to 1+1 transplants. Cuttings from juvenile wood root better than those from older wood and have less plagiotropic tendencies (Copes 1992). Juvenile meristems are produced in quantity by accelerating first-year growth of stock plants (Ritchie 1994) or by maintaining juvenility on older trees by pruning (Copes 1992). Limited numbers of Douglas-fir emblings are produced by micropropagation techniques (Gupta and Grob 1995; Hutzell and

Durzan 1993; Tabor and others 1998). Rapid multiplication of superior genetic strains is made possible by practical vegetative propagation.

Seedling care. Whether bareroot or container-grown, Douglas-fir stock is best able to withstand the shock of lifting, storage, and outplanting when dormant, that is, after adapting to winter conditions. Midseason reductions in applying water and fertilizer, root wrenching, and other techniques are used to slow growth and enhance the normal climatic progression toward dormancy.

Because Douglas-fir seedlings are quite vulnerable, great care should be taken to minimize mechanical damage, desiccation, and molding during lifting, processing, storage, transportation, and planting. Protective practices include hydrating seedlings before lifting; minimizing exposure of lifted seedlings to direct sunlight, temperature extremes, and wind; preventing metabolic over-heating; misting during processing; storing and transporting them at low temperatures in bags or cartons with vapor barriers; and minimizing handling and exposure during field planting (Burdett and Simpson 1984).

Properly hardened Douglas-fir nursery stock can be stored for lengthy periods at temperatures just above or below freezing (Burdett and Simpson 1984; Hee 1986). Freezer storage prevents molding and some dormancy developments that would occur if seedlings were exposed outdoors (Ritchie 1987). Frozen bareroot and container seedlings should be thawed before they are planted (Hee 1986; Rose and Haase 1997).

Douglas-fir is usually outplanted any time from late fall through spring, depending on local climate. Winter and early spring plantings are usually best in areas with mild winters west of the Cascade Mountains. The planting season may extend into early summer in interior regions and at high elevations where snow lingers. Seedlings are extracted from most types of containers either before storage or before shipment to the field. Bigcone Douglas-fir was planted periodically from 1905 to 1975 in Los Angeles County, California, but results are unknown (McDonald 1990); in contrast, there is overwhelming evidence on successful plantings of coastal and interior Douglas-fir.

Nursery managers are dedicated to producing the size and vigor of Douglas-fir stock needed for an extremely wide range of field conditions. In many instances, the kind of stock required and the nursery practices needed to produce it are well defined; in some instances, however, either the stock or the field practices need improvement. Specific trials testing variations in a nursery's practices for producing stock of different sources may be needed, for example, "lifting windows" as investigated by Jenkinson and others (1993).

References

- Allen GS. 1941. A basis for forecasting seed crops of some coniferous trees. Journal of Forestry 39: 1014-1016.
- Douglas fir (Pseudotsuga taxifolia (Lamb.) Britt.): a summa-Allen GS, 1942. ry of its life history. Res. Note 9. Victoria: British Columbia Forest Service. 27 p.
- Storage behavior of conifer seeds in sealed containers held Allen GS. 1957. at 0° F., 32° F., and room temperature. Journal of Forestry 55: 278–281.
- Allen GS. 1958a. Factors affecting the viability and germination behavior of coniferous seed: 2. Cone and seed maturity, Pseudotsuga menziesii (Mirb.) Franco, Forestry Chronicle 34: 275–282.
- Allen GS. 1958b. Factors affecting the viability and germination behavior of coniferous seed 3. Commercial processing and treatments similar to processing, Pseudotsuga menziesii (Mirb.) Franco, and other species. Forestry Chronicle 34: 283-298.
- Allen GS. 1960. Factors affecting the viability and germination behavior of coniferous seed: 4. Stratification period and incubation temperature, Pseudotsuga menziesii (Mirb.) Franco. Forestry Chronicle 36: 18-29.
- Allen GS. 1962a. The deterioration of Douglas-fir seed under various storage conditions. Forestry Chronicle 38: 145-147.
- Allen GS. 1962b. Factors affecting the viability and germination behavior of coniferous seed: 5. Seed moisture content during stratification and secondary storage, Pseudotsuga menziesii (Mirb.) Franco. Forestry Chronicle 38.303-308
- Allen GS. 1962c. Factors affecting the viability and germination behavior of coniferous seed: 6. Stratification and subsequent treatment, Pseudotsuga menziesii (Mirb.) Franco. Forestry Chronicle 38: 485-496.

- Allen GS, Bientjes W. 1954. Studies on coniferous tree seed at the University of British Columbia. Forestry Chronicle 30: 183-196. Allen GS, Owens JN. 1972. The life history of Douglas-fir. Ottawa: Environment Canada, Forestry Service. 139 p.
- AFA [American Forestry Association]. 2000. The national register of big trees, 2000–01. American Forests 106(1): 22–64.
- AOSA [Association of Official Seed Analysts]. 2000. Tetrazolium testing handbook, Lincoln, NE: Association of Official Seed Analysts. 21+ p.
- AOSA [Association of Official Seed Analysts], 2001. Rules for testing seeds. Lincoln, NE: Association of Official Seed Analysts. 126 p.
- Baron FJ. 1969. Ten years of forest seed crops in California. Journal of Forestry 67: 490-492.
- Barton LV. 1954. Storage and packeting of seeds of Douglas fir and western hemlock, Contributions from Boyce Thompson Institute 18: 25-37.
- Belcher FW 1982 Storing stratified seeds for extended periods. Tree Planters' Notes 33(4): 23-25.
- Belcher E, Vozzo JA. 1979. Radiographic analysis of agricultural and forest tree seeds. Contrib. 31. In: Handbook on seed testing. Association of Official Seed Analysts. 117 p.
- Bialobok S, Mejnartowicz L. 1970. Provenance differentiation among Douglas fir seedlings, Arboretum Kornickie 15: 197-220.
- Bloomberg WJ. 1969. Disease of Douglas-fir seeds during cone storage. Forest Science 15: 176-181.
- Boe KN. 1954. Periodicity of cone crops for 5 Montana conifers. Proceedings of the Montana Academy of Sciences 14: 5-9.

- Borno C, Taylor IEP. 1975. The effect of high concentrations of ethylene on seed germination of Douglas fir (Pseudotsuga menziesii (Mirb.) Franco). Canadian Journal of Forest Research 5: 419-423.
- Brown GG. 1983. Seed cone collection procedures, seed extraction, and seed storage. International Plant Propagators' Society Combined Proceedings 33: 56-64.
- Burdett AN, Simpson DG. 1984. Lifting, grading, packaging, and storing. In: Duryea ML, Landis TD, eds. Forest nursery manual: production of bareroot seedlings. The Hague: Martinus Nijhoff/Dr. W. Junk Publishers: 227-234
- Camenzind WG. 1990. A guide to aerial cone collection equipment and techniques in British Columbia, Victoria: British Columbia Ministry of Forests, 30 p.
- Campbell RK. 1986. Mapped genetic variation of Douglas-fir to guide seed transfer in southwest Oregon, Silvae Genetica 35: 85–96.
- Soils, seed-zone maps, and physiography: guidelines for Campbell RK. 1991. seed transfer of Douglas-fir in southwestern Oregon. Forest Science 37: 973-986.
- Campbell RK, Sorensen FC. 1978. Effect of test environment on expression of clines and on delimitation of seed zones in Douglas-fir. Theoretical and Applied Genetics 51: 233-246.
- Campbell RK, Sorensen FC. 1984. Genetic implications of nursery practices. In: Duryea ML, Landis TD, eds. Forest nursery manual: production of bareroot seedlings. The Hague: Martinus Nijhoff/Dr. W. Junk Publishers: 183-191
- Campbell RK, Sugano Al. 1993. Genetic variation and seed zones of Douglas-fir in the Siskiyou National Forest. Res. Pap. PNW-RP-461. Portland, OR: USDA Forest Service, Pacific Northwest Research Station.
- Ching KK, Bever D. 1960. Provenance study of Douglas-fir in the Pacific Northwest region. Silvae Genetica 9: 11–17.
- Ching TM. 1959. Activation of germination in Douglas fir seed by hydrogen
- peroxide. Plant Physiology 34: 557–563. Ching TM, Ching KK. 1962. Physical and physiological changes in maturing Douglas-fir cones and seeds. Forest Science 8:21-31.
- Ching TM, Parker MC. 1958. Hydrogen peroxide for rapid viability tests of some coniferous tree seeds. Forest Science 4: 128-134.
- Copes DL. 1973. Effects of annual leader pruning on cone production and crown development of grafted Douglas-fir. Silvae Genetica 22: 167–173. Copes DL. 1985. Effects of leader topping and branch pruning on efficien-
- cy of Douglas-fir cone harvesting with a tree shaker. Res. Note PNW-431. Portland, OR: USDA Forest Service, Pacific Northwest Forest and Range Experiment Station. 8 p.
- Copes DL. 1992. Effects of long-term pruning, meristem origin, and branch order on the rooting of Douglas-fir stem cuttings. Canadian Journal of Forest Research 22: 1888-1894.
- Copes DL, Randall WK. 1983. Tree shaking machine aids cone collection in a Douglas-fir seed orchard. Res. Note PNW-406. Portland, OR: USDA Forest Service, Pacific Northwest Forest and Range Experiment Station.
- Copes DL, Sniezko RA. 1991. The influence of floral bud phenology on the potential mating system of a wind-pollinated Douglas-fir orchard. Canadian Journal of Forest Research 21:813–820.
- Cress DW, Daniels JD, comps. & eds. 1990. Forest seed orchards of western Oregon, western Washington, and northern California. Centralia, WA: Daniels and Associates. 322 p.
- Daniels J. 1995. Managing genetic resources of Pacific Northwest forests. Western Forester 40(7): 1, 6–7.

 Danielson HR, Tanaka Y. 1978. Drying and storing stratified ponderosa pine
- and Douglas-fir seeds. Forest Science 24: 11-16.
- Dewey JE, 1970. Damage to Douglas-fir cones by Choristoneura occidentalis.
- Journal of Economic Entomology 63: 1804–1806.

 Dombrosky SA, Schowalter TD. 1988. Inventory monitoring for estimating impact of insects on seed production in a Douglas-fir seed orchard in western Oregon. Journal of Economic Entomology 81: 281–285.
- Douglass BS, TerBush FA. 1975. Collecting forest tree seeds and growing your own seedlings. Portland, OR: USDA Forest Service, Pacific Northwest Region, State and Private Forestry. 32 p.
- Dumroese RK, James RC, Wenny DL, Gilligan CJ. 1988. Douglas-fir seed treatments: effects on seed germination and seedborne organisms. In: Landis TD , tech coord. Proceedings, Combined Meeting of the Western Forest Nursery Associations. 1988 August 8–11; Vernon, BC. Gen. Tech. Rep. RM-167. Fort Collins, CO: USDA Forest Service, Rocky Mountain Forest and Range Experiment Station: 155-160.
- Duryea ML, 1984. Nursery cultural practices: impacts on seedling quality. Ín: Duryea ML, Landis TĎ, eds. Forest nursery manual: production of bareroot seedlings. The Hague: Martinus Nijhoff/Dr W. Junk Publishers: 143-164.

- Duryea ML, ed. 1985. Evaluating seedling quality: principles, procedures, and predictive abilities of major tests. Proceedings of a workshop; 1984 October 16–18; Corvallis, OR. Corvallis: Oregon State University, Forest Research Laboratory, 143 p.
- Duryea ML, Landis TD, eds. 1984. Forest nursery manual: production of bareroot seedlings. The Hague: Martinus Nijhoff/Dr W. Junk Publishers.
- Edwards DGW. 1985. Cone prediction, collection, and processing. In: Shearer RC, comp. Proceedings, Conifer Tree Seed in the Inland Mountain West Symposium; 1985 August 5-6; Missoula, MT. Gen. Tech. Rep. INT-203. Ogden, UT: USDA Forest Service, Intermountain Research Station: 78-102.
- Edwards IK. 1986. Review of literature on fertilization and conifer seed production. Note 40. Edmonton, AB: Canadian Forestry Service, Northern Forestry Centre. 7 p.
- Eis S. 1973. Cone production of Douglas-fir and grand fir and its climatic requirements. Canadian Journal of Forest Research 3: 61–70.
- El-Kassaby YA, Askew GR. 1991. The relation between reproductive phenology and reproductive output in determining the gametic pool profile in a Douglas-fir seed orchard. Forest Science 37: 827-835.
- El-Kassaby YA, Edwards DGW, Taylor DW. 1992. Genetic control of germination parameters in Douglas-fir and its importance for domestication. Silvae Genetica 41: 48-54.
- El-Kassaby YA, Fashler AMK, Crown M. 1989. Variation in fruitfulness in a Douglas-fir seed orchard and its effect on crop-management decisions. Silvae Genetica 38: 113-121.
- El-Kassaby YA, Thomson AJ. 1996. Parental rank changes associated with seed biology and nursery practices in Douglas-fir. Forest Science 42:
- Finnis JM. 1950. Seed maturity in Douglas fir. Res. Note 18. Victoria: British Columbia Forest Service. 8 p.
- Frank CJ, Jenkins MJ. 1987. Impact of the western spruce budworm (Lepidoptera: Tortricidae) on buds, developing cones, and seeds of Douglas-fir in west central Idaho, Environmental Entomology 16: 304-308
- Gashwiler JS. 1969. Seed fall of three conifers in west-central Oregon. Forest Science 15: 290-295
- Gause GW. 1966. Silvical characteristics of bigcone Douglas-fir (Pseudotsuga macrocarpa (Vasey) Mayr). Res. Pap. PSW-39. Berkeley, CA: USDA Forest Service, Pacific Southwest Forest and Range Experiment Station, 10 p.
- Gosling PG. 1988. The effect of moist chilling on the subsequent germination of some temperate conifer seeds over a range of temperatures.
- Journal of Seed Technology 12(1): 90–98.

 Griffin AR, Ching KK. 1977. Geographic variation in Douglas-fir from the coastal ranges of California, Silvae Genetica 26: 149-157
- Griffin JR. 1964. A new Douglas-fir locality in southern California. Forest Science 10: 317-319.
- Griffin JR, Critchfield WB. 1976. The distribution of forest trees in California. Res. Pap. PSW-82 (reprinted). Washington, DC: USDA Forest Service. I 18 p.
- Griffith BG. 1968. Phenology, growth, and flower and cone production of 154 Douglas fir trees on the University Research Forest as influenced by climate and fertilizer, 1957-1967. For. Bull. 6. Vancouver: University of British Columbia, Faculty of Forestry. 70 p.
- Gupta PK, Grob JA. 1995. Somatic embryogenesis in conifers. In: Jain S, Gupta P, Newton R, eds. Somatic embryogenesis in woody plants. Volume 1. Dordrecht, The Netherlands: Kluwer Academic Publishers: 81-98.
- Hall O. 1984. The effects of dry heat on tree seed germination: lodgepole pine, slash pine and Douglas fir. Newsletter of the Association of Official Seed Analysts 58(3): 117–121.
- Hardin E. 1981. Quick test vs. standard germination test. In: Proceedings, Intermountain Nurseryman's Association and Western Forest Nursery Association Combined Meeting; 1980 August 12–14; Boise, ID. Gen. Tech. Rep. INT-109. Ogden, UT: USDA Forest Service, Intermountain Forest and Range Experiment Station: 71-73.
- Hedderwick GW. 1970. Prolonged drying of stratified Douglas fir seed affects laboratory germination. Commonwealth Forestry Review 49(2): 130-131.
- Hedlin AF, Yates HO III, Tovar DC, Ebel BH, Koerber TW, Merkel EP. 1980. Cone and seed insects of North American conifers, Ottawa: Environment Canada, Canadian Forestry Service. 122 p.
- Hee SM. 1986. Freezer storage practices of Weyerhaeuser nurseries. In: Landis TM, tech. coord. Proceedings, Combined Western Forest Nursery Council and Intermountain Nursery Association Meeting. 1986 August 12–15; Tumwater, WA. Gen. Tech. Rep. RM-137. Fort Collins, CO: USDA Forest Service, Rocky Mountain Forest and Range Experiment Station: 62-66.

- Heit CE. 1955. The excised embryo method for testing germination quality of dormant seed. Proceedings of the Association of Official Seed Analysts 45: 108-117.
- Heit CE, 1968. Propagation from seed: 17. Testing and growing Douglas fir seeds from different sources. American Nurseryman 128(10): 12-16, 40, 42, 44, 46-49, 52, 54-60.
- Hergert GB, Wang BSP, Yeatman CW. 1971. A belt cleaner for small samples of tree seed. Forestry Chronicle 47: 40–41.

 Hermann RK. 1982. The genus *Pseudotsuga*: historical records and nomen-
- clature. Spec. Pub. 2a. Corvallis, OR: Oregon State University, School of Forestry, Forest Research Laboratory, 29 p.
- Hermann RK. 1985. The genus Pseudotsuga: ancestral history and past distribution. Spec. Pub. 2b. Corvallis, OR: Öregon State University, School of Forestry, Forest Research Laboratory. 32 p.
- Hermann RK, Lavender DP. 1968. Early growth of Douglas-fir from various altitudes and aspects in southern Oregon. Silvae Genetica 17: 143-151.
- Hermann RK, Lavender DP. 1990. Pseudotsuga menziesii (Mirb.) Franco, Douglas-fir, In: Burns RM, Honkala BH, tech coords. Silvics of North America. Volume I, Conifers. Agric. Handbk. 654. Washington, DC: USDA Forest Service: 527-540.
- Ho RH. 1980. Pollination mechanism and seed production potential in Douglas-fir: Forest Science 26: 522-528.
- Hutzell MJ, Durzan DJ. 1993. Improved aseptic germination and controlled growth for micropropagation of Douglas fir. In: Ahuja MR, ed. Micropropagation of woody plants. Dordrecht, The Netherlands: Kluwer Academic Publishers: 367–372.
- ISTA [International Seed Testing Association]. 1996. International rules for seed testing: rules 1996. Seed Science and Technology 24 (Suppl.): 1 - 335.
- Isaac LA. 1930. Seed flight in the Douglas fir region. Journal of Forestry 28: 492-499
- Isaac LA. 1943. Reproductive habits of Douglas-fir. Washington, DC: Charles Lathrop Pack Forestry Foundation. 107 p.
- Isaac LA. 1949. Better Douglas fir forests from better seed. Seattle:
- University of Washington Press. 65 p.
 Iverson RD. 1984. Planting stock selection: meeting biological needs and operational realities. In: Duryea ML, Landis TD, eds. Forest nursery manual: production of bare-root seedlings. The Hague: Martinus Nijhoff/Dr W. Junk Publishers: 261–266.
- James RL, Gilligan CJ, Dumroese RK, Wenny DL. 1988. Microwave treatments to eradicate seedborne fungi on Douglas-fir seed. Rep. 88-7 Missoula, MT: USDA Forest Service, Northern Region, State and Private
- Jenkinson JL, Nelson JA, Huddleston ME. 1993. Improving planting stock quality: the Humboldt experience. Gen. Tech. Rep. PSW-143. Albany, CA: USDA Forest Service, Pacific Southwest Research Station. 219 p.
- Jensen LA, Noll E. 1959. Experience in germination testing of Pacific Northwest Douglas fir seed. Proceedings of the Association of Official Seed Analysts 49(1): 107-113.
- Johnson CJS. 1983. Conifer seed sources, testing, stratification, and sowing for the Industrial Forestry Association. International Plant Propagators'
- Society Combined Proceedings 1983 33: 64–66. Joly RJ, Adams WT, Stafford SG. 1989. Phenological and morphological responses of mesic and dry site sources of coastal Douglas-fir to water deficit. Forest Science 35: 987-1005.
- Jones EW. 1946. The regeneration of Douglas fir, Pseudotsuga taxifolia Britt.,
- in the new forest, Journal of Ecology 33: 44–54.
 Jones SK, Gosling PG. 1994. "Target moisture content" prechill overcomes the dormancy of temperate conifer seeds. New Forests 8: 309-321.
- Kleinschmit J, Bastien JC. 1992. IUFRO's role in Douglas-fir (Pseudotsuga menziesii (Mirb.) Franco) tree improvement. Silvae Genetica 41(3): 161-173.
- Kozak A, Sziklai O, Griffith BG, Smith JHG. 1963. Variation in cone and seed yield from young, open-grown Douglas firs on the U.B.C. Research Forest, Res. Pap. 57. Vancouver: University of British Columbia, Faculty of Forestry, 8 p.
- Landis TD, Tinus RW, McDonald SE, Barnett JP. 1989. The container tree nursery manual.Volume 4, Seedling nutrition and irrigation. Agric. Handbk. 674. Washington, DC: USDA Forest Service. 119 p.
- Landis TD, Tinus RW, McDonald SE, Barnett JP. 1990a. The container tree nursery manual. Volume 5, The biological component: nursery pests and mycorrhizae. Agric. Handbk. 674. Washington, DC: USDA Forest Service. 171 p.
- Landis TD, Tinus RW, McDonald SE, Barnett JP. 1990b. The container tree nursery manual. Volume 2, Containers and growing media. Agric. Handbk. 674. Washington, DC: USDA Forest Service. 87 p. Landis TD, Tinus RW, McDonald SE, Barnett JP. 1992. The container tree
- nursery manual. Volume 3, Atmospheric environment. Agric. Handbk. 674. Washington, DC: USDA Forest Service. 145 p. Landis TD, Tinus RW, McDonald SE, Barnett JP. 1995. The container tree
- nursery manual. Volume 1, Nursery planning, development, and management. Agric. Handbk. 674. Washington, DC: USDA Forest Service. 188 p.

- Lavender DP. 1958. Viability of Douglas fir seed after storage in the cones.
- Res. Note 31. Corvallis, OR: Oregon Lands Research Center. 8 p.
 Lavender DP, Engstrom WH. 1956. Viability of seeds from squirrel-cut
 Douglas fir cones. Res. Note 27. Salem: Oregon State Board of Forestry. 19 p.
- Ledgard NJ. 1988. The spread of introduced trees in New Zealand's rangelands: South Island high country experience. Journal of the Tussock Grasslands and Mountainlands Institute [March 1988]: 1-8.
- Li P, Adams WT. 1989. Range-wide patterns of allozyme variation in Douglas-fir (Pseudotsuga menziesii). Canadian Journal of Forest Research
- Li XJ, Burton PJ, Leadem CL. 1994. Interactive effects of light and stratification on the germination of some British Columbia conifers. Canadian Journal of Botany 72: 1635-1646.
- Lippitt L. 1996. Personal communication. Davis: California Department of Forestry and Fire Protection, Lewis A. Moran Reforestation Center.
- Little EL Jr. 1952. The genus Pseudotsuga (Douglas-fir) in North America. Leaflets of Western Botany 6(10): 181-198.
- Little EL Jr. 1971. Atlas of United States trees. Volume 1, Conifers and important hardwoods. Misc. Pub. 1146. Washington, DC: USDA Forest Service: maps 80-W & 80-N.
- Little EL Jr. 1979. Checklist of United States trees, native and naturalized. Agric. Handbk. 541. Washington, DC: USDA Forest Service. 375 p.
- Lowman BJ. 1975. Catalog: equipment for processing small seed lots. No. 7524-2505. Missoula, MT: USDA Forest Service, Equipment Development Center: 57 p.
- Lowry WP. 1966. Apparent meteorological requirements for abundant cone crop in Douglas-fir. Forest Science 12: 185-192.
- Malavasi MDM, Stafford SG, Lavender DF. 1985. Stratifying, partially redrying and storing Douglas-fir seeds: effects on growth and physiology during germination. Annales des Sciences Forestieres 42(4): 371-384
- Matusz S. 1964. Collection of seeds from standing trees. Geneva: FAO Joint Committee on Forest Working Techniques and Training of Forest Workers, 72 p.
- Maxwell HA, Aldhous JR. 1967. Seed collection in North-west America.
- Commonwealth Forestry Review 46(1): 51–62. McArdle RE, Meyer WH, Bruce D. 1961. The yield of Douglas fir in the Pacific Northwest. Tech. Bull. 201, rev. Washington, DC: USDA Forest Service. 74 p.
- McDonald PM. 1990. Pseudotsuga macrocarpa (Vasey) Mayr, bigcone Douglas-fir, In: Burns RM, Honkala BH, tech. coords. Silvics of North America. Volume 1, Conifers. Agric. Handbk. 654. Washington, DC: USDA Forest Service: 520-526.
- McDonald PM. 1992. Estimating seed crops of conifer and hardwood species. Canadian Journal of Forest Research 22: 832–838.
- Miller GE. 1986. Sampling major Douglas-fir cone and seed insects in British Columbia. In: Rouques A, ed. Proceedings, 2nd Conference of the Cone and Seed Insects Working Party S2.07-01, IUFRO; 1986 Sept. 3–5; Briancon, France. Victoria, BC: Canadian Forestry Service, Pacific Forestry Centre: 103-112,
- Miller GE, Ruth DS. 1989. The relative importance of cone and seed insect species on commercially important conifers in British Columbia. In: Proceedings, 3rd Cone and Seed Insects Working Party Conference. 1988 June 26-30; Victoria, BC. Victoria, BC: Canadian Forestry Service:
- Minnich RA. 1977. The geography of fire and big-cone Douglas-fir, Coulter pine, and western conifer forests in the east Transverse Ranges, Southern California. In: Proceedings, Symposium on the Environmental Consequences of Fire and Fuel Management in Mediterranean Ecosystems; 1977 August 1-5; Palo Alto, CA. Gen. Tech. Rep. WO-3. Washington, DC: USDA Forest Service: 443-450.
- Wildfire and the geographic relationships between Minnich RA, 1980. canyon live oak, Coulter pine, and bigcone Douglas-fir forests. In: Plumb TR, tech. coord. Proceedings, Symposium on the Ecology, Management, and Utilization of California Oaks; 1979 June 26-28; Claremont, CA. Gen. Tech. Rep. PSW-44. Berkeley, CA: USDA Forest Service, Pacific Southwest Forest and Range Experiment Station: 55-61
- Minnich RA. 1982. Pseudotsuga macrocarpa in Baja California. Madroño 29(1): 22-31.
- ore AW. 1940. Wild animal damage to seed and seedlings on cut-over Douglas fir lands of Oregon and Washington. Tech. Bull. 706. Washington, Moore AW. 1940. DC: USDA. 28 p.
 Morris WG. 1936. Viability of conifer seed as affected by seed- moisture
- content and kiln temperature. Journal of Agricultural Research 52: 855-864
- Morris WG. 1952. Phenological data filed Dec. 9, 1952. Portland, OR: USDA Forest Service, Pacific Northwest Forest and Range Experiment Station. 7 p.
- Muller C, Falleri E, Laroppe E, Bonnet-Masimbert M. 1999. Drying and storage of prechilled Douglas fir, Pseudotsuga menziesii, seeds. Canadian Journal of Forest Research 29: 172-177.

- Myers JF, Howe GE. 1990. Vegetative propagation of Rocky Mountain Douglas-fir by stem cuttings. Tree Planters' Notes 41(3): 3-6.
- Olson DL, Silen RR. 1975. Influence of date of cone collection on Douglasfir seed processing and germination: a case history. Res. Pap. PNW-190. Portland, OR: USDA Forest Service, Pacific Northwest Forest and Range Experiment Station, 10 p.
- Orr-Ewing AL. 1956. Controlled pollination techniques for Douglas fir. Forest Science 2: 25 I - 257.
- Owens IN, Colangeli AM, Morris SJ. 1991. Factors affecting seed set in Douglas-fir (Pseudotsuga menziesii). Canadian Journal of Botany 69: 229–238.
- Owston PW, Stein WI. 1974. Pseudotsuga Carr., Douglas-fir. In: Schopmeyer CS, tech. coord. Seeds of woody plants in the United States. Agric. Handbk. 450. Washington, DC: USDA Forest Service: 674-683
- Paci M. 1987. Effetti del trattamento con PEG sulla germinazione del seme di Pinus nigra Arn., Larix decidua Mill. e Pseudotsuga menziesii Franco. Italia Forestale-e-Montana 42(2): 73–82. Panshin AJ, Zeeuw C de. 1970. Textbook of wood technology, 3rd ed.
- Volume I. New York: McGraw-Hill. 705 p.
 Portlock FT. 1992. Forest tree seed certification in Canada under the
- OECD Scheme and ISTA rules: summary report for 1986–1990. Inf. Rep. BC-X-332. Victoria, BC: Canadian Forestry Service, Pacific Forestry Centre. 10 p.
- Portlock FT, comp. 1996. A field guide to collecting cones of British Columbia conifers. Victoria: British Columbia Ministry of Forests. 91 p.
- Radcliffe DN. 1952. An appraisal of seed damage by the Douglas fir cone moth, in British Columbia. Forestry Chronicle 28: 19-24.
- Rafn J. 1915. The testing of forest tree seeds during 25 years, 1887-1912. Copenhagen: Langkjaers Bogtrykkeri. 91 p. Randall WK. 1996. Forest tree seed zones for western Oregon (1996).
- Portland: Oregon Department of Forestry, 82 p. plus 20 maps. dall WK. 1997. Personal communication. Corvallis, OR: USDA Forest Randall WK. 1997. Service, Siuslaw National Forest.
- paport NG, Volney WJA. 1989. Effect of pest species exclusions on Douglas-fir (Pseudotsuga menziesii [Mirb.] Franco) cone and seed insects: Rappaport NG, Volney WJA. 1989. implications for pest management. In: Proceedings, 3rd Cone and Seed Insects Working Party Conference; 1988 June 26–30; Victoria, BC. Berkeley, CA: USDA Forest Service, Pacific Southwest Forest and Range Experiment Station: 142-150.
- Rappaport NG, Wood DL. 1989. Host relationships in the Douglas-fir twig mining beetle, *Pityophthorus orarius* Bright (Coleoptera: Scolytidae), in a northern California seed orchard. In: Proceedings, 3rd Cone and Seed Insects Working Party Conference; 1988 June 26–30; Victoria, BC Berkeley, CA: USDA Forest Service, Pacific Southwest Forest and Range Experiment Station: 133-140.
- Read RA, Sprackling JA. 1976. Douglas-fir in eastern Nebraska: a provenance study. Res. Pap. RM-178. Fort Collins, CO: USDA Forest Service, Rocky Mountain Forest and Range Experiment Station. 10 p.
- Rediske JH. 1961. Maturation of Douglas-fir seed: a biochemical study. Forest Science 7: 204-213.
- Rediske JH. 1969. Effects of cone-picking date on Douglas-fir seed quality. Forest Science 15: 404-410.
- Rediske JH, Shea KR. 1965. Loss of Douglas-fir seed viability during cone storage. Forest Science 11: 463-472
- Rehfeldt GE. 1977. Growth and cold hardiness of intervarietal hybrids of Douglas-fir. Theoretical and Applied Genetics 50: 3–15.
- Rehfeldt GE. 1979. Variation in cold hardiness among populations of Pseudotsuga menziesii var. glauca. Res. Pap. INT-233. Ogden, UT: USDA Forest Service, Intermountain Forest and Range Experiment Station.
- feldt GE. 1981. Seed transfer guidelines for Douglas-fir in North Idaho. Res. Note INT-300. Ogden, UT: USDA Forest Service, Intermoutain Rehfeldt GE, 1981. Forest and Range Experiment Station. 4 p.
- Rehfeldt GE. 1983a. Seed transfer guidelines for Douglas-fir in Central Idaho. Res. Note INT-337. Ogden, UT: USDA Forest Service, Intermountain Forest and Range Experiment Station. 3 p.
- Rehfeldt GE. 1983b. Seed transfer guidelines for Douglas-fir in Western Montana. Res. Note INT-329. Ogden, UT: USDA Forest Service, Intermountain Forest and Range Experiment Station, 3 p.
- Rehfeldt GE. 1989. Ecological adaptations in Douglas-fir (Pseudotsuga menziesii var. glauca): a synthesis. Forest Ecology and Management 28: 203-215.
- Reukema DL. 1982. Seedfall in a young-growth Douglas-fir stand: 1950-1978. Canadian Journal of Forest Research 12: 249-254.
- Ritchie GA. 1987. Some effects of cold storage on seedling physiology. Tree Planters' Notes 38(2): 11-15.
- Ritchie GA, 1991. The commercial use of conifer rooted cuttings in forestry: a world overview. New Forests 5: 247-275.
- Ritchie GA. 1994. Commercial application of adventitious rooting to forestry. In: Davis TD, Haissig BE, eds. Biology of adventitious root formation, New York: Plenum Press: 37-52.

- Roeser J Jr. 1942. The influence of climate on seed production in Douglas
- fir. Journal of Forestry 40: 304–307.

 Rose R, Haase DL. 1997. Thawing regimes for freezer-stored container stock. Tree Planters' Notes 48(182): 12–17.
- Rose R, Campbell SJ, Landis TD, eds. 1990. Target seedling symposium. Proceedings, Combined Meeting of the Western Nursery Associations; 1990 August 13-17; Roseburg, ÖR. Gen. Tech. Rep. RM-200. Fort Collins, CO: USDA Forest Service, Rocky Mountain Forest and Range Experiment Station, 286 p.
- Rose R, Gleason JF, Atkinson M. 1993. Morphological and water-stress characteristics of three Douglas-fir stocktypes in relation to seedling performance under different soil moisture conditions. New Forests 7: I-17.
- Rose R, Haase DL, Kroiher F, Sabin T. 1997. Root volume and growth of ponderosa pine and Douglas-fir seedlings: a summary of eight growing seasons. Western Journal of Applied Forestry 12(3): 69–73.
 Ross SD, Bower RC. 1991. Promotion of seed production in Douglas-fir
- grafts by girdling + gibberellin $A_{4/7}$ stem injection, and effect of retreatment. New Forests 5: 23–34.
- Ross SD, Currell RC. 1989. Effect of top pruning, branch thinning and gibberellin $A_{4/7}$ treatment on the production and distribution of conebuds in Douglas-fir. Silvae Genetica 38: 177–185.
- Ross SD, Pharis RP, Heaman JC. 1980. Promotion of cone and seed production in grafted and seedling Douglas-fir seed orchards by application of gibberellin A_{4/7} mixture. Canadian Journal of Forest Research 10: 464-469.
- Ross SD, Webber JE, Pharis RP, Owens JN. 1985. Interaction between gibberellin $A_{4/7}$ and root pruning on the reproductive and vegetative process in Douglas-fir: 1. Effects on flowering. Canadian Journal of Forest . Research 15: 341–347.
- Rudloff E von. 1972. Chemosystematic studies in the genus Pseudotsuga: I. Leaf oil analysis of the coastal and Rocky Mountain varieties of the Douglas-fir. Canadian Journal of Botany 50: 1025-1040.
- Tree-seed marketing controls. In: Schopmeyer CS, tech. coord. Seeds of woody plants in the United States. Agric. Handbk. 450. Washington, DC: USDA Forest Service: 153–166.
- Schaefer RM III, Miller DL. 1985. Douglas-fir seed collection and handling. In: Shearer RC, comp. Proceedings, Conifer Tree Seed in the Inland Mountain West Symposium: 1985 August 5–6; Missoula, MT. Gen. Tech. Rep. INT-203. Ogden, UT: USDA Forest Service, Intermountain Research Station: 129-132.
- Schowalter TD. 1988. Tree breeding and insects: effect of insects on the genetic diversity of Douglas-fir. Northwest Environmental Journal 4(2): 346–347.
- SchowalterTD, Haverty Ml. 1989. Influence of host genotype on Douglasfir seed losses to Contarinia oregonensis (Diptera: Cecidomyiidae) and Megastigmus spermotrophus (Hymenoptera: Torymidae) in western
- Oregon. Environmental Entomology 18: 94–97.
 Schowalter TD, Haverty MI, Koerber TW. 1985. Cone and seed insects in Douglas-fir, Pseudotsuga menziesii (Mirb.) Franco, seed orchards in the western United States: distribution and relative impact. Canadian Entomologist 117: 1223-1230.
- Schrumpf Bl, Pfeifer KM. 1993. Certification of forest reproductive materials. In: 1992/1993 Winter Workshop Proceedings, Northwest Seed Orchard Managers Association; 1993 January 27–28; Wilsonville, OR. Portland, OR: Daniels and Associates. 5 p.
- Schubert GH. 1954. Viability of various coniferous seeds after cold storage.
- Journal of Forestry 52: 446–447. Sexton JM, Schowalter TD. 1991. Physical barriers to reduce damage by Lepesoma lecontei (Coleoptera: curculionidae) to conelets in a Douglasfir seed orchard in western Oregon, Journal of Economic Entomology 84: 212-214.
- Shearer RC. 1984. Influence of insects on Douglas-fir, Pseudotsuga menziessii (Mirb.) Franco, and western larch, Larix occidentalis Nutt., cone and seed production in western Montana. In: Yates Ho III, ed. Proceedings, IUFRO Cone and Seed Insects Working Party Conference, Working Party S2.07.01; 1984; Asheville NC. Ogden, ÚT: USDA Forest Service,
- Intermountain Forest and Range Experiment Station: I 12–121.
 Shearer RC, Tackle D. 1960. Effect of hydrogen peroxide on germination in three western conifers. Res. Note 80. Ogden, UT: USDA Forest Service, Intermountain Forest and Range Experiment Station. 4 p.
- Silen RR. 1958. Artificial ripening of Douglas-fir cones. Journal of Forestry 56: 410-413.
- Silen RR. 1963. Effect of altitude on factors of pollen contamination of Douglas-fir seed orchards. Journal of Forestry 61: 281–283.
- Silen RR. 1967. Earlier forecasting of Douglas-fir cone crop using male buds. Journal of Forestry 65: 888-892.
- Silen RR. 1978. Genetics of Douglas-fir. Res. Pap. WO-35. Washington, DC: USDA Forest Service. 34 p.
- Cooling a Douglas-fir seed orchard to avoid Silen RR, Keane G. 1969. pollen contamination. Res. Note PNW-101. Portland, OR: USDA Forest . Service, Pacific Northwest Forest and Range Experiment Station. 10 p.

- Silen R, Osterhaus C. 1979. Reduction of genetic base by sizing of bulked Douglas-fir seed lots. Tree Planters' Notes 30(1): 24-30.
- Sorensen F. 1967. Two-year results of a west-east transect-provenance test of Douglas-fir in Oregon. Res. Note PNW-72. Portland, OR: USDA Forest Service, Pacific Northwest Forest and Range Experiment Station.
- Sorensen FC. 1980. Effect of date of cone collection and stratification period on germination and growth of Douglas-fir seeds and seedlings. Res. Note PNW-346. Portland, OR: USDA Forest Service, Pacific Northwest Forest and Range Experiment Station. II p.
- Sorensen FC. 1983. Geographic variation in seedling Douglas-fir (Pseudotsuga menziesii) from the western Siskiyou Mountains of Oregon.
- Ecology 64: 696–702. Sorensen FC. 1991. Stratification period and germination of Douglas-fir seed from Oregon seed orchards: two case studies. Res. Note PNW-499. Portland, ÖR: USDA Forest Service, Pacific Northwest Research Station. 22 p.
- Sorensen FC. 1996. Effects of length of seed chilling period and sowing date on family performance and genetic variance of Douglas-fir seedlings in the nursery New Forests 12: 187–202.
- Sorensen FC. 1997. Personal communication. Corvallis, OR: USDA Forest Service, Pacific Northwest Research Station.
- Sorensen FC, Campbell RK. 1971. Correlation between dates of floral and vegetative bud flush in Douglas-fir. Res. Note PNW-143. Portland, OR: USDA Forest Service, Pacific Northwest Forest and Range Experiment
- Sorensen FC, Campbell RK. 1981. Germination rate of Douglas-fir (Pseudotsuga menziesii (Mirb.) Franco) seeds affected by their orientation. Annals of Botany 47: 467-471.
- Sorensen FC, Campbell RK. 1993. Seed weight-seedling size correlation in coastal Douglas-fir: genetic and environmental components. Canadian Journal of Forest Research 23: 275-285.
- Sorensen FC, Miles RS. 1978. Cone and seed weight relationship in Douglas-fir from western and central Oregon. Ecology 59: 641-644.
- St. Clair JB, Adams WT. 1991. Effects of seed weight and rate of emergence on early growth of open-pollinated Douglas-fir families. Forest Science 37: 987–997.
- St. Clair JB, Adams WT. 1993. Family composition of Douglas-fir nursery stock as influenced by seed characters, mortality, and culling practices. New Forests 7: 319-329.
- Stein JD, Koerber TW. 1989. Timing of acephate implants for control of the coastal seed insect complex of Douglas-fir in northern California. In: Proceedings, 3rd Cone and Seed Insects Working Party Conference; 1988 June 26-30; Victoria, BC. Berkeley, CA: USDA Forest Service, Pacific Southwest Forest and Range Experiment Station: 203-209.
- Stein ID, Markin GP, 1986. Evaluation of four chemical insecticides registered for control of the Douglas-fir cone gall midge, Contarinia oregonensis (Diptera: Cecidomyiidae), and the Douglas-fir seed chalcid, Megastigmus spermotrophus (Hymenoptera: Torymidae), in Douglas-fir seed orchards. Canadian Entomologist 118: 1185-1191
- Stein JD, Tilden PE. 1987. Single and double application of fenvalerate and dimethoate for control of Douglas-fir seed and cone insects. Journal of Economic Entomology 80: 1076–1078.
- Stein WI. 1988. Nursery practices, seedling sizes, and field performance. In: Landis TD, tech. coord. Proceedings, Combined Meeting of the Western Forest Nursery Associations; 1988 August 8–11; Vernon, BC. Gen. Tech. Rep. RM-167. Fort Collins, CO: USDA Forest Service, Rocky Mountain Forest and Range Experiment Station: 15-18.
- Stein WI, Danielson R, Shaw N, Wolff S, Gerdes D. 1986. Users guide for seeds of western trees and shrubs. Gen. Tech. Rep. PNW-193. Portland, OR: USDA, Forest Service, Pacific Northwest Research Station. 45 p.
- Stein WI, Slabaugh PE, Plummer AP. 1974. Harvesting, processing, and storage of fruits and seeds. In: Schopmeyer CS, tech. coord. Seeds of woody plants in the United States. Agric. Handbk. 450. Washington, DC: USDA Forest Service: 98-125.
- Stipe LE, Green AK. 1981. A multiple ground application of acephate and carbaryl for protection of Douglas-fir cones from western spruce budworm. Rep. 81-22. Missoula, MT: USDA Forest Service, State & Private Forestry, Forest Pest Management. 17 p.
- Stonecypher RW, Piesch RF, Helland GG, Chapman JG, Reno HJ. 1996. Results from genetic tests of selected parents of Douglas-fir (Pseudotsuga menziesii (Mirb.) Franco) in an applied tree improvement program.
- Forest Science 42 (Monogr. 32): 1–35.

 Strauss SH, Tsai CH. 1988. Ribosomal gene number variability in Douglasfir. Journal of Heredity 79: 453–458.
- Sudworth GB. 1908. Forest trees of the Pacific slope. Washington, DC: USDA Forest Service, 441 p. Summers D, Miller GE. 1986. Experience with systemic insecticides for
- control of cone and seed insects in Douglas-fir seed orchards in coastal British Columbia, Canada. In: Rouques A, ed. Proceedings, 2nd Conference of the Cone and Seed Insects Working Party \$2.07-01,

- IUFRO; 1986 September 3–5; Briancon, France. Victoria: British Columbia Ministry of Forests and Lands: 267-283.
- Sweeney JÓ, El-Kassaby YA, Taylor DW, Edwards DGW, Miller GE. 1991. Applying the IDS method to remove seeds with the seed chalcid, Megastigmus spermotrophus Wachtl., in Douglas-fir, Pseudotsuga menziesii (Mirb.) Franco. New Forests 5: 327-334.
- Sweet GB. 1965. Provenance differences in Pacific Coast Douglas fir, Silvae Genetica 14: 46-56.
- Swingle CF, comp. 1939. Seed propagation of trees, shrubs, and forbs for conservation planting. SCS-TP-27. Washington, DC: USDA Soil
- Taber RP, Chun Z, Hu W. 1998. Kinetics of Douglas-fir (Pseudotsuga menziesii) somatic embryo development. Canadian Journal of Botany 76:
- Tanaka Y. 1984. Assuring seed quality for seedling production: cone collection and seed processing, testing, storage, and stratification. In: Duryea ML, Landis TD, eds. Forest nursery manual: production of bareroot seedlings. The Hague: Martinus Nijhoff/Dr W. Junk Publishers: 27-39.
- Taylor MA, Davies HV, Smith SB, Abrúzzese A, Gósling PG. 1993. Coldinduced changes in gene expression during dormancy breakage in seeds of Douglas fir (Pseudotsuga menziesii). Journal of Plant Physiology 142: 120-123
- Thompson BE, 1984. Establishing a vigorous nursery crop: bed preparation, seed sowing, and early seedling growth. In: Duryea ML, Landis TD, eds. Forest nursery manual: production of bareroot seedlings. The Hague: Martinus Nijhoff/Dr W. Junk Publishers: 41–49.
- Thomson AJ, El-Kassaby YA. 1993. Interpretation of seed-germination parameters. New Forests 7: 123-132.
- Timmis R. 1977. Critical frost temperatures for Douglas-fir cone buds. Canadian Journal of Forest Research 7: 19-22.
- Trappe JM. 1961. Strong hydrogen peroxide for sterilizing coats of tree
- seed and stimulating germination. Journal of Forestry 59: 828–829.
 USDA FS [Forest Service]. 1972. An evaluation of two tree shakers for harvesting cones. Equip. Dev. Test Rep. 2400-4. Missoula, MT: USDA Forest Service, Equipment Development Center. 27 p.
- USDA FS & CDF [Forest Service and California Division of Forestry]. 1955-1971. California cone crop reports 1955-1971. Berkeley, CA: USDA Forest Service Pacific Southwest Forest and Range Experiment Station [Res. Notes 97, 110, 126, 142, 155, 164, 188, 203, & PSW-N25] and Sacramento: California Division of Forestry [Notes 21, 25, 30, 33, 36, 40, 41, 45, & 50].
- Wallinger DP. 1985. Aerial cone harvesting in British Columbia. In: Shearer RC, comp. Proceedings, Conifer Tree Seed in the Inland Mountain West Symposium; 1985 August 5–6; Missoula, MT. Gen. Tech. Rep. INT-203. Ogden, UT: USDA Forest Service, Intermountain Research Station: 133-139.
- Wenny DL, Dumroese RK. 1987. Germination of conifer seeds surface-sterilized with bleach. Tree Planters' Notes 38(3): 18–21.
- Wenny DL, Dumroese RK. 1992. A growing regime for container-grown Douglas-fir seedlings. Bull. 49. Moscow, ID: University of Idaho, Idaho Forest, Wildlife and Range Experiment Station. 8 p.
- Wheeler NC, Masters CJ, Cade SC, Ross SD, Keeley JW, Hsin LY. 1985. Girdling: an effective and practical treatment for enhancing seed yields in Douglas-fir seed orchards. Canadian Journal of Forest Research 15: 505-510.
- White JLP, White MD. 1985. Squirrel behavior influences quality of cones and seeds collected from squirrel caches: field observations. In: Shearer RC, comp. Proceedings, Conifer Tree Seed in the Inland Mountain West Symposium; 1985 August 5–6; Missoula, MT. Gen. Tech. Rep. INT-203. Ögden, UT: USDA Forest Service, Intermountain Research Station: 223–224.
- Williamson RL. 1983. Seedfall under coastal Douglas-fir shelterwood stands. Northwest Science 57: 205–211.
- Willis CP. 1917. Incidental results of a study of Douglas-fir seed in the Pacific Northwest, Journal of Forestry 15: 991-1002
- Willis CP, Hofmann JV. 1915. A study of Douglas fir seed. Proceedings of the Society of American Foresters 10: 141-164.
- Woods JH. 1989. Stem girdling to increase seed and pollen production of coast Douglas-fir, Res. Note 103. Victoria: British Columbia Ministry of Forests, 13 p.
- Woods JH, Heaman JC. 1989. Effect of different inbreeding levels on filled seed production in Douglas-fir, Canadian Journal of Forest Research 19:
- Wright E. 1931. The effects of high temperatures on seed germination. Journal of Forestry 29: 679–687
- Youngberg CT, 1984. Soil and tissue analysis: tools for maintaining soil fer tility. In: Duryea ML, Landis TD, eds. Forest nursery manual: production of bareroot seedlings. The Hague: Martinus Nijhoff/Dr. W. Junk Publishers: 75-80.

Fabaceae—Pea family

Psorothamnus Rydb.

indigobush

Jane E. Rodgers and Carol Miller

Ms. Rodgers is stationed at the Point Reyes National Seashore, Point Reyes, California; Ms. Miller was a propagationist at the USDI National Park Service's Joshua Tree National Park

Other common names. dalea.

Growth habit, occurrence, and use. The indigobush genus—*Psorothamnus*—includes 9 species that are spread throughout the southwestern United States into Mexico (table 1). The majority of these shrubs are ornamental and many of them also contribute to the forage value of stock ranges. Branches of dyeweed have been used by Native Americans in southwestern Arizona and southern California for dye, medicine, and basket construction (Bean and Saubel 1972; Kearney and Peebles 1951).

Flowering and fruiting. Flowering occurs during the summer months (Benson and Darrow 1954). Calyx lobes are

usually unequal, with the upper pair often largest. Petals emerge from the receptacle in violet, blue, or purple and white together (Jepson 1993). Fruits are indehiscent, included in or protruding from the calyx. The fruits are usually glandular and produce just 1 seed (figures 1 and 2) (Jepson 1993).

Seed collection can begin in July and continue through September for Schott dalea and smoketree as seeds get plump and change color (CALR 1993). Insect-infested seeds on the ground should be avoided. Seeds of this genus are orthodox in storage behavior and have been stored successfully under a variety of conditions (table 2).

| Scientific name & synonyms(s) | Common name(s) | Occurrence |
|---|--|--|
| R. arborescens (Torr. ex Gray) Barneby Dalea arborescens Torr. ex. Gray. Parosela arborescens Heller Parosela neglecta Parish | indigobush,* Mojave dalea | San Bernadino Mtns, Mojave Desert, S Nevada, Mexico |
| P. arborescens var. arborescens (Torr. ex Gray) Barneby | Mojave indigobush, Saunder dalea | SW Mojave Desert, Mexico |
| P. arborescens var. minutifolius (Parish) Barneby | Johnson dalea | Mojave Desert, S Nevada |
| P. arborescens var. simplifolius (Parish) Barneby P. californica Dalea californica S. Wats. | California dalea | Mojave Desert & San Bernadino Mtns. |
| P. emoryi (Gray) Rydb. Dalea emoryi Gray | dyeweed,* dyebush | Mojave & Sonoran Deserts |
| P. fremontii (Torr. Ex Gray) Barneby Dalea fremontii Torr. | Fremont dalea | Desert mtns to S Utah, Arizona |
| P. polydenius (Torr. ex S. Wats.) Rydb. | Nevada dalea, Nevada smokebush | Mojave Desert |
| P. schottii (Torr.) Barneby Dalea schottii Torr.; Parosela schottii Heller | indigobush, Schott dalea | Sonoran Desert of Arizona & Mexico |
| P. spinosus (Gray) Barneby Dalea spinosa Gray; Parosela spinosa Heller | smoketree, smokebush | California deserts to Arizona & NW Mexico |

Psorothamnus • 907

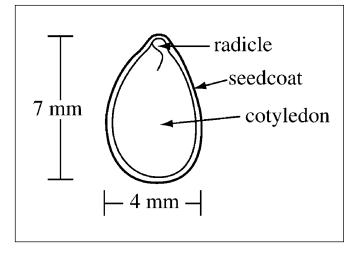
Figure 1—Psorothamnus, indigobush: seeds of P. arborescens var. simplifolius, California dalea (**top**); P. schottii, indigobush (**center**); P. spinosa, smoketree (**bottom**).







Figure 2—Psorothamnus arborescens var. simplifolius, California dalea: longitudinal section through a seed.



Pregermination treatments and germination tests.

Various seed treatments have been used at the Native Plants Nursery of the U.S. Department of the Interior National Park Service's Joshua Tree National Park (JTNP); however, Emery (1988) does not suggest any pre-treatments. At JTNP, Schott dalea has been germinated by clipping and leaching seeds for 12 to 24 hours, with an average germination rate of 50%. Success with smoketree using a soak in 1:1 bleach—water solution for 30 minutes, followed by leaching for 3 to 4 hours, has resulted in an average germination rate of 40% (CALR 1993).

Other trials by Kay and others (1988) (table 2) refer to initial germination of seeds using 4 replications of 100 seeds each wrapped in damp paper toweling and stored in a growth chamber at 15 °C. Test conditions were maintained for 28 days, with germination percentages recorded every 7 days. Germination tests, conducted annually to test the effects of storage, were then averaged to a "best germination." These annual tests consisted of 4 replications of 50 seeds using the same initial testing methods.

Nursery practice. Seedlings can be successfully grown in a variety of containers. At JTNP, Schott dalea and smoketree have been successfully grown in tubes that are 76 in (30 in) long and 15 cm (6 in) in diameter and 36 cm (14 in) high and in 3.8-liter (1-gal) containers. Outplanting survival has been moderate, depending on rainfall and planting conditions (CALR 1993).

Seedling care. Seedlings can be very susceptible to damping-off. Keeping seedlings where air circulates freely and avoiding over-watering will help boost survival (CALR 1993).

Table 2—Psorothamnus, indigobush: seed weight, initial and best germination, and storability of seeds

| | Seeds/ | weight | Percentage ge | ermination | |
|---------------|--------|--------|---------------|------------|-------------------------------|
| Species | /kg | /b | Initial | Best | Storability |
| P. emoryi | 600 | 275 | 58 | 75 | Stores well |
| P. fremontii | 35 | 16 | 41 | 97 | 50% hard seed, stores well |
| P. polydenius | 460 | 210 | 2 | 99 | 90% hard seed, stores well |
| P. schottii | 22 | 10 | 90 | 88 | Good storage |
| P. spinosus | 50 | 23 | 22 | 58 | 17–47% hard seed, stores well |

Source: Kay and others (1988).

References

- Bean LJ, Saubel KS. 1972. Temalpakh (from the earth): Cahuilla Indian knowledge and usage of plants. Morongo Indian Reservation, CA: Malki Museum Press. 225 p.
 Benson L, Darrow RA. 1954. The trees and shrubs of the southwestern
- deserts. Tucson: University of Arizona Press. 437 p. CALR [Center for Arid Lands Restoration]. 1993. Seed test data filed
- 1989–1993. Twentynine Palms, CA: USDI National Park Service, Joshua Tree National Park.
- Emery DE. 1988. Seed propagation of native California plants. Santa Barbara, CA: Santa Barbara Botanical Garden, 115 p.
- Jepson WL. 1993. The Jepson manual: higher plants of California. In: Hickman JC, ed. Berkeley: University of California Press . 1400 p.
- Kay BL, Graves WL, Young JA. 1988. Long-term storage of desert shrub seed. Mojave Reveg. Notes 23. Davis: University of California Department of Agronomy and Range Science.

 Kearny TH, Peebles RH. 1951. Arizona flora. Berkeley: University of
- Ćalifornia Press. 1032 p.
- Munz PA. 1962. California desert wildflowers. Berkeley: University of California Press. 122 p.
- Munz PA. 1974. A flora of southern California, Berkeley: University of California Press. 1086 p.

Rutaceae—Rue family

Ptelea trifoliata L.

common hoptree

Kenneth A. Brinkman, R. C. Schlesinger, and Jill R. Barbour

Drs. Brinkman and Schlesinger retired from the USDA Forest Service's North Central Forest Experiment Station; Ms. Barbour is a germination specialist at the USDA Forest Service's National Tree Seed Laboratory, Dry Branch, Georgia

Synonym. *P. trifoliata* var. *mollis* Torr. & Gray. **Other common names.** wafer-ash, hoptree, woolly common hoptree.

Growth habit, occurrence, and use. Hoptree— Ptelea trifolia L.—is a shrub or small tree up to 7.5 m tall with some value for wildlife, shelterbelt, and environmental plantings. It occurs from Connecticut and New York to southern Ontario, central Michigan, and eastern Kansas; south to Texas; and east to northern Florida (Little 1953). The shrub is distributed primarily along waterways in moist forests and successfully colonized sand dunes along Lake Michigan (McLeod and Murphy 1977a). In Canada, common hoptree occurs primarily in sand on the windward side of beaches along Lake Erie (Ambrose and others 1985). Hoptree propagates sexually through seed germination on adverse beach sites because 93% of annual precipitation occurs during the growing season. The species has been cultivated since 1724 (Rehder 1940).

Flowering and fruiting. Common hoptree is an obligate entomophilous, polygamo-dioecious plant. Sex ratios are skewed toward maleness, with a 60 to 40 ratio in a population (Ambrose and others 1985).

The white flowers bloom from April in the Carolinas (Fernald 1950; Radford and others 1964) to July in the North (Fernald 1950). Flowers are formed on terminal cymes with 2 ovaries, 2 stigmas, and 3 to 5 stamens (McLeod and Murphy 1977a; Radford and others 1964). Male flowers produce copious amounts of pollen grains; whereas underdeveloped staminodes of females flowers produce no pollen (Ambrose and others 1985).

Male plants have 3.7 times the amount of floral tissue for reproduction as do female plants, as determined by floral area (Ambrose and others 1985). Despite that, there is a slight (but not significant) skewness toward female flower preference by insects (Ambrose and others 1985).

In southern Ontario, over 102 insects from nearly 40 families visited hoptree plants. Hoptree was found to be the primary host for the rare giant swallowtail— Paptho creshontes Cramer (Ambrose and others 1985). Insect pollinators show little preference between female and male plants.

Fruits are reddish brown, orbicular, 2-seeded samaras (figures 1 and 2) that ripen from June to November (Rehder 1940) and may persist until spring (Van Dersal 1938). The seedcoat is composed of a black, crisp outer layer with a thin, brown membranous inner layer (Ambrose and others 1985). The samara is 1.5 to 2.5 cm broad and weighs from 0.026 to 0.067 g (Radford and others 1964). Most fruits only contain 1 seed, but 10% of them may contain 2 seeds. Hoptree is an abundant seeder and the samaras are dispersed by wind. Annual fruit production is about 300,000 samaras per hectare. The reniform seeds are 6.4 mm long, 2.3 wide, and weigh from 0.007 to 0.012 g (McLeod and Murphy 1977a). The embryo is completely embedded in endosperm tissue.

Figure I— Ptelea trifoliata, common hoptree: fruit (samara).


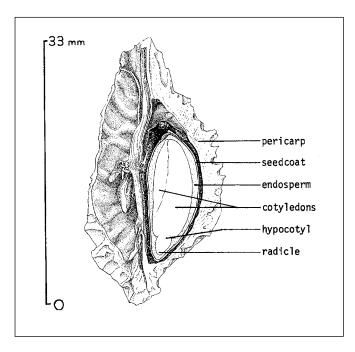


Figure 2— *Ptelea trifoliata*, common hoptree: longitudinal section through a samara.



Collection and storage of seeds. The ripe samaras may be picked from September to November. They may require a few days of drying if they are to be stored. Because samara tissue inhibits germination, removal is recommended (McLeod and Murphy 1977b). In 5 samples, the number of samaras ranged from 19,850 to 39,700/kg (9,000 to 18,000/lb) and averaged 26,500/kg (12,000/lb). About 97% of the fruits contain sound seeds.

The seeds are apparently orthodox in storage behavior—if stored in sealed containers at 5 °C, common hoptree seeds will retain most of their viability for at least 16 months. Seedlot viability determined by the 2,3,5-triphyenyl tetrazolium chloride test was over 90% after 220 days of storage at room temperature and remained over 95% during monthly checks while the seeds were being stratified (McLeod and Murphy 1977b). Viability remained at 90% when seeds were subjected to lower temperatures during germination; higher than optimum temperatures reduced viability to 45% (McLeod and Murphy 1977b).

Germination tests. Hoptree seeds have numerous barriers to germination. No germination resulted from whole fruits, punctured fruits, or whole seeds that were left unstratified (McLeod and Murphy 1977b). Unstratified embryos develop into physiological dwarfs with very short internodes and a low-vigor radicle, suggesting embryo dormancy. Excising the embryo yielded 39.5% germination; removing the seedcoat, 17%; and removing the endosperm covering

the radicle, 25% (McLeod and Murphy 1977b). Endosperm tissue is a barrier to radicle elongation, not a dormancy mechanism.

Leachates of fruit parts, diluted 50, 20, 10, and 4%, applied to embryos inhibited development. Of embryos exposed to 5 ml of leachate, only 9% of those exposed to seedcoat leachate germinated; 33% to samara leachate; 45% to endosperm leachate; and 58% to no leachate (McLeod and Murphy 1977b). Stratification negated the effect of the samara leachate on embryo germination (92%) versus the control values (100%).

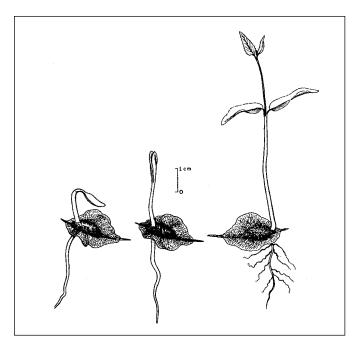
Seeds must be stratified to germinate. Artificial stratification (3 °C) is only successful when the samara is removed. Seed germination of intact fruit was 6% after 211 days of cold stratification; without the samara the germination jumped to 81% after 181 days of stratification (McLeod and Murphy 1977b). During natural stratification, decomposition of the samara is 3 times that resulting from cold-room stratification. Under natural stratification, the samaras were 71% half-decomposed in 150 days compared to the negligible degradation resulting from artificial stratification (McLeod and Murphy 1977b).

Maximum laboratory germination (72%) occurred when temperature fluctuated between 16 and 22 °C; germination of 60% was the best constant temperature (17 °C) value (McLeod and Murphy 1977b). Germination of imbibed seeds exposed to 4 hours daily of 40 °C temperatures was reduced from 45% after 1 week down to 0% after 4 weeks of exposure (McLeod and Murphy 1977b). Germination tests can be made in sand flats at temperatures alternated diurnally from 25 to 10 °C. Germinative capacity in 6 tests ranged from 10 to 91% but averaged only 28% (Brinkman and Schlesinger 1974).

Germination is epigeal (figure 3). In imbibed seeds, it takes 5 to 20 days for the hypocotyl to emerge in the field. Root extension occurred over the 10 weeks following radicle emergence, with 65% completed in 4 weeks and growth about 11 cm long (McLleod and Murphy 1977b).

Nursery practice. Seed should be either fall-sown or stratified over most of the winter and sown in the spring. Seedlots of cultivar 'Aurea' sown immediately after collection germinated 47%; those seeds subjected to 2 to 3 months of cold stratification and then sown germinated 100% (Dirr and Heuser 1987). If seeds are sown in the fall, the seedbeds should be mulched to reduce effects of freezing and thawing. When seeds were buried 4 cm (1 $^{1}/_{2}$ in) deep, over twothirds never emerged from the ground after germination (McLeod and Murphy 1977b). Some of the seedlings have yellow foliage color (Dirr and Heuser 1987). Propagation also is possible by layering, grafting, or budding.

Figure 3—Ptelea trifoliata, common hoptree: seedling development at 1, 2, and 10 days after germination.



References

- Ambrose JD, Kevan PG, Gadawski RM. 1985. Hoptree (Ptelea trifoliata) in Canada: population and reproductive biology of a rare species. Canadian Journal of Botany 63: 1928-1935.
- Brinkman KA, Schlesinger RC. 1974. Ptelea trifoliata, common hoptree. In: Schopmeyer CS, tech. coord. Seeds of woody plants in the United States. Agric. Handbk. 450. Washington, DC: ÚSDA Forest Service:
- Dirr MA, Heuser Jr CW. 1987. The reference manual of woody plant propagation: from seed to tissue culture. Athens, GA: Varsity Press. 239 p. Fernald ML, 1950. Gray's manual of botany. 8th ed. New York: American
- Book Co. 1632 p. Little EL Jr. 1953. Checklist of native and naturalized trees of the United States (including Alaska). Agric. Handbk. 41. Washington, DC: USDA
- Forest Service. 472 p.
 McLeod KW, Murphy PG. 1977a. Establishment of *Ptelea trifoliata* on Lake Michigan sand dunes. American Midland Naturalist 97(2): 350-362.
- McLeod KW, Murphy PG. 1977b. Germination ecology of Ptelea trifoliata.
- American Midland Naturalist 97(2): 363–372.
 Radford AE, Ahles HE, Bell CR. 1964. Guide to the vascular flora of the Carolinas. Chapel Hill: University of North Carolina Book Exchange.
- Rehder A. 1940. Manual of cultivated trees and shrubs hardy in North
- America. New York: Macmillan. 996 p.
 Van Dersal WR. 1938. Native woody plants of the United States: their erosion-control and wildlife values. Misc. Pub. 303. Washington, DC: USDA.

Fabaceae—Pea family

Pterocarpus Linn.

padauk, narra

John K. Francis

Dr. Francis is a research forester at the USDA Forest Service's International Institute of Tropical Forestry, Río Piedras, Puerto

Growth habit, occurrence, and use. Although there are several *Pterocarpus* species scattered throughout the tropics, only Burma *padauk* (*P. macrocarpus* Kurz) and India *padauk* (*P. indicus* Willd.), also called *narra* or Burmese rosewood, are commonly planted. Both are large trees that produce reasonably long and straight boles in closed stands but develop short boles and spreading crowns when open-grown. Older trees have moderate buttresses and large roots that run along the surface of wet or clayey soil. Both have lush, green foliage and cast a moderately dense shade. Both have naturalized in Puerto Rico but spread very slowly.

Burma padauk is native to upland areas in Myanmar, Thailand, Kampuchea, and Vietnam (Francis 1989). Because of its annual yellow floral display and pleasing foliage and form, this species has become a very popular ornamental and shade tree in Puerto Rico, Florida, and the U.S. Virgin Islands (Francis 1989). It has naturalized in (at least) Puerto Rico (Francis and Liogier 1991). Burma padauk is quite at home in frost-free areas that receive from 1,000 to 2,000 mm of mean annual precipitation.

India padauk is native to the Andaman Islands (India), Malaysia, Indonesia, and the Philippines (Little and Wadsworth 1964). Although it has virtually the same form, foliage, and floral display as the Burma padauk, India padauk requires somewhat higher rainfall (above 1,500 mm/year) (Troup 1921). It has been planted for reforestation in Hawaii (Neal 1965) and in forestry trials in Puerto Rico.

Both species have good forestry potential. They tolerate a wide range of soil types and can be planted in cleared sites or small forest openings. The wood of both species varies from yellow to dark red; the rich colors and figures are highly prized for furniture and decorative uses (Chudnoff 1984). Even the lower grades of wood are useful for posts, ship timbers, and construction because of their resistance to termites and rot (Hundley 1956; Rendle 1970).

Flowering and fruiting. The sweet-scented flowers are produced copiously in panicles and racemes. Individual flowers are about 1.6 cm across. They are pollinated by honey bees (Apis mellifera L.) and other insects. Fruits mature about 6 months after flowering and fall off the tree gradually over several months. Padauk fruits are lenticularshaped legumes with a flat wing that circles its edge (figure 1). The straw-colored to light brown legumes of India padauk are generally 3 to 4 cm across and the light brown legumes of Burma padauk measure 4.5 to 7.5 cm across (Little and Wadsworth 1964; Little and others 1974). However, considerable variation in size occurs between the legumes of individual trees and tress from various sources within both species. Legume production usually begins in open-grown trees between 5 and 10 years of age. Large trees produce about 35 liters (1 bu) or more of legumes annually.

Collection, cleaning, and storage. At maturity, the legumes dry and turn from greenish yellow to straw colored or light brown. Seed-bearing branches can be clipped with pruning poles if the need for legumes is urgent. Because the legumes and their seeds do not deteriorate for several months after falling, it is more efficient to wait until most of the crop has fallen and pick up the legumes from the ground. A sample of air-dried legumes of Burma padauk grown in Puerto Rico yielded 1,067 legumes/kg (485/lb) (Francis 1989). The legumes of India padauk (source unknown) were reported to yield 1,200 to 1,300 legumes/kg (545 to 590/lb) (MacDicken and Brewbaker 1984). The seeds of padauk are fragile (figure 2) and the legumes are tough, making extraction impossible mechanically and difficult by hand. A sample of legumes of Burma padauk from Puerto Rico yielded an average of 2.6 seeds/legume (Francis 1989); shelled seeds averaged 11,500/kg (5,200/lb) (Francis and Rodríguez 1993). Padauk seeds are normally stored and planted in the legumes. Air-dried seeds in their legumes will still germinate after 1 year of storage in plastic bags at room temperature. The effect of refrigeration is unknown but probably beneficial.

Figure I—Pterocarpus macrocarpus, Burma padauk: legumes and seeds (**top right**).


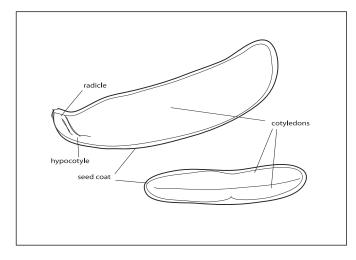


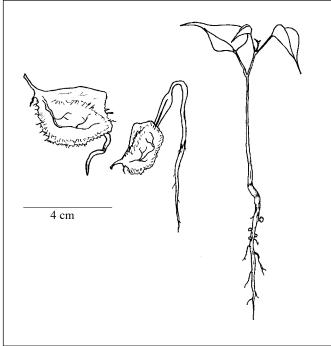
Figure 2—*Pterocarpus macrocarpus*, Burma padauk: longitudinal sections of seeds.



Germination. The first seeds germinate within and begin to grow through the legumes about 1 to 2 weeks after planting. The remaining seeds continue germinating for several weeks thereafter. Often 2 or 3 seedlings emerge from each legume. Germination is epigeal (figure 3). In a comparison of the germination of shelled seeds to seeds within legumes in Puerto Rico, shelled seeds germinated in 5 days and gave 70% germination within 2 weeks. Unshelled legumes did not begin germination for 11 days and only 64 seedlings/100 legumes emerged within 2 months. However, effective yield was only about two-thirds this amount because about half the seedlings occurred in multiples and only 1 germinant/legume can produce a plantable seedling. In Burma, shelled seeds gave 80 to 90% germination.

Moreover, seeds from 1-year-old legumes collected from the

Figure 3—*Pterocarpus macrocarpus*, Burma padauk: germinating seed showing seedling development.



ground germinated better than new seeds collected from the tree (Hundley 1956). Seeds from Burma padauk germinated well (around 80% over a wide temperature range; the best temperature regime seemed to be about 30 °C day and 25 °C night (Liengsiri and Hellum 1988).

Nursery practice. The use of shelled seeds would be recommended, except that they are so difficult to extract. The use of seeds in the legumes requires thinning the plants soon after germination to remove multiples. When true leaves have developed, seedlings are transplanted from the germination bed to bags filled with a potting mixture. After growing under light shade for a few months, the seedlings reach about 0.5 m (1.6 ft) in height and are ready for outplanting (Francis 1989). In Burma, seedlings in plantations grow to 0.6 to 1.2 m (2 to 4 ft) the first year and 1.2 to 2.1 m (4 to 7 ft) the second (Hundley 1956). Thirty planted trees in a small forest plantation in Puerto Rico (situated on clay soil over porous limestone) averaged 1.3 m tall at 14 months after outplanting (Francis 1989). Seedlings intended for ornamental use are often grown in 12- to 20-liter (3- to 5gal-size) plastic pots until they reach 2 to 3 m (6.5 to 7.5 ft) in height before outplanting. In the Philippines, branch cuttings of India padauk about 8 cm (3 in) in diameter are rooted after hormone treatment to produce "instant trees" (Dalmacio and others 1978).

References

- Chudnoff M. 1984. Tropical timbers of the world. Agric. Handbk. 607. Washington, DC: USDA Forest Service. 464 p.
- Dalmacio MV, Crizaldo EN, Narra I. 1978. Production of "instant trees." Silvitrop Philippine Forestry Journal 3(1): 55–62.
- Francis JK. 1989. Pterocarpus macrocarpus Kurz, Burma padauk, pradu. Res. Note SO-ITF-SM-19. New Orleans: USDA Forest Service, Southern Forest Experiment Station. 4 p.
- Francis JK, Liogier HA. 1991. Naturalized exotic tree species in Puerto Rico. Gen. Tech. Rep. SO-82. New Orleans: USDA Forest Service, Southern Forest Experiment Station. 12 p.
- Forest Experiment Station. 12 p.
 Francis JK, Rodríguez A. 1993. Seeds of Puerto Rican trees and shrubs: second installment. Res. Note SO-374. New Orleans: USDA Forest Service, Southern Forest Experiment Station. 5 p.
- Hundley HG. 1956. Padauk, Pterocarpus macrocarpus Kurz. Burma Forester 7(1): 6–38.

- Liengsiri C, Hellum AK. 1988. Effects of temperature on seed germination in *Pterocarpus macrocarpus*. Journal of Seed Technology 12(1): 66–75.
- Little EL Jr, Wadsworth FH. 1964. Common trees of Puerto Rico and the Virgin Islands. Agric. Handbk. 249. Washington, DC: USDA Forest Service. 548 p.
- Little EL Jr, Woodbury RO, Wadsworth FH. 1974. Trees of Puerto Rico and the Virgin Islands. Agric. Handbk. 449. Washington, DC: USDA Forest Service. 1024 p.
- MacDicken KG, Brewbaker JL. 1984. Descriptive summaries of economically important nitrogen fixing trees. Nitrogen Fixing Tree Research Reports 2: 46–54.
- Neal MC. 1965. In gardens of Hawaii. Spec. Pub. 50. Honolulu: Bishop Museum Press. 924 p.
- Rendle BJ. 1970. World timber: Volume 3, Asia, Australia, and New Zealand.
- London: Ernest Benn Ltd. 175 p. Troup RS. 1921. The silviculture of Indian trees, Volume 1. Oxford: Clarendon Press. 336 p.

Rosaceae—Rose family

Purshia DC. ex Poir.

bitterbrush, cliffrose

D. Terrance Booth, Susan E. Meyer, and Nancy L. Shaw

Dr. Booth is a rangeland scientist at the USDA Agricultural Research Service's High Plains Grasslands Research Station, Cheyenne, Wyoming; Dr. Meyer is a research ecologist at the USDA Forest Service's Rocky Mountain Research Station, Shrub Sciences Laboratory, Provo, Utah; Dr. Shaw is a research botanist at the USDA Forest Service's Rocky Mountain Research Station,

Forestry Sciences Laboratory, Boise, Idaho

Growth habit, occurrence, and use. The bitterbrush genus—Purshia—as presently circumscribed comprises 8 species of decumbent to arborescent shrubs of interior western North America. Three are common in the United States (table 1). The type species—antelope bitterbrush—has an essentially northern distribution, whereas cliffrose has an essentially southern distribution, and desert bitterbrush occurs in parts of the geographic area where the other 2 species have overlapping distributions. Cliffrose, along with the 5 Mexican species of the genus, has been traditionally referred to the genus Cowania D. Don. Cliffrose regularly forms hybrids with antelope bitterbrush, and desert bitterbrush could be interpreted as a stabilized hybrid between these species (Stutz and Thomas 1964). In fact, molecular genetics work by Jabbes (2000) indicates that Purshia was derived from *Cowania*. We follow Welsh and others (1987) in treating the group as congeneric under the name *Purshia*.

Members of the genus are erect, spreading or decumbent, freely branched shrubs up to 6 m in height. They have small, alternate, simple, apically lobed leaves that may be evergreen (cliffrose) to winter deciduous (antelope bitterbrush). Layering forms of bitterbrush (principally antelope bitterbrush) may resprout after fire, but erect forms are usually not fire tolerant. Because of their interesting habits, attractive foliage, and showy flowers, bitterbrush species

have potential as ornamentals in low-maintenance landscapes.

Bitterbrush species are hardy and drought tolerant. Antelope bitterbrush occurs mainly on well-drained soils over a wide elevational range and is often a principal component of mixed shrub, pinyon-juniper, ponderosa pine, and sometimes lodgepole pine communities, where it is notable as a nurse plant for conifer seedlings (Geier-Hayes 1987; McArthur and others 1983; Nord 1965; Tew 1983). It is valued as a high-protein browse for domestic and wild ungulates, being especially important on winter ranges (Bishop and others 2001; Scholten 1983). It also supplies high-quality forage during spring and summer months (Austin and Urness 1983; Ngugi and others 1992). Cliffrose grows primarily on rocky sites in blackbrush-joshua tree woodland, sagebrush-grassland, piñyon-juniper woodland, mountain brush, and ponderosa pine communities, sometimes forming extensive stands on south-facing ridge slopes (McArthur and others 1983). It is also an important browse species, especially for mule deer (Odocoileus hemionus) (Plummer and others 1968). Desert bitterbrush is a component of blackbrush, chaparral, and piñyon-juniper communities.

The bitterbrush species form actinorhizal root nodules that fix nitrogen when soil water is adequate (Bond 1976;

| Scientific name & synonym(s) | Common name | Geographic distribution |
|--|----------------------|--|
| P. glandulosa Curran P. tridentata var. glandulosa (Curran) M.E. Jones | desert bitterbrush | SW Utah, S Nevada, & S California |
| P. mexicana (D. Don) Henrickson Cowania mexicana D. Don | cliffrose | S Colorado W through Utah to S California & S to New Mexico, Arizona, Sonora, & Chihuahua |
| P. tridentata (Pursh) DC. | antelope bitterbrush | British Columbia to W Montana, S to New Mexico, California, & N Arizona |

Kyle and Righetti 1996; Nelson 1983; Righetti and others 1983). They readily function as pioneer species that colonize harsh, steep disturbances and have been used extensively in revegetation and disturbed-land reclamation. An ethanol extract of antelope bitterbrush aerial stems was found to inhibit reverse transcriptase of HIV-1 and to contain the cyanoglucosides pushianin and menisdaurin (Nakanishi and others 1994). Unfortunately, the cyanoglucosides lacked the inhibitory activity of the original extract. Cliffrose has also been examined for beneficial secondary products (Hideyuki and others 1995; Ito and others 1999). Specific populations of antelope bitterbrush with distinctive attributes are recognized and are commercially harvested and sold, although to date only two ('Lassen' and 'Maybell') have been formally named (Davis and others 2002; Shaw and Monsen 1995).

Flowering and fruiting. Most of the medium to large, perfect, cream to sulfur yellow flowers of this genus appear during the first flush of flowering in April, May, or June, depending on elevation. In areas where they co-occur, antelope bitterbrush usually flowers 2 to 3 weeks before cliffrose. The flowers are borne on lateral spurs of the previous year's wood (Shaw and Monsen 1983). In cliffrose, summer rains may induce later flowering on current-year leaders, but these flowers rarely set good seeds (Alexander and others 1974). The flowers have a sweet fragrance and are primarily insect-pollinated. Each has 5 sepals, 5 separate petals, numerous stamens, and 1 to 10 pistils borne within a hypanthium. Flowers of antelope and desert bitterbrushes usually contain a single pistil with a relatively short, nonplumose style, whereas those of cliffrose contain multiple pistils. The pistils develop into single-seeded achenes with papery pericarps. In cliffrose the achenes are tipped with persistent) plumose styles, 22 to 50 mm (1 to 2 in) in length, that give the plants a feathery appearance in fruit.


The main fruit crop ripens from June through August, depending on species and elevation. Plants begin to bear seeds as early as 5 years of age. At least some fruits are produced in most years, and abundant seedcrops are produced on average every 2 to 3 years (Alexander and others 1974; Deitschman and others 1974). Cliffrose seeds (figure 1) are apparently dispersed principally by wind (Alexander and others 1974). Scatter-hoarding rodents such as chipmunks (*Tamias* spp.), disperse bitterbrush seeds (figure 2) and seedlings from rodent caches appear to account for nearly all (99%) natural recruitment as survivors from seedling clumps containing 2 to >100 individuals (Evans and others 1983; Vander Wall 1994).

Seed collection, cleaning, and storage. Bitterbrush plants produce more leader growth in favorable water years,

Figure I—Purshia, mexicana, cliffrose: achenes:



Figure 2—*Purshia*, bitterbrush: achenes (**left**) and cleaned seeds (**right**) of *P. glandulosa*, desert bitterbrush (**top**) and



and leader length is an indicator of the potential for seed production the following year (McCarty and Price 1942; Young and Young 1986). Fruits may be hand-stripped or beaten into hoppers or other containers when fully ripe; harvesters should take care to protect themselves from the fiberglass-like style hairs in the case of cliffrose. The window of opportunity is quite narrow, as ripe fruits are easily detached by wind and do not persist long on the plant, making close monitoring during ripening advisable. Plants in draws and other areas protected from wind may retain their seeds longer. Maturation dates for antelope bitterbrush have been predicted with reasonable accuracy using elevational and latitudinal predictors (Nord 1965). Well-timed harvests of antelope bitterbrush average 168 to 224 kg/ha (150 to 200 lb/acre) but may range up to 560 kg/ha (500 lb/acre) (Nord 1965). Fill percentages are usually high, although insects or drought stress during filling can damage the crop (Shaw and Monsen 1983). Krannitz (1997a) reported the variation in seed weight from 240 bitterbrush plants representing 10 sites in the southern Okanagan Valley of Canada varied from 5 to 46 mg/seed with the population being skewed toward the small seeds. The representative weights given in table 2 are of cleaned seeds (the smaller fraction is removed in cleaning). Krannitz also found that larger seeds had greater concentrations of nitrogen than smaller seeds and that shrubs that had been browsed most intensively the winter before seed-set had seeds with greater concentrations of magnesium (Krannitz 1997b).

A seed cleaner or barley de-bearder may be used to break the styles from cliffrose achenes and to remove the papery pericarps of bitterbrush species. The achenes (cliffrose) or seeds (bitterbrush species) may be separated from the inert material—which usually comprises from onethird (antelope bitterbrush) to two-thirds (cliffrose) of the total weight—using a fanning mill (Alexander and others 1974; Giunta and others 1978). In cliffrose, the achene is considered the seed unit, as the seed is held tightly within the pericarp and cannot be threshed out without damage. In bitterbrush species, the seeds are easily threshed free of their papery pericarps, and the seed unit is the seed itself. If properly dried (<10% moisture content), seeds of bitterbrush species can be warehouse-stored for 5 to 7 years (Belcher 1985) or even up to 15 years without losing viability (Stevens and others 1981).

Germination and seed testing. Bitterbrush and cliffrose seeds are mostly dormant but the inhibiting mechanism(s) is not understood (Booth 1999; Booth and Sowa 2001; Dreyer and Trousdale 1978; Meyer 1989; Meyer and Monsen 1989; Young and Evans 1976, 1981). Moist chilling is preferred for breaking dormancy (table 3). Although some collections are less dormant than others are—as indicated by germination percentages for untreated or partially treated seeds (table 3) (Booth 1999; Meyer and Monsen 1989)—there is no obvious relationship between collection site and chilling requirement (Meyer and Monsen 1989). Dormancy might be affected by high seed temperature (30 °C) while in the dry state (Meyer 1989) and is certainly affected by imbibition temperature (Booth 1999; Meyer 1989).

Young and Evans (1981) reported the required chilling period was shorter at 5 °C, than at 2 °C for all 3 species, and that adequately chilled seeds could germinate over a wide range of temperatures. A 28- to 30-day chill at 1 to 3 °C is highly recommended (AOSA 1993; Belcher 1985; Booth 1999; Meyer 1989) followed by post-chill incubation at 15 °C (10/20 °C for cliffrose). Desert bitterbrush needs only 14 days of chilling (Belcher 1985). Germination of antelope bitterbrush seeds can be facilitated by 24 hours of soaking in cold (2 °C) water prior to moist chilling, but soaking in

| | N | l ean | R: | ange |
|---------------|---------|--------------|-----------------|---------------|
| Species | Лeg | /b | Лeg | /b |
| P. glandulosa | 50,850 | 26,540 | 45,000–90,000 | 20,300-40,900 |
| P. mexicana | 129,000 | 58,600 | 108,000-210,000 | 49,000-95,000 |
| P. tridentata | 35,000 | 15,750 | 29,000-51,000 | 13,400-23,200 |

| | | | Mean pe | ercentage of | initially vi | able seeds | | |
|---------------|----|------|---------|--------------|--------------|------------|-------|------------|
| Species | 0 | 2 wk | 4 wk | 6 wk | 8 wk | I0 wk | I2 wk | Samples |
| P. glandulosa | _ | _ | _ | 93 | _ | _ | 100 | I * |
| | 10 | 56 | 81 | 100 | 65 | _ | 32 | 1† |
| P. mexicana | 6 | 33 | 83 | 94 | 100 | _ | _ | 6 |
| | 6 | 64 | 91 | 100 | 32 | _ | 19 | I† |
| P. tridentata | 2 | 43 | 88 | 98 | 100 | _ | _ | 13 |
| | 13 | 60 | 100 | 100 | 36 | _ | 37 | I† |

Sources: Deitschman and others (1974), Meyer (2002), Meyer and Monsen (1989), Young and Evans (1981).

Note: Values are expressed as percentage of initially viable seeds after moist chilling at to 2 °C for 0 to 12 weeks followed by incubation at 15 °C or 10/20 °C for 4 weeks.

st These seeds were chilled at 3 to 5 $^{\circ}$ C and germination was scored during chilling.

[†] Decrease in germination percentage after 6 weeks was due to seed mortality during the test.

warm water (>10 °C), or holding imbibed seeds at warm temperatures, decreases seedling vigor and increases pregermination seed-weight loss (Booth 1999; Booth and Sowa 2001). Longer, colder chilling periods (28 days, 2 °C vs 14 days, 5 °C) increases seedling vigor (Booth 1999; Booth and Morgan 1993). Recommended germination test periods are 28 days for antelope bitterbrush and cliffrose (AOSA 1993).

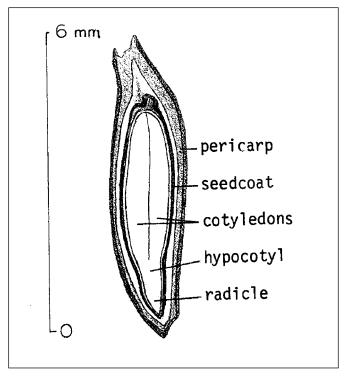
Soaking seeds in hydrogen peroxide (Everett and Meeuwig 1975) or a 1 to 3% solution of thiourea (Pearson 1957; Young and Evans 1981) will induce germination but these methods have not proven useful for field plantings. Booth (1999) found thiourea-treated seeds to have the lowest seedling vigor among 8 dormancy-breaking treatments and attributed the lower vigor to residual dormancy and to weight loss resulting from accelerated respiration (Booth 1999; Booth and Sowa 2001).

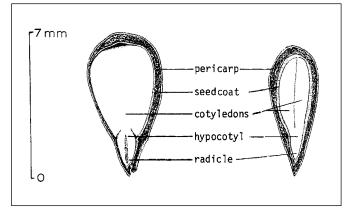
Tetrazolium (TZ) staining is acceptable for evaluating seed quality of bitterbrush (AOSA 1993; Weber and Weisner 1980). Meyer (2002) found no significant difference between TZ viability estimates and germination perentages after 8 weeks of chilling for either cliffrose or antelope bitterbrush. For TZ viability testing, seeds should be clipped at the cotyledon end (figure 3) and soaked in water for 6 to 24 hours. Then, the embryos can be popped-out of the cut end by gentle finger pressure and immersed in 1% TZ solution for 4 to 12 hours at room temperature before evaluation. Cliffrose must be soaked longer than bitterbrush before the embryos can be popped out.

Field seeding and nursery practice. Bitterbrush species are generally sown in fall or early winter in a mixture with other shrubs and forbs. They are used in upper sagebrush, piñyon-juniper woodlands, and mountain brush vegetation types to improve degraded wildlife habitat or revegetate bare roadcuts, gullies, south slopes, and other difficult sites (Alexander and others 1974). Because of the chilling requirement, spring-seeding should be avoided. Seeds may be drilled at a depth of 6 to $12 \text{ mm} (\frac{1}{4} \text{ to } \frac{1}{2} \text{ in})$ or deeper. Deeper seeding may provide some protection from rodent depredation, which can be a serious problem (Alexander and others 1974; Evans and others 1983; Vander Wall 1994). Seeding in late fall or early winter, when rodents are less active, may also alleviate this problem.

Broadcast-seeding is generally unsuccessful unless provision is made for covering the seeds. Aerial seeding is not recommended. The seedlings do not compete well with weedy annual grasses such as red brome (*Bromus rubens* L.) and cheatgrass (*B. tectorum* L.), or with heavy stands of perennial grasses. They are sensitive to frost and drought during establishment (Plummer and others 1968). Recommended (drill) seeding rates for cliffrose are 5 to 10% of the shrub mix at 8 to 10 kg/ha (7 to 9 lb/ac) (Alexander

Figure 3—*Purshia*: longitudinal section of *P. mexicana*, cliffrose (**top**) and *P. tridentata*, antelope bitterbrush (**bottom**).





and others 1974; Plummer and others 1968) and 16 to 65 seeds/m (5 to 20 seeds/ft) for bitterbrush. The higher rates are advisable for both species when seeding in crust-forming soils. The most effective method of seeding large areas in conjunction with chaining is with a seed dribbler that drops seeds in front of the bulldozers pulling the chain.

Hand-planting into scalped sites with a tool such as a cased-hole punch planter can be very effective on a small scale (Booth 1995). The purpose of scalping is to control herbaceous competition within a half-meter (1 $^{1}/_{2}$ -ft) radius of the planting spots. Treating seeds with fungicide, planting seeds in groups, and planting with vermiculite to aid in moisture retention have all improved emergence and establishment of antelope bitterbrush (Booth 1980; Evans and

others 1983; Ferguson and Basile 1967). Good emergence depends on adequate snowcover (Young and others 1993).

Bitterbrush species are readily grown as bareroot or container stock, and outplanting may succeed where direct seeding has failed (Alexander and others 1974). Care must be taken to lift or transplant stock only when the plants are hardened or dormant, as survival of actively growing plants is generally low (Landis and Simonich 1984; Shaw 1984). Plants are easier to handle and have higher survival rates if allowed to reach sufficient size before field transplanting. One-year-old bareroot stock or container seedlings 16 to 20

weeks of age are usually large enough (Alexander and others 1974; Shaw 1984). On more level terrain, a conventional tree-planter may be used (Alexander and others 1974). Transplanting should be carried out at a time and in such a way as to assure that the transplants will have adequate moisture for root development for 4 to 6 weeks after planting. This may be accomplished by planting in very early spring or by watering at the time of planting. Fall-planted seedlings may require supplemental watering. Controlling competition from weedy annual or perennial grasses before planting will enhance survival and first-season growth.

References

- Alexander RR, Jorgensen K, Plummer AP. 1974. *Cowania mexicana* var. stansburiana (Torr.) Jeps., cliffrose. In: Schopmeyer CS, tech. coord. Seeds of woody plants in the United States. Agric. Handbk. 450. Washington, DC: USDA Forest Service: 353–355.
- AOSA [Association of Official Seed Analysts]. 1993. Rules for testing seeds. Journal of Seed Technology 16(3): 1–113.
- Austin DD, Urness PJ. 1983. Summer use of bitterbrush rangelands by mule deer. In:Tiedemann AR, Johnson KL, comps. Proceedings, Research and Management of Bitterbrush and Cliffrose in Western North America; 1982 May 13–15; Salt Lake City. Gen. Tech. Rep. INT-152. Ogden, UT: USDA Forest Service, Intermountain Forest and Range Experiment Station: 203–212.
- Belcher E. 1985. Handbook on seeds of browse-shrubs and forbs Tech. Pub. R8-8. Atlanta: USDA Forest Service, Southern Region. 246 p.
- Bishop CJ, Garton EO, Unsworth JW. 2001. Bitterbrush and cheatgrass quality on 3 southwest Idaho winter ranges. Journal of Range Management 54:595-602.
- Bond G. 1976. Observations on the root nodules of *Purshia tridentata*. Proceedings of the Royal Society of London (Series B) 192: 127–135.
- Booth DT. 1980. Emergence of bitterbrush seedlings on land disturbed by phosphate mining, Journal of Range Management 33: 439–441.
- Booth DT. 1995. Cased-hole punch seeder: a tool for increasing plant diversity. In: Abstracts, 48th Annual Meeting. Denver: Society for Range Management: 8.
- Booth DT. 1999. Imbibition temperatures affect bitterbrush seed dormancy and seedling vigor. Journal of Arid Environments 48: 35–39.
- Booth DT, Morgan DR. 1993. Post-germination growth related to time-to-germination for four woody plants. Journal of Seed Technology 16: 30–38
- Booth DT, Sowa S. 2001. Respiration in dormant and non-dormant bitterbrush seeds. Journal of Arid Environments 43: 91–101.
- Davis KM, Englert JM, Kujawski JL. 2002. Improved conservation plant materials released by NRCD and cooperators through September 2002. Beltsville, MD: USDA Agricultural Research Service. 57 p.
- Deitschman GH, Jorgensen KR, Plummer AP. 1974. Purshia, bitterbrush. In: Schopmeyer CS, tech. coord. Seeds of woody plants in the United States. Agric. Handbk. 450. Washington DC: USDA Forest Service: 686–688.
- Dreyer DL and Trousdale EK. 1978. Cucurbitacins in *Purshia tridentata*. Phytochemistry 17:325-326.
- Evans RA, Young JA, Cluff GJ, McAdoo JK. 1983. Dynamics of antelope bitterbrush seed caches. In:Tiedemann AR, Johnson KL, comps. Proceedings, Research and Management of Bitterbrush and Cliffrose in Western North America. 1982 May 13–15; Salt Lake City. Gen. Tech. Rep. INT-152. Ogden, UT: USDA Forest Service, Intermountain Forest and Range Experiment Station: 195–202.

- Everett RL, Meeuwig RO. 1975. Hydrogen peroxide and thiourea treatment of bitterbrush seed. Res. Note 196. Ogden, UT: USDA Forest Service, Intermountain Forest and Range Experiment Station. 6 p.
- Ferguson RB, Basile JV. 1967. Effect of seedling numbers on bitterbrush survival. Journal of Range Management 20: 380–382.
- Geier-Hayes K. 1987. Occurrence of conifer seedlings and their microenvironments on disturbed sites in central Idaho, Res. Pap. INT-383. Ogden, UT: USDA Forest Service, Intermountain Forest and Range Experiment Station. 12 p.
- Giunta B, Stevens R, Jorgensen K, Plummer AP. 1978. Antelope bitterbrush: an important wildland shrub. Pub. 78-12. Salt Lake City: Utah State Division of Wildlife Resources. 48 p.
- Hideyuki I, Tsutomu H, Masateru M, Takashi Y, Mutsuo K, Harukuni T, Takuo O. 1995. Tannins from Cowania mexicana, and their inhibitory effects on TPA-induced EBV activation. In: Brouillard R, Jay M, Scalbert A, eds. Polyphenols 94, Paris: Institut National de la Recherche Agronomique (INRA): 419–420.
- Ito H, Miyake M, Nishitani E, Mori K, Hatano T, Okuda T, Konoshima T, Takasaki M, Kozuka M, Mukainaka T,Tokuda H, Nishino H,Yoshida T. 1999. Anti-tumor promoting activity of polyphenols from *Cowania mexicana* and *Coleogyne ramosissima*. Cancer Letters 143:5–13.
- Jabbes M. 2000. Hybridization and its evolutionary consequences in *Purshia* and *Cowania* [dissertation]. Moscow, ID: University of Idaho. 185 p.
- Krannitz PG. 1997a. Variation in magnesium and nitrogen content in seeds of antelope bitterbrush (*Purshia tridentata* (Rosaceae)). American Midland Naturalist 138: 306–321.
- Krannitz PG. 1997b. Seed weight variability of antelope bitterbrush (*Purshia tridentata*: Rosaceae). American Journal of Botany 84: 1738–1742.
- Kyle NE, Righetti TL. 1996. Observations of shoots and roots from interspecific grafted rosaceous shrubs. Journal of Range Management 49: 350–354.
- Landis TD, Simonich EJ. 1984. Producing native plants as container seedlings. In: Murphy PM, ed. The challenge of producing native plants for the Intermountain area. Gen. Tech. Rep. INT-168. Ogden, UT: USDA Forest Service, Intermountain Forest and Range Experiment Station: 16–25.
- Little EL Jr. 1979. Checklist of United States trees (native and naturalized). Agric. Handbk, 541. Washington, DC: USDA Forest Service, 375 p.
- McArthur ED, Stutz HC, Sanderson SC. 1983. Taxonomy, distribution, and cytogenetics of *Purshia*, *Cowania*, and *Fallugia* (Rosoideae, Rosaceae). In: Tiedemann AR, Johnson KL, comps. Proceedings, Research and Management of Bitterbrush and Cliffrose in Western North America; 1982 April 13–15; Salt Lake City. Gen. Tech. Rep. INT-152. Ogden, UT: USDA Forest Service, Intermountain Forest and Range Experiment Station: 4–24.

- McCarty EC, Price R. 1942. Growth and carbohydrate content of important mountain forage plants in central Utah as affected by clipping and grazing. Tech. Bull. 818. Washington, DC: USDA. 51 p.
- Meyer SE. 1989. Warm pretreatment effects on antelope bitterbrush (*Purshia tridentata*) germination response to chilling. Northwest Science 63: 146–153.
- Meyer SE. 2002. Unpublished data. Provo, UT: USDA Forest Service, Intermountain Research Station.
- Meyer SE, Monsen SB. 1989. Seed germination biology of antelope bitter-brush (*Purshia tridentata*). In: Wallace A, McArthur ED, Haferkamp MR, comps. Proceedings, Symposium on Shrub Ecophysiology and Biotechnology; 1987 June 30–July 2; Logan, UT. Gen.Tech. Rep. INT-256. Ogden, UT: USDA Forest Service, Intermountain Forest and Range Experiment Station: 147–157.
- Meyer SE, Kitchen SG, Wilson GR, Stevens R. 1988. Proposed rule for *Cowania mexicana*—cliffrose. Association of Official Seed Analysts Newsletter 63: 24–25.
- Nakanishi T, Nishi M, Somekawa M, Murata H, Mizuno M, Iinuma M, Tanaka T, Murata J. 1994. Structures of new and known cyanoglucosides from a North American plant, *Purshia tridentata* DC. Chemical Pharmaceutical Bulletin 42:2251–2255.
- Nelson DL. 1983. The occurrence and nature of *Actinorhizae* on *Cowania stansburiana* and other Rosaceae. In:Tiedemann AR, Johnson KL, comps. Proceedings, Research and Management of Bitterbrush and Cliffrose in Western North America; 1982 April 13–15; Salt Lake City. Gen. Tech. Rep. INT-152. Ogden, UT: USDA Forest Service, Intermountain Forest and Range Experiment Station: 225–239.
- Ngugi KR, Powell J, Hinds FC, Olsen RA. 1992. Range animal diet composition in southcentral Wyoming. Journal of Range Management 45: 542–545
- Nord EC. 1965. Autecology of bitterbrush in California. Ecological Monographs 35: 307–334.
- Pearson BO.1957. Bitterbrush seed dormancy broken with thiourea. Journal of Range Management 10:41–42.
- Plummer AP, Christensen DR, Monsen SB. 1968. Restoring big game range in Utah. Pub. 68-3. Salt Lake City: Utah Division of Fish and Game. 183 p.
- Righetti TL, Chard CH, Munns DN. 1983. Opportunities and approaches for enhancing nitrogen fixation in *Purshia, Cowania* and *Fallugia*. In: Tiedemann AR, Johnson KL, comps. Proceedings, Research and Management of Bitterbrush and Cliffrose in Western North America; 1982 April 13–15; Salt Lake City. Gen. Tech. Rep. INT-152. Ogden, UT: USDA Forest Service, Intermountain Forest and Range Experiment Station: 214–224.
- Sargent CS. 1965. Manual of the trees of North America (exclusive of Mexico), 2 volumes; 2nd corr. ed. New York: Dover. 934 p.
- Scholten GC. 1983. Bitterbrush management on the Boise wildllife management area. In:Tiedemann AR, Johnson KL, comps. Proceedings, Research and Management of Bitterbrush and Cliffrose in Western North America; 1982 April 13–15; Salt Lake City. Gen. Tech. Rep. INT-152. Ogden, UT: USDA Forest Service, Intermountain Forest and Range Experiment Station: 153–162.

- Shaw N. 1984. Producing bareroot seedlings of native shrubs. In: Murphy PM, ed. The challenge of producing native plants for the intermountain area. Gen. Tech. Rep. INT-168. Ogden, UT: Forest Service, Intermountain Forest and Range Experiment Station: 6–15.
- Shaw NL, Monsen SB. 1983. Phenology and growth habits of nine antelope bitterbrush, desert bitterbrush, stansbury cliffrose, and apache plume accessions. In: Tiedemann AR, Johnson KL, comps. Proceedings, Research and Management of Bitterbrush and Cliffrose in Western North America; 1982 April 13–15; Salt Lake City. Gen. Tech. Rep. INT-152. Ogden, UT: USDA Forest Service, Intermountain Forest and Range Experiment Station: 55–69.
- Shaw NL, Monsen SB. 1995. "Lassen" antelope bitterbrush. In: Roundy BA, comp. Proceedings, Wildland Shrub and Arid Land Restoration Symposium; 1993 October 19–21; Las Vegas, NV. Gen. Tech. Rep. INT-GTR-315. Ogden, UT: USDA Forest Service, Intermountain Research Station: 364–371.
- Stevens R, Jorgensen KR, Davis JN. 1981. Viability of seed from thirty-two shrub and forb species through fifteen years of warehouse storage. Great Basin Naturalist 41: 274–277.
- Stutz HC, Thomas KL. 1964. Hybridization and introgression in *Cowania* and *Purshia*. Evolution 18: 183–185.
- Tew RK. 1983. Bitterbrush distribution and habitat classification on the Boise National Forest. In: Tiedemann AR, Johnson KL, comps. Proceedings, Research and Management of Bitterbrush and Cliffrose in Western North America; 1982 April 13–15; Salt Lake City. Gen. Tech. Rep. INT-152. Ogden, UT: USDA Forest Service, Intermountain Forest and Range Experiment Station: 32–36.
- Vander Wall SB. 1994. Seed fate pathways of antelope bitterbrush: dispersal by seed-caching yellow pine chipmunks. Ecology 75: 1911–1926.
- Vines RA. 1960. Trees, shrubs, and woody vines of the Southwest. Austin: University of Texas Press. 1104 p.
- Weber GP, Weisner LE. 1980. Tetrazolium testing procedures for native shrubs and forbs, Journal of Seed Technology 5: 23–34.
- Welsh SL, Atwood ND, Higgins LC, Goodrich S. 1987. A Utah flora. Great Basin Naturalist Mem. 9. Provo, Utah: Brigham Young University Press. 894 p.
- Young JA, Evans RA. 1976. Stratification of bitterbrush seeds. Journal of Range Management 29: 421–425.
- Young JA, Evans RA. 1981. Germination of seeds of antelope bitterbrush, desert bitterbrush, and cliffrose. Washington, DC: USDA Science and Education Administration. Agric. Res. Results W-17/January 1981. 39 p.
- Young JA, Young CG. 1986. Collecting, processing, and germinating seeds of wildland plants. Portland, OR:Timber Press. 236 p.
- Young JA, Wight JR, Mowbray JE. 1993. Field stratification of antelope bitterbrush seeds. Journal of Range Management 46: 325–330.

Rosaceae—Rose family

Pyrus L. pear

Kim E. Hummer and Joseph D. Postman

Dr. Hummer is the research leader and Mr. Postman is the pear curator at the USDA Agricultural Research Service's National Clonal Germplasm Repository in Corvallis, Oregon

Growth habit, occurrence, and use. The pear genus—*Pyrus*—probably originated in the mountain regions of what is now western and southwestern China and evolved and spread eastward and westward. Throughout the world, 24 primary species are presently recognized (table 1). Pear species are not native to North or South America (Rehder 1986), although some species have naturalized here.

The common pear (*P. communis*), which is cultivated for its fruit, probably originated from complex hybridization of wild progenitors, the wild European pear, *P. korschinskyi* (synonym = *P. pyraster*), and *P. communis* var. *caucasica* in the region of the Caucasus Mountains (Westwood 2002). Fruits of the common pear are pyriform, although the fruits of its progenitors tend to be round. The astringent fruits of the snow pear and hybrids between the common pear and the snow pear have been used in Western Europe to produce the fermented cider-like beverage called "perry."

Pears have been cultivated in Asia for at least 3,000 years (Kikuchi 1946). The fruits of many pears cultivated in Asia tend to be round. Lombard and Westwood (1987) consider that the (Japanese or Chinese) sand pear was the first pear species domesticated for its edible fruit. The Ussuri pear, the other predominant Asian species, has small, round astringent fruits. Natural hybridization between these 2 wild species occurred in central China and selection for large fruited, edible types has been occurring for several thousand years.

Most modern Japanese and Korean pear cultivars are derived from the sand pear. The principle commercial pears in China are derived from 3 species—sand and Ussuri pears and the hybrid species *P*. × *bretschneideri*, which is also known as the "Chinese white pear" (Lombard and Westwood 1987; Teng and others 2002). Recent analysis of pear species using DNA markers such as simple sequence repeats (SSR) suggest that the Chinese white pear is closely related to both sand and Ussuri pears (Yamamoto and others 2002) and might be considered as a subspecies of sand pear (Teng and others 2002).

Several Asian species have fruits with the size and shape of a pea. The Japanese and Korean pea pears and the evergreen pear are considered by some to be varieties or subspecies of Callery pear (Rehder 1986; Yu 1979). The birchleaf pear has the smallest sized fruit of the pea pears.

The common pear has naturalized in the United States (Gill and Pogge 1974). The Ussuri pear, introduced from Asia about 1855, has been grown on the northern Great Plains in shelterbelt and environmental plantings and in New England. It has contributed genes for cold-hardiness and resistance to fire blight in pear breeding programs (Stushnoff and Garley 1982). Other traits inherent in this species include vigor, dense growth, attractive glossy foliage, and scarlet autumn leaf color. Pear cultivars adapted to warm winter areas have been derived from the Pashia pear of central Asia. The pendulous form of the willow-leaf pear makes it a unique ornamental landscape plant. Flowering ornamental selections of the Callery pear and the evergreen pear are widely planted as street trees in the United States. The use of the evergreen pear is limited to warm-winter areas such as California and the more southerly states. These species are often referred to as "flowering pears" in the urban landscape. The Callery pear has become naturalized in the eastern United States and is now considered a weed in some areas such as the Maryland suburbs of Washington, DC.

Pears are deciduous, rarely evergreen, sometimes thorny trees or shrubs. Their leaves are serrate, crenate, or entire; rarely lobed. The petioles are stipulate and the buds are involute, with imbricate scales.

Flowering and fruiting. Pear species are cross-compatible sexual diploids (x=17). Individual genotypes are generally self-incompatible. The perfect flowers bloom on 2-year or older spurs, between March and April in the Northern Hemisphere and appear before or with the new leaves (table 2). The inflorescence consists of 6 to 8 flowers occurring in umbel-like racemes. Petals are white, or rarely pinkish with reflexed or spreading sepals, 20 to 30 pink, red,

| Scientific name & synonym(s) | Common name(s) | Growth habit | Range & extensions |
|---|---|--------------------------------------|---|
| P. amygdaliformis Vill. P. sinaica DomCours. | almond-leaf pear | Shrub to small tree, I-2 m | Mediterranean Europe & Asia Minor |
| P. betulifolia Bunge | birch-leaf pear | Large tree, 5–6 m | Central & N China |
| R calleryana Decne. | Callery pear, pea pear, Chinese pea pear | Medium tree, 3–5 m | Central & S China |
| P. communis L. P. asiae-mediae Popov; P. balansae Decne P. boissieriana Buhse; P. elata Rubtzov P. medvendevii Rubtzov | common pear, European pear, cultivated pear | Large broad pyramidal tree, 5–6 m | W to SE Europe, Turkey; in world-wide cultivation |
| R communis ssp. caucasica (Fed.) Browicz P. caucasica Fed. | Caucasus pear | Large tree, 5–6 m | SE Europe, Greece |
| P. cordata Desv. | heart-leaf pear, Plymouth pear | Shrub to small tree, 2–3 m | SW England,W France, Spain, & Portugal |
| P. cossonii Rehder P. longipes Coss, S. Dur. | Algerian pear | Medium tree, 3–4 m | Algeria |
| P. dimorphophylla Makino P. calleryana var. dimorphophylla (Makino) Koidz | Japanese pea pear | Medium tree, 3–4 m | Japan |
| P. elaeagrifolia Pall. P. kotschyana Boiss ex Deone | elaeagnus-leaf pear | Medium tree, 3–4 m | SE Europe, Russia, & Turkey |
| P. fauriei C.K. Schneid. P. calleryana var. fauriei (Schneid.) Rehd. | Korean pea pear | Shrub to small tree, I–2 m | Korea |
| P. gharbiana Trab. | _ | Small tree, I-2 m | Morocco & W Algeria |
| P. glabra Boiss. | _ | Medium tree, 3-4 m | Iran |
| P. koehnii C.K. Schneid | evergreen pear | Small to medium tree, I–3 m | Taiwan & SE China |
| P. korshinskyi Litv. P. pyraster Burgsd. P. communis var. pyraster | wild European pear | Tree to 15 m | Afghanistan; W Russia; Central Asia |
| P. mamorensis Trab. | Mamor Mountain pear | Small tree | Morocco |
| P. nivalis Jacq. | snow pear, perry pear | Thornless medium tree, 3–4 m | W Central & S Europe |
| P. pashia BuchHam. ex D.Don P. kumaoni Decne P. varoilosa Wall ex G. Don. P. wilhelmii C. Schneid. | Pashia pear, India wild pear | Medium tree, 3–4 m | Pakistan, India, & Nepal |
| P. pseudopashia T.T. Yu | Kansu pear | Tree | NW China (Yunnan & Guizhou) |
| P. pyrifolia (Burm.f.) Nakai P. serotina Rehd. | sand pear, Japanese pear, Chinese pear | Medium to large tree, 3–5 m | China, Japan, Korea, & Taiwan |
| P. regelii Rehder P. heterophylla Regel G.Schmalh | Regel pear | Shrub or tree to I-2 m | S central Asia & Afghanistan |
| P. salicifolia Poll. | willow-leaf pear | Small tree, I-2 m | NW Iran, Armenia, Turkey, & S Russia |
| P. syriaca Boiss. | Syrian pear | Small tree, I-2 m | Middle East, SW Russia |
| P. ussuriensis Maxim.; P. lindleyi Rehd. P. ovoidea Rehd. | Ussuri[an] pear, Harbin pear, | Small to medium tree, I-3 m | Siberia, N China, Korea, Mongolia |
| P. sinensis Lindley P. xerophylla T.T. Yu | Manchurian pear | Tree | N China |

| Species | Bloom season† | Ripening season‡ |
|-----------------------------|---------------|------------------|
| P. amygdaliformis | M–ML | L |
| P. betulifolia | M-ML-L | L |
| P. calleryana | E-EM-M | L |
| P. communis (wild types) | EM-M-ML | EM-M-ML-L |
| P. communis (cultivars) | E-EM-M-ML-L | E-EM-M-ML-L |
| P. cordata ` | M-ML-L | ML–L |
| P. cossonii | M-ML-L | M–ML–L |
| P. dimorphophylla | E-M-ML | L |
| P. elaeagrifolia | EM-M-ML | ML |
| P. fauriei | EM-M-ML | ML–L |
| P. gharbiana | ML | ML |
| P. glabra | EM | M–ML |
| P. hondoensis | EM-M-ML | M-ML-L |
| P. koehnei | E-EM-M-ML | L |
| P. korshinskyi | EM-M-ML | EM-M-ML-L |
| P. mamorensis | ML | L |
| P. nivalis | ML | ML–L |
| P. pashia | E-EM-M-ML-L | L |
| P. pyrifolia (wild types) | EM-M | M-ML-L |
| P. pyrifolia (cultivars) | EM-M-ML | EM-M-ML-L |
| P. regelii | M–ML | ML |
| P. salicifolia | EM-M-ML | ML-L |
| P. syriaca | EM-M | ML–L |
| P. ussuriensis (wild types) | E–EM | EM-M-M- L |
| P. ussuriensis (cultivars) | E-EM-M | M-ML-L |

or purple anthers, 2 to 5 free styles that are closely constricted at the base, and 2 ovules per locule.

The fruit is a globose or pyriform pome with persistent or deciduous calyx. Most Asian species, with the exception of the Ussuri pear, have deciduous calyxes. The fruit of different species ranges from about 0.5 to 20 cm in length and are quite diverse (figure 1). The extracarpellary tissue, which comprises the bulk of the fruit flesh, may contain sclerenchyma, that is, stone cells. The ground-color of the fruit skin may change from green to yellow or red during maturation, and russeted lenticels may be prominent on some species. Environmental conditions, such as humidity, may cause russetting or browning of the maturing skin. The ripening season for cultivated pears in the Northern Hemisphere ranges from June through December (table 2). Fruit from some species can be eaten directly from the tree, whereas others may require a period of cold storage to ripen or soften the fruit before it can be eaten. Common pears growing wild in Russia are reported to be biennial producers (Al'benskii and Nikitin 1956).

Collection of fruits; extraction and storage of seeds.

The mature fruits can be picked from trees or some can be shaken to the ground. Seeds (figure 2) can be recovered by macerating the fruit, drying the pulp, and using a screen to extract the seeds. Small quantities of seeds can also be effectively removed by carefully transversely cutting fruit to expose the locules. Water can also be used to float immature seeds, flesh, and skin away from viable seeds, which sink. Each ripe fruit contains up to 10 smooth black (or nearly black) seeds, each with a thin layer of endosperm (Gill and Pogge 1974). The seeds can then be air-dried. Pear seed characteristics differ greatly by species (figure 3). The small-seeded species—P. gharbiana, from N. Africa, and the birch-leaf pear—contain more than 88,000 seeds/kg (40,000/lb). The largest seeded species—Regel, Syrian, and Mamor Mountain pears—contain 11,000 or fewer seeds/kg (5,000 or fewer/lb). The domesticated species contain about 22,000 to 26,000 seeds/kg (10,000 to 12,000/lb) (table 3). Pears are outcrossing species, so seedlings will not be identical to parental genotypes.

Figure I—Pyrus, pear: fruit and seed of P. ussuriensis, Ussuri pear (left); seeds of P. calleryana, Callery pear (right).


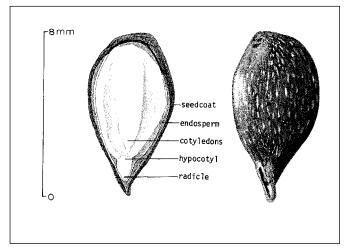


Figure 2—*Pyrus communis* L., common pear: longitudinal section through a seed.



Germination. Seeds of pears extracted from fresh mature fruit in the fall or winter have dormant embryos that require stratification. Species differ in their stratification requirements (table 3). Seed preparation for germination includes a thorough washing and 1 day of water soaking prior to stratification. Seeds must be stratified for 60 to 100 days at about 4 °C. Germination is epigeal (figure 4) and may require from 5 to 30 days at 20 °C (Ellis and others 1985; Macdonald 1986). Because of the long stratification periods required for germination, official seed testing rules (AOSA 1993; ISTA 1993) recommend tetrazolium staining or the excised embryo test. For the excised embryo test,

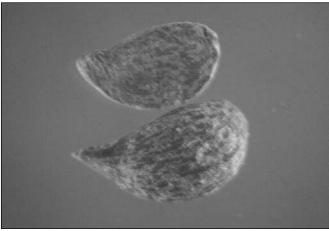


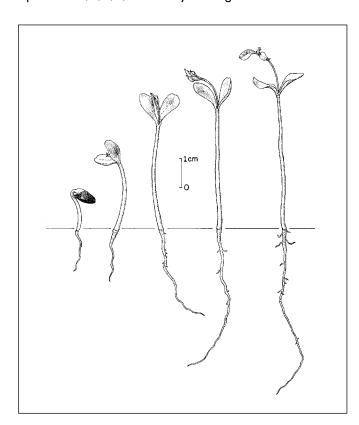
Figure 3—Pyrus, pear: seeds of P. cossonii, Algerian pear (X); P. amygdaliformis, almond-leaf pear (X); P. betulifolia, birchleaf pear (X); P. calleryana, Callery pear (X); P. communis, common pear (X); P. cordata, heart-leaf pear (X); P. dimorphophylla, Japanese pea pear (X); P. elaeagrifolia, elaeagnus-leaf pear (X); P. fauriei, Korean pea pear (X); P. gharbiana (X); P. koehnii, evergreen pear (X); P. korshinskyi wild European pear (X); P. mamorensis, Mamor Mountain pear (X); P. nivalis, snow pear (X); P. pashia, Pashia pear (X); P. pseudopashia, Kansu pear (X); P. pyrifolia, sand pear (X); P. regelii, Regel pear (X); P. salicifolia, willow-leaf pear (X); P. syriaca, Syrian pear (X); P. ussuriensis, Ussuri pear (X); P. xerophylla (X).

| Seeds | P. amygdalifori Pl 349024 | nis P. betulifolia PI 638018 | P. calleryana PI 541016 | P. communis PI 641296 |
|---|------------------------------|------------------------------------|---|------------------------------|
| of Pyrus | 0000 | | | |
| | 0 0 0 0 | , | | 0000 |
| Species | | 0000 | | |
| | State of the last | | | |
| P. cordata PI 541584 | P. dimorphophy PI 541600 | ylla P. elaeagrifolia Pl 541618 | P. fauriei Pl 541656 | P. koehnei Pl 541839 |
| | 0000 | 0000 | 0990 | 0 0 0 0 |
| -110 | 0000 | 0000 | 0000 | |
| | - 1 - 1 | 0000 | 0 0 0 0 | |
| | | Witness of Paris | | |
| P. korshinskyi PI 617596 | P. nivalis Pl 541863 | P. pashia Pl 541877 | P. pseudopashi CPYR 2381 | ia P. pyrifolia Pl 541916 |
| 0000 | 0 9 0 0 | 0 4 9 0 | P & # > | 6900 |
| 1000 | 0000 | | 1 - 9 - | 9000 |
| | 0000 | 1100 | 2000 | |
| CONTRACTOR | | CONTRACTOR DESCRIPTION OF | | 1000 |
| P. regelii | P. salicifolia | P. syriaca | P. ussuriensis | P. xerophila |
| PI 617589 | CPYR 2907 | PI 541982 | PI 638003 | PI 617650 |
| 0000 | 0000 | 0000 | ,,,,,,,,,,,,,,,,,,,,,,,,,,,,,,,,,,,,,,, | 0000 |
| 0000 | 0000 | 0000 | 0000 | 0000 |
| 0000 | 0000 | 0000 | 0000 | 0000 |
| | | | | |

| | Chilling | Best | | Seed size | | | |
|----------------------------|----------------------|-----------|--------|-----------|-------|--------|------------|
| | Chilling requirement | chilling | Length | Width | LW | Sec | eds/wt |
| Species | (days) | temp (°C) | (mm) | (mm) | ratio | /kg | / b |
| P. amygdaliforms | 25–27 | 7 | 6.7 | 4.2 | 1.60 | 24,000 | 11,000 |
| P. betulifolia | 55–86 | 4 | 4.0 | 2.3 | 1.74 | 90,000 | 41,000 |
| P. calleryana | 30–87 | 7 | 5.2 | 2.6 | 2.00 | 55,000 | 25,000 |
| P. communis ssp. caucasica | 130 | 4 | 7.7 | 4.2 | 1.83 | 40,000 | 18,000 |
| P. communis (domestic) | 90 | 4 | 8.4 | 4.8 | 1.77 | 22,000 | 10,000 |
| P. cordata ` | _ | 4 | 4.6 | 2.6 | 1.77 | 86,000 | 39,000 |
| P. dimorphophylla | 65–88 | 7 | 5.2 | 2.8 | 1.86 | 77,000 | 35,000 |
| P. elaeagrifolia | 90-127 | 4 | 6.7 | 4.2 | 1.6 | 22,000 | 10,000 |
| P. fauriei | 38–88 | 7 | 4.7 | 2.9 | 1.62 | 57,000 | 26,000 |
| P. gharbiana | 60–78 | 7 | 4.6 | 2.4 | 1.92 | 99,000 | 45,000 |
| P. koehnii | _ | 7 | 4.4 | 2.4 | 1.83 | 79,000 | 36,000 |
| P. mamorensis | 50–58 | 7 | 8.9 | 5.9 | 1.51 | 11,000 | 5,000 |
| P. nivalis | 110 | 4 | 10.0 | 4.3 | 2.32 | 18,000 | 8,000 |
| P. pashia | 15 -4 3 | 10 | 6.5 | 3.1 | 2.10 | 55,000 | 25,000 |
| P. pyrifolia | 120-170 | 4 | 8.7 | 4.4 | 1.98 | 26,000 | 12,000 |
| P. regelii | _ | _ | 11.3 | 7.6 | 1.49 | 7,000 | 3,000 |
| P. salicifolia | _ | 4 | 7.2 | 4.6 | 1.59 | 24,000 | 11,000 |
| P. syriaca | _ | 7 | 9.3 | 6.2 | 1.50 | 9,000 | 4,000 |
| P. ussuriensis | 100 | 7 | 7.4 | 4.5 | 1.64 | 20,000 | 9,000 |

Sources: Gill and Pogge (1974), Lombard and Westwood (1987), Rudolph (1949), Swingle (1939), Westwood and Bjornstad (1968), Yerkes (1930), Young and Young (1992)

Figure 4—*Pyrus communis*, common pear: seedling development at 1, 2, 3, 6, and 12 days after germination.



embryos should be germinated for 10 to 14 days at alternating temperatures of 18/22 °C (AOSA 1993).

Nursery practice. Seeds are planted thickly, about 13 mm ($^{1}/_{2}$ in) deep in a seedbed, and allowed to grow for 1 season. The following spring, plants are dug, their roots and top are cut back, and they are transplanted to nursery rows. After a second season, the rootstock are of correct size for budding in the fall (Hartmann and others 1990). Seedlings of 1+0 nursery stock can be either field-planted or root-pruned at a depth of 15 to 20 cm (6 to 8 in) and transplanted for 1 year (Gill and Pogge 1974). Common pear seedlings may be subject to powdery mildew, which is caused by *Podosphaera leucotricha* (Ellis & Everh.) E.S. Salmon, and by root rots.

Cultivars are propagated by budding or grafting onto rootstocks. Bench-grafting dormant scions onto bareroot rootstocks is no longer common in large-scale nursery production. Nursery trees can be produced more efficiently by T-budding onto field-grown rootstocks in late summer when the bark is "slipping." Chip-budding is an alternative technique for seasons when the rootstock bark is not slipping (Frecon 1982). A whip-and-tongue graft or cleft-graft is commonly used when top-working growing trees in early spring. Scions can be grafted a few centimeters off the ground on a young rootstock, as in side-grafting, or multiple grafts can be placed higher up onto scaffold branches to convert an older tree over to a different cultivar, that is, top-working.

Seedlings of wild native species are used as rootstocks throughout the world (Lombard and Westwood 1987). In North America, seedlings of commercial cultivars of common pear such as 'Bartlett' or 'Winter Nelis' are grown for rootstocks. Seedlings of the Callery pear and birch-leaf pear are often used as rootstocks for Asian cultivars. Seedlings of the Ussuri pear may be used as rootstocks where extreme cold hardiness is needed. Pears are potentially graft-compat-

ible with a number of other genera in the Maloideae subfamily, including serviceberry (*Amelanchier*), cotoneaster (*Cotoneaster*), hawthorn (*Crataegus*), apple (*Malus*), medlar (*Mespilus*), squaw-apple (*Peraphyllum*), mountain-ash (*Sorbus*), and others (Lombard and Westwood 1987; Postman 1992). The common quince (*Cydonia oblonga* Mill.) has traditionally been used as a dwarfing rootstock for edible European pears.

References

- Al'benskii AV, Nikitin PD, eds. 1956. Agrolesomeliortsiya. Ed. 3 Gos. izd. S-kh. Lit., Moskva. [Handbook of afforestation and soil amelioration. Transl.TT 66-51098, 1967. Springfield, VA: USDC CFSTI, 516 p.].
- AOSA [Association of Official Seed Analysts]. 1993. Rules for testing seeds, Journal of Seed Technology 16(3): 1–113.
- LHBH [Liberty Hyde Bailey Hortorium]. 1976. Hortus third: a concise dictionary of plants cultivated in the United States and Canada. New York: Macmillan. 1290 p.
- Bell RL. 1991. Pears (Pyrus). In: Moore JN, Ballington JR Jr, eds. Genetic resources of temperate fruit and nut crops. Wageningen, The Netherlands: International Society for Horticultural Science: 657–697
- Ellis RH, Hong TD, Roberts EH. 1985. Handbook of seed technology for genebanks. Volume 2, Compendium of specific germination and test recommendations. Rome: FAO International Board of Plant Genetic Resources.
- Gill JD, Pogge FL. 1974. *Pyrus*, pear: In: Seeds of woody plants in the United States. Agriculture Handbook 450. Washington, DC: USDA Forest Service: 584–586.
- Hartmann HT, Kester DE, Davies F. 1990. Plant propagation: principles and practices. 5th ed. Englewood Cliffs, NJ: Prentice Hall. 662 p.
- Hedrick UP. 1921. The pears of New York, Geneva, NY: New York Agricultural Experiment Station, 636 p.
- ISTA [International Seed Testing Association]. 1993. Rules for testing seeds: rules 1993. Seed Science and Technology 21 (Suppl.): 1–259.
- Kikuchi A. 1946. Speciation and taxonomy of Chinese pears [in Japanese]. Collected Records of Horticultural Research, Faculty of Agriculture, Kyoto University 3: I–II.
- Lombard PB, Westwood MN. 1987. Pear rootstocks. In: Rom RC, Carlson RF, eds. Rootstocks for fruit trees. New York: Wiley: 145–183.
- Macdonald B. 1986. Practical woody plant propagation for nursery growers. Portland, OR: Timber Press. 660 p.
- Postman JD. 1992. Graft compatibility of different pome fruit genera. Pomona 25(3):15–17.
- Rehder A. 1986. Manual of cultivated trees and shrubs. 2nd ed, Portland, OR: Dioscorides Press: 401–406.

- Rudolf PO. 1949. First the seed, then the tree. In: USDA Yearbook of Agriculture (1949):Trees: 127–135.
- Stushnoff C, Garley B. 1982. Breeding for cold hardiness. In: van der Zwet T, Childers NF, eds. The pear: Gainesville, FL: Horticultural Publications: 189–205.
- Swingle CF, comp. 1939. Seed propagation of trees, shrubs, and forbs for conservation planting. SCS-TP-27. Washington, DC: USDA Soil Conservation Service. 187p.
- Teng Y, Tanabe K, Tamura F, Itai Á. 2002. Genetic relationships of *Pyrus* species and cultivars native to east Asia revealed by randomly amplified polymorphic DNA markers. Journal of the American Society for Horticultural Science 127(2): 262-270.
- Westwood MN. 2002. Personal communication. Corvallis, OR: Oregon State University.
- Westwood MN, Bjornstad HO. 1968. Chilling requirements of dormant seeds of 14 pear species as related to their climatic adaptation. Proceedings of the American Society of Horticultural Science 92: 141–149.
- Yamamoto T, Kimura T, Sawamura Y, Manabe T, Kotobuki K, Hayashi T, Ban Y, Matsuta N. 2002. Simple sequence repeats for genetic analysis in pear. Euphytica 124:129-137.
- Yeo DY, Reed BM. 1995. Micropropagation of three *Pyrus* rootstocks. HortScience 30(3): 620–623.
- Yerkes GE. 1930. Raising root stocks from seed in the United States. International Horticulture Congress Proceedings 9: 83–91.
- Young JA, Young CG. 1992. Seeds of woody plants in North America. Rev. ed. Portland, OR: Dioscorides Press. 407 p.
- Yu T. 1979. Taxonomy of the fruit tree in China [in Chinese]. Beijing: China Agriculture Press.

Fagaceae—Beech family

Quercus L.

oak

Franklin T. Bonner

Dr. Bonner is a scientist emeritus at the USDA Forest Service's Southern Research Station, Mississippi State, Mississippi

Growth habit, occurrence, and use. The oaks members of the genus Quercus—include numerous species of deciduous and evergreen trees and shrubs and make up the single most economically important genus of hardwoods in North America. Quercus is also the largest genus of trees native to the United States (Little 1979) and has recently been designated as the "national tree" by the National Arbor Day Foundation. About 500 species are widely distributed throughout the temperate regions of the Northern Hemisphere in both the Eastern and Western Hemispheres as well as southward through Central America to the mountains of Colombia and through Turkey to Pakistan (Sargent 1965). There are about 58 tree and 10 shrub species native to the United States, 104 species in Mexico, and another 30 in Central America and Colombia. At least 70 hybrids have been described, and there are probably many more (Little 1979). Information on hybrids and genetic variation has been summarized for 25 species in Burns and Honkala (1990).

Oaks are divided into 2 subgenera: *Lepidobalanus* (white oaks) and *Erythrobalanus* (black oaks). These subgenera differ in several ways, but most importantly for seed considerations, they differ in time required for fruit maturation, chemical composition of their stored food reserves, and degree of dormancy. In this book, 48 taxa are considered (table 1). Oaks are valuable for a very wide range of products and uses: construction timber, furniture, interior trim, and flooring; watershed protection, wildlife habitat and food, and ornamental plantings; as well as tannins and other extractives and cork. Consequently, many oak species are widely planted for a variety of purposes. For additional information on growth habit, uses, ecology, and silviculture of individual oak species, consult Burns and Honkala (1990).

Flowering and fruiting. Flowering is monoecious. The staminate flowers are borne in clustered aments (catkins) and the pistillate flowers in solitary (or in 2- to many-flowered) spikes in the spring (February to May)

before or coincident with emergence of the leaves. Staminate flowers develop primarily from leaf axils of the previous year and range in length from 3 to 35 cm, depending on the species. Pistillate flowers develop from axils of leaves of the current year. The fruit is a nut, commonly called an acorn (figure 1). Acorns of white oaks mature in the year of flowering, whereas acorns of black oaks mature at the end of the second year after flowering (Sargent 1965). Acorns are 1-seeded, or rarely 2-seeded, and occur singly or in clusters of 2 to 5. They are subglobose to oblong, short-pointed at the apex, and partially enclosed by a scaly cup (the modified involucre) at their base. Removal of the cup discloses a circular scar that is often useful in judging acorn maturity. Acorns range in size from 6 mm in length and diameter for willow oak to 50 mm in length and 38 mm in diameter for bur oak (Sargent 1965). Fruits ripen and seeds disperse in the autumn, from late August to early December (Olson 1974; Radford and others 1964; Sargent 1965). The embryo has 2 fleshy cotyledons, and there is no endosperm (figure 2). Acorns are generally green when immature and turn yellow, brown, or black when ripe.

The oaks vary widely in initiation of seed bearing and frequency of large crops (table 2). Acorn production by coppice shoots of chestnut oak only 3 and 7 years old indicates that seed production may start earlier on trees of sprout origin, although coppice sprouts of scarlet and black oaks of comparable ages did not bear seeds (Sharik and others 1983). Environmental factors—such as late spring freezes (Neilson and Wullstein 1980), high humidity during pollination (Wolgast and Stout 1977), or summer droughts (Johnson 1994)—will reduce the acorn crop, but some inherent periodicity seems to exist in many species. Most species produce good crops ("mast years") 1 year out of 3 or 4 (Beck 1977; Christisen and Kearby 1984; Downs and McQuilkin 1944; Goodrum and others 1971). Sork and others (1993) reported good acorn crops in Missouri every 2, 3, and 4 years for black, white, and northern red oaks, respectively. In central California, a study of acorn production in

Figure I — Quercus, oak: acorns of (top row, left to right) Q. alba, white oak; Q. falcata, southern red oak; Q. kelloggii, California black oak; Q. lyrata, overcup oak. (second row, left to right) Q. macrocarpa, bur oak; Q. marilandica, blackjack oak; Q. michauxii, swamp chestnut oak. (third row, left to right) Q. muehlenbergii, chinkapin oak; Q. nigra, water oak; Q. pagoda, cherrybark oak; Q. phellos, willow oak. (fourth row, left to right), Q. rubra, northern red oak; Q. shumardii, Shumard oak; Q. sinuata, Durand oak; Q. stellata, post oak. (bottom row, left to right), Q. texana, Nuttall oak; Q. velutina, black oak; Q. wislizeni, interior live oak.



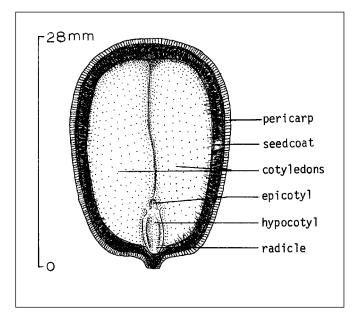
| Scientific name & synonym(s) | Group* | Common names | Occurrence |
|--|--------|--|---|
| O. acutissima Carr. | white | sawtooth oak | E Asia & Japan; introduced to E US |
| Q. agrifolia Née | black | California live oak, | Coastal ranges from central to S California |
| Q. alba L. | white | coast live oak; encina white oak, fork-leaf | SW Maine to N Wisconsin; S to N Florida |
| O suizonias Sons | | white & stave oaks Arizona white oak, | & E Texas |
| Q. arizonica Sarg. | white | Arizona white oak, Arizona oak; roble | SW Texas to New Mexico, Arizona, & N Mexico at 1,500–3,000 m |
| Q. bicolor Willd. | white | swamp white oak, cow oak | SW Maine to N Wisconsin S to Tennessee & Missouri |
| Q. cerris L. | white | European turkey oak, turkey oak | S Europe to W Asia; introduced to central US |
| Q. chrysolepis Liebm. | white | canyon live oak, canyon, | Mtns of SW Oregon, S to S California |
| Q. coccinea Muenchh. | black | maul, goldcup, & live oaks scarlet oak, black & Spanish oaks | & N Mexico; local in mtns. of Nevada & Arizon: SE Maine to Michigan; S to Georgia, & S Alabama & Missouri |
| Q. douglasii Hook. & Arn. | white | blue oak, California blue, iron, & mountain white oaks | Foothills of Sierra Nevada & coastal ranges of California |
| Q. dumosa Nutt. | white | California scrub oak, scrub oak | Coast Ranges & offshore islands of California & Baja California |
| Q. ellipsoidalis E. J. Hill | black | northern pin oak, black, jack, & Hill oaks | Michigan to SW North Dakota; S to Iowa & NW Ohio |
| Q. emoryi Torr. | black | Emory oak, black oak, <i>bellota</i> , <i>roble negro</i> | Mtns of Trans-Pecos Texas, SW New Mexico, SE & central Arizona, & N Mexico |
| Q. falcata Michx. Q. triloba Michx. | black | southern red oak, Spanish & red oaks | SE New York to S Missouri; S to N Florida & SE Texas |
| Q. gambelii Nutt. Q. vreelandii Rydb. Q. utahensis (A. DC.) Rydb. | white | Gambel oak, Rocky Mtn. white & Utah white oaks; encino | Colorado and Wyoming, W to Utah & S to Arizona, New Mexico, Texas, & NW Oklahoma |
| Q. garryana Dougl. ex Hook. | white | Oregon white oak, Garry, post, Oregon, Brewer, & shin oaks | British Columbia; S in mtns to central California |
| Q. grisea Liebm. | white | gray oak | SW Texas to New Mexico, Arizona, & N Mexico |
| Q. ilicifolia Wangenh. | black | bear oak, scrub oak | S Maine, W to New York; S to West Virginia, SW Virginia, & W North Carolina |
| Q. imbricaria Michx. | black | shingle oak, laurel oak | Pennsylvania, S to S Michigan; North Carolina & Arkansas; local in Louisiana & Alabama |
| Q. incana Bartr. | black | bluejack oak, sandjack, bluejack, shin, & turkey oaks | Coastal plain from Virginia to central Florida; W to Louisiana, E Texas, Oklahoma, & Arkansas |
| Q. kelloggii Newb. | black | California black oak, black & Kellogg oaks | SW Oregon; S through Coast Ranges & Sierra Nevada to S California |
| Q. laevis Walt. Q. catesbaei Michx. | black | turkey oak, scrub & Catesby oaks | Coastal plain from SE Virginia to central Florida, & W to Louisiana |
| Q. laurifolia Michx. | black | laurel oak, Darlington, water, swamp, laurel, | Coastal plain from SE Virginia to S Florida; W to E Texas & S Arkansas |
| Q. lobata Née | white | & diamond-leaf oaks California white oak, valley, valley white, weeping, | Valleys & foothills in California; also Santa Cruz & Santa Catalina Islands |
| Q. lyrata Walt. | white | & water oaks; roble overcup oak, swamp post, water white, & swamp white oaks | Coastal plain from Delaware to Florida; W to E Texas & SW Indiana |
| Q. macrocarpa Michx. | white | bur oak, mossycup, blue oak, mossy-overcup, & scrub oaks | S New Brunswick & Manitoba; S to Tennessee & SE Texas |

| Scientific name & synonym(s) | Group* | Common names | Occurrence |
|---|----------------|--|---|
| Q. marilandica Muenchh. | black | blackjack oak, barren & jack oaks; blackjack | New York, W to Ohio, Iowa, & Oklahoma; S to Texas & NW Florida |
| Q. michauxii Nutt. Q. prinus L. | white | swamp chestnut oak, cow & basket oaks | Coastal plain from New Jersey to N Florida; W to E Texas; N in Mississippi Valley to S Illinois & Indiana |
| Q. muehlenbergii Engelm. | white | chinkapin oak, rock, yellow, chestnut, yellow chestnut, & rock chestnut oaks | W Vérmont & New York to Minnesota & SE Nebraska; S to NW Florida & central Texas |
| Q. nigra L. | black | water oak, possum oak | Coastal plain from New Jersey to S Florida, W & spotted oaks to E Texas, & N in Mississippi Valley to SE Oklahoma |
| Q. pagoda Raf. Q. falcata var pagodaefolia Ell. | black | cherrybark oak, bottomland red, Elliott, & swamp red oaks | SE New Jersey to E Oklahoma; S to N Florida & E Texas |
| Q. palustris Muenchh. | black | pin oak, swamp, water, Spanish, & swamp Spanish oaks | Massachusetts & Vermont to S Michigan; S to NE Oklahoma, Tennessee, & central North Carolina |
| Q. petraea (Mattusch) Liebl. Q. sessiliflora Salisb. | white | durmast oak , sessile oak | Europe & W Asia; planted in central & NE US |
| Q. phellos L. | black | willow oak , pin, peach, & swamp willow oaks | Coastal plain from New Jersey to N Florida; W to E Texas & S Illinois |
| Q. prinus L. Q. montana Willd. | white | chestnut oak, rock chestnut, rock, & tanbark oaks | SW Maine & S Ontario; S to central Georgia & NW Mississippi |
| Q. robur L. | white | English oak, pedunculate oak | Europe, N Africa, & W Asia; naturalized in SE Canada & NE US |
| Q. rubra L. Q. borealis Michx.f. | black | northern red oak, red, common red, eastern red, & gray oaks | Cape Breton Island & Nova Scotia; W to Ontario & S to eastern Oklahoma & Georgia |
| Q. shumardii Buckl. | black | Shumard oak, spotted, Schneck, swamp red, & Shumard red oaks | Coastal plain, mostly, from North Carolina to N Florida; W to central Texas, Kansas, & S Illinois |
| Q. sinuata Walt. Q. durandii Buckl. | white | Durand oak, Durand white, bluff, & bastard oaks | Coastal Plain from North Carolina to N Florida & W to Texas, Oklahoma, & NE Mexico |
| Q. stellata Wangenh. | white | post oak, iron oak | SE Massachusetts to SE Iowa, & S to central Florida & Texas |
| Q. suber L. Q. texana Buckl. Q. nuttallii Palmer | white black | cork oak Nuttall oak, red, Red River, & pin oak | SW Europe & N Africa; planted in California Gulf coastal plain from Alabama to SE Texas; N in Mississippi Valley to SE Missouri |
| Q. turbinella Greene | white | shrub live oak, turbinella & scrub oaks; encino | SW Colorado & Utah; S to S California, Arizona, & northern Mexico |
| Q. turbinella var. ajoensis (C.H. Muller) Little | white | shrub live oak, Ajo oak | SW Arizona & N Mexico |
| Q. vaccinifolia Kellog | white | huckleberry oak | SW Oregon to central California |
| Q. variabilis Bl. Q. chinensis Bge.[not Abel] Q. serrata Carruth. [not Thunb.] | black | oriental oak | N China, Korea, & Japan; planted in central & NE US |
| Q. velutina Lam. | black | black oak , yellow, smooth-bark, quercitron, & yellow-bark oak; quercitron | SW Maine to SE Minnesota; S to N Florida & E Texas |
| Q. virginiana P. Mill. | white | live oak , Virginia live oak; <i>encino</i> | Coastal plain from SE Virginia to S Florida (including Florida Keys); W to S Texas |
| Q. wislizenii A. DC. | black | interior live oak, highland live & Sierra live oaks | Foothills of Sierra Nevada & Coast Ranges in California, S to Mexico |

Sources: Little (1979), Olson (1974), Sargent (1965).

* White oaks belong to subgenus *Lepidobalanus*; black oaks belong to subgenus *Erythrobalanus*.

Figure 2—Quercus rubra, northern red oak: longitudinal section through a seed.



valley, blue, and California black oaks and canyon live and coast live oaks (Koenig and others 1994) found no mast production patterns at the population level. Crop failures did occur frequently but they were probably more related to lack of pollination and fertilization success than to inherent patterns. Cecich (1993) concluded that most of the potential seedcrop in oaks in Missouri is lost when pistillate flowers abort between the time of pollination and fertilization. Really good crops of California black oak acorns were found to occur only every 8 years or so (McDonald 1992). The following yield averages on an area basis have been reported: 3.2 to 1,620 kg/ha (2.9 to 1,448 lb/ac) for white oak in Illinois (Johnson 1975); 208 kg/ha (186 lb/ac) for southern Appalachian oaks (Beck 1977); and 560 kg/ha (500 lb/ac) for Oregon white oak in California (Stein 1990).

Collection and cleaning of acorns. Collecting acorns of high quality requires an awareness of the indices of acorn maturity. Natural dissemination from the tree is a sure sign of maturity, of course, but collections are often made before this time to reduce losses to deer, rodents, and other predators that quickly eat fallen acorns. Good indices of maturity for most species are (1) change in pericarp color from green to yellow, brown, or black; (2) a cup scar colored pink, lemon, orange, or white; and (3) cups that slip easily from the acorns without resistance (Bonner and Vozzo 1987; Lotti 1959). Ripe acorns may be collected from August to December from the ground or they can be shaken from trees onto canvas or plastic sheets after ripening. Mechanical tree shakers can be very effective with oaks where the terrain or

stand conditions permit it. Collecting acorns from downed trees in logging operations also can be successful if the trees were cut after the acorns matured. Acorns should be collected from the ground within a few days after dispersal to avoid losses to predators, desiccation of the acorns, and early germination of the non-dormant species (primarily the white oaks). California black oak also requires prompt collection because mold often infects fallen acorns (McDonald 1990).

To avoid desiccation, which can quickly reduce acorn quality, acorns should be floated in water after collection, preferably at the end of each collection day. This action will maintain high moisture contents and permit removal of trash and unsound acorns. Sound acorns will sink and the other material will float. For acorns collected from the ground, moisture conditions at time of collection can affect the flotation process. If the ground is very dry, many good acorns may float initially, and the lot may have to stay in the water overnight to allow sound acorns enough time to take up moisture and sink. In contrast, when the ground is wet, many unsound acorns may be heavy enough to sink in water, and a few hours of drying at ambient temperature can help the separation. Water flotation is never 100% effective, but common sense and attention to detail will enable collectors to make dramatic improvements in the quality of their acorns. Another way to allow for different acorn moisture conditions may be to use salt solutions to change the density of the water. In a test with water oak and willow oak (Johnson 1983), 230 g of salt/liter of water for unsaturated acorns and 285 g/liter for saturated acorns, led to recovery of up to 11% more good acorns. The acorns were not in the salt solutions long enough to take up the chemical, and a quick rinse after recovery removed surface salt. In the dry climate of California, acorns of blue oak dry so quickly that collection directly from the tree may be the only way to ensure seed quality (McCreary and Koukoura 1990). A loss of only 10% acorn moisture resulted in almost 40% less germination for blue oak.

Data on acorn size and weight are summarized in table 3. For many years, nurseries did little sizing of acorns, but now that is changing, at least in the South. Numerous nurseries now size acorns with screens or other devices (Bonner and Vozzo 1987) to gain in uniformity of germination and bed density. Positive correlations between acorn size and leaf area have been reported for northern red, chestnut, white, and bear oaks (Farmer 1980) and also between acorn size and shoot growth for English and durmast oaks (Kleinschmit and Svolba 1979).

In years when light crops are produced, the percentage of acorns that are infested with insect larvae will be large,

| | Waids st | Year first | Minima | Years between |
|------------------|---------------------------|---------------------------------------|------------------------------------|-----------------|
| Species | Height at maturity (m) | cultivated | Minimum seed- bearing age (yrs) | large seedcrops |
| Q. acutissima | 15 | 1862 | 5 | _ |
| Q. agrifolia | 23 | 1849 | 15 | _ |
| Q. alba | 30 | 1724 | 20 | 4–10 |
| Q. arizonica | 12 | · - | _ | _ |
| Q. bicolor | 30 | 1800 | 20 | 3–5 |
| Q. cerris | 30 | 1735 | - | |
| 2. chrysolepis | 30 | 1877 | 20 | 2–4 |
| 2. coccinea | 30 | 1691 | 20 | 3–5 |
| 2. douglasii | 18 | - | | 2–3 |
|). dumosa | 6 | _ | _ | _ |
| į. ellipsoidalis | 21 | 1902 | <u> </u> | 2–4 |
| Z. emoryi | 18 | — — — — — — — — — — — — — — — — — — — | | 2=1 |
| 2. falcata | 27 | 1763 | <u>—</u> 25 | — I–2 |
| | 15 | 1/03 | 23 | 1-4 |
| Q. gambelii | 21 | — 1873 | <u> </u> | — 2–3 |
| Q. garryana | | | | |
| Q. grisea | 20 | _ | _ | _ |
| Q. ilicifolia | 6 | 1800 | _ | _ |
|). imbricaria | 21 | 1724 | 25 | 2–4 |
|). incana | 12 | | _ | |
|). kelloggii | 26 | 1878 | 30 | 2–3 |
|). laevis | 9 | 1834 | - | I – 2 |
|). laurifolia | 27 | 1786 | 15 | |
|). lobata | 30 | 1874 | _ | 2–3 |
|). lyrata | 24 | 1786 | 25 | 3–4 |
|). macrocarpa | 30 | 1811 | 35 | 2–3 |
|). marilandica | 15 | _ | _ | _ |
|). michauxii | 30 | 1737 | 20 | 3–5 |
| . muehlenbergii | 24 | 1822 | _ | _ |
|), nigra | 24 | 1723 | 20 | I – 2 |
|). pagoda | 34 | 1904 | 25 | I – 2 |
|). palustris | 24 | 1770 | 20 | I – 2 |
|). þetraea | 30 | Long | 40 | 5–7 |
| 2. phellos | 30 | 1723 | 20 | i i |
| 2. prinus | 24 | 1688 | 20 | 2–3 |
| 2. robur | 34 | Long | 20 | 2–4 |
|). rubra | 30 | 1724 | 25 | 3–5 |
|). shumardii | 34 | 1907 | 25 | 2–3 |
|). sinuata | 23 | | | |
|). stellata | 18 | 1819 | 25 | 2–3 |
|). suber | 24 | 1699 | 12 | 2–3 2–4 |
|), texana | 30 | 1923 | 5 | 3–4 |
|). turbinella | 3 | 1 / 2 3 | | 3–5 |
| | J | 1895 | - | J - J |
|). vaccinifolia | 24 | | <u> </u> | |
|). variabilis | | 1861 | | |
| Q. velutina | 27 | 1905 | 20 | 2–3 |
|). virginiana | 18 | 1739 | _ | F 7 |
| wislizenii | 18 | 187 4 | _ | 5–7 |

Sources: Burns and Honkala (1990), Olson (1974), Sargent (1965), Smith (1993), Sork and others (1993), Vines (1960).

and flotation offers a simple way to remove these damaged acorns. The major insect pests of acorns in the United States are the acorn weevils (*Curculio* spp.), filbertworms (*Melissopus latiferranus* Walsingham), and acorn moths (*Valentinia* spp.) (Baker 1972; Gibson 1972, 1982; Oliver and Chapin 1984; Vozzo 1984). A cynipid wasp that causes galls on acorns of European turkey oak and English oak is a

major pest in Europe, causing 30 to 50% losses of the acorn crop each year in the United Kingdom (Collins and others 1983). Prevention of infestation is not possible, so infested acorns must be removed from the lots. Some collectors kill the larvae of acorn weevils by immersing the acorns in hot water (48 °C) for 40 minutes (Olson 1974). This temperature is dangerously close to conditions that will damage the

| | Seed weight/ fruit vol | | | Cleaned seeds/weight | | | |
|----------------------------|------------------------|----------------|-----------------------|----------------------------------|-------|---------|--------|
| | | | R | Range | | Average | |
| Species | kg/hl | lb/bu | Лeg | /b | /kg | /b | Sample |
| Q. acutissima | _ | _ | 210–245 | 95–110 | 85 | 187 | 2 |
| Q. agrifolia | _ | _ | _ | _ | 200 | 440 | |
| Q. alba | 58-129 | 45-100 | 155–465 | 70–210 | 98 | 215 | 23 |
| Q. bicolor | _ | _ | 200–385 | 90–175 | 265 | 120 | 3 |
| Q. cerris | _ | _ | 130-320 | 60-145 | 240 | 110 | 4 |
| Q. chrysolepis | _ | _ | 110–310 | 50-150 | _ | _ | _ |
| Q. coccinea | 39–77 | 30–60 | 230-890 | 105-405 | 520 | 235 | 4 |
| Q. douglasii | _ | _ | 120-330 | 55-180 | 220 | 100 | 4 |
| Q. dumosa | _ | _ | _ | _ | 220 | 100 | I |
| Q. ellipsoidalis | _ | _ | 450-640 | 205–290 | 540 | 245 | - 11 |
| Q. falcata | 42–64 | 33–50 | 705-1,730 | 320-785 | 1.190 | 540 | 9 |
| Q. garryana | 50 | 39 | 165–220 | 75–100 | 185 | 85 | 3 |
| Q. ilicifolia | _ | _ | <u> </u> | _ | 1545 | 700 | 1 |
| O. imbricaria | _ | _ | 695-1.750 | 315–795 | 915 | 415 | - 11 |
| Q. incana | _ | _ | 500-1,500 | 225–680 | _ | _ | _ |
| Q. kelloggii | _ | _ | 115–325 | 52-145 | 210 | 95 | 49 |
| Q. laevis | _ | _ | _ | _ | 870 | 395 | Ī |
| Q. laurifolia | _ | _ | 860-1,520 | 90–690 | 1.235 | 560 | 3 |
| Q. lobata | _ | _ | 165–525 | 75–237 | 285 | 130 | 4 |
| Q. Iyrata | _ | _ | 285–340 | 130–154 | 265 | 120 | 6 |
| Q. macrocarpa | 39–45 | 30–35 | 90–300 | 40–135 | 165 | 75 | 8 |
| Q. michauxii | 51–80 | 40–62 | 75–430 | 35–195 | 125 | 55 | 35 |
| Q. muehlenbergii | 60–66 | 47–51 | 580-1,145 | 265–520 | 870 | 395 | 4 |
| Q. nigra | 57–72 | 44–56 | 510–1,545 | 230–700 | 640 | 290 | 226 |
| Q. pagoda | <i>37 72</i> | 11 50 — | 925–1.640 | 420–745 | 690 | 312 | 41 |
| Q. pagoda Q. palustris | _ | _ | 705–1,190 | 320–540 | 475 | 220 | 33 |
| Q. petraea | <u>_</u> | _ | 130–650 | 60–295 | 375 | 170 | 9 |
| Q. phellos | 59–60 | 46–47 | 600–1,530 | 270–695 | 835 | 380 | 183 |
| Q. prinus | 37-00 | 10-17 | 120–430 | 55–195 | 220 | 100 | 5 |
| 2. robur | | | 200–495 | 90–225 | 285 | 130 | 10 |
| Q. rubra | 28–134 | 22–104 | 165–565 | 75–255 | 235 | 105 | 55 |
| 2. rubra 2. shumardii | 64 | 50 | 170–280 | 80–130 | 220 | 100 | 27 |
| 2. sinuata | 53 | 47 | 170-200 | 00-130 | 6,400 | 290 | |
| 2. stellata | 69 | 54 | 440-1,400 | 200–635 | 840 | 380 | 9 |
| 2. suber | 67 | — | 110–220 | 50-100 | 165 | 75 | 13 |
| 2. subei 0. texana | <u>—</u> 67 | <u>—</u> 52 | 125–315 | 55–145 | 220 | 100 | 83 |
| 2. texana D. turbinella | 0/ | 32 | 660–770 | 300–350 | 715 | 325 | 2 |
| • | 33 | | | 740–1,320 | 2,270 | 1,030 | 2 |
| Q. vaccinifolia | 33 | 26 | 1630–2,910 165–275 | 7 4 0–1,320 75–125 | 2,270 | 1,030 | 12 |
| Q. variabilis | | 41 40 | | | | | |
| Q. velutina | 53–63 | 41–49 | 275–882 | 125-400 | 540 | 245 | 7 |
| Q. virginiana | 71 | 55 | 530–1,125 | 240–510 | 775 | 350 | 4 |
| Q. wislizenii | 36 | 28 | 100–152 | 100–150 | 275 | 125 | 3 |

acorns, however, so caution must be used. In a study with live oak, germination and seedling growth dropped dramatically after hot water treatments of 7.5 to 60 minutes (Crocker and others 1988). Because none of these insects attacks other acorns during storage, the infestation cannot spread. Only in cases of exporting acorns to other countries where seed health regulations require treatment would this treatment be completely justified.

Sources: Burns and Honkala (1990), Olson (1974), Toumey and Korstian (1942), Van Dersal (1938).

Storage. Acorns are recalcitrant seeds; they cannot tolerate desiccation below a rather high minimum moisture

content and are therefore very difficult to store. Oaks are by far the most commercially important group of recalcitrant species in the temperate zone. The lethal moisture contents vary by species, but range from 15 to 20% in black oaks and 25 to 30% in white oaks. Most species of the black oak group can be stored for 3 years by maintaining high acorn moisture levels (above 30%) and storing just above freezing (1 to 3 °C) in containers that allow some gas exchange with the surrounding atmosphere (Bonner 1973; Bonner and Vozzo 1987; Suszka and Tylkowski 1982). Most species will germinate in storage under these conditions, but pre-sprout-

ing does not prevent sowing or production of plantable seedlings (Bonner 1982). White oak acorns can be stored in a similar fashion, but safe moisture levels are 45 to 50%. White oaks germinate in storage much more readily than black oaks, and do not survive as well. As a practical matter, storage of white oak acorns for more than 6 months is seldom attempted in this country. Acorns of English oak have been successfully stored for 3 years in Europe by lowering the moisture levels slightly and mixing them with dry sawdust or peat (Suszka and Tylkowski 1980). Acorns of the same species are routinely stored for 3 years in Denmark also by lowering the moisture content slightly and storing the acorns right at freezing in open containers with no medium. In the case of another white oak, partial drying of California scrub oak acorns significantly improved viability retention over 8 months (Plumb and McDonald 1981). The partial drying may be beneficial because it reduces the incidence of fungi on the surface of the acorns.

Acorns can be stored in plastic bags, drums, or even boxes as long as the containers are not completely sealed and the acorns do not get too dry. Some European species can be stored by immersion in water (Jones 1958), and Nuttall oak has been successfully stored overwinter submerged in water at 3 to 5 °C (Johnson 1979). If drums or boxes are used, it is wise to insert a plastic bag liner. Respiration is rapid in seeds with high moisture levels, and oxygen will be depleted and carbon dioxide increased dramatically in just a few weeks. Plastic bags at least 4 mils thick are useful for storage; tops should be loosely folded over, not sealed. There is some evidence that white oaks should be stored in thinner bags (1.75 mils) because of their greater requirement for oxygen (Rink and Williams 1984). Most species can actually tolerate temperatures a few degrees below freezing (Suszka and Tylkowski 1980), but storage below -5 °C is usually fatal.

Pregermination treatment. Acorns of the white oak group generally have little or no dormancy and will germinate almost immediately after falling. These species should usually be planted in the fall. They will quickly put down radicles, but epicotyl dormancy occurs in some species and prevents shoot growth until the following spring. Epicotyl dormancy has been noted in English oak (Wigston 1987) and in eastern and southern white and chestnut oaks (Farmer 1977). White oaks in the warmer climate of California—coast and canyon live oaks, and blue, California scrub, and valley oaks—apparently do not have epicotyl dormancy (Matsuda and McBride 1989). Acorns of bur oak from the northern portion of its range actually require 60 days of cold, moist stratification for prompt germination (Tinus

1980). Acorns of the black oak group exhibit variable dormancy that is apparently imposed by the pericarp, the embryo, or both (Hopper and others 1985; Jones and Brown 1966; Peterson 1983), and stratification is usually recommended before spring-sowing or certain types of germination tests. Epicotyl dormancy has been reported in at least 1 black oak species—bear oak (Allen and Farmer 1977). If proper procedures are followed for storage of black oak acorns, the storage conditions will also serve to complete the stratification requirement, and additional treatment is not necessary (Bonner and Vozzo 1987). If additional stratification is needed, imbibed acorns should be held for 4 to 12 weeks at temperatures of 2 to 5 °C. The acorns may be mixed with peat or other media, but this is not necessary. Most managers stratify in plastic bags without medium, turning the bags each week or so to prevent pooling of excess moisture in the bags (Bonner and Vozzo 1987). Acorns of the black oak group sown in the fall or early winter need not be stratified before to sowing.

Germination tests. In the standard official laboratory test procedure for all oaks, the acorns should be soaked in water for 48 hours; then a third of the acorn at the cup scar end should be cut off and the pericarp removed from the top half and placed on thick, moist blotters at alternating temperatures of 20 to 30 °C (ISTA 1993). No other pretreatments are necessary, and germination should be complete within 14 days. Germination can also be tested with intact acorns in sand, peat, or other media in greenhouse flats. In such tests, stratification may be necessary for black oak species (table 4). Germination is hypogeal (figure 3) and is generally complete in 3 to 5 weeks. Rapid estimates of viability can also be made with cutting tests, radiography, or tetrazolium staining (Belcher and Vozzo 1979; Bonner and Vozzo 1987). Cutting tests are reliable on freshly collected acorns, and radiography is very good for quick determination of insect infestation. Tetrazolium staining can also provide information on seed vigor, but acorn chemistry and morphology present some problems in this test (Bonner 1984).

Nursery practice. Numerous research studies have shown that success in planting oaks depends on production of vigorous seedlings through low sowing densities and undercutting in the beds (Schultz and Thompson 1990). Container production in greenhouses is also practiced for a few species (Tinus 1980). Fall-sowing acorns is preferable to spring-sowing in many instances if weather allows bed preparation in the fall. Fall-sowing eliminates the need for a large storage capacity for acorns and avoids the problems of fungi and early germination in storage. One disadvantage to

Table 4– Quercus, oak: germination test conditions and results Cold **Germination test conditions Germinative** stratification Germination Temp (°C) rate **Species** (days) Medium Day Night Day Avg (%) **Days** (%) Samples 98 Q. acutissima 0 15 - 40Q. agrifolia 73 Q. alba 0 Kimpac 30 20 30-98 39-93 10-41 50-99 21 Q. bicolor 0 Sand -35 10-16 60-240 65-95 80-120 78-98 3 33-76 Q. cerris 0 Germinator 22 20 30 3 Q. chrysolepis 0-60 Peat/loam 30 20 56-60 56-75 2 30-60 97 16 94-99 7 Q. coccinea 30-60 Kimpac 30 20 Q. douglasii Sand 30 20 30 70-72 Q. durmosa 30-90 Sand 30 20 28 80-90 3 80-93 Q. ellipsoidalis 60-90 Sand 30 21 30-60 18-26 95 5 Q. falcata 30-90 Sand 23 - 2723 - 2730-57 62 - 7422 - 3675-100 8 14 92 15 Q. gambelii 92 П Q. garryana 30 21 90 77-100 4 0 Loam Q. ilicifolia 60-120 86-94 Sand/perlite 30 20 36-81 12 Q. imbricaria 30-60 Sand 24 16 30 28-66 30-45 30 30-40 95 Q. kelloggii Sand 21 60-90 Sand 27 23 82 2 Q. laevis Q. laurifolia 0 Soil 108 50 27 23 30-90 45-92 14-90 Sand 6 Q. lyrata 21 - 3510-16 82 100 Sand 160 84 42 Sand 27 23 128 82 4 30-60 Q. macrocarpa 30 20 40 28-85 25-45 45 П Sand Q. marilandica 90 91 п Q. michauxii 0 Soil 32 21 50-84 23-48 40-60 49 2 32 98 30 Soil 21 50 86 22 Q. muehlenbergii Kimpac 30 20 45 95 8 98 Q. nigra 30-60 Sand/peat, 30-32 20-21 52-73 54-80 31-73 60-94 12 Kimpac 86-98 60-120 Sand/perlite 30 20 30-40 85-90 21 - 38П Q. pagoda Q. petraea Sand 30 20 30 65-74 7 41 Q. phellos 30-90 Soil, Kimpac 32 21 45-100 55 67 89 1 0 Soil 32 21 90 83 47 Q. prinus 0 Sand 27 18 60 72-78 40 82 3 Q. robur 0 Sand 25 16 30-60 81 4 30-45 39-85 Q. rubra Sand 30 20 40-60 13-42 58 П Sand/peat 20 20 80 100 70 20 10 29-50 Q. shumardii 60-120 Soil, Kimpac 32 21 53-66 21 - 2872-82 3 30 20 30 87 Q. sinuata 0 Kimpac 81 21 4 30 20 45-60 42-93 10-45 54-98 7 Q. stellata 0 Sand, Kimpac Q. suber 0 Sand 27 27 20-30 73-100 5 60-90 Q. texana Soil 32 21 58-87 60-69 20 Q. turbinella Sand 38 5 95 2 0 23 19 180 38 30 Q. vaccinifolia Loam 43 Т Sand 25 Q. variabilis 28 55 28 2 0 Q. velutina 30-60 27 18 30-50 47 5 Sand Q. virginiana Kimpac 30 20 92 8 97 Q. wislizenii 30-60 Sand/peat 20 69 75

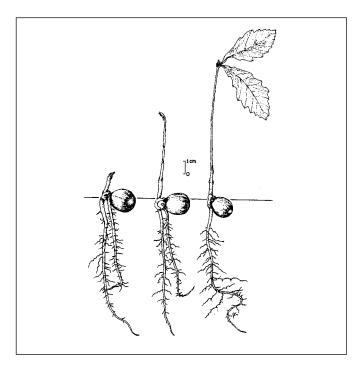
Sources: Dirr and Heuser (1987), Korstian (1927), Larsen (1963), Olson (1974), Swingle (1939).

fall-sowing in the southern part of the country is that mild winters may not completely satisfy the stratification requirement of dormant black oaks, and germination in the spring may be slow and erratic. Another disadvantage is prolonged exposure to predators, such as grackles (*Quiscaluis spp.*) and blue jays (*Cyanocitta cristata*), that dig up acorns from

the beds. If spring-sowing is used (very common in the South), the acorns should be stratified.

Acorns should be drilled in rows 20 to 30 cm (8 to 12 in) apart and covered with 6 to 25 mm ($^{1}/_{4}$ to 1 in) of firmed soil. The planting depth should at least be equal to the average acorn diameter. Desirable seedbed densities are 100 to

Figure 3—Quercus macrocarpa, bur oak: seedling growth 1, 5, and 12 days after germination



160 seedlings/m² (10 to 15/ft²) (Williams and Hanks 1976), or less. For cherrybark oak, a study of bed densities from 43 to 108/m² (4 to 10/ft²) showed that the lowest density produced more plantable seedlings per weight of seed, even though nursery costs were approximately 20% higher (Barham 1980). Another study with this same species found that 86/m² (8/ft²) produced the greatest number of plantable seedlings (Hodges 1996). Fall-sown beds should be mulched with sawdust, ground corncobs, burlap, straw, or similar materials. Where high winds may blow the mulch, some sort of anchoring device, such as bird netting, must be used.

Mulches reduce erosion and frost heaving and provide some protection against rodents and birds. In the spring, after frost danger is past, the straw and hay mulches should be removed, but sawdust can remain on the beds. Partial shade has been found to improve germination of Nuttall (Johnson 1967) and cherrybark oaks (Hodges 1996) but is not commonly used for other oaks. The common planting stock for oaks is a 1+0 seedling.

Oaks can also be direct-seeded in the field but must be covered to control predation by animals. Spot-seeding at depths of 2 to 5 cm (1 to 2 in) have been successful for bur, chestnut, white and pin oaks in Kentucky (Cunningham and Wittwer 1984); white, northern red, and black oaks in Tennessee (Mignery 1975); and cherrybark, Nuttall, sawtooth, Shumard, and water oaks in Mississippi (Francis and Johnson 1985; Johnson 1984; Johnson and Krinard 1985). Rapid germination will also reduce losses to rodents and birds, so acorns direct-seeded in the spring should be stratified. In recent years, large areas have been seeded to oaks in the Mississippi River floodplain in Mississippi and Louisiana. Results have been mixed; some operations have been successful and others have not, but the reasons for failure have not always been understood. In these sites, control of competing vegetation is often necessary in the first few years.

Oaks in general are extremely difficult to propagate vegetatively on a commercial scale, although a few successes have been reported. Grafting and budding have been somewhat successful for ornamental selections (Dirr and Heuser 1987), and some advances have been made in tissue culture of certain oaks (Chalupa 1990; Gingas 1991).

References

Allen R, Farmer RE Jr. 1977. Germination characteristics of bear oak. Southern Journal of Applied Forestry 1(1):19–20.

Baker WL. 1972. Eastern forest insects, Misc. Pub. 1175. Washington, DC: USDA Forest Service, 642 p.

Barham RO, 1980. Effects of seedbed density on nursery-grown cherrybark oak. Tree Planters' Notes 31(4): 7–9.

Beck DE. 1977. Twelve-year acom yield in southern Appalachian oaks, Res. Note SE-244. Asheville, NC: USDA Forest Service, Southeastern Forest Experiment Station. 8 p.

Belcher E, Vozzo JA. 1979. Radiographic analysis of agricultural and forest tree seeds. Contrib. 31. In: Handbook on seed testing. Lansing, MI: Association of Official Seed Analysts. 29 p.

Bonner FT. 1973. Storing red oak acorns. Tree Planters' Notes 24(3): 12–13. Bonner FT. 1982. The effect of damaged radicles of presprouted red oak acorns on seedling production. Tree Planters' Notes 33(4): 13–15.

Bonner FT. 1984. Testing for seed quality in southern oaks. Res. Note SO-306. New Orleans: USDA Forest Service, Southern Forest Experiment Station 6 p.

Bonner FT, Vozzo JA. 1987. Seed biology and technology of Quercus. Gen. Tech. Rep. SO-66. New Orleans: USDA Forest Service, Southern Forest Experiment Station. 21 p.

Burns RM, Honkala BH, tech. coords. 1990. Silvics of North America. Volume 2, Hardwoods. Agric. Handbk. 654. Washington, DC: USDA Forest Service. 877 p.

Cecich RA. 1993. Flowering and oak regeneration. In: Loftis D, McGee CE, eds. Oak regeneration: serious problems, practical recommendations. Symposium Proceedings; 1992 September 8–10; Knoxville, TN. Gen. Tech. Rep. SE-84. Asheville, NC: USDA Forest Service, Southeastern Forest Experiment Station: 79–95.

Chalupa V. 1990. Plant regeneration by somatic embryogenesis from cultured immature embryos of oak (*Quercus robur* L.) and linden (*Tilia cordata* Mill.). Plant Cell Reports 9: 398–401 [Plant Breeding Abstracts 61(3): 2865; 1991].

Christisen DM, Kearby WH. 1984. Mast measurement and production in Missouri (with special reference to acorns). Terrestrial Ser. 13. Jefferson City: Missouri Department of Conservation. 34 p.

Collins M, Crawley MJ, McGavin GC. 1983. Survivorship of the sexual and agamic generations of Andricus quercuscalicis on Quercus cerris and Q. robur. Ecological Entomology 8: 133–138.

Crocker RL, Morgan DL, Longnecker MT. 1988. Growth of live oak from seed hydrothermally treated to control acorn weevil larvae. HortScience 23: 777.

- Cunningham TR, Wittwer RF. 1984. Direct seeding oaks and black walnut on minesoils in eastern Kentucky. Reclamation and Revegetation Research 3: 173-184.
- Dirr MA, Heuser CW Jr. 1987. The reference manual of woody plant propagation: from seed to tissue culture. Athens, GA: Varsity Press. 239 p.
- Downs AA, McQuilken WE. 1944. Seed production of southern Appalachian oaks, Journal of Forestry 42: 913-920.
- Farmer RE Jr. 1977. Epicotyl dormancy in white and chestnut oaks. Forest Science 23: 329-332.
- Farmer RE Jr. 1980. Comparative analysis of 1st-year growth in six deciduous tree species. Canadian Journal of Forest Research 10: 35-41.
- Francis JK, Johnson RL. 1985. Direct-seeded sawtooth oaks (Quercus acutissima Carruth.) show rapid growth on diverse sites. Tree Planters' Notes 36(3): 3–5.
- Gibson LP. 1972. Insects that damage white oak acorns. Res. Pap. NE-220. Upper Darby, PA: USDA Forest Service, Northeastern Forest Experiment Station, 7 p.
- Gibson LP. 1982. Insects that damage northern red oak acorns. Res. Pap. NE-492. Broomall, PA: USDA Forest Service, Northeastern Forest Experiment Station, 6 p.
- Gingas VM. 1991. Asexual embryogenesis and plant regeneration from male catkins of Quercus. HortScience 26: 1217-1218.
- Goodrum PD, Reid VH, Boyd CE. 1971. Acorn yields, characteristics, and management criteria of oaks for wildlife. Journal of Wildlife Management 35: 520-532
- Hodges JD. 1996. Personal communication. Mississippi State: Mississippi State University.
- Hopper GM, Smith DW, Parrish DJ. 1985. Germination and seedling growth of northern red oak: effects of stratification and pericarp removal. Forest Science 31(1): 31-39.
- ISTA [International Seed Testing Association]. 1993. International rules for seed testing: rules 1993. Seed Science and Technology 21 (Suppl.): 1 - 259.
- Johnson FL. 1975. White oak acorn production in the upland streamside forest of central Illinois. For, Res. Rep. 75-3. Urbana: University of Illinois at Urbana/Champaign. 2 p.
- Johnson GR Jr. 1983. Removing cull acorns from a water–willow oak acorn lot using salt solutions. Tree Planters' Notes 34(4): 10–12.

 Johnson PS. 1994. How to manage oak forests for acom production. Tech.
- Brief NC-1. Columbia, MO: USDA Forest Service, North Central Forest Experiment Station, 4 p.
- Johnson RL. 1967. Improving germination of Nuttall oak acorns. Res. Note SO-66. New Orleans: USDA Forest Service, Southern Forest Experiment Station. 3 p.
- Johnson RL. 1979. A new method of storing Nuttall oak acorns over winter.Tree Planters' Notes 30(2): 6–8. Johnson RL. 1984. Direct-seeded cherrybark and Shumard oaks battle nat-
- ural regeneration through 10 years. Southern Journal of Applied Forestry 8(4): 226-231.
- Johnson RL, Krinard RM. 1985. Oak seeding on an adverse field site. Res. Note SO-319. New Orleans: USDA Forest Service, Southern Forest Experiment Station. 4 p.
- Jones EW. 1958. The storage of acorns in water. Forestry 31: 163-166. Jones L, Brown CL. 1966. Cause of slow germination in cherrybark and northern red oaks. Proceedings of the Association of Official Seed Analysts 56: 82-88.
- Kleinschmit J, Svolba J. 1979. Möglichkeiten der zuchterischen Verbesserung von Steilund Traubeneichen (Quercus robur und Quercus petraea): 3. Nachkommenschaftsprufung von Eichenzuchtbäumen. Allgemeine Forst-und Jagdzeitung 150(6): 111–120 [Seed Abstracts 3(7): 1986; 1980].
- Koenig WD, Mumme RL, Carmen WJ, Stanback MT. 1994. Acorn production by oaks in central coastal California: variation within and among years. Ecology 75: 99–109.
- tian CF, 1927. Factors controlling germination and early survival in oaks. For Bull. 19. New Haven, CT: Yale University School of Forestry. Korstian CF. 1927. 115 p.
- Larsen HS. 1963. Effects of soaking in water on acorn germination of four southern oaks. Forest Science 9: 236–241.
- Little EL Jr. 1979. Checklist of United States trees (native and naturalized). Agric. Handbk. 541. Washington, DC: USDA Forest Service. 375 p.
- Lotti T. 1959. Selecting sound acorns for planting bottomland hardwood sites. Journal of Forestry 57: 923. Matsuda K, McBride JR. 1989. Germination characteristics of selected
- California oak species. American Midland Naturalist 122: 66-76.

- McCreary D, Koukoura Z. 1990. The effects of collection date and pre-storage treatment on the germination of blue oak acorns. New Forests 3(4): 303-310.
- McDonald PM. 1990. Quercus kelloggii Newb., California black oak. In: Burns RM, Honkala BH, tech. coords, Silvics of North America, Volume 2, Hardwoods. Agric. Handbk. 654. Washington, DC: USDA Forest Service:
- McDonald PM, 1992. Estimating seed crops of conifer and hardwood species. Canadian Journal of Forest Research 22: 832-838.
- Mignery AL. 1975. Direct-seeding oaks on the Cumberland Plateau in Tennessee. Res. Pap. SO-107. New Orleans: USDA Forest Service, Southern Forest Experiment Station. II p.
- Neilson RP, Wullstein LH. 1980. Catkin freezing and acorn production in Gambel oak in Utah. American Journal of Botany 67: 426–428.
- Oliver AD, Chapin JB. 1984. Curculio fulvus (Coleoptera: Curculionidae) and its effects on acorns of live oaks, Quercus virginiana Miller, Environmental Entomology 13: 1507-1510.
- Olson DF Jr. 1974. Quercus L., oak. In: Schopmeyer CS, tech. coord. Seeds of woody plants in the United States. Agric. Handbk. 450. Washington, DC: USDA Forest Service: 692-703.
- Peterson JK. 1983. Mechanisms involved in delayed germination of Quercus nigra L. seeds. Annals of Botany 52: 81–92.
- Plumb TR, McDonald PM. 1981. Oak management in California. Gen. Tech. Rep. PSW-54. Berkeley, CA: USDA Forest Service, Pacific Southwest Forest and Range Experiment Station, 11 p.
- Radford AE, Ahles HE, Bell CR. 1964. Guide to the vascular flora of the Carolinas, Chapel Hill: University of North Carolina, 383 p.
- Rink G, Williams RD. 1984. Storage technique affects white oak acorn viability. Tree Planters' Notes 35(1): 3-5.
- Sargent CS. 1965. Manual of the trees of North America (exclusive of Mexico). 2nd ed., corrected and reprinted. New York: Dover. 934 p.
- Schultz RC, Thompson JR. 1990. Nursery practices that improve hardwood seedling root morphology. Tree Planters' Notes 41 (3): 21–32. Sharik TL, Ross MS, Hopper GM. 1983. Early fruiting in chestnut oak
- (Quercus prinus L.). Forest Science 29: 221–224.
- Smith DW. 1993. Oak regeneration: the scope of the problem. In: Loftis D, McGee CE, eds. Oak regeneration: serious problems, practical recommendations. Symposium Proceedings; 1992 September 8-10; Knoxville, TN. Gen. Tech. Rep. SE-84. Asheville, NC: USDA Forest Service, Southeastern Forest Experiment Station: 40-52
- Sork VL, Bramble J, Sexton O. 1993. Ecology of mast-fruiting in three species of North American deciduous oaks. Ecology 74: 528-541.
- Stein WI. 1990. Quercus garryana Dougl. ex Hook., Oregon white oak. In: Burns RN, Honkala BH, tech. coords. Silvics of North America. Volume 2, Hardwoods. Agric. Handbk. 654. Washington, DC: USDA Forest Service: 650-660.
- Suszka B, Tylkowski T. 1980. Storage of acorns of the English oak (Quercus robur L.) over 1-5 winters. Arboretum Kornickie 25: 199-229.
- Suszka B, Tylkowski T. 1982. Storage of acorns of the northern red oak (Quercus borealis Michx, = Q. rubra L.) over 1–5 winters. Arboretum Kornickie 26: 253–306.
- Swingle CF, comp. 1939. Seed propagation of trees, shrubs, and forbs for conservation planting, SCS-TP-27, Washington, DC: USDA Soil Conservation Service. 195 p.
- Tinus RW. 1980. Raising bur oak in containers in greenhouses. Res. Note RM-384. Fort Collins, CO: USDA Forest Service, Rocky Mountain Forest and Range Experiment Station. 5 p.
- Tourney JW, Korstian CF. 1942. Seeding and planting in the practice of forestry. 3rd ed. New York: John Wiley and Sons. 520 p.
- Van Dersal WR. 1938. Native woody plants of the United States: their erosion-control and wildlife values. Misc. Pub. 303. Washington, DC: USDA. 362 p.
- Vines RA. 1960. Trees, shrubs, and woody vines of the Southwest. Austin: University of Texas Press. 1104 p.
- Vozzo JA, 1984. Insects and fungi associated with acorns of Quercus sp. In: Yates HO III, comp. Proceedings, Cone and Seed Insects Working Party Conference; 1983 July 31—August 6; Athens, GA. Asheville, NC: USDA Forest Service, Southeastern Forest Experiment Station: 40–43.
- Wigston DL, 1987. Epicotyl dormancy in Quercus robur L. Quarterly Journal of Forestry 81: 110-112.
- Williams RD, Hanks SH, 1976. Hardwood nurseryman's guide. Agric.
- Handbk, 473. Washington, DC: USDA Forest Service. 78 p. Wolgast LJ, Stout BB. 1977. The effects of relative humidity at the time of flowering on fruit set in bear oak (Quercus ilicifolia). American Journal of Botany 64: 159-160.

Rhamnaceae—Buckthorn family

Rhamnus L.

buckthorn

Andrew Youngblood

Dr. Youngblood is a research forester at the USDA Forest Service's Pacific Northwest Research Station, La Grande, Oregon

Growth habit, occurrence, and use. Until recently, the buckthorn genus—Rhamnus—and the closely related genus Frangula have been treated as the single genus Rhamnus consisting of more than 125 species of evergreen or deciduous shrubs and trees with alternate branches and simple leaves with prominent pinnate veins (Hickman 1993). Kartesz and Gandhi (1994), however, used floral morphology and leaf venation, as well as anatomical features of xylem vessels to support segregation of Frangula. Under their treatment, Rhamnus spp. have winter buds protected with bud scales and arcuate leaf nerves. Both Rhamnus and Frangula are native to the temperate regions of North America, Europe, and Asia, and also occur in the Neotropics and southern Africa as shrubs and trees up to 1.5 m dbh and over 60 m tall (Johnston and Johnston 1978; Krüssmann 1985). The common name buckthorn, which is shared by both genera, may have arisen in Europe, where some of the species are thorny (Mozingo 1987; USDA 1937). Rhamnus is the Latinized form of the ancient Greek name for the genus. At least 14 species and subspecies are distributed within the United States (table 1) (USDA NRCS 2001).

European buckthorn, native to Europe and temperate Asia and widely naturalized in the northeastern United States, is a common old-field invader (Gill and Marks 1991) that grows to about 4 m in height with branches that may end in sharp thorns. The bark yields yellow and saffroncolored dyes. The black fruits have been collected for over a thousand years as the source of a strong cathartic and laxative that is so potent that its purgative properties may be retained in the flesh of animals that have consumed the fruit (Mozingo 1987).

Alder buckthorn has perhaps the broadest distribution of all the species native to North America. The specific epithet refers to its similarity to alder (*Alnus*) in leaf shape. The leaves are deciduous, and the wood has been used as a source of the finest charcoal for gunpowder (Everett 1982). It grows to a height of 1.5 m on moist mountain slopes and streambanks.

Spiny, hollyleaf, and island redberries are evergreen shrubs or small trees of California chaparral. The fruits of spiny and hollyleaf redberries may be preferred browse of deer (*Odocoileus* spp.) (Conrad 1987).

Alder buckthorn and European buckthorn are alternate hosts for crown rust—*Puccinia coronata* Corda.—which causes yellow leaf spot in the aecial stage. Economic damage by crown rust is confined to heavy damage in fields of oats grown in close proximity to hedges and fence-rows of buckthorns (Ziller 1974).


The dates of earliest known cultivation of species native to North America includes 1778 for alder buckthorn and the mid-1800's for spiny redberry (Krüssmann 1985).

Flowering and fruiting. The inconspicuous flowers are either perfect or imperfect and are borne in small axillary racemes, fascicles, or occasionally reduced to single flowers in alder buckthorn and spiny, hollyleaf, and island redberries. The shallow to deeply campanulate hypanthium is rimmed with 4 deltoid, thin and spreading sepals, with the upper part of the hypanthium falling after maturity and the lower part remaining around the developing fruit (Hitchcock and others 1961; Kartesz and Gandhi 1994). White to greenish white petals are equal to the sepals in number and alternating, or lacking. There are 4 stamens, and the anthers are shorter than filaments. The ovary has 2 to 4 cells. Flowers are unisexual in spiny, hollyleaf, and island redberries; alder buckthorn and European buckthorn plants may be dioecious. Flowers appear in the spring and fruits ripen several weeks to months later (Hubbard 1974).

Fruits are drupaceous, the berrylike pulpy mesocarp embedding several free 1-seeded stones (figure 1) (Johnston and Johnston 1978). Fruits are 6 to 8 mm in diameter; they are generally black in alder buckthorn and red in spiny, hollyleaf, and island redberries. Spiny, hollyleaf, and island redberries have 2 stones per fruit; alder buckthorn has 3 stones per fruit; and European buckthorn has 3 or 4 stones per fruit (figure 2). Stones are grooved on the outside (Kartesz and Gandhi 1994). Dispersal is mostly by birds.

| Table I — Rhamnus, buckthorn: nomenclature and occurrence | | | | | | | |
|--|---|--|--|--|--|--|--|
| Scientific names & synonym(s) | Common name(s) | Occurrence | | | | | |
| R. alnifolia L'Hér. | alder buckthorn | Transcontinental in S Canada, Maine to Virginia, Tennessee, W to Utah, California | | | | | |
| R. arguta Maxim. | _ | Introduced in Indiana | | | | | |
| R. cathartica L. | European buckthorn, waythorn, common buckthorn | Europe & Asia; naturalized from Nova Scotia, Maine, S to Virginia, W to Montana, Wyoming, Utah, & California | | | | | |
| R. crocea Nutt. R. pilosa (Trel.) Abrams | spiny redberry, redberry buckthorn | California to Baja California Sur, Arizona, & New Mexico | | | | | |
| R. davurica Pallas | Dahurian buckthorn | Siberia to N China; introduced in Rhode Island, Pennsylvania, North Carolina, E to North Dakota, Nebraska | | | | | |
| R. davurica Pallas ssp. nipponica (Makino) Kartesz & Gandhi | Dahurian buckthorn | Introduced in Rhode Island | | | | | |
| R. ilicifolia Kellogg R. crocea Nutt. ssp. ilicifolia (Kellogg) C.B. Wolf R. crocea Nutt. var. ilicifolia (Kellogg) Greene | hollyleaf redberry | Oregon, California, Nevada, & Arizona | | | | | |
| R. japonica Maxim. | Japanese buckthorn | Japan: introduced in Illinois | | | | | |
| R. lanceolate Pursh ssp. glabrata (Gleason) Kartesz & Gandhi R. lanceolata Pursh var. glabrata Gleason | lanceleaf buckthorn | Virginia, Ohio, Tennessee, Alabama, W to South Dakota, Arkansas, Texas | | | | | |
| R. lanceolate Pursh ssp. lanceolata | lanceleaf buckthorn | Pennsylvania, Virginiana, W to Wisconsin, Indiana, Missouri, Tennessee, Alabama | | | | | |
| R. pirifolia Greene R. crocea Nutt. var. pirifolia (Greene) Little R. crocea Nutt. ssp. pirifolia (Greene) C.B. Wolf | island redberry | S California to Mexico | | | | | |
| R. serrata Humb. & Bonpl. ex J.A. Schultes R. fasciculata Greene R. smithii Greene ssp. fasciculata (Greene) C.B. Wolf | sawleaf buckthorn | Arizona, New Mexico, Texas | | | | | |
| R. smithii Greene R. smithii Greene ssp. typica C.B. Wolf | Smith buckthorn | Colorado & New Mexico | | | | | |
| R. utilis Dcne. | Chinese buckthorn | E China; introduced in Michigan & Illinois | | | | | |

Figure I—Rhamnus, buckthorn: cleaned seeds of R. alnifolia, alder buckthorn (left) and R. davurica, Dahurian buckthorn (right).



Good seedcrops for all species are likely to occur in most years. Regeneration of spiny and hollyleaf redberries is primarily by stump-sprouting after fire (Conrad 1987; Keeley 1981).

The reproductive biology of a few non-North American species has been investigated, including (1) the obligatory re-sprouting of R. palaestina Boiss. in Israel (Naveh 1974); (2) population sex ratio, flowering phenology, and betweensex differences in reproductive allocation in Italian buckthorn (R. alaternus L.), a dioecious shrub of the Mediterranean region (Guitián 1995a); (3) the population sex ratio, pollen-to-ovule ratio, and flowering and fruiting phenology in R. legionensis Rothm., a dioecious shrub restricted to limestone areas in the León Province of northwest Spain (Guitian 1995b); and (4) the partitioning of dry mass and nitrogen between flesh and stone in European buckthorn (Lee and others 1991).

Collection, extraction, and storage. Fruits can be collected from the shrubs and trees when ripe, although collection timed to occur about 2 weeks before the fruit is fully ripe may limit losses to birds (Hubbard 1974). Fruits can be

Figure 2—Rhamnus cathartica, European buckthorn: longitudinal section through a seed (**left**) and transverse section (**right**) through 4 seeds in a fruit.

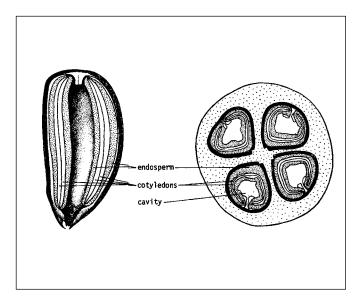
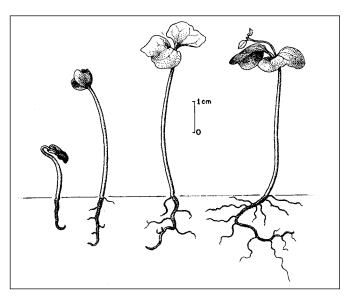


Figure 3—Rhamnus cathartica, European buckthorn: seedling development at 1, 4, 19, and 28 days after germination.



run through a macerator with water soon after collection; full seeds can then be cleaned of other material by repeated decantation. Data on yield of seeds are scant and based on limited samples; yields are about 105 seeds/g (2,975 seeds/oz) for spiny redberry (Keeley 1987) and 95 seeds/g (2,690 seeds/oz) for European buckthorn (Lee and others 1991).

Seed storage guidelines have not been developed for buckthorn species, but it appears that seeds can be stored adequately for several years if they are kept in sealed containers at low temperatures (Hubbard 1974).

Pregermination treatment. Considerable variability seems to exist in the need for pregermination treatments of buckthorn seed. Fresh seeds of alder buckthorn and spiny redberry apparently have no innate germination requirements (Hubbard 1974; Keeley 1987). During laboratory tests involving 1 month of stratification at 5 °C, however, more than 75% of the total germination occurred after 7 days of incubation at 23 °C in the dark. Germination increased to 90% when seeds were incubated with an initial heat treatment of 100 °C for 5 minutes and seeds were placed on soil containing 0.5 g powdered charred wood (charate) of the chaparral shrub chamise or greasewood—Adenostoma fasciculatum Hook. & Arn.—a treatment designed to simulate conditions after a chaparral fire (Keeley 1987). Seeds of spiny redberry germinated best after 1 month of cold stratification followed by an initial heating treatment of 100 °C for 5 minutes and incubation at 23 °C in charate-enriched soil under a 12-hour photoperiod of 350 µmol/m²/sec. Seeds germinated slowly, with more than 75% of the total germination delayed until a second cycle of stratification and incubation (Keeley 1987). Seeds of European buckthorn have been stratified for 2 to 3 months in moist peat at 5 °C (Dirr 1990). Soaking European buckthorn seeds in concentrated sulfuric acid treatment for 20 minutes to break dormancy was found to be harmful (Hubbard 1974).

There are no officially prescribed germination tests procedures for buckthorns. Viability tests by tetrazolium staining have been suggested for European species (Enescu 1991). Seeds should be soaked in water for 24 hours, cracked open in a vise, then re-soaked overnight. Staining should take place in a 1% tetrazolium solution for 24 hours at 30 °C (Dirr 1990). To be considered viable, the embryos must be completely stained, with the exception of the extreme third of the distal ends of the radicle and cotyledons.

Nursery and field practice. Detailed nursery techniques have not been developed for most buckthorn species. The available information suggests that for most of the species, the seeds should be sown in the spring at a depth of 10 to 40 mm (0.4 to 1.6 in) after they have been treated to break dormancy (Hubbard 1974). Germination is epigeal with thin, usually curved cotyledons (figure 3) (Kartesz and Gandhi 1994). Some buckthorns also are propagated by layering and by cuttings or by grafting (Hubbard 1974).

References

- Conrad CE. 1987. Common shrubs of chaparral and associated ecosystems of southern California. Gen. Tech. Rep. PSW-99. Berkeley, CA: USDA Forest Service, Pacific Southwest Forest and Range Experiment Station. 86 p.
- Dirr MA. 1990. Manual of woody landscape plants: their identification, ornamental characteristics, culture, propagation and use. Champaign, IL: Stipes Publishing Co. 1007 p.

 Enescu V. 1991. The tetrazolium test of viability. In: Gordon AG, Gosling P,
- Enescu V. 1991. The tetrazolium test of viability. In: Gordon AG, Gosling P, Wang BSP, eds. Tree and shrub seed handbook. Zurich: International Seed Testing Association: 9.1–9.19.
- Everett TH. 1982. The New York Botanical Garden illustrated encyclopedia of horticulture. New York: Garland Publishing. 3601 p.
- Gill DS, Marks PL. 1991. Tree and shrub seedling colonization of old fields in central New York. Ecological Monographs 61: 183–205.
- Guitián J. 1995a. Sex ratio, reproductive investment and flowering phenology in dioecious *Rhamnus alternus* (Rhamnaceae). Nordic Journal of Botany 15: 139–143.
- Guitian P. 1995b. Reproductive biology of *Rhamnus legionensis* Rothm., a dioecious species endemic to the northwest Iberian peninsula. Flora (1995) 190: 345–352.
- Hickman JĆ, ed. 1993. The Jepson manual: higher plants of California. Berkeley: University of California Press. 1400 p.
- Hitchcock CL, Cronquist A, Ownbey M, Thompson JW. 1961. Vascular plants of the Pacific Northwest: Volume 3, Saxifragaceae to Ericaceae. Seattle: University of Washington Press. 614 p.
- Hubbard RL. 1974. Rhamnus, buckthorn. In: Schopmeyer CS, tech. coord. Seeds of woody plants in the United States. Agric. Handbk. 450. Washington, DC: USDA Forest Service: 704-708.

- Johnston MC, Johnston LA. 1978. Flora neotropica. Monogr. 20. New York: New York Botanical Garden. 96 p.
- Kartesz, JT, Gandhi, KN. 1994. Nomenclatural notes for the North American flora. XIII. Phytologia 76: 441–457.
- Keeley JE. 1981. Reproductive cycles and fire regimes. In: Mooney HA, Bonnicksen TM, Christensen NL [and others], tech. coords. Proceedings, Fire Regimes and Ecosystem Properties Conference; 1978 December 11–15; Honolulu, HI. Gen. Tech. Rep. WO-26. Washington, DC: USDA Forest Service: 231–277.
- Keeley JE. 1987. Role of fire in seed germination of woody taxa in California chaparral. Ecology 68: 434–443.
- Krüssmann G. 1985. Manual of cultivated broad-leaved trees and shrubs. Volume III. Portland, OR: Timber Press. 510 p.
- Lee WG, Grubb PJ, Wilson JB. 1991. Patterns of resource allocation in fleshy fruits of nine European tall-shrub species. Oikos 61: 307–315.
- Mozingo H. 1987. Shrubs of the Great Basin: a natural history. Reno: University of Nevada Press. 342 p.
- Naveh Z. 1974. The ecology of fire in Israel, Proceedings Annual Tall Timbers Fire Ecology Conference 13: 131–170. USDA FS [USDA Forest Service]. 1937. Range plant handbook.
- USDA FS [USDA Forest Service]. 1937. Range plant handbook Washington, DC: USDA FS.
- USDA NRCŠ [USDA Natural Resources Conservation Service]. 2001. PLANTS, Version 3.1 [website available at http://plants.usda.gov]. Baton Rouge, LA: USDA NRCS, National Plant Data Center.
- Ziller WĞ. 1974. The tree rusts of western Canada. Pub. 1329. Victoria, BC: Canadian Forestry Service, Department of the Environment. 272 p.

Ericaceae—Heath family

Rhododendron L.

rhododendron and azalea

Frank A. Blazich and D. Bradley Rowe

Dr. Blazich is alumni distinguished graduate professor of plant propagation and tissue culture at North Carolina State University's Department of Horticultural Science, Raleigh, North Carolina; Dr. Rowe is associate professor at Michigan State University's Department of Horticulture, East Lansing, Michigan

Occurrence. The genus rhododendron—*Rhododendron* L.—is indigenous mainly to the Northern Hemisphere, with large concentrations in the mountain ranges of China, Tibet, and upper Burma as well as in Japan and the eastern United States. Plants are found commonly in regions with highly organic soils, high rainfall, high humidity, and a temperate climate (Cox 1990). Species range from tiny, prostrate, alpine shrubs only 5 cm tall to trees with enormous leaves that reach heights of 24 m (Leach 1961). Species native to North America are listed in table 1.

Growth habit. There are over 900 species of rhododendrons and numerous cultivars (Davidian 1992). They include many of the most spectacular flowering trees and shrubs and are one of the most important and diverse groups of ornamental plants in cultivation (Dirr and Heuser 1987). The genus comprises both rhododendrons and azaleas. General characteristics are listed in table 2; however, these distinct characters are now known to be part of a continuum of gradation. Therefore, there are no clear delineations between azaleas and rhododendrons.

Besides their aesthetic appeal, rhododendrons in the wild provide erosion control for steep watersheds and protection for wildlife. In addition, some Himalayan species have been utilized for medicinal purposes, as a tea substitute, or for incense (Cox 1990). Under cultivation, the species are recognized as one of the most important plants available due to their attractive foliage and extremely showy flowers. For landscaping, rhododendrons are unsurpassed with their variations in form, flower color, texture, and leaf morphology. Those with larger leaves should be planted in a woodland or similar setting. Rosebay rhododendron is ideal as a woodland shrub or for tall evergreen backgrounds, but its texture is much too coarse and its stature entirely too large for home foundation plantings. Catawba rhododendron and its western relative, west coast rhododendron, are also well suited for woodland plantings, although in cooler climates Catawba rhododendron occurs often in full sun.

Catawba rhododendron also has been used as a parent in many breeding programs to provide cold-hardy cultivars for the northeastern United States (LHBH 1976). Piedmont rhododendron can endure temperatures to -32 °C and flowers later in the year, when there is not much floral color from other shrubs (Leach 1961). It is also among the most heat tolerant of all rhododendrons. Piedmont rhododendron grows too tall for foundation plantings but is useful as a robust, evergreen background shrub that tolerates shade. Carolina rhododendron is one of most useful and adaptable of all rhododendrons, thriving on a wide variety of sites and exposures (Leach 1961). It is well suited as a foundation planting due to its moderate size and growth habit. Chapmans' rhododendron is suited for lowland southern gardens, probably the only evergreen rhododendron that is truly heat resistant and easy to grow in the Deep South (Leach 1961). Deciduous, dwarf, small-flowering species of azaleas should be mass planted, as no other shrubs can provide such intense color in a mass planting (Hillier Nurseries 1994).

Geographic races and hybrids. Rhododendrons in the wild are quite variable. A single species may have numerous varieties and forms, and some of the deviations are extreme (Leach 1961). In addition, natural introgression among species is common, so species tend to merge with one another. Within a species, the environmental conditions present in northern locations or at high elevations can dwarf species normally attaining much larger proportions when grown in the more favorable environmental conditions present in more-southern or lower-elevation sites. At higher altitudes, leaves of various species diminish in size, which helps them to resist the drying effects of strong winds (Leach 1961).

Cultivated rhododendrons and azaleas may be species, but frequently they are cultivars of well-known hybrids. Hybrids usually result from controlled pollinations in attempts to produce plants possessing desirable characteristics of both parents. A selected hybrid is known as a clone,

| Scientific name & synonym(s) | Common name(s) | Occurrence |
|---|---|---|
| Evergreen Rhododendrons | | |
| R. carolinianum Rehd. | Carolina rhododendron, Carolina azalea | Higher slopes of Blue Ridge Mtns |
| R. catawbiense Michx. | Catawba rhododendron, | Mtns of West Virginia & Virginia |
| | Catawba rosebay, mountain rosebay, purple laurel, | to Georgia & Alabama |
| R. chapmannii A. Gray R. minus var. chapmanii (A. Gray) Duncan & Pullen | Chapman's rhododendron | Sandy coastal plain of NW Florida |
| R. macrophyllum D. Don ex G. Don | west coast rhododendron, | Pacific Coast from British |
| R. californicum Hook. | California rosebay, | Columbia to central California |
| R. washintonianum Hort. ex Zab. | Pacific rhododendron | Columbia to central Camornia |
| R. maximum L. | rosebay rhododendron, | Ontario & Nova Scotia S along |
| R. maximum var. roseum Pursh | rosebay, great laurel | Appalachian Mtns to Georgia & Alabama |
| R. ashleyi Coker | rhododendron | Appaiachian Pitris to Georgia & Alabama |
| R. minus Michx. | piedmont rhododendron | Piedmont & lower mtn elevations of Tennesse |
| R. cuthbertii Small; R. punctatum Andr. | picariioni i nododenai on | & North Carolina to Alabama |
| Deciduous Rhododendrons | | |
| R. alabamense Rehd. | Alabama azalea | Alabama |
| Azalea alabamensis (Rehd.) Small | | |
| R. albiflorum Hook. | Cascade azalea | Rocky Mtns of British Columbia & |
| Azalea albiflora (Hook.) O. Kuntze | | Alberta to Oregon & Colorado |
| Azaleastrum albiflorum (Hook.) Rydb. | | |
| R. arborescens (Pursh) Torr. | smooth azalea, | Pennsylvania to Georgia & Alabama |
| Azalea arborescens Pursh | sweet azalea | |
| R. atlanticum (Ashe) Rehd. | coast azalea, | Delaware to South Carolina |
| Azalea atlantica Ashe. | dwarf azalea | EL . 1 CE M |
| R. austrinum (Small) Rehd. | Florida flame azalea, | Florida to SE Mississippi |
| Azalea austrina Small | orange azalea | CVA/ Process I assis & Obita to Consiste |
| R. calendulaceum (Michx.) Torr. | flame azalea, | SW Pennsylvania & Ohio to Georgia |
| Azalea calendulacea Michx. | yellow azalea | |
| Azalea lutea auct. non L. R. camtschaticum Pallas | Kamchatka rhododendron | NE Asia, Alaska to British Columbia |
| Therorhodion camtschaticum (Pallas) Small | Kamchatka rhododendron | THE ASIA, AIASKA TO British Columbia |
| R. canadense (L.) Torr. | rhodora | Newfoundland to Pennsylvania |
| Azalea canadensis (L.) O. Kuntze | 11104014 | r terrioundiand to r emisyrvama |
| Rhodora canadensis L. | | |
| R. canescens (Michx.) Sweet | Florida pinxter, hoary | North Carolina to Florida & Texas |
| Azalea canescens Michx. | azalea, mountain azalea | |
| R. candidum (Small) Rehd. | —————————————————————————————————————— | |
| R. cumberlandense E.L. Braun | Cumberland rhododendron | Kentucky & West Virginia to North Carolina, |
| R. bakeri auct. non (Lemm. & McKay) Hume | | Georgia, & Alabama |
| R. flammeum (Michx.) Sarg. | Oconee azalea, | South Carolina & Georgia |
| R. speciosum (Willd.) Sweet | Piedmont azalea | - |
| Azalea speciosa Willd. | | |
| R. lapponicum (L.) Wahlenb. | Lapland rhododendron, | Mtns of N Europe, N Asia, & N |
| Azalea lapponica È. | Lapland rosebay | North America |
| R. oblongifolium (Small) Millais | Texas azalea | Arkansas, SE Texas, & E Oklahoma |
| Azalea oblongifolia Small | | |
| R. occidentale (Torr. & A. Gray ex Torr.) A. Gray | western azalea | S Oregon to S California |

or cultivar, and does not come true from seed. Thus, vegetative propagation is essential, as seed propagation results in inevitable variation among individuals. Generally, hybrids are more adaptable because they possess a combination of those genes required by their parents to withstand the environments where they originated. As a group, hybrids flower

at an earlier age and more regularly year after year than their original parents (Leach 1961). However, every improvement in flower size or color is often accompanied by a loss in some other trait, such as foliage characteristics or disease resistance.

| Scientific name & synonym(s) | Common name(s) | Occurrence |
|--|---|---|
| R. periclymenoides (Michx.) Shinners R. nudiflorum (L.) Torr. Azalea nudiflora L. R. periclymenoides var. eglandulosum Seymour R. nudiflorum var. glandiferum (Porter) Rehd. | pinxterbloom, pinxter flower, honeysuckle, pink azalea | Maine to South Carolina & Tennessee |
| R. prinophyllum (Small) Millais R. roseum (Loisel.) Rehd. R. nudiflorum var. roseum (Loisel.) Wieg. Azalea prinophylla Small | rose-shell azalea, early azalea, piedmont azalea, mayflower azalea | S Quebec, through New England to Virginia & W as far as Missouri |
| R. prunifolium (Small) Millais Azalea prunifolia Small | plumleaf azalea, plum-leaved azalea | Georgia & Alabama |
| R. vaseyi A. Gray Azalea vaseyi (A. Gray) Rehd. Biltia vaseyi (A. Gray) Small | pink-shell azalea | North Carolina |
| R. viscosum (L.) Torr. Azalea viscosa L. R. serrulatum (Small) Millias Azalea serrulatum Small R. viscosum var. aemulans Rehd. R. viscosum var. glaucum (Michx.) A. Gray R. viscosum var. montanum Rehd. R. viscosum var. nitidum (Pursh) A. Gray R. viscosum var. nitidum (Small) Ahles R. viscosum var. tomentosum Rehd. R. coryi Shinners | swamp azalea, white swamp azalea, swamp honeysuckle, clammy azalea, hammock-sweet azalea | Swamps from Maine to Florida & Louisiana |

| Plant part | Rhododendrons | Azaleas |
|--|--|--|
| Leaves | | |
| Duration Texture Abaxial surface Margin | Evergreen Coriaceous Scaly or punctate Entire | Deciduous Membranous Pubescent Ciliate or ciliolate |
| Flowers | | |
| Corolla Stamens Ovary | Campanulate 10 or more Scaly or tomentose | Funnelform 5 Setose |

Hybrids began to appear about 1825, with most of the early ones derived from Catawba and rosebay rhododendrons, tree rhododendron (*R. arboreum* Sm.), Caucasian rhododendron (*R. caucasicum* Pall.), and *R. ponticum* L., indigenous to the United States, the Himalayas, Caucasus, and Turkey, respectively. Most of these early hybrids possessed ample foliage, firm and full flower trusses, and the ability to withstand exposure to freezing temperatures, and hence are often referred to as the "hardy hybrids." They are

suited for landscape plantings in cold climates, and many are ideal as informal hedges or screens (Hillier Nurseries 1994). With the exploration of China and the eastern Himalayas during the first part of the 20th century, many new species were discovered and included in breeding programs. These newer hybrids show even greater variation in foliage, flower color, and growth habit (Hillier Nurseries 1994).

Two examples of hybrids that are planted widely throughout the southeastern United States are the Indian and Kurume azaleas. In fact, the Indian hybrid azaleas are likely the most popular of all flowering evergreen shrubs. They are derived primarily from Sims azalea (*R. simsii* Planch.) and macranthum azalea [*R. indicum* (L.) Sweet]—which, despite its specific epithet, is native to southern Japan not India. These hybrids are confused often with the parent species macranthum azalea, as they are sometimes sold as varieties or cultivars of *R. indicum* (LHBH 1976). Indian hybrids are broad mounding shrubs that are 2.5 to 3.0 m tall and usually grow dense in full sunlight and open and airy in the shade. They are utilized in the landscape as accent plants, for screening, and in mass groupings. The large showy flowers are 5 to 9 cm across, blooming in May with colors ranging

from white, to pink, magenta, and orange-red (Odenwald and Turner 1987). Indian azaleas are grown also as large-flowered greenhouse azaleas.

Kurume azaleas are derived primarily from Hiryu azalea—*R. obtusum* (Lindl.) Planch.—also indigenous to Japan. These low-mounding, fine-textured hybrids are slow growers with relatively small, single or "hose-in-hose" double flowers in a variety of colors (Odenwald and Turner 1987). Many selections are available and they are planted widely in the southern United States, even though they are very site-specific and temperamental shrubs.


Flowering and fruiting. The perfect, showy flowers appear from March to August (table 3). Flower colors vary widely, with white, pink, and purple predominating. Flowers are pollinated by bees (Gibson 1901) and to a lesser extent by birds (Cox 1990). Fruits are oblong, 5-valved, dehiscent

capsules that generally ripen during autumn (figure 1). When mature, capsules turn from green to brown, at which time they split along the sides, releasing minute seeds (figures 2–4). Capsules of rosebay rhododendron contain about 400 viable seeds/capsule (Romancier 1970).

Collection of fruits, seed extraction, and cleaning. In general, capsules should be observed closely from mid-September onward and collected as they start to turn from green to brown (Bowers 1960). Fruits are dehiscent and if capsules are not collected before they open, most of the seeds will be lost. However, capsules can be picked green and then opened in gentle heat as long as their seeds are fully developed. Capsules may be air-dried at about 21 °C for 2 to 4 weeks (Blazich and others 1991; Malek and others 1989) or oven-dried for 12 to 24 hours at 35 °C (Dirr and Heuser 1987). Many capsules will split open during drying,

| Species | Growth habit & maximum height | Flowering | Flower color |
|--------------------|--|-----------|---------------------------------|
| EVERGREEN RHODO | DENDRONS | | |
| R. carolinianum | Compact shrub; to 1.8 m | May | Pink, mauve, white |
| R. catawbiense | Spreading, rounded in the open; generally wider than tall to 3 m, sometimes small tree to 6 m | May-June | Magenta, pink, white, red |
| R. chapmanii | Shrub to 1.8 m | May | Rose |
| R. macrophyllum | Open tree-like shrub; often erect to 3–9 m | May–June | Purplish rose, white |
| R. maximum | Shrub in cultivation; to 4.6 m (sometimes to 12 m in the wild) | June–July | White, pink, purplish red |
| R. minus | 2.8 m | June | Rose, white |
| DECIDUOUS RHODO | DDENDRONS | | |
| R. alabamense | Low stoloniferous shrub; to 0.6–2.4 m | Apr-May | White |
| R. albiflorum | Erect shrub; from 0.9–2.1 m | June-July | Creamy white, yellow |
| R. arborescens | From low spreading bushes in open to tall and leggy in shade; up to 6 m | June–July | White |
| R. atlanticum | Stoloniferous shrub, forms branching sprays when well established; 0.3–1.5 m | Мау | White, pink |
| R. austrinum | Stiff and upright; from 3.0–3.6 m | Apr | Yellow-orange |
| R. calendulaceum | Stiff and upright; to 3.6 m | May–June | Yellow, orange, scarlet, pink |
| R. camtschaticum | Very small shrub; to 0.2 m | May | Reddish purple |
| R. canadense | Much branched shrub; to 0.9 m | Apr | Rose-purple, white |
| R. canescens | Sparingly branched shrub; to 4.6 m | Apr-May | Pink, white |
| R. cumberlandense | Low and twiggy, often stoloniferous shrub; to 2.4 m but rarely over 1.8 m | June–July | Yellow, orange, scarlet |
| R. flammeum | Mounding form; to 2.5 m | May | Scarlet, orange, yellow |
| R. lapponicum | Dwarf, procumbent shrub; to 0.3 m | Apr | Purple |
| R. oblongifolium | Upright, somewhat stoloniferous shrub; to 1.8 m | June | White, pink |
| R. occidentale | Rounded, occasionally upright or low shrub; to 1.0–4.6 m | Apr-Aug | White, pink, pale yellow |
| R. periclymenoides | Usually tall, vigorous and much- branched shrub; to 2.7 m & up to 4.5 m in wild | May | Pale pink, rose, reddish, white |
| R. prinophyllum | Upright, well branched shrub; to 2.5 m | May | Pink, white, rosy red |
| R. prunifolium | Tall, rounded-topped; up to 3.6 or 5.5 m in wild | July-Aug | Yellow, orange, scarlet |
| R. vaseyi | Upright shrub to 3.6 m | Apr-May | White, pink, crimson |
| R. viscosum | Form various: large & upright to dwarf, small tree; from 3–6 m, rounded or straggly shrub, stoloniferous form to 4.6 m | July–Ocť | White, pink |

Figure 1—*Rhododendron*, rhododendron: capsules with styles removed of *R. catawbiense*, Catawba rhododendron (**top**); *R. macrophyllum*, west coast rhododendron (**center**); and *R. maximum*, rosebay rhododendron (**bottom**).



whereas others may require crushing. Seeds should be cleaned well to remove chaff and broken pieces of capsules by shaking through various sized sieves. Seeds should then be graded further by removal of abnormal, damaged, or undersized seeds.

Rhododendrons normally produce copious amounts of seeds (Cox 1990; Romancier 1970); however, viable seeds are not always available on a yearly basis. Seeds are extremely small and size can vary greatly among species (Arocha and others 1999; Blazich and others 1991, 1993; Glenn and others 1998; Olson 1974) and among provenances within a species (Rowe and others 1994a). However, small differences in moisture content can cause wide variability in estimates of the number of seeds per given weight (table 4).

Storage. There is little information on proper storage techniques for maintaining long-term viability in the rhododendrons, but the evidence available suggests that the seeds of this genus are orthodox in storage behavior.

Seeds of rhododendrons with a moisture content of 4 to 9% will remain viable about 2 years at room temperature (Bowers 1960; Olson 1974). However, at room temperature,

Figure 2—Rhododendron, rhododendron: seeds of R. calendulaceum, flame azalea (**upper left**); R. carolinianum, Carolina rhododendron (**upper right**); R. catawbiense, Catawba rhododendron (**center**); R. chapmanii, Chapman's rhododendron (**lower left**); and R. maximum, rosebay rhododendron (**lower right**).

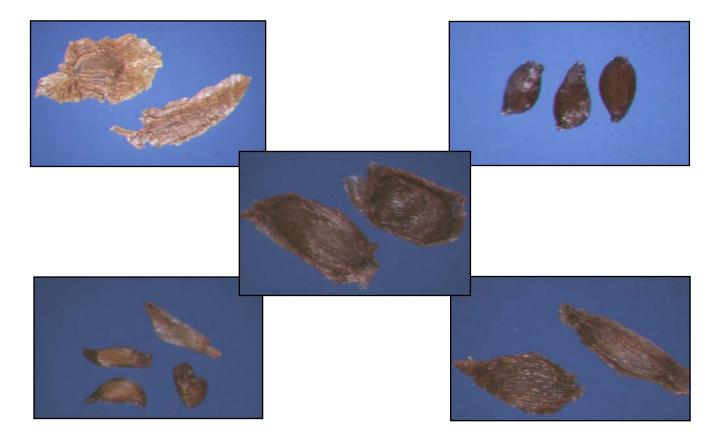


Figure 3—Rhododendron macrophyllum, west coast rhododendron: seeds in external view (**top left**), longitudinal section (**center**), and cross section (**bottom right**).

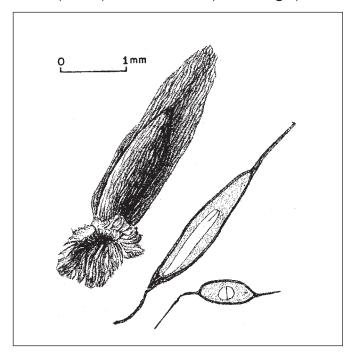
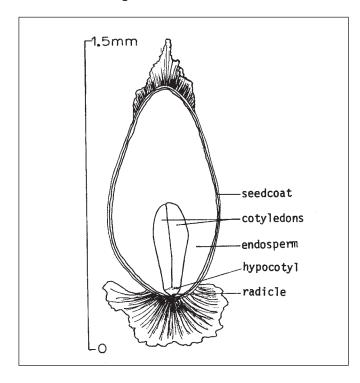


Figure 4—*Rhododendron maximum*, rosebay rhododendron: seed in longitudinal section.



seeds lose their viability at a rate of 50% a year, and those that retain their ability to germinate will sprout more slowly (Leach 1961). For Catawba and rosebay rhododendrons, Glenn and others (1998) compared seed germination under storage conditions analogous to storage in a home freezer at

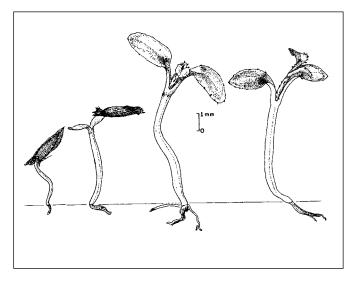
−18 °C, a refrigerator at 4 °C, and at room temperature (23 °C). Seed viability remained unchanged after 5 years of storage at -18 °C and 4 °C, which strongly suggests that viability for even longer periods is possible. Thus, long-term seed storage of Catawba and rosebay rhododendrons is possible, provided seeds are first dried to moisture contents of 5 to 7% and then stored in sealed containers at -18 or 4 °C. Room temperature storage (about 23 °C) should be avoided, as viability is lost rapidly (Glenn and others 1995). In the same study, Glenn and others (1998) also included seeds of Carolina rhododendron that were stored for only 4 years. After these 4 years at -18 or 4 °C, viability remained unchanged. Although viability decreased with storage at 23 °C, the decrease was not as dramatic as that observed for seedlots of Catawba and rosebay rhododendrons at the same temperature.

Pretreatment and germination tests. Mature seeds of rhododendrons possess no dormancy and will germinate shortly after sowing (Fordham 1960; Romancier 1970). Official testing rules prescribe a 21-day test on the top of moist blotter paper at 8 hours of daylight at 30° C and 16 hours of night at 20° C or a constant of 25° C with 8 hours of light daily (AOSA 1993). Germination is epigeal (figure 5). Several 30-day germination tests have been conducted for various species at a constant temperature of 25 °C or an alternating 8/16 hour thermoperiod of 25/15°C in combination with photoperiods ranging from total darkness to 24 hours. During these tests, light was provided by cool-white fluorescent lamps that provided an approximate photosynthetic photon flux (400 to 700 nm) of 28 µmol/m²/sec (2.2 klux). Species tested included flame azalea (Malek and others 1989) and Carolina (Blazich and others 1993), rosebay (Blazich and others 1991), and Catawba rhododendrons (Blazich and others 1991; Rowe and others 1994a). In all species tested except one, seeds required light to germinate. In addition, an alternating thermoperiod enhanced germination when light was limiting. These results agree partially with the work of Cho and others (1981), who also reported that seeds of 5 species of rhododendron native to Korea macranthum azalea, R. indicum (L.); Sweet; Japanese azalea, R. japonicum A. Gray Suring; R. mucronulatum Turcz; royal azalea, R. schlippenbachii Maxim.; and yodogawa azalea, R. yedoense Maxim. ex Regel—did not germinate in darkness at a constant temperature but did germinate in darkness when subjected to an alternating temperature. In addition, germination sometimes is inhibited by long photoperiods. For equivalent photoperiods, inhibition (when present) will be more pronounced at 25/15 °C than at 25 °C because an alternating temperature can substitute partially

| | | | Seed moisture | | seeds/wt |
|------------------|-------------------------------|---------------|---------------|--------|----------|
| Species | Seed source | Elevation (m) | content (%) | /g | /oz |
| R. calendulaceum | Watauga Co., North Carolina | 1,400 | 6 | 4,350 | 122,000 |
| R. carolinianum | Henderson Co., North Carolina | 720 | 6 | 29,460 | 825,000 |
| | Burke Co., North Carolina | 1,100 | 4 | 23,930 | 670,000 |
| R. catawbiense | Buncombe Co., North Carolina | 1,860 | 7 | 6,070 | 170,000 |
| | Buncombe Co., North Carolina | 1,860 | 6 | 6,070 | 170,000 |
| | Yancey Co., North Carolina | 1,954 | 10 | 6,780 | 190,000 |
| | Johnston Co., North Carolina | 67 | 9 | 5,700 | 160,000 |
| | Cherokee Co., Georgia | 320 | 7 | 5,000 | 140,000 |
| R. chaþmanii | Gadsden-Liberty Cos., Florida | _ | 5.5 | 29,100 | 815,000 |
| R. macrophyllum | Oregon | _ | _ | 4,460 | 125,000 |
| R. maximum | Avery, Co., North Carolina | 950 | 6 | 11,790 | 330,000 |
| | Avery, Co., North Carolina | 950 | 5 | 11,430 | 320,000 |

Sources: Arocha and others (1999), Blazich and others (1991, 1993), Glenn and others (1998), Malek and others (1989, 1990), Olson (1974), Rowe and others (1994a).

Figure 5—Rhododendron macrophyllum, west coast rhododendron: seedling development at 1, 9, 40, and 60 days after germination.



for the light requirement for some species (Toole and others 1955). However, this inhibition usually dissipates by the end of 30 days of germination (Blazich and others 1991, 1993; Rowe and others 1994a).

A test of seeds of flame azalea collected from the Blue Ridge Mountains of western North Carolina demonstrated that (at a constant temperature of 25 °C) increasing photoperiods increased germination, with maximum germination (85%) occurring by day 12 under continuous light (Malek and others 1989). An 8/16-hour thermoperiod of 25/15 °C enhanced germination when light was limiting. Maximum germination of 84 to 91% was reached by day 24 for all photoperiods $\geq 1/2$ hour, although at photoperiods ≥ 4 hours, comparable germination was noted at day 18 (Malek and others 1989). Similar results were reported for seeds of

Carolina rhododendron collected in Henderson County, North Carolina, except that cumulative germination was lower (Blazich and others 1993).

Seeds of rosebay rhododendron collected in Avery County, North Carolina, also required light for germination regardless of temperature. At 25 °C, increasing photoperiods increased germination, with 79 and 81% germination occurring by day 21 for the 12- and 24-hour photoperiods, respectively. The alternating temperature again enhanced germination when light was limiting. At the alternating thermoperiod, germination of 92 to 97% was reached by day 21 for photoperiods \geq 4 hours (Blazich and others 1991).

Rowe and others (1994a) also found that seeds of Catawba rhododendron have an obligate light requirement for germination. In contrast, Blazich and others (1991), reported that without light, seeds of Catawba rhododendron collected in Buncombe County, North Carolina, germinated in the dark. However, germination at 25 °C was low (5%), with moderate germination (64%) occurring at 25/15 °C. At both thermoperiods, germination > 95% was attained by day 15 for photoperiods of $^{1}/_{2}$ to 12 hours. This suggests that the germination response of Catawba rhododendron in darkness may vary, depending on the provenance or on the environmental conditions under which the seeds developed. The work of Glenn and others (1998) has suggested that the light requirement does not disappear during dry storage.

In addition, Rowe and others (1994a) compared germination in seeds from 3 provenances of Catawba rhododendron—Johnston County, North Carolina (elevation 67 m); Cherokee County, Georgia (elevation 320 m); and Yancey County, North Carolina (elevation 1,954 m)—representing diverse geographical and altitudinal distributions. Generally, light and temperature requirements for germination of seeds

from all provenances were similar. Regardless of temperature, seeds required light for germination, and daily photoperiods as short as $^{1}/_{2}$ hour maximized germination. The major difference in germination response among provenances was related to seed vigor. Seeds from the Yancey County (higher-elevation) provenance germinated at a faster rate with greater cumulative germination than seeds from lower elevation provenances.

In studying effects of irradiance on seed germination of rosebay rhododendron, Romancier (1970) provided a range of irradiance levels to seeds during 16-hr photoperiods at 22 °C. He reported zero germination in total darkness but found no significant differences in germination with light intensities ranging from 1.6 µmol/m²/sec (0.13 klux or 12 foot-candles) to 21.9 µmol/m²/sec (1.72 klux or 160 footcandles), indicating that very low levels of irradiance will stimulate germination. All seeds, including those in total darkness, had been exposed to light before the test began, so it is during the period following imbibition that light is essential. Glenn and others (1999) reported that dormancy was induced in seeds of Catawba and rosebay rhododendrons by not subjecting seeds immediately to light following inbibition. However, the degree of dormancy varied depending on (a) the length of time imbibed seeds were maintained in darkness and (b) the temperature at which the dark treatments were imposed and the seeds were germinated.

Nursery practice and seedling care. Rhododendrons may be propagated by seeds, stem cuttings (Dirr and Heuser 1987; Hartmann and others 2002), layering (Wells 1985), grafting (Wells 1985), and micropropagation (tissue culture) (Anderson 1984; McCown and Lloyd 1983). Commercially, plants usually are propagated by stem cuttings, although rooting ability is genotype specific. Procedures developed for micropropagation are currently being used with great success. Nevertheless, seed propagation is still practiced to develop new hybrids, raise understocks for grafting, and propagate wild species.

Seeds should be sown in January or as early as local conditions will allow. This is important to allow maximum growth the first year. The longer the growing period before mid-July (when growth normally ceases), the larger the seedlings will be at the end of the first season (Leach 1961). Many materials have been used as a germination medium, including vermiculite, perlite, sawdust, peat, and various soil mixes. Flats filled with peat moss and sand or perlite mixtures topped with 6 mm ($^{1}/_{4}$ in) of slightly firmed shredded sphagnum moss work well (Wells 1985). Many propagators are convinced that a medium consisting solely of shredded sphagnum moss provides the best results (Leach 1961; Wells

1985). Sphagnum moss is naturally acidic, retains water, and inhibits fungal organisms responsible for damping-off.

Seeds should be sown sparingly. Because of the need for light and their small size, seeds should not be covered with medium. Flats can then be placed in a greenhouse with moderate heat (24 °C), preferably under intermittent mist. Covering flats with glass or plastic may be advisable if mist is not available. Most seeds germinate in 1 to 3 weeks. In an additional 4 to 8 weeks, small seedlings will have 2 to 4 true leaves in addition to the cotyledons (Anderson and Anderson 1994). The time of germination and the first few weeks thereafter are critical. Seedlings must be shaded from direct sunlight, and the surface of the medium should never be allowed to become dry, not even briefly. Some growers sow about 1,000 seeds in a standard flat measuring $36 \times 51 \times 10$ cm $(14 \times 20 \times 4 \text{ in})$ and then transplant seedlings when they are still very small. Others sow them more sparsely and wait until the plants are about 2.5 cm (1 in) tall before transplanting.

In about 6 months, seedlings will be large enough to be transplanted. During the critical transplanting stage, young seedlings are carefully teased out from the sphagnum. The root system will separate easily if an underlying sand and peat mixture is used. Then, seedlings are transplanted into prepared flats containing an acidic medium (pH 4.0 to 5.5), taking care not to bury the cotyledons. Commercial growers usually put 108 seedlings into a standard flat filled with sterilized medium (Leach 1961). Flats may then be placed back in the greenhouse under shade, where they will remain for 9 months. Overwintering is seldom a problem in a greenhouse as long as plants are prevented from freezing. During seedling growth, plants may be fertilized with about 180 ppm N from a 15-45-5 (N:P₂O₅:K₂O) water-soluble fertilizer also containing 200 ppm calcium chloride (CaCl₂) and 75 ppm magnesium sulfate (MgSO₄). In addition, terminal growth often is pinched back to produce bushier plants. With flame azalea, Malek and others (1992a) reported that lateral shoot development in seedlings could be stimulated by either manual or chemical pinching. Generally, the number of lateral shoots increased with the leaf stage at which manual pinching was imposed. The highest number of shoots resulted by removing the terminal 2 nodes at the 16-leaf stage. Both pinched and nonpinched plants treated with dikegulac-2,3:4,6 bis-O-(1-methylethylidene) α-L-xylo-2-hexulofuranosonic acid-produced more lateral shoots than manual pinching alone. The number of shoots increased linearly with increasing concentrations of dikegular over a range of 0 to 4,000 ppm, whereas responses to 4,000, 6,000, and 8,000 ppm were comparable. However, considerable

reduction in leaf, stem, and root dry weights occurred with increasing concentration. This research also demonstrated that pinching seedlings manually prior to dikegulac treatment did not result in significantly greater numbers of lateral shoots compared to dikegulac treatment of nonpinched plants.

In spring, 1-year-old seedlings are removed from the flats, graded, and planted into pots or prepared beds to grow 1 or 2 more years before planting in permanent locations. They can be placed outdoors to harden off when the chance of killing frost has past, but they must not be exposed to direct sunlight. When plants of Catawba rhododendron were grown in controlled-environment growth chambers under

long days at 16 different day/night temperature combinations, Rowe and others (1994b) found that a day/night cycle of 22/22 °C to 26/22 °C was optimal for seedling growth, whereas cycles ranging from 30/22 °C to 26/22 °C optimized net photosynthesis (Rowe and others 1994c). Similar results were reported for flame azalea (Malek and others 1992b). Throughout propagation and subsequent culture, plants should be examined frequently for insect and disease problems. Rhododendrons can be raised successfully with proper handling of the tender and delicate young seedlings by using a porous, well-drained acidic medium high in organic matter, and by maintaining ample moisture at all times.

References

- Anderson WC. 1984. A revised tissue culture medium for shoot multiplication of rhododendron. Journal of the American Society for Horticultural Science 109(3): 343–347.
- Anderson A, Anderson S. 1994. How to grow rhododendrons from seed. Journal of the American Rhododendron Society 48(1): 10.
- Arocha LO, Blazich FA, Warren SL, Thetford M, Berry JB. 1999. Seed germination of *Rhododendron chapmanii*: influence of light and temperature. Journal of Environmental Horticulture 17(4): 193–196.
- AOSÁ [Association of Official Seed Analysts]. Ì 993. Rules for testing seeds. Journal of Seed Technology 16(3): 1–113. Blazich FA, Warren SL, Acedo JR, Reece WM. 1991. Seed germination of
- Blazich FA, Warren SL, Acedo JR, Reece WM. 1991. Seed germination of Rhododendron catawbiense and Rhododendron maximum: influence of light and temperature. Journal of Environmental Horticulture 9(1): 5–8.
- Blazich FA, Warren SL, Starrett MC, Acedo JR. 1993. Seed germination of Rhododendron carolinianum: influence of light and temperature. Journal of Environmental Horticulture 11(2): 55–58.
- Bowers CG, 1960. Rhododendrons and azaleas, 2nd ed. New York: Macmillan, 525 p.
- Cho MS, Jung JH, Yeam DY. 1981. Studies on seed germination of rhododendron plants. Journal of the Korean Society of Horticultural Science 22: 107–120.
- Cox PA, 1990. The larger rhododendron species. Portland, OR: Timber Press, 389 p.
- Davidian HH. 1992. The *Rhododendron* species. Volume 3. Elepidotes continued, Neriiflorum-Thomsonii, Azaleastrum and Camtschaticum. Portland, OR:Timber Press. 381 p.
- Dirr MA, Heuser Jr CW. 1987. The reference manual of woody plant propagation: from seed to tissue culture. Athens, GA: Varsity Press. 239 p.
- Fordham AJ. 1960. Propagation of woody plants by seed. Arnoldia 20(6): 33–40.
- Gibson WH. 1901. Blossom hosts and insect guests. New York: Newson and Company. 197 p.
- Glenn CT, Blazich FA, Warren SL. 1998. Influence of storage temperatures on long-term seed viability of selected ericaceous species. Journal of Environmental Horticulture 16(3): 166–172.
- Glenn CT, Blazich FA, Warren SL. 1999. Secondary seed dormancy of Rhododendron catawbiense and Rhododendron maximum. Journal of Environmental Horticulture 17(1): 1–4.
- Hartmann HT, Kester DE, Davies FT Jr, Geneve RL. 2002. Hartmann and Kester's plant propagation: principles and practices. 7th ed. Upper Saddle River, NJ: Prentice-Hall. 880 p.

 Hillier Nurseries. 1994. The Hillier manual of trees and shrubs, 6th ed.
- Hillier Nurseries. 1994. The Hillier manual of trees and shrubs. 6th ed. Newton Abbot, Devon, UK: David and Charles. 704 p.

- Leach DG. 1961. Rhododendrons of the world and how to grow them. New York: Charles Scribner's Sons. 544 p.
- LHBH [Liberty Hyde Bailey Hortorium]. 1976. Hortus third: a concise dictionary of plants cultivated in the United States and Canada. New York: Macmillan. 1290 p.
- Malek AA, Blazich FA, Warren SL, Shelton JE. 1989. Influence of light and temperature on seed germination of flame azalea. Journal of Environmental Horticulture 7(3): 109–111.
- Malek AA, Blazich FA, Warren SL, Shelton JE. 1990. Influence of light and temperature on seed germination of flame azalea. Journal of the American Rhododendron Society 44(4): 215–217.
- Malek AA, Blazich FA, Warren SL, Sheiton JE. 1992a. Growth response of seedlings of flame azalea to manual and chemical pinching. Journal of Environmental Horticulture 10(1): 28–31.
- Malek AA, Blazich FA, Warren SL, Shelton JE. 1992b. Initial growth of seedlings of flame azalea in response to day/night temperature. Journal of the American Society for Horticultural Science 117(2): 216–219.
- McCown BH, Lloyd GB, 1983. A survey of the response of *Rhododendron* to in vitro culture. Plant Cell, Tissue and Organ Culture 2: 77–85.
- Odenwald N, Turner J. 1987. Identification, selection, and use of southern plants for landscape design. Baton Rouge, LA: Claitor's Publishing. 660 p.
- Olson Jr DF. 1974. Rhododendron L., rhododendron. In: Schopmeyer CS, tech. coord. Seeds of woody plants in the United States. Agric. Handbk 450. Washington, DC: USDA Forest Service: 709–712.
- Romancier RM. 1970. Ecology of the seedling establishment of *Rhododendron maximum* L. in the southern Appalachians [PhD dissertation]. Durham, NC: Duke University. 189 p.
- Rowe DB, Blazich FA, Warren SL, Ranney TG. 1994a. Seed germination of three provenances of *Rhododendron catawbiense*: influence of light and temperature. Journal of Environmental Horticulture 12(3): 155–158.
- Rowe DB, Warren SL, Blazich FA. 1994b. Seedling growth of Catawba rhododendron: 11. Temperature optima, leaf area, and dry weight distribution. HortScience 29(11): 1298–1302.
- Rowe DB, Warren SL, Blazich FA, Pharr DM. 1994c. Seedling growth of Catawba rhododendron: II. Photosynthesis and carbohydrate accumulation and export. HortScience 29(11): 1303–1308.
- Toole EH, Toole VK, Borthwick HA, Hendricks SB. 1955. Interaction of temperature and light in germination of seeds. Plant Physiology 30: 473–478.
- Wells JS. 1985. Plant propagation practices. Chicago: American Nurseryman Publishing. 367 p.

Rosaceae—Rose family

Rhodotypos scandens (Thunb.) Makino jetbead

Paul O. Rudolf and Peyton W. Owston

Dr. Rudolf (deceased) retired from the USDA Forest Service's North Central Forest and Range Experiment Station; Dr. Owston retired from the USDA Forest Service's Pacific Northwest Research Station

Synonyms. R. tetrapetalus (Sieb.) Makino


Growth habit, occurrence, and use. The only member of the genus *Rhodotypos* introduced to any extent in the United States is jetbead—*R. scandens* (Thunb.) Makino. Native to Japan and central China, jetbead is an upright, spreading, deciduous shrub usually 1 to 2 m tall; it reaches 5.5 m in Japan. It was introduced into cultivation chiefly for ornamental purposes in 1966 (Ohwi 1965; Rehder 1940) and is now considered invasive.

Flowering and fruiting. The showy, white, perfect flowers are 2.5 to 5 cm across and bloom from April to June (Ohwi 1965; Rehder 1940). Jetbead fruits are shiny, black, dry drupes, obliquely ellipsoid in shape (figure 1). They ripen in October or November and persist on the plant well into the winter; each contains 1 small stubby ellipsoidal stone (seed) about 6 mm long, dull tan in color, and characteristically sculpted in the manner of leaf venation, with the "midrib" extending around the longest periphery (figure 2) (Rehder 1940; Wyman 1947).

Collection of fruits, and extraction and storage of seeds. The fruits can be collected from the bushes by hand or flailed onto canvas from October to midwinter (Rudolf 1974). Extraction of stones from the fruits may not be necessary. In one sample, the number of cleaned seeds per weight was 11,488/kg (5,210/lb); purity was 89% and soundness 86% (Rudolf 1974). Seeds of this species are orthodox and can be stored air-dry in open containers at 1 to 10 °C for up to 9 months without loss of viability. Storage in sealed containers and in a vacuum at various humidities did not improve results (Flemion 1933).

Pregermination treatments. The seeds exhibit a combined dormancy that can be overcome by stratification in moist peat for 30 days at 25 to 30 °C, followed by 90 days of stratification at 5 °C (Barton 1961; Flemion 1933). Partially after-ripened seeds subjected to high temperature go into secondary dormancy (Flemion 1933).

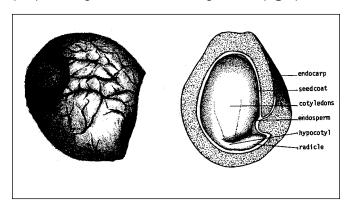
Figure I—Rhodotypos scandens, jetbead: fruit.



Germination tests. Germination tests can be made in sand flats at temperatures of 20 °C (night) and 30 °C (day) for 90 days. In 3 tests, 81% (range 72 to 86%) of stratified seeds germinated, whereas only 16% of untreated seeds germinated (Flemion 1933; Rudolf 1974).

Nursery practice. Seeds should be sown in the fall in mulched or board-covered cold frames. A sowing depth of 12 mm (1 / $_{2}$ in) is suggested. Some germination will take place the second year (Flemion 1933). Slightly green (immature) seeds sown in the fall are reported to germinate in 1 year (Dirr and Heuser 1987). Presumably, stratified seeds could be sown in the spring. In a planting test of slightly green seeds collected in August and sown immediately, 100% germination was seen the next spring (Titus 1940). Stem cuttings of jetbead can be rooted any time that the plants have leaves, but June and July are best. A mistbed or shaded plastic tent is recommended (Dirr and Heuser 1987).

Figure 2—Rhodotypos scandens, jetbead: cleaned seed (left) and longitudinal section through a seed (right).



References

- Barton LV. 1961. Experimental seed physiology at Boyce Thompson Institute for Plant Research, Inc., Yonkers, N.Y. 1924–1961. Proceedings of the International Seed Testing Association 26(4): 561–596.

 Dirr MA, Heuser CW Jr. 1987. The reference manual of woody plant propagation from seed to tissue culture. Athens, GA: Varsity Press. 239 p.
- Flemion F. 1933. Physiological and chemical studies of after-ripening of Rhodotypos kerrioides seeds. Contributions of the Boyce Thompson Institute 5: 143–159.
- Ohwi J. 1965. Flora of Japan. Washington, DC: Smithsonian Institution. 1067
- p. Rehder A. 1940. Manual of cultivated trees and shrubs hardy in North America. 2nd ed. New York: Macmillan. 996 p.
- Titus GR. 1940. So-called 2-year seeds germinated first-year. American
- Nurseryman 72(11): 22.
 Wyman D, 1947. Seed collecting dates of woody plants. Arnoldia 7(9): 53–56.

Anacardiaceae-Sumac family

Rhus L.

sumac

D. Bradley Rowe and Frank A. Blazich

Dr. Rowe is associate professor at Michigan State University's Department of Horticulture, East Lansing, Michigan; Dr. Blazich is alumni distinguished graduate professor of plant propagation and tissue culture at North Carolina State University's Department of Horticultural Science, Raleigh, North Carolina

Growth habit, occurrence, and use. The genus sumac—*Rhus* L.—consists of about 150 species of deciduous or evergreen shrubs, trees, and vines indigenous to temperate and subtropical regions of both hemispheres (LHBH 1976; Rehder 1990; RHS 1994). They occur frequently as pioneer species on disturbed sites and abandoned fields and along woodland borders. However, they are intolerant of shade and cannot compete with invading trees (Gill and Healy 1974). Sumacs are tolerant of poor, sandy, or rocky soils, and of soil moisture regimes ranging from dry to wet. For example, smooth sumac is adaptable to sites ranging from nearly bare rock to sand to heavy clay, and tolerates soil pH from acidic to slightly alkaline (Johnson and others 1966). Species native to North America are listed in table 1.

Three species of the genus *Toxicodendron*—poison-oak, *Toxicodendron diversilobum* (Torr. & Gray) Greene; poisonivy, *T. radicans* (L.) Kuntze; and poison-sumac, *T. vernix* (L.) Kuntze—also are included because they are referred to frequently as *R. diversiloba* Torr. & Gray, *R. radicans* L., and *R. vernix* L., respectively. Laurel-sumac—*Malosma laurina* (Nutt.) Nutt. ex Abrams), until recently known as *Rhus laurina* Nutt.—is also included for the same reason.

Members of the sumac genus are shrubs, vines, or trees with alternate, simple, or featherlike (pinnate) compound leaves. Winter buds are minute, naked (without scales), and covered with dense hairs. Sumacs are fast growing and usually short-lived plants. Roots of sumac can spread more than 16 m in each direction, forming an extensive root network near the surface (Duncan 1935).

Sumacs are valuable for erosion control because of proliferation of rhizomes that results in an extensive root system. The species is ideally suited for roadside plantings, revegetation of areas of eroded or depleted soils, range reclamation and mine spoils restoration, and other conservation plantings (Brinkman 1974; Humphrey 1983). Some are grown as ornamentals for their pinnate foliage; persistent terminal showy fruits; and brilliant red, orange, or yellow

fall color. This is especially true of the cutleaf staghorn sumac -R. hirta (L.) Sudworth 'Laciniata' — with its deeply cut, bright green leaves in summer; brilliant orangered fall color; and twisted, exotic forms in winter (Cross 1988). Sumacs are recommended as ornamental shrubs for dry and open sites, but cultivation is easy in any garden soil.

Species of sumac also provide wildlife with habitat and an important source of food. Their thicket-forming growth provides excellent cover for birds and animals. The fruits, produced in large quantities each year, are eaten by over 30 species of birds, as well as rodents and other mammals. The twigs and leaves are browsed by deer (*Odocoileus* spp.), moose (*Alces americana*), and mountain sheep (*Ovis* spp.) (Elias 1989; Strauss 1988). The wood is soft, weak, and of no commercial value (Elias 1989). However, skunkbush was once used by Native Americans for food, as a tobacco substitute, and for making baskets. In addition, some species can be processed to yield tannin and lacquer (LHBH 1976).

Geographic races and hybrids. There is some disagreement among taxonomists as to the classification of genera (*Rhus* vs. *Toxicodendron*) and particular species. For example, prairie sumac is often considered to be a variety or race of shining sumac (Elias 1989). In addition, natural hybridization occurs in the wild (Johnson and others 1966).

Flowering and fruiting. Plants are dioecious (flowers imperfect, one sex) or polygamous (flowers imperfect and perfect, both sexes). Flowers are small and rather inconspicuous and are borne in terminal or axillary clusters in the spring (table 2). They are pollinated by bees. Fruits are small, hairy, berry-like drupes, rounded to egg-shaped, containing a single nutlet or seed without endosperm (figures 1–3) (Brinkman 1974; Elias 1989). In most species, fruits form a dense cluster and ripen in the fall and may persist on the plant through winter. Seeds are spread primarily by birds and small mammals (Brinkman 1974). Sumacs generally produce copious quantities of seeds with some seeds produced nearly every year.

| Scientific names & synonym(s) | Common name(s) | Occurrence |
|---|-------------------------------------|---|
| R. aromatica Ait. | fragrant sumac, lemon | Vermont & Ontario to Minnesota, |
| R. canadensis Marsh. | sumac, sweet-scented sumac | S to Florida & Louisiana |
| R. choriophyllum Woot. & Standl. | Mearns sumac | S New Mexico & Arizona & |
| | | adjacent Mexico |
| R. copallina L. | shining sumac, winged | Maine & Ontario to Minnesota, |
| | sumac, mountain sumac, | S to Florida & Texas |
| D alabas I | wing-rib sumac, dwarf sumac | Maina ta British Calumbia Sta |
| R. glabra L. Schmaltzia glabra Small | smooth sumac, scarlet sumac | Maine to British Columbia, S to Florida & Arizona |
| Scrimalizia giabra Small R. borealis Greene | | riorida & Arizona |
| R. hirta (L.) Sudworth | staghorn sumac, velvet sumac | Quebec to Ontario, S to Georgia, |
| R. typhina L. | sagnorii sarriac, vervet sarriac | Indiana. & Iowa |
| R. integrifolia (Nutt.) Benth. & Hook. | lemonade sumac, sourberry, | S California & Baja Californa |
| f. ex Brewer & S. Wats. | lemonade berry | o Camorina di Baja Camorina |
| R. kearneyi Barkl. | Kearney sumac | Arizona & N Baja California |
| R. lanceolata (Gray) Britt. | prairie sumac | S Oklahoma & É Texas to S New |
| R. copallina var. lanceolata Gray | • | Mexico & adjacent Mexico |
| R. michauxii Sarg. | false poison sumac | North Carolina to Georgia |
| Schmaltzia michauxii M. Small | | |
| R. microphylla Engelm. ex Gray | desert sumac, scrub sumac, | SW US & adjacent Mexico |
| | small-leaf sumac | |
| R. ovata S. Wats. | sugarbush, sugar sumac | Arizona, S California, N Baja California |
| R. ovata var. traskiae Barkl. | | III |
| R. trilobata Nutt. | skunkbush, ill-scented sumac | Illinois to Washington, California, |
| Schmaltzia anisophylla Greene | | & Texas |
| S. trilobata var. anisophylla (Greene) Barkl. R. virens Lindheimer ex Gray | evergreen sumac, tobacco | SW US |
| M. Virens Lindheimer ex Gray | sumac, lentisco | 344 03 |
| Related Taxa | sumac, ientisco | |
| | noisen sels | Buisish Calumbia to Baia California |
| Toxicodendron diversilobum (Torr. & Gray) Greene | poison-oak | British Columbia to Baja California |
| R. diversiloba Torr. & Gray | | |
| R. toxicodendron ssp. diversilobum | | |
| Torr. & A. Gray) Engl. | | |
| T. radicans ssp. radicans (L.) Kuntze | poison-ivy | Nova Scotia to Florida, W to |
| R. radicans L.; R. toxicodendron L. | F 2 | Minnesota, Nebraska, & Arkansas |
| T. vernix (L.) Kuntze | poison-sumac, swamp sumac, | Swamps, Maine to Minnesota, S |
| R. vernix L. | poison elder | to Florida & Louisiana |
| Malosma laurina (Nutt.) Nutt. ex | laurel-sumac | S California, Baja California |
| Abrams | | |
| R. laurina Nutt. | | |

Collection of fruits, seed extraction, and cleaning.

Fruit clusters, which may be picked by hand as soon as they are ripe, are often available until late in the year. If collected early, fruits of smooth sumac and staghorn sumac, which occur in very dense clusters, may need additional drying and should be spread out in shallow layers for drying. However, fruits usually will be dry enough to process if they are collected in late fall or early winter (Brinkman 1974). Hybrid clumps often are found where smooth sumac and staghorn sumac occur near each other (Johnson and others 1966). These hybrid clumps may have seed-stalk heads that appear normal, but most seeds therein are generally empty, with the

few full seeds usually infertile. Care must be taken to avoid such hybrid clumps. Even seeds of nonhybrid clumps should be checked carefully before collection to make certain that an excessive amount of empty seeds are not present. An estimate of the amount of empty seeds can be determined by crushing a small sample with a pair of pliers (Johnson and others 1966).

Dried fruit clusters can be separated into individual fruits by rubbing or beating the clusters in canvas sacks, followed by screening to remove debris (Brinkman 1974). Seeds can then be cleaned by running them through a macerator with water to remove remaining pieces of seedcoats

| Speicies | Growth habit & max height | Flowers | Fruits |
|---|---|---|--|
| R. aromatica | Shrub to 2.5 m | Yellowish, in clustered spikes 5–20 cm long, forming short panicles that appear before leaves | Red, hairy, 6 mm across; early summ persist into early winter |
| R. choriophylla | Shrub or small tree to 5 m with an open irregular crown | Tiny, in dense branched clusters 5–6 cm long & wide from July–August | Red, hairy, 6-8 mm across |
| R. copallina | Shrub or small tree to 6 m | Greenish, in dense terminal panicles | Red, hairy; late summer, persist into winter |
| R. glabra | Shrub or tree to 6 m | Green, in dense panicles 10–25 cm long | Scarlet, hairy; summer |
| R. hirta | Shrub or tree to 9 m, twigs densely pubescent | Greenish in dense, terminal panicles 10–20 cm long | Crimson, densely hairy; late summer persist on plant into winter |
| R. integrifolia | Evergreen shrub or tree to 9 m | White or pinkish in pubescent panicles | Dark red, hairy; spring |
| R. kearneyi | Large shrub or tree to 5 m | White in short, crowded clusters at tips of branchlets | Reddish, hairy |
| R. lanceolata | Thicket-forming shrub or small tree to 10 m | Yellowish-green to white in dense clusters at end of branchlets in July or August | Dark red, hairy; September or October |
| R. michauxii | Low stoloniferous shrub to 1 m | Greenish-yellow in panicles 10–20 cm long | Scarlet, densely hairy, in dense panicles |
| R. microphylla | Shrub, to 2 m, rarely treelike to 5 m | White in heads or spikes | Globose, to 0.1 cm diameter, orange-red |
| R. ovata | Evergreen shrub to 3 m, rarely a tree to 4.5 m | Light yellow, in short dense spikes | Dark red, hairy; spring |
| R. trilobata | Shrub to 2 m | Greenish, in clustered spikes, appearing before leaves | Red, hairy; spring |
| R. virens | Shrub | White to 4 cm long in terminal panicles | _ |
| RELATED TAXA | | , | |
| T. diversilobum T. radicans ssp. radicans | Shrub to 2.5 m, sometimes climbing Trailing or climbing vine, shrub, or rarely a tree | Greenish, in axillary panicles Greenish white in panicles 3–6 cm long | Whitish Whitish, berrylike 5–6 mm across, in axillary clusters; early summer, persisting into winter |
| T. vernix | Shrub or small tree to 9 m | Greenish, in slender panicles 8–20 cm long | Greenish white in pendent axillary panicles to 20 cm long; pedicles persist through winter |
| M. laurina | Shrub, 3–6 m | Greenish white, in dense panicles 5–10 cm long | Whitish; early summer |

and empty seeds. Such thorough cleaning is seldom practiced except for skunkbush; seeds of other species are sown with pieces of the fruit wall still attached (Brinkman 1974). Trials have shown that about 99% of the empty seeds of smooth sumac can be removed by flotation, as empty seeds float and filled ones sink (Johnson and others 1966). However, the flotation method of separating empty seeds is not always successful with seeds of staghorn sumac (Brinkman 1974). Number of seeds per unit weight and seed yields vary among species (table 3).

Storage. Seeds of sumac are orthodox in storage behavior and can be stored over winter and possibly for years without special treatment (Dirr and Heuser 1987). Seeds of smooth sumac stored at room temperature for 10

years still exhibited over 60% germination, suggesting that controlled storage conditions are not required. Seeds of shining sumac have even survived 5 years of burial in the soil in Louisiana (Haywood 1994). However, Farmer and others (1982) recommend storing dried seeds of smooth sumac and shining sumac in sealed glass containers at 3 °C. Seeds of other species should be stored under a temperature range from 0 to 5 °C.

Pregermination treatments. Seeds of sumac need to be scarified in concentrated sulfuric acid for 1 to 6 hours, depending upon the species—then either fall-planted out-of-doors or stratified for approximately 2 months at about 4 °C before planting (Hartmann and others 2002). Farmer and others (1982) reported that without scarification, < 5%

Figure I—*Rhus*, sumac: fruits of *R. triblobata*, skunkbush (**lef**t) and *R. hirta*, staghorn sumac (**right**).

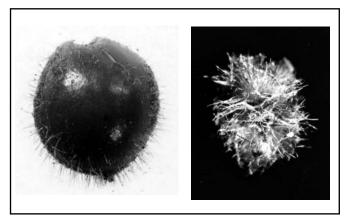


Figure 2—Rhus, sumac; Malosma, laurel-sumac: nutlets (seeds) of R. glabra, smooth sumac (upper left); R. integrifolia, lemonade sumac (upper right); M. laurina, laurel-sumac (middle left); R. ovata, sugarbush (middle right); R. triblobata, skunkbush (bottom left); R. hirta, staghorn sumac (bottom right).


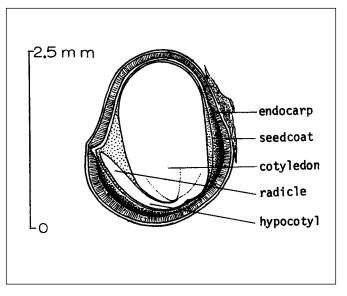


Figure 3—*Rhus hirta*, staghorn sumac: longitudinal section of a seed.



of seeds of smooth sumac germinated, but 3 to 4 hours of scarification in concentrated sulfuric acid promoted an average of 58% germination. Even after 20 years, without scarification, 3% of the seeds receiving no acid treatment germinated. However, there was a gradual increase in the number of decayed seeds with increasing durations of scarification (Farmer and others 1982).

In other species such as fragrant sumac and skunkbush, seed dormancy is caused by both a hard seedcoat and a dormant embryo, thus requiring both scarification and stratification for optimum germination (Heit 1967). These 2 treatments must be performed in proper sequence for springsown seeds, but the moist prechilling treatment is not necessary for fall-sown seeds. Scarification with sulfuric acid for about 1 hour followed by cold stratification at 1 to 4 °C for 1 to 3 months is recommended for seeds of fragrant sumac. Skunkbush requires 1.5 to 2 hours of scarification and 1 month or slightly longer of moist prechilling for maximum germination (Heit 1967; Weber and others 1982). Seeds of evergreen sumac need to be acid-scarified with concentrated sulfuric acid for 50 minutes and then cold-stratified for 73 days (Hubbard 1986; Tipton 1992).

High temperatures also are effective in removing seed-coat dormancy, a phenomenon that occurs naturally during wildfires. Germination of prairie sumac increases after seeds are exposed to fire (Rasmussen and Wright 1988). High temperatures scarified seeds of prairie sumac when temperatures reached 76 °C in wet environments or 82 °C in dry environments. Heat ruptures the seedcoats and waxy cuticle, enabling seeds to imbibe water. Heat generated on or near the soil surface by fire (82 °C) is sufficient to scarify seeds

| | | | Cle | aned seeds (x1,0 | 00)/weight | | |
|-----------------|----------------------------------|-----------|-------------|------------------|------------|-------|---------|
| | Fruits (x1,000)/wt Range Average | | | | | | |
| Species | /kg | /b | Лeg | /b | /kg | /b | Samples |
| R. copallina | _ | _ | 81.4–173.8 | 37.0–79.0 | 125.4 | 57.0 | 4 |
| R. glabra | 50.6-105.6 | 23.0-48.0 | 52.8-277.2 | 24.0-126.0 | 107.8 | 49.0 | 28 |
| R. hirta | 66.0 | 30.0 | 107.1-148.7 | 48.7-67.6 | 117.3 | 53.3 | 5 |
| R. integrifolia | 6.6 | 3.0 | 15.0-17.6 | 6.8–8.0 | 16.7 | 7.6 | 2 |
| R. ovata | 37.4 | 17.0 | 41.1-57.2 | 18.7-26.0 | _ | _ | 2 |
| R. trilobata | 15.4-19.8 | 7.0–9.0 | 23.3-66.0 | 10.6-30.0 | 44.7 | 20.3 | 9 |
| M. laurina | 198.0 | 90.0 | _ | _ | 285.1 | 129.6 | I |

(Rasmussen and Wright 1988). In seeds of nutgall tree, or Chinese gall, or nutgall tree—R. chinensis Mill., a species native to China that is often referred to incorrectly as R. javanica L.—a temperature of 55 ± 7.4 °C was successful in overcoming the impermeable seedcoat (Washitani 1988). With increasing temperature, shorter exposures became sufficient to render seeds permeable, but temperatures > 75 °C damaged seeds and resulted in lower germination. The most favorable regimes among those tested were temperatures of 65 to 75 °C for durations of 30 to 120 minutes, which frequently occur on denuded ground during the midday hours of clear spring and summer days (Washitani 1988).

Other scarification treatments include hot water and mechanical scarification. A 2-minute submersion in boiling water was the most effective of timed heat treatments for seeds of smooth sumac (Johnson and others 1966). Germination of seeds of prairie sumac scarified with sulfuric acid was greatest when they were soaked for 60 minutes but was less than that of seeds that were mechanically scarified or treated with wet heat at 94 or 97 °C (Rasmussen and Wright 1988).

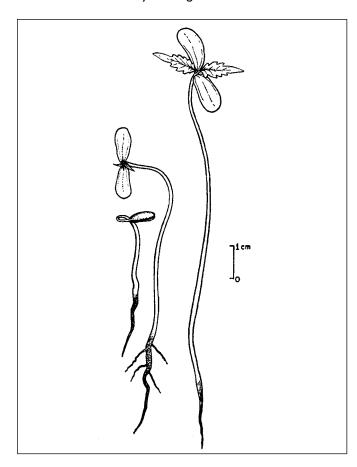
The degree of seedcoat hardness and embryo dormancy varies within and among seedlots for most species (Hartmann and others 2002; Krugman and others 1974). Seed sources also must be considered when determining scarification and stratification pretreatments. This is true for sumacs, as individual seedlots and seed sources vary in their acid treatment requirements to remove seedcoat dormancy (Heit 1967). Test averages alone are not a good representation of germination potential because of wide family differences and a significant family by treatment interaction (Farmer and others 1982). For example, germination of individual clonal seedlots of smooth sumac ranged from 25 to 75% (Farmer and others 1982). Family differences in germination are apparently based on variable susceptibility of individual seeds to scarification (Farmer and others 1982).

The duration of scarification and stratification should be determined for each seedlot.

Germination tests. Light and temperature influence germination, which is epigeal (figure 4). When seeds were subjected to total darkness, the percentage germination of seedlots of smooth sumac (Brinkman 1974) and prairie sumac (Rasmussen and Wright 1988) were reduced. Heit (1967) also stressed the importance of germination in the presence of light. Likewise, temperature also is important. Evergreen sumac germinated at temperatures ranging from 21 to 30 °C (Tipton 1992), similar to that reported for other sumacs (Brinkman 1974). Final percentage germination declined with increasing temperature from a predicted maximum of 52% at 21 °C, whereas maximum germination rate increased with temperature to a predicted maximum of 69% germination at 31 °C. These results demonstrate that under low temperatures, germination would be delayed and slow, but eventually yield more seedlings. Under high temperatures, germination would also be delayed, but relatively rapid, yet it would yield few seedlings (Tipton 1992). In studies with alternating day/night temperatures, percentage germination of smooth sumac and shining sumac seedlots was significantly greater when they were subjected to an alternating temperature (16/8 hours) of 20/10 °C than at 15/5 °C or 30/20 °C. Germination rate was also affected germination was completed within 10 days at 20/10 °C and 30/20 °C but took 20 days at 15/5 °C (Farmer and others 1982). Maximum germination of prairie sumac occurred when seeds were subjected to alternating temperatures of 20/10 °C with a short-day light cycle of 8 hours of light and 16 hours of darkness (Rasmussen and Wright 1988).

Gibberellins and ethylene or ethephon (2-chloroethyl phosphonic acid) are known to overcome dormancy in seeds of some species by completely or partially substituting for the moist-prechilling requirement (Hartmann and others 2002; Norton 1985). This was true for seeds of staghorn sumac, as germination after 30 days was higher for seeds

Figure 4—*Rhus hirta*, staghorn sumac: seedling development at 2, 4, and 17 days after germination.



incubated for 24 hours in 100 mg/liter gibberellic acid (GA) (26% germination) than 0, 1, 10, or 1000 mg/liter GA (19, 22, 24, and 22% germination, respectively). When seeds were stratified at 4 °C for 0, 10, 20, or 30 days, percentage germination increased with the length of the stratification period to a maximum of 48%. However, combining infusion of GA into seeds with cold stratification did not further enhance germination if the stratification period exceeded 10 days (Norton 1986, 1987). In contrast, promotion of germination due to ethephon was demonstrated only after 20 or 30 days of stratification, whereas no effect was observed in the absence of a cold treatment (Norton 1985). A combination of ethephon treatment at 200 mg/liter for 24 hours followed by 30 days of cold treatment at 4 °C increased germination to 60%.

Soil pH has some influence on germination. Once prairie sumac seeds were scarified, germination occurred under a wide range of pH (4 to 10), but highest germination

occurred at a pH of 10 (Rasmussen and Wright 1988). In nature, soil pH increases for a short time following fire. Increased pH is attributed to ash deposition on burned areas. Fire enhances these conditions, thus aiding establishment following burning. Furthermore, seedling emergence and root growth of staghorn sumac were inhibited by simulated acid rain (Lee and Weber 1979), which tended to lower soil pH.

In addition, exudates from leaves of sumac (identified as miasmins and saprolins) inhibit germination and seedling growth of a number of other plants (Matveev and others 1975). Water-soluble extracts from leaves of shining sumac had an adverse effect on germination and radicle growth of loblolly pine—*Pinus taeda* L.—which suggests that shining sumac, a common shrub on southern pine sites, may interfere with regeneration of loblolly pine from seeds (Smith 1990). Furthermore, extracts from seeds of skunkbush inhibited growth of brome—*Bromus* L. spp.—either by killing newly germinated seeds or by reducing coleoptile growth by 30% compared to the control (Hampton and Singh 1979).

Nursery practice and seedling care. Sumacs can be propagated from seeds, by rooting stem cuttings (Hartmann and others 2002; Tipton 1990), or by field-planting root cuttings in early spring (Cross 1982, 1988; Jonsson and Zak 1975; Hartmann and others 2002). Although sumacs are heavy seed producers, commercially they are usually propagated vegetatively by root cuttings (Cross 1988; Jonsson and Zak 1975).

When propagating by seeds, the ideal sowing time depends on the species. Seeds that do not require stratification, such as those of shining, smooth, and staghorn sumacs, are sown best in the spring after a scarification treatment. Seeds scarified in sulfuric acid should be rinsed thoroughly with running water prior to sowing. Species that exhibit double dormancy, such as fragrant and skunkbush, can be either subjected to scarification and stratification and planted in spring or they can be scarified and sown in the fall, thus allowing winter temperatures to provide moist prechilling naturally (Dirr and Heuser 1987). In general, seeds should be sown at least 1.3 linear cm (1/2 in) deep at a rate of about 82 viable seeds/linear m (25/ft) (Brinkman 1974). However, depth of planting from 0 to 6 cm (0 to 2.4 in) did not affect percentage emergence of seeds of prairie sumac (Rasmussen and Wright 1988).

References

- Brinkman KA. 1974. Rhus L., sumac. In: Schopmeyer CS, tech. coord. Seeds of woody plants in the United States. Agric. Handbk. 450. Washington, DC: USDA Forest Service: 715–719.
- Cross RE Sr. 1982. Propagation and production of *Rhus typhina* 'Laciniata', cutleaf staghorn sumac. Combined Proceedings of the International Plant Propagators' Society 31: 524–527.
- Cross RÉ Sr. 1988. Persistence pays: a Minnesota nursery spent years refining its propagation method for cutleaf staghorn sumac but says it was well worth the effort. American Nurseryman 168(12): 63, 65–67.
- Dirr MA, Heuser CW Jr. 1987. The reference manual of woody plant propagation: from seed to tissue culture. Athens, GA: Varsity Press. 239 p.
- Duncan WH. 1935. Root systems of woody plants of old fields of Indiana. Ecology 16: 554–567.
- Elias TS. 1989. Field guide to North American trees. 2nd ed. Danbury, CT: Grolier Book Clubs. 948 p.
- Farmer RE, Lockley GC, Cunningham M. 1982. Germination patterns of the sumacs, *Rhus glabra* and *Rhus coppalina*: effects of scarification time, temperature and genotype. Seed Science and Technology 10(2): 223–231. Gill JD, Healy WH. 1974. Shrubs and vines for northeastern wildlife. Gen.
- Gill JD, Healy WH. 1974. Shrubs and vines for northeastern wildlife. Ger Tech. Rep. NE-9. Broomall, PA: USDA Forest Service Northeastern Forest Experiment Station. 180 p.
- Forest Experiment Station. 180 p.
 Hampton CO, Singh SP. 1979. The presence of growth and germination inhibitors in the seeds of certain desert plants. Kansas Academy of Science Transactions 82(2): 87.
- Hartmann HT, Kester DE, Davies FT Jr, Geneve RL. 2002. Hartmann and Kester's plant propagation: principles and practices. 7th ed. Upper Saddle River, NJ: Prentice-Hall. 880 p.
- Haywood JD. 1994. Seed viability of selected tree, shrub, and vine species stored in the field. New Forests 8(2): 143–154.
- Heit CE. 1967. Propagation from seed: 7. Successful propagation of six hardseeded group species. American Nurseryman 125(12): 10–12, 37–41, 44–45.
- Hubbard AC. 1986. Native ornamentals for the U.S. Southwest. Combined Proceedings International Plant Propagators' Society 36: 347–350.
- Humphrey EG. 1983. Smooth sumac tested for growth on mine spoils. USDA Soil Conservation Service 4(6): 8.
- Johnson AG, Foote LE, Smithberg MH. 1966. Smooth sumac seed germination. Plant Propagator 12(3): 5–8.
- Jonsson GB, Zak JM. 1975. Propagation of sumac (Rhus) species for Massachusetts roadsides. American Nurseryman 142(6): 14–15, 24, 26, 28.

- Krugman SL, Stein WI, Schmitt DM. 1974. Seed biology. In: Schopmeyer CS, tech. coord. Seeds of woody plants in the United States. Agric. Handbk 450. Washington, DC: USDA Forest Service: 5-40.
- Lee JJ, Weber DE, 1979. The effect of simulated acid rain on seedling emergence and growth of eleven woody species. Forest Science 25(3): 393–398.
- LHBH [Liberty Hyde Bailey Hortorium]. 1976. Hortus third: a concise dictionary of plants cultivated in the United States and Canada. 3rd ed. New York: Macmillan, 1290 p.
- Matveev NM, Krisanov GN, Lyzhenko II. 1975. The role of plant exudates in formation of herbaceous cover under *Robinia pseudoacacia* and sumac protective tree strips in the steppe zone. Nauchnye Doklady Vysshei Shkoly, Biologicheskie Nauki 10: 80–84.
- Norton CR. 1985. The use of gibberellic acid, ethephon and cold treatment to promote germination of *Rhus typhina* L. seeds. Scientia Horticulturae 27: 163–169.
- Norton CR. 1986. Seed germination of Rhus typhina L. after growth regulator treatment. Plant Propagator 32(2): 5.
- Norton CR. 1987. Seed technology aspects of woody ornamental seed germination. Acta Horticulturae 202: 23–34
- Rasmussen GA, Wright HA. 1988. Germination requirements of flameleaf sumac. Journal of Range Management 41(1): 48–52.
- Rehder A. 1990. Manual of cultivated trees and shrubs hardy in North America. 2nd ed. Portland, OR: Dioscorides Press. 996 p.
- RHS [Royal Horticultural Society]. 1994. The new Royal Horticultural Society dictionary index of garden plants. Griffiths M, ed. London: Macmillan Press. 1234 p.
- Smith NE. 1990. Water-soluble extracts from leaves of shining sumac inhibit germination and radicle growth of loblolly pine. Tree Planters' Notes 41(3): 33–34.
- Strauss ŠÝ. 1988. Determining the effects of herbivory using naturally damaged plants. Ecology 69(5): 1628–1630.
- Tipton JL. 1990. Vegetative propagation of Mexican redbud, larchleaf goldenweed, littleleaf ash, and evergreen sumac. HortScience 25(2): 196–198.
- Tipton JL. 1992. Requirements for seed germination of Mexican redbud, evergreen sumac, and mealy sage. HortScience 27(4): 313–316.
- Washitani I. 1988. Effects of high temperature on the permeability, and germinability of the hard seeds of *Rhus javanica* L. Annals of Botany 62: 13–16.
- Weber GP, Wiesner LE, Lund RE. 1982. Improving germination of skunkbush sumac and serviceberry seed. Journal of Seed Technology 7(1): 60–71.

Grossulariaceae—Currant family

Ribes L.

currant, gooseberry

Robert D. Pfister and John P. Sloan

Dr. Pfister is a professor of forestry at the University of Montana, Missoula; Mr. Sloan is at the USDA Forest Service's Lucky Peak Nursery, Boise, Idaho

Growth habit, occurrence, and use. The currant and gooseberry genus—*Ribes*— includes about 150 species of deciduous, (rarely) evergreen, shrubs that grow in the colder and temperate parts of North America, Europe, Asia, and South America. The unarmed species are commonly called currants; the prickly species are gooseberries. Of the more important species for which seed data are available, 16 are native to the United States and 1 was introduced from Europe (table 1). These species generally occur as rather low-growing shrubs, although 3 species can attain heights of 3 to 4 m (table 2).

Six of the more showy species—alpine, American black, golden, wax, clove, and winter currants—are cultivated for their colorful fruit, attractive flowers, and ornamental foliage. Berries are made into jam, jelly, pie, juice, and syrup. All native species are valuable as food and cover for wildlifeand many provide browse for livestock (Plummer and others 1968). Golden and clove currants have been used in shelterbelt plantings in the prairie-plains and intermountain regions. The former also has been widely planted for erosion control (Pfister 1974). Golden, wax, white-stem, and gooseberry currants are valued as ornamentals in the United States and Canada (Barnes 1986). Currants are shade tolerant (Quick 1954). Many species regenerate vegetatively as well as from seed (Dittberner and Olson 1983; Wasser 1982). Most are rhizomatous (Lotan and others 1981). Seeds of currants remain viable in soil for long periods of time (Lyon and Stickney 1976).

Germination is stimulated by disturbances such as fire (Lotan and others 1981; Morgan and Neuenschwander 1985; Young 1983). Consequently, currants are common pioneer species on hot burns occurring on xeric sites (Hopkins and Kovalchik 1983). However, their seedcoats are relatively thin and may be destroyed by severe fires. Moist mineral soil with high amounts of humus provides a good seedbed for currants. Seeds are often introduced to the seedbank by birds and mammals that cannot digest the

seeds (Lyon and Stickney 1984). Moss and Wellner (1953) suggested that, in the northern Rocky Mountains, seeds are also directly deposited simply by falling to the ground below parent plants. Seeds remain viable in the soil for long periods of time (Lyon and Stickney 1976). Moss and Wellner (1953) found soil-borne seeds of prickly currant more than 200 years old.

Many species serve as alternate hosts to white pine blister rust—*Cronartium ribicola* J.C. Fischer—a disease that has severely affected forest ecology and forest management practices (Ketcham and others 1968). Wax currant has also been shown to produce allelopathic effects (Heisey 1982).

Geographic races. Nine of the species listed (table 1) have recognized varieties; these species are pasture, Sierra, and Missouri gooseberries, and alpine, clove, winter, wax, Hudson Bay, and sticky currants. Distinctions in the first 5 species are not clearly related to geographic races, whereas the last 4 species contain geographic races (Hitchcock and others 1955; Rehder 1940; Steyermark 1963).

Flowering and fruiting. Flowers are bisexual (dioecious in alpine currant), usually small and greenish, but yellow to red in some species (Rehder 1940). The flowers are borne singly or in few- to many-flowered racemes from April to June (table 3). Flowers are often wind-pollinated (Quick 1954). Fruit is a green, many-seeded, glandular or smooth berry 6 to 13 mm in diameter (figure 1) that ripens in early to late summer. Mature fruits are red in some species, from purple to black in others, and occasionally red, yellow, or black within a species (table 4). Bees are very important to pollination of some European currants (Blasse and Hofman 1988). A mature seed (figure 2) is filled with a large endosperm containing a minute, rounded embryo (figure 3). Seeds are dispersed almost entirely by birds and mammals during the summer and fall.

The earliest seedcrops produced by Sierra gooseberry and prickly and sticky currants are borne when the plants are 3 to 5 years old. Good seedcrops are borne at intervals

| Scientific name & synonym(s) | Common name(s) | Occurrence |
|--|---|--|
| R. alpinum L. R. opulifolium L. | alpine currant | Europe to Siberia |
| R. americanum P. Mill. R. floridum L'Herit. | American black currant | Nova Scotia to Alberta, S to Virginia & New Mexico |
| R. aureum Pursh | golden currant, | E Washington to Saskatchewan & South |
| Chrysobotrya aurea (Pursh) Rydb. R. flavum Colla; R. tenuiflorum Lindl. | slender golden currant, flowering currant | Dakota, S to California & New Mexico |
| R. aureum var. villosum DC . R. odoratum H. Wendl. Chrysobotrya odorata (Wendl.) Rydb. | clove currant, buffalo currant | South Dakota & Minnesota, S to Missouri, W Texas, & Arkansas |
| R. cereum Dougl. | wax currant, | British Columbia to central |
| R. churchii A. Nels & Kenn. R. inebrians Lindl.; R. pumilum Nutt. | squaw currant | Montana, S to northern Mexico |
| R. cynosbati L. | pasture gooseberry, | Nova Scota to Alberta, S to |
| Grossularia cynosbati (L.) Mill. R. gracile Michx. | eastern prickly gooseberry | Virginia, Nebraska, & New Mexico |
| R. hudsonianum Richards. | Hudson Bay currant, wild black | Alaska to Hudson Bay, S to N |
| R. petiolare Dougl. R. inerme Rydb. Grossularia inermis (Rydb.) Cov. & Britt. R. divaricatum Dougl. var. inerme (Rydb.) McMinn | currant, northern black currant white-stem gooseberry | California, Utah, Wyoming, & Minnesota British Columbia to Montana, S to California & New Mexico |
| R. purpusii Koehne ex Blank. | | |
| R. lacustre (Pers.) Poir. | prickly currant, | Alaska to Newfoundland, S to |
| Limnobotrya lacustris Rydb. R. echinatum Dougl.; R. grossulariodes Michx. R. parvulum Rydb. | swamp gooseberry, swamp black currant | California, South Dakota, & Pennsylvania |
| R. missouriense Nutt. | Missouri gooseberry | Minnesota to Connecticut, S |
| Grossularia missouriensis (Nutt). Cov. & Britt. R. gracile Pursh, not Michx. | riissouri gooseberry | to Tennessee, Arkansas, & Kansas |
| R. montigenum McClatchie | gooseberry currant, | British Columbia to Montana, |
| Limnobotrya montigena McClatchie Rydb. R. lacustre var. molle Gray. | alpine prickly currant, mountain gooseberry | S to S California & New Mexico |
| R. lentum Cov. & Rose; R. molle Howell | Sierra currant | C Overen N. Celifornia 8 W. Neveda |
| R. nevadense Kellogg R. ascendens Eastw.; | Sierra currant | S Oregon, N California, & W Nevada |
| R. oxyacanthoides ssp. irriguum | Idaho gooseberry, | British Columbia, S to NE |
| (Dougl.) Sinnott R. irriguum Dougl. R. divaricatum var. irriguum (Dougl.) Gray | inland black gooseberry | Oregon & E to W Montana |
| Grossularia irrigua (Dougl.) Cov. & Britt. | C: | California O NI and |
| R. roezlii Regel Grossularia roezlii (Regel) Cov. & Britt. R. amictum Greene; R. aridum Greene | Sierra gooseberry | California & Nevada |
| R. urlsonianum Greene | dlaaf aaaabaum. | Managhuratta ta Naus Yauli |
| R. rotundifolium Michx. Grossularia rotundifolia (Michx.) Cov. & Britt. R. triflorum Willd. | roundleaf gooseberry, Appalachian gooseberry | Massachusetts to New York S to North Carolina |
| R. sanguineum Pursh | winter currant, | W British Columbia, S to California |
| Calobotrya sanguinea (Pursh) Spach Coreosma sanguinea (Pursh) Spach R. glutinosum Benth. | red flowering currant, Oregon currant, blood currant | |
| R. viscosissimum Pursh | sticky currant | British Columbia to Montana, |
| Coreosma viscosissima (Pursh) Spach R. halli Jancz. | SUCRY CHILAIL | S to California & N Arizona |

Table 2—*Rib*es, currant, gooseberry: growth habit, height at maturity and year of first cultivation Height at Year first **Growth habit** maturity (m) cultivated **Species** R. albinum Dense, unarmed shrub 0.9 - 2.41588 R. americanum Unarmed shrub 0.6 - 1.81727 R. aureum Unarmed shrub 0.9 - 3.01806 R. aureum var. villosum Unarmed shrub 0.9 - 3.01812 Unarmed shrub R. cereum 0.3 - 1.51827 R. cynosbati Prickly shrub 1.5 1759 R. hudsonianum Unarmed shrub 0.3 - 1.81899 R. inerme Prickly shrub 0.9 - 2.11899 R. lacustre Prickly shrub 0.3 - 1.81812 R. missouriense Prickly shrub 0.3 - 1.81907 Low, very prickly shrub 1905 R. montigenum 0.3 - 0.9R. nevadense Unarmed shrub 0.9 - 1.81907 Prickly shrub 1920 R. oxyacanthoides spp. irriguum 0.3 - 2.4R. roezlii Prickly shrub 0.6 - 1.51899 R. rotundifolium Low, prickly shrub 1809 0.9 0.9 - 3.61818 R. sanguineum Unarmed shrub 1827 R. viscosissimum Hardy, unarmed shrub 0.3 - 1.8Source: Pfister (1974).

| Species | Location | Fruit ripening | Flowering |
|---------------------------------|----------|----------------|----------------|
| R. alþinum | Europe | Apr-May | July-Aug |
| R. americanum | _ · | Apr–June | June–Sept |
| R. aureum | _ | Apr–May | June–July |
| R. aureum var.villosum | Wyoming | Late May | Late Aug |
| | Kansas | Mid-Apr | June |
| | _ | Apr–June | June-Aug |
| R. cereum | _ | Apr–June | Aug |
| R. cynosbati | _ | Apr-early June | Late July–Sept |
| R. hudsonianum | _ | May-July | _ ` ` ` . |
| R. inerme | _ | May–June | _ |
| R. lacustre | _ | Apr–July | Aug |
| R. missouriense | _ | Apr-May | June-Sept |
| R. montigenum | _ | Late June-July | Aug-Sept |
| R. nevadense | _ | May-July | <u> </u> |
| R. oxyacanthoides ssp. irriguum | _ | Apr–June | _ |
| R. roezlii | _ | May-June | _ |
| R. rotundifolium | _ | Apr-May | July–Sept |
| R. sanguineum | Oregon | Apr-May | July-Aug |
| - | _ | Mar–June | _ |
| R. viscosissimum | _ | May–june | Aug-Sept |

Sources: Fernald (1950), Hitchcock and others (1955), Krüssmann (1960–1962), Loiseau (1945), Munz and Keck (1965), NBV (1946), Petrides (1955), Pfister (1974),

of 2 to 3 years (Moss and Wellner 1953; Quick 1954). Clove are

Rehder (1940), Stephens (1969), Steyermark (1963), Symonds (1963), Wyman (1949).

1974).

Seed collection and extraction. The fruits should be picked or stripped from the branches as soon as they are ripe to preclude loss to birds. Unless the seeds are to be extracted immediately, fruits should be spread out in shallow layers to prevent overheating (Pfister 1974). Berries of alpine currant

currant, however, produces good crops annually (Pfister

are often allowed to ferment in piles for a few days prior to extraction (NBV 1946). Maceration and washing are used to separate the seeds from the pulp. Dried fruits should first be soaked in water before cleaning. Small quantities of berries can be cleaned in a kitchen blender. The berries are covered with water and ground in the blender for 15 to 45 seconds. After the seeds have separated from the pulp, additional water is added to allow the sound seeds to settle. The pulp,


| | | | | Storage conditions | | |
|---------------------------------|------------------------|-----------------------|---|--------------------|----------|------------|
| | | Fruit characteristics | | | Duration | Viability |
| Species | Surface | Diam (cm) | Ripe color | (°C) | (yr) | at end (%) |
| R. alþinum | Glabrous | _ | Scarlet | _ | _ | _ |
| R. americanum | Glabrous | 0.6 | Black | 6 | 4 | 38 |
| R. aureum | Glabrous | 0.6 | Red, black, or yellow | 21 | 17 | 89 |
| R. aureum var. villosum | Smooth | 1.0 | Black, golden, or reddish brown | 21 | 17 | 32 |
| R. cereum | Glandular | 0.6 | Dull to bright red | 21 | 27 | 4 |
| R. cynosbati | Glandular | _ | Reddish purple | 21 | 7 | 8 |
| R. hudsonianum | Smooth | 1.0 | Black | 21 | 17 | 40 |
| R. inerme | Smooth | 0.6 | Reddish purple | 21 | - 11 | 80 |
| R. lacustre | Glandular | 0.6 | Purple to black | _ | _ | _ |
| R. missouriense | Smooth | 1.3 | Purple to black | _ | _ | _ |
| R. montigenum | Glandular | 0.6 | Red | _ | _ | _ |
| R. nevadense | Glandular Glandular | _ | Blue to black Blue to black | Soil 21 | 4 4 | 81 88 |
| R. oxyacanthoides ssp. irriguum | Smooth | 1.0 | Bluish purple | _ | _ | _ |
| R. roezlii | Glandular Glandular | 1.3 1.3 | Purple or deep reddish brown Purple or deep reddish brown | Soil 2 | 13 12 | 82 45 |
| R. rotundifolium | Smooth | 0.6 | Purple | _ | _ | _ |
| R. sanguimeum | Glandular | 1.0 | Blue to black | _ | _ | _ |
| R. viscosissimum | Glandular | 1.3 | Black | 21 | 17 | 23 |
| | | | | 21 | 22 | 7 |

Sources: Hitchcock (1955), Jepson (1925), Ketchum and others (1968), Munz (1965), Pfister (1974), Quick (1945, 1947, 1954), Rehder (1940), Stephens (1969).

Figure I—Ribes, currant, gooseberry: berries of R. cereum, wax currant (upper left); R. cynosbati, pasture gooseberry (upper right); R. lacustre, prickly currant (middle left); R. montigenum, gooseberry currant (middle right); R. sanguineum, winter currant (bottom left); R. viscosissimum, sticky currant (bottom right).



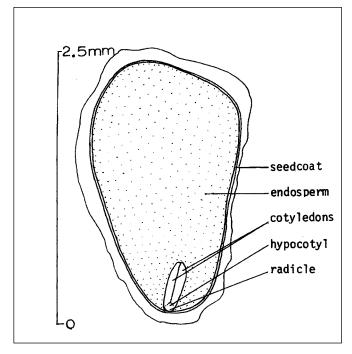
Figure 2—Ribes, currant, gooseberry: seeds of R. cereum, wax currant (upper left); R. hudsonianum, Hudson Bay currant (upper center); R. oxyacanthoides ssp. irriguum, Idaho gooseberry (upper right); R. lacustre, prickly currant (center left); R. montigenum, gooseberry currant (center middle); R. nevadense, Sierra currant (center right); R. roezli, Sierra gooseberry (bottom left); R. sanguineum, winter currant (bottom center); R. viscosissimum, sticky currant (bottom right).



empty seeds, and excess water can then be decanted. Seeds may be washed using a funnel lined with filter paper and then dried on the filter paper (Morrow and others 1954). Munson (1986) recommends replacing the blades in a food-processing blender or milkshake blender with a short length of plastic or rubber hose to extract the seeds. Data on the numbers of cleaned seeds per weight are listed in table 5.

Seed yields from 45 kg (100 lb) of berries was 1.8 kg

Figure 3—*Ribes missouriense*, Missouri gooseberry: longitudinal section through a seed.



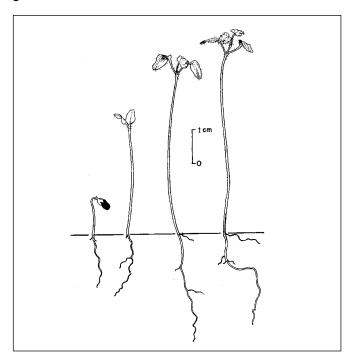
(4 lb) for golden currant, 3.6 kg (8 lb) for clove currant, and 1.8 kg (4 lb) for winter currant (Pfister 1974). One liter of berries from winter currant weighs about 0.5 kg (1 bu weighs about 40 lb). Each prickly currant plant produces around 50 to 75 berries, and each berry has 8 seeds (Moss and Wellner 1953).

Storage. Currant seeds are orthodox and remain viable for long periods when stored in sealed containers at a low moisture content. Temperature is evidently not critical. Samples of Sierra gooseberry seeds buried in soil in inverted open containers for 13 years exhibited 70 to 94% viability (Quick 1947b). Seeds of several species stored dry at room temperature also maintained high viability for periods up to 17 years (table 4).

Germination. In nature, currant seeds normally germinate in spring following dispersal, although some seeds may remain dormant for many years (Moss and Wellner 1953; Quick 1954). The best seedbed appears to be mineral soil well supplied with humus. Germination is epigeal (figure 4). In the laboratory, seeds are slow to germinate except for those of Hudson Bay currant and roundleaf gooseberry. Most species require at least 1 stratification period of fairly long duration to break embryo dormancy (Rudolf 1949). Stidham and others (1980) achieved good germination of golden currant after 10 weeks of wet chilling in distilled water. Impermeable seedcoats also appear to be involved in dormancy of some seedlots of clove and American black currants (Pfister 1974). Germination rate and total can be increased by wet prechilling in sand, peat, or vermiculite or in a mixture of these media. Seed losses from damping-off fungi can be prevented by applying 646 mg of copper

| | | Cleaned seeds (x1,000)/weight | | | | |
|-------------------------|--------------------|-------------------------------|-----------|-------|-----|---------|
| | Place | Range | | Ave | | |
| Species | collected | Лeg | /b | /kg | /b | Samples |
| R. americanum | _ | 544–741 | 247–336 | 690 | 313 | 4 |
| R. aureum | | 441-628 | 200-285 | 514 | 233 | 4 |
| R. aureum var. villosum | North Dakota | 234–395 | 106-179 | 368 | 167 | 8 |
| R. cereum | California | 443-624 | 201–283 | 553 | 251 | 5 |
| R. cynosbati | | 417 –4 87 | 189-221 | 452 | 205 | 2 |
| R. hudsonianum | Idaho | 1,389-2,703 | 630-1,226 | 2,127 | 965 | 12 |
| R. inerme | Idaho & California | 780–877 | 354-398 | 807 | 366 | 5 |
| R. lacustre | California | _ | _ | 1,135 | 515 | |
| R. missouriense | _ | 344–370 | 156-168 | 357 | 162 | 2 |
| R. montigenum | Utah | _ | _ | 313 | 142 | |
| R. nevadense | California | 650-935 | 295-424 | 862 | 391 | 10 |
| R. roezlii | California | 388–650 | 176–295 | 520 | 236 | 10+ |
| R. sanguineum | Oregon | _ | _ | 626 | 284 | I |
| R. viscosissimum | Idaho & California | 562–769 | 255-344 | 657 | 298 | 5 |

Figure 4—*Ribes missouriense*, Missouri gooseberry: seedling development at 2, 7, 23, and 44 days after germination.



oxalate per 100 cm² of culture surface (Quick 1941). Optimal temperature and duration of stratification vary by species and, to a lesser degree, between seedlots within a species. For most species, a second wet chilling and a repeat germination test are necessary to obtain complete germination of viable seed (table 6). The dormancy irregularity within a seedlot provides a natural adaptive advantage: some seeds germinate immediately and some remain dormant in the forest soil until conditions are optimal for germination and development. Many methods of breaking dormancy have been tried on various species, including acid treatment of seedcoat, warm incubation, freeze-and-thaw, and stratification with alternating temperatures (Quick 1939a&b, 1940, 1941, 1943, 1945, 1947a&b). For most species these treatments offer little advantage over normal wet chilling. A lower temperature can improve germination and reduce wetchilling requirements (Fivaz 1931; Pfister 1974). Stidham and others (1980) used potassium nitrate to improve early germination of golden currant. Most tests were conducted in a greenhouse using sand flats moistened with Hoagland's nutrient solution (Quick 1941). Some species showed considerable germination capacity without wet chilling when

| Table 6—Ribes, currant, gooseberry: pregermination treatments and germination test results | | | | | |
|--|--------------------------|---------|---------------------------|------------------|---------|
| | Pregermination treatment | | Germination under test | Germination | |
| Species | Temp (°C) | Days | conditions* (%) | capacity† (%) | Samples |
| R. alþinum | 0 to 10 | 90+ | 80 | _ | 10 |
| R. americanum | –2 to 2 | 90-120 | 68 | 76 | 39 |
| R. aureum | -2 to 2 | 60 | 60 | 63 | 19 |
| R. aureum var. villosum | 20/0 (D/N) | 120 | 94 | 98 | 3 |
| R. cereum | –2 to 0 | 120-150 | 61 | 72 | 61 |
| R. cynosbati | –2 to 5 | 90-150 | 69 | 72 | 19 |
| R. hudsonianum | NP | NP | 57 | 85 | 116 |
| | 0 to 2 | 90-120 | 69 | 76 | 42 |
| R. inerme | 0 | 120-200 | 60 | 74 | 54 |
| R. lacustre | 0 | 120-200 | 48 | 61 | 64 |
| R. missouriense | –2 to 5 | 90+ | 73 | _ | 3 |
| R. montigenum | 0 | 200-300 | 53 | _ | 6 |
| · · | 0 | 120-150 | 8 | 33 | 15 |
| R. nevadense | 0 | 120 | 78 | 87 | 43 |
| R. oxyacanthoides ssp. irriguum | 0 to 5 | 90 | 79 | 81 | - 11 |
| R. roezlii | 0 | 100-150 | 80 | 87 | 200 |
| R. rotundifolia | –2 to 0 | 90+ | 80 | 81 | 10 |
| R. sanguineum | 0–2 | 100-140 | 61 | 64 | 55 |
| R. viscosissimum | -2 to 0 | 140 | 58 | 67 | 88 |

Sources: NBV (1946), Pfister (1974), Quick (1939, 1940, 1941, 1943, 1945, 1947).

Note: D/N = day/night, NP = no pretreatment.

^{*} Virtually all of the tested seeds were stratified and germinated in sand moistened with nutrient solution. The germination tests were conducted under greenhouse conditions for periods of 30 to 40 days.

[†] Germination capacity was determined by retrial stratification and a repeat germination test with conditions about the same as used initially.

investigators alternated diurnal temperatures (25 and 5 or 10 °C)—for example, prickly currant (Miller 1931), clove currant (Quick 1941), roundleaf gooseberry (Fivaz 1931), and sticky currant (Miller 1931). For these tests, 5 minutes of soaking in 2 to 10% sulfuric acid solution improved germination of prickly and sticky currant seeds (Miller 1931). Each species has its own unique germination characteristics, so that no procedure is best for all species. Additional work is needed to fully understand the dormancy mechanisms in the Ribes genus.

Nursery practice. Currant seeds are normally sown in fall, although they can be stratified and sown in spring. Few tests have been conducted to determine which species can be sown in spring without stratification; Hudson Bay currant may be one of these (table 6). Fall-sowing is recommended, especially if seedcoat dormancy is present (Heit 1968). However, Sierra gooseberry seeds must be dried before they

are sown because fresh seeds will not germinate, even after stratification (Quick 1939). If fall-sowing is not possible, the seeds should be stratified before spring-sowing using the procedures summarized in table 6. Seeds should be sown at a rate of 646 to $860/\text{m}^2$ (60 to $80/\text{ft}^2$) (NBV 1946) or 130 viable seeds/m of row (40/ft) and covered to a depth of 3 to 6 mm ($^{1}/_{8}$ to $^{1}/_{4}$ in) (Pfister 1974). Seeds of Sierra gooseberry and wax and Sierra currants may be covered up to 1.3 cm ($^{1}/^{2}$ in) (Quick 1939a, 1940).

The only reported experience in nursery stock production is for clove currant (Pfister 1974). Seedbeds are fall-sown, mulched to a depth of 5 to 8 cm (2 to 3 in) and covered with snow fence. About 20,000 seedlings are produced per kilogram of seeds (9,000/lb) and the normal outplanting age is 2 years. Most species can be propagated readily from hardwood cuttings taken in autumn (Pfister 1974).

References

Barnes HW. 1986. Five *Ribes* species of the U.S. and Canada Rocky Mountains. Plant Propagator 32(2): 9–10.

Blasse W, Hofman S. 1988. Studies on the biology of fertilization in *Ribes rubrum* L. and *Ribes nigrum* L. Archiv für Gartenbau 36(7): 437–448. Dittberner PL, Olson MR. 1983. The plant network data base (PIN):

Dittberner PL, Olson MR, 1983. The plant network data base (PIN):
Colorado, Montana, North Dakota, and Wyoming, FWS/OBS-83/86.
Washingotn, DC: USDI Fish and Wildlife Service, 786 p.

Washingotn, DC: USDI Fish and Wildlife Service. 786 p.
Fernald ML. 1950. Gray's manual of botany. 8th ed. New York: American Book Co. 1632 p.

Fivaz AE. 1931. Longevity and germination of seeds of *Ribes*, particularly *R. rotundifolium*, under laboratory and natural conditions. Tech. Bull. 261. Washington, DC: USDA. 40 p.

Heisey RM. 1982. Allelopathic effects of *Trichostema lanceolatum* (Labiatae) [PhD thesis]. Davis: University of California. 156 p.

Heit CE. 1968. Propagation from seed: 15. Fall planting of shrub seeds for successful seedling production. American Nurseryman 128(4): 8–10.

Hitchcock CL, Cronquist A, Ownbey M, Thompson JW. 1955. Vascular plants of the Pacific Northwest: 3. Saxifragaceae to Ericaceae. Seattle: University of Washington Press. 614 p.

Hopkins WE, Kovalchik BL. 1983. Plant associations of the Crooked River National Grassland. R6-Ecol 133-1983. Portland, OR: USDA Forest Service, Pacific Northwest Region. 98 p.

Jepson WL. 1925. A manual of the flowering plants of California. Berkeley, CA: Associated Students Store. 1238 p.

Ketcham DE, Wellner CA, Evans SS Jr. 1968. Western white pine management programs realigned on northern Rocky Mountain National Forests. Journal of Forestry 66: 329–332.

Krüssmann G. 1960–1962. Handbuch der Laugbehölze. 2 volumes. Berlin: Parey. 495 & 608 p.

Loiseau J. 1945. Les arbres et la forêt. Volume 1. Paris: Vigot. 204 p Lotan JE, Alexander ME, Arno SF, French RE, Langdon OG, Loomis RM, Norum RA, Rothermel RC, Schmidt WC, Van Wagtendonk JW. 1981. Effects of fire on flora: a state-of-knowledge review. Gen. Tech. Rep. WO-16. Washington, DC: USDA Forest Service. 71 p.

Lyon JL, Stickney PF. 1976. Early vegetal succession following large northern Rocky Mountain wildfires. In: Proceedings, Tall Timbers Fire Ecology Conference #14 and Intermountain Fire Council and Land Management Symposium; 1974 October 8–10; Missoula, MT. Tallahassee, FL:Tall Timbers Research Station 14: 355–375.

Miller DR. 1931. *Ribes* seed germination studies. In: Blister rust control work in the Far West. Annu. Rep. 1931. Washington, DC: USDA Bureau of Entomology and Plant Quarantine, Division of Blister Rust Control. 431 p.

Morgan P, Neuenschwander LF. 1985. Modeling shrub succession following clearcutting and broadcast burning. In: Loran JE, Brown JK, eds. Fire's Effects on Wildlife Habitat: Symposium Proceedings. Gen. Tech. Rep. INT-186. Ogden, UT: USDA Forest Service, Intermountain Forest and Range Experiment Station: 83–90.

Morrow EB, Darrow GM, Scott DH. 1954. A quick method of cleaning berry seed for breeders. Proceedings of the American Society of Horticultural Science 63: 265.

Moss VD, Wellner CA. 1953. Aiding blister rust control by silvicultural measures in the western white pine type. Circ. 919. [Washington, DC]: USDA. 32 p.

Munson RH. 1986. Extracting seeds from fleshy fruits. Plant Propagator 32(2): 14–15.

Munz PÀ, Keck DD. 1965. A California flora. Berkeley: University of California Press. 1651 p.

NBV [Nederlandsche Boschbouw Vereeniging]. 1946. Boomzaden: handleiding insake het oogsten, behandelen, bewaren en uitzaaien van boomzaden. Wageningen, The Netherlands: Ponsen & Looijen. 171 p.

Petrides GA. 1955. A field guide to trees and shrubs. Boston: Houghton Mifflin, 431 p.

Pfister RD. 1974. Ribes L., currant, gooseberry. Seeds of woody plants in the United States. Agric. Handbk. 450. Washington, DC: USDA Forest Service: 540–542.

Plummer AP, Christensen DR, Monsen S. 1968. Restoring big-game range in Utah. Pub. 68-3. Salt Lake City: Utah Division of Fish and Game. 183 p. Quick CR. 1936. Experimental germination of *Rib*es seeds, 1934–35. Serial

80. Berkeley, CA: USDA Bureau of Entomology and Plant Quarantine. 55 p.

Quick CR. 1939a. Experimental germination of Ribes seed, 1937. Serial 100.
 Berkeley, CA: USDA Bureau of Entomology and Plant Quarantine. 30 p.
 Quick CR. 1939b. Experimental germination of Ribes seeds, 1935, with a report of cultural methods now used. Serial 101. Berkeley, CA: USDA Bureau of Entomology and Plant Quarantine. 52 p.

Quick CR. 1940. Experimental germination of Ribes seeds, 1939. Serial 107. Berkeley, CA: USDA Bureau of Entomology and Plant Quarantine. 52 p. Quick CR. 1941. Experimental germination of Ribes seed, 1940. Serial 111.

Berkeley, CA: USDA Bureau of Entomology and Plant Quarantine. 29 p. Quick CR. 1943. Experimental germination of *Rib*es seed, 1942. Serial 116. Berkeley, CA: USDA Bureau of Entomology and Plant Quarantine. 23 p.

Quick CR. 1945. Experimental germination of Ribes and pine seeds, 1944. Serial 125. Berkeley, CA: USDA Bureau of Entomology and Plant Quarantine. 32 p.

- Quick CR. 1947a. Experimental germination of Ribes and pine seeds, 1945. Serial 135. Berkeley, CA: USDA Bureau of Entomology and Plant
- Quarantine. 35 p. Quick CR. 1947b. Some experimental aspects of *Ribes* seed longevity. Serial 137. Berkeley, CA: USDA Bureau of Entomology and Plant Quarantine.
- 8 p. Quick CR. 1954. Ecology of the Sierra Nevada gooseberry in relation to blister rust control. Čirc. 937. Washington, DC: USDA. 30 p.
- Rehder A. 1940. Manual of cultivated trees and shrubs. 2nd ed. New York:
- Macmillan. 2996 p.
 Rudolf PO. 1949. First the seed, then the tree. In: USDA Yearbook of Agriculture (1948):Trees. 127–135.
- Stephens HA. 1969. Trees, shrubs, and woody vines in Kansas. Lawrence:
- University Press of Kansas. 250 p.
 Steyermark JA. 1963. Flora of Missouri. Ames: Iowa State University Press.

- Stidham ND, Ahring RM, Claypool PL. 1980. Chemical scarification, moist prechilling, and thiourea effects on germination of 18 shrub species. Journal of Range Management 33(2): 115-118.
- Symonds GWD. 1963. The shrub identification book. New York: M. Barrows and Co. 379 p.
- Wasser CH. 1992. Ecology and culture of selected species. In: Revegetating Disturbed Lands in the West. FWS/OBS-82/56. Washington, DC: USDI Fish and Wildlife Service: 263-265.
- Wyman D. 1949. Shrubs and vines for American gardens. New York: Macmillan, 442 p.
- Young RR 1983. Fire as a vegetation management tool in rangelands of the Intermountain region. In: Monsen SB, Shaw N, eds. Managing Intermountain Rangelands: Improvement of Range and Wildlife Habitats. Gen. Tech. Rep. INT-157. Ogden, UT. USDA Forest Service, Intermountain Forest and Range Experiment Station: 18–31.

Fabaceae—Pea family

Robinia L.

locust

David F. Olson, Jr., and Robert P. Karrfalt

Dr. Olson retired from the USDA Forest's Southeastern Forest Experiment Station; Mr. Karrfalt is director of the USDA Forest Service's National Seed Laboratory, Dry Branch, Georgia

Growth habit, occurrence, and use. The locust genus—Robinia—includes 9 species, with 8 varieties native to the United States and Canada (BONAP 1996). Four species, 6 varieties, and 4 hybrids are considered here (table 1). Most of these species are shrubs and a few are deciduous trees. Black locust is a medium-sized tree 12 to 18 m high with a maximum of 30 m (Roach 1965). It reaches its best development in the Appalachian region and has been widely planted in the Western Hemisphere and Europe. The rapid growth of black locust on good sites, its nitrogen-fixing ability, and the durability of its wood (especially for fence posts) makes black locust one of the most valuable species in the genus. Bristly locust and its variety Kelsey locust are low shrubs, 0.6 to 3 m high (Fernald 1950). They are useful for erosion control because of prolific root sprouting. Growth of locust species is very good on calcareous soils, but bristly locust will grow also on strip mine spoils, where acid soils have pH values as low as 4.0. Bristly locust is a triploid and Kelsey locust is a diploid (Whitaker 1934). New Mexican locust is a small tree, 3 to 7.5 m high (Wooten 1913).

Flowering and fruiting. The perfect flowers occur in racemes originating in the axils of leaves of the current year; they appear in the spring and early summer (Radford and others 1964; Sargent 1965). Flowers are pollinated by insects, especially bees (Robertson 1928). The fruit, a legume (figure 1), ripens in the autumn and contains 4 to 10 dark brown to black seeds about 4.8 to 6 mm long (figure 2) (Olson 1974; Small 1933). When they ripen, the legumes (pods) become brown and open on the tree, releasing the seeds. Black locust begins seed-bearing at about 6 years of age and produces good crops every 1 to 2 years (Little and DeLisle 1962; Olson 1974). Seeds contain no endosperm (figure 3).

Collection, cleaning, and storage. Ripe seeds should be collected before the legumes open. Legumes can be picked from the trees by hand or flailed or stripped onto

canvas or plastic sheets from late August throughout the winter (table 2). The legumes should be spread out to air-dry until they are brittle to facilitate breaking them open. Alternatively, they can be dried in a forced-air seed or cone drier if a faster result is needed or if natural drying conditions are too humid. Once the legumes are brittle, they can be threshed by flailing them in a bag or by running them through a macerator or brush machine (chapter 3). Chaff and light seeds can be removed by fanning or flotation in water. Legumes of New Mexican locust should be collected soon after ripening, because they open rapidly once ripening is complete (Olson 1974). Seed weights are similar among the locusts (table 3). Soundness and purity of seedlots is high. Seedlot purities of 97% and soundness of 90 to 99% have been obtained (Olson 1974). Locust seeds are orthodox in storage behavior. In prolonged storage, dry seeds retain their viability for 10 years or more if placed in closed containers at 0 to 4.5 °C. For periods of 3 to 4 years, open storage in a cool, dry place can be practiced (Olson 1974). Seeds can be stored dry and sown within a year (Wyman 1953).

Pregermination treatment. Dormancy in untreated seeds of locust is entirely due to impermeable seedcoats. Prompt germination can be induced by proper scarification. Several methods have been devised for this. The most welldeveloped treatment, with concentrated sulfuric acid, has been used on both New Mexican (Cox and Klett 1984) and black locusts (Brown 1973; Chapman 1936; Meginnis 1937; Olson 1974, Singh and others 1991). Myatt (1991) reports a much-refined acid scarification procedure. First the seeds are sized in a 2-screen cleaner using a 3.2-mm (#8) roundhole top screen and a 2.8-mm (#7) round-hole bottom screen. Larger seeds were found to require a shorter acid treatment than do small seeds. By treating the sizes separately, fewer of the seeds remain impermeable and fewer are damaged by too-long a treatment. Large seeds are treated for 45 to 60 minutes, medium seeds from 60 to 75 minutes, and small seeds from 75 to 90 minutes. Seeds are first wet with

| Scientific name & synonym(s) | Common name(s) | Occurrence |
|---|---------------------------------|--|
| R. × ambiqua Poir. (pro sp) R. × ambique var. bella-rosea (G. Nicholson) Rehder R. × dubia Foucault | locust | North Carolina |
| R. hispida L. R. pallida Ashe R. speciosa Ashe R. grandiflora auct. non Ashe nec L. nec Schneid. | bristly locust | Nova Scotia & Maine S to Florida, W to Ontario, Minnesota, & Texas |
| R. hispida var. fertilis (Ashe) Clausen R. fertilis Ashe R. grandiflora Ashe R. pedunculata Ashe | bristly locust | Connecticut S to North Carolina,W to Iowa |
| R. hispida var. kelseyi (Colwell ex Hutchinson) Isely R. kelsyi Cowell ex Hutchinson | Kelsey locust | Kentucky, Tennessee, North & South Carolina; also New Jersey |
| R. hispida var. nana (EII.) DC. R. elliottii (Chapman) Ashe ex Small R. nana EII. | bristly locust | S Appalachian Mtns of Alabama, Georgia, North & South Carolina, Kentucky,& Tennessee |
| R. hispida var. rosea Pursh R. albicans Ashe R. boyntonii Ashe R. leucantha Rehd. | mossy locust, bristly locust | S Appalachian Mtns of Alabama, Georgia, North & South Carolina, Kentucky, & Tennessee |
| R. x holdtii Beissn. R. x coloradensis Dode | Holdt locust | Colorado, Utah, & Wyoming |
| R. x longiloba Ashe (pro sp.) | locust | North & South Carolina |
| R. x margarettiae Ashe (pro sp.) R. x salvinii Rehd. | Margarett locust | New Brunswick & Nova Scotia S to Georgia, W to Ontario & Ohio |
| R. neomexicana Gray R. luxurians (Dieck) Schneid. ex Tarouca & Schneid. R. neomexicana var. luxurians (Gray) Dieck R. neomexicana var. subvelutina (Gray) (Rydb.) Kearney & Peebles | New Mexican locust | Wyoming S to New Mexico & Texas, W to California |
| R. neomexicana var. rusbyi (Woot. & Standl.) Martin & Hutchins ex Peabody R. breviloba Rydb. R. rusbyi Woot. & Standl. | Rusby locust | Arizona & New Mexico |
| R. pseudoacacia L. R. pseudoacacia var. rectissima (L.) Raber | black locust | Nova Scotia & New Brunswick S to Florida, W to Washington & California |
| R. viscosa Vent. | clammy locust | Nova Scotia & New Brunswick S to Georgia, W to Ontario, Wisconsin, & Tennessee |
| R. viscosa var. hartwegii (Koehne) Ashe R. hartwegii Koehne | Hartweg locust | Georgia & North & South Carolina |

water in a leak-proof plastic tub. The concentrated sulfuric acid is added at a rate of 720 ml/4.5 kg of seeds. This amount of seeds is easily worked. A small amount of additional water is added to allow the seeds to be stirred with a wooden slat during the treatment. Stirring should be almost constant to evenly distribute the acid and thus prevent burning of individual seeds. At the end of the prescribed time in the acid, the seeds should be rinsed thoroughly in running water, then next soaked overnight in water. Those that have

been successfully scarified will swell. Air-drying the treated seeds just enough to surface-dry them will allow the swollen seeds to be screened from the non-swollen seeds using the 2-screen machine. The top screen for this second screening would be about a 4-mm (#10) round-hole screen. The non-swollen seeds can be retreated in acid for 45 to 60 minutes using the same procedure as with the full lot. Swollen seeds are now ready for planting. They may be temporarily placed in a cooler for a few days until planted. If only 1 cycle of

Figure I—Robinia, locust: legumes (pods) of *R. hispida* var. rosea, mossy locust (**left**); *R. hispidus* var. fertilis, bristly locust (**top center**); *R. neomexicana*, New Mexican locust (**bottom center**); *R. pseudoacacia*, black locust (**right**).


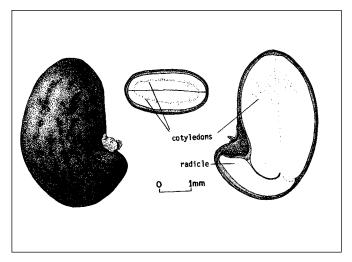



Figure 3—*Robinia pseudoacacia*, black locust: exterior (**left**) and longitudinal (**right**), and cross (**center**) sections of a seed.



acid is planned, a test sample should be run to determine the length of soak. Here small seed samples are soaked in acid for progressively longer intervals until a majority of the seeds are swollen following the water soak. Predetermined soaking times have varied from 10 to 120 minutes (Heit 1967; Meginnis 1937). Acid scarification is hazardous, so wearing adequate protective clothing—face shield and rubber gloves, boots, and apron—is mandatory.

Figure 2—Robinia, locust: seeds of *R. hispidus* var. fertilis, bristly locust (**top left**); *R. hispida* var. rosea, mossy locust (**top right**); *R. neomexicana*, New Mexican locust (**bottom left**); and *R. pseudoacacia*, black locust (**bottom left**).



A second widely used method is hot water treatment (Singh and others 1991; Wilson 1944). This procedure can be done by bringing a container of water to a boil, removing it from the heat, and pouring in the seeds. The water and seeds are then allowed to cool overnight. Although not practiced, it is reasonable to assume that the sizing of the seeds described above for acid would allow for a more complete scarification. Burning a hole in the seedcoat with a heated needle, nicking the seedcoat with a clipper, and heat shock (alternate boiling and cold water dips) have also been tried (Singh and others 1991). The nicking was as effective as the acid, burning less effective, and heat shock, even with multiple cycles of hot and cold, was still less effective.

Germination tests. Germination tests on scarified seeds may be made with any conventional medium. After 10 to 40 days at diurnally alternating temperatures of 30 °C in the day and 20 °C at night, germination capacities of several species of locust ranged from 10 to 93% (Olson 1974). Light is not required for germination (Heit 1968; Meginnis 1937). Germination capacity depends primarily on the effectiveness of the scarification treatment in making the seedcoat permeable to water without damaging the embryo (Meginnis 1937). For seeds used in a germination test, mechanical scarification with a needle, razor blade, or clipper can be done rapidly and without the hazards of handling acid. Acid-treated seeds have also been found to mold much more easily than mechanically treated seeds in germination tests at the USDA Forest Service's National Seed Laboratory (Karrfalt 1990).

| Species | Flowering | Fruit ripening | Seed dispersal |
|--------------------------|------------|----------------|----------------|
| R. hispida | May-June | July–Sept | _ |
| R. hispida var. fertilis | Early June | Sept | Oct–Nov |
| R. neomexicana | <u> </u> | Sept | Sept-Oct |
| R. pseudoacacia | _ | Sept-Oct | Sept-Apr |

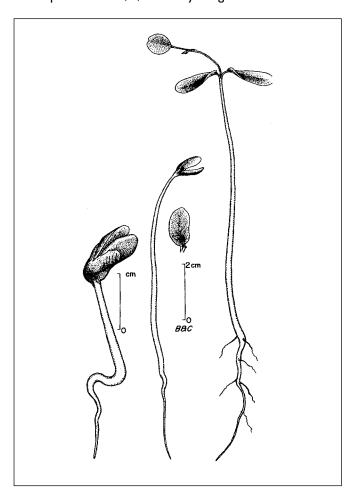
| Species | Seed yield/fruit weight | | Cleaned seeds/weight | |
|--------------------------|-------------------------|---------|----------------------|---------|
| | /45.4 kg | /100 lb | Лeg | /b |
| R. hispida var. fertilis | _ | _ | 50,715 | 23,000 |
| R. hispida | _ | _ | 61,080 | 27,700 |
| R. neomexicana | 9 | 20 | 47,630 | 21,600 |
| R. pseudoacacia | 6.8–15 | 15–33 | 52,920 | 24,000* |

For official germination testing, the Association of Official Seed Analysts (AOSA 1993) prescribe a pretreatment of a 1-hour soak in concentrated sulfuric acid, then chilling for 21 days at 20 °C. International rules (ISTA 1993) prescribe either scarification of the seeds at the cotyledon end or soaks in sulfuric acid until the surface of the seedcoats are pitted. Germination is then carried out at alternating temperatures of 20/30 °C for 14 days.

Nursery practice. Locust seeds may be drilled in rows 15 to 20 cm (6 to 8 in) apart at a rate of 65 to 100 seeds/m (20 to 30/ft), or broadcast in fertile soil from March to May. Seeds should be covered with about 6 mm ($^{1}/_{4}$ in) of soil, sand, or a mixture of sand and sawdust (McWilliams 1970; Olson 1974). Seeds should be treated with a nitrogen inoculant, especially if the seedbeds have been fumigated. Mulching is not mandatory, but a light straw mulch has been used advantageously in the culture of bristly locust in New York (McWilliams 1970). Germination is epigeal (figure 4). Seedlings of locust have large roots, and raising nursery beds 15 to 20 cm (6 to 8 in) facilitates lifting. One-year-old seedlings can be planted successfully on most fertile soils. Chaney and Kozlowski (1974) found that the addition of anti-transpirants to the nursery soil before sowing would reduce germination but had the potential to improve the growth and water balance of the surviving seedlings.

Direct seeding. Locust is often used in revegetating disturbed sites such as road cuts and strip mines. It is important in such areas to cover the seeds with about 6 mm

Figure 4—Robinia pseudoacacia, black locust: seedling development after 1, 3, and 8 days of germination.



 $(^{1}/_{4}$ in) of soil, as in the nursery. Brown (1973) reported a 10- to 60-fold improvement in germination from covering the seeds planted on West Virginia mine spoils. Brown also found (1973) that soil compaction from grading the sites and herbaceous competition resulted in poorer conditions for germination and seedling establishment. Salinity can also be

a problem along highways and in dry countries where irrigation must be practiced in agroforestry applications. Under salinity levels of 0.05 to 0.80%, black locust germination was reduced and occurred more slowly (Bangash 1977; Bicknell and Smith 1975).

References

- AOSA [Association of Official Seed Analysts]. 1993. Rules for testing seeds. Journal of Seed Technology 16(3): 1–113.
- Bangash SH. 1977. Salt tolerance of forest tree species as determined by germination of seeds at different salinity levels. Pakistan Journal of Forestry 27(2): 93–97.
- Bicknell SH, Smith WH. 1975. Influence of soil salt, at levels characteristic of some roadside environments, on the germination of certain tree seeds. Plant and Soil 43(3):719–722.
- BONAP [Biota of North America Project]. 1996. The digital checklist of the vascular flora of North America [website available at http://www.bonap.org].
- Brown JH. 1973. Site factors and seeding methods affecting germination and survival of tree species direct-seeded on surface-mined areas. Bull. 620. Morgantown: West Virginia University Agricultural Experiment Station. 25 p.
- Chaney WR, Kozlowski TT. 1974. Effects of antitranspirants on seed germination, growth, and survival of tree seedlings. Plant and Soil 40(1): 225–229.
- Chapman AG. 1936. Scarification of black locust seed to increase and hasten germination. Journal of Forestry 34: 66–74.
- Cox RA, Klett JE. 1984. Seed germination requirements of native Colorado plants for use in the landscape. Plant Propagator 30(2): 6–10.
- Fernald ML. 1950. Gray's manual of botany. 8th ed. New York: American Book Co. 1632 p.
- Heit CE. 1967. Propagation from seed: 6. Hard seededness—a critical factor. American Nurseryman 125 (10): 10–12, 88–96.
- Heit CE. 1968. Thirty five years testing of tree and shrub seed. Journal of Forestry 66: 632–634.
- ISTA [International Seed Testing Association]. 1993. Rules for testing seeds: rules. Seed Science and Technology 21 (Suppl.): 1–259.
- Karrfalt RP. 1990. Personal observation. Dry Branch, GA: USDA Forest Service, National Tree Seed Laboratory.
- Little EL Jr, Delisle AL. 1962. Time periods in development: forest trees of North America, table 104. In: Biological handbook on growth. Altman PL, Dittmer D, eds. Washington, DC: Federation of American Societies for Experimental Biology.

- McWilliams JL. 1970. Arnot bristly locust. Harrisburg, PA: USDA Soil Conservation Service. 9 p.
- Meginnis HG. 1937. Sulphuric acid treatment to increase germination of black locust seed. Agric. Circ. 453. Washington, DC: USDA. 34 p.
- Myatt A. 1991. Personal communication. Washington, OK: Oklahoma Department of Agriculture, Forestry Division.
- Olson DF. 1974. *Robinia*, locust. In: Schopmeyer CS, tech coord. Seeds of woody plants in the United States. Agric. Handbk. 450. Washington, DC: USDA Forest Service: 728–731.
- Radford AE, Ahles HE, Bell CR 1964. Guide to the vascular flora of the Carolinas. Chapel Hill: University of North Carolina Book Exchange, 383 p.
- Roach BA. 1965. Black locust (*Robinia pseudoacacia* L.). In: Burns RM, Honkala BH, eds. Silvics of forest trees of the United States. Agric. Handbk. 271. Washington, DC: USDA Forest Service: 642–648.
- Robertson C. 1928. Flowers and insects. Lancaster, PA: Science Press, 22 | p Sargent CS. 1965. Manual of trees of North America (exclusive of Mexico). 2nd ed. New York: Dover. 934 p.
- Singh DP, Hooda MS, Bonner FT. 1991. An evaluation of scarification methods for seeds of two leguminous trees. New Forests 5(2): 139–145.
- Small JK. 1933. Manual of the southeastern flora. New York: J.K. Small. 1554 p.
- Swingle CF, comp. 1939. Seed propagation of trees, shrubs, and forbs for conservation planting. SCS-TP 27. Washington, DC: USDA Soil Conservation Service. 198 p
- Whitaker TW. 1934. A karyo-systematic study of *Robinia*. Journal of the Arnold Arboretum 15: 353–357.
- Wilson JK. 1944. Immersing seeds of species of *Robinia* in boiling water hastens germination. Journal of Forestry 42: 453–454.
- Wooten EO. 1913. Trees and shrubs of New Mexico. Bull, 87: State College: New Mexico Agricultural Experiment Station. 159 p.
- Wyman D. 1953. Seeds of woody plants. Arnoldia 13: 41–60.

Rosaceae—Rose family

Rosa L.

rose, briar

Susan E. Meyer

Dr. Meyer is a research ecologist at the USDA Forest Service's Rocky Mountain Research Station Shrub Sciences Laboratory, Provo, Utah

Growth habit, occurrence, and uses. The genus Rosa is found primarily in the North Temperate Zone and includes about 200 species, with perhaps 20 that are native to the United States (table 1). Another 12 to 15 rose species have been introduced for horticultural purposes and are naturalized to varying degrees. The nomenclature of the genus is in a state of flux, making it difficult to number the species with precision. The roses are erect, clambering, or climbing shrubs with alternate, stipulate, pinnately compound leaves that have serrate leaflets. The plants are usually armed with prickles or thorns. Many species are capable of clonal growth from underground rootstocks and tend to form thickets. Usually found in the more moist but sunny parts of the landscape, wild roses provide valuable cover and food for wildlife, especially the birds and mammals that eat their hips and act as seed dispersers (Gill and Pogge 1974). Wild roses are also utilized as browse by many wild and domestic ungulates. Rose hips are an excellent source of vitamin C and may also be consumed by humans (Densmore and Zasada 1977). Rose oil extracted from the fragrant petals is an important constituent of perfume. The principal use of roses has clearly been in ornamental horticulture, and most of the species treated here have been in cultivation for many years (Gill and Pogge 1974).

Many roses are pioneer species that colonize disturbances naturally. The thicket-forming species especially have potential for watershed stabilization and reclamation of disturbed sites. If roses are to be used for these purposes, it is greatly preferable to utilize species native to the region rather than exotics, which can become serious pests. An

| cientific name | Common name(s) | Geographic distribution |
|----------------------------------|--------------------------------------|---|
| R. acicularis Lindl. | prickly rose | Circumboreal, S in North America to Utah, New Mexico, Nebraska, & New York |
| R. blanda Ait. | meadow rose, smooth rose | E North America, S to Missouri & Nebraska |
| R. californica Cham. & Schlecht. | California rose | S Oregon, S to Baja California |
| R. canina L. | dog rose | Introduced from Europe; locally escaping in E North America |
| R. eglanteria L. | sweetbriar rose, eglantine | Introduced from Europe; naturalized in the Pacific NW & in E North America |
| R. gymnocarpa Nutt. | baldhip rose, dwarf rose | Pacific NW S to central California & E to Montana & Idaho |
| R. multiflora Thunb. ex Murr. | multiflora rose, | Introduced from Japan; widely naturalized in E North America |
| R. nutkana K. Presl. | Nootka rose | Alaska S to California, Utah, & Colorado |
| R. rugosa Thunb. | rugosa rose, hedgerow rose | Introduced from E Asia; naturalized in E & mid-W North America |
| R. setigera Michx. | prairie rose, climbing rose | Mid-W United States S to Texas; naturalized in E North America |
| R. wichuraiana Crépin. | wichura rose, memorial rose | Introduced from EAsia; locally escaping in E North America |
| R. woodsii Lindl. | Woods rose | Widely distributed in W & mid-W North America |

example is the multiflora rose, a Japanese species that was widely promoted as a "living fence" in a previous era (Anderson and Edminster 1954). It has invaded thousands of acres of unimproved pastureland in the eastern United States and is now the target of a large and expensive control program (Mays and Kok 1988).

Flowering and fruiting. The large, perfect flowers are usually borne singly or in groups of 2 or 3, though some species (for example, wichura, multiflora, and prairie roses) have flat-topped inflorescences with few to many flowers. The flowers generally appear in late spring or early summer and are insect-pollinated. They are perigynous, with the 5 sepals, 5 to many petals, and many stamens inserted on the edge of the hypanthium and the many pistils borne within its cup. In fruit, the hypanthium enlarges to become the fleshy, berrylike hip (figure 1), and the pistils become single-seeded achenes (figures 2 and 3). The achene wall is usually hard, bony, and resistant to damage.

The fruits may ripen from late summer to fall, but they usually persist on the plants through the winter, presumably as an enticement to dispersers. The hips are often brightly colored in hues of orange, red, and purple that are attractive to birds. Those that have not been taken by spring are pushed off by the newly developing flowers of the next season. Once on the ground, the hips disintegrate quickly.

Figure 1—Rosa, rose: fruits (hips) of *R. eglanteria*, sweetbriar rose (**top**); *R. multiflora*, multiflora rose (**bottom left**); *R. nutkana*, Nootka rose (**bottom center**); and *R. setigera*, prairie rose (**bottom right**).





Figure 2—Rosa, rose: seeds (achenes) of *R. eglanteria*, sweetbriar rose (**top**); *R. gymnocarpa*, baldhip rose (**second**); *R. multiflora*, multiflora rose (**third**); *R. nutkana*, Nootka rose (**fourth**); and *R. setigera*, prairie rose (**bottom**).



Chalcid wasps of the genus *Megastigmus* (Torymidae) are important predispersal consumers of rose seeds (Mays and Kok 1988; Nalepa 1989). These wasps emerge as adults in spring and oviposit through the hip wall into the ovules of newly developing achenes. Their larvae develop by consuming the seeds over the summer, overwinter as late-instar larvae, pupate in early spring, and emerge as adults in time to repeat the life cycle. Chalcid infestations of 50 to 60% are common (Semeniuk and Stewart 1964; Svejda 1968) and infestations as high as 90% have been reported (Nalepa 1989). Achenes containing chalcid larvae appear normal in size and density and cannot be distinguished by inspection from viable achenes. The native chalcid M. nigrovariegatus Ashmead and the light form of the introduced rose seed chalcid (M. aculeatus Hoffmeyer) attack most if not all species of rose, whereas the dark form is apparently specific to multiflora rose and is being utilized in biocontrol programs (Mays and Kok 1988; Nalepa 1989).

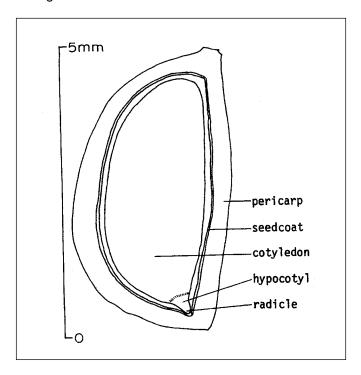
Seed collection, cleaning, and storage. Rose hips may be collected by hand-stripping or by beating them into containers any time after the seeds are fully ripe. Ripeness is signaled by a change in the color of the hips from green to orange, red, or purple. If not processed right away, the hips

should either be refrigerated or spread out to dry, as otherwise they can overheat and the seeds become damaged. The hips should be soaked in water if they have been allowed to dry prior to processing, then macerated using a macerator or similar device. Small lots can be macerated by rubbing the hips through screens. The achenes may be separated from the pulp by flotation or the material may be dried and the achenes cleaned out using a fanning mill. Achene weights vary from 5 to 17 mg $(1.8^{-4} \text{ to } 6.0^{-4} \text{ oz})$ and they number 59,530 to 185,220/kg (27,000 to 84,000/lb), depending on species and seedlot (table 2). Rose seeds may have a limited storage life, with some loss of viability in laboratory or warehouse dry storage after as little as 2 to 3 years (Crocker and Barton 1931; Gill and Pogge 1974), but they are almost certainly orthodox in storage behavior. Seeds of Woods rose have been reported to retain viability in open warehouse storage for 15 years (Stevens and others 1981). Sealed storage of air-dried seeds at low temperature is recommended (Gill and Pogge 1974).

Germination and seed testing. Rose seeds are normally dormant at maturity and require some form of pretreatment in order to germinate. Release from dormancy is a complex process that may involve changes at the pericarp, testa, and embryo levels. The degree of dormancy and the principal level of dormancy control varies among species, cultivars, seedlots, and even among hips within a single bush. Because the achenes have a thick, hard pericarp and do not swell when placed in water, it is often assumed that they are water-impermeable. Work by Svejda (1972) and others has shown that this is not the case. The achenes do take up water, although the mechanical restriction presented by the pericarp can sometimes prevent full imbibition. Tincker and Wisley (1935) showed, for 10 rose species, that

cracking the pericarp alone did not remove dormancy. The importance of including treatments that weaken the pericarp in efforts to remove rose seed dormancy depends on the species and the particular lot. In nursery propagation of the rootstock rose *R. dumetorum* (*R. corymbifera*) 'Laxa', sulfuric acid treatment before warm plus cold stratification improves germination (Roberts and Shardlow 1979). The acid scarification can be eliminated and the warm stratification period shortened if the achenes are warm-stratified with compost activator (Cullum and others 1990). The role of these treatments is apparently to weaken the pericarp along

Figure 3—Rosa setigera, prairie rose: longitudinal section through a seed.



| Species | Mea | n weight | Achenes/weight | | |
|----------------|-----------|---------------|-----------------|---------------|--|
| | mg | oz | Лeg | /lb | |
| R. acicularis | 25–28 | 0.9–1.0 | 35,940-40,130 | 16,300–18,200 | |
| R. blanda | 9–12 | 0.3–0.4 | 81,580-116,860 | 37,000–53,000 | |
| R. californica | 4 | 0.1 | 224,910 | 102,000 | |
| R. canina | 13 (8–17) | 0.5 (0.3–0.6) | 59,530-119,070 | 27,000-54,000 | |
| R. eglanteria | Ì 15 | 0.5 | 68,355 | 31,000 | |
| R. gymnocarþa | 16 | 0.6 | 61,740 | 28,000 | |
| R. multiflora | 6–9 | 0.2-0.3 | 110,250-180,810 | 50,000-82,000 | |
| R. nutkana | 8–15 | 0.3–0.5 | 66,150-132,300 | 30,000-60,000 | |
| R. rugosa | 6–9 | 0.2-0.3 | 114,660-163,170 | 52,000-74,000 | |
| R. setigera | 9 | 0.3 | 110,250 | 50,000 | |
| R. wichuriana | 5 | 0.2 | 185,220 | 84,000 | |
| R. woodsii | 9 (7–13) | 0.3 (0.2–0.5) | 77,170–143,320 | 35,000-65,000 | |

the sutures, whether with acid or through microbial digestion. Responsiveness to warm plus cold stratification can also be increased in R. dumetorum 'Laxa' by vacuum-infiltrating the achenes with growth hormones such as gibberellic acid or benzyladenine (Foster and Wright 1983), which suggests that something other than simple mechanical restriction may be involved. Similarly, in the relatively nondormant multiflora rose, the achenes may be induced to germinate without chilling either by treatment with macerating enzymes that weaken pericarp sutures or by leaching with activated charcoal to remove inhibitors from the incubation solution (Yambe and Takeno 1992; Yambe and others 1992). By using macerating enzymes to remove dormancy, these workers were able to demonstrate a phytochrome-mediated light requirement for germination in this species (Yambe and others 1995). Acid scarification (but not mechanical scarification) is reported to substitute for warm pretreatment in the cultivated rose R. gallica L. (Svejda 1968).

Chilling is the treatment most often applied to remove rose seed dormancy, and the achenes of most species will germinate eventually if chilled for long enough periods. For some species, periods of cold stratification corresponding to a single winter in the field are sufficient, as in prairie, multiflora, and wichura roses (table 3). Achenes of these species may show increased dormancy if the chilling period is preceded or interrupted by periods of incubation at warmer temperatures (Semeniuk and Stewart 1962; Stewart and Semeniuk 1965). Interruption of chilling with warm incubation resulted in secondary dormancy induction only if the temperature of warm incubation was too high. If the seeds were held below this 'compensating' temperature, no change in dormancy resulted, and the seeds could accumulate the effects of chilling across warm interruptions. Seeds whose chilling requirements had just barely been met germinated best at relatively low incubation temperatures, whereas those that had been in chilling for longer than necessary either eventually germinated in chilling or could germinate at a wide range of temperatures, including those above the compensating temperature. Semeniuk and others (1963) showed that, for prairie rose, the effect of the warm pretreatment

| | | Varm tification | Cold st | ratification | Germination | Incubation |
|----------------|------|--------------------|---------|--------------|-------------|------------|
| Species | Days | Temp (°C) | Days | Temp (°C) | temp (°C) | (%) |
| R. acicularis | _ | _ | 365 | 5 | 5 | 57* |
| | 118 | 25 | 90 | 5 | 20, 10/20 | 90* |
| R. blanda | _ | _ | 90 | 5 | 13, 18 | 7† |
| | _ | _ | 270 | 5 | 13, 18 | 53† |
| R. californica | _ | _ | 90 | 5 | _ | 62 |
| R. canina | 60 | 20 | 60 | 4 | _ | 47 |
| | 90 | 20 | 150 | 4 | _ | 34 |
| R. eglanteria | _ | _ | 570 | 5 | 5 | 24 |
| | _ | _ | 450 | 5 | 5 | 40 |
| R. gymnocarpa | _ | _ | 90 | 5 | _ | 43 |
| R. multiflora | _ | _ | 90 | 5 | 15–18 | 45 |
| | _ | _ | 180 | 5 | 15–18 | 60 |
| | _ | _ | 120 | 5 | 5 | 72 |
| R. nutkana | _ | _ | 365 | 4.5 | 4.5 | 65 |
| | _ | _ | 128 | 4.5 | 18.5 | 48 |
| | 128 | 18.5 | 128 | 4.5 | 18.5 | 72 |
| R. rugosa | _ | _ | 90 | 3 | 20–29 | 32 |
| | 60 | 20 | 90 | 3 | 20–29 | 60 |
| | | _ | 210 | 4 | 20 | 85 |
| R. setigera | _ | _ | 120 | 5 | 15–18 | 90 |
| | _ | _ | 90 | 4.4 | 18.3 | 48 |
| R. wichuriana | _ | _ | 60 | 5 | 15–18 | 75 |
| | _ | _ | 45 | 5 | 18.3 | 76 |
| R. woodsii | _ | _ | 120 | 3 | _ | 0 |
| | 60 | 20 | 90 | 3 | | 49 |

Sources: Crocker and Barton (1931), Densmore and Zasada (1977), Gill and Pogge (1974), McTavish (1986), Mirov and Kraebel (1939), Rowley (1956), Semeniuk and Stewart (1962, 1964, 1966), Stewart and Semeniuk (1965), Svejda (1968), Tillberg (1983), Tinker and Wisley (1935).

Based on total viable seeds.

[†] Total viability known to be about 55%; all other percentages based on total seeds, viability unknown.

above the compensating temperature was to induce secondary dormancy at the embryo level. Interestingly, this dormancy could be alleviated only by chilling whole achenes; chilling the embryos did not alleviate their dormancy.

Other species, such as prickly, Nootka, and Woods roses, show much increased germination percentages in response to chilling periods corresponding to a single winter if the chilling period is preceded by a period of warm incubation (table 3). This requirement for warm incubation before chilling would effectively postpone seedling emergence in the field until the second spring after seed production (Densmore and Zasada 1977). The temperature and duration of the warm treatment is sometimes important. In rugosa rose, a warm pretreatment of 60 days at 20 °C before 90 days of chilling at 3 °C increased germination over chilling alone, but longer periods resulted in decreased germination (Svejda 1968). The effect of warm pretreatment on chilling response has been formally documented for only a few rose species, but it is likely that high-viability lots of any species that show minimal germination after 6 months of chilling would be benefitted by a warm pretreatment.

Exactly what changes take place in rose seeds during warm pretreatment or chilling is not known. In many cases, the warm pretreatment seems to have effects at the seed level rather than simply providing an opportunity for pericarp weakening (Densmore and Zasada 1977). Hormonal balance has been implicated in the imposition of dormancy in rose seeds by several workers. Substances leached from dormant rose achenes or obtained from them by grinding have been shown to suppress germination of otherwise nondormant excised rose embryos (Jackson and Blundell 1963, 1965; Svejda and Poapst 1972). Excised seeds with physically disrupted testas showed much lower germination than embryos with testas removed, suggesting that inhibitors leaching from the testa suppressed germination (Jackson and Blundell 1963). Other workers have shown that, although inhibitory substances are present in dormant achenes and may disappear during dormancy loss, their removal alone is not sufficient to induce germination (Julin-Tegelman 1983; Tillberg 1983).

Variation in dormancy-breaking requirements both within and among lots of any rose species make it difficult to predict effective treatments. One of the causes of this variation has been quite well-studied in cultivated tea roses, and the results probably apply to wild species as well. Von Abrams and Hand (1956) were the first to demonstrate that seeds of a given cultivar matured in the field at warmer temperatures were less dormant (that is, had a shorter chilling requirement) than seeds matured at cooler temperatures.

This result has been confirmed by De Vries and Dubois (1987), who also found that warmer maturation temperatures were associated with higher hip set and higher numbers of achenes per hip. Gudin and others (1990) examined the relationship of maturation temperature with developmental rate, endocarp thickness, and dormancy status. They also looked at the effect of the pollen parent in controlled crosses. They found that achenes matured at cooler spring temperatures had slower development, thicker endocarps, and higher levels of dormancy than those matured at warmer summer temperatures. Pollen parent also had an effect on both dormancy and endocarp thickness, presumably through its effect on developmental rate. These workers concluded that the higher dormancy associated with lower maturation temperature was mediated through endocarp thickness, but slow development could also have effects at the testa or embryo level. For example, Jackson and Blundell (1963) reported that excised embryos of rugosa rose grown in Wales were non-dormant, whereas Svejda (1972) and Julin-Tegelman (1983), working with lots grown in Canada and Sweden, reported that excised embryos of this species required 3 to 4 weeks of chilling to become germinable.

Another source of variation in dormancy status for rose achenes is a consequence of the post-maturation environment. Semeniuk and Stewart (1960, 1966) showed for several species that achenes from hips that had overwintered on the bush were more dormant than achenes from those same bushes collected and tested in the fall or stored dry and tested along with the field-overwintered achenes. This effect has also been noted by other workers (Jackson and Blundell 1963; Roberts and Shardlow 1979). It is probably best to collect rose hips soon after they reach maturity and to clean the collections immediately if seed dormancy status is an issue.

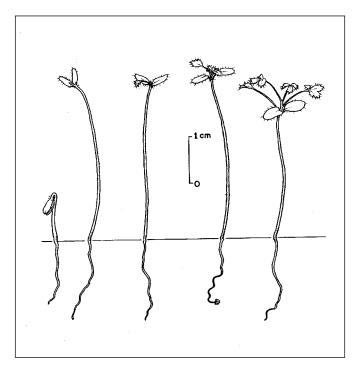
Because of the wide variation in dormancy-breaking requirements within each species, quality evaluations of rose seeds are usually carried out using tetrazolium staining (Gill and Pogge 1974). The achenes are first soaked in water for 24 hours. Firm pressure with a knife on the suture or a tap with a small hammer is used to split open the pericarp. The testa is then scratched or clipped at the cotyledon end and the seed is immersed in 1% tetrazolium chloride for 6 hours at room temperature. The testa is slit along the side and the embryo, which fills the seed cavity, is squeezed or teased out for evaluation (Belcher 1985). The excised embryo method may also be used, although it has little advantage over tetrazolium staining (Gill and Pogge 1974). For purposes of determining fill and chalcid infestation levels, x-radiography is suitable (Belcher 1985).

The preferred method in official testing is also tetrazolium staining (ISTA 1993), although stratification for 28 days at 3 to 5 °C is suggested for multiflora rose (AOSA 1993). For other rose species, the international rules (ISTA 1993) suggest an alternate method of 12 months of stratification, followed by germination in sand at 20 °C for 70 days. Germination is epigeal (figure 4).

Field seeding and nursery practice. Woods rose has been fall-seeded as a part of mixes for revegetation of deer winter ranges in pinyon-juniper and mountain brush communities of the Intermountain West (Plummer and others 1968). It is recommended for areas with more than 300 mm of annual precipitation, and should be broadcast-seeded or drilled with other small-seeded shrubs at rates of 0.5 to 1 kg/ha (0.45 to 0.9 lb/ac). It reportedly is relatively easy to establish from seeds and persists very well after initial establishment. Other native rose species could probably also be direct-seeded successfully in wildland settings.

Planting rose seeds in a nursery setting may be carried out in fall for outdoor cold stratification or in summer for warm followed by cold stratification. Seedlings will emerge the following spring. For spring plantings, the achenes must be appropriately stratified or otherwise pretreated prior to planting. Recommended planting depth is 5 to 10 mm (1/5 to 2/5 in), depending on seed size. Bareroot plants may be produced successfully as 1+0 stock, and container stock

Figure 4—Rosa blanda, meadow rose: seedling development at 1, 3, 6, 26, and 41 days after germination.



can be produced by 3 to 5 months after germination (Landis and Simonich 1984; Shaw 1984). Roses are also readily propagated from cuttings.

References

Anderson WL, Edminster FC. 1954. The multiflora rose for fences and wildlife. Leaflet 374. Washington, DC: U.S. Department of Agriculture.

AOSA [Association of Official Seed Analysts]. 1993. Rules for testing seeds. Journal of Seed Technology 16(3): 1–113.

Belcher E. 1985. Handbook on seeds of browse-shrubs and forbs. Tech. Pub. R8-8. Atlanta: USDA Forest Service, Southern Region. 246 p.

Crocker W, Barton LV. 1931. Afterripening, germination, and storage of certain rosaceous seeds. Contributions to the Boyce Thompson Institute 3: 385–404.

Cullum FJ, Bradley SJ, Williams ME. 1990. Improved germination of *Rosa corymbifera* 'Laxa' seed using a compost activator. Proceedings of the International Plant Propagators' Society 40: 244–250.

Densmore R, Zasada JC. 1977. Germination requirements of Alaskan *Rosa acicularis*. Canadian Field Naturalist 9: 58–62.

DeVries DP, Dubois LAM. 1987. The effect of temperature on fruit set, seed set, and seed germination in 'Sonia' x 'Hadley' hybrid tea rose crosses. Euphytica 36: 117-120.

FosterTC, Wright CJ. 1983. The germination of Rosa dumetorum 'Laxa'. Scientific Horticulture 34: 116–125.

Gill JD, Pogge FL. 1974. Rosa L., rose. In: Schopmeyer CS, tech. coordinator. Seeds of woody plants in the United States. USDA Agric. Handbk. 450. Washington, DC: USDA Forest Service: 732–737.

Gudin S, Arene L, Chavagnat A, Bulard C. 1990. Influence of endocarp thickness on rose achene germination: genetic and environmental factors. HortScience 25: 786–788.

ISTA [International Seed Testing Association]. 1993. Rules for testing seeds: rules 1993. Seed Science and Technology 21 (Suppl.): 1–259.

Jackson GAD, Blundell JB. 1963. Germination in Rosa. Journal of Horticultural Science 38: 310–320.

Jackson GAD, Blundell JB, 1965. Germination of Rosa arvensis. Nature 205: 518–519.

Julin-Tegelman A. 1983. Levels of endogenous cytokinin-like substances in Rosa rugosa achenes during dormancy release and early germination. Zeitschrift für Pflanzenphysiologie 111: 379–388.

Landis TD, Simonich EJ. 1984. Producing native plants as container seedlings. In: Murphy PM, comp. The challenge of producing native plants for the Intermountain area. Gen. Tech. Rep. INT-168. Ogden, UT: USDA Forest Service, Intermountain Research Station: 16–25.

Mays WT, Kok L. 1988. Seed wasp on multiflora rose, Rosa multiflora, in Virginia. Weed Technology 2: 265–268.

McTavish B. 1986. Seed propagation of some native plants is surprisingly successful. American Nurseryman 164: 55–63.

Mirrov NT, Kraebel CJ. 1939. Collecting and handling seed of wild plants. For: Pub. 5. Washington DC: USDA Civilian Conservation Corps. 42 p.

Nalepa CA. 1989. Distribution of the rose seed chalcid Megastigmus aculeatus var. nigroflavus Hoffmeyer (Hymenopytera:Torymidae) in North Carolina. Journal of Entomological Science 24:413–415.

Plummer AP, Christensen DR, Monsen SB. 1968. Restoring big game range in Utah. Pub. 68-3. Salt Lake City: Utah Division of Fish and Game. 183 p. Roberts L, Shardlow ADAS. 1979. Practical aspects of the acid treatment of rose seed. Plant Propagator 25: 13–14.

Rowley GD. 1956. Germination in *Rosa canina*. American Rose Annual 41: 70–73

Semeniuk P, Stewart RN. 1960. Effect of temperature on germination of seeds of four species of Rosa. American Rose Annual 39: 102–106.

Semeniuk P, Stewart RN. 1962. Temperature reversal of after-ripening of rose seeds. Proceedings of the American Society of Horticultural Science 80: 615–621.

Semeniuk P, Stewart RN. 1964. Low-temperature requirements for afterripening of seed of *Rosa blanda*. American Society for Horticultural Science Proceedings 85: 639–641.

- Semeniuk P, Stewart RN. 1966. Effect of temperature and duration of afterripening period on germination of Rosa nutkana seeds. American Society
- for Horticultural Science Proceedings 89: 689–693. Semeniuk P, Stewart RN, Uhring J. 1963. Induced secondary dormancy of rose embryos. Proceedings of the American Society of Horticultural Science 83: 825-828.
- Shaw N. 1984. Producing bareroot seedlings of native shrubs. In: Murphy PM, comp. The challenge of producing native plants for the Intermountain area. Gen. Tech. Rep. INT- 168. USDA Forest Service, Intermountain Forest and Range Experiment Station: 6-15.
- Stewart RN, Semeniuk P. 1965. The effect of the interaction of temperature with after-ripening requirements and compensating temperature on germination of seeds of 5 species of Rosa. American Journal of Botany 52: 755–760.
- Stevens R, Jorgensen KR, Davis JN. 1981. Viability of seed from thirty-two shrub and forb species through fifteen years of warehouse storage. Great Basin Naturalist 41: 274-277.
- Svejda F. 1968. Effect of temperature and seed coat treatment on the germination of rose seeds. HortScience 3: 184-185.
- Svejda FJ. 1972. Water uptake of rose achenes. Canadian Journal of Plant Science 52: 1043-1047.

- Svejda FJ, Poapst PA. 1972. Effects of different after-ripening treatments on germination and endogenous growth inhibitors in Rosa rugosa. Canadian Journal of Plant Science 52: 1049-1058.
- Tillberg E. 1983. Levels of endogenous abscisic acid in achenes of Rosa rugosa during dormancy release and germination. Physiologia Plantarum 58: 243–248.
- Tincker MAH, Wisley MA. 1935. Rose seeds: their after-ripening and germination. Journal of the Royal Horticultural Society 60: 399-417.
- Von Abrams GJ, Hand ME. 1956. Seed dormancy in Rosa as a function of climate. American Journal of Botany 43: 7–12.
- Yambe Y, Takeno K. 1992. Improvement of rose achene germination by treatment with macerating enzymes. HortScience 27: 1018–1020.
- Yambe Y, Hori Y, Takeno K. 1992. Levels of endogenous abscisic acid in rose achenes and leaching with activated charcoal to improve seed germination. Journal of the Japanese Society for Horticultural Science 61: 383-387.
- Yambe Y, Takeno K, Saito T. 1995. Light and phytochrome involvement in Rosa multiflora seed germination. Journal of the American Society for Horticultural Science 120: 953-955.

Arecaceae—Palm family

Roystonea O.F. Cook

royal palm

Kristina F. Connor and John K. Francis

Dr. Connor is a plant physiologist at the USDA Forest Service's Southern Research Station, Auburn University, Alabama; Dr. Francis retired from the USDA Forest Service's International Institute of Tropical Forestry

Synonyms. *Oreodoxa regia* (H.B.K.) for Cuban royal palm; *Roystonea elata* (Bartr.) F. Harper for Florida royal palm. Note that Little (1979) states that the Cuban royal palm has been united with the Florida royal palm, *R. elata*. However, all articles written before and some articles written after 1979 do not unite these 2 species.

Growth habit, occurrence, and use. 2 noteworthy species of Roystonea palms grown in the United States and its territories (table 1). Puerto Rico royal palm is native to Puerto Rico and Viegues, St. Croix in the U.S. Virgin Islands, and possibly Tortola in the British Virgin Islands (Francis 1992; Little and Wadsworth 1964). It has possibly naturalized in the British Virgin Islands and in St. Thomas and St. John in the U.S. Virgin Islands (Francis 1992). The smooth gray trunk with its swollen base and the gracefully drooping fronds are a common sight in the island cities. Its ability to withstand a polluted atmosphere and to grow well on either moist, well-drained soils or nutrientdeprived fill dirt enhances its value as a landscape plant. Francis (1992) reports heights of 26.4 m and diameters of 25 to 70 cm in Puerto Rico. Maximum age is 80 to 110 years, and flowering can begin as early as the seventh year. Little and Wadsworth (1964) and Braun (1983) note heights reaching only 18 m and diameters of 30 to 61 cm for the species, whereas LHBH (1977) reports heights reaching at least 15 m. Because of its ability to withstand hurricaneforce winds, it is able to become dominant in the forest

canopy despite its short stature (Francis 1992). In addition to its importance as an ornamental, the palm's lumber is widely used in rural construction, the leaves as a roof thatch, the flowers as an important nectar source for honey bees (*Apis mellifera* L.), and the fruits as a fat-rich food source for birds (Francis 1992; Little and Wadsworth 1964). The tree apparently has no serious insect pests, but the lumber is susceptible to attack by the dry-wood termite *Cryptotermes brevis* (Walker) (Francis 1992; Little and Wadsworth 1964; Wolcott 1946).

Cuban royal palm is a native of Cuba that is now naturalized in Hawaii (Neal 1965) and in Collier, Dade, and Monroe Counties in Florida (Little 1979; West and Arnold 1952). Like its relative, it too is a widely planted ornamental. There is some variation in reported height growth for the species: Neal (1965) noted heights reaching only 15 to 21 m in Hawaii, but West and Arnold (1952) reported heights of 24 to 34.5 m and diameters up to 61 cm in Florida. LHBH (1977) lists maximum heights of at least 23 m.

Both species grow in the subtropical moist and subtropical wet life zones (Holdridge 1967). Moore (1973) describes other species of royal palm growing on the eastern coast of Mexico, Guatemala, and Honduras, and in Venezuela. Their upper trunks are encased in a green column of leaf sheaths 1 to 3 m long. The pinnate leaves have short petioles, and a sheath and blade 2.4 to 3.7 m long. In Puerto Rico royal palm, the youngest leaflet projects as a spire above the oth-

| Scientific name & synonym(s) | Common name(s) | Occurrence |
|------------------------------|------------------------|--|
| R. borinquena O.F. Cook | Puerto Rico royal palm | Puerto Rico & Vieques; St. Croix, U.S. VirginIslands; Tortola, British Virgin Islands |
| R. elata (Bartr.) F. Harper | Cuban royal palm, | Cuba; naturalized in S Florida & Hawaii |
| R. regia (H.B.K.) O.F. Cook | Florida royal palm | |
| Oreodoxa regia (H.B.K.) | · · | |

ers (Little and Wadsworth 1964), and pinnae grow from the rachis in 2 planes (LHBH 1977). Pinnae grow in several planes along the rachis of each Cuban royal palm leaf. Little and Wadsworth (1964) contend that another characteristic distinguishing Puerto Rico royal palm from Cuban royal palm is that the latter lacks the swollen trunk of the former; however, both West and Arnold (1952) and Neal (1965) report the swollen base—and Neal (1965) and Braun (1983) the swollen middle trunk—in Cuban royal palm.

Flowers and fruits. Flowers of both species develop from buds formed at the base of the leaves. Whitish male and female flowers form on the same panicle, with male flowers of each tree opening and falling before the female flowers to prevent self-fertilization. Generally, each female flower forms between 2 male flowers on the panicle (Francis 1992; Little and Wadsworth 1964). The male flowers have 3 small broad sepals and 3 blunt-pointed petals; the females have 3 small broad sepals and a tubular corolla (Little and Wadsworth 1964).

In Puerto Rico royal palm, the twice-branched drooping panicles develop from large narrow buds. The panicles develop inside a dark brown sheath that is 0.9 to 1.5 m long (Francis 1992; Little and Wadsworth 1964). According to LHBH (1977) and Braun (1983), one feature that distinguishes this species from the Cuban royal palm is the presence of scales on the axes bearing the flowers (rachillae). The length of the inflorescence also seems to differ, with that of Puerto Rico royal palm reaching up to 1 m (Little and Wadsworth 1964) and that of Cuban royal palm reaching only 60 to 80 cm (Braun 1983; West and Arnold 1952). The panicle of Puerto Rico royal palm bears stalkless male flowers measuring 13 mm across, smaller female flowers,

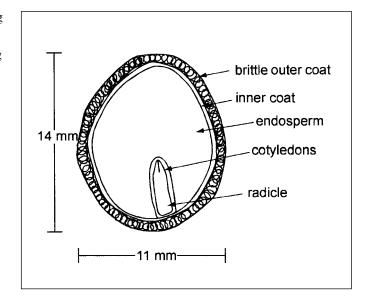
Figure I—Roystonea borinquena, Puerto Rico royal palm: fruit.



Figure 2—Roystonea borinquena, Puerto Rico royal palm: seeds.



Figure 3—Roystonea borinquena, Puerto Rico royal palm: longitudinal section through a seed.



and, eventually, greenish yellow fruits that are 13 mm long and about 10 mm in diameter (Little and Wadsworth 1964). Fruits (figure 1) ripen to a brownish purple color and contain 1 light brown elliptic seed that is 8 mm long, hard, and oily (figures 2 and 3). Flowers can occur throughout the year.

The Cuban royal palm bears white, fragrant flowers on a many-branched panicle. Male flowers measure 6 mm across and the violet-purple fruits are smooth, ovate, and measure 13 mm in length. Each fruit bears a single light brown, thin seed that is embedded in brown fibrous flesh (Neal 1965; West and Arnold 1952). The seeds contain oil that may be sold commercially (Moscoso 1945).

Collection, storage, and germination. Francis (1992) reports that, in a survey of 100 Puerto Rico royal palm trees, 35% bore no fruit whereas others produced massive quantities of fruit and seeds (6,000 to 12,000/tree). Seeds are commonly dispersed by water, birds, rodents, and domestic animals but are easily collected for propagation on the ground beneath open-grown trees. Francis and Rodriguez (1993) estimate an average of 2,980 seeds/kg (1,352/lb). Seeds can be stored for 1 to 2 months in sealed containers at room temperature and for longer periods of time under refrigeration. Seeds sown in trays of sand with no pretreatment and kept at ambient temperatures (24 to 30 °C) averaged 80% germination after 14 days. Germination is hypogeous (Francis 1992) and may take up to 2 months after sowing. The radicle emerges first, the shoot about 3 weeks later. Under natural conditions, germination of both species may not begin for 50 to 60 days and may not be completed for an additional 100 days (Braun 1983). Broschat and Donselman (1988) found that soaking Cuban royal palm seeds in 1,000 ppm GA₃ solution for 48 hours slightly increased the rate of germination but also resulted in abnormally elongated seedlings. The best results were obtained if seeds were

cleaned and then germinated at temperatures between 30 to 35 °C. They also determined that the best method for long-term storage for Cuban royal palm was to place clean, half-ripe to ripe seeds (air-dried at 80 to 90% relative humidity and treated with a fungicide, for example, thiram) in tightly sealed polyethylene containers held at room temperature (23 °C). The seeds of royal palm may be intermediate in their storage behavior. Ellis and others (1991) put forth the idea that seeds of the Cuban royal palm are not truly orthodox nor recalcitrant. Apparently, drying the seeds to a low moisture content or storing them below

0 °C may result in damage.

Nursery practices. Puerto Rican royal palm seedlings kept in full sunlight averaged 30 cm (12 in) in height after 6 months and 90 cm (36 in) after 15 months; they can be grown to heights of 1.5 m (60 in) or more in 4-liter (1-gal) containers (Francis 1992). Even large trees can be dug up with a backhoe and transplanted. Survival is high as long as they are braced and watered frequently. High mortality results if young trees with only a few basal leaves or short trunks are moved without a protective ball of earth and left without shade and water (Francis 1992).

References

Broschat TK, Donselman H. 1988. Palm seed storage and germination studies. Principles 32(1): 3–12.

Braun A. 1983. Palmas para interiores, parques y avenidas. Caracas: Venezuelan: Instituto Nacional de Parques, INPARQUES. 83 p.

Ellis RH, Hong TD, Roberts EH, Soetisna U. 1991. Seed storage behaviour in *Elaeis guineensis*. Seed Science Research 1(2): 99–104.

Francis JK. 1992. Puerto Rico royal palm. Res. Note SO-ITF-SM-55. New Orleans: USDA Forest Service, Southern Forest Experiment Station. 5 p. Francis JK, Rodriguez A. 1993. Seeds of Puerto Rican trees and shrubs: second installment. Res. Note SO-374. New Orleans: USDA Forest Service,

Southern Forest Experiment Station. 5 p. Holdridge LR. 1967. Life zone ecology. San José, Costa Rica: Tropical Science Center. 206 p.

LHBH (Liberty Hyde Bailey Hortorium). 1977. Hortus third: a concise dictionary of plants cultivated in the United States and Canada. New York: Macmillan. 1290 p.

Little EL Jr. 1979. Checklist of United States trees (native and naturalized). Agric. Handbk. 541. Washington DC: USDA Forest Service. 375 p.

Little EL Jr, Wadsworth FH. 1964. Common trees of Puerto Rico and the Virgin Islands. Agric. Handbk. 249. Washington, DC: USDA Forest Service: 44–45.

Moscoso RM. 1945. Palmas dominicanas. Santo Domingo, Dominican Republic: Universidad de Santo Domingo. 82 p.

Moore HE Jr. 1973. The major groups of palms and their distribution. Ithaca, NY: Cornell University, New York State College of Agriculture and Life Sciences, L.H. Bailey Hortorium. 115 p.

Neal MC. 1965. In gardens of Hawaii. Honolulu: Bishop Museum Press. 924 p.

Wolcott GN. 1946. A list of woods arranged according to their resistance to the attack of the West Indian dry-wood termite, *Cryptotermes brevis* (Walker). Caribbean Forester 7(4): 329–334.

West E, Arnóld LE. 1952. The native trees of Florida. Gainesville: University of Florida Press. 2112 p.

Rosaceae—Rose family

Rubus L.

blackberry, raspberry

John C. Zasada and John C. Tappeiner III

Dr. Zasada retired from at the USDA Forest Service's North Central Research Station; Dr. Tappeiner is a professor at Oregon State University's College of Forest Science, Corvallis, Oregon

Growth habit, occurrence and use. Rubus is a large and complex genus with 12 subgenera. The 2 largest subgenera and those most important in North America are Eubatus (blackberries) and Idaeobatus (raspberries). There are about 200 species in *Idaeobatus* and perhaps as many as 1,000 or more in *Eubatus* (Fernald 1950; Jennings 1988). There are 3 other subgenera—*Chamaemorus* (cloudberries), Cyclatis (Arctic berries), and Anoplobatus (flowering raspberries)—that include 1 or more North American species. Blackberries are distinguished from raspberries by the presence of a core or torus that fills the center of the berry when it is removed from the plant; the ripe fruits of raspberries have no core and are shaped like a thimble when removed from the plant. Most species are native to the cool, temperate regions of the Northern Hemisphere; a few are found in the tropics and the Southern Hemisphere (Jennings 1988). The occurrence, general uses, and growth form of some species common in North America are listed in tables 1 and 2.

Although more than 1 species may occur on a given site within a specific geographic area, each species has a specific site-type on which it achieves best development. For example, in Wisconsin there are 6 Rubus spp. (Curtis 1959). Allegheny blackberry, trailing raspberry (R. pubescens Raf.), and red raspberry are the most widespread and occur together on some sites, but the maximum presence for each is in southern dry, northern wet-mesic, and boreal forests, respectively. The other 3 species—swamp dewberry, blackcap raspberry, and thimbleberry—attain maximum presence in northern dry, southern dry-mesic, and boreal forest types, respectively (Curtis 1959). Most species occur on relatively similar sites throughout their ranges. However, thimbleberry occurs on very different sites over its natural range. For example, in western Oregon it occurs in areas generally free of frost, whereas in Wisconsin and northern Michigan, maximum presence is in areas receiving significant amounts of snow and having prolonged winter air-temperatures well

below freezing. Species distribution for various geographic regions can be found in works by Hickman (1993), MacKinnon and others (1992), Meades and Moores (1994), USDA Forest Service (1993), and Viereck and Little (1972), as well as in other regional flora and site classification manuals.

Rubus spp. are a major fruit crop in the North Temperate Zone in Europe and North America; this is their dominant use. Because the primary product is a fruit, there has been a large amount of research focusing on factors limiting fruit production, and thus directly and indirectly seed production. In this chapter, we can only briefly summarize the available literature; a more complete discussion can be found in Ourecky (1978), Moore and Janick (1983), and Jennings (1988). Jennings (1988) provides a very thorough discussion of *Rubus* breeding and cultivation.

The many growth forms of the various species, and the wide range of site conditions on which they occur, make the species useful in reclamation, revegetation, and erosion control projects. Because of the stout spines on some species, dense stands make good barriers to restricted areas as well as providing cover and food for many animal species. Stems and leaves are browsed by a large number of animals. Palatability varies among species and seasons of the year and by site conditions for a species. The fruits are eaten by animals ranging in size from insects to birds to small mammals to the Alaska brown bear (Ursus middendorfii). Fruit and bark of the roots and stems have medicinal properties and were used by Native Americans to cure a variety of ailments (Coladonato 1990a&b; Krochmal and others 1969; MacKinnon and others 1992; Meeker and others 1993; Snow and Snow 1988; Tirmenstein 1990a-f). Salmonberry was introduced in Great Britain and has become a weed problem in lowland forests and plantations (Paterson 1996).

Rubus spp. native to North America and some naturalized exotic species can be found at all stages of forest succession (table 1). The most impressive communities in terms

| Scientific name & synonym(s) | Common names | Occurrence |
|---|---|--|
| SUBGENUS: Eubatus (blackberries) | | |
| R. allegheniensis Porter | Allegheny blackberry, | New Brunswick to Minnesota, S to Missouri, |
| R. canadensis L. | sow-teat blackberry smooth blackberry, | Arkansas, E to North Carolina Newfoundland to Ontario & Minnesota, S to |
| R. millspaughii Britt. | thornless blackberry, | Tennessee & Georgia |
| R. randii (Bailey) Rydb. | mountain blackberry | Termessee & Georgia |
| R. amabilis Blanchard | modificant blackberry | |
| R. hispidus L. | swamp dewberry, | Prince Edward Island to Ontario, S to |
| R. obovalis Michx. | running blackberry | Wisconsin, E to Maryland & mtns of North |
| R. sempervirens Bigel. | g , | Carolina |
| R. Iaciniatus Willd. | cutleaf blackberry, | Old-World origin; escaped from cultivation |
| R. fruticosus var. laciniatus West. | evergreen blackberry | in Massachusetts to Michigan & S; also W of |
| R. vulgaris Weihe & Nees | | Cascade Mtns from British Columbia to California |
| R. procerus P.J. Müll. & Boulay | Himalayan blackberry | Europe; naturalized from Delaware to |
| | | Virginia, S British Columbia to California |
| | | W of Cascade Mtns |
| R. ursinus Cham. & Schlect. | trailing blackberry, | British Columbia to California & Idaho |
| R. macropetalus Dougl. ex Hook | Pacific blackberry | |
| SUBGENUS: Idaeobatus (raspberries) | | |
| R. idaeus L. | red raspberry | Present in all states (but SE US, Texas, |
| | | & Oklahoma) & all provinces of Canada |
| R. occidentalis L. | blackcap raspberry, | New Brunswick to Minnesota, S to Colorado, |
| D at a stabilia Downla | black raspberry, thimbleberry | E to Georgia |
| R. spectabilis Pursh R. stenopetalus Cham. | salmonberry | SE Alaska to Idaho & California; becoming naturalized in Great Britain |
| • | \ | naturalized in Great Britain |
| SUBGENUS: Chamaemorus (cloudber | ** | |
| R. chamaemorus L. | cloudberry, bake-apple | Alaska, New England, & all Canada |
| SUBGENUS: Anoplobatus (flowering r | • • | |
| R. odoratus L. | fragrant thimbleberry, | S Quebec to Ontario S to Michigan & |
| Rubacer odoratus (L.) Rydb. | flowering raspberry, | E to Georgia |
| D - 16 - 14 | purple-flowering raspberry | OF ALL CORE IN ALL MAIN |
| R. parviflorus Nutt. | thimbleberry, western | SE Alaska to California, New Mexico, |
| | thimbleberry | Dakotas to N Great Lakes area |
| Subgenus: Cyclatis (Arctic berries) | | |
| R. arcticus L. | nangoon berry, arctic | North America from Alaska to Labrador & |
| | bramble, wineberry | Newfoundland; also Minnesota |

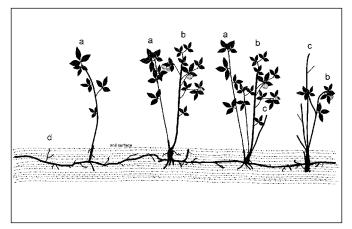
of sheer abundance and site domination are found after major disturbances such as forest harvesting and fire and on abandoned agricultural land and along roadsides, where light, water, and nutrients are readily available. These stands originate from soil seedbanks, with subsequent clonal development (as in the case of red raspberry in north temperate and boreal forests) or from vegetative reproduction (as in salmonberry in the coastal forests of the Pacific Northwest) (Lautenschlager 1991; Ruth 1970; Tappeiner and others 1991; Whitney 1978, 1982, 1986; Zasada and others 1992, 1994) (figures 1 and 2). Dense stands can prevent or greatly delay establishment of trees and other species (Tappeiner and others 1991; Lautenschlager 1990). Trailing raspberry in north temperate forests, cloudberry and nagoonberry in boreal forests and tundra, and five-leaf bramble (*R. pedatus*

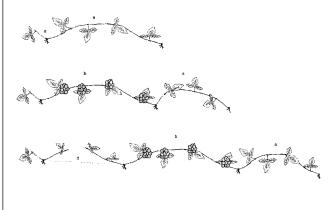
Sm.) in coastal forests of the Pacific Northwest and Alaska are perennials with a low or trailing growth form and are present in understory plant communities in mature and old growth forests (Coladonato M 1990a&b; Graber and Thompson 1978; Tappeiner and Alaback 1989; Mackinnon and others 1992; Maxwell 1990; Maxwell and others 1993; Meeker and others 1993; Meidinger and Pojar 1991; Piroznikov 1983; Tirmenstein 1990a–f; Viereck and Little 1972; Viereck and others 1992; Whitney 1978).

Rubus spp. collectively have one of the most versatile systems for reproduction, colonization, and species maintenance among woody plants. In addition to sexual reproduction, asexual reproduction (apomixis) is well-developed in most species. Asexual reproduction also includes all forms of vegetative reproduction and agamospory (formation of

| | | Height or length at | | Fruit ripe | eness criteria |
|---------------------|--------------------------------------|------------------------|-----------------------|------------------|-------------------------|
| Species | Growth habit | maturity (m) | Year first cultivated | Preripe | Ripe |
| SUBGENUS: Eubatus | | | | | |
| R. allegheniensis | Shrub | 1.8 | 1905 | Red, hard | Black-purple |
| R. canadensis | Shrub | 2.8 | 1727 | Red, hard | Black, soft |
| R. hispidus | Vine | 1.8-2.5 | _ | Red, hard | Reddish purple to black |
| R. laciniatus | Vine | 2.8-4.6 | 1770 | Dull red | Black, sweet, shining |
| R. procerus | Vine | 6.2-9.2 | 1890 | Red, hard | Black, soft |
| R. ursinus | Vine | 4.6–6.2 | _ | Red, hard | Black, shining, soft |
| Subgenus: Idaeobati | ıs | | | | |
| R. idaeus | Shrub | 2.2 | _ | Pink, hard | Red, sweet |
| R. occidentalis | Shrub | 1.5-2.2 | 1696 | Bright red, hard | Purple-black, soft |
| R. spectabilis | Shrub | 2.8-4.6 | 1827 | Pink, hard | Orange or red, soft |
| Subgenus: Chamaem | orus | | | | |
| R. chamaemorus | Perennial forb, below-ground rhizome | 0.1-0.2 | _ | Red, hard | Orange, soft |
| Subgenus: Anoplobat | us | | | | |
| R. odoratus | Shrub | 1.8 | 1635 | Pink, hard | Red, soft |
| R. parviflorus | Shrub | 0.5-2.5 | _ | Pink, hard | Red, soft |

Figure 1—*Rubus*, blackberry, raspberry: general structure of ramets in populations with different growth habits. Diagram (**left**) for species—in this case red raspberry, a biennial cane species—in which clone development occurs in the soil by development of root (for example, red raspberry) or rhizome (for example, salmonberry) systems. Diagram (**right**) for species in which clones expand by layering of above ground stems (for example, trailing raspberry). KEY: **a** = primocanes, **b** = florocanes, **c** = dead canes, **d** = part of stem or root system that is either dead or non-flowering. (Drawings are based on observations by Whitney (1982, 1986), Suzuki (1987, 1989, 1990), and the authors.)





seeds without sexual reproduction) (Grant 1981; Richards 1986). These various modes of reproduction affect the frequency and distribution of genotypes in natural populations; sexually reproducing species have more genotypes than those where apomixis is common (Nybom and Schaal 1990).

Although a detailed description of all aspects of vegetative reproduction is beyond our scope, a general knowledge of these characteristics is necessary to understand spatial and temporal variation in fruit and seed production. There are 3 basic types of clone development, each producing ramets with different life expectancies and flowering potential. These are layering, development from roots or rhizomes, and basal sprouting (figures 1 and 2). The longevity of ramets within a clone varies from 1 growing season to 15 years or more, depending on the species and site conditions (Jennings 1988; Rantala 1976; Ryynanen 1973; Suzuki 1987, 1989, 1990; Tappeiner and others 1991, 2001; Whitney 1978, 1982, 1986; Zasada and others 1992, 1994). Salmonberry has relatively long-lived ramets developing from rhizomes, whereas red raspberry ramets are biennial and produced from a spreading root system. Even in red raspberry, however, ramets may be produced by basal sprouting from one point on the root system, giving that physical position a life-span of more than 2 years (figure 1). Yet another pattern is that of cloudberry, an herbaceous, perennial species with a well-developed rhizome system from which leaves and flowers are produced annually (Jennings 1988; Rantala 1976; Rynnanen 1973). Clonal expansion in other species, for example trailing raspberry and Himalaya blackberry, occurs by layering at the tip or other nodes (figure 1) (Jennings 1988; Whitney 1978, 1986).

Although most species are deciduous, several are evergreen—for example, cutleaf blackberry and Himalayan blackberry, both exotic species that have become naturalized in the western United States. Stems of some species lack spines or bristles whereas others are very well-armed. Dense thickets of Himalayan blackberry and Allegheny blackberry can be very difficult and painful (!) to walk through. The density of spines for a given species can vary with site conditions (Zasada 1996) and the genes controlling spine production are known (Jennings 1988).

Humans have a mixed relationship with *Rubus* spp. On the one hand, they provide a highly edible and nutritious fruit in cultivation and in native plant communities. On the other hand, they can be competitors for growing space, often retarding or (in the extreme case) preventing the establishment of commercially valuable trees. In this case, significant

measures are taken to reduce their density and biomass. An understanding of seed production, seed longevity, germination, and seedling establishment is necessary for benefitting from all of the values of these plants while minimizing their development on sites where their presence may prevent achieving management goals.

Geographic races. The genetics of *Rubus* is complex because of the presence of sexual and asexual reproduction. This appears to be particularly true in the *Eubatus* subgenus, where hybrids with varying degrees of sterility are produced sexually. Sterility is to a significant degree dependent on ploidy levels and these range from 2 to 7x (x = 7). Once produced, these hybrids reproduce asexually by vegetative reproduction and agamospermy. The subgenus *Idaeobatus* is predominantly diploid and sexual reproduction is most common. Crossability among species within both subgenera has been studied (Brainerd and Peitersen 1920; Grant 1981; Jennings 1988; Peitersen 1921).

Flowering and fruiting. Most *Rubus* species are monoecious, but there are dioecious species—for example, cloudberry (Agren and others 1986) and other Arctic spp. (Jennings 1988). Flowering occurs during the spring or summer and rarely in the fall (table 3). Flowers normally have 5 sepals and petals. Size of the flowers varies with subgenus, and *Anoplobatus* flowers generally are the largest.

Pollination by insects is common, and pollinators have been identified for some species—for example, cloudberry (Hippa and Koponen (1976), salmonberry (Barber 1976), and red raspberry (Whitney 1978). *Rubus* flowers produce large quantities of nectar, thus attracting insects (Jennings 1988). In blackberries, self-pollination is often adequate to provide the stimulus necessary for asexual seed production, but a mixture of self-pollination and cross-pollination often occurs. Fertilization occurs about 1 day after pollination (Jennings 1988; Nybom 1985, 1986, 1988; Ourecky 1975).

Pollen can be collected and stored for use at a later time. Maintenance of viability during storage varies with temperature and humidity, and species (Otterbacher and others 1983; Ourecky 1975; Perry and Moore 1985). Perry and Moore (1985) concluded that pollen should be collected every few days to assure that pollen is fresh for crossing and that if pollen must be stored, then subfreezing temperatures (–5 to –40 °C) and low humidities provided the best conditions. Nybom (1985) described methods for assessing pollen viability in subgenus Rubus.

A raspberry or blackberry fruit is an aggregate of small, usually succulent drupelets (figure 3), that each contain a single hard-pitted pyrene or nutlet (figure 4). [The words "nutlet" and "seed" can be used interchangeably, but we

| Species | Location | Flowering | Fruit ripening | Seed dispersal |
|--------------------|----------------------|-----------------|----------------|----------------|
| Subgenus: Eubatus | | | | |
| R. allegheniensis | _ | May-July | Aug-Sept | Aug-Sept |
| R. canadensis | _ | June–July | July–Sept | July–Sept |
| R. laciniatus | NE US | June-Aug | July–Oct | Sept-Oct |
| R. hispidus | _ | June-early Sept | Mid-Aug-Oct | Aug-Oct |
| R. procerus | Washington | June–Aug | Aug-Sept | _ |
| R. ursinus | Pacific Coast | June–July | Aug-Sept | Oct–Nov |
| Subgenus: Idaeobat | tus | | | |
| R. idaeus | Rangewide | Late May-July | Late June-Oct | July–Oct |
| R. occidentalis | _ | Apr–June | June-Aug | June-Aug |
| R. spectabilis | Alaska | May–June | June–Aug | June-Aug |
| | Oregon-Washington | Apr–May | May–July | June–July |
| Subgenus: Chamaei | morus | | | |
| R. chamaemorus | Boreal North America | June–July | July-Aug | Aug-Sept |
| SUBGENUS: Anoplobe | atus | | | |
| R. odoratus | _ | June-Sept | July-Sept | July–Sept |
| R. parviflorus | Pacific Northwest | May-June | June-July | July-Aug |

| | Fresh fruit | Seed: | s/fruit | | |
|------------------------|---------------|-------|--------------------|------------------------------|--|
| Species | weight (g) | Avg | Range | Source | |
| R. spectabilis | _ | 62 | 28–128 | W Oregon | |
| | | 40 | 17–65 | SE Alaska | |
| R. parviflorus | _ | 190 | 127-246 | W Oregon | |
| R. idaeus | 1.3 (0.8–2.4) | 36 | 28 -4 7 | British Columbia & N Alberta | |
| General (N = 8 cv) | · <u> </u> | 63 | 27-103 | Norway | |
| Restricted pollination | _ | 13 | _ | Norway | |
| Open-pollination | _ | 32 | _ | Norway | |
| R. arcticus | 0.37-1.09 | 25 | 10–35 | Finland | |
| R. chamaemorus | | | | | |
| Full light | _ | 11 | 7–13 | Sweden | |
| Shade | _ | 14 | 10–16 | Sweden | |
| Hand-pollination | _ | 11 | _ | Sweden | |
| Open-pollination | _ | 8 | _ | Sweden | |
| No defoliation | _ | 8 | _ | Sweden | |
| 50% defoliation | _ | 8 | _ | Sweden | |
| General | 2.5 | 18 | _ | Finland | |
| General | _ | 10 | 3–18 | Alaska | |
| Rubus subgen. Eubatus | 1.2–6.8 | 56 | 27–83 | Arkansas | |

Sources: Ågren (1989), Moore and others (1974a), Nybom (1986), Rantala (1976), Redalen (1977), Ryynänen (1973), Staniforth and Sidhu (1984), Suzuki (1990), Van Adrichem (1972), Willson (1996), Whitney (1978), Zasada (1996).

have used seed.] Each drupelet is a complete fruit, a miniature version of a cherry or plum (which are drupe-type fruits). Each aggregate fruit is the product of 1 flower and the number of drupelets per aggregate varies with species, pollination success, and environmental conditions (figure 3 and table 4). Ripening occurs 30 to 36 days and 40 to 70 days after pollination in raspberries and blackberries,

respectively. Drupelets within an aggregate fruit ripen uniformly, but there can be considerable variation among fruits. Three phases of development are recognized: rapid fruit growth following pollination, slow growth as the seed develops, and a final period of rapid growth before the fruit is fully mature (Jennings 1988). In natural populations, the interaction between microclimate and genetic variation in

flowering and fruit ripening usually spreads the timing of aggregate maturation over a period of several weeks or more.

Figure 2—*Rubus*, blackberry, raspberry: red raspberry clone showing distribution of ramets (**circles**) as they were in a clone excavated on an upland site in central Alaska. This plant was about 5-years-old and originated from seed. Red raspberry clones develop by expansion of the root system. Salmonberry, thimbleberry, cloudberry, and other species may develop clones with similar ramet distribution, but clone expansion occurs by the growth of rhizomes. Ramet longevity in these latter species is also different.

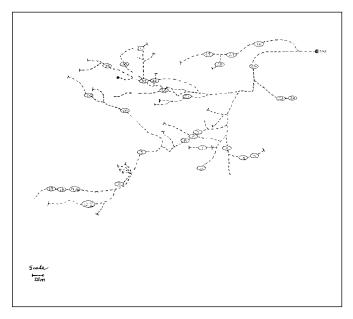



Figure 3—Rubus, blackberry, raspberry: fruits of R. alleghensis, Allegheny blackberry (upper far left); R. canadensis, smooth blackberry (upper middle left); R. hispidus, swamp dewberry (upper middle right); R. procerus, Himalayan blackberry (upper far right); R. parviflorus, thimbleberry (lower left); and R. ursinus, trailing blackberry (lower right).



The breeding system in *Rubus* is often described as versatile because seeds are formed sexually and asexually. The relative importance of these two types of seeds varies within and among subgenera and species and may differ within a plant depending on the pollen source. In the *Idaeobatus* group, seeds are normally formed sexually. In *Eubatus* species, seeds are produced sexually and asexually (Jennings 1975; Nybom 1985, 1986, 1988). In most cases, pollen is required to produce seed asexually, but the embryo is not produced by the fusion of male and female gametes (pseudogamy). Parthenogenesis (seed formation without pollination) occurs in some species. Seeds of both sexual and asexual origin may be present in the same fruit (Jennings 1975; Nybom 1985, 1986, 1988).

The abscission layer that develops as the fruit ripens differs in raspberries and blackberries. Fruits may drop from the plant or be removed by various animal species. The number of drupelets or entire aggregates removed at any one time depends on the size of the fruit and the size and eating habits of the animal (Snow and Snow 1988). Seeds are usually deposited with other materials in the feces. Large animals such as the grizzly bear (*Ursus arctos*), may deposit 50,000 to 100,000 salmonberry seeds in a single pile of feces. Seeds may be secondarily consumed or moved from the feces piles by small rodents and birds. Brunner and others (1976), Jordano (1984), Gervais (1996), and Traveset and Willson (1997, 1998) discuss other aspects related to selection and dispersal of Rubus seeds by animals. The amount of fruit removed has been found to vary from near 100 to 40% and will depend on habitat type and type of animal feeding on the fruits (Jordano 1982; Snow and Snow 1988). In British Columbia, forest silvicultural practices are being altered in coastal riparian areas to provide for adequate fruit production by salmonberry and other species that are important food sources for grizzly bear (McLennan and Johnson 1993).

Although fruit consumption is often viewed as a loss of seeds, in *Rubus* spp. consumption of seeds is important to the reproductive biology of the plant. Several examples are described below. Dispersal of seeds away from parent plants depends on animals. The distribution of seeds in space and time depends on the size and eating habits of the animal (for example, bears deposit large quantities of seeds in one place, whereas small birds deposit only a few seeds at a time), and the movement habits of the animal following feeding. Seeds that pass through the digestive tract of animals receive varying degrees of scarification (for example, salmonberry seeds in bear feces may have had the fleshy fruit wall completely removed or be little affected, as evidenced by the presence

of complete fruit aggregates) and as a result have potentially different germination patterns. Deposition in feces of differing composition and chemistry affects the germination substrate, and physical and chemical environment available for seedling establishment. If animals are feeding simultaneously on fruits of different plants, fecal deposits may affect competitive and other interactions between *Rubus* spp. and other genera.

Good seedcrops occur nearly every year. Environmental factors affect the amount of flowering and fruit production. In northern Wisconsin, red raspberry crop failures may occur in clearcut areas as a result of severe frosts in mid- to late June, whereas in adjacent areas with 50 to 75% canopy cover, frost may have little effect (Zasada 1996). There are a host of fungi, bacteria, viruses, and insects that affect fruit production in domesticated cultivars and varieties (Jennings 1988; Mason and others 1981; Ourecky 1975).

Flowering occurs on perennial stems (salmonberry), biennial canes (red raspberry), and flower buds produced annually from rhizomes (cloudberry) (figures 1 and 2). Because of the importance of biennial caned species for fruit production, considerable information exists (Jennings 1988; Ourecky 1975; Whitney 1978; Zasada 1996). Briefly, the first-year vegetative canes in red raspberry are termed "primocanes." During the second growing season, they flower ("florocanes"), produce a fruit crop, and die. Within a natural stand of red raspberry, primocanes usually outnumber florocanes by a factor of 2 or more (Whitney 1978, 1982, 1986; Zasada 1996). Primocanes do produce flowers on occasion, and this trait has been developed into a fall-producing cultivar (Prive and others 1993a&b).

The rate of node production is about constant in primocanes. Node density, and thus density of potential flower buds, is determined by the rate of internode elongation. Flower bud initiation occurs at about the time that canes become dormant and may continue in the spring after a period of dormancy. Nodes can have primary, secondary, and tertiary flower buds; the secondary and tertiary buds develop if the primary bud is damaged or dies (Hudson 1959; Jennings 1988).

In florocanes, there is little or no height growth. Fruiting laterals develop from the nodes. The number and distribution of fruiting laterals is dependent on genotype, node position, and microclimate. Fruit production per lateral may vary from 10 to 100 in domestic cultivars of raspberry and blackberry (Jennings 1988).

Primocanes and florocanes may compete for resources, and fruiting may be reduced on individual florocanes. Similarly, in the absence of florocanes more primocanes are produced. Clones vary considerably in the effects of this interaction on fruiting (Crandall and others 1974; Waister and others 1977). Vegetative characteristics of salmonberry and red raspberry stems are affected by light and other resource availability in forest stands where they commonly grow (Lautenschlager 1990; Tappeiner and others 1991; Zasada 1996).

Collection of fruits. During the maturation process, fruits change from green to their characteristic color (table 2). Although all species have a characteristic fruit color when ripe, there can be variation among genotypes. For example, in salmonberry, there are 2 mature fruit color polymorphisms—red and orange. The orange form is generally more common in the southern part (that is, Oregon) of the range, and the red form in the northern part (southeastern Alaska) of the range, although clones with red and orange fruits intermingle in both areas (Gervais 1996). The red fruit form passes through an orange stage on the path to maturation (Gervais 1996; Traveset and Willson 1998), but at maturity there is a distinct and easily observed difference in color. The amount of variation in fruit color may also vary among sites and geographic areas. Thus, to use fruit color as an index of maturity, one needs to know the color variation that occurs in a species. Although fruits are usually collected when they are fully ripe, Ourecky (1975) suggested that fully developed green fruits contain well-developed seeds and could be picked in that condition. Another index of ripeness is the ease with which fruits can be picked as a result of the development of the abscission layer. Fruits in natural populations will be available for picking over a period of several weeks to a months because of the variation in maturation due to the effect of genotype and microclimate on flowering and fruit development. Because of the importance of fruits as animal food, it may be important to closely monitor an area in order to collect adequate quantities before animals take them (Snow and Snow 1988). For salmonberry, it has been shown that the red-fruited form may be preferred to the orange-fruited type in some cases and may vary by species of birds and mammals (Traveset and Willson 1998).

Rubus fruits are usually picked by hand, but machines have been developed to mechanically harvest commercial crops (Ourecky 1975). They can also be picked after they have dropped from the plant. The number of seeds per fruit varies considerably among species (table 4). Within a species, seeds per fruit may also vary by a factor of 2 or more depending on microclimate, pollination, and genetic variability. Seed weight also varies considerably among and within species (table 4). For example, in *R. ulmifolius*

| | | Seeds (x1,000)/weight | | | | | |
|---------------------|--------------------------|-----------------------|-----------|----------|--------------------|---------|-----|
| | Place | Seed wt/fruit wt | | Ran | ge | Average | |
| Species | collected | g/kg | lb/100 lb | /kg | /lb | /kg | /b |
| Subgenus: Eubatus | | | | | | | |
| R. allegheniensis | _ | 40 | 4 | 370–724 | 168-329 | 574 | 262 |
| R. canadensis | _ | 40 | 4 | 458–495 | 208–225 | 476 | 216 |
| R. hispidus | | _ | _ | 282-513 | 128-233 | 408 | 185 |
| R. laciniatus | Washington | 7 | 0.7 | _ | _ | 301 | 137 |
| R. procerus | _ | _ | _ | _ | _ | 323 | 147 |
| R. ursinus | Washington | 58 | 5.8 | _ | _ | 845 | 384 |
| Rubus | <u>-</u> | | | | | | |
| (general European)* | Sweden | | | 359–869 | 163–395 | 480 | 219 |
| Subgenus: Idaeobatu | | | | | | | |
| R. idaeus | Minnesota | 30 | 3 | 667–845 | 303–384 | 722 | 328 |
| | British Columbia/Alberta | 46 | 4.6 | 469–794 | 213-397 | 632 | 288 |
| R. occidentalis | Minnesota | 30–80 | 3-8 | 629–845 | 286–384 | 735 | 334 |
| R. spectabilis | Oregon I | _ | _ | 251-528 | 115-240 | 354 | 162 |
| | Oregon 2 | _ | _ | 189–321 | 87–146 | 240 | 109 |
| | Oregon 3 | _ | _ | 270-45 | 123-157 | 316 | 144 |
| | Oregon 4 | _ | _ | 216–298 | 98–135 | 265 | 120 |
| | Alaska | _ | _ | _ | _ | 315 | 143 |
| Subgenus: Chamaem | orus | | | | | | |
| R. chamaemorus | Sweden/Finland | 59 | (5.9) | _ | _ | 122 | 56 |
| | Alaska | _ | · — | 80–101 | 37 –4 5 | 90 | 40 |
| Subgenus: Anoploba | tus | | | | | | |
| R. odoratus | Pennsylvania | _ | _ | _ | _ | 1,085 | 493 |
| R. parviflorus | Oregon | _ | _ | 357–806 | 162-367 | 611 | 278 |
| | Washington | _ | _ | 719-1201 | 327–546 | 20 | 418 |
| Subgenus: Cyclatis | | | | | | | |
| R. arcticus | Sweden/Finland | 76 | (7.6) | _ | _ | 980 | 446 |

Schott., the individual seed weight with the highest frequency was 2 to 2.5 mg, whereas weights ranged from 1 to 5 mg (Jordano 1984).

Extraction and storage of seeds. Seeds may be extracted by macerating the fruits in water then floating off or screening out the pulp and empty seeds (Brinkman 1974). Because of the high strength of the endocarp (figure 5), maceration does not damage the seeds (Rose 1919). Small lots of fruit may be covered with water and macerated in a blender until the pulp and fiber are separated (Morrow and others 1954). Additional water is then added, the sound seeds allowed to settle, and the pulp and empty seeds decanted. Several changes of water will yield cleaner seeds. Seed yield data are presented in tables 4 and 5.

The cleaned seeds should be dried before storage. Clark and Moore (1993) reported that seeds from raspberry cultivars germinated well after storage for 26 years at 4 to 5 °C.

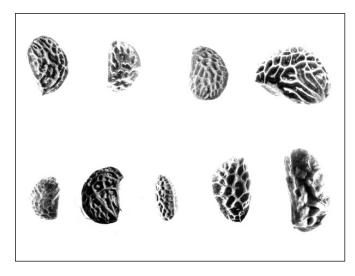
Rubus seeds can be present in the forest floor of many forest types in North America (Barber 1976; Graber and Thompson 1978; Granstrom 1982; Maxwell 1990; McGee

1988; Moore and Wein 1977; Peterson and Carson 1996; Piroznikov 1983; Quick 1956; Ruth 1970; Whitney 1978; Yokohama and Suzuki 1986; Zasada 1996) long after the species has disappeared from the site. The longevity of seeds in the forest floor is believed to be on the order of decades to a century or more, indicating that seeds can be stored for long periods of times under seasonally alternating temperature and moisture conditions.

Understanding longevity of seeds in the forest floor is complicated for at least 2 reasons. First, Graber and Thompson (1978) found that 6,000 to 7,000 viable *Rubus* seeds/ha (2,400 to 2,800/ac) were deposited annually in northern hardwood forests in New England, making it difficult to determine the age of the seed population. Second, few controlled experiments have been conducted to demonstrate seed longevity in the soil; Granstom (1987) reported that artificially buried seeds remain viable for at least 5 years.

Germination. Raspberry and blackberry seeds are described as having deep dormancy caused by one or more of the following: impermeable seedcoat (endocarp), mechan-

Figure 4—Rubus, blackberry, raspberry: nutlets (seeds) of R. alleghensis, Allegheny blackberry (upper far left); R. canadensis, smooth blackberry (upper middle left); R. hispidus, swamp dewberry (upper middle right); R. lacinatus, cutleaf blackberry (upper far right); R. ursinus, trailing blackberry (lower far left); R. occidentalis, blackcap raspberry (lower middle left); R. odoratus, fragrant thimbleberry (lower center); R. procerus, Himalayan blackberry (lower middle right); R. spectabilis, salmonberry (lower far right).



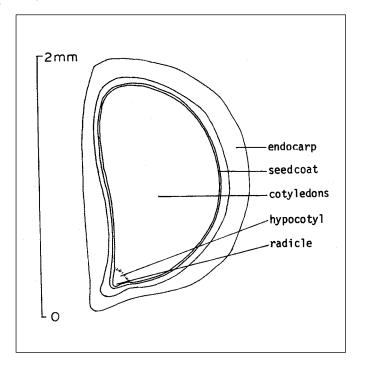
ical resistance of the seedcoat to growth, chemical inhibitors in the seedcoat and endocarp and the presence of a dormant embryo (Jennings 1988; Nybom 1980; Ourecky 1975). Under natural conditions, dormancy is broken by a combination of factors, including exposure to freeze-thaw cycles, diurnal and annual changes in temperature, cycles of wetting and drying of the seedcoat, passage thru the digestive system of animals, and activity of fungi and insects on the seedcoat. A given cohort of seeds germinates over a period of 2 to 3 or more years under field conditions, with some seeds apparently lying dormant for decades. The germination pattern will vary by species, microclimate, and condition of seeds when dispersed, among other factors (Barnes 1985; Dale and Jarvis 1983; Krefting and Roe 1949; Maxwell 1990; Nybom 1980; Tappeiner and Zasada 1993). It is commonly believed that passage through the digestive tract of an animal speeds germination. However, the importance of this treatment appears to be dependent on the species and the type of animal passing the seeds (Barber 1976; Lautenschlager 1990).

There may be an interaction between the way in which seeds are handled and dried and the type of dormancy seeds exhibit. For example, Dale and Jarvis (1983) indicate that raspberry seeds that do not undergo a prolonged period of drying germinate better that those that are dried. Rantala

(1976), however, indicates that some species may germinate better after prolonged drying. The point is that dormancy may be manageable to some degree for some species during the handling process. Depth of dormancy may also be affected by the temperature at which fruits develop (Dale and Jarvis 1983).

The list of treatments used to improve overall germination and rate of germination is comprehensive to say the least. These have included the following by themselves or in various combinations: chemical scarification with sulfuric acid or sodium hypochlorite (either used alone or both sequentially); mechanical scarification by removing part of the endocarp, seedcoat, and endosperm; hormone treatment (gibberellic acid); warm temperature incubation; immersion in boiling water; cold stratification; incubation in oxygenated water; treatment with nitrate; and recovery of seeds from feces of various animals (Barber 1976, 1978; Brinkman 1974; Campbell and others 1988; Dale and Jarvis 1983; Galletta and others 1989; Jennings 1988; Ke and others 1985; Lautenschlager 1990; Lundergan and Carlisi 1984; Maxwell 1990; Moore and others 1974a&b; Nesme 1985; Nybom 1980; Ourecky 1975; Rantala 1976; Rose 1919; Scott and Ink 1957; Traveset and Willson 1998; Warr and others 1979). In spite of the efforts to improve the uniformity of germination, results are highly variable within and among species and no standard method seems to be available for germination of species in the genus.

Figure 5—*Rubus canadensis*, smooth blackberry: longitudinal section of a seed.



Some form of sulfuric acid treatment followed by cold stratification is a common treatment prior to germination. Sulfuric acid significantly changes the structure and thickness of the endocarp and the weight of the seed (Lautenschlager 1990; Moore and others 1974b). Some important considerations for acid treatment mentioned in the above references are listed below:

- The seed surface should be dry, otherwise the reaction between water and acid will result in temperatures lethal to the embryo.
- Raspberry seeds should be treated for no more than 15 to 20 minutes, whereas blackberry seeds require up to several hours. Seeds should be stirred frequently during treatment.
- It may be necessary to immerse the container with

- seeds and acid in an ice bath to keep the temperature at safe levels for the embryo.
- Seeds should be thoroughly washed following treatment to remove acid. Although some seeds will germinate with acid treatment alone (which essentially removes the seedcoat as a barrier) (Nesme 1985), 60 to 120 days of cold stratification seems to improve germination for some species.

Various concentrations of sodium or calcium hypochlorite can be used as an alternative to sulfuric acid (Campbell and others 1988; Galletta and others 1989). Sometimes calcium hydroxide is used in combination with the hypochlorite. Hypochlorites also significantly alter the endocarp but

| Table 6—Rubus, blackberry, raspb | erry: germination results | | |
|--------------------------------------|---------------------------|---------------------------|-------------------------|
| Species or variety & source | Germination temp (°C) | Total germination (%) | Time to 50% germination |
| R. idaeus* | 10 | 69 (18–94) | 28 days |
| | 20 30 | 93 (84–96) 60 (40–88) | 6 days 33 days |
| R. idaeus† 'Glen Cova' | | () | ,- |
| No stratification | - | 48 | - |
| Stratification | _ | 53 | _ |
| R. idaeus‡ | | | |
| Bear feces | | | |
| Acid scarification | 21 | 6 | - |
| No scarification | 21 | 0 | _ |
| Coyote feces | | | |
| Acid scarification | 21 | 10 | _ |
| No scarification | 21 | 0 | _ |
| Fresh seed | | | |
| Acid scarification | 21 | 8 | _ |
| No scar.ification | 21 | 0 | _ |
| R. spectabilis§ | | | |
| Fresh seeds | | | |
| Acid scarification | 21–28 | 0 | _ |
| Scarification & 2-mon stratification | 21–28 | 0 | _ |
| Scarification & 4-mon stratification | 21–28 | 62 | _ |
| Scarification & 6-mon stratification | 21–28 | 81 | _ |
| Bird feces | | | |
| No stratification | 21–28 | 0 | _ |
| 4-mon stratification | 21–28 | 25 | _ |
| 6-mon stratification | 21–28 | 73 | - |
| Coyote feces | | | |
| 6-mon stratification | 21–28 | 6 | _ |
| R. chamemorusII | | | |
| 3-5-mon stratification | Variable | <i< td=""><td>_</td></i<> | _ |
| 6–9-mon stratification | Variable | 3–10 | _ |
| 10-13-mon stratification | Variable | 30–31 | _ |

Sources: Barber (1996), Dale and Jarvis (1983), Lautenschlager (1990), Lundergan and Carlisr (1984); Moore and others (1974); Nesme (1985), Rantala (1976).

* Seeds were treated as follows: surface sterilized in 1% sodium hypochlorite (NaCIO) for 10 minutes, nicked to expose radicle; soaked for 3 min in 1% NaCIO, and

incubated in the dark for I year.

[†] Seeds were extracted and air-dried, treated for 20 minutes with sulfuric acid and 7 days with calcium hypochlorite; stratified at 5 °C or unstratified. Fruits were collected 43 days after anthesis. Seeds were from fruits collected earlier or later differed in germination response.

[‡] Seeds were from natural populations in Maine; they were stratified for 2 to 6 months after acid treatment; tests were conducted for 30 days.

[§] Fresh seeds from Washington state populations; stratified at 2 to 5 °C.

II Seeds stratified at I °C and germinated monthly in a mist propagation chamber.

do not carbonize it as does sulfuric acid. Duration of the treatment is several days as opposed to minutes or several hours for sulfuric acid. Solutions of 12 to 15% appeared to work best for raspberry but were not as effective with blackberries (Galletta and others 1989). Seeds should be thoroughly washed after treatment.

Plant breeders often excise embryos or "nick" the endocarp of individual seeds to improve germination when seed supply is limited or when seeds from particularly valuable controlled crosses are being grown (Ke and others 1985; Nesme 1985; Warr and others 1979). This is generally not possible for large seedlots.

The effectiveness of the cold stratification treatment depends on the stratification temperature and the length of stratification (Rantala 1976). The optimum temperature may differ among species. Cloudberry, for example, seems to germinate better following stratification at 1 °C than at 4 °C. Rantala (1976) and Barber (1976) have demonstrated the value of stratifying seeds for 6 months or more for cloudberry and salmonberry, respectively.

Seed quality can be can be estimated from cutting tests and x-radiography (Nesme 1985). Seeds that sink when placed in water contained what appeared to be viable embryos, and a general separation of high from low-quality seeds is possible in this way (Lautenschlager 1990; Nybom 1980).

Germination following the above described treatments that attempt to alter the condition of the seedcoat and eliminate inhibitors or other conditions by cold stratification is highly variable among species and within species. In table 6 are listed a few examples of the variation in germination that may be encountered in seeds collected from natural populations and from varieties produced for fruit production. Generally, treatments that mechanically remove the endocarp improve germination above the values in table 6. Rate of germination is generally slow; in tests conducted out-ofdoors and allowed to run for a year or more, germination will commonly occur over at least 1 or 2 growing seasons for many species (Barnes 1985; Nybom 1980; Tappeiner and Zasada 1993; Traveset and Willson 1997, 1998). Graber and Thompson (1978) concluded that seeds are most likely to germinate after being in the soil at least 5 years. It seems safe to conclude that many of the tests that are conducted do not stratify seeds long enough to remove the impediment to germination. Brinkman (1974) provides general germination information for several other species.

The examples shown in table 6 were generally conducted in a constant temperature environment. For some species, diurnally fluctuating temperatures result in better germina-

tion than constant temperatures (Campbell and others 1988).

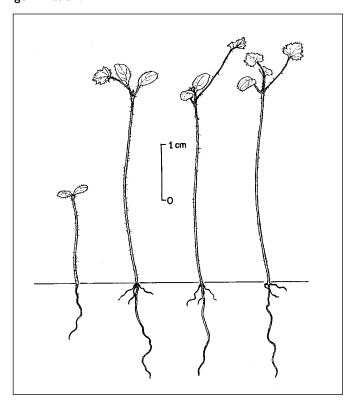
Light appears to improve germination in many species (Nybom 1980; Ourecky 1975). However, some species (for example, red raspberry, cloudberry, and salmonberry) do not require light to germinate (Warr and others 1979; Lautenschlager 1990).

Germination is epigeal (figure 6). Cotyledons are normally 2, but Nybom (1980) observed that seedlings with more than 2 cotyledons were fairly common and that treatments increasing germination increased cotyledon number. Polyembryony has been reported in cloudberry (Rantala 1976).

Nursery practice. The best germination usually follows sowing of scarified seeds in the late summer or early fall (Wroblowna 1949), although spring-sowing scarified and stratified seeds is also recommended (Heit 1967). Seeds should be sown in drills and covered with 3 to 5 mm ($^{1}/_{8}$ to $^{3}/_{8}$ in) of soil (Brinkman 1974). Mulching over winter reduces drying and soil-freezing (Hill and Beattie 1956).

Barnes (1985) recommends the following schedule for production of *R. deliciosus* Torr. from seed: gather seeds in late summer, clean and store them at near freezing; sow from October–December in unfertilized sand beds and cover with sand; wet down and firm soil over seeds; once

Figure 6—*Rubus occidentalis*, blackcap raspberry: seedling development at 1, 13, 22, and 36 days after germination.



seeds have germinated and reached a height of 5 to 7 cm (2 to 3 in) transplant to deep 15 cm (6 in) pots to promote both lateral and vertical root development. Fall-sowing produces better results than spring-sowing of stratified seeds. Seeds germinate over several growing seasons and the beds are usually not resown for at least 2 seasons in order to get better return of seedlings from sown seeds.

Ourecky (1975) found that full-sized green fruits can be collected cleaned, treated, and sown. Moist vermiculite and finely shredded sphagnum are both good planting media. Seeds should not be covered with more than 2 to 8 mm $(1/_{10} \text{ to } 3/_{10} \text{ in})$ of the medium. As soon as the second true leaf appears (figure 6), seedlings can be transplanted to individual containers.

Vegetative propagation—by tip-layering, rooting suckers, and crown division and by taking leaf-bud and stem cuttings—is used to increase availability of desirable varieties (Ourecky 1975). Salmonberry can be established in coastal Oregon under field conditions with little post-planting care from crowns or rhizome cuttings if planted in the winter during the wet season (Maxwell 1990).

References

- Agren J. 1989. Seed size and number in Rubus chamaemorus: between habitat variation and effects of defoliation and supplemental pollination. Journal of Ecology 77(4): 1080-1092.
- Agren J, Elmquist TA, Tunlid A. 1986. Pollination by deceit, floral sex ratios and seed set in dioecious Rubus chamaemorus L. Oecologia 70: 332-338
- Barber HW Jr. 1976. An autecological study of salmonberry (Rubus spectabilis Pursh) in western Washington [PhD thesis]. Seattle: University of Washington, 154 p.
- Barnes HW. 1985. Production of Rubus deliciosus by seed, Plant
- Propagation 31(3): 6–7.
 Brainerd E, Peitersen AK, 1920. Blackberries of New England—their classification. Bull. 217. Burlington: Vermont Agricultural Experiment Station:
- Brinkman KA. 1974. Rubus L., blackberry, raspberry. In: Schopmeyer CS, tech. coord. Seeds of woody plants in the United States. Agric. Handbk. 450. Washington, DC: USDA Forest Service: 738–743.
- Brunner H, Harris RV, Amor RL. 1976. A note on the dispersal of seeds of blackberry (*Rubus procerus* P. Muell.) by foxes and emus. Weed Research 16: 171–173.
- Campbell PL, Erasmus DJ, van Staden J. 1988. Enhancing germination of sand cherry. HortScience 23: 560-561.
- Clark JR, Moore JM. 1993. Longevity of Rubus seeds after long-term cold storage. HortScience 28: 929-930.
- Coladonato M. 1990a. Rubus chamaemorus. In: Fischer WC, comp. The Fire Effects Information System [database], Missoula, MT: USDA Forest Service, Intermountain Forest and Range Experiment Station, Fire Sciences Laboratory.
- Rubus canadensis. In: Fischer WC, comp. The Fire Coladonato M. 1990b. Effects Information System [database] Missoula, MT: USDA Forest Service, Intermountain Forest and Range Experiment Station, Fire Sciences Laboratory.
- Crandall PC, Allmendinger DF, Chamberlain JD, Biderbost KA. 1974. Influence of cane number and diameter, irrigation, and carbohydrate reserves on the fruit number of red raspberries. Journal of the American Society of Horticultural Science 99: 524-526.
- Curtis JT. 1959. The vegetation of Wisconsin. Madison: University of Wisconsin Press, 657 p.
- Dale A, Jarvis BC. 1983. Studies on germination in raspberry, Crop Research 23: 73-81.

- Fernald ML. 1950. Gray's manual of botany. 8th ed. New York: American Book Co. 1632 p.
- Galletta GJ, Ballington JR, Draper AD. 1989. Pregermination treatment of seeds of species and hybrids in Rubus with sodium hypochlorite. Acta Horticulturae 262: 289-295
- Gervais J. 1996. Fruit color polymorphism in salmonberry, Rubus spectabilis Pursh (Rosaceae) and fruit selection by free ranging birds [MS thesis]. Humboldt, CA: Humboldt State University. 57 p.)
- Graber RE, Thompson DF. 1978. Seeds in organic layers and soil of four beech-birch-maple stands. Res. Pap. NE-401. Radnor, PA: USDA Forest Service, Northeastern Forest Experiment Station. 8 p.
- Granstrom A. 1982. Seed banks in five boreal forest stands originating between 1810 and 1963. Canadian Journal of Botany 60:1815-1821.
- Granstrom A. 1987. Seed viability of fourteen species during five years of storage in forest soil. Journal of Ecology 75: 321-331.
- Grant V. 1981. Plant speciation. New York: Columbia University Press. 563
- Heit CE. 1967. Propagation from seed: 7. Successful propagation of 6 hardseeded group species. American Nurseryman 125(12): 10-12, 37-41, 44-45.
- The Jepson manual: higher plants of California. Berkeley: Hickman JC, 1993. University of California Press. 1400 p.
- Hill RG, Beattie JM. 1956. Mulch will build profits for you. American Fruit Grower 76(4): 11, 31.
- Hippa H, Koponen S. 1976. Preliminary studies on flower visitors to and potential pollinators of the cloudberry (Rubus chamaemorus L.) in subarctic Lapland. Annales Agriculturae Fenniae 15: 56-65.
- Hudson JP. 1959. Effects of environment on Rubus idaeus L.: I. Morphology and development of the raspberry plant, Journal of Horticultural Science 34: 163-169.
- Jennings DL. 1988. Raspberries and blackberries: their breeding, diseases, and growth. New York: Academic Press. 229 p.
- Jordano P. 1982. Migrant birds are the main dispersers of blackberries in southern Spain. Oikos 38: 183-193.
- Jordano P. 1984. Seed weight variation and differential avian dispersal in blackberries, Rubus ulmifolius. Oikos 43: 149-153.
- Ke S, Skirvin RM, McPheeter's KD, Otterbacher AG, Galletta G. 1985. In vitro germination and growth of Rubus seeds and embryos. HortScience 20: 1047-1049.
- Krefting LW, Roe El. 1949. The role of some birds and mammals in seed
- germination. Ecological Monographs 19: 271–286.

 Krochmal A, Walters RS, Doughty RM. 1969. A guide to medicinal plants of Appalachia. Res. Pap. NE-138 [republished in 1971 as Agric. Handbk. 400]. Upper Darby, PA: USDA Forest Service. 29 | p.
- Lautenschlager RA. 1990. Red raspberry (Rubus idaeus L.) ecology: germination, growth, and interactions with white spruce [Picea glauca (Moench) Voss] [PhD thesis]. Orono: University of Maine. I I 0 p. Lundergran CA, Carlisi JA. 1984. Acceleration of the reproductive cycle in
- the cultivated blackberry. HortScience 19: 102-105.
- MacKinnon A, Pojar J, Coupe R. 1992. Plants of northern British Columbia.
- Edmonton, AB: Lone Pine Publishing, 35 I p.

 Maxwell BD. 1990. The propagation and growth of salmonberry (*Rubus* spectabilis) and thimbleberry (Rubus parviflorus) [PhD thesis]. Corvallis: Oregon State University.
- Maxwell B, Zasada J, Radosevich S. 1993. Modeling salmonberry and thimbleberry population dynamics in the Oregon Coast Range. Canadian Journal of Forest Research 23: 2194–2203.
- McLennan DS, Johnson T. 1993. An adaptive management approach for integrating grizzly bear habitat requirements and silvicultural practices in coastal British Columbia. Burnaby, BC: British Columbia Ministry of Forests, Silvicultural Section, Vancouver Forest Region. 23 p.
- McGee AB. 1988. Vegetation response to right-of-way clearing procedures in coastal British Columbia [PhD thesis]. Vancouver: University of British Columbia, 196 p.
- Meades WI, Moore L. 1994. Forest site classification manual: a field guide to the Damman forest types of Newfoundland. 2nd ed. FRDA Rep. 003. Corner Brook, NF: Natural Resources Canada, Canadian Forest Service.
- Meeker JE, Elias JE, Heim JA. 1993. Plants used by the Great Lakes Ojibway. Odanah, WI: Great Lakes Indian Fish and Wildlife Commission. 440 p.
- Meidinger D. Pojar I, comps. 1991. Ecosystems of British Columbia, Spec. Rep. 6. Victoria: British Columbia Ministry of Forests. 330 p.
- Moore JM, Wein RW. 1977. Viable seed populations by soil depth and potential site colonization after disturbance. Canadian Journal of Botany . 55 (18): 2408–2412
- Moore JN, Janick J, eds. 1983. Methods in fruit breeding. West Lafayette, IN: Purdue University Press, 464 p. Moore JN, Brown GR, Brown ED. 1974a. Relationships between fruit size
- and seed number and size in blackberries. Fruit Varieties Journal 28 (2):

- Moore JN, Brown GR, Lundergran CA. 1974b. Effect of duration of acid scarification on endocarp thickness and seedling emergence of blackberries. HortScience 9: 204-205.
- Morrow EG, Darrow GM, Scott DH. 1954. A quick method of cleaning berry seed for breeders. Proceedings of the American Society of Horticultural Science 63: 265.
- Nesme X. 1985. Respective effects of endocarp, testa, and endosperm, and the embryo on germination of raspberry (*Rubus idaeus* L.). Canadian Journal of Plant Science 65: 125–130.
- Nybom H. 1980. Germination in Swedish blackberries (Rubus L. subgen. Rubus). Botaniska Notisar 133: 619-631.
- Nybom H. 1985. Pollen viability assessments in blackberries (Rubus subgen. Rubus). Plant Systematics and Evolution 150 (3/4): 281-290.
- Nybom H. 1986. Active self-pollination in blackberries (Rubus subgen. Rubus, Rosaceae). Nordic Journal of Botany 5: 521-525.
- Nybom H. 1988. Apomixis versus sexuality in blackberries (Rubus subgen Rubus, Rosaceae). Plant Systematics and Evolution 160(3/4): 207–218.
- Nybom H, Schaal BA. 1990. DNA "fingerprints" reveal genotypic distributions in natural populations of blackberries and raspberries (Rubus, Rosaceae). American Journal of Botany 77: 883-888.
- Otterbacher AG, Hellman EW, Skirvin RM. 1983. Long-term storage of raspberry pollen. Fruit Varieties Journal 37(3): 80-81.
- Ourecky DK. 1975. Brambles. In: Janick J, Moore JN, eds. Advances in fruit breeding. West Lafayette, In: Purdue University Press: 98-129.
- Paterson J. 1996. Rubus spectabilis. Bulletin of the British Ecological Society 27: 60.
- Peitersen AK. 1921. Blackberries of New England: genetic status of the plants. Vermont Agricultural Experiment Station Bulletin 218: I-34.
- Perry JL, Moore JN. 1985. Pollen longevity of blackberry cultivars. HortScience 20: 737-738.
- Peterson CJ, Carson WP. 1996. Generalizing forest regeneration models: the dependence of propagule availability on disturbance history and stand size. Canadian Journal of Forest Research 26: 45-52.
- Piroznikov E. 1983. Seed bank in the soil of stabilized ecosystem of a deciduous forest (Tilio-Carpinetum) in the Bialowieza National Park. Ekologia Polska 31(1): 145-172.
- Prive JP, Sullivan JA, Proctor JTA, Allen OB. 1993a. Performance of three primocane-fruiting red raspberry cultivars in Ontario and Quebec. Journal of the American Society of Horticultural Science 118(3): 388-392
- Prive JP, Sullivan JA, Proctor JTA, Allen OB. 1993b. Climate influences vegetative and reproductive components of primocane-fruiting red raspberry cultivars. Journal American Journal Horticultural Science 118(3): 393-399
- Quick CR. 1956. Viable seeds from the duff and soil of sugar pine forests. Forest Science 2: 36-42.
- Rantala EM. 1976. Sexual reproduction in cloudberry. Annales Agriculturae Fenniae 15: 295-303.
- Redalen G. 1977. Fertility in raspberries. Meldinger fra Norges Landbrukshogskole 56(21): 1–13.
- Richards AJ. 1986. Plant breeding systems. London: George Allen and Unwin. 529 p.
 Rose RC. 1919. After-ripening and germination of seeds of *Tilia, Sambucus*,
- and Rubus. Botanical Gazette 67: 281-308.
- Effect of shade on establishment and growth of salmonberry. Res. Pap. PNW-96. Corvallis, OR: USDA Forest Service, Pacific Northwest Forest and Range Experiment Station. 10 p.
- Ryynänen A. 1973. Rubus arcticus and its cultivation. Annales Agriculturae Fenniae 12: 1-76.
- Scott DH, Ink DP. 1957. Treatment of Rubus seeds prior to after-ripening to improve germination. Proceedings of the American Society of Horticultural Science 69: 261–267.
- Snow B, Snow D. 1988. Birds and berries: a study of an ecological interaction. Calton, Great Britain: T & AD Poyser. 268 p.
- Staniforth RJ, Sidhu SS. 1984. Effects of atmospheric fluorides on foliage, flower, fruit, and seed production in wild raspberry and blueberry. Canadian Journal of Botany 62: 2827–2834.
- Comparative ecology of Rubus species (Rosaceae): I. Ecological distribution and life history characteristics of three species, R. palmatus var. coptophyllus, R. microphyllus, and R. crataeifolius. Plant Species Biology 2: 85-100.
- Suzuki W. 1989. The structure and seed production of two populations of Rubus palmatus var. coptophyllus under different light conditions. Journal of the Japanese Forestry Society 71: 349-355.
- Comparative ecology of Rubus species (Rosaceae): 2. Reproductive characteristics of three species, R. palmatus var. coptophyllus, R. microphyllus, and R. crataeifolius. Plant Species Biology 5:
- Tappeiner JC, Alaback P. 1989. Early establishment and vegetative growth of understory species in the western hemlock-Sitka spruce forests of

- southeast Alaska. Canadian Journal of Botany 67: 318–326.
- Tappeiner JC, Zasada JC. 1993. Seed regeneration of salmonberry, salal, vine maple, and bigleaf maple in the Oregon Coast Range. Canadian Journal of Forest Research 24: 272-277.
- Tappeiner JC, Zasada JC, Huffman Dw, Ganio LM. 2001. Salmonberry and salal annual aerial stem production: the maintenance of shrub cover in forest stands. Canadian Journal of Forest Research 31: 1629–1638.
- Tappeiner JC, Zasada JC, Ryan P, Newton M. 1991. Salmonberry clone and community structure in the Oregon Coast Range. Ecology 72: 609-618.
- Tirmenstein D. 1990a. Rubus idaeus. In: Fischer WC, comp. The Fire Effects Information System [database]). Missoula, MT: USDA Forest Service, Intermountain Fire Sciences Laboratory.
- Tirmenstein D. 1990b. Rubus ursinus. In: Fischer WC, comp. The Fire Effects Information System [database]. Missoula, MT: USDA Forest Service,
- Intermountain Fire Sciences Laboratory.

 Tirmenstein D. 1990c. Rubus spectabilis. In: Fischer WC, comp. The Fire Effects Information System [database]. Missoula, MT: USDA Forest Service, Intermountain Fire Sciences Laboratory.
- Tirmenstein D. 1990d. Rubus parviflorus. In: Fischer WC, comp. The Fire Effects Information System [database]. Missoula, MT: USDA Forest
- Service Intermountain Fire Sciences Laboratory. Tirmenstein D. 1990e. *Rubus Iacinatus*. In: Fischer WC, comp. The Fire Effects Information System [database]. Missoula, MT: USDA Forest Service, Intermountain Fire Sciences Laboratory.
- Tirmenstein D. 1990f. Rubus discolor. In: Fischer WC, comp. The Fire Effects Information System [database]. Missoula MT: USDA Forest Service,
- Intermountain Fire Sciences Laboratory.

 Traveset A, Willson MF. 1997. Effects of birds and bears on seed germination of fleshy-fruited plants in temperate rainforests of southeast Alaska. Oikios 80(1): 89-95
- Traveset A, Willson MF. 1998. Ecology of the fruit color polymorphism in Rubus spectabilis. Evolutionary Ecology 12: 331-345.
- USDA FS [ÚSDA Forest Service]. 1993. Field guide: ecological classification and inventory system of the Huron-Manistee National Forests. Cadillac, MI: USDA Forest Service, Huron-Manistee National Forest.
- Van Adrichem MCJ. 1972. Variation among British Columbia and northern Alberta populations of raspberries, Rubus idaeus subspp. strigosus Michx. Canadian Journal of Plant Science 52: 1067-1072
- Viereck LA, Little EL Jr. 1972. Alaska trees and shrubs. Agric. Handbk. 410. Washington, DC: USDA Forest Service. 265 p.
- Viereck LA, Dyrness CT, Batten AR, Wenzlick KJ. 1992. The Alaska vegetation classification. Gen. Tech. Rep. PNW-286. Portland, OR: USDA Forest Service. 278 p.
- Waister PD, Cormack MR, Sheets WA. 1977. Competition between fruiting and vegetative phases in the red raspberry, Journal of Horticultural Science 52: 75-85.
- Warr JH, Savory DR, Bal AK. 1979. Germination studies of bakeapple (cloudberry) seeds. Canadian Journal of Plant Science 59: 69-74
- Whitney GG. 1978. A demographic analysis of Rubus idaeus L. and Rubus pubescens Raf.: the reproductive traits and population dynamics of two temporarily isolated members of the genus Rubus [PhD thesis]. New Haven, CT: Yale University. 139 p.
- Whitney GG. 1982. The productivity and carbohydrate economy of a developing stand of Rubus idaeus. Canadian Journal of Botany 60: 2697-2703
- Whitney GG. 1986. A demographic analysis of Rubus idaeus and Rubus pubescens. Canadian Journal of Botany 64: 2916-2921.
- Willson M. 1996. Unpublished data. Juneau, AK: USDA Forest Service, Pacific Northwest Reserach Station, Forestry Sciences Laboratory.
- Wroblowna W. 1949. Observation on the vegetative propagation, germination, and zoochory of the raspberry. Acta Societatis Botanicorum Poloniae 20: 201-222.
- Yokohama T, Suzuki W. 1986. Germination of Rubus macrophyllus and R. palmatus var. coptophyllus seeds buried in soil for ten months. Journal
- Japanese Forestry Society 68: 155–157. Zasada J, Tappeiner J, O'Dea M. 1992. Clone structure of salmonberry and vine maple in the Oregon Coast Range. In: Clary WP, McArthur ED, Bedunah D, Wambolt CL, comp. Proceedings, Symposium on the Ecology and Management of Riparian Shrub Communities; 1991 May 29–31; Sun Valley, ID. Gen. Tech Rep. INT-289. Ogden, UT: USDA Forest Service, Intermountain Forest and Range Experiment Station: 56-60
- Zasada JC, Tappeiner JC III, Maxwell BD, Radwan MA. 1994. Seasonal changes in shoot and root production and in carbohydrate content of salmonberry (Rubus spectabilis) rhizome segments from the central Oregon Coast Range, Canadian Journal of Forest Research 24: 272-277.
- Zasada JC. 1996. Unpublished data. Rhinelander, WI: USDA Forest Service, North Central Forest Experiment Station, Forestry Sciences Laboratory.

Arecaceae—Palm family

Sabal Adans. palmetto

David F. Olson, Jr., R. L. Barnes, and Robert P. Karrfalt

Drs. Olson and Barnes retired from the USDA Forest Service's Southeastern Forest Experiment Station; Mr. Karrfalt is director of the USDA Forest Service's National Seed Laboratory, Dry Branch, Georgia

Growth habits, occurrence, and use. Palmettos genus Sabal—are native to the Western Hemisphere and are distributed from the Bermuda Islands and the South Atlantic and Gulf States through the West Indies to Venezuela and Mexico (Sargent 1965). Five species inhabit the southeastern United States, Puerto Rico, and the Virgin Islands (table 1). Cabbage palmetto has tree form and attains a height at maturity of 12 to 27 m (Sargent 1965); it is found from North Carolina to south Florida, in low flatwoods and on offshore islands in the north, and becoming common throughout the lower part of the Florida peninsula. Cabbage palmetto has few commercial uses but is used extensively by rural residents for a variety of purposes—the trunk for timber, the bud for food, and the leaves for craft weaving. Cabbage palmetto has been planted widely as an ornamental. It has no forage value and only limited usefulness for wildlife. Scrub palmetto has a low, spreading form and attains a height at maturity


of about 1.3 m (Bailey 1939; McCurrach 1960). It has a restricted range in the dry pinelands and scrub of central Florida (Small 1933). The bud is eaten as a salad vegetable, and the fruits are eaten by animals and birds.

Flowering and fruiting. The perfect white flowers of cabbage palmetto measure about 6 mm in diameter and are borne in drooping clusters 1.3 to 1.8 m long from June to August, depending upon latitude (Sargent 1965; Snyder 1952; West and Arnold 1947). The flowers are pollinated by insects (Knuth 1906). The fruit is a berry, subglobose or slightly obovoid, about 8 mm in diameter. The fruit is dark brown to black and ripens in late autumn or winter (Bailey 1939). Each fruit contains 1 light brown seed about 6 mm in diameter (Sargent 1965). Fruits and seeds of scrub palmetto are slightly larger (figure 1). Embryos are minute (figure 2).

Collection, cleaning, and storage. The fruits of these palms may be picked from the plants when ripe, and the

| Scientific name & synonym(s) | Common name(s) | Occurrence |
|---|--|--|
| Sabal causiarum (O.F. Cook) Becc. | Puerto Rico palmetto, Puerto Rico hat palm | Puerto Rico & the Virgin Islands |
| Sabal etonia Swingle ex Nash S. miamiensis Zona | scrub palmetto, etonia palmetto | Florida |
| Sabal mexicana Mart. S. exul (O.F. Cook) Bailey S. texana (O.F. Cook) Becc. Inodes exul O.F. Cook; Inodes texana O.F. Cool | Rio Grande palmetto Mexican palmetto, Oaxaca palmetto | Texas |
| Sabal minor (Jacq.) Pers. S. deeringiana Small S. glabra Sarg., non P. Mill. S. louisiana (Darby) Bomhard Corypha minor Jacq. | dwarf palmetto, Sonoran palmetto | Florida and Louisiana, N to North Carolina, W to Oklahoma, Arkansas, & Texas |
| Sabal palmetto (Walt.) Lodd. ex J.A. & J.H. Schultes S. jamesiana Small Inodes schwarzii O.F. Cook Corypha palmetto Walt. | cabbage palmetto, cabbage palm, palmetto | Florida, Georgia to Louisiana, North Carolina, & South Carolina |

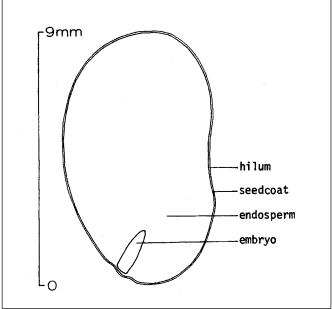
Figure I—Sabal, palmetto: fruits (left) and seeds (right) of S. etonia, scrub palmetto (top) and S. palmetto, cabbage palmetto (bottom).



seeds separated from the pulp by running them through a macerator or rubbing them on hardware cloth. The purity of seed samples was 100% for seedlots used to determine seed weight (table 2) (Olson and Barnes 1974). Palmetto seeds are orthodox in storage behavior. Cabbage palmetto seeds have been stored successfully at 5 °C for up to 8 weeks (Carpenter 1987). Seeds of Rio Grande palmetto were found to tolerate desiccation, a prerequisite to dry, cold storage (Dickie and others 1993). Seeds of seamberry—S. parviflora Becc.—have survived dehydration to 12% moisture content and submersion in liquid nitrogen, indicating that this species, and possibly others in the genus, could be stored either under conventional freezer storage or liquid nitrogen (Becwar and others 1983).

Germination tests. The seeds of palmetto require no pretreatment to break dormancy, but 30 days of stratification in moist sand at 4 °C increases the speed of germination. For example, the average germinative capacity of 4 samples of fresh, unstratified cabbage palmetto seeds was 91% in 120 days (Olson and Barnes 1974). Four samples of stratified seeds had an average germinative capacity nearly as high (89%) in half the time (Olson and Barnes 1974). The tests were carried out at an alternating night-day temperature regime of 20 to 30 °C with 8 hours of daylight. Germination tests were conducted for cabbage palmetto in south Florida on seeds that had the micropyle caps removed and on untreated seeds (Olson and Barnes 1974). The germination percentage was 84 to 95% in 4 days with the micropyle cap removed and only 36% in 100 days for untreated seeds. Carpenter (1987) germinated cabbage palmetto at a constant

Figure 2—Sabal etonia, scrub palmetto: longitudinal section through a seed.



soil temperature of 30 °C in a greenhouse and found that 7 days of water soaking at 35 °C boosted germination significantly, from 65 to 85%. Speed of germination was also improved by this water soaking. Unstratified seeds of scrub palmetto averaged 72% germination in 82 days at a constant temperature of 22 °C, and only 64% in the same period with alternating 20/30 °C for 16 and 8 hours, respectively (Olson and Barnes 1974). Carpenter (1988) found, in a series of constant-temperature studies of scrub palmetto, that 30 °C was optimal for both germination percentage and speed of germination. This optimal temperature is substantially higher than that reported by Olson and Barnes (1974). The benefit in speed of germination from prechilling seeds reported by the latter authors might be explained by the fact that they reported on germination at about 7 degrees below the optimum. Slow germination has been reported for Puerto Rico, Rio Grande, and dwarf palmettos. Germination of untreated seeds of the first 2 species took from 6 to 18 weeks for completion, whereas dwarf palmetto needed 7 to 24 months of moist prechill before germination at 25 °C (Ellis and others 1985).

Nursery practice. Seeds should be planted 13 to 25 mm ($\frac{1}{2}$ to 1 in) deep in light textured soil, soon after collection (Jordann 1949). The seeds should not be permitted to dry.

Table 2—Sabal, palmetto: seed data

| | | Cleaned seeds/v | | | | | |
|---------------|---------|-----------------|-------|-------|---------|-------------|--|
| Range Average | | | | | | Moisture | |
| Species | Люд | /b | Лeg | /b | Samples | content (%) | |
| S. etonia | _ | _ | 1,280 | 581 | 8 | 9.8 | |
| S. palmetto | 758–763 | 1,668-1,682 | 1,675 | 7,600 | 2 | 19.3 | |

Sources: Olson and Barnes (1974).

References

- Bailey LH. 1939. The standard cyclopedia of horticulture. New York: Macmillan, 3639 p.
- Becwar MR, Stanwood PC, Leonhardt KW. 1983. Dehydration effects on freezing characteristics and survival in liquid nitrogen of desiccationtolerant and desiccation-sensitive seeds, Journal of the American Society of Horticultural Science 108(4): 613-618.
- Carpenter WJ. 1987. Temperature and imbibition effects on seed germination of Sabal palmetto and Serenoa repens. HortScience 22(4): 660. Carpenter WJ. 1988. Temperature affects seed germination of four Florida
- palm species. HortScience 23(2): 336-337.
- Dickie JB, Balick MJ, Linington IM. 1993. Studies on the practicality of ex situ preservation of palm seeds. Princepes 37(2): 94–98 [Seed Abstracts . 1996; 9(4): 1304].
- Ellis RH, Hong TD, Roberts EH. 1985. Handbook of seed technology for genebanks. Volume 2, Compendium of specific germination information and test recommendations. Rome: International Board for Plant Genetic Resources. 667 p.

- Jordann AC. 1949. Observations on the propagation of palms. Florida State Horticulture Society Proceedings 62: 240-242.
- Knuth P. 1906–09. Handbook of flower pollination. Oxford: Clarendon Press.
- McCurrach JC. 1960. Palms of the world. New York: Harper Bros. Olson DF, Barnes RL. 1974. Sabal, palmetto. In: Schopmeyer CS, tech. coord. Seeds of woody plants in the United States. Agric. Handbk. 450.

 Washington, DC: USDA Forest Service: 744–745.

 Sargent CS. 1965. Manual of trees of North America (exclusive of Mexico).
- 2nd ed., corrected and reprinted. New York: Dover. 934 p.
- Small JK. 1933. Manual of southeastern flora. New York: J.K. Small. Snyder E. 1952. Florida trees. 2nd ed. Sanibel, FL: E. Snyder.
- Wasson E, ed. 2001. Trees and shrubs: illustrated A–Z of over 8000 plants. Willoughby, NSW, Australia: Global Book Publishing: 692.
- West E, Arnold LE. 1947. The native trees of Florida. Gainesville: University of Florida Press. 212 p.

Salicaceae—Willow family

Salix L.

John C. Zasada, D.A. Douglas, and W. Buechler

Dr. Zasada retired from the USDA Forest Service's North Central Research Station; Dr. Douglas is an emeritus professor and Mr. Buechler is an affiliate faculty member at Boise State University's Department of Biology, Boise, Idaho

Growth habit, occurrence and use. The willow genus—Salix—includes 350 to 400 species (Argus 1996). The majority are in the Northern Hemisphere, from arctic through temperate latitudes (table 1). Three species are native south of Mexico (Dorn 1976) and 67 found in the contiguous 48 United States, where tree and shrub forms predominate. The 39 species found in Alaska are mostly tall to medium shrubs; prostrate growth forms are mostly on the tundra. Shrub and prostrate shrub forms constitute a dominant portion of the vegetation of the Circumpolar Arctic (defined as north of the treeline) and include about 29 species in the North American Arctic (Argus 1996). These tundra species are segregated into a variety of habitats (Argus 1973; Viereck and Little 1972). General information on the genus worldwide can be found in Warren-Wren (1972) and Newsholme (1992); the taxonomy and distribution of American species is covered by Argus (1973, 1986, 1995), Dorn (1976), MacKinnon and others (1992), and Viereck and Little (1972). General reviews of ecological characteristics and effects of fire on more than 20 species are available in the Fire Effects Information System Database (Fisher 1992). Seed characteristics of poplar (*Populus*, the other North American genus in the Salicaceae) are very similar to those of willows, and information for poplar is applicable to willow (Schreiner 1974; Zasada and Wyckoff 2002). The uniformity in seed characteristics, particularly germination, in the Salicaceae is remarkable considering that the family comprises several hundred species.

The importance of willows as a component of regional vegetation varies geographically and with the mix of habitat types within the region (Fisher 1992). In particular, willows become more important with increasing latitude in North America. In the boreal forests of northern Canada and Alaska, willows are the most common tall and intermediate shrubs; they fill niches occupied by hazel (*Corylus* spp.), maple (*Acer* spp.), and cherry and plum (*Prunus* spp.) in more southern parts of the boreal forest. In the tundra,

willows are often the only woody species present; in riparian areas, they are, along with alder (*Alnus* spp.), the largest plants in these important tundra habitats.

Willows have a variety of growth forms (Brinkman 1974; Newsholme 1992; Viereck and Little 1972; Warren-Wren 1972). The tallest attain heights of 30 m, whereas prostrate tundra willows attain heights of a few centimeters to little more than 30 cm. Crown spread and shape is variable; the weeping willow is a popular ornamental tree. "Diamond" willow wood (of various species), named for the diamond-shaped stem lesions that expose the heartwood, is sought after in some areas for making furniture, walking canes, and lamp bases, and for ornamental woodwork.

In natural regeneration, the relative importance of seed versus vegetative propagation varies between species and between locations for a given species (for example, feltleaf willow) (Bliss and Cantlon 1957; Moore 1982; Walker and others 1986). Under appropriate moisture conditions, seeds germinate and seedlings establish in riparian and upland habitats (Densmore and Zasada 1983; Krasny and others 1988; McBride and Strahan 1984; McLeod and McPherson 1972; Walker and others 1986; Zasada and others 1983). Mineral soil is the most suitable substrate because of its water-holding characteristics, but other substrates are adequate if water is available. After seedling establishment, some species (coyote willow and related species) develop clones by suckering from root systems and others by downward bending and layering of stems and branches; however, most species capture space by crown expansion from a multiple-stemmed clump (Douglas 1989; Krasny and others 1988; Ottenbreit and Staniforth 1992). Some species are important colonizers in early stages of primary succession on floodplains, whereas others colonize in later stages of floodplain succession (Argus 1973; Viereck 1970; Viereck and Little 1972; Walker and others 1986).

The majority of species reproduce vegetatively. The most common form of vegetative regrowth is sprouting from

| Scientific name & synomyn(s) | Common name | Occurrence |
|-----------------------------------|----------------------|---|
| | | |
| S. alaxensis (Anderss.) | feltleaf willow | Throughout Alaska, Yukon Territory, & N British Columbia; |
| Coville | | scattered E across Canadian Arctic & S in Rocky Mtns. to |
| C amount de la idea Aradanaa | | Jasper National Park |
| S. amygdaloides Anderss. | peachleaf willow | S Quebec, W to SE British Columbia, S to E Washington, |
| S. arctica Pallas | arctic willow | Nevada, & Arizona, E to Kentucky & Pennsylvania Alaska E to Quebec, S to California,, N Europe, & Asia |
| | | |
| S. babylonica L. | weeping willow | China; naturalized from s Quebec, S Ontario, |
| S babbiana Sava | Bebb willow | & S Vermont SW to Missouri, Georgia, & South Carolina Newfoundland, W to Hudson Bay & Alaska, S to New Mexico, |
| S. bebbiana Sarg. | Depp willow | N to Montana & E to Iowa, Maryland, & New England |
| S. boothii Dorn. | Booth willow | British Columbia to Alberta, S through Washington |
| 3. DOGUIII DOM. | Booth Willow | & Montana to New Mexico, Arizon, & California |
| S. caroliniana Michx. | coastal plain willow | Maryland to E Kansas, S to E Texas & E to S Florida; also in Cuba |
| S. discolor Muhl. | pussy willow | Labrador W to central British Columbia, S to Idaho, |
| J. GISCOISI THATIL | passy willow | E to Delaware & in mtns. S to E Tennessee |
| S. eriocephala Michx. | cordate willow | S Newfoundland to E Saskatchewan & Montana, S |
| S. cordata Muhl.; S. rigida Muhl. | coi date willow | to Kansas, E to Virginia |
| S. exigua Nutt. | coyote willow | Montana, Alberta to British Columbia &Washington, |
| o. Calgua 14000 | coyece willow | S to S California, E to W Texas & W South Dakota |
| S. geyerana Anderss. | Geyer willow | Montana W to British Columbia, S to California & Arizona; |
| 5. go/ a ana / anae. 55. | | also Colorado & Wyoming |
| S. glauca L. | white willow | Alaska, S to British Columbia & in Rocky Mtns |
| g | | to New Mexico & W Texas; also N Mexico |
| S. interior Rowlee | sandbar willow | E Quebec, W to central interior Alaska, S to E Colorado & |
| | | New Mexico, E to Louisiana, Tennessee, & Maryland; also |
| | | N Mexico |
| S. lasiolepis Benth. | arroyo willow | Idaho & Washington, S to S California, SE |
| • | • | Arizona & W Texas; also N Mexico |
| S. lucida Muhl. | Pacific willow | Saskatchewan to interior Alaska, S to S California; |
| [incl. S. lasiandra Benth.] | | scattered E to New Mexico & N to Wyoming & Idaho |
| S. lutea Nutt. | yellow willow | Manitoba & Saskatchewan, w to Yukon & British Columbia, |
| | · | S to E Washington & E Oregon & to S California, Arizona, & |
| | | New Mexico; also E Nebraska & North Dakota |
| S. nigra Marsh. | black willow | Maine to E Minnesota, S to E Kansas & S Texas, E to N Florida; |
| | | also in N Mexico, Arizona, & California |
| S. petiolaris Sm. | meadow willow | New Brunswick W to Alberta; scattered S to Colorado |
| | | & E to New Jersey |
| S. planifolia Pursh. | diamondleaf willow | Throughout Alaska & Yukon Territory, N British Columbia |
| S. repens L. | creeping willow | Wet areas in Europe & Asia |
| S. scouleriana Barratt | Scouler willow | E Manitoba to S Alaska, S to S California; |
| ex Hook. | | scattered E to New Mexico & N to Montana |

Sources: Argus (1973, 1975), Brinkman (1974), Cooper and Van Havern (1994), Hillier and sons (1989), Little (1979), MacKinnon and others (1992), Newsholme (1972, 1992), Viereck (1987), Viereck and Little (1972), Vogel (1990).

buds located at the base of the stem. Other types of vegetative regeneration found in a limited number of species include sprouting from roots, layering of stems, and rooting of broken stem and branch segments. In riparian areas, whole plants are sometimes dispersed by water after being washed out by erosion. Artificial regeneration can be achieved by seeding or by planting seedlings and stem cuttings. Willows regenerate quickly after natural disturbances such as flooding (Krasny and others 1988; Shafroth and others 1994; Viereck 1970) and fire (Lyon and Stickney 1976; Viereck and Dyrness 1979; Zasada and others 1983; Zedler and Sheid 1988). They also regenerate on sites dis-

turbed by humans, including mine tailings (Chose and Shetron 1976; Holmes 1982); thermally polluted lands (McLeod and Sherrod 1981); and construction sites (Bishop and Chapin 1989). Willows are used to artificially revegetate areas of natural and human disturbance such as those indicated above and for dune stabilization (Fisher 1992; Westoby 1975).

Hybridization occurs in willows but the extent to which it is present is not well established (Argus 1973, 1974; Mosseler and Zsuffa 1989). Hybridization experiments by Argus (1974), Mosseler and Zsuffa (1989), and Mosseler (1987, 1990) conducted with North American willows have

confirmed that hybridization occurs among some native species. Barriers to natural hybridization include phenological differences in flowering times, differences in pollen morphology, and other pre- and post-pollination limitations (Kim and others 1990; Mosseler 1987, 1990; Mosseler and Papadopol 1989).

Uses of willows include wood and fiber production, watershed and soil stabilization, habitat and food for wildlife, environmental restoration, landscaping, basketry and furniture making (MacKinnon and others 1992; Newsholme 1992; Viereck and Little 1972; Warren-Wren 1972). Because of the ease of rooting of stem cuttings, rapid early growth and biomass production, and prolific coppicing following cutting, willows are used in short-rotation forestry (Mitchell and others 1992; Sennerby-Forse 1986; Siren and others 1987; Zsuffa and others 1993). Willows were used by Native Americans and Eskimos for medicinal purposes and construction materials (Fisher 1992; MacKinnon and others 1992; Meeker and others 1993; Viereck 1987; Vogel 1990).

Flowering and fruiting. Willows are dioecious (figure 1). The sex ratio in natural populations is often female-biased, with ratios as high as 4:1 (Alliende and Harper 1989; Begin and Payette 1991; Crawford and Balfour 1983, 1990; Fox 1992; Kaul and Kaul 1984; Kay and Chadde 1992; Moore 1982). Because of irregular flowering, at least several years may be required to accurately assess the sex of individual shrubs and determine sex ratios in natural populations; this is particularly true on less productive sites. There

Figure I—Salix bebbiana, Bebb willow: male (**right**) and female (**left**) catkins, which consist of a varying number of flowers depending on sex of the flower and species. The mature female flower produces a capsule (**see figure 3**) containing variable numbers of seeds depending on species, pollination success, and post-pollination predation.





is no definitive biochemical test or molecular genetics technique available for distinguishing male and female plants.

Mosseler (1987) and Mosseler and Zsuffa (1989) found highly skewed sex ratios resulting from controlled inter- and intraspecific crosses. Sex ratios in naturalized exotic species—for example, *S.* × *rubens* Schronk (pro spp.) and *S. alba* spp. *vitellina* (L.) Arcang. in riparian areas in Colorado—are often highly skewed toward one sex because of vegetative reproduction (Shafroth and others 1994).

There have been reports of differences in vegetative characteristics and growth rate between male and female plants, but these differences are not well-established (Alliende and Harper 1989; Crawford and Balfour 1983, 1990). Male plants usually produce more flowers per unit of crown area than female plants (Kay and Chadde 1992; Zasada 2000).

Although the dioecious trait is universal across the genus, hermaphrodite plants (individuals with separate male and female flowers) and catkins (male and female flowers on the same catkin) have been observed in a number of species (Alliende and Harper 1989; Crawford and Balfour 1983; Mosseler and Zsuffa 1989). Mosseler and Zsuffa (1989) observed hermaphroditic plants in both natural populations and in controlled inter- and intraspecific crosses. Plants that are hermaphroditic initially sometimes become completely male as they mature sexually (Mosseler and Zsuffa 1989).

Seed-bearing age in willows depends on species and site conditions. Following disturbances such as fire and logging, willows of vegetative origin (for example, stump sprouts developing from the basal bud bank) flower sooner than plants of seed origin. Sprouts often produce seeds 1 to 2 years after a fire that kills the mature plant, whereas seedlings of the same species require 5 to 10 years before the first seeds are produced. In controlled environments, Mosseler and Zsuffa (1989) reported that coyote willow plants flowered several months after germination in a controlled environment and Mosseler (1996) found that 6 of 7 native willows flowered within 2 years of germination. Zasada (2000) has also observed flowering in 1-year-old creeping willow seedlings.

Catkins bearing several to many staminate or carpellate flowers (figure 1) appear before or after leaf appearance, depending on the species (Mosseler 1987; Viereck and Little 1972). Each carpellate flower contains 2 carpels. The number of ovules per carpel may vary considerable within and among species. Argus (1996) observed the following variation in ovules per carpel: feltleaf willow, 6 to 9; peachleaf willow, 8 to 11; arctic willow, 6 to 7; Bebb willow, 3 to 8;

Booth willow, 6 to 9; pussy willow, 3 to 9; coyote willow, 6 to 15; Geyer willow, 3 to 6; Pacific willow, 16 to 20; yellow willow, 3 to 9; meadow willow, 3. Hand-pollination can significantly affect seed production (it increases the number of flowers producing seeds and the number of fertilized ovules per flower), suggesting that insufficient pollination is common in natural populations (Fox 1992). Species vary in their dependence on insect- or wind-pollination, though the former predominates across the genus (for example, Argus 1974; Mosquin 1971; Vroege and Stelleman 1990). The female catkin, when adequately pollinated, produces several to many capsules (fruits) with multiple seeds (figures 2 and 3 and table 2). Moore (1982) observed that 24, 38, 67, and 62% of the capsules (flowers) matured and produced viable seeds in feltleaf willow. Zasada (2000) found that between 80 to 90% of the capsules in creeping willow produced seeds. Jones (1995) found that between 28 to 88% of capsules on arctic willow catkins produced seeds.

Primary dispersal of willow seeds is by wind. The hairs or "cotton"—which give the seeds great buoyancy—develop on the seedcoat as opposed to being a modification of the seedcoat, as is the case with the wings and other structures that facilitate dispersal in other species (Bewley and Black 1994). The seed separates easily from the hairs. Although willows have the potential to travel great distances (many kilometers), depending on wind and weather conditions, large quantities are deposited under the plant (Zasada 2000). Seeds can also be carried long distances over water, either by the wind or by the water itself. Measuring seed-rain for willows is not as easy as in other species because of the nature of the dispersal unit and the short life of the seeds. Various sized containers filled with water or a soil mix in which germination occurs have been used successfully (Walker and others 1986; Zasada and Densmore 1979) and

Figure 2—Salix glauca, white willow: catkin just beginning to open.



sticky traps are also effective in catching and hold seeds. Water and wet soil appear to be particularly good media for catching and holding the dispersal unit.

Flowering and fruiting can be reduced significantly by biotic and abiotic factors. Zasada (2000) observed mortality due to frost of 0 to 38% for female flowers and 0 to 68% for males. Herbivores—for example, moose (*Alces alces*) and elk (*Cervus elphus*)—can reduce flower production by browsing twigs, and birds such as ptarmigan (*Lagopus leucurus*) specifically eat flower buds. Kay and Chadde (1992) found essentially no catkins outside of exclosures protected from elk browsing, whereas inside exclosures there were an average of 1,445 (137/ft²), 583 (55/ft²), 694 (66/ft²), and 1336 (126/ft²) catkins/m² of canopy for Bebb, Booth, yellow, and Geyer willows, respectively. Insect galls in arroyo willow reduced reproductive bud production by 43% compared to unaffected stems and seed production potential of individual clones by 10 to 50% (Sacchi and others 1988).

Collection of fruits and seeds. There are 2 broad groups of willows relative to seed dispersal patterns—those with seeds that are dispersed in late spring or summer and those with seeds that are dispersed in the fall, mainly after leaves have been shed (Chmelar and Meusel 1979; Densmore and Zasada 1983; Junttila 1976; Lautenschlager 1984; Poptsov and Buc 1957; Toepfer 1915; Viereck and Little 1972; Zasada and Densmore 1980; Zasada and

Figure 3—Salix, willow: capsule at various stages of opening (a–e) and the dispersal unit at different stages; **f** = hairs in capsule; **g** = hairs fully deployed and separated from the seed. When seeds land on water, hairs may remain attached to the seed, giving it buoyancy; based on Lautenschlager (1984) and Lautenschlager and Lautenschlager (1994).

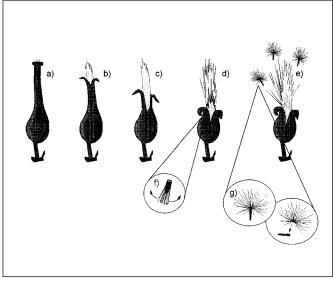


Table 2—Salix, willow: seed quantity in catkins Capsules in catkin **Species** Location with seeds Seeds/capsule Seeds/catkin S. alaxensis Alaskan Arctic Slope Site I 45 (35-61) 8 (7-8) 333 (245-427) Site 2 71 (61-80) 9 (8-10) 673 (488-800) 119 (92-137)10 (8-11) 1,174 (736-1,280) Site 3 7 (6-8) Site 4 98 (82-109) 600 (492-763) S. amygdaloides 16 (14-18) Ontario, Canada Canadian high Arctic-Ellesmere Island S. arctica Dry site (year I) 24 (8-40) 18 (10-25) 432 65 (60-70) 595 Dry site (year 2) 9 (8-10) Wet site (year 1) 7 (2-12) 12(5-18)84 S. bebbiana Yellowstone National Park 37 (24-48) 218 (144-311) 6(5-7)S. boothii Yellowstone National Park 64 (43-79) 400 (286-427) 10 (8-12) S. discolor Ontario, Canada S. exigua Ontario, Canada 25 (15-36) 18 (12-29) Yellowstone National Park 81 (42-171) S. geyeriana 5 (4–6) 17 (12-20) S. lucida Ontario, Canada 841 (754-925) S. lutea Yellowstone National Park 74 (69-78) 11(11-12)S. petiolaris Ontario, Canada 3(2-5)4 (3-4) 22 (19-25) 82 (50-110) Newborough, Warren, North Wales S. repens

Sources: Jones (1995), Kay and Chadde (1992), Moore (1982), Mosseler (1987), Zasada (2000).

Note: Values are means with ranges in parentheses.

Viereck 1975). Fall-dispersers comprise about 11% and about 20% of the species in North America and Alaska, respectively. Fall-dispersers are most common in the tundra regions of Alaska and Canada, but some species occur in the boreal forest (Argus 1973; Densmore and Zasada 1983; MacKinnon and others 1992; Viereck and Little 1972).

The seeds of the summer-dispersers live up to about 8 weeks; the rate at which seeds lose viability differs among species and is related to ambient temperature and relative humidity. No seeds in this group have been observed to overwinter and germinate the year after dispersal (Densmore 1979; Densmore and Zasada 1983; Ebersole 1989; Martens and Young 1992; Moss 1938). The rapid loss of viability is a critical consideration when collecting and handling fruits and seeds.

Catkins should be collected as close to the time of seed dispersal as possible. Timing of collection can be based on catkin color and condition of the capsule. Catkin color changes from green to yellow or yellow-brown at maturity. It is best to wait until the capsules begin to open (figure 3), as collection at this stage usually results in the most rapid opening of capsules and the most efficient seed extraction. One note of caution: insect-damaged capsules may *appear* to be dispersing seeds but are often still green and capsules are not opening normally (figure 3). There can be variation of a month or more in timing of dispersal for a species with

a wide altitudinal or elevational range (table 3). Once capsules are ripe and begin to open, the rate of seed dispersal is determined by weather conditions: under warm, dry, windy conditions all seeds may be dispersed within a few days. Under wetter, cooler conditions, dispersal may be spread out over a month. If a small amount of seeds is all that is required, stems with immature catkins can be collected and placed in a greenhouse in water; seeds can then be collected when the capsules open (Marten and Young 1992).

After catkins have been removed from the plant they should be placed in a paper bag that allows the catkin-drying process to continue during transport. Catkins should not be packed tightly because air circulation may be restricted. Bags containing catkins must be kept out of direct sunlight.

To obtain seeds from a specific inter- or intraspecific cross, dormant stem cuttings (50 cm or less in length) with reproductive buds should be obtained from female and male plants in late winter (Mosseler 1987). These cuttings should then be placed in a greenhouse or growth chamber, where they will flower within 2 weeks. Male clones are often forced to flower before females and the pollen stored until the females are ready for pollination. This avoids pollination from unwanted sources. Willow pollen may be frozen for 1 to 2 months without losing its viability. There is a period of 3 to 6 days, depending on species, during which flowers can be pollinated (Mosseler 1987). Catkins will produce viable

| Species | Location | Flowering | Fruit ripening | Seed dispersal |
|----------------------------------|------------------------------|-----------|----------------|----------------|
| S. alaxensis | Alaska—Brooks Range | May–June | June–July | July-Aug |
| | Alaska—Tanana River | Apr-May | May | May–June |
| | Alaska—central Interior* | May–June | June-July | July–Áug |
| S. amygdaloides | NE Minnesota | May-June | _ ′ ′ | |
| S. arctica | Canadian high Arctic— | , , | | |
| | Ellesmere Island | July | Aug-Sept | _ |
| | Interior Alaska | June–July | July-Aug | Aug-Sept |
| S. bebbiana | _ | Apr-June | May-June | May–June |
| S. caroliniana | North & South Carolina | Mar-April | Mar-Apr | |
| S. discolor | N Ontario & British Columbia | May | _ ' | _ |
| | Rocky Mtns, USA | Mar–April | Apr-May | Apr-May |
| S. eriocephala (as S. rigida) | NE Minnesota & N Ontario | Apr–June | June | June-July |
| S. exigua | _ | May–July | June–July | June-July |
| S. fragilis | US & Europe | Apr-May | May–June | May-June |
| S. glauca | Alaska—Brooks Range | June-July | July-Aug | Sept-Nov |
| • | Alaska—mid-boreal forest | May-June | July-Aug | Sept-Nov |
| | Alaska—Denali National Park | June–July | July-Aug | Sept–Nov |
| S. interior | N Ontario | , , , | Aug 13 | |
| S. lucida† | Idaho | Apr-May | June-Aug | June-Aug |
| S. nigra | In north | Feb-April | Apr-May | Apr-May |
| ŭ | In south | May–June | June–July | June–July |
| S. petiolaris | General | May–June | June–July | June–July |
| S. scouleriana | General | Apr–June | May–July | May–July |

Sources: Brinkman (1974), Densmore and Zasada (1983), Jones (1995), Viereck and Little (1972).

seeds within 3 to 5 weeks using these procedures. It may be necessary to remove some catkins from the branch in order to assure that enough water and other resources are available for complete development of some catkins. Stems can be kept in aerated or unaerated water; water should be changed 2 to 3 times per week. At each change of water, 1 to 2 cm of stem should be trimmed from the base to expose fresh xylem to assure efficient water uptake. Stems of some species will root readily under these conditions (Densmore and Zasada 1978; Haissig 1970; Mosseler 1987). Mosseler (1987) reported that stem cuttings that rooted were more likely to produce seeds.

The seeds of the fall-dispersers are not as short-lived as summer-dispersers and thus there is more leeway in collecting catkins and handling seeds (Zasada and Densmore 1977). Seeds of fall-dispersers may disperse quickly during warm weather in September, but it is often possible to find seeds in late fall after the first snowfall.

To estimate the number of catkins necessary for a desired quantity of seed, it is important to know the seed yield per catkin (table 2). As in other genera with multiple-seeded fruits, seed yield per catkin varies among species,

among sites for a species, among years, and with condition of the catkin (for example, amount of insect infestation or disease).

Although willows generally produce seeds annually, the variation among years is not well-documented. Moore (1982) found that some female feltleaf willows produced relatively large numbers of catkins (200 to 500) over a 2year period, whereas others of the same age and stature produced no catkins in either year. Within Moore's 3 study areas, 22 of 66% of the mature shrubs did not produce flowers. Jones (1995) found that annual variation in seed production occurred on both wet and dry sites during 2 years of study and that no seeds were produced on their wet site in one of the years. Walker and others (1986) observed similar levels of willow seed production on riparian sites in Alaska during a 2-year period. In addition to genetic and physiological factors that control flowering and seed production, animal browsing, insects, and disease can significantly affect annual variation in seed availability (Kay and Chadde 1992). Though some level of variation in seed production should be expected among years, it is usually possible to find some individuals of a species with a collectible seedcrop in a given year on most sites.

^{*} High elevation. † As S. lasiandra.

Extraction and storage of seeds. Simak (1980) stated that the following conditions were key for extraction and storage of Salicaceae seeds: (1) placement in proper conditions as soon as possible (catkins cannot necessarily be stored at ambient air or room temperatures and be expected to have viable seeds); (2) separation of seeds from the cotton using methods that minimize mechanical damage to seeds; (3) pre-drying to about 6 to 10% of dry weight and storage in sealed containers that will maintain a constant humidity; and (4) storage of seeds at subfreezing temperatures to maintain seed viability for time periods of 6 months or more.


There is some difference of opinion regarding the need to separate seeds from the cotton (figure 4) (Martens and Young 1992; Simak 1980). We agree with Simak (1980) that seeds should be separated because doing so reduces the bulk of the material to be stored. There is some indication that storage with the cotton may reduce viability, particularly in the summer-dispersing species (Simak 1980).

Small- to medium-sized lots of seeds can be cleaned according to the following steps:

- Catkins should be placed in a single layer in screen-covered boxes in a relatively warm, dry area, with temperature at 20 to 24 °C and relative humidity at 25 to 35%. Air should be able to circulate around the catkins to allow rapid drying. If capsules are beginning to open when collected, opening will be completed in 2 to 3 days. Green catkins open more slowly and incompletely and seed recovery is low.
- Then, the catkins and cotton-containing seeds should be placed in a container so that material can be shaken or tumbled in an airstream or tumbled as in a cement mixer (Einspahr and Schlafke 1957; Fung and Hamel 1993). The seeds separate easily from the cotton (figure 4) under these conditions.
- Seeds can be separated from coarser and finer residue by passing the mixture through a screen or sieve.
- Seeds extracted in this way have a moisture content very close to the 6 to 8% recommended by Simak (1980).

Seeds should be stored at temperatures from –5 to –40 °C immediately after cleaning. They can be stored for up to 6 months at 1 to 5 °C but not for longer. Storage in containers with a dessicant such as calcium chloride (CaCl₂) does not appear to prolong seed life (Martens and Young 1992; Simak 1980). However, storage with a dessicant appears to provide long-term benefit for poplar (*Populus* spp.) (Zasada and Wyckoff 2003) and additional work is

Figure 4—*Salix alaxensis*, feltleaf willow: seeds, divisions on scale each = I mm.



needed on use of desiccants for storing willow seeds. The longest periods of successful storage reported are 44 months at –20 °C (Simak 1980) and 36 months at –10 °C (Zasada and Densmore 1980). Viability of poplar seeds with characteristics similar to summer-dispersing willows has been maintained for 10 to 12 years when stored at –10 to –20 °C (Wyckoff and Zasada 2003). The small seed size (figure 5 and table 4) makes it easy to store very large quantities of seeds in a limited space.

Germination tests. Willow seeds are very small, usually 1 to 2 mm long and less than 1 mm wide (figures 5 and 6). The seedcoat is transparent and the green cotyledons are readily visible. The seeds appear to contain a functional photosynthetic system, with the following levels (chlorophyll a, 1.45 mg/g, and chlorophyll a:b, about 2.4 mg/g) for dormant seeds of white willow, a fall-disperser (Zasada and Coyne 1975). Green color is an indicator of potential seed viability.

Germination requirements differ for summer and fall dispersers (figure 7) (Densmore and Zasada 1983; Juntilla 1976; Poptsov and Buch 1957; Zasada and Viereck 1975). Under natural conditions, seeds of summer dispersers germinate in 12 to 24 hours after dispersal with adequate moisture (figure 7). Seeds will even germinate underwater (Densmore and Zasada 1983; Moore 1982). Germination may be reduced on substrates with a substantial content of salt (Jackson and others 1990; Krasny and others 1988). All tested species—from climates as different as the Arctic, coastal rain forest, and plains areas of the western United States—appear to exhibit a similar response to temperature and do not exhibit any signs of dormancy (Densmore and Zasada 1983; Juntilla 1975; Krasny and others 1988; Martens and

| | | Cleaned seeds | | |
|-----------------|--------------------|---------------|--------|---------|
| Species | Place collected | /kg | /b | Samples |
| S. amygdaloides | Minnesota | 5,720 | 2,600 | I |
| S. bebbiana | Idaho (770 m) | 5,500 | 2,500 | 2 |
| S. caroliniana | South Carolina | 18,260 | 8,300 | I |
| S. exigua | Washington (615 m) | 22,000 | 10,000 | |
| S. fragilis | Minnesota | 7,040 | 3,200 | I |
| S. lasiandra | Idaho (770 m) | 25,300 | 11,500 | |
| S. petiolaris | Minnesota | 1,100 | 500 | I |
| S. scouleriana | Idaho (770 m) | 14,300 | 6,500 | |

Figure 5—*Salix*, willow: seed; there is no endosperm and the seed is attached to the hairs at the radicle end. Viable seeds are green due to the presence of chlorophyll; the shade of green is determined by the species, seed water content, and length of time in storage (Simak 1980).

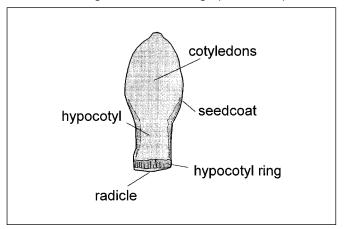



Figure 6—Salix, willow: seeds; note development of hypocotyl hairs (**arrow**) from the hypocotyl ring (see figure 5); adapted from Simak (1980).

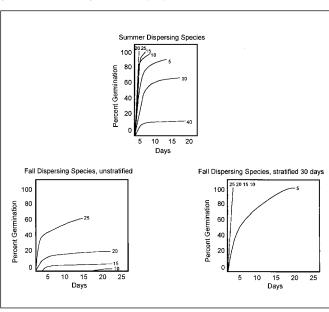


Young 1992; Zasada and Viereck 1975). Germination is complete between 5 to 30 °C but declines rapidly at temperatures above 30 °C. Temperatures of 20 to 25 °C appear to be optimum (figure 7). Germination may be tested on a variety of substrates (Brinkman 1974). Seeds germinate completely in the dark, but rate of germination may be higher in the light (Densmore and Zasada 1983; Zasada and Viereck

1975). Official seed testing recommendations call for a 14-day test on moist blotter paper with alternating temperatures of 20 to 30 °C, and light during the 8 hours at 30 °C; no pretreatments are needed (ISTA 1993).

Fall-dispersers exhibit seed dormancy (figure 7). Under natural conditions, seeds overwinter and germinate quickly following snowmelt (Densmore 1979; Densmore and Zasada 1977). Germination of unstratified seeds occurs between 5 to 30 °C, with the highest germination at the warmest temperatures. Stratification widens the range of temperatures over which seeds germinate and increases the rate of germination (Densmore 1979; Densmore and Zasada 1977; Juntilla 1976; Zasada and Viereck 1975; Zasada and Densmore 1983). After 30 days of stratification, the germination pattern at all temperatures resembles that of summer dispersers (Densmore and Zasada 1983). The length of strat-

Figure 7—Salix, willow: generalized patterns of temperature and stratification effects on germination of seeds of summer- and fall-dispersing willows; numbers indicate germination temperatures (°C).



ification required for complete germination increases prior to the onset of dispersal, reaching a maximum as dispersal begins in the fall, and declining in seeds dispersed late in the fall (Densmore 1979; Densmore and Zasada 1983; Zasada and Viereck 1975). The International Seed Testing Association (1993) did not consider fall-dispersed seeds in their testing rules.

Willow germination, though epigeal, does not follow the usual pattern. Hypocotyl hairs attach the seedling to the substrate and the radicle shows delayed development. Simak (1980) has proposed appropriate criteria for evaluating willow germinant quality (figure 7).

Nursery practice. Contrary to earlier beliefs (Brinkman 1974), seeds can be sown after being stored. Although seed viability may decline during 3 to 4 years of storage, vigorous seedlings can be produced with seeds stored for at least this long. Seedlings can be produced as

bareroot stock or in containers and much of the information for poplars applies to willows (Schreiner 1974; Wyckoff and Zasada 2002). Although opened capsules containing seeds and cotton can be broadcast on well-prepared beds, seedling density and distribution can be better controlled if the cotton is removed.

After sowing, seeds can be gently pressed into the soil. Seeds should not be buried, however, as a soil covering of 2 to 4 mm (0.09 to 0.2 in) will significantly reduce seedling emergence (McDonough 1979; Zasada 2000). Seedbeds must be kept moist until the seedlings are well-established; a fine spray of water is preferable. To conserve moisture and maintain a high relative humidity near the bed surface, close shading often is provided with slats and burlap. These covers should be removed as soon after germination as possible, for willows grow best under full light. Seedling growth is relatively rapid, and plantable container seedlings can be produced in 1 growing season.

References

- Alliende MC, Harper JL. 1989. Demographic studies of a dioecious tree: 1. Colonization, sex and age structure of a population of Salix cinerea. Journal of Ecology 77: 1029-1047.
- Argus GW. 1973. The genus Salix in Alaska and the Yukon, Pub. Bot. 2. Ottawa: National Museum of Natural Sciences.
- Argus GW. 1974. An experimental study of hybridization and pollination in Salix (willow). Canadian Journal of Botany 52(7): 1613–1619.
- Argus GW. 1986. The genus Salix (Salicaceae) in the southeastern United States, Systematic Botany Monographs 9: I-170
- Argus GW. 1995. Salicaceae, part 2: Salix. Journal of the Arizona-Nevada Academy of Science 29(1): 39-61.
- Argus GW. 1996. Personal communication. Ottawa: Canadian Museum of
- Begin Y, Payette S. 1991. Population structure of lakeshore willows and icepush events in subarctic Quebec, Canada. Holarctic Ecology 14: 9-17.
- Bewley JD, Black M. 1994. Seeds: physiology, development, and germination. New York: Plenum Press. 445 p.
- Bishop SC, Chapin FS. 1989. Establishment of Salix alaxensis on a gravel pad in arctic Alaska. Journal of Applied Ecology 26: 575-583.
- Bliss LC, Cantlon JE. 1957. Succession on river alluvium in northern Alaska. American Midland Naturalist 58(2): 454-469.
- Brinkman KA. 1974. Salix L., willow. In: Schopmeyer CS, tech. coord. Seeds of woody plants in the United States. Agric Handbk. 450. Washington
- DC: USDA Forest Service: 746-750. Chmelar J, Meusel W. 1979. Die Weiden Europas. Wittemberg, Germany: A. Ziemsen Verlag, 143 p.
- Chosa JA, Shetron ŠG. 1976. Use of willow cuttings to revegetate the 'slime' areas of iron mine tailings basins. Res. Note 21. Houghton: Michigan Technological University. 6 p.
- Cooper DJ, Van Haveren. 1994. Establishing feltleaf willow from seed to restore Alaskan, U.S.A. floodplains. Arctic and Alpine Research 26(1):
- Crawford RMM, Balfour J. 1983. Female predominant sex ratios and physiological differentiation in arctic willows, Journal of Ecology 71: 149-160.
- Crawford RMM, Balfour J. 1990. Female-biased sex ratios and differential growth in arctic willows. Flora 184: 291-302.
- Densmore R. 1979. Aspects of the seed ecology of woody plants of the Alaskan taiga and tundra [PhD thesis]. Durham, NC: Duke University. 285 p.
- Densmore R, Zasada JC. 1978. Rooting potential of Alaska willow cuttings. Canadian Journal of Forest Research 8: 477-479
- Densmore R, Zasada JC. 1983. Seed dispersal and dormancy patterns in northern willows: ecological and evolutionary significance. Canadian Journal of Botany 61: 3207-3216.

- Dorn RD, 1976. A synopsis of American Salix, Canadian Journal of Botany 54: 2769-2789.
- Clonal growth of Salix setchelliana on glacial river gravel Douglas DA. 1989. bars in Alaska. Journal of Ecology 77: 112-126.
- Ebersole JJ. 1989. Role of the seed bank in providing colonizers on a tundra disturbance in Alaska, Canadian Journal of Botany 67: 466-471.
- Einspahr DW, Schlafke D. 1957. A method for aspen and cottonwood seed extraction. Tree Planters' Notes 28: 10.
- Fisher WC, comp. 1992. The Fire Effects Information System [database]. Missoula, MT: USDA Forest Service; Intermountain Research Station includes literature reviews on more than 20 willow species
- Fox JF. 1992. Pollen limitation of reproductive effort in willows. Oecologia 90: 283-287
- Fung MYP, Hamel BA. 1993. Aspen seed collection and extraction. Tree Planters' Notes 44: 98-100.
- Haissig BW. 1970. Preformed adventitious root initiation in brittle willow grown in a controlled environment, Canadian Journal of Botany 48: Ž309–2312.
- Hillier and Sons. 1989. Hillier's manual of trees and shrubs. 5th ed. Newton Abbot, UK: David and Charles Publishing
- Holmes KW. 1982. Natural revegetation of gold dredge tailings at Fox, Alaska [MS thesis]. Fairbanks: Ūniversity of Alaska. 197 p.
- ISTA [International Seed Testing Association]. 1993. International rules for seed testing: rules 1993. Seed Science and Technology 21 (Suppl.):
- Jackson J, Ball JT, Rose MR. 1990. Assessment of the salinity tolerance of eight sonoran and desert riparian trees ans and shrubs. Final Rep. USBR Contr. 9-CP-30-07170. Reno: University of Nevada, Desert Research Institute
- Jones MH. 1995. Experimental investigations into effects of climate change on high arctic plants [PhD thesis]. Edmonton: University of Alberta. 121 p
- Junttila O. 1976. Seed germination and viability in five Salix species. Astarte 9: 19-24.
- Kaul RB, Kaul MN. 1984. Sex ratios of Populus deltoides and Salix amygdaloides (Salicaceae) in Nebraska. Southwestern Naturalist 29(3): 265-269.
- Kay CE, Chadde S. 1992. Reduction of willow seed production by ungulate browsing in Yellowstone National Park, In: Clary WP, McArthur ED, Bedunah D, Wambolt CL, comps. Proceedings, Symposium on Ecology and Management of Riparian Shrub Communities; 1991 May 29-31; Sun Valley, ID. Gen. Tech. Rep. INT-289. Ogden, UT: USDA Forest Service Intermountain Research Station: 92-99.

- Kim KH, Zsuffa L, Kenny A, Mosseler A. 1990. Interspecific and intraspecific variation in pollen morphology in four species of Salix. Canadian Journal of Botany 68: 1497-1501.
- Krasny ME, Vogt KA, Zasada JC. 1988. Establishment of four Salicaceae species on river bars in interior Alaska. Holarctic Ecology 11: 210-219.
- Lautenschlager E. 1984. Keimungsbeobachtungen bei einigen Weidenspecies. Bauhinia 8(1): 31–35.
- Lautenschlager Fl, Lautenschlager E. 1994. Die Weiden von Mittel- und Nordeuropa. Berlin: Birkhäuser Verlag. 171 p.
- e EL Jr. 1979. Checklist of United States trees (native and naturalized). Agric. Handbk. 541. Washington, DC: USDA Forest Service: 255–267. Little EL Jr. 1979.
- Lyon LJ, Stickney PF. 1976. Early vegetal succession following large northern Rocky Mountain wildfires. Proceedings of the Annual Tall Timbers Fire Ecology Conference 14: 355-373.
- MacKinnnon A, Pojar J. Coupe R. 1992. Plants of northern British Columbia. Edmonton, AB: Lone Pine Publishing. 345 p.
- Martens E, Young JA. 1992. Seed germination data for yellow willow at a Nevada riparian site. In: Clary WP, McArthur, Bedunah D, Wambolt CL, comps. Proceedings, Symposium, Ecology and Management of Riparian Shrub Communities; 1991 May 29-31; Sun Valley ID. Gen. Tech. Rep. INT-289. Ogden, UT: USDA Forest Service Intermountain Research Station: 142-144.
- McBride JR, Strahan J. 1984. Establishment and survival of woody riparian species on the gravel bars of an intermittent stream. American Midland Naturalist 112(2): 102-110.
- McDonough WT. 1979. Quaking aspen: seed germination and early seedling growth. Res. Pap. INT-234. Ogden, UT: USDA Forest Service, Intermountain Forest and Range Experiment Station. 13 p. McLeod KW, McPherson JK. 1972. Factors limiting the distribution of Salix
- nigra. Bulletin of the Torrey Botanical Club 100(2): 102-110.
- McLeod KW, Sherrod C Jr. 1981. Bald cypress seedling growth in thermally altered habitats. Canadian Journal of Botany 68(7): 918–923.
- Meeker JE, Elias JE, Heim JA. 1993. Plants used by the Great Lakes Ojibwa. Odanah, WI: Great Lakes Indian and Wildlife Commission. 440 p.
- Mitchell CP, Ford-Robertson JB, Hinckley T, Sennerby-Forsse L, eds. 1992 Ecophysiology of short rotation forest crops. New York: Elsevier. 308 p. Moore NJ. 1982. Pioneer Salix alaxensis communities along the
- Sagavanirktok River and adjacent drainages [MS thesis]. Fairbanks: University of Alaska, 189 p.
- Mosquin T. 1971. Competition for pollinators as a stimulus for the evolution of flowering time. Oikos 22(3): 398-402
- Moss EH. 1938. Longevity of seed and establishment of seedlings in species of Populus. Botanical Gazette 99: 529-542.
- Mosseler AJ. 1987. Interspecific hybridization and reproductive barriers between some North American willow species [PhD thesis]. Toronto: University of Toronto, 266 p.
- Mosseler A, Papadopal CS. 1989. Seasonal isolation as a reproductive barrier among sympatric Salix species. Canadian Journal of Botany 67: 2563-2570.
- Mosseler A, Zsuffa L. 1989. Sex expression and sex ratios in intra- and inter-specific hybrid families of Salix L. Silvae Genetica 38: 12–17.
- Mosseler A. 1990. Hybrid performance and species crossability relationships in willows (Salix). Canadian Journal of Botany 68(11): 2329–2338.
- Mosseler A. 1996. Personal communication. Frederiction, NB: Canadian Forest Service.
- Newsholme C. 1992. Willows, the genus Salix. London: BT Batsford Ltd. 224 p.
- Ottenbreit KA, Staniforth RJ. 1992. Life cycle and age structure of ramets in an expanding population of Salix exigua (sandbar willow). Canadian Journal of Botany 70: 1141-1146.
- Poplar Research Institute. 1986. Poplars and willows in Yugoslavia. Novi Sad, Yugoslavia: Poplar Research Institute. 295 p.
- Poptsov AV, Buch TG. 1957. Ukazaniya po khraneniyo semyan ivy I topolya [Directions for storing seeds of willow and poplar]. Byullenten Glavnogo Botanicheskogo Sada Akademii Nauk SSSR 27: 110–112 [Biological Abstracts 33: 7373].
- Sacchi CF, Price PW, Craig TP, Itami JK. 1988. Impact of shoot gall attack on sexual reproduction in the arroyo willow. Ecology 69(6): 2021-2030.

- Schreiner El. 1974. Populus L., poplar. In: Schopmeyer CS, tech. coord. Seeds of woody plants in the United States. Agric. Handbk. 450. Washington, DC: USDA Forest Service: 645-655.
- Sennerby-Forsse L, ed. 1986. Handbook for energy forestry. Uppsala: Swedish University of Agricultural Sciences, Department of Ecology and Environmental Research.
- Shafroth PB, Scott ML, Friedman JM. 1994. Establishment, sex structure, and breeding system of an exotic riparian willow, Salix x rubens. American Midland Naturalist 132: 159-172.
- Simak M. 1980. Germination and storage of Salix caprea L. and Populus tremula L. seeds. In Proceedings, International Symposium on Forest Tree Seed Storage; 1980 September 23–27; Chalk River, ON. Ottawa: Canadian Forestry Service: 142-160.
- Siren G, Sennerby-Forsse L, Ledin S. 1987. Energy plantations: short rotation forestry in Sweden. In: Hall DE, Overend RP, eds. Biomass. London: John Wiley and Sons: 119-143.
- Toepfer AD. 1915. Salices Bavariae, Versuch einer Monographie der bayerischen Weiden. Berichte der Bayerischen Botanischen Gesellschaft zur Erforschung der Heimischen Flora 15.
- Viereck LA, Little EL Jr. 1972. Alaska trees and shrubs. Agric. Handbk. 410. Washington, DC: USDA Forest Service. 265 p.
- Viereck LA, 1970. Forest succession and soil development adjacent to the Chena River in interior Alaska. Arctic and Alpine Research 2: I-26.
- Viereck LA, Dyrness CT, eds. 1979. Ecological effects of the Wickersham Dome fire near Fairbanks, Alaska. Gen. Tech. Rep. PNW-90. Portland, OR: USDA Forest Service, Pacific Northwest Forest and Range Experiment Station
- Viereck EG. 1987. Alaska's wilderness medicines: healthful plants of the far north. Edmonds, WA: Northwest Publishing Company. 107 p.
- Vogel VJ. 1990. American Indian medicine. Norman: University of Oklahoma Press. 578 p.
- Vroege PW, Stelleman P. 1990. Insect and wind pollination in Salix repens L. and Salix caprea L. Israel Journal of Botany 39(1/2): 125-132.
- Walker LR, Zasada JC, Chapin FS. 1986. The role of life history processes in primary succession on an Alaskan floodplain. Ecology 67(5): 1243-1253.
- Warren-Wren SC. 1972. Willows. Newton Abbot, UK: David and Charles Publishers, 179 p.
- Westoby JC. 1975. China uses trees to halt sands. World Wood 16(13): 20-22
- Wyckoff G, Zasada JC. 2005 . Populus L., poplar. In: Bonner F, tech. coord. Woody plant seed manual. Agric. Handbk. 727. Washington, DC: USDA Forest Service: 856-871.
- Zasada JC. 2000 Unpublished data. Grand Rapids, MN: USDA Forest
- Service, North Central Research Station. Zasada JC, Pl. Coyne 1975. Unpublished data. Grand Rapids, MN: USDA Forest Service, North Central Research Station.
- Zasada JC, Densmore RA. 1977. Changes in viability during storage for selected Alaskan Salicaceae. Seed Science and Technology 5: 509–518.
- Zasada JC, Densmore R. 1979. A trap to measure *Populus* and *Salix* seed-
- fall. Canadian Field-Naturalist 93(1): 77–79. Zasada J[C], Densmore R[A]. 1980. Alaskan willow and balsam poplar seed
- viability after 3 years' storage. Tree Planters' Notes 31:9–10.
 Zasada JC, Viereck LA. 1975. The effect of temperature and stratification on germination in selected members of the Salicaceae in interior Alaska. Canadian Journal of Forest Research 5: 333-337.
- Zasada JC, van Veldhuizen RM, Norum RA, Teutsch CE. 1983. Artificial regeneration of trees and tall shrubs in experimentally burned upland black spruce/feathermoss stands in Alaska. Canadian Journal of Forest Research 13(5): 903-913.
- Zedler PH, Scheid GA. 1988. Invasion of Carpobrotus edulis and Salix lasiolepis after fire in a coastal chaparral site in Santa Barbara county. Madrono 35(3): 196-201
- Zsuffa L, Sennerby-Forsse L, Weisgerber H, Hall RB. 1993. Five strategies for clonal forestry with poplars, aspens, and willows. In: Ahuja MR, Libby WJ, eds. Clonal forestry. Volume 2, Conservation and Application. Berlin: Springer-Verlag.

Lamiaceae—Mint family

Salvia L.

sage

Susan E. Meyer

Dr. Meyer is a research ecologist at the USDA Forest Service's Rocky Mountain Research Station, Shrub Sciences Laboratory, Provo, Utah

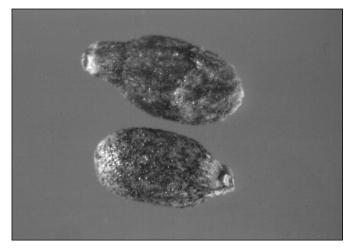
Growth habit, occurrence, and use. The sage genus-Salvia contains about 700 species of annual and perennial herbs and shrubs and is worldwide in distribution. There are perhaps 20 woody species in the United States, principally in the Southwest and California (table 1) (Correll and Johnson 1970; Munz and Keck 1959). They are intricately branched, rounded or sprawling shrubs or subshrubs with often leathery, opposite, leaves. The foliage is usually strongly aromatic. Members of the sage genus are used medicinally and as culinary herbs; many of the native species have been locally adopted for these uses. Native sages are often fast-growing and freely reseed themselves onto disturbed lands (Keeley and Keeley 1984). They could be useful in the stabilization of disturbed land. Several California species are dominant components of coastal sage scrub communities and are also significant in chaparral. They also head the list of wild California bee plants for honey production (Jepson 1951). In addition, sages are showy in flower and have interesting foliage, giving them great potential as ornamentals for low-water-use landscaping (ANPS 1990). Most are native to warm winter areas, but Dorr sage occurs throughout the Great Basin and is quite cold hardy.

Flowering and fruiting. Sages tend to flower after the principal rainy season. Thus, California and Mojave Desert species are spring-flowering, whereas Sonoran and Chihuahuan Desert species are usually late-summer-flowering. The flowers are often large and showy, borne in interrupted spikes or terminal heads, and attractive to many native bees and other pollinators. The corollas are strongly 2-lipped and range from white through red, blue, or violet in color, depending on the species. The superior ovary is deeply 4-lobed, and after fertilization it develops into 4 easily separable nutlets that ripen within the papery calyx cup. Fruits toward the base of each inflorescence ripen first, perhaps 2 to 3 weeks earlier than those at the upper end (Nord and Gunter 1974). The nutlets usually ripen about 6 weeks after full flower. Each nutlet contains a single seed (figures 1 and 2). The ripened nutlets are shaken from the plant by wind or raindrops. Once on the ground they may be eaten by ants, rodents, or birds. They have no special mode of dispersal.

Seed collection, cleaning, and storage. The procedures of Nord and Gunter (1974) for the harvest, cleaning, and storage of Sonoma sage could probably be applied to most shrubby species. The seeds are harvested by clipping, hand-stripping, or beating into containers as soon as nutlets

| Scientific name | Common name(s) | Habit | Habitat | Distribution |
|-------------------------------|-------------------------------|---------------------------|---|--|
| S. apiana Jepson | white sage | Subshrub | Coastal sage scrub, chaparral, pondersoa pine forest, warm desert shrub margins | Coastal & cis-montane S California S to Baja California |
| S. dorrii (Kellogg) Abrams | Dorr sage, purple sage | Shrub | Warm & cold desert shrub communities, piñyon-juniper woodland | W Washington to SE California, Arizona, Utah, & Idaho |
| S. mellifera Greene | black sage | Subshrub | Coastal sage scrub, chaparral, warm desert shrub margins | Coastal & cis-montane central California S to Baja California |
| S. sonomensis Green | creeping sage | Mat-forming suffrutescent | Chaparral, oak woodland, ponderosa pine forest | Coastal & cis-montane California mostly in N |

Figure I—Salvia sonomensis, creeping sage: nutlets.

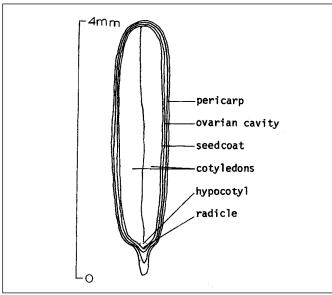


can be dislodged from the lower parts of the inflorescences. These early seeds are apparently larger and of better quality than those produced later in the season. If harvesting is delayed, most of the crop could be "stormed-off" and lost. The harvested material should be thoroughly dried and passed through a hammermill or barley debearder. Small lots may be handrubbed. The seeds may then be cleaned-out by screening or with a fanning mill. For creeping sage, a #1 (1-mm) screen retained a high proportion of filled nutlets while allowing most unfilled nutlets to pass through. The optimal screen size for this purpose will depend on species and possibly on the seedlot (table 2). Fill percentage can be increased by blowing or screening out smaller nutlets, so that this value is somewhat an artifact of the cleaning procedure. The importance of high fill depends on the intended use of the seedlot. The reported weights for individual nutlets of different species vary from 0.8 to 2.4 mg, and number of seeds per weight varies from 416,750 to 1,250,230/kg (189,000 to 567,000/lb) (table 2).

Sage species may form persistent seedbanks in the field (Keeley and Keeley 1984; Malanson and O'Leary 1982), so it is likely that they remain viable for considerable periods in dry storage (orthodox behavior). Kay and others (1988) reported that seeds of Doff and white sages showed little loss of viability during 5 to 7 years of sealed warehouse or 4 °C storage, whereas in unsealed warehouse storage (where moisture levels were allowed to fluctuate) some loss of viability was observed. Nord and Gunter (1974) reported no loss of viability for seeds of creeping sage stored at 4 °C for over 2 years.

Germination and seed testing. Seeds of shrubby sage species are generally relatively easy to germinate (table 3). Seed collections of cis-montane California and desert

Figure 2—Salvia sonomensis, creeping sage: longitudinal section through a seed.



species generally contain a readily germinable fraction (Kay and others 1988; Keeley 1986, 1987)), whereas seeds of other species, such as creeping sage, may have a chilling requirement (Nord and Gunter 1974). A desert population of black sage showed increased germination in the light in response to heat-shock treatments (1 or 5 hours at 70 °C or 5 minutes at 115 °C) that may have simulated summer soil heating (Keeley 1986). Seeds of desert populations of the related annual species chia—S. columbariae Benth.—are known to have an after-ripening requirement that is met more quickly at high temperatures (Capon and others 1978). White sage is also reported to respond positively to heat shock (Keeley 1987, 1991). Coastal sage scrub and chaparral populations of black sage germinated well in light without pretreatment but required a charate stimulus (a leachate made from charred wood) to germinate in the dark (Keeley 1986). This response is apparently an adaptation that permits seedlings to germinate and establish from persistent seedbanks after wildfire (Keeley 1986). Chilling and alternating temperature regimes sometimes increased germination percentages for black sage, but the results were inconsistent (Keeley 1986). Kay and others (1988) reported that a seedlot of Doff sage germinated to 28% at 15 °C in the dark after a summer of warehouse storage and that its germination increased to 53% after 5 years in storage, suggesting that seeds of this species also have a dry after-ripening requirement. They obtained a similar increase (from 19% to 43%) for seeds of white sage during a single year of warehouse storage. Sage seed dormancy that is overcome in nature by

| Species | Seed weight | | Seeds/v | Max | |
|---------------|-------------|-----|-----------|---------|-------------|
| | mg | οz | Лeg | /lb | germination |
| S. apiana | 1.4 | .05 | 714,400 | 324,000 | 42 |
| ' | 1.9 | .07 | 511,600 | 233,000 | 43 |
| S. dorrii | 2.4 | .08 | 416,800 | 189,000 | 53 |
| S. mellifera | 1.1 | .04 | 911,000 | 413,000 | 69 |
| S. sonomensis | 1.5 | .05 | 685,800 | 311,000 | 90 |
| | 0.8 | .03 | 1,212,800 | 550.000 | 70 |

| Species | Light | Alternating temp | Chilling | Heat shock | Dry storage | Charate | GA |
|---------------|-------|------------------|----------|------------|-------------|---------|----|
| S. apiana | + | + | + | + | + | nd | + |
| S. mellifera | + | + | + | + | nd | + | nd |
| S. sonomensis | nd | nd | + | nd | nd | nd | + |

either dry after-ripening or chilling may be circumvented through a 1-hour soak in gibberellic acid (GA) at 100 to 500 ppm (Nord and Gunter 1974) and 400 ppm (Emery 1988). The seeds may be dried for sowing following the GA treatment.

For recently harvested seedlots of sage species, a cut test is a good indicator of viability. Tetrazolium (TZ) staining may also be used, either to evaluate the viability of ungerminated seeds at the end of a germination test or in lieu of a germination test. Belcher (1985) recommends the following procedure for the herbaceous blue sage, S. azurea Michx. ex Lam.: soak seeds overnight in water, clip at cotyledon end, place in 1% TZ solution for 6 hours and then slice them lengthwise for evaluation. The embryo in sage seeds is welldeveloped and fills the seed cavity, but the endosperm is rudimentary or absent. Until more specific recommendations can be made, a generic germination test for shrubby sage species (as recommended for blue sage) is incubation at 15/25 °C or 20/30 °C in the light, with first count at 7 days and last count at 21 days and with post-test viability evaluation as described above.

Field seeding and nursery practice. Shrubby sage species can be direct-seeded in early to late fall in winter rainfall areas such as cis-montane and coastal California (Emery 1988). Sonoran and Chihuahuan Desert species would probably best be seeded before summer rains. Sages are often early seral species adapted to disturbance and establish more readily if seeded in the absence of heavy herbaceous competition (Nord and Gunter 1974). Spring-seeding of chilled or GA-treated seeds was recommended for creeping sage, on the argument that rodent predation would be decreased and that field chilling conditions were unreliable (Nord and Gunter 1974).

Shrubby sages are readily produced from seed as container stock in a nursery setting. In California, seeds are sown outdoors in flats in early fall (Emery 1988). More dormant seedlots may be treated with GA or subjected to a chilling treatment before sowing. Seedlings are then transplanted to larger containers when at the 6- to 8-leaf stage. Sages may also be direct-seeded or planted as germlings in tube containers such as those used for conifer seedlings.

- ANPS [Arizona Native Plant Society], 1990. Desert shrubs. Tucson: Arizona Native Plant Society, Urban Landscape Committee. 35 p.
- Belcher E[W Jr]. 1985. Handbook on seeds of browse-shrubs and forbs. Tech. Pub. R8-8. USDA Forest Service, Southern Region. 246 p.
- Capoh B, Maxwell GL, Smith PH. 1978. Germination responses to temperature pretreatment of seeds from ten populations of Salvia columbariae in the San Gabriel Mountains and Mojave Desert, California. Aliso 9: 365-373. Correll DS, Johnson MC. 1970. Manual of the vascular plants of Texas. Renner: Texas Research Foundation. 1881 p.
- Emery DE. 1988. Seed propagation of native California plants. Santa Barbara, CA: Santa Barbara Botanic Garden. 107 p.
- Jepson WL. 1951. A manual of flowering plants of California. Berkeley: University of California Press. 1238 p.
- Kay BL, Graves WL, Young JA. 1988. Long-term storage of desert shrub seed. Mojave Reveg. Notes 23. Davis: University of California Department of Agronomy and Range Science. 22 p.

- Keeley JE. 1986. Seed germination patterns of Salvia mellifera in fire-prone environments. Oecologia 71: 1-5.
- Keeley JE. 1987. Role of fire in seed germination of woody taxa in California chaparral. Ecology 68: 434–443.

 Keeley JE. 1991. Seed germination and life history syndromes in the California chaparral. Botanical Review 57: 81–116
- Keeley JE, Keeley SC. 1984. Postfire recovery of California coastal sage scrub. Ámerican Midland Naturalist I II: 105–117
- Malanson GP, OLeary JF. 1982. Post-fire regeneration strategies of California coastal sage shrubs. Oecologia 53: 355–358
 Munz PA, Keck DD. 1959. A California flora. Berkeley: University of
- California Press. 1681 p.
- Nord EC, Gunter LE. 1974. Salvia sonomensis Greene, creeping sage. In: Schopmeyer CS, tech. coord. Seeds of woody plants in the United States. Agric. Handbk. 450. Washington, DC: ÚSDA Forest Service: 751-753.

Caprifoliaceae—Honeysuckle family

Sambucus L.

elder

Kenneth A. Brinkman and W. Gary Johnson

Dr. Brinkman retired from the USDA Forest Service's North Central Forest Experiment Station; Mr. Johnson retired from the USDA Forest Service's National Seed Laboratory

Growth habit, occurrence and use. The elder genus—Sambucus—includes about 20 species of deciduous shrubs or small trees, rarely herbs, native to temperate and subtropical regions of both the Eastern and Western Hemispheres. The fruit of most species is used by birds and mammals as well as by humans, but some species have poisonous fruits. Some species have medicinal properties; others are planted for their attractive foliage and colorful fruit. Plants are often browsed by deer (Odocoileus virginianus) and livestock (Plummer and others 1968; Van Dersal 1938). In the United States, 3 native varieties and subspecies have potential value for wildlife and environmental plantings (table 1). American elder and blue elder have been used more than the other species for these purposes.

Flowering and fruiting. The large clusters of small, white or yellowish white, perfect flowers bloom in the spring or summer (table 2). The fruit is a berrylike drupe

(figure 1) containing 3 to 5 one-seeded nutlets or stones (figures 2 and 3). When ripe, the fruits vary from red to nearly black, depending on species (table 3). Dispersal is chiefly by birds and animals.

Geographic races. Regional floras do not agree on the taxonomy of this genus. There is great confusion on delimiting the species, subspecies, and varieties (LHBH 1976). Two varieties of blue elder have definite geographic limits and these may be climatic races. Both American and scarlet elders have developed varieties, but these do not appear to be related to climate.

Collection of fruits. Elder fruits are collected by stripping or cutting the clusters from the branches. Collection should be made as soon as the fruits ripen to reduce losses to birds. If the seeds are not to be extracted immediately, the fruits should be spread out in thin layers to prevent heating. Scarlet elder fruits can be harvested before

| Scientific name & synonym(s) | Common name(s) | Occurrence |
|---|---|--|
| S. nigra spp. canadensis (L) R. Bolli S. canadensis L. | American elder, common elder, sweet elder, elderberry, black elderber | Nova Scotia to Manitoba, Florida to Texas |
| S. nigra spp. cerulea (Raf.) R. Bolli S. caerulea Raf.; S. glauca Nutt. | blue elder, blue elderberry, blueberry elder, elder blueberried | British Columbia & W Montana S to California & New Mexico |
| S. racemosa var. racemosa L. S. callicarpa Greene; S. pubens Michx. | scarlet elder, red elder, redberried elder | Newfoundland to Alaska, S to Georgia, W Oregon & mtns of central & S California |

| Species | Flowering | Fruit ripening | Seed dispersal |
|---------------------------|-----------|----------------|----------------|
| S. nigra | | | |
| spp. canadensis | June–July | July–Sept | Aug-Oct |
| spp. cerulea | May–July | Aug–Sept | Aug-Oct |
| S. racemosa var. racemosa | Apr–July | June-Aug | June–Nov |

Figure I—Sambucus nigra spp. cerulea, blue elder: fruit cluster (**top**) and single fruit (**bottom**).





Figure 2—Sambucus, elder: seeds of S. racemosa var. racemosa, scarlet elder (**top**); S. nigra spp. canadensis, American elder (**center**); and S. nigra spp. cerulea, blue elder (**bottom**).



maturity and the seeds will still germinate (Dirr and Heuser 1987). Cram (1982) found that seeds harvested on August 5 in Saskatchewan before the fruit was color ripe showed 95% germination after 90 days of cold stratification, whereas seeds harvested on August 25 showed only 76%. Increased dormancy or harder seedcoat may be the cause of the lower germination in the seeds harvested August 25 (Cram 1982). Specific gravity or moisture content of the fruits did not decrease during maturation but fluctuated up and down, apparently in response to rainfall (Cram 1982).

Extraction and storage of seeds. The fruits (figure 1) may be (a) dried; (b) run through a macerator with water and the pulp and empty seeds floated off (Plummer and others 1968); or (c) crushed, dried, and used without further cleaning. Commercial seedlots may consist of either dried fruits or cleaned seeds (figures 2 and 3). After a short period of drying, lots of freshly extracted seeds may be fanned or screened to remove debris. Excessive drying should be avoided. Seed yields and number of seeds per weight vary among species (table 4).

Small lots of fruit may be cleaned in a food blender (Morrow and others 1954). The berries are covered with water, the blender is run long enough to macerate them, and more water is added to float off the pulp and debris. Several changes of water will result in cleaner seeds. The seeds are separated from the last change of water in a filter-line funnel and can be dried on the filter paper.

Elder seeds may be stored dry at 5 °C for several years (Morrow and others 1954). Seeds of American elder showed

Figure 3—Sambucus racemosa var. racemosa, scarlet elder: longitudinal section through a nutlet.

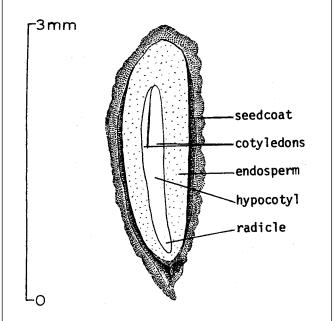


 Table 3—Sambucus, elder:
 height, seedcrop frequency, and fruit ripeness criteria
 Height at Year first Years between **Species** maturity (m) cultivated large seedcrops Ripe fruit color S. nigra spp. canadensis 2.7 1761 П Purplish black spp. cerulea 9 1850 Blue-black S. racemosa var. racemosa 3.0 1812 Scarlet, bright red Sources: Brinkman (1974), Fernald (1950), LHBH (1976), Rehder (1940), Rydberg (1965).

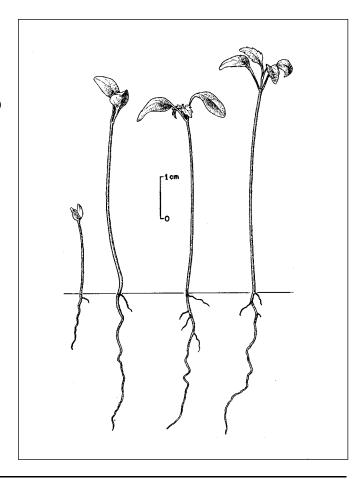
| | | | Cleaned seeds/weight | | | | |
|---------------------------|-----------|-------------|----------------------|------------|---------|-----|---------|
| Seeds/ | | wt of fruit | Range | | Average | | |
| Species k | kg /45 kg | lbs/100 lbs | /kg | / b | /kg | /b | Samples |
| S. nigra | | | | | | | |
| spp. canadensis | 3.2-8.2 | 7–18 | 385-713 | 175-324 | 510 | 232 | 14 |
| spp. cerulea | 2.7 | 6 | 257-570 | 117-259 | 451 | 205 | 23 |
| S. racemosa var. racemosa | 1.8 | 4 | 422-829 | 192-377 | 629 | 286 | 6 |

little loss in viability after 2 years (Brinkman 1974). Seeds of scarlet elder have been kept satisfactorily in moist sand at 5 °C for a year, but cold, dry storage probably is adequate.

Pregermination treatments. Elder seeds are difficult to germinate because of their dormant embryos and hard seedcoats. Although response varies among species and seedlots, good germination of dried seeds usually results after warm stratification for 60 to 90 days followed by at least 90 days at 5 °C (table 5). Heit (1967) suggested that 10 to 15 minutes of soaking in sulfuric acid, followed by 2 months of chilling at 1 to 4 °C or by late summer planting, would give optimum seedling production. Some seedlots, however, germinated better when treated for 5 minutes with acid, followed by 2 days of water soaking and then by warm and cold stratification (Brinkman 1974). American elder seeds from southern sources of usually do not need acid treatment (Dirr and Heuser 1987). For blue elder, treatment with 1,000 mg of gibberellic acid per liter for 24 hours followed by 30 days of stratification at 4 °C yielded 55% germination. Combining 100 mg of ethephon (an ethylenereleasing compound) per liter with the gibberellic acid treatment and stratification resulted in a 69% germination (Norton 1986a&b).

Germination tests. Tests can be made in sand or on germination paper at alternating temperatures of 30 and 20 °C, but lower temperatures are equally successful for some species (table 6). Although most tests were made with

Figure 4—Sambucus nigra spp. canadensis, American elder: seedling development at 2, 20, 33, and 45 days after germination.



| | | Warm p | period | Cold period | | |
|---------------------------|--------|-----------|--------|-------------|--------|--|
| Species | Medium | Temp (°C) | Days | Temp (°C) | Days | |
| S. nigra | | | | | | |
| spp. canadensis | Sand | 20–30 | 60 | 5 | 90-150 | |
| spp. cerulea | Sand | Room* | 450* | 5 | 98 | |
| S. racemosa var. racemosa | Sand | 20–30 | 30–60 | 5 | 90-150 | |

Sources: Adams (1927), Brinkman (1974), Davis (1927), McKeever (1938).

^{*} Dry seeds were stored, but not stratified, for 450 days at room temperature.

| | Germir | nation t | est condition | ons | _ | | | | |
|------------------------|--------------|----------|---------------|------|-----------|----------|------|-------------|--------|
| | | Tem | ıp (°C) | | Germinati | on speed | Germ | ination avg | Purity |
| Species | Medium | Day | Night | Days | Percent | Days | (%) | Samples | (%) |
| S. nigra | | | | | | | | | |
| ssp. canadensis | Sand or soil | 30 | 20 | 60 | 32 | 16 | 63 | 7 | 80 |
| spp. cerulea | Sand | 21 | 21 | 35 | 55 | 12 | 79 | 3 | 80-90 |
| S. racemosa var. racen | nosa | | | | | | | | |
| | Sand | 30* | 20* | 60 | 50 | 27 | 47 | 6 | 97 |

Sources: Adams (1927), Brinkman (1974), Davis (1927), McKeever (1938), Plummer (1968).

at least 16 hours of light, the need for light has not been established. Germination is epigeal (figure 4).

Nursery practice. Elder seeds can be sown in the fall soon after collection, or they can be stratified and sown in the spring. In either case, germination often is not complete until the second spring. At the USDA Forest Service's nursery in Coeur d'Alene, Idaho, dried seeds of blue elder usually are soaked in water for 3 days, then stratified in vermiculite for 3 months at 1 °C before spring-sowing (Brinkman

1974). A seedling density of $375/\text{m}^2$ ($35/\text{ft}^2$) is sought. Seeds are sown 5 mm ($^1/_4$ in) deep in drills and covered with about 8 mm ($^3/_8$ in) of sawdust mulch. Two reported tests of American elder sown soon after collection resulted in 92 to 95% (Adams 1927) and 60 to 70% germination (Davis 1927). Fall-sown seedbeds should be mulched. One-year-old seedlings usually are large enough for field planting. Elders also can be propagated from cuttings (Dirr and Heuser 1987; LHBH 1976).

References

Adams J. 1927. The germination of seeds of some plants with fleshy fruits. American Journal of Botany 14: 415—428.

Brinkman KA. 1974. Sambucus, elder. In: Schopmeyer CS, tech. Coord. Seeds of woody plants in the United States. Agric. Handbk. 450. Washington, DC: USDA Forest Service: 372.

Cram WH. 1982. Seed germination of elder (Sambucus pubens) and honeysuckle (Lonicera tatarica). Hortscience 17(4): 618–619.

Davis OH. 1927. Germination and early growth of *Cornus florida*, *Sambuscus canadensis*, and *Berberis thunbergii*. Botanical Gazette 84: 225–263.

Dirr M, Heuser C Jr. 1987. The reference manual of woody plant propagation: from seed to tissue culture. Athens, GA: Varsity Press. 239 p.

Fernald ML. 1950. Gray's manual of botany. 8th ed. New York: American Book Co. 1632 p.

Harris AS. 1969. Unpublished observation. Juneau, AK: USDA Forest Service, Pacific Northwest Forest and Range Experiment Station.

Heit CE. 1967. Propagation from seed: 7. Successful propagation of 6 hard-seeded group species. American Nurseryman 125(12): 10–12, 37–41, 44–45.

Hitchcock CL, Cronquist A, Ownbey M, Thompson JW. 1959. Vascular plants of the Pacific Northwest: 4. Ericaceae through Campanulaceae. Seattle: University of Washington Press. 510 p.

LHBH [Liberty Hyde Bailey Hortorium]. 1976. Hortus third: a concise dictionary of plants cultivated in the United States and Canada. New York: Macmillan. 1290 p.

McKeever DG. 1938. The effect of various methods of treatment on the germination of seeds of some plants valuable for game and erosion control purposes [unpublished master's thesis]. Moscow, ID: University of Idaho School of Forestry. 132 p.

Morrow EB, Darrow GM, Scott DH. 1954. A quick method of cleaning berry seed for breeders. Proceedings of the American Society of Horticultural Science. 63: 265.

^{*} Day and night temperature of 77 and 50 °F were used on some samples.

- Norton CR. 1986a. Low temperature and gibberellic acid stimulation of germination in *Sambucus caerulea* Raf. Scientia Horticulturae 28: 323–329.
- Norton CR. 1986b. Seed technology aspects of woody ornamental seed germination, In: Germination of ornamental plant seeds. Acta Horticulturae 202: 23-30.
- Plummer AP, Christensen DR, Monsen SB. 1968. Restoring big-game range in Utah. Pub. 68-3. Salt Lake City: Utah Department of Natural Resources, Division of Fish and Game. 182 p.
- Rehder A. 1940. Manual of cultivated trees and shrubs. 2nd ed. New York: Macmillan, 996 p.
- Rydberg PA. 1965. Flora of the prairies and plains of central North America. New York: Hafner. 969 p.
- Swingle CF, comp. 1939. Seed propagation of trees shrubs and forbs for conservation planting. SCS-TP-27. Washington, DC: USDA Soil Conservation Service. 198 p.
- USDA NRCS [USDA National Resources Conservation Service]. 1996. PLANTS [database]. Baton Rouge, LA: USDA NRCS, National Plant Data Center.
- Van Dersal WR. 1938. Native woody plants of the United States: their erosion-control and wildlife values. Misc. Pub. 303. Washington, DC: USDA.

Sapindaceae—Soapberry family

Sapindus saponaria var. drummondii (Hook. & Arn.) L. Benson

western soapberry

Ralph A. Read and John C. Zasada

Dr. Read retired from the USDA Forest Service's Rocky Mountain Forest and Range Experiment Station; Dr. Zasada retired from the USDA Forest Service's North Central Research Station

Other scientific and common names. Previously classified as *Sapindus drumondii* Hook. & Arn. Other common names include wild China-tree, soapberry, Indian soapplant, cherrioni, jaboncillo (Little 1950; Tirmenstein 1990; Vora 1989).

Growth habit, occurrence, and use. Western soapberry grows on clay soils and on dry limestone uplands from southwestern Missouri to Louisiana, and westward through Oklahoma and Texas to southern Colorado, New Mexico, southern Arizona, and northern Mexico. It is used as an indicator species for riparian habitats in parts of the southwestern United States (Tirmenstein 1990). The soapberry family comprises nearly 2,000 species, which are primarily tropical (Watson and Dallwitz 1992). Western soapberry is similar to wingleafed soapberry (*Sapindus saponaria* L. var. *saponaria*), which is found from Arizona to Florida.

Soapberry is a small to medium deciduous tree, 7.7 to 15.4 m tall (Dirr 1990; Little 1950; Phillips and Gibbs 1953). It was first introduced into cultivation in 1900. Soapberry is planted for its environmental and wildlife value and, to a small extent, for shelterbelts in the southern plains (Tirmenstein 1990; Vora 1992). It is also a useful shade and ornamental tree in dry, windy, landscape sites (Khatamian and Abuelgasim 1986). The glossy, yellow fruit and long, pinnate leaves make it especially attractive. The fruit contains about 37% saponin and was used locally in the past for making soap (Tirmenstein 1990). The heavy, strong, closegrained wood splits into thin strips that have been used in basketry (Read 1974).

Flowering and fruiting. Western soapberry is described as polygamo-dioecious. That is, individual trees in a population may be truly dioecious (having only male or female flowers) or they may contain flowers with both male and female functions (Dirr 1990). The small, white flowers, borne in rather large clusters of terminal or axillary panicles, open during May to July (Read 1974). The fruit, a yellow,

translucent, globular drupe measuring 10 to 14 mm in diameter, usually contains a single, dark brown, hard-coated seed (figures 1 and 2), but occasionally 2 or 3 seeds are present (Khatamian and Abuelgasim 1986; Preston 1940). The fruits ripen during September to October and persist on the tree until late winter or spring. Seedcrops are usually abundant each year (Engstrom and Stoeckeler 1941).

Collection, extraction, and storage. Fruits may be collected any time during late fall or winter by hand-picking or flailing them from the trees onto canvas. Although fruits are fairly dry by this time, they still need to be spread in shallow layers to keep them from heating. A bushel of fresh fruits from a central Oklahoma source had a calculated weight of 18.6 kg (41 lb) (Read 1974). Seed extraction is facilitated by sprinkling the fruits with water twice daily until pulp softens. Pulp can then be removed and floated away by running the fruits through a macerator with water. After drying, the seeds are ready for storage or use (Read 1974).

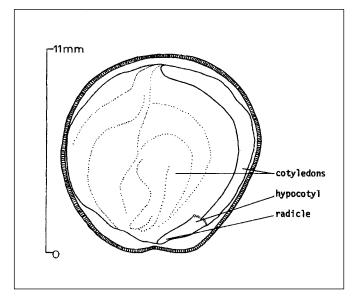
Forty-five kilograms (100 lb) of fruit will yield 13.6 to 16 kg (30 to 35 lb) of clean seeds (Read 1974) with a maximum of 37.2 kg (82 lb) reported (Swingle 1939). There are 950 to 1430 fruits/kg (430 to 650/lb) (Read 1974). Clean seeds per weight (based on 8 samples) varied from 1,510 to 4,360/kg (685 to 1,980/lb) (Engstrom and Stoeckler 1941; Read 1974; Swingle 1939). A fresh collection from central Oklahoma ran 1,540 seeds/kg (700/lb), with 104% moisture (percentage of dry weight) after 7 days of water-soaking followed by a de-pulping treatment (Reed 1974). Soundness of 12 samples averaged 77% (Read 1974). No data are available on seed longevity in cold storage, but it is likely that dry storage at low temperatures would be satisfactory.

Pregermination treatments. Germination of stored seeds may be slow and delayed. The chief cause is embryo dormancy, often accompanied by an impermeable seedcoat. Some seedlots require only stratification, whereas others

Figure 1—Sapindus saponaria var. drummondii, western soapberry: fruit and seed.



Figure 2—Sapindus saponaria var. drummondii, western soapberry: longitudinal section through a seed.



may need a prestratification treatment (Afanasiev 1942; Munson 1984; Vora 1989). Germination of western soapberry and other species in the genus may be improved by pretreatment with concentrated sulfuric acid (Munson 1984; Read 1974; Sheikh 1979; Vora 1989). The need for acid scarification can be determined by soaking a few seeds in cold water for 5 to 7 days. If the seeds swell, only stratification is needed. If the seeds remain small and hard, they should be pretreated with acid; however even seedlots responding to acid treatment contain some seeds that will germinate without treatment (Munson 1984; Vora 1989). The length of time that seeds need to be acid-scarified for maximum germination has varied among studies. Thirty to

45 minutes seems to be a minimum amount of time, with 60 to 180 minutes as times necessary for maximum germination (Munson 1984; Read 1974; Sheikh 1979; Vora 1989). Stratification following scarification may or may not improve germination. Hot water scarification and freezing seeds in conjunction with 90 days of stratification at 5 °C also improved germination but not as effectively as acid treatment with or without stratification (Munson 1984). A warm stratification of dried fruits for 6 to 10 weeks at 21 to 30 °C often has the same effect as pretreating cleaned seeds with acid. After such treatment, the pulp is decayed or partially decomposed and can be washed off without difficulty. Seedlots should then be stratified at a low temperature for 90 days (Afansiev 1942). Freshly collected, clean seeds germinated better without pretreatment (Read 1974).

Germination tests. Germination tests have been run in sand flats and combinations of peat moss and vermiculite at temperatures alternating diurnally from 20 to 30 °C (Munson 1984; Read 1974; Sheikh 1979; Vora 1989). Germination varies with quality of the seedlots. In addition, there will be large variability within a seedlot depending on pretreatment. For example, germination of acid-treated seeds was 88%; hot water–treated, 65%; frozen, 58%; and untreated, 44% (Munson 1984). In another comparison, germination of untreated seeds was 17% and acid-treated seeds about 70% (Vora 1989).

Nursery practice. Because western soapberry apparently varies considerably in seed hardness and response to pregermination treatments, examination tests before nursery sowing are essential. If seeds of freshly picked and dried fruits absorb moisture during 5 to 7 days of water soaking for de-pulping, they may be sown in the fall or spring with no further treatment. If seeds remain small and hard after water-soaking, they should be scarified for 2 to $2^{-1}/_2$ hours unless previous tests have shown shorter times are better (Munson 1984) and stratified (60 to 90 days) to ensure adequate germination in spring-sowing. Seeds should be sown at a density of about 211 viable seeds/m² (20 seeds/ft²) at a depth of 2 cm ($^{3}/_4$ inch) in a firm seedbed. Seedlings have a strong taproot, and top growth is slow in the nursery (Read 1974).

Seedlings can be grown in containers in a greenhouse environment. Davis and Whitcomb (1974) found that containers that were 6.35 cm² (2.5 in²) top area and 15 to 30 cm deep (6 to 12 in)—with volumes of 605 and 1,210 cm³ (37.5 and 75 in³), respectively—were the most promising size. Seedlings grown in containers reached a height of 25 cm (9.8 in) in 80 days. Soapberry can also be propagated from stem cuttings (Dirr 1990; Dirr and Heuser 1987; Khatamian and Abuelgasim 1986).

- Afanasiev M. 1942. Propagation of trees and shrubs by seed. Circ. C-106. Stillwater: Oklahoma Agricultural Experiment Station. 43 p.
- Davis RE, Whitcomb CE. 1974. Effects of propagation container size on top and root development of tree seedlings. Res. Rep. P-704. Stillwater: Oklahoma Agricultural Experiment Station: 12–13.
- Dirr MA. 1990. Manual of woody landscape plants: their identification, ornamental characteristics, culture, propagation and uses. Champaign, IL: Stipes Publishing Co. 1007 p.
- Stipes Publishing Co. 1007 p.

 Dirr MA, Heuser CW Jr. 1987. The reference manual of woody plant propagation: from seed to tissue culture. Athens, GA: Varsity Press. 239 p.
- Engstrom HE, Stoeckeler JH. 1941. Nursery practice for trees and shrubs suitable for planting on the Prairie-Plains. Misc. Pub. 434, Washington, DC: USDA. 159 p.
- Khatamian H, Abuelgasim Z. 1986. Auxins aid soapberry cuttings. American Nurseryman 164(4): 65–72.
- Little EL. 1950. Southwestern trees, Agric. Handbk, 9, Washington, DC: USDA Forest Service. 109 p.
- Mehra PN, Khosla PK, Sareen TS. 1972. Cytogenetical studies of Himalayan Aceraceae, Hippocastanaceae, Sapindaceae and Staphyleaceae. Silvae Genetica 21: 96–102.
- Munson RH. 1984. Germination of western soapberry as affected by scarification and stratification. HortScience 19(5):712–713.
- Phillips GR, Gibbs FJ. 1953. Forest trees of Oklahoma. Pub. I (rev. ed., #8). Oklahoma City: Oklahoma Planning and Resources Board, Division of Forestry. 135 p.

- Preston RJ Jr. 1940. Rocky Mountain trees. Ames: Iowa State College Press. 285 p.
- Read RA. 1974. Sapindus drummondii Hook, and Arn., western soapberry. In: Schopmeyer CS, comp. Seeds of woody plants in the United States. Agric. Handbk. 450. USDA Forest Service. Washington, DC: 758–759.
- Sheikh Ml. 1979. Tree seeds respond to acid scarification. Pakistan Journal of Forestry 29(4): 253–254.
- Swingle CF, comp. 1939. Seed propagation of trees, shrubs, and forbs for conservation planting. SCS-TP-27. Washington, DC: USDA Soil Conservation Service. 198 p.
- Tirmenstein DA. 1990. Sapindus saponaria var. drummondii. In: Fischer WC, comp. The Fire Effects Information System [electronic database]. Missoula, MT: USDA Forest Service, Intermountain Research Station.
- Vora RS. 1989. Seed germination characteristics of selected native plants of the lower Rio Grande Valley, Texas. Journal of Range Management 42(1): 36–40.
- Vora RS. 1992. Restoration of the native vegetation in the lower Rio Grande Valley, 1984–87. Restoration and Management Notes 10 (2): 150–157.
- Watson L, Dallwitz Mj. 1992 [onwards]. The families of flowering plants: descriptions, identification, illustrations, and information retrieval. Version 14 December 2000 [website available at http://biodiversity.uno.edu/delta/].

Chenopodiaceae—Goosefoot family

Sarcobatus vermiculatus (Hook.) Torr.

black greasewood

Lee E. Eddleman

Dr. Eddleman is professor of rangeland ecology at Oregon State University's Department of Rangeland Resources, Corvallis, Oregon

Other common name. Greasewood.

Growth habit, occurrence and use. Black greasewood-Sarcobatus vermiculatus (Hook.) Torr.-is an erect to spreading, multi-branched, brittle, spinescent, and deciduous shrub that grows up to 2.5 m tall. It reproduces by seeds and by sprouting from its root crown and widespread root system (Branson and others 1967; Eddleman 1977; Robertson 1983). Black greasewood is widespread throughout western North America from southern Alberta, Saskatchewan, and British Columbia to Texas, northern Mexico, and eastern California (Branson and others 1967; Munz 1973; Stephens 1973; Stubbendieck and others 1994). Rickard (1982) classified this species as a phreatophytic halophyte-osmophyte. The shrub may grow on sandy soils in the northeastern part of its range (Stephens 1973), but it is most commonly associated with heavy textured soils of high salt content (0.05 to 1.6%) on flood plains that are either subject to periodic flooding or have a water table less than 10.5 m deep. Black greasewood frequently occurs in nearly pure stands in saline conditions. It also grows in nearly all the less-saline salt desert shrub types (Eddleman 1979; Robertson 1983; Romo and Eddleman 1985; Shantz and Piemeisal 1940). A narrow endemic form found in western Nevada—S. vermiculatus var. Baileyi (Cov.) Jep.—is recognized by Kartesz (1987) and Munz (1973), although it appears to integrate with the typical form.

Black greasewood is used as wood for fuel and the sharpened spines were used for painting by Native Americans (Stubbendieck and others 1994). Seeds, leaves, and new leaders are consumed by a variety of small mammals (Van Dersal 1938). It is an important browse plant and is rated from good to useless as forage for cattle, sheep, and big game animals in the winter and provides good cover and food for small mammals and birds (Blauer and others 1976). Sheep have been poisoned by rapidly consuming large amounts of new leader growth, which contains high levels of soluble oxalate (Kingsbury 1964; Stubbendieck and others 1994).

Flowering and fruiting. Black greasewood is usually monoecious, with the staminate flowers borne as catkin-like axillary spikes. Solitary green pistillate flowers are borne in leaf axils below staminate catkins (Munz 1973; Welsh 1987). Flowering occurs as early as June and as late as August (Eddleman 1979; Munz 1973; Romo 1985). The perianth is persistent, forming a circular winged coriaceous utricle containing an achene (figure 1). Achenes are composed of a thin outer membranous pericarp surrounding a coiled embryo (figure 2). Mature utricles are tan to light brown. Not all fruits ripen at the same time. Earliest maturation may be in late September; all fruits reach maturity by late November. Fruit dispersal begins in late September and may extend over the winter with a few fruit remaining on the plant in early summer the following year (Eddleman 1977, 1979; Romo 1985).

Collection, extraction, and storage of fruits. fruits can be knocked from the plant with a flail. The best time for harvest is late October through November. A flail or de-winger can be used to remove the wings from well-dried fruits, which after being run through a fanning mill or seed

Figure I—Sarcobatus vermiculatus, black greasewood: winged and de-winged utricles.

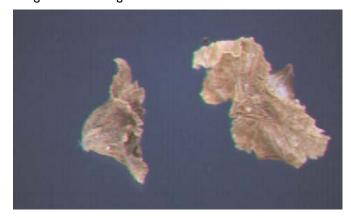
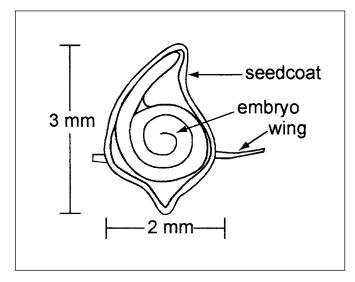


Figure 2—Sarcobatus vermiculatus, black greasewood: longitudinal section through a utricle with bracts removed.



blower can yield good-quality seedlots (Eddleman 1977; Romo 1985). Cleaned seeds number from 425 to 628/g (193,000 to 285,000/lb) (Blauer and others 1976; Eddleman 1977, 1979; Romo 1985).

Germination tests. Seeds germinate well at cooler temperatures and rates of germination are high (table 1). Laboratory tests have shown optimum germination temperatures range from 10 to 25 °C (Eddleman 1979; Robertson

1983; Romo and Eddleman 1985; Romo and Haferkamp 1987; Sabo and 1979). Seeds from New Mexico germinated poorly at temperatures above 19 °C; seeds from Montana germinated at temperatures ranging from 5 to 40 °C. In the latter case, high temperatures (especially those above 25 °C) reduced both germination rate and percentage germination and abnormal seedlings developed (Romo and Eddleman 1985). Seeds from an Oregon source germinated best at 20 °C (Romo and Haferkamp 1987).

Stratification does not appears to be necessary, but incubation at 4 °C for 30 or 60 days may improve percentage germination at warmer temperatures (Eddleman 1979). Seeds germinate well at 30 to 60 days following maturation. Long viability is possible: seeds stored in the laboratory for 4 years reached germination of 70% in 4 days (Eddleman 1982). Romo and Eddleman (1985) have made the distinction between viable embryos (that is, the imbibed radicle tip is white) from non-viable embryos (that is, the imbibed radicle tip is brown). It is uncertain whether removal of the bracts (wings) affects germination. These bracts contain high levels of sodium which is rapidly absorbed by the seedling, presumably as a means of adjusting its osmotic potential to cope with saline conditions during establishment (Eddleman and Romo 1987; Rickard 1982; Romo and Eddleman 1985).

| | Germin | ation test cond | Germinati | on rate | Average % | | |
|-------------|--------------|-----------------|-----------|---------|-----------|-------------|---------|
| Seed source | Medium | Temp (°C) | Days | Amt (%) | Days | germination | Samples |
| Montana | Kimpak | 10 | 30 | 67 | 2 | 100 | 4 |
| Montana | Kimpak | 10 | 30 | 91 | 10 | 98 | 4 |
| | _ <i>'</i> | 5–25 | 30 | _ | _ | 80–93 | 4 |
| New Mexico | Filter paper | 11 | 25 | _ | _ | 100 | _ |
| | | 11 | 26 | 66 | 4 | 88 | 3 |

References

Blauer AC, Plummer AP, McArthur ED, Stevens R, Guinta BC. 1976. Characteristics and hybridization of important Intermountain shrubs: 2. Chenopod family. USDA Forest Service, Res. Pap. INT-177. Ogden, UT: Intermountain Forest and Range Experiment Station. 42 p.

Branson FA, Miller RF, McQueen IS. 1967. Geographic distribution and factors affecting the distribution of salt desert shrubs in the United States. Journal of Range Management 20: 287–296.

Eddleman LE. 1977. Indigenous plants of southeastern Montana: I. Viability and suitability for reclamation in the Fort Union Basin. Spec. Pub. 4. Missoula: University of Montana, Montana Forest and Conservation Experiment Station. 122 p.

Eddleman LE, 1979. Germination in black greasewood (Sarcobatus vermiculatus (Hook.) Torr.). Northwest Science 53: 289–294.

Eddleman LE. 1982. Unpublished data. Corvallis: Oregon State University Department of Rangeland Resources.

Eddleman LE, Romo JT. 1987. Sodium relations in seeds and seedlings of Sarcobatus vermiculatus. Soil Science 143: 120–123.

Kartesz JT. 1987. A flora of Nevada [PhD dissertation]. Reno: University of Nevada. 1729 p.

Kingsbury JM. 1964. Poisonous plants of the United States and Canada. Englewood Cliffs, NJ: Prentice-Hall. 626 p.

Munz PA. 1973. A flora of California, with supplement. Berkeley: University of California Press, 1681 p. + 224 p.

Rickard WH. 1982. Cation content of leaves of desert shrubs and its relationship to taxonomic and ecological classification. American Midland Naturalist 108: 311–316.

- Robertson JH. 1983. Greasewood (Sarcobatus vermiculatus (Hook.) Torr.).
- Phytologia 54: 309–324.
 Romo JT. 1985. Water relations in Artemisia tridentata subsp. wyomingensis, Sarcobatus vermiculatus, and Kochia prostrata [PhD dissertation]. Corvallis: Oregon State University. 191 p.
 Romo JT, Eddleman LE, 1985. Germination response of greasewood
- (Sarcobatus vermiculatus) to temperature, water potential, and specific ions, Journal of Range Management 38: 117–120. Romo JT, Haferkamp MR. 1987. Effects of osmotic potential, potassium
- chloride, and sodium chloride on germination of greasewood (Sarcobatus vermiculatus). Great Basin Naturalist 47: 110–116.
- Sabo DG, Johnson GV, Martin WC, Aldon EF. 1979. Germination requirements of 19 species of arid land plants. Res. Pap. RM-210. Fort Collins, CO: USDA Forest Service, Rocky Mountain Forest and Range Experiment Station. 26 p.
- Shantz HL, Piemeisel RL. 1940. Types of vegetation in the Escalante Valley, Utah, as indicators of soil conditions. Tech. Bull. 713. Washington, DC: USDA. 32 p.
- Stephens HA. 1973. Woody plants of the north central plains. Lawrence: University of Kansas Press. 530 p.
- Stubbendieck J, Hatch SL, Butterfield CH. 1994. North American range
- plants. Lincoln: University of Nebraska Press. 493 p. Van Dersal WR. 1938. Native woody plants of the United States, their erosion, control, and wildlife values. Misc. Pub. 303. Washington, DC: USDA.
- Welsh SL, Atwood ND, Higgins LC, Goodrich S. 1987. A Utah flora. Great Basin Naturalist Memoirs 9: 1-894.

Lauraceae—Laurel family

Sassafras albidum (Nutt.) Nees

sassafras

Franklin T. Bonner

Dr. Bonner is a scientist emeritus at the USDA Forest Service's Southern Research Station, Mississippi State, Mississippi

Synonyms. Sassafras albidum var. molle (Raf.) Fern., S. sassafras (L.) Karst., S. officinale Nees & Eberm.

Other common name. white sassafras.

Growth habit, occurrence, and use. Sassafras—
Sassafras albidum (Nutt.) Nees—is a short to medium-tall, deciduous tree that is native from southwestern Maine to central Michigan and southeastern Iowa, and south to east Texas and central Florida. It is little more than a shrub at the northern portion of its range, but on more fertile sites, trees may reach heights of 30 m at maturity. Sassafras is valuable for timber and wildlife. The light brown wood is soft, lightweight, and very durable. Bark from the roots has been used for making tea, sassafras oil, and perfume for soap and other articles. There is some evidence that extracts of the roots have some insecticidal properties (Jacobson and others 1975). The species has been cultivated since 1630 (Griggs 1990; Little 1979).

Flowering and fruiting. The dioecious, greenish yellow flowers, 12 mm in length, are borne in 5-cm-long axillary racemes in March and April as the leaves appear. The drupaceous fruits are borne on thick red pedicles in clusters (Vines 1960). The single-seeded drupes are ovoid, dark blue, and about 8 to 13 mm long (figure 1). The pulpy flesh covers a hard, thin endocarp that encloses the seed (figure 2). The fruits mature from June to September, depending on latitude, and are dispersed within a month. Primary dispersal is by birds, which often eat the fruits before they fall (Little and Delisle 1962). Minimum seedbearing age is 4 years for open-grown trees (Halls 1973), and good crops are produced every 1 or 2 years (Bonner and Maisenhelder 1974).

Collection, extraction, and storage. Fruits may be picked from the trees or knocked onto sheets of plastic or canvas by flailing the branches. The fruits are green before maturity, and the change to dark blue indicates that they are ready for collection (Bonner and Maisenhelder 1974). The pulpy flesh is usually removed before storage or sowing by

rubbing the fruits over hardware cloth by hand or by breaking them up with mechanical macerators and washing the debris away with water. In the South, there are about 6,200 fruits/kg (2,800/lb) (Halls 1973). In the North, seeds collected and cleaned averaged 13,000/kg (5,900/lb). In Pennsylvania, 45 kg (100 lb) of fruit yielded about 14 kg (31 lb) of cleaned seeds (Bonner and Maisenhelder 1974).

There are no known storage tests for sassafras, but the seeds can apparently be stored successfully for a few years at 2 to 4 °C and low moisture contents (Bonner and Maisenhelder 1974). This behavior should place sassafras in the orthodox seed storage grouping, although the very high lipid content (47%) of the seeds (Bonner 1971) suggests that long-term storage would be difficult. Soil seedbank studies have demonstrated that seeds buried in litter retained viability for 4 years in Louisiana (Haywood 1994) and for 6 years in West Virginia (Wendel 1977).

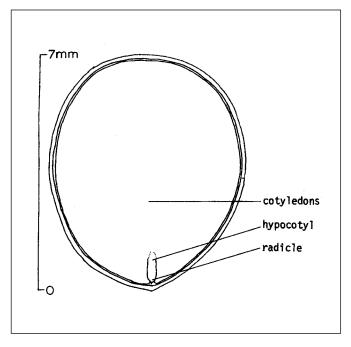
Figure I—Sassafras albidum, sassafras: fruits and seed (**lower right**).



Germination. Sassafras seeds exhibit strong embryo dormancy, which can be overcome with moist stratification at 2 to 4 °C for 120 days. Germination can be tested in moist sand or other media at temperatures of 22 to 30 °C for up to 120 days. The common laboratory test regime of alternating 20/30 °C will probably produce good results also.

Nursery practice. Although sowing has been done with both cleaned and uncleaned seeds and dried fruits, better results were obtained with cleaned seeds. Because seeds sown early in the fall often germinate before cold weather, unstratified seeds should be sown as late in the fall as possible. It may be necessary to store the seeds for a short period between collection and fall-seeding. Stratification is recommended for seeds to be sown in the spring. The seeds should be drilled in rows 20 to 30 cm (8 to 12 in) apart and covered with 6 to 12 mm ($\frac{1}{4}$ to $\frac{1}{2}$ in) of firmed soil. Beds should be mulched with burlap, straw, or leaf mulch held in place by bird or shade screens until after spring frosts (Bonner and Maisenhelder 1974). Sassafras can also be propagated by layering and by root cuttings (Dirr and Heuser 1987).

Figure 2—Sassafras albidum, sassafras: longitudinal section through a seed.



References

Bonner FT 1971 Chemical contents of southern hardwood fruits and seeds. Res. Note SO-136. New Orleans: USDA Forest Service, Southern Forest Experiment Station. 3 p.

Bonner FT, Maisenhelder LC. 1974. Sassafras albidum (Nutt.) Nees, sassafras. In: Schopmeyer CS, tech. coord. Seeds of woody plants in the United States. Agric. Handbk. 450. Washington, DC: USDA Forest Service: 761-762

Dirr MA, Heuser CW Jr. 1987. The reference manual of woody plant propagation: from seed to tissue culture. Athens, GA: Varsity Press. 239 p.

Griggs MM. 1990. Sassafras albidum (Nutt.) Nees, sassafras. In: Burns RM, Honkala BH, tech. coords. Silvics of North America. Volume 2, Hardwoods, Agric, Handbk, 654, Washington, DC: USDA Forest Service: 773-777.

Halls LK. 1973. Flowering and fruiting of southern browse species. Res. Pap. SO-90. New Orleans: USDA Forest Service, Southern Forest Experiment Station, 10 p.

Haywood JD. 1994. Seed viability of selected tree, shrub, and vine species stored in the field. New Forests 8: 143-154.

lacobson M, Redfern RE, Mills GD Jr. 1975. Naturally occurring insect growth regulators. 2. Screening of insect and plant extracts as insect juvenile hormone mimics, Lloydia 38: 455-472,

Little EL Jr. 1979. Checklist of United States trees (native and naturalized). Agric. Handbk. 541. Washington, DC: USDA Forest Service. 375 p.

Little EL Jr, Delisle AL. 1962. Time periods in development: forest trees North American. In: Altman PL, Dittmer DS, eds. Biological handbook on growth, Washington, DC: Federation of American Societies for Experimental Biology: table 104

Vines RA. 1960. Trees, shrubs, and woody vines of the Southwest. Austin: University of Texas Press. I 104 p.

Wendel GW. 1977. Longevity of black cherry, wild grape and sassafras seed in the forest floor, Res. Pap. NE-375. Parsons, WV: USDA Forest Service, Northeastern Forest Experiment Station. 6 p.

Anacardiaceae—Sumac family

Schinus L.

peppertree

Jill R. Barbour

Ms. Barbour is a germination specialist at the USDA Forest Service's National Seed Laboratory, Dry Branch, Georgia

Growth habit, occurrence, and use. There are 3 species of the genus *Schinus* that have been introduced into the United States (table 1). They are members of the Anacardiaceae family and closely related to poison ivy— *Toxicodendron radicans* ssp. *radicans* (L.) Kuntze. Peruvian peppertree is native to South America and is grown in Mediterranean climates in Europe and in USDA Hardiness Zone 9 in North America. It has been naturalized in southern California for 100 to 200 years (Nilsen and Muller 1980b). This species is grown as an ornamental and is popular for its gnarled trunk and branches, with droopy, weeping branchlets and cascades of red berries. The trees reach a height and equal spread of 35 to 40 feet in 20 years (Johnson 1973).

Although early reports (Nilsen and Muller 1980a&b) stated that Christmasberry tree had not become naturalized, it has since widely naturalized in peninsular Florida and Hawaii. Its common name is derived from its use in making Christmas wreaths. The plant was first introduced in the United States in 1898 (Morton 1978). Unfortunately, many landowners who planted it as an ornamental have found that in a few years the tree outgrows its allotted space and is difficult to prune or cut down because of its tangle of branches. Mockingbirds (*Mimus polyglottis*), cedar waxwings (*Bombys cedrorum*), and robins (*Turdus migratorius*) feed on the berries and then drop the seeds in harvested fields, pastures, roadsides, canal banks, pinewoods, and hammocks (Morton 1978). Chrismasberry tree now covers thousands of acres in south and central Florida and the Florida Keys

(Ewel 1979, 1986; Ewel and others 1989; Lemke 1992; Workman 1979). The plant has been designated a noxious weed throughout the Hawaiian Islands (Morton 1978). In California, it is recommended for planting in substitution for Peruvian peppertree, which is a host of black scale (*Saissetia olea* Oliver), an enemy of the citrus industry (Morton 1978).

The leaves, wood, and berries of Christmasberry tree are toxic to humans, animals, and birds. In Florida, a fine, itching body rash, with swelling of the face and eyelids, is commonly experienced by anyone who cuts down the tree or cuts off even a single branch while the tree is in bloom (Morton 1978). Children who ingest the berries experience digestive upsets and vomiting, along with a rash and swelling of the hands, arm, and face. Calves that have eaten the leaves develop enteritis, a swollen head, and hemorrhages in the eyes. Goats are immune to the tree's effects. Birds that feed excessively on the berries become intoxicated and unable to fly.

Most widespread are the respiratory difficulties that occur when the tree is in bloom. The airborne chemical from the blooms causes sinus and nasal congestion, rhinitis, headache, sneezing, eye irritation, tightness in the chest, and labored breathing (Morton 1978). Physicians are sometimes successful in relieving their patients' symptoms by administering desensitization injections of extracts made from the inflorescences.

| Scientific name | Common name(s) | Occurrence |
|-----------------------------|--|--|
| S. molle L. | Peruvian peppertree, molle, pirul, California peppertree, Peruvian mastic tree | Andes of Peru; naturalized in S California |
| S. polygamus (Cav.) Cabrera | peppertree, huigen | W South America |
| S. terebinthifolius Raddi | Christmasberry tree | Brazil; naturalized in S Florida & Hawaii |

The eradication of the larger trees by harvesting for pulpwood has been explored. The strength properties of the pulp are low: 40 burst factor, 70 tear factor, 8,500 tensile strength (Morton 1978). The fibers are about 0.8 mm long. The strength characteristics of Christmasberry tree would rank it with the poorest of native hardwoods and the extractives could pose a serious processing problem.

Flowering and fruiting. The leaves have 3 to 13 sessile, finely toothed leaflets 2.5 to 5 cm long that are dark green above and paler underneath (Morton 1978). The ivory white flowers are borne profusely in racemes or panicles up to 15 cm long along the outer branches and at the branch tips. The flowers have 5 petals about 3 mm wide and 10 stamens situated on a 5-parted calyx (LHBH 1976). Schinus species are dioecious. Peruvian peppertree flowers yield a small amount of nectar for bees, but the species is important because it has a long flowering period (mainly of the male flowers) (Eisikowitch and Masad 1980).

The fruit is a 1-seeded drupe borne in compact masses. At first the berry is green and juicy, then it turns bright red on ripening and dries and remains on the tree for weeks (Johnson 1973).

Extraction and storage. Fruits of Christmasberry tree are collected by hand in the winter before Christmas, then dried and sold in the United States as a spice called "pink peppercorn" (Jones and Doren 1997). Seeds can be collected anytime between January and February by cutting the branches and stripping the berries from the branch (Perekins 2002). Fruits may persist on the shrub until May. A macerator is used to remove the sticky pulp. The seeds are surfacedried naturally by the sun until dry to the touch (Anderson 2002).

Christmasberry tree produces 54,400 cleaned seeds/kg (24,675/lb); Peruvian peppertree and peppertree yield 22,000 cleaned seeds/kg (9,980/lb). Viability of seeds may be maintained by storage at 3 °C or lower and 30% humidity (Eizenbrand 2002). In California, Christmasberry tree seeds can be stored for up to 60 to 90 days in cold storage (Anderson 2002). After 6 months of storage, the germination drops off 50% or more. At room temperature, the seeds grow mold, so cloth or polypropylene bags are used for seed storage to allow air to circulate (Anderson 2002).

Germination tests. The seed germination characteristics that differentiate Peruvian peppertree and Christmasberry tree may be the factors inhibiting the naturalization of Christmasberry tree in southern California (Nilsen and Muller 1980). The latter species may be excluded from the California vegetation because of its slow germination rate, which could preclude its establishment during the periods of brief rainfall and intermittent drought (Nilsen and Muller 1980).

Germination treatments carried out in the dark at 24 °C were performed on the seeds of both species. Peruvian peppertree seeds germinate best after soaking for 5 minutes in a 10% solution of sulfuric acid (H₂SO₄) (Nilsen and Muller 1980); imbibition for 24 hours and stratification (30 days at 2 °C) did not break dormancy in seeds of this species.

Seeds of Christmasberry tree germinate equally well with imbibition or acid treatment, and a significant amount of germination occurred after 30 days of 2 °C stratification (Nilsen and Muller 1980). Seeds of Peruvian peppertree are more inhibited by cold conditions than are those of Christmasberry tree. Seeds of neither species germinated when incubated to 70 °C for 1 hour. Laboratory germination of Peruvian peppertree began on the 17th day and that of Christmasberry tree began on day 28.

Germination tests performed in native soil delayed germination of Peruvian peppertree and inhibited that of Christmasberry tree. In both greenhouse soil mix or field soil, seeds of Peruvian peppertree germinated better than those of Christmasberry tree, except when seeds were germinated in a winter-regimen growth chamber (15/2 °C) (Nilsen and Muller 1980a).

Nursery practices. Schinus seeds are usually grown in pots filled with sandy clay loam. In southern California, the seeds germinate in the winter at about 50% relative humidity and 18/10 °C temperatures (Nilsen and Muller 1980a). Christmasberry tree has a higher root net accumulation ratio, which gives it a greater drought tolerance than Peruvian peppertree. Both Schinus species show positive relative growth rates within and below the common irradiances under canopies of southern California coastal communities (Nilsen and Muller 1980a).

- Anderson E. 2002. Personal communication. Escondido, CA: Anderson Seed Co.
- Correll DS, Johnston MC, 1970. Manual of vascular plants of Texas, Renner: Texas Research Foundation: 1881.
- Eisikowitch D, Masad Y. 1980. Nectar-yielding plants during the dearth season in Israel. Bee World 61: 11–18.
- Eizenbrand A. 2002. Personal communication. Bet Nehemia, Israel: Keren Kayemet LeIsrael.
- Ewel JJ. 1979. The ecology of Schinus. In: Workman RW, ed. Schinus—A Technical Proceedings of Techniques for Control of Schinus in South Florida: A Workshop for Natural Area Managers. Sanibel, FL: Sanibel-Captiva Conservation Foundation: 7–21.
- Ewel JJ, 1986. Invasibility: lessions from south Florida. Ecological Studies: Analysis and Synthesis 58: 214–230.
- Ewel JJ, Ójima DS, Karl DA, DeBusk WF. 1982. Schinus in successional ecosystems of Everglades National Park. Rep. T-676. Homestead: South Florida Research Center. 141 p.
- Habeck DH, Bennett FD, Grissell EE. 1989. First record of a phytophagous seed chalcid from Brazilian peppertree in Florida. Florida Entomologist 72(2): 378–379.
- Johnson H. 1973. The International book of trees. New York: Simon and Schuster. 288 p.
- Jones DT, Doren RF. 1997. The distribution, biology and control of Schinus terebinthifolius in southern Florida with special reference to Everglades National Park. In: Brock JH, Pysek P, eds. Green plant invasions: studies from North America and Europe. Leiden, The Netherlands: D. Backhuys, Publishers: 81–93.

- Lemke DE. 1992. Schinus terebinthifolius (Anacardiaceae) in Texas. Phytologia 72(1): 42–44.
- LHBH [Liberty Hyde Bailey Hortorium]. 1976. Hortus third: a concise dictionary of plants cultivated in the United States and Canada. New York: Macmillan. 1290 p.
- Little EL, Woodbury RO, Wadsworth FH. 1974. Trees of Puerto Rico and the Virgin Islands: second volume. Agric. Handbk. 449. Washington, DC: USDA Forest Service. 1024p.
- Morton JF. 1978. Brazilian pepper: its impact on people, animals and the environment. Economic Botany 32(4): 353–359.
- Muñoz MR, Fuentes ER. 1989. Does fire induce shrub germination in the Chilean matorral? Oikos 56: 177–181.
- Nilsen ET, Muller WH. 1980a. A comparison of the relative naturalization ability of two *Schinus* species in southern California: 1. Seed germination. Bulletin of the Torrey Botanical Club 107(1): 51–56.
- Nilsen ET, Muller WH. 1980b. A comparison of the relative naturalization ability of two *Schinus* species (Anacardiaceae) in southern California: 2. Seedling establishment. Bulletin of the Torrey Botanical Club 107(2): 232–237.
- Perkins D. 2002. Personal communication. LaBelle, FL: Perkins Nursery. Wasson E. 2001. Trees and shrubs: illustrated A–Z of over 8500 plants. Willougby, NSW, Australia: Global Book Publishing: 704–705.
- Workman RW 1979. History of Schinus in Florida. In: Workman RW, ed. Schinus—A Technical Proceedings of Techniques for Control of Schinus in South Florida: Workshop for Natural Area Managers. Sanibel, FL: Sanibel-Captiva Conservation Foundation: 3–6.

Taxodiaceae—Redwood family

Sciadopitys verticillata (Thunb.) Sieb. & Zucc.

umbrella-pine

Paul O. Rudolf and Peyton W. Owston

Dr. Rudolf (deceased) retired from the USDA Forest Service's North Central Forest Experiment Station; Dr. Owston retired from the USDA Forest Service's Pacific Northwest Research Station

Growth habit, occurrence, and use. Native to the mountains of central and southern Japan at elevations of 200 to 1,500 m, the umbrella-pine (also known as Japanese umbrella-pine or parasol-pine)—Sciadopitys verticillata (Thunb.) Sieb. & Zucc.—is a pyramidal conifer from 20 to 40 m tall. It is most commonly grown in the United States for ornamental purposes, but it is also planted for erosion control. In Japan, the decay-resistant wood is used for lumber and the bark provides oakum for calking boats (Bailey 1939; Dallimore and Jackson 1967; McClintock 1992; Rehder 1940). Umbrella-pine is the only species in its

Flowering and fruiting. Flowers of both sexes occur at the ends of branchlets in the spring. The male flowers are in clusters and the female flowers, which develop into ovoid cones, are solitary. When the cones ripen in the fall of the second season, they become gray-brown and are about 76 to 127 mm long and 38 to 51 mm wide. Each cone scale bears 5 to 9 ovoid, compressed, narrowly winged seeds (figure 1) about 13 mm long (Dallimore and Jackson 1967; McClintock 1992; Rehder 1940).

Collection of fruits; extraction and storage of seeds.

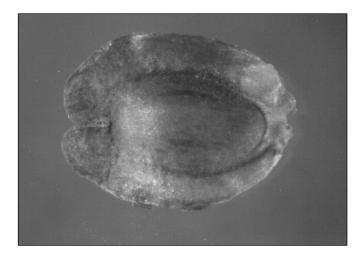
Ripe cones may be picked in the fall from the trees and placed in a warm, dry place to open; seeds are removed by shaking and then de-winged. Numbers of cleaned seeds per weight ranged from 32,600 to 42,800/kg (14,800 to 19,400/lb) and averaged about 38,150/kg (17,300/lb) in more than 30 samples. Purity averaged 96% in 10 samples (Rafn and Son nd; Swingle 1939). Seeds stored at moisture contents of 10% or less in sealed containers at temperatures of 5 °C or lower will probably retain good viability for at least 2 years. Long-term storage data are not available, but the seeds appear to be orthodox in storage behavior.

Pregermination treatments. The existing literature is somewhat contradictory. Some authors report reasonable success with 100 days of stratification in moist sand at 17 to 21 °C (Swingle 1939); 90 days of stratification in moist, acid peat at 0 to 10 °C (Barton 1930); and 1 month of stratification at 25 °C followed by 4 to 5 months at 2 °C or a constant 2 °C for 5 to 6 months (Asakawa 1973). Asakawa (1973) also obtained germination rates between 56 and 70% of filled seeds without prechilling. He concluded that their dormancy is not deep.

On the other hand, Hatano (1972) states that it is "well known" that the seeds are deeply dormant and that the dormancy is difficult to break with stratification. He tried a number of pretreatments, including pre-chilling and seedcoat treatments. The only success he had was with 24 hours of pretreatment with 0.02 to 0.10% silver nitrate before stratification, and that success was partial and varied (from 1 to 65% germination).

Germination tests. Germination of umbrella-pine seeds seems to require 2 months or more, even after pretreatment (Asakawa 1973). Germination of pretreated seeds can be tested in germinators or sand flats at a temperature of about 20 °C (night) to 30 °C (day) for 60 to 75 days. Average germination in 14 early tests was 45% (Barton

Figure I—Sciatopitys verticillata, umbrella-pine:



1930; Rehder 1940; Waxman 1957). Waxman (1957) obtained best results (76% in 77 days) when seeds were germinated on a sand surface under mist with 9 hours of light daily. In a later test, Asakawa (1973) obtained up to 76% germination on agar with 8 hours of light. Germination is poor in continuous light (Asakawa 1973; Hatano 1972).

Nursery practice. The seeds should be sown in the fall or stratified for sowing in the spring. Umbrella-pine is

not easy to grow and is extremely slow-growing when propagated from seeds (Halladin 1991). It has a tendency to form several leaders. Field planting has been done with 3+2 and 4+2 stock (Dallimore and Jackson 1967). Umbrella-pine can also be propagated by layers or by cuttings of half-ripened wood in summer (Bailey 1939). A nursery in Oregon propagates solely by cuttings because of faster results; Halladin (1991) describes the technique in detail.

- Asakawa S. 1973. Germination behavior of *Sciadopitys verticillata* seeds. In: Proceedings, International Symposium on Seed Processing–Seed Problems; 1973; Bergen, Norway. IUFRO. 8 p.
- Bailey LH. 1939. The standard cyclopedia of horticulture. New York: Macmillan. 3639 p.
- Barton LV. 1930. Hastening the germination of some coniferous seeds.

 American Journal of Botany 17: 88–115.
- Dallimore W, Jackson AB. 1967. A handbook of Coniferae and Ginkgoaceae. 4th ed. 4, Harrison SG, rev. New York: St. Martin's Press. 729 p.
- Halladin P. 1991. *Sciadopitys vertricillata*. American Nurseryman 174(8): 73. Hatano K. 1972. Dormancy of *Sciadopitys verticillata* seed. Journal of the Japanese Forestry Society 54(8): 264–268.
- McClintock E. 1992. Trees of Golden Gate Park. Pacific Horticulture 53(3): 3–8.

- Rafn J and Son. [nd]. Skovfrökontoret's Fröanalyser gennem 40 Aar, 1887–1927. Udfört paa Statsfrökontrollen i Köbenhavn. 5 p.
- Rehder A. 1940. Manual of cultivated trees and shrubs. New York: Macmillan. 2996 p.
- Swingle CF, comp. 1939. Seed propagation of trees, shrubs, and forbs for conservation planting. SCS-TP-27. Washington, DC: USDA Soil Conservation Service. 198 p.
- Waxman S. 1957. Effects of daylength on the germination of *Sciadopitys* verticillata. Plant Propagators' Society Proceedings 7: 71–72.

Fabaceae—Pea family

Senna armata (S. Watson) Irwin & Barneby

senna

Jane E. Rodgers

Ms. Rodgers is at the Point Reyes National Seashore, Point Reyes, California

Synonyms. *Cassia armata* S. Watson **Other common names.** spiny senna, armed senna, bladder senna, partridge pea.

Growth habit, occurrence and use. The genus *Senna* can be found in herb, shrub, or tree form with even-pinnate leaves; although generally unarmed, it may have weak spines. This large genus is found in the American tropics, temperate zones, and occasionally, the desert (Jepson 1993). This discussion will focus on the Mojave and Colorado species of senna—*Senna armata* (S. Wats.) Irwin & Barneby—which has grooved prominent branches with inconspicuous leaves (Benson and Darrow 1954). The inflated tubular hairs that cover the stem slow air movement, providing some protection against the hot drying air (Bainbridge and Virginia 1989). Senna is common on road berms and edges, preferring a well-drained, gravelly soil (CALR 1995). Senna is an attractive shrub that should be given greater attention in landscaping (Perry 1987).

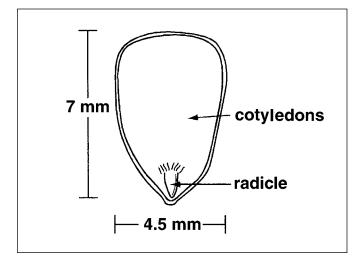
Flowering and fruiting. Flowers are yellow to salmon in color with a pleasant fragrance, occurring solitary or several in the axils of the upper leaves (Kay and others 1977). Blooms appear in May to July. The linear, light tan legumes (pods) are 2.5 to 4 cm long and may be somewhat constricted between seeds (Kay and others 1977). Seeds (figures 1 and 2) have a thick, grayish membrane covering a brown surface and are irregularly obovoid, 7 to 9 mm long (Kay and others 1977).

Collection, extraction, and storage. Seeds may be hand-picked, usually beginning in June and July when they ripen. They should collected from the bushes, not the ground, to avoid insect infestations. Seed collection must be timed to gather the ripe seeds before they attract small rodents and are eaten by them. Seeds should be dried, then cleaned; freezing may be used to kill pests (Bainbridge and Virginia 1989). Kay (1975) used a belt harvester and fanning mill with a 5.6-mm (#14) top and 7.1-mm (#18) bottom

Figure I—Senna armata, senna: mature seed.



Figure 2—Senna armata, senna: longitudinal section through a seed.



seed-cleaning screens to extract and clean seeds. Yields were 38,800 seeds/kg (17,600 seeds/lb), 94% undamaged.

The seeds are orthodox in storage behavior. In long-term storage trials by Kay (1988), seeds were stored at room tem-

perature, 4 °C, –15 °C, and in warehouse conditions, with germination rates tested annually over 14 years. The results indicated that, as is common with many legumes stored under low moisture conditions, the already high percentage of hard seeds can increase in cooler temperatures. Bainbridge and Virginia (1989) observed that storage was best in mesh bags stored in a warehouse. In Kay's experiments, decreases in germination rates in sealed containers may reflect some need for after-ripening.

Pregermination treatments. According to Stark (1966), no seed treatment is required for senna, and planting done under optimal conditions produces germination in 2 to 5 days. At the U.S. Department of the Interior, National Park Service's Joshua Tree National Park (JTNP), seeds have been germinated using a 1-hour soak in water or a 1:1 bleach—water solution, followed by leaching for 12 to 24 hours. This method has produced an average germination rate of 50%.

Germination tests. Germination tests at JTNP include direct-sowing to blotter paper, soaking overnight in cold water, and soaking initially in cold water followed by overnight leaching. All 3 methods had moderate success, indicating that no treatment is necessary when seeds are placed directly onto moist toweling; average germination 50% (CALR 1995). Other trials by Kay and others (1988) refer to initial germination of seeds using 4 replications of

100 seeds in damp paper toweling placed in a growth chamber at 15 °C. Test conditions were maintained for 28 days, with germination percentages recorded every 7 days; initial germination rate for senna was 75%. Germination tests, conducted annually to test the effects of storage, were then averaged to a "best germination" of 92%. These annual tests consisted of 4 replications of 50 seeds using the same initial testing methods. The effects of temperature on germination rates were also tested, with the following results (Kay and others 1988):

Temperature (°C) 2 5 10 15 20 25 30 40 **Germination (%)** 0 0 19 41 46 20 28 0

Nursery practice and seedling care. In direct-seeding trials, germination in Nevada seedlots was best at 15 to 20 °C, but seeds collected at lower elevations may need higher temperatures; no germination was observed at 5 or 40 °C (Bainbridge and Virginia 1989). Nursery stock has been outplanted at JTNP using 3.8-liter (1-gal) and 6.8-liter (1.8-gal) containers that were 35 to 37 cm (14 to 15 in) deep. The plants monitored after 10 months (before late winter precipitation) had respective survival rates of 7 and 14% (CALR 1995). Monitoring continues at the site, and figures may be different after the winter and spring rains. Senna seedlings were noted to be susceptible to rot and should be planted into a well-drained soil with conservative watering (CALR 1995).

References

Bainbridge DA, Virginia RA. 1989. Restoration in the Colorado Desert: Species notes [unpublished manuscript prepared for the California Department of Transportation].

Benson L, Darrow RA. 1954. The trees and shrubs of the southwestern deserts. Tucson: University of Arizona Press. 437 p.

CALR [Center for Arid Lands Management]. 1989–1995. Twentynine Palms, CA: National Park Service, Joshua Tree National Park.

Jepson WL. 1993. The Jepson manual: higher plants of California. Hickman JC, ed. Berkeley: University of California Press. 1400 p. Kay BL. 1975. Tests of seeds of Mojave Desert shrubs [unpublished manuscript prepared for the California Department of Transportation]. Prog. Rep. BLM Contract 53500 CT4-2(N). 24 p.

Kay BL, Graves WL, Young JA. 1988. Long-term storage of desert shrub seed. Mojave Reveg. Notes 23. Davis: University of California Department of Agronomy and Range Science.

Kay BL, Ross CM, Graves WL. 1977. Armed senna. Mojave Reveg. Notes 2. Davis: University of California Department of Agronomy and Range Science.

Perry B. 1987. Trees and shrubs for dry California landscapes. San Dimas, CA: Land Design Publishing. 184 p.

Stark N. 1966. Review of highway planting information appropriate to Nevada. Bull. B-7. Reno: University of Nevada, College of Agriculture, Desert Research Institute. 71 p.

Taxodiaceae—Redwood family

Sequoia sempervirens (Lamb. ex D. Don) Endl.

redwood

John P. Sloan and Kenneth N. Boe

Mr. Sloan works at the USDA Forest Service's Lucky Peak Nursery, Boise, Idaho; Dr. Boe retired from the USDA Forest Service's Pacific Southwest Forest and Range Experiment Station

Other common names. coast redwood, California redwood.

Growth habit, occurrence, and use. Redwood is one of the largest trees in the world. It commonly grows to 60 to 84 m in height and 2.4 to 3.6 m in diameter, with the current champion reaching 101 m in height (Van Pelt 2001). Its relatively shallow but wide-spreading root system rises into a buttressed and somewhat tapering trunk that supports a short, narrowly conical crown (Harlow and Harrar 1969). Individual trees can live 2,000 years or longer. It grows naturally in the summer fog belt of the coastal range from Little Redwood Creek on the Chetco River in southwestern Oregon to Salmon Creek in the Santa Lucia Mountains of southern Monterey County, California. This redwood belt is an irregular coastal strip about 725 km long and 8 to 56 km wide (Roy 1966). Elevation ranges from sea level to 915 m and averages from 635 to 3,100 mm annual precipitation, most of it falling as winter rain (Olson and others 1990).

Redwoods reach their maximum development in the northern part of their range, where the climate is cool and moist and sedimentation from successive floods has created deep fertile alluvial flats. They are smaller and give way to other species as altitude, dryness, and slope increase (Olson and others 1990). Since 1843, redwood has been cultivated outside its natural range, in parts of Europe and New Zealand (Boe 1974; Olson and others 1990).

The wood is used where decay resistance is important. It is made into lumber, plywood, pulpwood, grape stakes, fencing, roof shakes, and other specialized products. Bark is used for insulation and garden mulch (Boe 1974; Harlow and Harrar 1969; Olson and others 1990).

Flowering and fruiting. The tiny male and female flowers grow separately on different branches of the same tree. Ovulate conelets lead to broadly oblong cones with thick scales that are closely packed, woody, and persistent. Each cone scale bears a crescent-shaped row of ovules (Buchholz 1939). Flowering may occur over several months from November to March (Metcalf 1924), but ovules are

usually fertilized in May (Buchholz 1939). Dry weather during pollination permits better pollen dispersal and improves seed viability (Olson and others 1990). Cone ripening time can range from late September to mid-January, depending on latitude, elevation, and weather (Lippitt 1996).

Trees begin to bear seeds at 5 to 15 years of age (Boe 1974). Good seedcrops occur every 5 to 7 years (Lippitt 1996), with light crops intervening. Fair to abundant crops occurred for 5 consecutive years in north-coastal California (Boe 1968); however, this is unusual (Lippitt 1996). Further south in the redwood type, some stands produce seed poorly and irregularly, whereas others frequently have fair to abundant crops (Muelder and Hansen 1961). A mature seed has a brown wing and a slightly darker seedcoat. The wing, which is part of the seedcoat, is about equal in width to the seed (figure 1). Embryos have 2 cotyledons (figure 2). Opened cones often persist through the next growing season (Boe 1974). Cones have the following quantitative characteristics (Lott 1923; Munz 1959; Olson 1990; Roy 1965):

| Seeds per cone scale | 2–5 |
|--------------------------------|-----------------|
| Average seeds per cone | 60 |
| Cone length | 1.3–2.8 cm |
| Cone diameter | 1.3–2.5 cm |
| Average fresh cones per weight | 500/kg (227/lb) |

Because of the polyploid chromosomal make-up of redwood, care should be taken to avoid in-breeding in seed orchards. Seedlings from self-crossed seeds had lower nursery survival under stress and grew slower in the field than those from out-crossed seeds (Libby and others 1981).

A technique for making controlled pollinations on detached redwood cuttings has become practical. Pollination was most effective when dry pollen was brushed between the open scales of the female strobili. In subsequent years, cuttings that have rooted successfully can be pollinated and will produce viable seeds (Libby and McCutchan 1978; Libby and others 1972).

Figure I—Sequoia sempervirens, redwood: seed


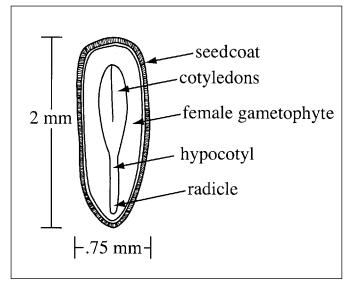


Figure 2—Sequoia sempervirens, redwood: longitudinal section through a seed.



Collection of cones and extraction of seeds. Seeds are mature when cone color changes from green to greenish yellow or when cone scales slightly separate (Roy 1965). In the northern part of the redwood's range, cone collections should begin in October (Lippitt 1996). Natural seed dispersal proceeds rapidly after October, reaching a peak from November to February (Boe 1968).

Cones can air-dry in 5 to 8 days at 21 to 24 °C with good air circulation (Lippitt 1996). Large nurseries use a kiln set at 38 to 43 °C to open cones in 24 hours (Lippitt 1996). Seeds are extracted with a screen tumbler. At the L.A. Moran Reforestation Center, Davis, California, the seedlots are repeatedly passed through a 4-way air separator to obtain a high percentage of filled seeds with high germi-

nation rate. Experience with a magnified x-ray makes it possible to distinguish tannin-filled seeds and filled but less viable seeds from seeds that will produce vigorous germinants.

The following seed data have been noted by Lippitt (1996) for cleaned seedlots:

| Cleaned seeds per we | eight | |
|----------------------|------------|--------------|
| Low | 167,372/kg | (75,920/lb) |
| High | 259,297/kg | (117,617/lb) |
| Average $(N = 37)$ | 194,000/kg | (88,000/lb) |
| Purity | 98% | |
| Germination | 60% | |

Storage of seeds. Redwood seeds are orthodox in nature and store well for long periods of time. The L.A. Moran Reforestation Center of the California Department of Forestry and Fire Protection has stored seeds with 5 to 9% water content at –17.8 °C for over 10 years with no loss in viability (Lippitt 1996). Storage of seedlots above freezing has not been successful (Boe 1974; Metcalf 1924; Olson and others 1990; Schubert 1952).

Germination. A 5-year record of seed dispersal in old-growth redwood showed that, of the total seeds dispersed, only 2.5 to 12.4% were sound (Boe 1968). In seeds collected from branch cuttings, Libby and others (1972) measured percentage germination at 5 to 21%. Identification of unsound seeds is often difficult because many seeds that appear to be good are actually filled with tannin (Olson and others 1990). Germination is readily tested in covered petri or plastic dishes on filter paper, vermiculite, or Sponge Rok®. Satisfactory germination has been obtained at a constant temperature of 21 °C as well as at temperatures alternating diurnally from 30 to 20 °C. The International Seed Testing Association (ISTA 1993) prescribes the alternating temperatures on the top of moist paper for 21 days; no pretreatment is needed. Germination speed can be increased by soaking the seeds overnight in aerated water (Olson and others 1990). Germination is epigeal.

Germination capacity has typically been low in the past, but this can be corrected by thorough seed processing. Redwood seed germination can be improved by 24 hours of water soaking followed by 4 weeks of stratification (Lippitt 1996).

Nursery practice and seedling care. Redwood seeds may be sown from March to May. Seeds are sown by drilling to a depth of 3 mm ($^{1}/_{8}$ in) and at a rate calculated to give a density of 323 seedlings/m² (30/ft²) for either 1+0

or 2+0 planting stock. All seedbeds are fumigated as standard practice. Mineral soil provides the best seedbed, but seeds will germinate in duff, on logs, and on most moist surfaces. Seeds can germinate in either shade or sunlight (Olson and others 1990), but frost protection is important (Lippitt 1996). Redwood seedlings need a greater supply of soil water than most associated species (Fritz 1966). The roots lack root hairs and, therefore, are not efficient in

extracting water from the soil (Olson and others 1990). If the seeds are sown in fumigated beds, the beds should be inoculated with endomycorrhizae (Lippitt 1996). From 10 to 20% of the seedlings may be culled at the time of lifting (Boe 1974). Redwood seedlings are especially susceptible to damping-off, which is caused by gray mold (Botrytis cinerea Pers.:Fr.) and a blight caused by Cercospora sequoiae Ellis & Everh. (Sinclair and others 1987).

- Boe KN. 1968. Cone production, seed dispersal, germination in old-growth redwood cut and uncut stands. Res. Note PSW-184, Berkeley, CA: USDA Forest Service, Pacific Southwest Forest and Range Experiment Station. 7 p.
- Boe KN. 1974. Sequoia sempervirens (D. Don) Endl., redwood. In: Schopmeyer CS, tech. coord. Seeds of woody plants in the United States, Agric, Handbk, 450, Washington DC: USDA Forest Service: 764–766.
- Buchholz JT. 1939. The embryogeny of Sequoia sempervirens with a comparison of sequoias. American Journal of Botany 26(4): 248–257.
- Fritz E, Rydelius JA. 1966. Redwood reforestation problems: an experimental approach to their solution, San Francisco: Foundation for American Resource Management: 130 p.
- Harlow WM, Harrar ES. 1969. Textbook of dendrology. New York: McGraw-Hill: 171-176.
- ISTA [International Seed Testing Association]. 1993. Rules for testing seeds:
- rules 1993, Seed Science and Technology 21 (Suppl.): 1–259, y WJ, McCutchan BG. 1978. "Taming" the redwood. American Forests. Libby WJ, McCutchan BG. 1978. 84(8): 37-39.
- Libby WJ, Kiang YT, Yinhart YB. 1972. Control pollination seeds from cutting of coast redwood. Silvae Genetica 21(1/2): 17-20.
- Libby WJ, McCutchan BG, Miller Cl. 1981. Inbreeding depression in selfs of redwood. Silvae Genetica 30(1): 15-25
- Lippitt L. 1996. Unpublished data. Davis: California Department of Forestry and Fire Protection, Lewis A. Moran Reforestation Center.
- Lott H C. 1923. The production and viability of redwood (Sequoia sempervirens) seed [master's thesis]. Berkeley: University of California. 32 p.

- Metcalf W. 1924. Artificial reproduction of redwood (Sequoia sempervirens). Journal of Forestry 22: 873-893.
- Muelder DW, Hansen JW. 1961. Observations on cone bearing of Sequoia sempervirens. Calif. For. & Forest Prod. 26. Berkeley: University of California School of Forestry: 6 p.
- Munz PA. 1959. A California flora. Berkeley: University of California Press:
- Olson Ir DF, Roy DF, Walters GA. 1990. Seguoia sempervirens (D. Don) Endl., redwood, In: Burns RM, Honkala BH eds, Silvics of North América. Volume 1, Conifers. Agric. Handbk. 654. Washington DC: USDA Forest Service: 541-551.
- Roy DF, 1965. Redwood (Sequoia sempervirens (D. Don) Endl.). In: Fowells HA, comp. Silvics of forest trees of the United States. Agric. Handbk. 271. Washington DC: USDA Forest Service: 663-670.
- Silvical characteristics of redwood (Sequoia sempervirens [D. Don] Endl.). Res. Pap. PSW-28. Berkeley, CA: USDA Forest Service, Pacific Southwest Forest and Range Experiment Station. 20 p.
- Schubert GH. 1952. Germination of various coniferous seeds after cold storage. Res. Note PSW-83. Berkeley, CA: USDA Forest Service, Pacific Southwest Forest and Range Experiment Station: 7 p.
- Sinclair WA, Lyon HH, Johnson WT. 1987. Diseases of trees and shrubs. Ithaca, NY: Cornell University Press: 574 p.
- Van Pelt R. 2001. Forest giants of the Pacific Coast. Vancouver, BC: Global Forest Society: 16-29.

Taxodiaceae—Redwood family

Sequoiadendron giganteum (Lindl.) Buchholz

giant sequoia

Stanley L. Krugman and Kenneth N. Boe

Dr. Krugman retired from the World Bank and the USDA Forest Service's Research and Development National Headquarters, Washington, DC; Dr. Boe retired from the USDA Forest Service's Pacific Southwest Forest and Range Experiment Station

Synonyms. Sequoia gigantea (Lindl.) Decne., Sequoia washingtoniana (Winslow) Sudw.

Other common names. bigtree, Sierra redwood. Growth habit, occurrence, and use. This species grows to heights exceeding 76 m in central California on the western slopes of the Sierra Nevada in more or less isolated groves at 1,400 to 2,300 m of elevation. Its north–south range is about 420 km (Schubert and Beetham 1965; Weatherspoon 1990). It has been cultivated rather widely since 1853 for landscaping, watershed planting, and lumber (Boe 1974).

Geographic race. On the basis of differences of cotyledon number, isoenzyme allele frequencies, variation in germination percentage, and observed heterozygosity in 35 natural populations, a level of genetic variation was detected. Relatively higher levels of heterozygosity were found in the southern parts of the range, suggesting different local selection pressures. Low heterozygosity among embryo samples suggests that inbreeding and/or population substructuring has taken place (Fins and Libby 1982). Field studies in Germany further support the concept that there are provenance differences in this species. Best growth was found in seedlings grown from seed sources from the central and southern portions of the natural range (Dekker-Robertson and Svolba 1993).

Flowering and fruiting. Flowering is monoecious. The small, enclosed terminal buds differentiate in late summer, and flowering and pollination occur the following spring between mid-April to mid-May, when conelets are quite small. Conelets are about half size in July and reach full size in August, when fertilization takes place. At the start of winter the embryos have only a few cells, and they remain this way overwinter. Embryos develop rapidly the following summer and by late August, the second year after pollination, they are morphologically mature (Buchholz 1938). Young trees start to bear cones about age 20 (Stark 1968).

Cones may remain attached to the tree for many years, and most seeds are retained. During late summer, however,

when cone scales shrink, some seeds are shed. As soon as cones become detached, they dry out, and the seeds are liberated within a few days (Buchholz 1938). This fruiting characteristic provides seeds every year in the groves. Cones show the following quantitative characteristics (Munz 1959; Schubert and Beetham 1965):

| Scales per cone | 25–40 |
|--------------------------|--------|
| Seeds per scale | 3–9 |
| Seeds per cone (average) | 230 |
| Cone length | 5–9 cm |

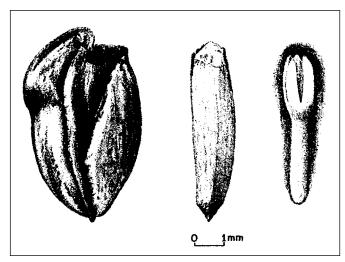
Seeds measure 3 to 6 mm long and are compressed and surrounded by laterally united wings that are broader than the body of the seed (figure 1). Embryos have 3 to 5 cotyledons (Boe 1974).

Collection, extraction, and storage. The old, persistent cones can be collected at any time; but for fresh cones, collections should be made in September and later. Squirrels cut and cache cones that furnish considerable quantity for collection (Boe 1974). Cones should be air-dried at 30 °C for about 7 days, or heated in a cone kiln at 38 to 40 °C for 24 hours. Seeds can be then extracted in a tumbler and screened to remove cones and other debris. Underdeveloped and resin-filled seeds can be removed with pneumatic cleaners. Multiple passes through a cleaner should yield seedlots with > 99% purity (Lippitt 1996). Yield and size of cleaned seeds are as follows (Lippitt 1996):

| Average weight of seeds per volume | | | | | | | |
|------------------------------------|--------------------------|-----------|--|--|--|--|--|
| of cones | 402 g/hl | 5 oz/bu | | | | | |
| Cleaned seeds per w | Cleaned seeds per weight | | | | | | |
| Low | 113,625/kg | 51,530/lb | | | | | |
| High | 199,810/kg | 90,620/lb | | | | | |
| Average (29 samp | les) 173,100/kg | 78,500/lb | | | | | |

Giant sequoia seeds are orthodox in storage behavior. They can be stored for 10 years or more at -18 °C with

Figure I—Sequoiadendron giganteum, giant sequoia: seed with wings (**left**), seed with outer coat removed (**center**), and excised embryo (**right**).



seed moisture of 5 to 9% (Lippit 1996).

Germination. Germination values of giant sequoia seedlots has been reported from 30 to 73%. Optimum constant temperature for germination seems to be between 15 and 21 °C, but diurnally alternating temperatures of 30 to 20 °C are also satisfactory (table 1). A temperature of 6 °C was too cool and continuous 30 °C was too warm. Continuous light (day and night) or alternating light and dark periods produced about the same results. There is some dormancy in these seeds and stratification is needed for prompt germination. Good results (55% average germination) have been obtained by leaching seeds in running water for 24 hours, surface-drying them, and stratifying them in plastic bags without medium for 6 weeks at 2 °C (Lippitt 1996). Average germination values of 41 and 35% were obtained following overnight soaking and stratification at 2.2 to 2.8 °C for 91 days with or without a fungicide. The rate of germination is reduced in the presence of the fungicide (Fins 1981).

Nursery practice. For bareroot production, stratified

seeds should be sown between mid-March and mid-April on the surface of the bed and covered with about 6 mm (1 / $_{4}$ in) of aged sawdust. In the absence of fumigation, seeds should be sown in soil that has been used recently to grow an endomychorrizal species—for example, giant sequoia, coast redwood (*Sequoia sempervirens* (D. Don) Endl., or incensecedar (*Calo cedrus decurrens* Torr.)—or that has been inoculated with soil from such beds. The target bed density should be 245 seedlings/m² (23/ft²) (Lippitt 1996).

For container production, stratified seeds should be sown in May. Seeds should be covered very lightly, about 3 mm ($^{1}/_{8}$ in). Damping-off and other fungi can be serious problems with this species. Infection can be reduced by minimizing water on the foliage by irrigating early in the day, "wanding" the foliage after irrigation, and using fans to maintain good air circulation (Lippitt 1996).

References

Boe KN. 1974. Sequoiadendron giganteum (Lindl.) Buchholz, giant sequoia. In: Schopmeyer CS, tech. coord. Seeds of woody plants in the United States. Agric. Handbk. 450. Washington, DC: USDA Forest Service: 767–768.

Buchholz JT. 1938. Cone formation in Sequoia gigantea: 1. The relation of stem size and tissue development to cone formation. 2. The history of the seed cone. American Journal of Botany 25: 296–305.

the seed cone. American Journal of Botany 25: 296–305.

CDF [California Division of Forestry]. 1968. Correspondence. Davis, CA:

CDF Davis Headquarters Nursery.

CDF Davis Headquarters Nursery.

Dekker-Robertson DL, Svolba J. 1993. Results of Sequoiadendron giganteum (Lindl.) Buch. provenance experiment in Germany. Silvae Genetica 42(4-5): 199–206.

Fins L. 1981. Seed germination of giant sequoia. Tree Planters' Notes 32(3): 39.

Fins L, Lìbby WJ. 1982. Population variation in Sequoiadendron: seed and seedling studies, vegetative propagation, and isozyme variation. Silvae Genetica 31(4): 102–110.

Lippitt L. 1996. Unpublished data. Davis: California Department of Forestry and Fire Protection, L.A. Moran Reforestation Center:

Munz PA, 1959. A California flora, Berkeley: University of California Press, 1681 p.

Schubert GH, Beetham NM. 1965. Giant sequoia (Sequoia gigantea [Lindl.] Decne.). In: Silvics of forest trees of the United States, Agric. Handbk. 276. Washington, DC: USDA Forest Service: 658–662.

Stark N. 1968. Seed ecology of Sequoiadendron giganteum. Madroño 19(4): 267–277.

Weatherspoon CP. 1990. Sequoiadendron giganteum (Lindl.) Buchholz, giant sequoia. In: Burns RM, Honkala BH, tech. coords. Silvics of North America. Volume 1, Conifers. Agric. Handbk. 654. Washington, DC: USDA

38.5

30.3

2

| Table I —Sequoiadend | dron, giant sequoia | ı: pregermina | ation treatments, | germination | test conditions, and | d results | |
|-----------------------------|---------------------|---------------|-------------------|-------------|----------------------|-----------|--|
| Cold | | Germination (| test conditions* | | _ | | |
| stratification | Daily | Tem | p (°C) | | Avg % | | |
| period (days) | light (hr) | Day | Night | Days | germination | Samples | |
| 0 | <16 | 15 | 15 | 32 | 43.1 | 10 | |
| 0 | 24 | 5 | 5 | 32 | 4.1 | 10 | |
| 0 | 24 | 20 | 20 | 32 | 40.9 | 10 | |
| 0 | 24 | 30 | 30 | 32 | 5.6 | 10 | |

20

20

28

28

Sources: CDF (1968), Stark (1968).

28

30

30

^{*} Tests were made on filter paper in petri dishes (Stark 1968) or on vermiculite (CDF 1968).

Arecaceae—Palm family

Serenoa repens (Bartr.) Small

saw-palmetto

Jill R. Barbour

Ms. Barbour is a germination specialist at the USDA Forest Service's National Seed Laboratory, Dry Branch, Georgia

Synonym. Serenoa serrulata (Michx.) Nichols.

Growth habit, occurrence, and use. Saw-palmetto usually is an evergreen shrub, 0.6 to 2.1 m tall, with creeping, horizontal stems. Occasionally, the species attains the size of a small tree, reaching a height of 1.8 to 2.3 m, with an erect or oblique stem (Bailey 1976; Vines 1960). The common name, saw-palmetto, derives from the ascending, palmate leaves, which are rather stiff and have long petioles heavily armed with sharp, rigid, recurved teeth. These armed petioles are capable of severely scratching the skin and ripping clothing and shoes.

Saw-palmetto occurs from coastal South Carolina southward to Florida and westward to eastern Louisiana (Bailey 1939). It reaches its most extensive development in the pine flatwoods of the lower coastal plain of Georgia and Florida. Along Florida's eastern seaboard ridge grows a silver leaf variety that is highly prized for ornamental use. Sawpalmetto occurs in highest densities in flatwoods that have been burned annually or biannually (Abrahamson 1984). Saw-palmetto provides wildlife habitat for over 100 animal species (Carrington and others 2000; Hilmon 1986). Fatty acid extracts from the partially dried, ripe fruits (called "serenoa") are used as a phytotherapeutic agent in treating certain irritations of the bladder, prostate gland, and urethra (Ganzera 1999; Vines 1960). In some places, the large fanshaped leaves (fronds) are used to thatch roofs on temporary structures, and larger stems are occasionally used for crude

Large quantities of saw-palmetto leaves are shipped north for Christmas decorations; the flowers are a significant source of honey; and the stems are a source of tannic acid extract (Vines 1960). Saw-palmetto is increasingly used as a landscape plant to provide a naturalistic effect.

Flowering and fruiting. The numerous, small, white flowers are borne in panicles that emerge in February and March in southern Florida and in April in southern Georgia (Carrington and others 2000; Hilmon 1968; Vines 1960). The panicles appear on branches that are shorter than the leaves. The inflorescences and vegetative branches arise

from buds identical in their position in the leaf axil and indistinguishable in their early development. In an adult plant, as much as half of the axillary buds abort; of those remaining, most (~80%) become inflorescences and the others (~20%) become vegetative suckers (Fisher and Tomlinson 1973). The inflorescence bud's first leaf is called a prophyll and its mouth splits as younger bracts grow through it; subsequent bracts are distichously arranged and encircle the main axis of the inflorescence (Fisher and Tomlinson 1973).

The flowers are perfect with 6 stamens and 1 stigma within 1 style (Radford and others 1964). Several thousand flowers per inflorescence are produced from buds at the bases of the previous year's leaves. Saw-palmetto plants must be at least 60 cm high to flower in the wild (Carrington and others 2000). The number of leaves produced per year after a disturbance is a good indicator of flowering.

Fire stimulates the initiation of inflorescences in sexually mature saw-palmettos by reducing the canopy and thus increasing light availability. Although a burn at any time of year stimulates flowering within 1 year of the fire, frequent burning reduces flower and fruit production. Two sites of 40 saw-palmetto plants were studied in a 6-year period and burned every 2 years. The plants flowered 36 times, with approximately 40% flowering occurring within 1 year of burning (Hilmon 1968). Saw-palmetto plants flowered 65% of the time following a burn on flatwood sites, and 85 to 90% bloomed after 2 or 3 burns (Abrahamson 1999). On scrub stand sites, saw-palmetto flowered 56% after a prescribed burn, 62% after the second-season burn, then returned to preburn levels ($\geq 12\%$) by the third season after burning (Abrahamson 1999). The saw-palmettos produced more inflorescences per plant following the second and third fires. To maximize flower and fruit production, a site should be burned no more than every 4 years (Abrahamson 1999; Hilmon 1968). Stands of saw-palmetto on scrub and sandhills that had not been burned in a long time had relatively closed canopies and low reproductive frequencies (≥ 16%).

Cultural treatments have been used to stimulate flowering. Fertilizer (10% N, 5% P_2O_5 , 5% K_2O) and dolomite lime (49% $CaCO_3$), 36% $MgCO_3$, and 10% Mg) applied at a rate of 155 g per plant around the plant's drip line, did not influence flowering. But when crowns were clipped and plants fertilized, there was a significant elevation in flowering during the second growing season: 18% flowering in treated plants compared to 4% flowering in control plants (Abrahamson 1999). Saw-palmettos that were only clipped had a 22% flowering response.

The fruit is a drupe measuring about 1.5 to 3 cm long and 15 to 20 mm in diameter, that is ovoid-oblong, green or yellow before ripening, and bluish to black when ripe (Hilmon 1968; McCurrach 1960; Vines 1960) (figure 1). Immature green fruits are present from May through July, turn orange by August, and ripen to bluish-black in September and October (Carrington and others 2001). Each drupe contains a single globose seed (figures 1 and 2), and the embryo is laterally oriented (Bailey 1976).

Each inflorescence typically produces 4 to 5 kg (9 to 11 lb) of fruits (Vines 1960) and can produce up to 12 kg (27 lb) in a good year (Carrington and others 2000). The average fruit yield for a site is 200 kg/ha; yields can vary from 150 kg/ha to over 1,500 kg/ha (Carrington and others 1997).

In Florida, anthracnose infection—by *Colletotrichum gloeosporioides* (Penz.) Penz. & Sacc.—has been identified as a major factor (90%) in fruit loss. The remaining 10% of the loss is caused by a caterpillar (*Atheloca* sp.) (Carrington and others 2001).

Collection of fruits. In south Florida, fruit harvesting begins in August, when fruits turn orange. In south Georgia, harvesting begins in early September, when fruits begin to turn black. The fruits are collected by snapping the panicles by hand, cutting them with pruning shears, or shaking the attached fruits into burlap bags, plastic sheets, or the bed of a truck. Seeds are available commercially within the natural range of the species.

Extraction and storage of seeds. Palmetto fruits can be dried in the sun or in indoors in bins or tobacco barns. The fruits are piled about 0.6 to 1.0 m high (Carrington and others 2000). Fruits are dried at 54 °C (not to exceed 60 °C) for about 3 days; fruits in bins are turned every 12 hours (Carrington and others 2000). The initial moisture content is about 66% fresh weight; the fruits are then dried to a maximum of 10% for storage.

Large suppliers store the freshly harvested fruits in wet tanks holding 100,000 kg (250,000 lb). The berries are conveyed to a stainless steel dryer with a capacity of drying 300,000 kg (750,000 lb) per day. The dryer takes an hour to dry a batch of fruits, thus preserving more of the fatty acids

used for phytopharmaceuticals. After drying, a blower is used to remove leaves, stems, and other trash (SPHC 2002).

Seeds must be extracted from the fruits or germination will not occur, even after 222 days (Hilmon 1968). If high temperatures (35 °C) are maintained throughout the germination period, dried fruits will germinate in a greenhouse (Perkins 2002). Seed may be extracted by running the fruits through a macerator or other suitable device for separating the seeds from the pulp. Dried saw-palmetto fruits average 720/kg (326/lb); the dry seeds average 2,380/kg (1,081/lb) (Hilmon 1968).

Steel silos holding 100,000 kg (250,000 lb) are used for storing dried fruits. In a "low-tech" method, the dried fruits are stored in burlap bags and housed where they will not freeze. Seeds stored dry at room temperature for 3 months retained their viability (Hilmon 1968). After 1 year of storage, viability drops slightly; after the second year, viability drops about 50% (Perkins 2002). No tests of seed storage under a variety of conditions or different time periods have been reported.

Pregermination tests. Pregermination treatments of saw-palmetto seeds indicate that they require high temperatures throughout the germination period. Pretreatment temperatures (25, 35, and 45 °C) were significantly different for maximum germination and days to 50% final germination. Average germination for all treatments at 25 °C was 52.3% and 72 days to 50% final germination; germination at 35 °C was 60.8% and 47 days to 50% final germination; and germination at 45 °C was 41.9% and 61 days to 50% final germination (Carpenter 1986).

Non-imbibed seeds required significantly more time to achieve 50% final germination than did imbibed seeds at 25, 35, and 45 °C. Seed weights increased from 34 to 39% for imbibed seeds (Carpenter 1987). Seedlots that were soaked for 7 days in water or wet peat moss reached 50% final germination in 39.8 and 33.7 days at 35 °C, with maximum germination values of 75 and 80%, compared to lots of unimbibed seeds, which took 53 days to 50% final germination with 46% germination (Carpenter 1987). Soaking seeds in water for 7 days at 35 °C resulted in 10% higher germination and 27 days earlier germination when compared with soaking seeds in water at 25 °C (Carpenter 1986). There was also a 20% higher germination at 35 °C and 15 days earlier germination when compared with 45 °C soaking temperature (Carpenter 1986). There was no significant difference in germination and days to 50% final germination between seeds soaked for 7 days in water were compared to seeds stored in damp peat moss for 7 days at 25, 35, and 45 °C (Carpenter 1986). There was no interaction in germination response between temperature and seed soaking treatments.

Figure I—Serenoa repens, saw-palmetto: fruit (**top**) and seed (**bottom**).


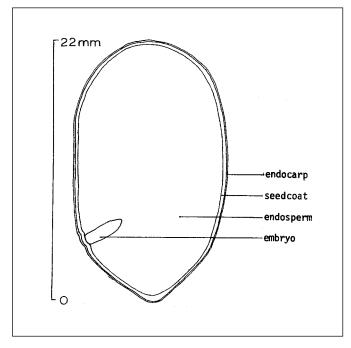


Figure 2—Serenoa repens, saw-palmetto: longitudinal section through a seed.



All seed treatments resulted in lower germination values than those of controls at each temperature. The germination over all temperatures dropped from 76% for no treatment to 13% for a 15-minute soak in sulfuric acid (H₂SO₄). Seed embryos were injured and killed by soaking in the acid for 15 minutes and to a lesser degree for 5 minutes (Carpenter 1986). Gibberillic acid and mechanical scarification treatments did not increase the total germination or reduce the days to 50% of final germination. Seed germination was reduced and delayed by 15 minutes of scarification (Carpenter 1986). The germination temperatures used in experiments Carpenter (1986 and 1987) were 34 and 21 °C with bottom heat at 30 °C provided to the propagation medium in the greenhouse. Seeds were planted 6 cm deep in clean builders' sand.

Germination tests. Germination tests were made with fresh seedlots treated in several ways—with and without pulp, endocarp intact and crushed, or with embryo and endosperm exposed (Hilmon 1968). Only extracted seeds germinated. The tests were made on moist filter paper with daytime temperatures of 26 to 28 °C and nighttime temperatures of 13 to 22 °C. Seeds with the micropyle cap removed and the embryo exposed began to germinate in 11 days; it took seeds with the cap intact 45 to 66 days to germinate. After 222 days, however, the germinative capacity of all extracted seeds was similar and ranged from 50 to 60%.

In another test, 5 replications of 20 seeds each from 3 different seed sources were tested under conditions nearly identical to those just described (Hilmon 1968). First germination occurred between 45 and 66 days. A period of slow germination was followed by a period of rapid germination (optimum period), during which approximately half of the seeds germinated. Optimum germination began $4^{1}/_{2}$ to 6 months after planting. Germinative capacity after 231 days ranged from 65 to 85%, and all ungerminated seeds appeared viable. The germination temperatures used in the experiments cited above (Carpenter 1986, 1987) were 34 and 21 °C, with bottom heat at 30 °C provided to the propagation medium in the greenhouse. Seeds were planted 6 cm deep in clean builders' sand.

Nursery practices. Freshly cleaned seeds are placed in large vats for a week to ferment. Without rinsing, the seeds are sown 1.25 to 2.5 cm ($^{1}/_{2}$ to 1 in) deep in a seedbed in the greenhouse. Dried seeds are soaked in water for 5 to 7 days at 32 to 38 °C before they are sown in the seedbed.

Seeds should not be sown until the nighttime temperature is constantly above 21 °C. Germination of fresh seeds averaged from 50 to 70%, compared to that of dried seeds, which averaged 30 to 50%. The first leaf of the seedling emerges above the soil 1 to 2 months after germination (Fisher and Tomlinson 1973). It takes 90 days to reach peak germination in the greenhouse (Perkins 2002).

After peak germination, the seedlings are transplanted to liners in a well-drained medium and grown with liquid fertilizer for 6 months. They are then transferred to 3.8-liter (1-gal) containers to grow for 12 to 16 months. The final step is transplanting the saw-palmetto into 11.4-liter (3-gal) containers to grow 12 to 16 months before they are finally ready to sell (Perkins 2002). Slow-release fertilizers are used for both sizes of containers.

- Abrahamson WG. 1984. Species responses to fire on the Florida Lake Wales Ridge, American Journal of Botany 7 (1): 35–43.
- Abrahamson WG 1999. Episodic reproduction in two fire-prone palms, Serenoa repens and Sabal etonia (Palmae). Ecology 80(1): 100–115.
- Bailey LH. 1939. The standard cyclopedia of horticulture. New York: Macmillan, 3639 p.
- LHBH [Liberty Hyde Bailey Hortorium]. 1976. Hortus third: a concise dictionary of plants cultivated in the United States and Canada. New York: Macmillan, 1290 p.
- Carpenter WJ. 1986. Temperature and imbibition effects on seed germination of Sabal palmetto and Serenoa repens. Horticultural Science [1987] August] 22(4): 660.
- Carpenter WJ. 1987. Seed germination of Serenoa repens. Proceedings of the Annual Meeting of the Florida State Horticultural Society [1986] 99: 158-159
- Carrington ME, Mullah JJ, Roma F. 1997. Saw palmetto: a fountain of youth. Proceedings of the American Forage and Grassland Council [1997] 6: 233-237
- Carrington ME, Mullahey JJ, Krewer G, Boland B, Affolter J. 2000. Saw palmetto (Serenoa repens): an emerging forest resource in the southeastern United States. Southern Journal of Applied Forestry 24(3): 129–134.

- Carrington ME, Roberts PD, Urs RR, McGovern RJ, Seijo TE, Mullahey JJ. 2001. Premature fruit drop in saw palmettos caused by Colletotrichum gloeosporioides. Plant Disease 85(2): 122-125.
- Fisher JB, Tomlinson PB. 1973. Branch and inflorescence production in saw palmetto (Serenoa repens). Principes 17: 10–19. Ganzera M, Croom EM, Khan IA. 1999. Determination of the fatty acid
- content of pumpkin seed, pygeum, and saw palmetto. Journal of Medicinal Food [1999 November 1] (1): 21-27.
- Hilmon JB. 1964. Plants of the Caloosa Experimental Range, Res. Pap. SE-12. Asheville, NC: USDA Forest Service, Southeastern Forest Experiment Station, 24 p.
- Hilmon JB. 1968. Autecology of saw-palmetto (Serenoa repens (Bartr.) Small) [unpublished PhD dissertation]. Durham, NC: Duke University. McCurrach JC. 1960. Palms of the world. 290 p. Harper Bros., New York. Perkins D. 2002. Personal communication. LaBelle, FL: Perkins Nursery Radford AE, Ahles HE, Bell CR. 1964. Manual of the vascular flora of the
- Carolinas. Chapel Hill: University of North Carolina Press. 1183 p. SPHC [Saw Palmetto Harvesting Company], 2002. International supplier of
- saw palmetto (Serenoa repens) raw materials... [website: www.sawpalmetto.com/]. Frostproof, FL.
- Vines RA. 1960. Trees, shrubs, and woody vines of the Southwest. Austin: University of Texas Press. 1104 p.

Elaeagnaceae—Oleaster family

Shepherdia Nutt.

buffaloberry

Scott C. Walker

Mr. Walker is the project leader for the Utah Division of Wildlife Resources' Great Basin Research Center, Ephraim, Utah

Growth habit, occurrence, and use. The genus Shepherdia—commonly called buffaloberry—is found wholly in the north and west of North America. It includes 3 species with varying distributions and uses (table 1). All are capable of fixing nitrogen in root nodules that contain bacteria (Mozingo 1987; Thilenius and others 1974).

Silver buffaloberry is a shaggy-barked, thorny, deciduous, large shrub to small tree up to 6 m tall, that often forms thickets. Plants spread by underground stems and readily sucker. Leaves are silvery and scurfy; both surfaces are covered with small star-shaped scales that reflect the light and account for the shrub's rusty silver aspect. These scales undoubtedly help reduce water loss during the summer (Knudson and others 1990; Lackschewitz 1991; Mozingo 1987; Wasser 1982; Welsh and others 1987).

Habitat includes moderate-textured soils at 1,100 to 2,300 m, along moist stream banks, terraces, and hillsides to open dry regions of the plains, and frequently on valley bottoms where the soil is not too saline (Knudson and others 1990; Smith 1987; Wasser 1982; Welsh and others 1987).

Silver buffaloberry with its strong grazing resistance, aided by thorny branches and root sprouting, has considerable potential for shelterbelts and for game food and cover plantings. It often forms single-clone patches and nearly impenetrable clumps. It is an important source of cover and

food for small and large game animals (Knudson and others 1990). This species is regarded as poor to fair forage for sheep, deer (*Odocoileus* spp.), and elk (*Cervus elaphus*), and generally considered worthless for cattle. The fruits provide abundant and nutritious food and are highly sought after by birds (Mozingo 1987; Wasser 1982). The berries are edible and were used by Native Americans and are still commonly used as they make excellent jelly (Borland 1994; Knudson and others 1990; Lackschewitz 1991).

Russet buffaloberry is a thornless, deciduous, small to medium shrub with a characteristically spreading growth form, 1 to 3 m tall at maturity (Lackschewitz 1991; Mozingo 1987; Stubbendieck and others 1986). Twigs are slender, round, and densely scurfy with rusty, bran-like scales. Leaves, which are paired, have a bright green upper surface and paler lower surface with conspicuous brown scales (Lackschewitz 1991; Welsh and others 1987). This species is very cold and drought hardy and it can grow in a variety of habitat types. It is typically found along the banks of streams, and on moist open wooded slopes at 1,000 to 3,400 m. It can also be found on sandy or rocky, often sterile, soils. At its southern extremity, it is confined to the higher vegetation zones in the mountains (Link 1993; Mozingo 1987; Thilenius and others 1974).

| Scientific name & synonym(s) | Common name | Occurrence |
|---|---|--|
| S. argentea (Pursh) Nutt. Lepargyrea argentea (Pursh) Greene Elaeagnus utilis A. Nels. | silver buffaloberry, buffaloberry, redberry, silverberry, bullberry, wild-oleaster | Manitoba to Alberta, to Oregon & California, through the Great Basin to New Mexico, Kansas & the Dakotas |
| S. canadensis (L.) Nutt. Lepargyrea canadensis (L.) Greene Elaeagnus canadensis (L.) A. Nels. | russet buffaloberry, Canadian buffaloberry, thornless buffaloberry, wild-oleaster, wild-olive, nannyberry, soapolalilie, soapberry | Newfoundland to Alaska, from central Maine, to Washington, through Oregon, Utah, & New Mexico |
| S. rotundifolia Parry Lepargyrea rotundifolia (Parry) Green | roundleaf buffaloberry | S Utah, N Arizona |

Russet buffaloberry has little or no browse value for cattle and is only fair for sheep before frost. The berries are bitter and though not highly palatable to humans are eaten by birds and other wildlife (Lackschewitz 1991; Stubbendieck and others 1986).

Roundleaf buffaloberry has a low sprawling habit and is mainly 1 to 2 m tall, and 1 to 4 m wide. The thornless brachlets are covered with small white to yellowish hairs often appearing silver. The thick, persistent, somewhat evergreen leaves are silvery green above, and pale densely scurfy beneath, and as the name implies, circular or oval in outline (Welsh and others 1987). This species inhabits warm, dry, sandy or rocky slopes and occurs from southern Utah into the Grand Canyon region of Arizona throughout the saltbrush, sagebrush, and piñyon zones. Welsh and others (1987) describe roundleaf buffaloberry thusly: "This is a beautiful shrub. It festoons slopes with silvery clumps." It is reported to have some value as a winter browse in southeastern Utah.

Flowering and fruiting. Buffaloberries are dioecious. The small, petal-less, yellow to yellowish green flowers are borne single or clustered at the nodes. Plants resume growth in very early spring, usually soon after snowmelt. Flowering occurs quite early in the season (March to April), before or soon after the leaves appear. Fruits mature in late summer and fall (late June to September), varying with environment and source of planting stock (Borland 1994; Mozingo 1987; Thilenius and others 1974; Vories 1981; Wasser 1982).

Fruits are 3.2 to 8.5 mm in diameter and drupe-like, with a solitary smooth achene or small nutlet enveloped in a fleshy perianth. Color of mature fruits vary from orange-red (silver buffaloberry), red-yellow (russet buffaloberry), to silvery (roundleaf buffaloberry) (McTavish 1986; Mozingo 1987; Smith 1987; Wasser 1982; Welsh and others 1987). Cleaned achenes are used as seeds (figures 1 and 2). Minimum seed-bearing age is 4 to 6 years (Thilenius and others 1974).

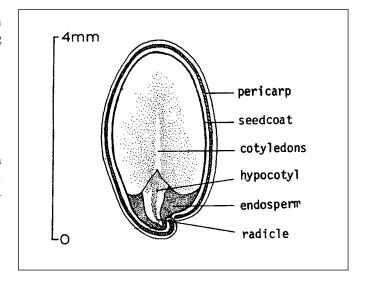
Seedcrop quality and quantity can vary from year to year. McTavish (1986) reports that one of the major propagating problems with russet buffaloberry is poor seed quality. Researchers have obtained widely varying germination percentages from year to year under identical treatments. This seems to be due to poor embryo development. Therefore, it is suggested that seed collectors check the seeds before collection to ensure that proper embryo development has taken place (McTavish 1986).

Collection of fruits. The fruits may be harvested by stripping or flailing them from the bushes onto canvas; they may also be picked by hand or collected from the ground. The use of mechanical shakers has shown to be effective in harvesting the seed of silver buffaloberry (Halderson 1986). Heavy gloves should be used when collecting this species to avoid injury from the thorns. Care should be taken when

Figure 1—Shepherdia argenta, silver buffaloberry: exterior view of cleaned achenes.



Figure 2—Shepherdia argenta, silver buffaloberry: longitudinal section through the embryo of an achenes.



collecting seeds of roundleaf buffaloberry as the silvery hairs that cover the fruit, branches, and leaves can be very irritating to the eyes and skin.

Cleaned seeds can range from 28,600 to 147,700 seeds/kg (13,000 to 67,000/lb), varying with ripening, environmental conditions, and seed source (Jorgensen 1995; Link 1993; Smith 1987; Thilenius and others 1974; Vories 1981; Wasser 1982).

Extraction and storage of seeds. Twigs, leaves, and other debris are removed by running material over an airscreen cleaner. Fruit is then put through a macerator with water, and dried. The dried pulp and seeds can be handrubbed or lightly chopped, and again run over the cleaner to separate out the seeds (Link 1993; Thilenius and others 1974; Vories 1981; Wasser 1982).

The seeds are orthodox and should be stored dry, in cool conditions, optimally at 5 °C. Seed can be stored for 4 to 5 years while maintaining good viability (Thilenius and others 1974; Vories 1981). For short-term storage, seed extraction is not necessary. The fruits may be spread out in a thin layer and dried. For short-term storage of fruits, place them in open plastic bags under cool-dry conditions. Care should be taken to prevent heating of the collected fruits (Link 1993; Thilenius and others 1974). Seed quality has not been standardized. Minimum standards established by the USDI Fish and Wildlife Service (Wasser 1982) are 90% purity and about 60% germination.

Germination. A physiologically dormant embryo, and physical dormancy due to impenetrable seedcoats, are the major problems affecting germination (McTavish 1986; Thilenius and others 1974). Two generally accepted methods of breaking dormancy are scarification with sulfuric acid and moist cold stratification (table 2). After pretreatment, the majority of viable seeds of silver buffaloberry germinate in 20 days. Some seeds do delay germination up to 60 days (Wasser 1982). Germination is epigeal (figure 3).

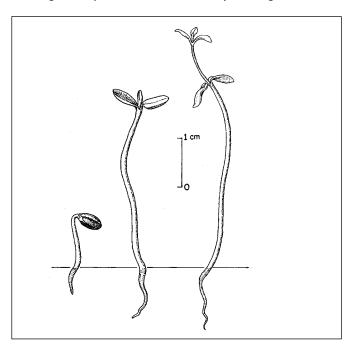
Nursery practice and seeding. In nursery practice, seeds are planted 6 mm ($^{1}/_{4}$ in) deep and covered with up to 2.5 cm (1 in) of mulch. This suggests that seeds could be planted, perhaps to advantage, at depths up to 2 cm ($^{3}/_{4}$ in) in coarse, dry, and loose soil or in fall under wildland conditions. About half of the viable seeds sown produce usable 1+0 seedlings in nurseries, whereas only 5 to 15% establishment would be good survival from seeding under dryland field conditions (Thilenius and others 1974; Vories 1981; Wasser 1982).

The recommended seeding rate for wildland seedings is 1.1 to 2.2 kg/ha (1 to 2 lb/ac) in seeding mixtures totaling 11 to 34 kg/ha (10 to 30 lb/ac) (Wasser 1982). In nursery row plantings, seeds can be sown in rows at a rate of 100 to 160 viable seeds/m (30 to 50/ft). Seeds should be sown in

the fall, but seeds that are prechilled for 3 months can be sown in spring, or probably later where late summer moisture is more reliable, or with irrigation (Thilenius and others 1974).

Silver buffaloberry can be propagated by cuttings, and wildlings can be transplanted successfully. Success of propagating russet buffaloberry from cuttings can vary. Vories (1981) reports that it roots well from cuttings, whereas McTavish (1986) reports that attempts at propagation by cuttings were largely unsuccessful. Roundleaf buffaloberry is generally grown from seeds because cuttings do not do well (Borland 1994; Vories 1981; Wasser 1982).

Figure 3—Shepherdia argenta, silver buffaloberry: seedling development at 1, 9, and 38 days after germination.



| Species | Pretreatment | Germination treatment | Percent germination |
|-----------------|-----------------------------------|---------------------------------|---------------------|
| S. argentea | Moist chill (3 °C for 90 days) | 20-30 °C (18 days) | 93 |
| | Acid soak (20–30 min) | 20–30 °C (21 days) | 71–86 |
| | None | Moist chill (3 °C for 170 days) | 94 |
| S. canadensis | Acid soak (15 min) | Moist chill (3 °C for 30 days) | 89 |
| | Acid soak (20–30 min) | 20–30 °C (21 days) | 80 |
| | None | Moist chill (3 °C for 170 days) | 80 |
| S. rotundifolia | Acid soak (15-30 min) | 20–30 °C ` | 80–90 |
| | Moist chill (3 °C for 30–60 days) | 20–30 °C | 80–90 |
| | None | Moist chill (3 °C for 170 days) | 86 |

- Borland J. 1994. Shepherdia rotundifolia. American Nurseryman 179(7): 106. Borland J. 1996. Personal communication. Denver, CO: Genesee Open Space.
- Halderson JL, Howard CG. 1986. Seed harvester development for rangeland shrubs. Pap. 86-1092. American Society of Agricultural Engineers. Jorgensen K. 1995. Personal communication. Ephraim UT: Utah Division of Wildlife Resources.
- Knudson MJ, Haas RJ, Tober DA, Darris DC, Jacobson ET. 1990. Improvement of chokecherry, silver buffaloberry, and hawthorn for conservation use in the northern plains. In: McArthur ED, Romney EM, Smith SD, Tueller PT, comps. Proceedings, Symposium on Cheatgrass Invasion, Shrub Die-off, and Other Aspects of Shrub Biology and Management; 1989 April 5-7; Las Vegas, NV. Gen. Tech. Rep. INT-276. Ogden, UT: USDA Forest Service, Intermountain Research Station: 291-299.
- Lackschewitz K. 1991. Vascular plants of west-central Montana: identification guidebook, Gen. Tech. Rep. INT-277, Ogden, UT: USDA Forest Service, Intermountain Research Station. 224 p.
- Link E, ed. 1993. Native plant propagation techniques for national parks. East Lansing, MI: USDA NRCS, Rose Lake Plant Materials Center. 197 p.

- McTavish B. 1986. Seed propagation of some native plants is surprisingly successful. American Nurseryman. 164(4): 55-56, 60.
- Mozingo, H. 1987. Shrubs of the Great Basin. Reno: University of Nevada Press: 195-197.
- Smith RC. 1987. Shepherdia argentea. American Nurseryman 166(10): 134. Stubbendieck J, Hatch SL, Hirsch J. 1986. North American range plants. Lincoln: University of Nebraska Press, 318–319. Thilenius JF, Evans KE, Garrett EC. 1974. Shepherdia, buffaloberry. In:
- Schopmeyer CS, tech coord. Seeds of woody plants in the United States. Agric. Handbk. 450. Washington, DC: USDA Forest Service: 771-773.
- Vories KC. 1981. Growing Colorado plants from seed: a state of the art. Volume 1, Shrubs. Gen. Tech. Rep. INT-103. Ogden, UT: USDA Forest Service, Intermountain Forest and Range Experiment Station: 47-48.
- Wasser CH. 1982. Ecology and culture of selected species useful in revegetating disturbed lands in the West. FWS/OBS-82/56. Washington, DC: USDI Fish and Wildlife Service: 269-270.
- Welsh SL, Atwood ND, Higgins LC, Goodrich S. 1987. A Utah flora. Great Basin Naturalist Memoirs 9: 1-295.

Sapotaceae—Sapodilla family

Sideroxylon lanuginosum (Michx.)

gum bumelia

Franklin T. Bonner and R. C. Schmidtling

Dr. Bonner is a scientist emeritus at the USDA Forest Service's Southern Research Station, Mississippi State, Mississippi; Dr. Schmidtling retired from the USDA Forest Service's Southern Research Station

Synonyms: Bumelia lanuginosa (Michx.) Pers., B. rufa Raf.

Other common names. Woolly buckthorn, buckthorn, gum elastic, chittamwood.

Growth habit, occurrence, and use. Gum bumelia is a spiny shrub or small tree found from southern Georgia to southern Illinois and west to southern Kansas, southern Arizona, and northern Mexico. Reaching heights of up to 18 m, it is deciduous in its northern range and evergreen in its southern range. Gum bumelia has some value as wildlife food. It has been planted as an ornamental and to some extent for shelterbelts. It has a deep taproot and is extremely resistant to drought (Bonner and Schmidtling 1974).

Flowering and fruiting. The perfect, white flowers are borne on small fascicles 6 to 38 mm across and open during June and July (Bonner and Schmidtling 1974; Vines 1960). The fruit is a single-seeded drupe 8 to 25 mm long. It turns purplish black as it ripens in September and October and persists on the tree into winter (Bonner and Schmidtling 1974; Vines 1960). The single seed is 6 to 13 mm long and is rounded, brownish, and shiny (figures 1 and 2) (Vines 1960).

Collection, extraction, and storage. Fruits should be picked as soon as they turn purplish black. The fleshy outer coat may be removed by careful maceration in water. The following data were obtained on 4 samples from Texas and Oklahoma (Bonner and Schmidtling 1974):

| Cleaned seeds per weight | 10–12 kg/50 kg | |
|--------------------------|----------------------|--|
| of fresh fruit | (10-12 lb/50 lb) | |
| No. of cleaned seeds | 12,500/kg (5,700/lb) | |
| Purity | 94% | |
| Sound seeds | 88% | |

Figure I — Sideroxylon lanuginosum, gum bumelia: seed

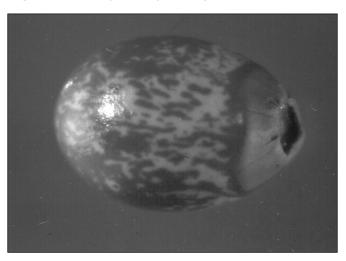
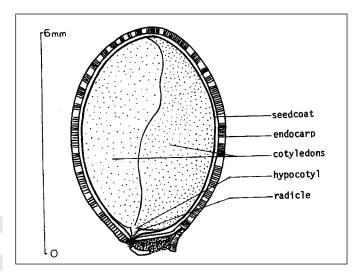


Figure 2—Sideroxylon lanuginosum, gum bumelia: longitudinal section through a seed.



Longevity of seeds in storage is not known.

Germination. Gum bumelia seeds germinate slowly and may be influenced by the seedcoat and internal conditions. Stratification for 60 days at 5 °C has been successful in promotion of germination (Bonner and Schmidtling 1974). Scarification by soaking in concentrated sulfuric acid for 20 minutes, followed by 4 to 5 months of stratification at 2 to 7 °C, has also been recommended (Afanasiev 1942). Preliminary trials on samples of each seedlot are desirable to determine whether the acid treatment is necessary.

Germination may be tested in flats of sand or sand and peat at temperatures of about 20 °C at night and 30 °C during the day. Test periods of 60 to 90 days are needed for complete germination of stratified seeds. Percentage germination of 21 to 44% was reported for 13 samples from Texas and Oklahoma (Afanasiev 1942). Untreated seed from Missouri had a percentage germination of 51% after 150 days (Clark 1940).

Nursery practice. Eighty-two viable seeds should be sown per linear meter (25/ft) and covered lightly with soil. Outplanting at the age of 2 years is suggested (Clark 1940).

References

Afanasiev M. 1942. Propagation of trees and shrubs by seed. Circ. #106. Stillwater: Oklahoma Agricultural Experiment Station.

Bonner FT, Schmidtling RC. 1974. Bumelia lanuginosa (Michx.) Pers., gum bumelia. In: Schopmeyer CS, tech. coord. Seeds of woody plants in the United States. Agric. Handbk. 450. Washington, DC: USDA Forest Service: 258-259.

Clark R. 1940. A hardy woody plant new to horticulture. Bull. 28. St. Louis: Missouri Botanical Garden: 216-220

Vines RA. 1960. Trees, shrubs, and woody vines of the Southwest. Austin: University of Texas Press. 1104 p.

Simmondsiaceae—Jojoba family

Simmondsia chinensis (Link) Schneid.

Susan E. Meyer

Dr. Meyer is a research ecologist at the USDA Forest Service's Rocky Mountain Research Station Shrub Sciences Laboratory, Provo, Utah

Other common names. goatnut.

Growth habit, occurrence, and use. The Simmondsiaceae (jojoba family), has only 1 genus, Simmondsia, which consists of only 1 species, jojoba—S. chinensis (Link) Schneid. Once considered an isolated member of the box family (Buxaceae), jojoba is now regarded as sufficiently distinct to be placed in its own family. Jojoba is found from coastal and cis-montane southern California east to central Arizona and south to Sonora and Baja California (Munz 1974; Yermanos 1974). It is a characteristic plant of upland shrub communities in the Sonoran and Colorado Deserts and is also quite common as a component of chaparral.

Jojoba is a sparsely branched, decumbent to erect shrub that grows to 2 or rarely 3 m in height. Its large (2- to 4-cm-long), opposite, entire leaves are evergreen, leathery, and dull gray. Plants are extremely tolerant of drought (Al-Ani and others 1972) and their foliage is a source of nutritious forage for sheep, goats, and cattle, as well as for wild ungulates and smaller browsers such as rabbits. The large seeds have been used locally as a food source by indigenous people (Brooks 1978).

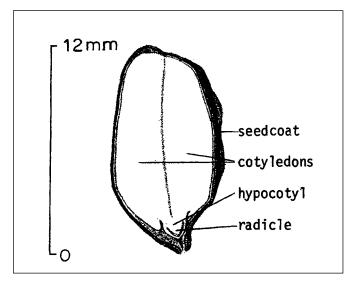
The most noteworthy feature of jojoba from a human perspective is the unusual liquid wax that makes up the storage reserve of its seeds. This substance, a fatty acid ester of a long-chain alcohol, is unique in the plant kingdom. It has chemical and rheological properties similar to those of sperm whale oil, which make it useful in a host of applications (Brooks 1978). Interest in commercial production of jojoba seed was greatly increased in the mid-1970s, when import of sperm whale oil into the United States was banned. First efforts were focused on harvesting seeds from wildland stands, but it was soon realized that for cost-effective production, cultivation in an agronomic setting would be necessary (Foster 1980; Yermanos 1979). Since that time, jojoba has been successfully cultivated in many semi-arid regions of the world (Ismail 1988; Kumari and others 1991;

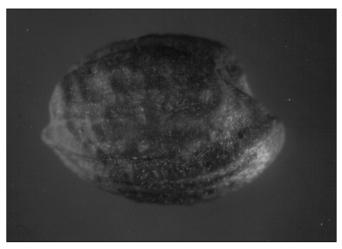
Milthorpe 1989; Muthana 1981; Nimir and Ali-Dinar 1991), where it has the advantage of low water requirements and the ability to grow on agriculturally marginal land. Selection on natural variability and breeding have given rise to improved cultivars (Dunstone 1990, 1991; Palzkill and others 1989).

Flowering and fruiting. Jojoba is dioecious and relies on wind for successful pollination (Niklas and Buchmann 1985). The flowers, which are greenish yellow, inconspicuous, and without petals, are borne in the axils of the leaves. The male flowers are clustered at the nodes, and the female flowers are usually borne singly. Flowering occurs in March through May in response to winter rains. Plants of most populations appear to have a short (2-week) vernalization requirement for induction of flowering (Nord and Kadish 1974). Under plantation conditions, jojoba usually begins producing seeds the second or third year after planting (Nord and Kadish 1974; Yermanos 1974). Seeds ripen during the summer. The endosperm is absent (figure 1), and the cotyledons (which function as the storage organs) contain about half of their weight as wax (Brooks 1978). Good seedcrops are produced at intervals of 2 to several years (Brooks 1978; Castellanos and Molina 1990). Some individuals appear to be genetically predisposed to be more productive than others, making selection for higher yield possible (Nord and Kadish 1974; Yermanos 1974).

The 1 to 3 large seeds are borne in a capsule that superficially resembles an acorn. This splits open apically and down the sides to release the seeds. As is the case with many large-seeded North American desert species, jojoba seeds are dispersed by scatter-hoarding rodents that are also their principal consumers (Castellanos and Molina 1990). Sherbrooke (1976) reported that only 1 heteromyid species in southern Arizona—Bailey's pocket mouse (*Peragnathus baileyi*)—was able to utilize jojoba seeds. The seeds contain a unique toxic cyanogenic glucoside (simmondsin). He concluded that Bailey's pocket mouse had evolved a detoxifica-

Figure I—Simmondsia chinensis, jojoba: longitudinal section through a seed (top) and exterior view of a seed (bottom).





tion mechanism, enabling it to eat the seeds without harm. The seeds are, however, not particularly toxic to humans.

Jojoba seedlings emerge in response to autumn, winter, or spring rains (Castellanos and Molina 1990; Sherbrooke 1977). Germination is hypogeal. Wildland stands are often strongly male-biased—sometimes as many as 4 males to 1 female—but in cultivation the sex ratio is more equal (Brooks 1978). Male plants are thought to be more stresstolerant as seedlings and thus to have higher survival rates under natural conditions. Seedling survival depends principally on weather patterns (Castellanos and Molina 1990) but may be higher in the protection of nurse plants or other sheltering objects (Sherbrooke 1977).

Seed collection, cleaning, and storage. Seeds of jojoba are most readily collected by raking or vacuuming after they have fallen to the ground, but where rodents are active, seeds do not remain on the ground for long (Castellanos and Molina 1990). Also, the growth form may or may not be

conducive to this activity, a problem that is solved in cultivation by bottom-pruning (Yermanos 1974). For small lots, seeds can be collected by beating the branches over a hopper or by hand-stripping them when still slightly green, the "hard-dough" stage (Nord and Kadish 1974). Seeds picked green should be allowed to dry in a shady, well-ventilated area. A pneumatic device has been developed for commercial harvest (Coates and Yacizi 1991). If collected intact, the capsules may be broken up using a barley de-bearder or hammermill. The seeds can then be cleaned of debris and unfilled seeds in a conventional fanning mill or air-screen cleaner. The purity and viability of cleaned seedlots are usually high (Nord and Kadish 1974).

Jojoba seeds are quite variable in size, both within and among seedlots (Yermanos 1979). Nord and Kadish (1974) report an among-lot mean seed weight range of 660 to 3,300/kg (300 to 1,500/lb). Ismail (1988) sorted seeds of a single lot into 3 size classes with the following mean values:

| | Seeds/ | weight | Leng | gth | |
|--------|--------|--------|------|-----|--|
| | /kg | /b | cm | in | |
| small | 2,300 | 1,045 | 0.93 | 1/3 | |
| medium | 1,300 | 590 | 1.38 | 1/2 | |
| large | 1,060 | 480 | 1.84 | 3/4 | |

Castellanos and Molina (1990) reported an even wider spread in the size of viable seeds, 670 to 20,000/kg (305 to 900/lb). Jojoba seeds lose viability relatively rapidly in laboratory storage at room temperature (from 100% to <60% after 2 years), but they are apparently still orthodox in storage behavior. When stored at low moisture content and temperature (3 °C), seedlots have retained high viability for 10 to 12 years (Nord and Kadish 1974). Under natural conditions, jojoba seeds do not form a persistent seedbank; all seeds either germinate, lose viability, or are consumed within a year of production (Castellanos and Molina 1990).

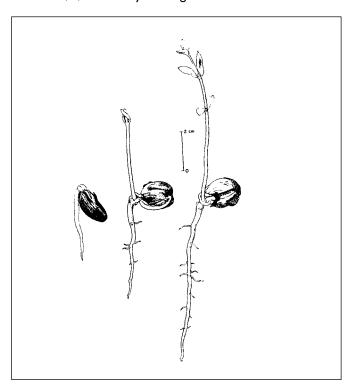
Germination. Jojoba seeds require no pretreatment and are usually readily germinable immediately after harvest (Nord and Kadish 1974; Rao and Iyengar 1982). They are protected from premature summer germination by a requirement for relatively cool temperatures—an optimum 15 to 23 °C (Nord and Kadish 1974), with no germination at 30/40 °C (Ismail 1988)—and slow germination rates. It takes 3 days for the first emergence of the radicle at 20/30 °C and 7 days at 10/20 °C) (Ismail 1988). Seedlots of large seeds germinated more quicky and to higher percentages than did lots of small seeds, suggesting that seed size is associated with germination polymorphism (Ismail 1988). This may function to reduce germination risk under field conditions by spreading out germination across rain events

(Castellanos and Molina 1990). Dormancy could be removed in most seeds by breaking the testa at the radicular end. Nord and Kadish (1974) reported that jojoba seeds could germinate at 5 to 10 °C but only after an 8-hour pretreatment at 20 °C. Germination is hypogeal (figure 2).

Nursery practice and field seeding. Jojoba may be direct-seeded if the plots are protected from seed predation and seedling grazing by rodents. The seeds should be planted in spring, when daytime soil temperatures are above 60 °C, at a depth of 2.5 to 5 cm (1 to 2 in) (Nord and Kadish 1974). Although mature plants can tolerate some freezing, the seedlings do not, perishing at temperatures below –2 °C.

Seedlings may also be readily be produced as container stock (Yermanos 1974). Seedlings emerge in 7 to 12 days at 60 to 75 °C. The plants may be held in 3.8-liter (1-gal) pots outdoors for 8 to 24 months. With the longer period, flowering takes place in the pots, making it possible to optimize sex ratios in plantation plantings. Another alternative is to establish plants from cuttings of known sex. Jojoba can be propagated from softwood stem cuttings taken in the spring or summer (Nord and Kadish 1974).

Figure 2—Simmondsia chinensis, jojoba: seedling development at 3, 7, and 14 days after germination.



References

Al-Ani HA, Strain BR, Mooney HA. 1972. The physiological ecology of diverse populations of the desert shrub Simmondsia chinensis. Journal of Ecology 60: 41–57.

Brooks WH. 1978. Jojoba—a North American desert shrub: its ecology, possible commercialization, and potential as an introduction into other arid regions. Journal of Arid Environments 1: 227–236.

Castellanos AE, Molina FE. 1990. Differential survivorship and establishment in Simmondsia chinensis (jojoba). Journal of Arid Environments 19: 65–76. Coates W, Yazici E. 1991. Pneumatic device for harvesting jojoba seeds.

Transactions of the ASAE 34: 2304–2308.

Dunstone R. 1990. Jojoba (Simmondsia chinensis). Plant Varieties Journal 3: 14–16.

Dunstone R. 1991. Jojoba (Simmondsia chinensis) variety: 'Wadi wadi'. Plant Varieties Journal 4: 19–20.

Foster KE, 1980. Environmental consequences of an industry based on harvesting the wild desert shrub jojoba. Bioscience 30: 255–258.

Ismail AMA. 1988. The ecological and agronomic role of seed polymorphism in Simmondsia chinensis. Journal of Arid Environments 14: 35–42.

Kumari A, Chikara J, Iyengar ERR. 1991. Variability in Simmondsia chinensis under semiarid conditions. Indian Journal of Genetics and Plant Breeding 51: 85–88.

Milthorpe PL. 1989. The potential of jojoba (*Simmondsia chinensis*) in New South Wales: 2. Some factors affecting yield. Australian Journal of Experimental Agriculture 29: 389–395.

Munz PA. 1974. A flora of southern California. Berkeley: University of California Press. 1086 p.

Muthana KD. 1981. Jojoba: an oil-yielding desert shrub. Indian Farming 31: 28–31

Niklas KJ, Buchmann SL. 1985. Aerodynamics of wind pollination in Simmondsia chinensis (Link) Scheider. American Journal of Botany 72: 530–539.

Nimir MN, Ali-Dinar HM. 1991. Jojoba, a new cash crop in marginal lands. Acta Horticulturae 270: 369–372.

Nord EC, Kadish A. 1974. Simmondsia chinensis (Link.) C. K. Schneid., jojoba. In: Schopmeyer CS, tech. coord. Seeds of woody plants in the United States. Agric. Handbk. 450. Washington, DC: USDA Forest Service: 774–776

Palzkill DA, Younes MH, Hogan L. 1989. AT-1310, AT-1487, and AT-3365: clonal jojoba germplasm for horticultural use. HortScience 24: 526–527. Rao PHV, Iyengar ERR. 1982. Studies in seed morphology and germination

in jojoba (Simmondsia chinensis Link). Current Science 51:516–518. Sherbrooke WC. 1976. Differential acceptance of toxic jojoba seed (Simmondsia chinensis) by four Sonoran Desert heteromyid rodents. Ecology 57:596–602.

Sherbrooke WC. 1977. First year seedling survival of jojoba (Simmondsia chinensis) in the Tucson Mountains, Arizona. Southwestern Naturalist 22: 225–234.

Yermanos DM. 1974. Agronomic survey of jojoba in California. Economic Botany 28: 161–174.

Yermanos DM. 1979. Jojoba: a crop whose time has come. California Agriculture 33: 4–11.

Solanaceae—Nightshade family

Solanum dulcamara L.bitter nightshade

John C. Zasada and John A. Crossley

Dr. Zasada retired from the USDA Forest Service's North Central Research Station; Dr. Crossley retired from the USDA Forest Service's Northeastern Forest Experiment Station

Growth habit, occurrence, and use. Bitter night-shade—Solanum dulcamara L., also known as European bittersweet—is a climbing perennial vine, somewhat woody at the base. It grows to a height of 1.8 to 3.6 m. It is native in Europe, northern Africa, and eastern Asia. In its natural range in Europe, it occurs on sites ranging from wet and shaded to dry and exposed. Its presence indicates a habitat in which the moisture regime may fluctuate from moist to waterlogged. It occurs on mineral to peat soils characterized by a high nitrogen supply and with a pH range of 4.8 to 7.9 (Pegtel 1985). Pegtel (1985) has briefly summarized many aspects of the species biology within its natural range.

Naturalized in North America, it is often found in moist thickets, from Nova Scotia to Minnesota, south to North Carolina and Missouri (Curtis 1959; Gleason 1958) and from Idaho to Washington and California (Crossley 1974). Bitter nightshade has been cultivated since 1561, chiefly for ornamental purposes, but is now often considered invasive. The fresh berries are poisonous to most humans and fatal to rabbits, but some birds and other wildlife eat them with impunity. Gunn and Gaffney (1974) state that any medicinal values are offset by the poisonous properties of the fruits and berries. Recommendations for medicinal use are only for external application; it has been used as an ingredient in ointments.

Leaves of the typical variety are minutely pubescent or nearly glabrous. Many plants from Nova Scotia to Ontario, however, have distinctly hairy leaves and branches. These plants have been segregated as the variety *villosissimum* Desv. (Gleason 1958). Mathe and Mathe (1973) found that plants from western and eastern European sources differ in their alkaloid chemistry, suggesting the presence of chemical taxa within the species.

Bitter nightshade is 1 of 1,200 species in the genus, most of which occur in the tropical and subtropical regions of both hemispheres (Crossley 1974). The genus contains economically important agricultural species—such as potato (*S. tuberosum* L.) and eggplant (*S. melongena* L.)—that have been domesticated through plant breeding and for which


there is a large amount of information available. (The tomato genus—*Lycopersicon*—is also a member of the Solanaceae.) The nightshade genus also contains a number of agricultural weed species that affect the production of crops such as sorghum, soybeans, and cotton, and for which there is a significant amount of information available on various aspects of seed biology (for example, Rogers and Ogg 1981). Some of the information may be useful for understanding the seed biology of bitter nightshade, but we did not review this information in detail. Seed characteristics of 42 economically important *Solanum* spp., including bitter nightshade, have been described (Gunn and Gaffney 1974).

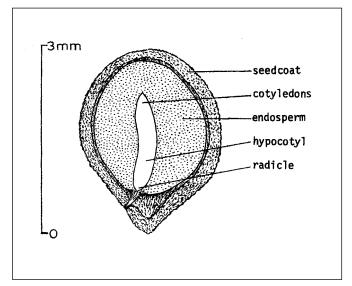
Flowering and fruiting. The violet flowers, which occur in long peduncled cymes, bloom from July to August. Bumble bee species—*Bombus* spp.—are important pollinators (Liu and others 1975). The ovoid to ellipsoid scarlet berries ripen from August to October.

The fruit is a juicy berry 8 to 11 mm in diameter that contains from 40 to 60 seeds. The seeds are 2 to 3 mm by 1.7 to 2.5 mm by 0.7 to 1 mm, strongly flattened, tannish pink, irregular disks, and dully glistening as if coated with fine sugar. The embryo is coiled within the seed (figure 1) (Gleason 1958; Gunn and Gaffney 1974). In cross-section, the embryo is seen as 4 small round structures within the endosperm; the presence of 2 or 3 sections of embryo in a cross-section of the seed is common in the genus (Gunn and Gaffney 1974). Good seedcrops are borne almost annually.

Collection of fruits; extraction and storage of seeds. Seeds may be collected from July to September by handpicking the ripe berries (Crossley 1974). The fruits may be rubbed through a 10-mesh (2-mm) soil screen, and the pulp and empty seeds floated off with water. Large-scale extraction can be done in a macerator. Parts of the fruit may adhere to the seed (Gunn and Gaffney 1974). Crossley (1974) found in 1 collection that there were about 700,00 seeds/kg (350,000/lb) and that, after careful cleaning, purity should be 99 to 100% and soundness from 92 to 99%. Seeds from genetically transformed plants had seed weights that

Figure 1—Solanum dulcamara, bitter nightshade: exterior view of seeds (**top**); longitudinal section through seed (**bottom**). A cross-section of the seed would intersect the coiled embryo 4 times. Longitudinal section based on Crossley (1974) and Gunn and Gaffney (1974).





were 40 to 70% of those of normal plants (Lee and Davey 1988).

Seeds have maintained high viability when stored in airtight containers for 1 year at either 2 to 3 °C or room temperature (20 °C). A moisture content of 6% has been satisfactory for storage periods of less than 1 year (Crossley 1974; Roberts and Lockett 1977). Information is lacking on viability after longer periods, but these seeds appear to be orthodox in storage behavior and should keep well as described above.

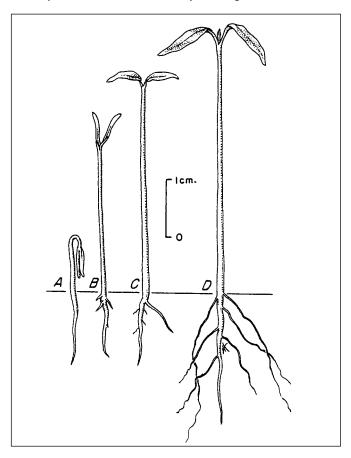
Germination. Freshly collected seeds have a high germination capacity with no pretreatment. Seeds germinate at constant temperatures of 30 to 35 °C, but the best germination occurs at alternating temperatures (Crossley 1974; Pegtel 1985; Roberts and Lockett 1977) (table 1). There are no official test prescriptions for bitter nightshade, but other species of nightshade tested at alternating temperatures of 20 and 30 °C (AOSA 1993). Stratification (4 to 5 °C) increases germination at constant temperatures but not at alternating temperatures. Germination of fresh and 1-year-old unstratified seeds at constant temperatures of 20 to 30 °C was greater than 95%; treatment with potassium nitrate improved germination at 30 °C but not at lower temperatures (Roberts and Lockett 1977). Pegtel (1985) found no effect of potassium nitrate on germination. Stratification did not significantly widen the range of constant temperatures at which seeds would germinate (Crossley 1974; Roberts and Lockett 1977; Pegtel 1985). Seeds appear to germinate well without light, however light requirements have not been studied in detail. Seeds will germinate completely in 5 to 6 months under field conditions when covered by 5 cm (2 in) of soil (Roberts and Lockett 1977). Seeds collected from plants growing in a variety of microclimatic conditions did not differ in their response to constant and alternating temperature conditions (Pegtel 1985). Germination is epigeal (figure 2).

| Storage | Stratification | Germinat | ion conditions* | Total |
|----------|----------------|----------|-----------------|-----------------|
| (months) | (days) | Days | Temp (°C) | germination (%) |
| 0 | 0 | ND | 20/30 | 95 |
| 3 | 0 | ND | 20/30 | 95 |
| 6 | 0 | ND | 20/30 | 95 |
| 0 | 0 | ND | 25 | 5 |
| 1 | 1 | ND | 25 | 80 |
| 3 | 3 | ND | 25 | 85 |
| 6 | 6 | ND | 25 | 75 |
| 0 | 0 | ND | 15 | 0 |
| 1 | 1 | ND | 15 | 5 |
| 3 | 3 | ND | 15 | 30 |
| 6 | 6 | ND | 15 | 65 |

Source: Roberts and Luckett (1977).

^{*} ND = exposed to natural daylight for short periods but no light in germination incubators; 20/30 = 16 hours at low temp and 8 hours at high temp (10/25 °C and 10/30 °C were also used but they made little difference).

Figure 2—Solanum dulcamara, bitter nightshade: seedling development at 1, 2, 6, and 12 days after germination.



Nursery practice. It is suggested that seeds be sown in the fall if untreated or if stratified, sown in the spring and covered with about 0.3 cm (0.1 in) of soil. Seeds mixed thoroughly in the surface 7.5 cm (3 in) of soil in September-October and kept under field conditions (in Great Britain) began to emerge in late March; 6, 41, and 2% of seedlings appeared in March, April, and May, respectively. Forty-nine percent of the seeds planted produced germinants; 95% of seeds germinated in laboratory tests (Roberts and Lockett 1977). In other nightshade species, maximum seedling emergence occurred when seeds were covered by 1 to 2.5 cm (0.4 to 1.0 in) of soil (Boyd 1981). Root or stem cuttings can be used for vegetative propagation (Crossley 1974).

References

AOSA [Association of Official Seed Analysts], 1993. Rules for testing seeds. Journal of Seed Technology 16(3): 1-113

Boyd JW. 1981. Effects of certain environmental factors on the growth and development of silverleaf nightshade (Solanum eleagnifolium). Dissertation Abstracts International [B] 42(9): 3513–3514.

Crossley JA. 1974. Solanum dulcamara L., bitter nightshade. In: Schopmeyer CS, tech. coord. Seeds of woody plants in the United States. Agric. Handbk. 450. Washington, DC: USDA Forest Service: 777-778.

Curtis JT. 1959. The vegetation of Wisconsin. Madison: University of

Wisconsin, 657 p.
Wisconsin, 657 p.
Son HA, 1958. The new Britton and Brown illustrated flora of the Gleason HA, 1958. northeastern United States and adjacent Canada. New York: New York Botanical Garden

Gunn CR, Gaffney FB. 1974. Seed characteristics of 42 economically important species of Solanaceae in the United States. Tech. Bull. 1471. Washington, DC: USDA. 34 p.

Lee JY, Davey MR. 1988. Morphological variation of Solanum dulcamara plants transformed with Ri plastids [abstract]. Research Report of the Office of Rural Development (Korea) [Biotechnology] 30(3): 21–27.

Liu HJ, Macfarlane RP, Pengelly DH. 1975. Relationships between flowering plants and four species of Bombus (Hymenoptera: Apidae) in southern Ontario [abstract]. Canadian Entomologist 107: 577–588. Mathe I, Mathe I Jr. 1973. Data to the European area of the chemical taxa

of Solanum dulcamara L. [abstract]. Acta Botanica Academiae Scientiarum Hungaricae 19(1/4): 441-451.

Pegtel DM. 1985. Germination in populations of Solanum dulcamara L. from contrasting habitats. New Phytologist 100(4): 671–679. Roberts HA, Lockett PM. 1977. Temperature requirements for germination

of dry-stored, cold-stored and buried seeds of Solanum dulcamara L. New Phytologist 79(3): 505-510.

Rogers BS, Ogg AĞ Jr. 1981. Biology of weeds in the Solanum nigrum complex (Solanum section Solanum) in North America [abstract]. Agric. Rev. Manual (West. Ser.) ARM-W-23. Washington, DC: USDA Science and Education Administration. 30 p.

Fabaceae—Pea family

Sophora L. sophora

Kristina F. Connor

Dr. Connor is a plant physiologist at the USDA Forest Service's Southern Research Station, Auburn University, Alabama

Growth habit, occurrence and use. There are 50 to 70 woody and herbaceous species of the sophora genus found in the warm temperate and tropical regions of the world (Little 1979). Of the species found in the United States, 2 are discussed in detail here.

Mescalbean (also known as frijolito and Texas mountain-laurel)—Sophora secundiflora (Ortega) Lag. ex DC. is a small tree of western Texas, New Mexico, and northern Mexico (Little 1976; Ruter and Ingram 1990). Mamane-Sophora chrysophylla (Salisb.) Seem.—is found in the forests of Hawaii. Mescalbean is a favored tree for landscaping in areas with alkaline soils and moderate drought (Ruter and Ingram 1990). Its seeds reportedly have hallucinogenic properties (Murakoshi and others 1986) and contain many alkaloids (Hatfield and others 1977; Izaddoost 1975; Keller 1975; Keller and others 1976). Vines (1960) lists 2 other southwestern species: silverbush (Sophora tomentosa L.), an evergreen shrub, and Texas sophora (Sophora affinis Torr. & Gray), a small tree. The Japanese pagoda tree (or Chinese scholar tree) (S. japonica L.) is planted in the United States as an ornamental (LHBH 1976; Wasson 2001).

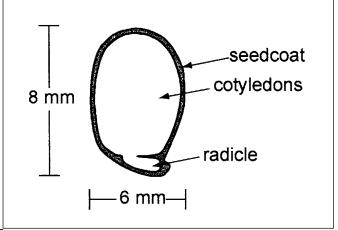
Figure I—Sophora secundifolia, mescalbean: seed.



Flowering and fruiting. The fragrant violet flowers of mescalbean appear in terminal clusters 5 to 12 cm in length during March and April. Fruits mature in September as brown pubescent legumes (pods) 2.5 to 13 cm long, usually containing 3 or 4 red globose seeds that are about 12 mm long (figures 1 and 2) (Vines 1960). Mamane racemes are 5 cm in length and golden yellow in color. The legumes are 10 to 15 cm long, and contain 4 to 8 flattened, yellow seeds that are about 8 mm long (Little and Skolmen 1989). Wagner and others (1989) describes the seeds as brown to grayish black.

Storage and germination. There are no long-term storage data on sophora seeds, but they are probably orthodox in storage behavior. Fresh mescalbeans and seeds stored for 1 year at 20 °C successfully germinated when given an acid pretreatment (Ruter and Ingram 1990). Germination rate was best in seeds soaked for 120 minutes in concentrated sulfuric acid. Pretreatment in hot water was unsuccessful. Wang (1991) reported that germination of red, untreated fresh and untreated 1-year-stored seeds was 50 and 8%, respectively. Treating fresh seeds with undiluted (93%) sul-

Figure 2—*Sophora*, sophora: longitudinal section through a seed.



furic acid for 10 minutes and stored seeds for 60 minutes increased germination to 80 and 70%, respectively, and reduced germination time to within 14 days. Highest germination values were obtained by drilling a small hole in the seedcoat (>83%). There were also differences in germination between the red seeds and those with a light yellow seedcoat which were harvested 10 days earlier. Untreated red seeds reached maximum germination (99%) within 24 days of sowing, whereas untreated yellow seeds reached maximum germination (93%) within 14 days.

Nursery practice. Field tests of mamane seeds showed that seeds that were pretreated either by sanding or by soaking in sulfuric acid and then were sown in the spring at a depth of 3.8 or 6.4 cm $(1^{1}/_{2} \text{ to } 2^{1}/_{2} \text{ in})$ had the highest percentage emergence and 1-year survival rates (Scowcroft 1981). Of the 2 treatments, spring survival was significantly lower for acid pretreated seeds than for untreated seeds, but sowing depth had no effect. However, mortality was thought to be due to low rainfall and extreme soil surface tempera-

References

- Hatfield GM, Valdes LII, Keller WI, Merrill WL, Jones VH. 1977. An investigation of Sophora secundiflora seeds (mescalbeans). Lloydia 40(4): 374-383 [Horticultural Abstracts 1973+].
- Izaddoost M. 1975. Alkaloid chemotaxonomy of the genus Sophora. Phytochemistry 14(1): 203-204 [Horticultural Abstracts 1973+].
- Keller WJ. 1975. Alkaloids from Sophora secundiflora. Phytochemistry 14(10): 2305-2306 [Herbage Abstracts 1973+].
- Keller WJ, Hatfield GM, Valdes LJ. 1976. Isolation of Iupinine and DELTA 5dehydrolupanine from Sophora secundiflora. Lloydia 39(6): 472 [Horticultural Abstracts 1973+].
- LHBH [Liberty Hyde Bailey Hortorium], 1975. Hortus third: a concise dictionary of plants cultivated in the United States. New York: Macmillan. 1290 p.
- Little EL Jr. 1979. Checklist of United States trees (native and naturalized). Agric. Handbk. 541. Washington, DC: USDA Forest Service. 375 p.
- Little EL Jr., Skolmen RG. 1989. Common forest trees of Hawaii (native and introduced). Agric. Handbk. 679. Washington, DC: USDA Forest Service. 321 p.

- Murakoshi I, Kubo H, Ikram M, Israr M, Shafi N, Ohmiya S, Otomasu H. 1986. (+)-I I-oxocytisine, a lupin alkaloid from leaves of Sophora secundiflora. Phytochemistry 25(8): 2000-2002 [Horticultural Abstracts 56: 9115;
- Ruter JM, Ingram DL. 1990. Effect of scarification on germination of Sophora secundiflora seeds. Combined Proceedings of the International Plant Propagators' Society 40: 423-426 [Horticultural Abstracts 62: 7585; 1992
- Scowcroft PG. 1981. Regeneration of mamane: effects of seedcoat treatment and sowing depth. Forest Science 27(4): 771-779.
- Vines RA. 1960. Trees, shrubs and woody vines of the Southwest. Austin: University of Texas Press. 1104 p.
- Wagner WL, Herbst DR, Sohmer SH. 1990. The manual of flowering plants of Hawaii. Honolulu: University of Hawaii Press and Bishop Museum Press. 1853 p.
- Wang YT. 1991. Enhanced germination of Sophora secundiflora seeds. Subtropical Plant Science 44: 37–39 [Seed Abstracts 15: 3304; 1992].
- Young JA, Young CG. 1992. Seeds of woody plants in North America. Portland, ŌR: Dioscorides Press. 407 p.

Rosaceae—Rose family

Sorbaria sorbifolia (L.) A. Braun

false spirea

Paul O. Rudolf and Peyton Owston

Dr. Rudolf (deceased) retired from the USDA Forest Service's North Central Forest and Range Experimental Station; Dr. Owston retired from the USDA Forest Service's Pacific Northwest Research Station

Synonyms. *Spiraea sorbifolia* L., *Schizonotus sorbifolius* (L.) Lindl.

Other common names. Ural false spirea.

Growth habit, occurrence, and use. False spirea—
Sorbaria sorbifolia (L.) A. Braun—is native to northern Asia from the Urals to Kamchatka, Sakhalin, and Japan. It is a deciduous shrub from 1 to 3 m tall, usually grown as an ornamental for its bright-green foliage and conspicuous panicles of white flowers (Krüssmann 1960; LHBH 1976; Rehder 1940; Schnelle 1990); the species has been planted for watershed protection and wildlife habitat. It is 1 of about 8 species native to northern and eastern Asia (Rehder 1940; Rosendahl 1955). False spirea often escapes from cultivation in the eastern United States.

Flowering and fruiting. The shiny, white, bisexual flowers bloom in May, June, and July in the northern United States (Rehder 1940; Rosendahl 1955). The fruits are small shiny follicles that ripen in August in Minnesota (Rehder 1940; Rosendahl 1955; Rudolf 1974). Good seedcrops are borne almost every year (Rudolf 1974). Seeds are small and fusiform (figures 1 and 2).

Collection, cleaning, and storage. The ripe fruits should be picked from the bushes by hand and separated from the panicles. The fruits may be kneaded in a bag or rubbed to break them up and then fanned carefully to separate the seeds from the debris. Rudolf (1974) reported that there were about 416,750 dried follicles/kg (189,000/lb) and about 1,667,000 seeds/kg (756,000/lb). No data on seed purity or soundness are available. Seeds may be stored dry in sealed containers at 1 to 5 °C if they are to be held longer than overwinter. Duration of viability under these conditions is not known, but the seeds appear to be orthodox in storage behavior, making a long duration probable.

Figure I—Sorbaria sorbifolia, false spirea: seeds.

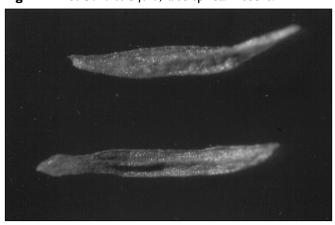
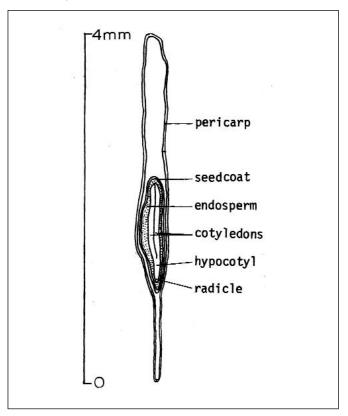


Figure 2—Sorbaria sorbifolia, false spirea: longitudinal section through a seed.



Germination. Apparently, some of the seeds have internal dormancy and it is suggested that they be stratified in a moist medium for 30 to 60 days at 1 to 5 °C. Germination test data are unavailable, but it is suggested that tests be made in germinators or sand flats, using pretreated seeds at a temperature of about 20 °C (night) to 30 (day) °C for 40 days. Seeds should be sown immediately after collection in the late summer or stratified seeds used in the spring (Swingle 1939). The seeds should be covered only lightly with soil (LHBH 1976).

References

- Krüssmann G. 1960. Handbuch der Laubgehölze [in German]. 2 vols. Berlin: Parey. 495 and 608 p.
- LHBH [Liberty Hyde Bailey Hortorium]. 1976. Hortus third: a concise dictionary of plants cultivated in the United States and Canada. New York: Macmillan, 1290 p.
- Rehder A. 1940. Manual of cultivated trees and shrubs hardy in North America. 2nd ed. New York: Macmillan. 996 p.
- Rosendahl CO. 1955. Trees and shrubs of the upper Midwest, Minneapolis: University of Minnesota Press. 411 p. Rudolf PO. 1974. Sorbaria sorbifolia, Ural false spirea. In: Schopmeyer CS,
- tech. coord. Seeds of woody plants in the United States. Agric. Handbk. 450. Washington, DC: USDÁ Forest Service: 779. Schnelle MA. 1990. Sorbaria sorbifolia, Ural false spirea. American
- Nurseryman 171 (June 1): 122.
- Swingle CF, comp. 1939. Seed propagation of trees, shrubs, and forbs for conservation planting. SCS-TP-27. Washington, DC: USDA Soil Conservation Service. 198 p.

Rosaceae—Rose family

Sorbus L. mountain-ash

William I. Stein

Dr. Stein is a forest ecologist emeritus at the USDA Forest Service's Pacific Northwest Research Station, Corvallis, Oregon

Growth habit, occurrence, and uses. The mountainash genus - Sorbus - includes 80 to 100 species of deciduous trees and shrubs that are distributed in the Northern Hemisphere (Chalupa 1992; Little 1979). Mountain-ash, like other genera in the Rosaceae, is a plastic genus comprised of poorly defined taxa that show extensive introgression where their ranges meet or overlap (Calder and Taylor 1968; McAllister 1985). Geographic races probably have developed, especially in European mountain-ash, as evidenced by its wide range and its several forms and varieties. Hybrids are common among species of mountain-ash, yet the seeds of several species are produced asexually and the resulting progeny are always true to the parent (McAllister 1985; Wright 1981). Hybrids between species of mountain-ash and chokeberry (Aronia) or serviceberry (Amelanchier) also occur (Rehder 1940).

In growth form, the various species of mountain-ash range from low shrubs to medium-sized trees. Many tend to be multiple-stemmed. Four tree and 3 shrub species are native to North America. A species native to Eurasia, European mountain-ash, has been most widely planted and has become naturalized in parts of the United States and Canada (Calder and Taylor 1968; Little 1979; Viereck and Little 1972). The 5 species listed in table 1 are widely distributed and may be found from low to alpine elevations and ecosystems.

Graceful foliage, showy flowers, brightly colored fruits, hardiness, and a choice of sizes make mountain-ash species especially desirable for ornamental plantings (Wright 1981). The fruits are an important food for birds and rodents (Englund 1993; Van Dersal 1938) and those of some species are consumed by humans, either directly or in preserves and

| Scientific name & synonym(s) | Common name(s) | Occurrence |
|--|---|---|
| S. americana Marsh. Pyrus americana DC. | American mountain-ash, mountain-ash, small-fruited mountain-ash | Newfoundland W to Manitoba, S to E Tennessee, N Georgia, & N South Carolina |
| S. aucuparia L. Pyrus aucuparia (L.) Gaertn. | European mountain-ash, rowan-tree, rowan | Native of Eurasia; widely cultivated & naturalized across S Canada & N US, including California & SE Alaska |
| S. decora (Sarg.) Schneid. Pyrus americana DC. var. decora Sarg. S. americana var. decora (Sarg.) Sarg Pyrus decora (Sarg.) Hyland | showy mountain-ash, mountain-ash, large-fruited mountain-ash | S Greenland to W Ontario, S to NE Iowa, & E to New York |
| S. scopulina Greene S. cascadensis G.N. Jones Pyrus scopulina (Greene) Longyear S. andersonii G.N. Jones | Greene mountain-ash, western mountain-ash | NW Alaska S & E to Saskatchewan, South Dakota, & New Mexico to central California |
| S. sitchensis M. Roemer S. californica Greene Pyrus sitchensis (Roem.) Piper S. cascadensis G.N. Jones | Sitka mountain-ash, Pacific mountain-ash, western mountain-ash, California mountain-ash | Yukon to S Alaska S to central California & W Nevada; N to Idaho, W Montana, & Alberta |

alcoholic beverages (Chalupa 1992; Pojar and Mackinnon 1994). The foliage and twigs are important browse for deer (Odocoileus spp.) and moose (Alces americana) and to a lesser extent, for domestic livestock (Van Dersal 1938). The wood of European mountain-ash is hard and tough and is used for production of household utensils and tool handles (Chalupa 1992); this species tolerates atmospheric pollution and is used to reforest areas where such conditions exist (Chalupa 1992).

Flowering and fruiting. The creamy white, complete flowers of mountain-ash are borne in large flattened clusters. Flowering occurs during mid-spring to mid-summer, depending on species and location (table 2). Kronenberg (1994) determined that European mountain-ash flowers in Europe after first fulfilling a 750-hour cold requirement under 7 °C and then a sum of 160 degree-days (with 6 °C as the base temperature) in a period when mean day temperatures are above 6 °C.


Fruits ripen from July to November (table 2). The showy fruits are scarlet to bright red when ripe (table 3). Fruits are fleshy, 2- to 5-celled, berrylike pomes (figure 1) with each cell containing 1 or 2 small, brown seeds (figures 2 and 3). Fruits may remain attached until late winter and are thus available for birds during critical forage periods. Seeds are chiefly dispersed by birds.

European mountain ash begins bearing seeds at about 15

years of age, and good seedcrops occur almost annually (Harris and Stein 1974). Mountain-ash seeds are subject to attack by several species of chalcidid flies (Chalcididae) (Rohwer 1913), and the fruits are damaged by a fungus and a bacterium (Chalupa 1992).

Collection, extraction, and storage. Fruits should be picked, shaken, or raked from the trees or shrubs as soon as

Figure I—Sorbus decora, showy mountain-ash: a cluster of fruits, which are vermillion red when ripe.



| Table 2—Sorbus, | mountain-ash: phenology | of flowering and fruiting | |
|-----------------|-------------------------|---------------------------|-----------------|
| Species | Flowering | Fruit ripening | Seed dispersal |
| S. americana | May–July | Aug-Oct | Aug-Mar |
| S. aucuparia | May–July | Aug-Oct | Aug- winter |
| S. decora | May-July | Aug-Nov | Aug-Mar |
| S. scopulina | May-July | July | July-Dec |
| S. sitchensis | June-Aug | Aug-Oct | Aug-late winter |

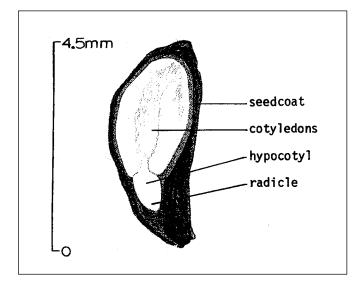
Sources: Fernald (1950), Harris and Stein (1974), Hitchcock and others (1961), Miller and others (1948). Rehder (1940), Rosendahl (1955), Van Dersal (1938), Viereck and Little (1972).

| Species | Growth habit | Height at maturity (m) | Fruit diameter (mm) | Color of ripe fruit |
|---------------|---------------|---------------------------|------------------------|----------------------|
| S. americana | Shrub or tree | 4–10 | 4–6 | Bright red |
| S. aucuparia | Tree | 5–20 | 8–10 | Scarlet-bright red |
| S. decora | Shrub or tree | 6–12 | 8–12 | Vermillion red |
| S. scopulina | Shrub or tree | I–6 | 8–10 | Orange-bright red |
| S. sitchensis | Shrub or tree | I–6 | 10–12 | Red with bluish cast |

Figure 2—Sorbus, mountain-ash: two seeds of *S. americana*, American mountain-ash (**left**) and one of *S. sitchensis*, Sitka mountain-ash (**right**).



Figure 3—Sorbus aucuparia, European mountain-ash: long-gitudinal section through a seed, showing large cotyledons.



they are ripe to prevent losses to birds and other foragers. They may be picked slightly immature (Shoemaker and Hargrave 1936) but they then require after-ripening. One suggested method is to pile immature fruits in heaps and allow them to decompose for about 2 months before seeds are removed (NBV 1946). Collected fruits should be transported and stored in cool, aerated conditions to minimize molding and fermentation.

Prompt extraction of seeds from ripe mountain-ash fruits is recommended for best results (Flemion 1931; Heit 1967a); however, extended storage of fruits at low temperature before cleaning resulted in good germination of seeds in comparison tests of European mountain-ash (Flemion 1931) or white mountain-ash (*S. glabrescens* Cardot.) (Taylor and Gerrie 1987). The fruits can be macerated by hand or by mechanical methods available for fleshy fruits (Stein and

others 1974), taking care not to cause physical damage. Seeds can be separated from wet pulp by flotation, skimming, or screening; dried; and then fanned to remove debris and empty seeds. In an alternate process, the fruits can be pressed, the matted pulp broken up, and dried pulp and seeds sown together, or the seeds can be separated out by a blower. The weight of cleaned seeds varies less among species in North America than among lots within the same species (table 4.)

Cleaned seeds of mountain-ash retain viability for an extended period if dried to a low moisture content and stored dry in cold, cool, or moderate temperatures. The length of time that seeds remain viable under different storage conditions has not been adequately determined. Seeds of American mountain-ash stored in a tightly closed metal container at -1 to 10 °C lost no viability in 8 years (USDA FS 1948). Seeds or intact fruits of European mountain-ash stored at temperatures ranging from -8 °C to room temperature in sealed or unsealed storage retained high viability for 1 to 2 years, but viability was much reduced at humidity levels above 25% or temperatures of 25 °C (Flemion 1931). Seeds can be stored over-winter under stratification conditions in outdoor pits or flats (Flemion 1931; Shoemaker and Hargrave 1936). Seeds of European mountain-ash retained some viability for 5 years when fruits were buried in the mor layer (acid humus in cold, wet soils) in northern Sweden (Granstrom 1987).

Low-temperature storage of cleaned mountain-ash seeds in sealed containers at 6 to 8% moisture content has been recommended (Heit 1967b). Considering their performance after storage under various conditions, seeds of this genus are likely to store well for extended periods under conditions best for many tree species—at low moisture content in closed containers at subfreezing temperatures.

Pregermination treatments and germination tests.

Fresh mountain-ash seeds will not germinate readily; they require lengthy after-ripening, including cold stratification (Barclay and Crawford 1984; Flemion 1931; Taylor and Gerrie 1987; Zentsch 1970). The stratification requirements for European mountain-ash seeds vary somewhat by tree and year (Zentsch 1970). Seeds of this species require less cold stratification at 1 °C if they are first stored dry at room temperature for 6 months (Flemion 1931). They will enter into secondary dormancy if subjected to warm germination conditions when incompletely stratified or if stored dry after cold, moist stratification (Flemion 1931). To shorten the stratification period, Zentsch (1970) tested warm stratification at 20 °C for 1 to 6 months before cold stratification and germination at 3 °C; warm stratification generally prolonged

S. decora

S. sitchensis†

| | Fruit | :wt/ | Seed | yield/ | | Cleaned se | eds | | |
|---------------|-------|-------|---------|--------------|-----------------|-----------------|---------|---------|---------|
| | fruit | vol | fruit | vol | Ra | nge | Aver | age | |
| Species | kg/hl | lb/bu | kg/hl | lb/bu | /kg | / b | /kg | /b | Samples |
| S. americana | _ | _ | 1.3–2.6 | I – 2 | 183,000–521,000 | 83,000–236,300 | 319,400 | 144,900 | 9 |
| S. aucubaria* | _ | _ | _ | _ | 229,300-374,800 | 104,000-170,000 | 286,200 | 129,800 | 10 |

146,400-385,000

Sources: Harris and Stein (1974), King (1947), McKeever (1938), Mirov and Kraebel (1939), Swingle (1939), Van Dersal (1938).

40

52

1.3

the total time required, but did not improve the high total germination. Lenartowicz (1988) reached a similar conclusion but recommended that European mountain-ash seeds be stratified at 20 °C for 6 weeks and then germinated at 3 °C to gain the benefits of a shortened period during which most germination occurs. Mechanical or chemical scarification of the seeds has not shortened the stratification or germination period (Flemion 1931; Harris and Hilton and others 1965; Stein 1974) but sulfuric acid treatment increased total germination in one instance (Hilton and others 1965).

The standard germination test procedure for mountainash species requires pre-chilling the seeds for 4 months at 3 to 5 °C followed by germination for 28 days at alternating temperatures of 20 and 30 °C (ISTA 1996). It is noteworthy that the highest germination (90% or higher) for mountainash seeds was obtained in various lengthy comparison tests at markedly lower germination temperatures than those prescribed in the standard test—at 1 to 3 °C (table 5). In fact, the same substrate and temperature were used during many tests for both stratification and germination. Given enough time, seeds of American and European mountain-ashes completed germination under moist low-temperature conditions (Flemion 1931; Harris and Stein 1974; Lenartowicz 1988; Zentsch 1970), a capability also demonstrated by other species of mountain-ash (Nikolaeva 1967).

Review of the methods employed and results obtained in comparison studies leads to the conclusion that the standard germination test for mountain-ash needs a firmer foundation. Hints among published results point to 2 aspects that deserve further investigation—after-ripening and germination temperature. After-ripening requirements may vary, depending on when and where fruits are collected, as indicated by collections made over an altitudinal gradient (Barclay and Crawford 1984). As early as 1931, Flemion reported that dry storage at room temperature shortened the time needed for cold stratification and that germination tem-

peratures above 20 °C caused secondary dormancy. Warm stratification at 20 °C (Lenartowicz 1988; Zentsch 1970) may be too high and moist conditions may not be necessary. Likewise, germination at alternating 20 and 30 °C may approach or cause secondary dormancy; lower germination temperatures may prove more satisfactory as indicated by Taylor and Gerrie (1987) for white mountain-ash.

280,400

290,800

66,400-174,600

127,200

131,900

8

Viability of mountain-ash seeds is most easily and rapidly determined by a tetrazolium (TZ) test on excised embryos. It is the first choice among methods recognized by the International Seed Testing Association (ISTA 1996). Preparation and evaluation procedures to use are listed in the TZ testing handbook (AOSA 2000). Test procedures include soaking the seeds in water for 6 hours or more at 20 °C, exposing or excising the embryos, then soaking them in a 1% TZ solution for 18 to 24 hours at 30 to 35 °C, and evaluating the resulting staining. A fully viable embryo is uniformly stained red to pink, with even borders and shape. Growing excised embryos is a slightly longer yet also a quick means of determining seed viability. The excised embryos are incubated at 20 °C for about 6 days and their development evaluated. Those that retain their freshly excised appearance or whose cotyledons have enlarged and become deep green are viable; those that deteriorate or turn pale yellow-green are not (Flemion 1938; Heit 1955). Comparable estimates of the viability of mountain-ash seeds have been obtained by these 2 quick tests (Hilton and others 1965), but viability values determined by such tests are often higher than that obtained by germination test (Flemion 1938).

Nursery practice. Mountain-ash species can be propagated from seeds, cuttings, suckers, grafts, and small plant parts. Reproduction from seeds is most common but other methods also serve production objectives.

Untreated mountain-ash seeds can be sown in late summer and early fall or pretreated seeds can be sown in the fol-

^{*} Data represent seeds only from North American sources.

[†] The number of dry fruits in one sample was 13,690/kg (6,210/lb) (Mirov and Kraebel 1939).

Table 5—Sorbus, mountain-ash: stratification and germination test conditions and results*

| | St | tratificatio | n† | Germin | ation test | | | Total | |
|---------------|--------|--------------|-------------|--------|------------|-------|---------|-----------|---------|
| | | Temp | Moist | Temp | | Germi | ination | germinati | on |
| Species | Days | (°C) | medium | (°C) | Days | (%) | Days | (%) | Samples |
| S. americana | 60 | 5 | Sand | 20–30 | 14 | 13 | 8 | 13 | 4 |
| | 90 | 5 | Sand | 10 | 60 | 11 | 22 | 12 | 4 |
| | CSG | 5 | _ | 5 | 150 | 15 | 132 | 16‡ | 4 |
| S. aucuparia | CSG | I | Peat moss | I | 127 | 70 | 99 | 94 | 1 |
| , | CSG | ı | Peat moss | 1 | 82 | 69 | 61 | 96 | 1 |
| | CSG | ı | Peat moss | 1 | 120 | 58 | 90 | 93 | 6 |
| | CSG | 1 | Peat moss | 1 | 120 | 57 | 90 | 90 | 4 |
| | 120 | 2 | Paper | 20 | _ | 68 | 90 | 76 | 1 |
| | CSG | 3 | Sand | 3 | 150-210 | _ | _ | 95+ | 26 |
| | 30-180 | 20 | Sand | 3 | 150-210 | _ | _ | 90+ | 52 |
| | CSG | 3 | Peat & sand | 3 | 560 | 60 | 420 | 88 | 1 |
| | 70 | 20 | Peat & sand | 3 | 350 | 86 | 300 | 93 | 1 |
| | 126 | 2 | Peat | 20 | 42 | _ | _ | 30 | 3 |
| S. decora | _ | _ | _ | 20-30 | 60 | _ | _ | 10 | 4 |
| S. scopulina | 115 | 3–5 | Peat-verm | 20 | 38 | 61 | 17 | 61 | 1 |
| S. sitchensis | 90§ | 3 | Paper | 20-30 | 53 | 30 | 10 | 30 | I |
| | 12Ŏ | 0 | <u> </u> | _ | 50 | _ | _ | 21 | 1 |
| | 140 | 5 | Sand | 21 | 17 | 15 | 11 | 15 | 1 |

Sources: Barclay and Crawford (1984), Flemion (1931), Harris and Stein (1974), Hilton and others (1965), Lenartowicz (1988), McKeever (1938), Mirov and Kraebel (1939), Trindle (1996), Zentsch (1970).

CSG = stratification and germination as a continuum under the same conditions; verm = vermiculite.

lowing spring for production of seedlings in the same growing season. Fall-sowing involves the following considerations: (1) sowing should perhaps be done as early as midsummer, because some seedlots or species benefit from moist warm conditioning prior to the moist chilling that is supplied by winter weather (Heit 1968); (2) the seeds are subject to predation by rodents, insects, and birds for a long time and may need protection; and (3) stored seeds must be available because time for after-ripening may not be sufficient for freshly collected seeds. Sowing outdoors in late winter or spring requires use of cold-stratified seeds or sowing early enough that natural cold stratification can still occur. Cold stratification at or near 1 °C for 60 to 120 days is needed for best results (Barclay and Crawford 1984; Flemion 1931; Hilton and others 1965; Taylor and Gerrie 1987). If seeds are sown late or are not sufficiently preconditioned, or conditions are too warm, germination will be delayed until the second or even third year (Fabricius 1931; Flemion 1931; Harris and Stein 1974). Mountain-ash seedlings can also be container-grown in greenhouses where good germination and growth conditions are readily maintained (McDonald 1989).

Cleaned seeds can be sown in drills; berries or dried macerated pulp with seeds must necessarily be broadcast. When seeds are sown without removal from berries or pulp, germination is slower and generally not as satisfactory (Fabricius 1931; Flemion 1931; Heit 1967a). Seeds should be lightly covered with sand, sawdust, sandy soil, or peat moss and the beds mulched heavily with pine needles, peat moss, wood chips, straw, or hardwood leaves to protect them from exposure and freezing (Heit 1967a). Late fall- or winter-sowing of untreated seeds in board-covered but unmulched coldframes and on snow has also produced satisfactory results (Fabricius 1931; Flemion 1931). Germination is epigeal (figure 4).

Cuttings of several mountain-ash species taken in early summer rooted readily and quickly developed into sturdy plants (McAllister 1985). Micropropagation of European mountain-ash has been successful by grafting, softwood cuttings, and in vitro culture (Chalupa 1992). Trees produced by shoot tip and axillary bud culture have been planted, survived well, and grew at about the same rate as trees grown from seeds—3.5 to 4 m (11 to 13 ft) in 5 years (Chalupa 1992). Tree production from excised embryos also appears feasible.

^{*} Only the better test results for each species are listed.

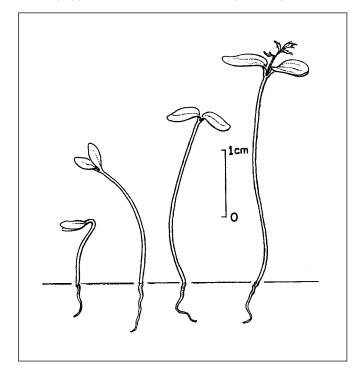
 $[\]ensuremath{\dagger}$ Stratification in moist sand, peat moss, soil, or petri dish.

[‡] Reached 33% germination in 330 days (USDA FS 1948).

[§] Ten-minute soak in H₂SO₄ before stratification.

Mountain-ash seedlings are hardy and not very susceptible to insects or disease; however, they are subject to nipping by deer and moose (Fabricius 1931; Van Dersal 1938). For field planting, 1+1 transplants are best, but 2+0 seedlings are also suitable (Harris and Stein 1974).

Figure 4—Sorbus americana, American mountain-ash: seedling appearance at 1, 3, 7, and 24 days after germination



References

AOSA [Association of Official Seed Analysts]. 2000. Tetrazolium testing handbook. Lincoln, NE: Association of Official Seed Analysts. 21+ p. Barclay AM, Crawford RMM. 1984. Seedling emergence in the rowan (Sorbus aucuparia) from an altitudinal gradient. Journal of Ecology 72(2):

627-636.

Calder JA, Taylor RL. 1968. Flora of the Queen Charlotte Islands: 1. Systematics of the vascular plants. Monogr. 4, Pt. 1. Ottawa: Canada Department of Agriculture, Research Branch. 659 p.

Chalupa V. 1992. Micropropagation of European mountain ash (Sorbus aucuparia L.) and wild service tree (Sorbus torminalis (L.) Cr.). In: Bajaj YPS, ed. High-tech and micropropagation II. Volume 18, Biotechnology in Agriculture and Forestry, Berlin: Springer-Verlag: 211–226.

Fruit removal in Viburnum species: copious seed predation Englund R. 1993. and sporadic massive seed dispersal in a temperate shrub. Oikos 67(3): 503-510.

Fabricius L. 1931. Die Samenkeimung von Sorbus aucuparia L. Forstwissenschaftliches Zentralblatt 53: 413-418.

Fernald ML, 1950. Gray's manual of botany. 8th ed. New York: American Book Co. 1632 p.

Flemion F. 1931. After-ripening, germination, and vitality of seeds of Sorbus aucuparia L. Contributions from the Boyce Thompson Institute 3: 413-439.

Flemion F. 1938. A rapid method for determining the viability of dormant seeds. Contributions from Boyce Thompson Institute 9: 339-351.

Granstrom A. 1987. Seed viability of fourteen species during five years of storage in a forest soil. Journal of Ecology 75(2): 321-331.

Harris AS, Stein WI. 1974. Sorbus L., mountain-ash. In: Schopmeyer CS, tech. coord. Seeds of woody plants in the United States. Agric. Handbk. 450. Washington, DC: USDA Forest Service: 780-784.

Heit CE. 1955. The excised embryo method for testing germination quality of dormant seed. Proceedings of the Association of Official Seed Analysts 45: 108-117.

Heit CE. 1967a. Propagation from seed: 8. Fall planting of fruit and hardwood seeds. American Nurseryman 126(4): 12-13, 85-90.

Heit CE. 1967b. Propagation from seed: 11. Storage of deciduous tree and shrub seeds. American Nurseryman 126(10): 12-13, 86-94.

Heit CE. 1968. Propagation from seed: 15. Fall planting of shrub seeds for successful seedling production. American Nurseryman 128(4): 8-10, 70-80.

Hilton RJ, Jaswal AS, Teskey BJE, Barabas B. 1965. Rest period studies on seeds of Amelanchier, Prunus, and Sorbus. Canadian Journal of Plant Science 45: 79-85.

Hitchcock CL, Cronquist A, Ownbey M, Thompson JW. 1961. Vascular plants of the Pacific Northwest, Part 3. Seattle: University of Washington Press. 614 p.

ISTA [International Seed Testing Association]. 1996. International Rules for Seed Testing: rules 1996. Seed Science and Technology 24 (Suppl.): I-335.

King JE. 1947. The effect of various treatments to induce germination of seeds of some plants valuable for soil conservation and wildlife [MS thesis]. Moscow, ID: University of Idaho. 97 p. Kronenberg HG. 1994. Temperature influences on the flowering dates of

Syringa vulgaris L. and Sorbus aucuparia L. Scientia Horticulturae 57:

Lenartowicz A. 1988. Warm-followed-by-cold stratification of mountain-ash (Sorbus aucuparia L.) seeds. Acta Horticulturae 226: 231-238.

Little EL Jr. 1979. Checklist of United States trees, native and naturalized. Agric. Handbk 541. Washington, DC: USDA Forest Service. 375 p.

MacDonald B. 1989. Introducing new and recommended plants—the British Columbia way. International Plant Propagators' Society Combined Proceedings 38: 413-416.

McAllister H. 1985. The Aucuparia section of Sorbus. Plantsman 6(4): 248-255

McKeever DG. 1938. The effect of various methods of treatment on the germination of seeds of some plants valuable for game and erosion

purposes [MS thesis]. Moscow, ID: University of Idaho. 132 p. Miller HW, Ball CC, Knott NP. 1948. The comparative value of woody plants as food for upland game birds. Biol. Bull. 8. Olympia: Washington

State Game Department. 39 p.

Mirov NT, Kraebel CJ. 1939. Collecting and handling seeds of wild plants.

For. Pub. 5. Washington, DC: USDA Civilian Conservation Corps. 42 p.

NBV [Nederlandsche Boschbouw Vereeniging]. 1946. Boomzaden: handlei-

ding inzake het oogsten, behandelen, bewaren en uitzaaien van boomzaden. Wageningen, The Netherlands: Ponsen and Looijen. 171 p.

Nikolaeva MG. 1967. Fiziologiya glubokogo pokoya semyan. Akademiya Nauk SSSR., Botanicheskii Institut IM.V. L. Komarova. Leningrad: Izdatel'stvo "Nauka" [Physiology of deep dormancy in seeds [Translation TT 68-50463, 1969, Springfield, VA: USDC CFSTI, 220 p.].

Pojar J, MacKinnon A, eds. 1994. Plants of the Pacific Northwest Coast.

Redmond, WA: Lone Pine Publishing. 527 p.

Rehder A. 1940. Manual of cultivated trees and shrubs hardy in North America. 2nd ed. New York: Macmillan. 996 p.

Rohwer SA. 1913. Technical papers on miscellaneous forest insects: 6. Chalcidids injurious to forest-tree seeds. Tech. Ser. 20, Part VI.

Washington, DC: USDA Bureau of Entomology: 157–163.
Rosendahl CO. 1955. Trees and shrubs of the upper Midwest. Minneapolis: University of Minnesota Press. 411 p.

Shoemaker JS, Hargrave PD. 1936. Propagating trees and shrubs from seed. Circ. 21. Edmonton: University of Alberta, College of Agriculture. 22 p.

Stein WI, Slabaugh PE, Plummer AP. 1974. Harvesting, processing, and storage of fruits and seeds. In: Schopmeyer CS, tech. coord. Seeds of woody plants in the United States. Agric. Handbk. 450. Washington, DC: USDA Forest Service: 98–125.

Swingle CF, comp. 1939. Seed propagation of trees, shrubs, and forbs for conservation planting. SCS-TP-27. Washington, DC: USDA Soil Conservation Service. 198 p.

Taylor CW, Gerrie WA. 1987. Effects of temperature on seed germination and seed dormancy in Sorbus glabrescens Cardot, Acta Horticulturae 215: 185-192.

Trindle JDC, 1996. Personal communication. Corvallis, OR: USDA Natural Resources Conservation Service, Plant Materials Center. USDA FS [USDA Forest Service]. 1948. Woody-plant seed manual. Misc.

Pub. 654. Washington, DC: USDA Forest Service. 416 p.

Van Dersal WR. 1938. Native woody plants of the United States, their erosion-control and wildlife values. Misc. Pub. 303. Washington, DC: USDA. 362 p.

Viereck LA, Little EL Jr. 1972. Alaska trees and shrubs. Agric. Handbk. 410. Washington, DC: USDA Forest Service. 265 p.
Wright D. 1981. Sorbus: a gardener's evaluation. Plantsman 3(2): 65–98.

Zentsch W. 1970. Stratification of Sorbus aucuparia L. seeds. In: Bialobok S, Suszka B, eds. Proceedings, International Symposium on Seed Physiology of Woody Plants; 1968 September 3-8; Kornik, Poland. Kornik, Poland: Institute of Dendrology and Kornik Arboretum: 127-132.

Bignoniaceae—Trumpet-creeper family

Spathodea campanulata Beauv.

African tuliptree

Kristina F. Connor and John K. Francis

Dr. Connor is a plant physiologist at the USDA Forest Service's Southern Research Station' Auburn University, Alabama; Dr. Francis retired from the USDA Forest Service's International Institute of Tropical Forestry

Other common names. fountain tree, *tulipan Africano*

Growth habit, occurrence, and use. The African tuliptree—Spathodea campanulata Beauv.—is a mediumsized tree that commonly reaches a height of 21 m (Neal 1948) but may reach 30 m in some parts of West Africa (Unwin 1920). In Puerto Rico, the largest African tuliptree measures 35 m tall and 1.75 m in dbh (Francis 1990); heart and butt rots are common in trees older than 20 to 25 years that have suffered mechanical or fire damage.

African tuliptree grows naturally in the secondary forests in the high forest zone and in the deciduous, transition, and savanna forests of equatorial Africa. Its native range extends along the western coast of Africa from Ghana to Angola and inland across the humid center of the continent to southern Sudan and Uganda (Irvine 1961). It develops best in fertile, deep, well-drained loams but will also colonize heavily eroded sites (Francis 1990). The African tuliptree has been successfully planted outside its natural range (Little and Wadsworth 1964; Mahecha Vega and Echeverri Restrepo 1983). Throughout the humid tropics, its large brilliant flame-orange flowers have made it one of the most popular flowering ornamentals. The species has naturalized in at least Colombia (Mahecha Vega and Echeverri Restrepo 1983), Costa Rica (Holdridge 1942), Puerto Rico (Liogier and Martorell 1982), Cuba (White 1951), Jamaica (Streets 1962), Sri Lanka (Worthington 1959), and Guam (McConnell and Muniappan 1991). The wood of this fastgrowing species is light and little used.

Flowering and fruiting. The 10-cm-long, bright redorange flowers occur in terminal racemes on trees as young as 3 to 4 years of age (Francis 1990). Yellow-flowering trees have also been reported (Francis 1990; Menninger and others 1976). Flowering time varies, depending on location. Nalawadi and others (1980) report flowering of African tuliptree in India from early January until early March, with

peak flowering in mid-February. However, in southern Africa, flowers occur in fall and winter and, in the Caribbean, trees bloom from late winter to early summer (Francis 1990). The 1 to 4 boat-shaped brown pods are 15 to 25 cm long and usually develop from each flower cluster (Eggeling 1947; Little and Wadsworth 1964); seeds mature 5 months after flowering (Francis 1990). The wind-dispersed seeds are lightweight and surrounded by a membranous wing (figure 1) (Vozzo 2002).

Collection, storage, and germination. The seeds should be collected from undehisced, brown pods and airdried until they split open (Francis 1990). Seeds of most species in this genus are orthodox and should store well. The reported number of seeds per weight varies from 125,000/kg (57,000/lb) (Holdridge 1942) to 290,000/kg (132,000/lb) (Francis and Rodríguez 1993). Francis and Rodríguez (1993) report germination of 38% of the African tuliptree seeds sown on the surface of wet potting soil in a covered tray and kept at ambient (24 to 30 °C) temperatures. Germination is epigeous and may begin in as little as 2 days.

Figure 1—Spathodea campanulata, African tuliptree: winged seeds.



Nursery practices. Germinating seeds are fragile and should not be covered by more than a dusting of peat or fine sand. Francis (1990) reports that, under 50% shade, African tuliptree seedlings took 2 months after germination to develop the first true leaves; when transplanted into nurserybeds

at 25% shade, the seedlings attained plantable size—that is, 35 cm (14 in) tall—in 5 months. He concluded that a regimen with more sunlight would probably have reduced the time needed to reach plantable size.

References

- Eggeling WJ. 1947. Working plan for the Budongo and Siba forests. Entebbe: Uganda Protectorate. 66 p.
- Francis JK. 1990. African tulip tree (Spathodea campanulata Beauv.). Res. Note SO-ITF-SM-32, New Orleans: USDA Forest Service, Southern Forest Experiment Station, 5 p.
- Francis JK, Rodríguez A. 1993. Seeds of Puerto Rican trees and shrubs: second installment. Res. Note SO-374. New Orleans: USDA Forest Service, Southern Forest Experiment Station, 5 p.
- Holridge LR. 1942. Trees of Puerto Rico. Occ. Pap. 2. Río Piedras, PR: USDA Forest Service, Tropical Forest Experiment Station. 105 p.
- Irvine FR. 1961. Woody plants of Ghana. London: Oxford University Press.
- Liogier HA, Martorell LF. 1982. Flora of Puerto Rico and adjacent islands: a systematic synopsis. Río Piedras, PR: Editorial de la Universidad de Puerto Rico, 342 p.
- Little EL Jr, Wadsworth FH. 1964. Common trees of Puerto Rico and the Virgin Islands. Agric. Handbk. 249, Washington DC: USDA Forest Service, 548 p.
- Mahecha Vega GE, Echeverri Restrepo R. 1983. Aborales del Valle del Cauca, Bogota: Litografia Arco, 208 p.
- McConnell J, Muniappan R. 1991. Introduced ornamental plants that have become weeds on Guam. Micronesia 3 (Suppl.): 47-49.

- Menninger EA, Soderholm PK, Greensmith P, MacKenzie G, 1976. Propagating the yellow African tulip tree. Proceedings of the Florida State Horticultural Society 88: 443-444; 1975 [Horticultural Abstracts 1973+1
- Nalawadi UG, Gowda JVN, Sulladmath UV. 1980. Varied season of flowering of Spathodea campanulata (Beauv.) under Bangalore conditions. Current Research 9(4): 58–59 [Horticultural Abstracts 1973+].
- Neal MC. 1948. In gardens of Hawaii. Spec. Pub. 40. Honolulu: Bernice P. Bishop Museum Press. 805 p.
- Streets RJ. 1962. Exotic forest trees in the British Commonwealth. Oxford: Clarendon Press, 750 p.
- Unwin AH. 1920. West African forests and forestry. New York: E.P. Dutton. 527 p.
- Vozzo JA. 2002. Tropical tree seed manual. Agric. Handbk. 721. Washington, DC: USDA Forest Service, 891 p.
- White WC. 1951. Flowering trees of the Caribbean. New York: Rineland
- and Co. 125 p. Worthington TB. 1959. Ceylon trees. Colombo, Sri Lanka: Colombo Apothecaries' Co., 429 p.

Rosaceae—Rose family

Spiraea L. spirea

John C. Zasada and Peter F. Stickney

Dr. Zasada retired from the USDA Forest Service's North Central Research Station; Dr. Stickney retired from the USDA Forest Service's Rocky Mountain Forest and Range Experiment Station

Growth habit, occurrence, and uses. There are about 80 species of the genus *Spiraea* throughout the world. The genus is subdivided into subgenera and sections in several ways depending upon the author—all classifications are based primarily on the structure of the inflorescence. In the system followed here (Batta 1977), the genus has 3 sections: Chamaedryon, Calospira, and Spiraria. In the United States and Canada, the taxa listed in table 1 are fairly common (Curtis 1959; Esser 1995; Fernald 1950; Habeck 1991; MacKinnon and others 1992; Ogle 1991b; Viereck and Little 1972). Virginia spirea occurs primarily in the southeastern United States and has been listed as a threatened species (Ogle 1991a).

Spireas are important ornamental shrubs—Dirr (1990) lists 13 species used as ornamentals. Within a species, as many as 15 to 20 cultivars may have been recognized. Most of the important ornamentals have been introduced from

China and Japan; many of the original introductions occurred in the early to mid-1800s (Dirr 1990). Some introduced species, for example, Japanese spirea (*Spiraea japonica* L.f.), have become naturalized and occupy habitats similar to those of native spireas (Batta 1977; Fernald 1950; Ogle 1991a).

A common habitat for the genus in general seems to be in riparian areas, bogs, or other wetland habitats (Curtis 1959; Esser 1995; Klinka and others 1985; MacKinnon and others 1992; Ogle 1991a&b; Viereck and Little 1972). However, the eastern and western forms of birchleaf spirea and the hybrid *S.* × *pyrimidata* Greene (pro sp.) occur on drier upland sites than do other species (Corns and Annas 1986; Stickney 1986). These species can be found at all stages of succession, but they seem to achieve their greatest stature and best growth following disturbances—such as fire or flooding—that remove the overtopping trees and thus

| Scientific name & synonym(s) | Common name(s) | Occurrence |
|---|---|--|
| S. alba Du Roi | meadowsweet | Newfoundland, Quebec to Alberta S to North Carolina, Missouri, & South Dakota |
| S. alba var. latifolia (Ait.) Dippel S. latifolia (Ait.) Borkh. | meadowsweet | SE Canada & NE US |
| S. betulifòlia var. corymbosum (Raf.) Maxim. | birchleaf spirea | Maryland, Virginia, West Virginia S to Alabama |
| S. betulifolia var. lucida (Dougl. ex Greene) C.L. Hitchc. | birchleaf spirea | South Dakota, Montana, Idaho, Washington, Oregon, Wyoming, British Columbia, Alberta, & Saskatchewan |
| S. douglasii Hook. | Douglas spirea | Alaska S to N California, British Columbia, Montana, Oregon |
| S. stevenii (Schneid.) Rydb. S. beauverdiana (Schneid.) | Beauverd spirea, Alaska spirea | Alaska & NW Canada |
| S. tomentosa L. | hardhack, steeplebush | Nova Scotia, New Brunswick, & Quebec to Minnesota & S to North Carolina, Tennessee, & Arkansas |
| S. virginiana Britt. | Virginia spirea, Appalachian spirea | West Virginia, Virginia, Tennessee, North Carolina, & Georgia |

make light and other resources more available (Ogle 1991b; Stickney 1974, 1986, 1989, 1990).

Native spireas are generally 1 to 2 m tall. Plants growing at higher elevations tend to be shorter in stature than those at low elevations. Individual plant form tends to be a multi-stemmed clump arising from basal sprouting. Many species are rhizomatous and capable of forming dense stands (clones). Beauverd spirea does not appear to be rhizomatous. Layering occurs in some species when aerial stems come in contact with a suitable substrate long enough for rooting to occur (Calmes and Zasada 1982; Esser 1995; Fowler and Tiedemann 1980; Habeck 1991; Ogle 1991b; Stickney 1974, 1986, 1990).

Planting as an ornamental seems to be the major use of plants in the genus. Native species occurring in riparian and wetland areas can be used in rehabilitation projects on these sites. Some species were used to a limited extent for medicinal purposes by Native Americans (Dirr 1990; Esser 1995; Habeck 1991; Meeker and others 1993; Ogle 1991b).

Flowering and fruiting. Batta (1977) found that the various species and varieties of spirea growing in a common garden in Norway exhibited marked differences in phenology and the timing of floral bud differentiation. Differences in timing of floral bud initiation are determined in part by the type of shoot on which the buds form. Species in section Chamaedryon form buds on the previous year's growth; species in section Spiraria, on the current year's growth; and species in Calospira, on both types of shoots (Batta 1977). Goi and others (1974, 1975) demonstrated that species differ in their temperature requirements for initiation of flower buds. In the species they studied, one initiated flower bud development at temperatures below 20 °C and the other below 25 °C.

Within a species, microclimate significantly influenced the timing of flowering and fruit maturation. Birchleaf spirea flowered at about 16,000 degree-hours (threshold temperature 0 °C) at elevations of 590, 1,105, and 1,635 m, but the heat sums were attained over a period of 30 to 40 days, with earliest flowering in mid-to late May at the lowest elevation (Fowler and Tiedeman 1980). At elevations around 985 m in the northern Rocky Mountains, flowering may occur from early June to early July (Drew 1967; Stickney 1974). Fruits ripen from mid-July to early September (Drew 1967; Stickney 1974), and seeds disseminate in October (Drew 1967). Flowering in Beauverd spirea in Alaska occurs in June-August and fruit maturation from July-September. Timing, as in birchleaf spirea varies significantly with elevation and between boreal forest and tundra populations (Viereck and Little 1972). In the southern Appalachian Mountains, follicles of Virginia spirea begin to dehisce in late August–September and the process continues through late winter (Ogle 1991a&b).

Individual flowers are very small (1.5 mm) and perfect; they are borne in terminal clusters of various sizes shapes and colors (white and pink–deep rose) (Hitchcock and others 1961; MacKinnon and others 1992; Stickney 1974). Seeds are borne in a follicle and measure 2 to 3 mm in length (figures 1 and 2). Dispersal begins when the fruit

Figure I—Spiraea betulifolia var. lucida, birchleaf spirea: seed.


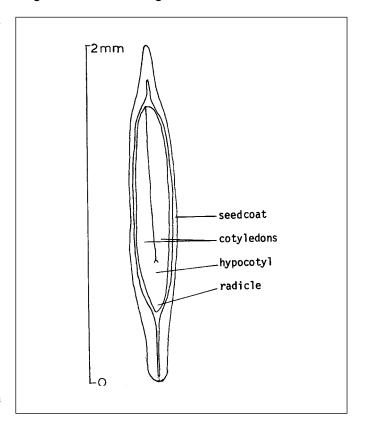


Figure 2—Spiraea betulifolia var. lucida, birchleaf spirea: longitudinal section through a seed.



becomes straw-colored or light brown and splits down one side. Although there are no estimates of the number of seeds per weight, the number is probably in the millions per kilogram (500,000+ per pound), due to the extremely small size of the seeds, usually 2 mm or less \times 0.05 mm (0.8 \times 0.02 in).

Annual variation in the quantity and quality of the seed-crop will depend on microclimate and its effect on pollination, flowering, seed maturation, time since disturbance, and other variables. Fowler and Tiedemann (1980) reported frost damage to birchleaf spirea flowers in early-flowering lower-elevation populations but not in later-flowering higher-elevation plants. Abortion of flowers and fruits is high in Virginia spirea growing in the southern Appalachian Mountains, particularly in years of low water availability (Ogle 1991b). Factors regulating flower bud differentiation, and thus flowering potential, vary for those species that differentiate flower buds in late summer–fall compared to those that differentiate in the spring shortly before flowering (Batta 1977).

Birchleaf spirea exhibits the phenomena of mass flowering after fire (Stickney 1986, 1989, 1990). In studies of succession following fire over a 20-year period, this species flowered profusely in the first postfire growing season, but only occasionally in scattered individuals during the subsequent 19 years. As tree canopies develop and light intensity declines, flowering is rare and the species maintains itself through vegetative reproduction.

Seeds can be collected when the fruits turn brown. Fruits can be dried at room temperature so that they open fully; seeds are removed by tumbling or shaking the dried fruits. Seeds can be stored for several months to at least a year. In birchleaf spirea, mass flowerings in 1-year-old burns pro-

Collection of fruits, seed extraction and storage.

vides the best opportunity for seed collection.

Seeds have been recovered from studies of forest seedbanks in both the eastern and western United States. However, there is no good evidence that buried seeds are a significant source of regeneration after disturbance (Graber and Thompson 1978; Morgan and Neuenschwander 1988). These studies did not provide information on the length of time seeds remain viable in the forest floor or mineral soil.

Germination. Seeds germinate readily with no pretreatment, particularly if sown before there has been any significant drying (Dirr and Haeuser 1987). Birchleaf spirea seeds germinate at 0 to 2 °C when kept under such conditions for more than 120 days (McLean 1967). This suggests that seeds sown in the fall and overwintering under the snow will germinate at about the time of snowmelt to take best advantage of conditions favorable for seedling development. Unstratified seeds of Beauverd spirea germinated only at 25 °C. Germination of stratified seeds (30 days at 2 °C) was greater than 95% between 10 to 25 °C and 40% at 5 °C. Neither stratified nor unstratified seeds germinated to any degree in the dark (Calmes and Zasada 1982). Filled seeds made up 68 and 85% of seedlots of birchleaf and Beauverd spireas, respectively (Calmes and Zasada 1982; McLean 1967).

Nursery practice and natural regeneration. Natural regeneration following disturbance appears to be mostly by basal sprouting or from rhizomes. Only very severe fires or soil disturbances can eliminate vegetative reproduction (Calmes and Zasada 1982; Morgan and Neuenschwander 1988; Ogle 1991; Stickney 1986, 1989).

Seed regeneration of birchleaf spirea occurs 2 to 3 years after fire, when seeds are abundant following the mass flowering in the first post-fire growing season (Stickney 1989). This appears to be the main window for seed regeneration, as seed availability and seedbed conditions are best at this time (Stickney 1986, 1989, 1990). However, recent germinants and 1- to 2-year-old seedlings are not common (Miller 1996; Morgan and Neuenschwander 1988; Stickney 1990).

Plants can be produced from seeds or by vegetative propagation. Seeds should be sown immediately after collection for the most rapid germination. Stored seeds may require some stratification for best germination, but unstratified seeds germinate well. Softwood or hardwood cuttings of horticultural varieties can be rooted and grow fairly rapidly, filling a 3.8-liter (1-gal) container in a single growing season. Softwood cuttings appear to be used most commonly (Dirr and Heuser 1985). Shoot explants and micropropagation can be used to increase desirable clones; performance and vigor of plants produced in this way varies with season of the year and the number of times vegetative material is subcultured (Norton and Norton 1988 a&b).

References

- Batta J. 1977. Studies of the genus Spiraea. Rep. 62. Ås, Norway: Agricultural University of Norway, Department of Dendrology and Nursery Management, 12 p.
- Calmes MA, Zasada JC. 1982. Some reproductive traits of four shrub species in the black spruce forest type of Alaska. Canadian Field Naturalist 96(1): 35-40.
- Corns IGW, Annas RM. 1986. Field guide to forest ecosystems of west-central Alberta. Edmonton, AB: Canadian Forest Service, Northern Forestry
- Curtis JT. 1959. The vegetation of Wisconsin: an ordination of plant communities. Madison: University of Wisconsin Press. 657 p.
- Dirr MA. 1990. Manual of woody landscape plants: their identification, ornamental characteristics, culture, propagation, and uses. Champaign, IL: Stipes Publishing. 1007 p.
- Dirr MA. Heuser CW |r. 1987. The reference manual of woody plant propagation: from seed to tissue culture. Athens, GA: Varsity Press. 239 p.
- Drew LA. 1967. Comparative phenology of seral shrub communities in the cedar/hemlock zone [unpublished MS thesis]. Moscow, ID: University of Idaho, College of Forestry. 108 p.
- Spiraea douglasii. In: Fischer WC, comp. The Fire Effects Esser II. 1995. Information System [data base]. Missoula, MT: USDA Forest Service, Intermountain Research Station, Fire Science Laboratory.
- Fernald ML, 1950. Gray's manual of botany. 8th ed. New York: American Book Co. 1632 p.
- Fowler WB, Tiedemann AR. 1980. Phenological relationships of Spiraea betulifolia Pall. and Apocynum androsaemilfolium L. Northwest Science
- Goi M, Kawanishi T, Ihara Y. 1975. Studies on the acceleration of flowering in woody ornamentals by low temperature treatments: 5. The flowering behavior of Spiraea cantonensis [abstract]. Kagawa Daigaku Nogakubu Gakujutsu Hokoku 26: 84–93.
- Goi M, Hasegawa A, Kashiwaga Y. 1974. Studies on the acceleration of flowering in woody ornamentals by low temperature treatments: 4. Flowering behavior of Spiraea thunbergii. Kagawa Daigaku Nogakubu Gakujutsu Hokoku 25: 35–42 Graber RE, Thompson DF. 1978.
- Seeds in the organic layers and soil of four beech-birch-maple stands. Res. Pap. NE-401. Upper Darby, PA: USDA Forest Service, Northeastern Forest Experiment Station. 8 p.
- Habeck RJ. 1991. Spiraea betulifolia. In: Fischer WC, comp. The Fire Effects Information System [data base]. Missoula, MT: USDA Forest Service, Intermountain Research Station, Intermountain Fire Science Laboratory.

- Hitchcock CL, Cronquist A, Ownbey M, Thompson JW. 1961. Vascular plants of the Pacific Northwest. Part 3: Saxifragaceae to Ericaceae.
- Seattle: University of Washington Press. 614 p.
 Klinka K, Scagel AM, Courtin PJ. 1985. Vegetation relationships among some seral ecosystems in southwestern British Columbia. Canadian Journal of Forest Research 15: 561-569.
- MacKinnon A, Pojar J, Coupe R. 1992. Plants of northern British Columbia. Edmonton, AB: Lone Pine Publishing. 345 p.
- McLean A. 1967. Germination of forest range species from southern British Columbia. Journal of Range Management 20(5): 321–322
- Meeker | E, Elias | E, Heim | A. 1993. Plants used by the Great Lakes Ojibway. Odanah, WI: Great Lakes Indian and Fish and Wildlife Commission. 440 p.
- Miller M. 1996. Personal communication. Boise, ID: USDI Bureau of Land
- Management, Office of Fire and Aviation, Morgan P, Neuenschwander LF. 1988. Seed-bank contributions to regeneration of shrub species after clear-cutting and burning. Canadian Journal of Botany 66: 169-172
- Norton ME, Norton CR. 1988a. The role of season in determining explant suitability for in vitro culture of Prunus and Spiraea. Acta Horticulturae 227: 450-452.
- Norton CR, Norton ME. 1988b. Manipulation of differentiation in Spiraea in vitro, Acta Horticulturae 226: 191-194.
- Ogle DW. 1991a. Spiraea virginiana Britton: I. Delineation and distribution. Castanea 56(4): 287–296.
- Ogle DW. 1991b. Spiraea virginiana Britton: 2. Ecology and species biology.
- Castanea 56(4): 297–303.
 Stickney PF. 1974. Spiraea betulifolia var. lucida (Dougl.) C.L. Hitchc., birchleaf spiraea. In: Schopmeyer CS, tech. coord. Seeds of woody plants in the United States, Agric. Handbk. 450. Washington, DC: USDA Forest Service: 785–786.
- Stickney PF. 1986. First decade plant succession following the Sundance forest fire, northern Idaho. Gen. Tech. Rep. INT-197. Ogden, UT: USDA Forest Service, Intermountain Forest and Range Experiment Station.
- Stickney PF. 1989. After forest wildfire, then what? ... masses of flowers. Words on Wilderness [newsletter of the Wilderness Studies and Information Center] April/May: 6.
- Stickney PF. 1990. Personal observation. Missoula, MT: USDA Forest Service.
- Viereck LA, Little EL Jr. 1972. Alaska trees and shrubs. Agric. Handbk. 410. Washington, DC: USDA Forest Service. 265 p.

Styracaceae—Storax family

Styrax L.

snowbell

W. Gary Johnson and Mark S. Roh

Mr. Johnson retired from the USDA Forest Service's National Seed Laboratory
Dr. Roh is a horticulturist at the USDA Agricultural Research Service's U.S. National Arboretum,
Floral and Nursery Plants Research Unit, Beltsville, Maryland

Growth habit, occurrence and use. The genus *Styrax*—the snowbells—comprises about 100 species of trees and shrubs in the warm temperate and tropical regions of the Northern Hemisphere (LHBH 1976). The snowbells in the United States are shrubs or small trees planted for their showy flowers (table 1). Southeastern Asian species are the source of the balsamic resin benzoin (LHBH 1976).

American snowbell grows to 5 m and 9 cm dbh, with 9-cm-long pubescent leaves. Even though American snowbell is common, it rarely grows large enough to be considered a tree. It grows under 200 m of elevation in moist to wet places, such as bottomland woods, flood plains, swamps, and stream banks (Duncan and Duncan 1988; LHBH 1976).

Bigleaf snowbell reaches 8 m and 10 cm dbh, with 18-cm-long gray pubescent leaves. It grows to 1,000 m elevation in deciduous or mixed woods, usually in well-drained areas. Bigleaf snowbell rarely reaches tree size (Duncan and Duncan 1988; LHBH 1976). The USDI Fish and Wildlife Service has designated Texas snowbell as an endangered species.

Several Asian snowbells are grown in the United States. Japanese snowbell grows to 9 to 10 m with 8-cm-long

glabrous leaves. Fragrant snowbell also reaches 9 to 10 m but has 25-cm-long tomentose or densely pubescent leaves (LHBH 1976).

Flowering and fruiting. Snowbells have bell-shaped, showy white flowers that are deeply lobed (5 to 8 lobes), with 10 to 16 stamens and a superior ovary 3-celled below and 1-celled above (LHBH 1976). The fruit, although often referred to as a drupe, is a berry—or a capsule in dehiscent species such as drug snowbell or keminyan (*Styrax officinalis* L.)—because the stony layer is really the seedcoat instead of endocarp (Ng 1976). The American snowbell berry is about 7 mm across, grayish, with dense, short hairs (Dirr and Heuser 1987; Duncan and Duncan 1988). It matures in August and drops by November (Dirr and Heuser 1987).

Collection of fruit, extraction, and storage. The single, hard, shiny brown seed separates from the fruit at maturity (Dirr and Heuser 1987) and is easily collected. The fruits may also be collected while they are still green in September (in Louisiana) or should be collected at least 14 weeks after flowering for Japanese snowbell, and air-dried in a well-ventilated place until the drupe walls turn brown

| Scientific name & synonyms(s) | Common name(s) | Occurrence | |
|---|--|---------------------------------|--|
| S. americanus Lam. S. americanus var. pulverulentur (Michx.) Perkins ex Rehd. S. pulverulentus Michx. | American snowbell, mock-orange* | Virginia to Florida & Louisiana | |
| S. grandifolius Ait. | bigleaf snowbell | Virginia to Florida & Louisiana | |
| S. japonicus Sieb. & Zucc. | Japanese snowbell, Japanese snowdrop tree, snowbell tree | Japan, Korea, & China | |
| S. obassia Sieb. & Zucc. | fragrant snowbell, bigleaf snowbell | China, Japan, & Korea | |
| S. platanifolius Engelm. ex Torr. ssp. texanus (Cory) P.W. Fritsch | Texas snowbell | Texas | |

and seeds become loose. The dried seeds can be separated from the fruit fragments by running them through a debearder or macerator (Delaney (2002). Small amounts may be separated by rubbing the lot between the hands. Seed weight data are listed in table 2.

There have been no storage data reported for the snow-bells, but the nature of the seeds suggests that they are orthodox in storage behavior and should store well in cold, dry conditions. Seeds stored dry at room temperature (20 to 21 °C) for a year germinated well after a proper warm and cold stratification treatment.

Seed germination as influenced by seed maturity. In 1999, when Japanese snowbell seeds were harvested on August 25 and September 8, there were 67 and 80% of seeds germinated in 6 and 7 weeks, respectively (table 3) (Roh and others 2003). More than 80% of the seeds germinated in less than 4.5 weeks when seeds were harvested after September 8. Based on the final seed germination rate, seeds were considered to be mature when harvested on or after August 25, which is 12 weeks after flowering. In 2000, more than 73% of seeds germinated in a period of 6 weeks or less when seeds were harvested on or after October 4 (table 3), and seeds were considered to be mature when harvested on September 13, about 14 weeks after flowering. For both years, the mean peak germination, and the mean number of weeks for germination peak were significantly influenced by harvest date, that is, seed maturity.

Pregermination treatments and germination tests.

American snowbell germinates successfully after 3 months of cold stratification. Fall-sowing of fresh, cleaned seeds in Alabama also yielded excellent spring germination (Dirr and Heuser 1987). Bigleaf snowbell, another snowbell from the southeastern United States, is believed to have the same germination requirements as American snowbell (Dirr and Heuser 1987). Japanese snowbell seeds that are sown in the fall without a sequential warm stratification and cold stratification may germinate the second spring (Dirr 1990; Kwon 1995). Kwon (1995) suggested that the radicle might emerge after 3 months of warm stratification and then enter a dormancy. Stratification of seeds using warm and cold temperatures is required to break seed dormancy for many woody

Table 2—Styrax, snowbell: seed data (average cleaned seeds per weight) Seeds/weight Samples **Species** /kg /b 11,200 5,090 S. americanus 1 S. japonicus 8,000 3,630 2 S. obassia 2,950 2 1,340

Table 3—Styrax japonicus, Japanese snowbell: effect of seed maturity on seed germination Mean no. of Mean peak weeks until Harvest date germination* (%) peak germ. 1999 0 23 June 14 July 0 27 July 0 3.0 b 10 7 Ч Aug 25 Aug 67 c 6.0 a 8 Sept 80 Ь 7.0 a 22 Sept 83 ab 4.0 b 5 Oct 84 a 4.5 ab 26 Oct 80 Ь 3.0 b 2000 0 19 July Aug 0 2 16 Aug 5 е 2.3 c 7.0 a 16 d 30 Aug 8.0 a Sept 65 С 13 Oct 73 b 4.7 b 19 Oct 88 a 6.0 ab Source: Roh and others (2003). Note: For each year, means within each column followed by the same letters are not significantly different from each other. * For mean peak germination, 1999: F = 80.20; df = 5, 11; P < 0.0001; and N = 12. For 2000: F = 254.17; df = 4, 14; P < 0.0001; and N = 15.

plants to improve seed germination (Young and Young 1992). It has been recommended that snowbell seeds should be stored in a moist, warm environment for 3 (Kwon 1995) or 5 (Dirr 1990) months, and then stored at low temperatures for 3 or 4 months (Dirr 1990; Kwon 1995). Seeds that are sown immediately after collection may germinate by the following spring, suggesting that non-fresh seeds may take longer to germinate (Dirr 1990).

† For mean number of weeks until peak germination, 1999: F = 4.88; df = 5, 11; P

< 0.0398; and N = 12. For 2000: F = 15.61; df = 4, 14; P < 0.003; and N = 15.

Japanese snowbell has been reported to need 3 to 5 months of warm stratification followed by 3 months of cold stratification to germinate (Dirr and Heuser 1987). Seedlots in one study germinated at 64% after 3 months of warm and 3 months of cold stratification and at 76% after 3 months of warm and 4 months of cold stratification. Seeds with 3 or 4 months of cold stratification did not germinate (Dirr and Heuser 1987).

Fragrant snowbell germinated 88% after 3 months of warm stratification and 3 months of cold stratification (Dirr and Heuser 1987). Benzoin tree—*Styrax benzoin* Dryander, a species from Southeast Asia—is one of the few trees in Malaysia with dormant seeds. They germinate when the stony layer cracks open about 7 months after fruit fall. Fresh seeds will germinate if the stony layer is removed (Kiew 1982).

However, recent research results indicate that 3 months of warm stratification is not required for high germination of mature seeds (Roh and Bentz 2003; Roh and others 2003). Japanese snowbell seeds need warm moist stratification for at least 1 month followed by cold stratification for 3 months to improve germination. Without any warm stratification, seeds would not germinate. Control seeds that were kept dry in a 18.5 °C greenhouse did not germinate by the time the completion of the experiment (table 4). Examination of nongerminated seeds revealed that the seedcoat was intact in most of the seeds, but a radicle was visible through the seedcoat in less than 10% of the non-emerged seeds (figure 1). After 1 month of dry warm stratification, more than 70% of the seeds had germinated. For example, seeds that were sown in the fall germinated in the second spring in the field. If seeds were on the ground dry, warm stratification requirements could not be fulfilled, and thus seeds may not be able to respond to cold stratification. When seeds become dried after experiencing the moist conditions, germination percentage will be low (table 5). The low germination of seeds that were harvested in 2000 and stored dried for 4 months could be due to an unknown physiological process in the seeds, because seeds that were harvested in 1999 showed higher than 80.8% germination while seeds harvested in 2000 showed less than 53.5% (table 3).

Nursery practice and seedling care. American snowbell seeds should be planted in the fall or stratified and planted in the spring. Fragrant and Japanese snowbell seeds should be planted in summer or given warm stratification before cold stratification. Seeds should be sown immediately upon harvest to avoid any possible reduction in the germination percentage by dry storage. At least 1 month of warm stratification is required, followed by 3 months of cold stratification to improve germination. Japanese snowbell seeds harvested 12 to 14 weeks after flowering are mature and respond to germination-promoting treatments. One month of warm stratification at 18.5/18 °C followed by 2 months of cold stratification at 5.5 °C resulted in germination higher than 73%, while the maximum germination percentage was 98% after 2 months of warm stratification, followed by 3 months of cold stratification (figure 2).

Figure 1—Styrax japonicus, Japanese snowbell: seeds, with only a few showing an emergent radicle (courtesy of Roh and Bentz 2003).



Figure 2—Styrax japonicus, Japanese snowbell: uniform and well-germinated seedlings from seeds that received 2 months of warm stratification followed by 3 months of cold stratification (courtesy of Roh and Bentz 2003).

| Seed harvest year | Moist storage at 18.5 °C | Germination % |
|-------------------|-----------------------------|---------------|
| 999 | | |
| | 0 | 0 |
| | l | 70.8 ± 2.4 b |
| | 2 | 85.0 ± 2.4 a |
| | 3 | 80.8 ± 2.4 a |
| 000 | 4 | 85.0 ± 2.4 a |
| 000 | 0 | 0 |
| | Ü | 72.5 ± 2.4 b |
| | 2 | 75.8 ± 2.4 b |
| | 3 | 52.5 ± 2.4 c |
| | 4 | 53.3 ± 2.4 c |



Table 5—Styrax japonicus, Japanese snowbell: effect of storage duration and moisture on seed germination, as evidenced by the number of weeks to reach peak germination

| Months in storage | Moisture | Germination | Weeks to peak |
|-------------------|----------------|---------------|---------------|
| | during storage | peak (%) | germination |
| 0 | Dry Moist | 0 | <u>-</u> |
| I | Dry | 70.8 ± 2.2 a | 6.3 ± 0.45 |
| | Moist | 53.3 ± 2.2 c | 6.3 ± 0.45 |
| 2 | Dry | 59.2 ± 2.2 bc | 7.0 ± 0.45 |
| | Moist | 65.0 ± 2.2 ab | 5.0 ± 0.45 |
| 3 | Dry | 41.7 ± 2.2 d | 6.7 ± 0.45 |
| | Moist | 61.7 ± 2.2 b | 5.3 ± 0.45 |
| 4 | Dry | 28.3 ± 2.2 e | 5.3 ± 0.45 |
| | Moist | 66.7 ± 2.2 a | 5.7 ± 0.45 |

Sources: Roh and Bentz (2003).

Note: Values are means ± standard error; means within each column followed by the same letters do not differ significantly from each other at P <0.05.

References

- Delaney J. 2002. Personal communication. Lecompte, LA: Louisiana Forest Seed Co.
- Dirr M, Heuser C Jr. 1987. The reference manual of woody plant propagation: from seed to tissue culture. Athens, GA: Varsity Press. 239 p.
- Dirr M. 1990. Manual of woody landscape plants: their identification, ornamental characteristics, culture, propagation and uses. Champaign, IL: Stipes Publishing, 1007 p.
- Duncan W, Duncan M. 1988. Trees of the southeastern United States. Athens, GA: University of Georgia Press. 322 p.
- Johnson W. 1997. Unpublished data. Dry Branch, GA: USDA Forest Service, National Tree Seed Laboratory.
- Kwon HJ. 1995. Ecological characteristics, propagation method, and new cultivar of Korean *Styrax japonicus* Sieb. et. Zucc. for landscape tree uses [PhD thesis]. Suwon, Korea: Sung Kyun Kwan University.
- Kiew R. 1982. Germination and seedling survival in keminyan, *Styrax benzoin*. Malaysian Forester 45(1): 69–80.

- LHBH [Liberty Hyde Bailey Hortorium]. 1976. Hortus third: a concise dictionary of plants cultivated in the United States and Canada. New York: Macmillan, 1290 p.
- Macmillan. 1290 p.

 Ng FSP. 1976. The fruits, seeds and seedlings of Malayan trees: XII–XV.

 Malaysian Forester 39(3): 110–146.

 Roh MS, Bentz JA. 2003. Germination of Styrax japonicus seeds as influ-
- Roh MS, Bentz JA. 2003. Germination of Styrax japonicus seeds as influenced by storage and sowing conditions. Acta Horticulturae 630: 411–416
- Roh MS, Bentz JA, Wang P, Li E, Koshioka M. 2003. Maturity and temperature stratification affects the germination of *Styrax japonicus* seeds [unpublished data submitted to Seed Technology]
- [unpublished data, submitted to Seed Technology].

 Wasson E. 2001. Trees and shrubs: illustrated A–Z of over 8500 plants.

 Willoughby, NSW, Australia: Global Publishing: 725.

Meliaceae—Mahogany family

Swietenia Jacq.

mahogany

John K. Francis

Dr. Francis retired from the USDA Forest Service's International Institute of Tropical Forestry

Growth habit, occurrence and use. There are 3 species of mahogany and 1 important hybrid, all of which grow in dry or moist, tropical or subtropical forests of the New World (table 1). All are large trees capable of reaching to 20 to 40 m of height (depending on site) and more than 2 m in diameter. Mahogany species are medium- to long-lived, mid-successional species. Their wood is used for furniture, trim, cabinets, carving, boat building, timbers, posts, and fuel (Chudnoff 1984; Francis 1991). Mahogany wood is particularly desirable because it is dimensionally stable, easily worked with hand and power tools, and very attractive. The mahoganies are also extensively planted as shade and ornamental trees.

Flowering and fruiting. The small greenish white flowers are borne in panicles attached at leaf axials near the ends of branches. The flowers are pollinated by insects and

usually produce only 1 fruit (a capsule) per inflorescence. Flowering generally takes place during the spring, with fruits ripening 9 months later. Season of fruiting varies between portions of the range and individual trees. Occasional trees can be found with fruits at any season of the year in Puerto Rico. Fruiting begins when trees are between 10 and 25 years old for open-grown and dominant or codominant trees. A few to more than a hundred capsules may be produced, depending on the size and vigor of the tree. Mahogany species produce good seedcrops nearly every year. Table 2 lists the fruit sizes, seeds per fruit, and seeds per weight for members the genus.

Collection, cleaning, and storage. As the fruits mature, they turn from gray-green to reddish brown. At maturity, the capsule walls split into 5 carpels from the bottom upwards and then fall off. The exposed seeds (samaras)

| Scientific name & synonym | Common name(s) | Occurrence—native (& planted) |
|---------------------------|------------------------|---|
| S. humilis Zucc. | Pacific Coast mahogany | Mexico to Costa Rica |
| S. macrophylla King | bigleaf mahogany, | Mexico to Bolivia (Puerto Rico & Hawaii) |
| S. candollei Pittier | Honduras mahogany | |
| S. mahagoni (L.) Jacq. | West Indies mahogany, | Florida, Cuba, Bahamas, Jamaica, & Hispaniola |
| | littleleaf mahogany | (Puerto Rico, US Virgin Islands, & Hawaii) |
| S. macrophylla x mahagoni | hybrid mahogany | St. Croix, Puerto Rico* |

| Median fruit | | | Seeds/weight | | |
|--------------------------|-----------------|-------------|--------------|-------------|--|
| Species | dimensions (cm) | Seeds/fruit | /kg | /b | |
| S. humilis | 17 x 11 | 50 + | 1,500 | 680 | |
| S. macrophylla | 15 x 8 | 50–70 | 1,400–2,400 | 640-1,100 | |
| S. mahagoni | 7 x 4 | 35–60 | 5,400-7,800 | 2,500-3,500 | |
| S. macrophylla x mahagon | i 12 x 7 | 45–65 | 1,900-3,000 | 860-1,400 | |

dry quickly and are released a few at a time, usually in the afternoon. Borne on papery wings (figures 1 and 2), they spiral downward and outward and usually land within 1 or 2 tree lengths of the mother tree.

Small quantities of seeds can be picked up from the ground near seed-bearing trees. Seeds can be collected in quantity by clipping the capsules from short-statured trees with pruning poles after the first few capsules on a tree have opened. Large trees must be climbed or collections must be made at logging sites. When spread on trays in ventilated rooms or in the sun, the capsules open in a few days and the seeds can be separated by hand. Two or three days of further

Figure I—Swietenia, mahogany: seeds, showing the papery wings.

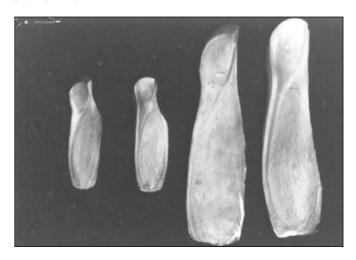
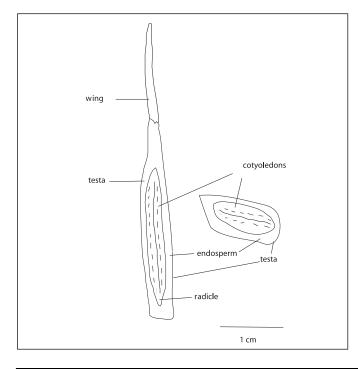


Figure 2—Swietenia macrophylla, bigleaf mahogany: longitudinal and cross sections of seed.

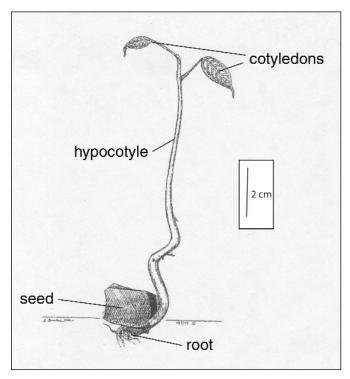


drying at mild temperatures is recommended before storage, but no precise guideline for storage moisture content is available. Considerable volume, but little weight, can be saved by de-winging the seeds. Room temperature is adequate for short-term storage (up to 4 months); for longer periods, 4 °C is recommended. Perhaps because of their high oil content, mahogany seeds lose their ability to germinate during storage. Storage at temperatures ranging from 0 to 30 °C resulted in significant losses in germinative capacity after 3 or 4 months. Reductions in germinative capacity were more severe for seedlots having high initial germination than those with moderate germinative capacity (Vivekanandan 1978). Bigleaf mahogany in Puerto Rico stored at room temperature also began to lose germinative capacity rapidly after 3 to 4 months and finally approached 0% between 1 and 2 years (Marrero 1943). Seeds of bigleaf mahogany from Cuba that were stored at 5 °C with an initial germination percentage of 39% had 13% germination after 2 years and 4% germination after 3 years (Montalvo and others 1991).

Germination. Seeds from 14 provenances of bigleaf mahogany in Cuba were subjected to cutting tests. Ninetyeight percent were sound, 1.2% were empty, and 0.9% were diseased (Montalvo and others 1991). However, sound endosperm is not a reliable indicator of germinative capacity. Seedlots of fresh mahogany seeds normally give 39 to 98% germination (Campbell de Araujo 1971; Francis and Rodríguez 1993; Marrero 1949; Montalvo and others 1991; Ricardi and others 1977). Conditions during the seed year appear to affect the ability of fresh seeds to germinate. Mahogany seeds usually began to germinate (figure 3) 12 to 18 days after sowing, with complete germination within about 30 days of sowing (Campbell de Araujo 1971; Francis and Rodríguez 1993; Marrero 1949; Ricardi and others 1977). No pretreatments are necessary. Germination is hypogeal.

Nursery practice. A common method of sowing mahogany seeds is to insert them edge-wise by hand, leaving half of the seed's width exposed and keeping the medium moist until germination. Orientation of the seeds is for convenience only, as it has no significant effect on germination or growth (Mondala 1977). Seeds may also be sown and covered with about 1 cm ($^{1}/_{2}$ in) of sand, sawdust, or loose soil. In a test of depth of sowing on bigleaf mahogany seeds, depth did not affect germination, but deep sowing adversely affected early seedling growth (Schmidt 1974). In a Brazilian test of deep sowing at 6 cm (2.4 in), germinants failed to reach the soil surface (Campbell de Araujo 1971). In nurserybeds, seeds are sown 5 to 10 cm (2 to 4 in) apart

Figure 3—Swietenia, mahogany: germinating seedling.



in rows spaced 20 to 30 cm (8 to 12 in) apart. Seeds are spaced at about 2.5 cm (1 in) in germination trays and pricked-out after they develop 1 or 2 true leaves. Another approach is to sow directly into nursery containers (usually 2 seeds per container) and thin the plants to 1 seedling per container.

Mahogany species are easy to grow in the nursery and transplant well. They may be grown in full sun or light shade. The most common method today is to grow mahogany seedlings in plastic nursery bags. Bareroot seedlings with the leaves removed (striplings), stump plants (Jacalne and others 1957), and top- and bottom-pruned large seedlings about 1 m (3 ft) tall—all have performed well. Bigleaf and hybrid mahogany seedlings are ready to outplant in 6 to 9 months and West Indies mahogany seedlings are ready in 1 year. Bigleaf mahogany seedlings in a Brazilian nursery were reported to reach a maximum of 30 cm (12 in) in 3 months and 60 cm (24 in) in 6 months (Campbell de Araujo 1971). Direct seeding, which is best done with prepared seed spots, has been successful on several occasions (Lamb 1966). Bigleaf mahogany can be reproduced with cuttings (Burgos 1954; Zanoni-Mendiburu 1975).

References

Blake SF. 1920. Revision of mahoganies. Journal of the Washington Academy of Science 10(10): 286–297.

Burgos JA. 1954. Un estudio de la silvicultura de algunas especies forestales de Tingo Maria, Peru. Caribbean Forester 15(1/2): 14–53.

Campbell de Araujo U. 1971. Sobre a germinação do mogno (aguano) Swietenia macrophylla King. Acta Amazonica 1(3): 59–69.

Chudnoff M. 1984. Tropical timbers of the world. Ágric. Handbk. 607. Washington, DC: USDA Forest Service. 464 p.

Francis JK. 1991. Swietenia mahagoni Jacq., West Indies mahogany. Res. Note SO-ITF-SM-46. New Orleans: USDA Forest Service, Southern Forest Experiment Station. 7 p.

Francis JK, Rodríguez A. 1993. Seeds of Puerto Rican trees and shrubs: second installment. Res. Note SO-374. New Orleans: USDA Forest Service, Southern Forest Experiment Station. 5 p.

Jacalne DV, Heimban JR, Tadle JF. 1957. A study of the stump planting of mahogany (Swietenia macrophylla King). Philippine Journal of Forestry 13(1/2): 63–80.

Lamb FB. 1966. Mahogany of tropical America. Ann Arbor: University of Michigan Press. 220 p.

Marrero J. 1943. A seed storage study of some tropical hardwoods. Caribbean Forester 4(3): 99–106. Marrero J. 1949. Tree seed data from Puerto Rico. Caribbean Forester 10(1): 11–36.

Mondalà CA. 1977. Depth and position of sowing large-leaf mahogany seeds. Sylvatrop 2(2): 131–137.

Montalvo JM, Pena A, Castillo E, Sordo L. 1991. Caracteristics de la calidad intrinsica de las semillas de *Swietenia macrophylla*. Revista Baracoa 21(2/3): 75–84.

Ricardi M, Tórres F, Hernandez C, Quintero R. 1977. Morfología de plantulas de arboles Venezolanos: 1. Revista Forestal Venezolana 27: 15–56.

Schmidt PB. 1974. Sobre a profundidade ideal de semeadura do mogno (Aguano): Swietenia macrophylla King. Brasil Florestal 5(17): 42–47.

Vivekanandan K. 1978. Retention of viability of mahogany seed through cold storage. Sri Lanka Forester 13(3/4): 67–68.

Whitmore JL, Hinjosa G. 1977. Mahogany (Swietenia) hybrids. Res. Paper ITF-23. Río Piedras, PR: USDA Forest Service, Institute of Tropical Forestry. 8 p.

Zamoni-Mendiburu CA. 1975. Propagación vegetativa por estacas de ocho especies forestales [MS thesis]. Turialba, Costa Rica: University of Costa Rica. 100 p.

Caprifoliaceae—Honeysuckle family

Symphoricarpos Duham. snowberry

Scott C. Walker

Mr. Walker is the project leader at the Utah Division of Wildlife Resources' Great Basin Research Center, Ephraim, Utah

Growth habit, occurrence, and use. Species of the genus *Symphoricarpos* occur in North America from Alaska to Mexico (with 1 additional species native to China). There are over a dozen species and varieties (Evans 1974; SCS 1982); 7 are presented here (table 1). Common names include buckbrush, wolfberry, and other vernacular names. The white-berried species are most commonly known as snowberries and the red-berried species as coralberry (Evans 1974; Grimm 1957; Shiell 1992). Snowberry species are usually 40 to 150 cm tall, erect to spreading, densely opposite-branched, thicket-forming, deciduous shrubs. Leaves are 1 to 8 cm long by 0.3 to 4 cm wide, oval or ovate to roundish, opposite, simple, with entire leaf margins (Welsh and others 1987; Grimm 1957). Snowberry species form distinct colonies by underground rhizomes, except for Parish

snowberry, which layers by rooting at above-ground stem nodes that touch the ground (Mozingo 1987). This dense colony stand pattern results in grazing resistance and fire tolerance, making them suitable for stabilizing disturbed lands. Western snowberry and coralberry have been used to some extent for erosion control (Evans 1974). Snowberry can be quite adaptable to site conditions and can grow on a variety of soil types from sandy to heavy clays and on both alkaline and acidic soils (Plummer 1968; Thames 1977). Most species within the genus are generally quite drought tolerant (Shiell 1992).

The snowberries have considerable value for wildlife, for they produce high-quality forage and good cover for game birds and small animals. The foliage provides considerable forage for big game and livestock, and the berries are

| Scientific name & synonyms | Common name(s) | Natural occurrence* |
|---|---|---|
| S. albus var. albus (L.) Blake S. racemosus Michx. | common snowberry | Hudson Bay to Alaska, S to California, & E to North Carolina |
| S. albus var. laevigatus (Fern.) Blake S. albus ssp. laevigatus (Fern.) Hulten S. rivularis Suksdorf | garden snowberry, Columbia snowberry | S Alaska, S to California, Montana, & Colorado |
| S. occidentalis Hook. | western snowberry, buckbrush | Saskatchewan to British Columbia, wolfberry, N Washington, Utah, New Mexico, to Minnesota, Missouri, & Illinois |
| S. orbiculatus Moench | coralberry, Indian currant, snowberry | New York to North Dakota, S to E Texas & Georgia |
| S. oreophilus var. oreophilus Gray | mountain snowberry, | Southeast variety, Colorado, Arizona, New Mexico, N Sonora, occasionally in Utah |
| S. oreophilus var. utahensis (Rydb.) A. Nels. S. utahensis Rydb. S. vaccinoides Rydb. | Utah snowberry | Northern variety, British Columbia to Montana, S to California, central Nevada, Utah, & Colorado |
| S. rotundifolia var. parishii (Rydb.) Dempster S. parishii Rydb. | Parish snowberry | Southern variety, from S California to Arizona & central Nevada, & barely entering the W edge of Utah |


used by birds and black bear (*Ursus americanus*) (Auger 1994; Banister 1991; Evans 1974; Mozingo 1987). Coralberry, common snowberry, and garden snowberry make desirable ornamental plantings because of their attractive fruits (Evans 1974; Shiell 1992).

Flowering and fruiting. Flowers of coralberry are inconspicuous green and purple, whereas the flowers of other species of snowberry are pinkish to yellowish white. All are bell-shaped with 5 rounded lobes, perfect, and borne in dense axillary or terminal clusters (table 2). The fruit is a 2-seeded berrylike drupe that is 5 to 10 mm long (Mozingo 1987; Shiell 1992; Vories 1981; Welsh and others 1987). Fruit color is white in the snowberry species but dark red, pink, or bluish black in coralberry. Fruits mature mid- to late summer or early fall (mid-June through September) (Evans 1974; Link 1993; Shaw 1984; Shiell 1992; Vories 1981). Each fruit contains 2 nutlets (pyrenes). These are flattened on 1 side and are composed of a tough, bony endocarp, a seedcoat, a fleshy endosperm, and a small embryo (figures 1 and 2). The nutlets are used as seeds. They are dispersed from late fall to the following spring, largely by birds and mammals. Normally, a good seedcrop is produced each year (Evans 1974).

Collection of fruits. Fruits persist on the plants until the following spring, except for those consumed by birds and mammals, making collection of fruit relatively easy (Evans 1974; Link 1993). Collection is done by stripping or flailing the fruit into a hopper or container, or the fruits may

be picked by hand. Those collected in early fall contain considerable moisture and therefore require careful handling to prevent heating (Evans 1974; Vories 1981). Weight of fruits per volume for western snowberry (fresh weight) are 3.6 kg/liter (58 lb/bu) and for coralberry (dry weight) are 0.81 kg/liter (13 lb/bu) (Evans 1974).

Figure 1—Symphoricarpos, snowberry: nutlets of *S. albus* var. *laevigatus*, garden snowberry (**top**); *S. occidentalis*, western snowberry (**center**); and *S. orbiculatus*, coralberry (**bot-tom**).



| Species | Location (& elevation) | Flowering | Fruit ripening |
|-----------------|------------------------------|-----------------|--------------------|
| S. albus | | | |
| var. albus | Michigan | June I-July 31 | Sept I-Oct 31 |
| | Michigan | May I-Sept 30 | Aug I-Oct 31 |
| | Idaho | | - |
| | 700 m | June 5-Aug 5 | Aug I – Sept 5 |
| var. laevigatus | Missoula Co., Montana | | |
| · · | 1,000 m | June 20-Aug 15 | Aug 15-Sept 30 |
| | 1,300 m | July I–July 30 | Aug 25–Sept 20 |
| | 1,650 m | July 15-Aug 30 | Sept 10–Oct 5 |
| | 2,000 m | July 25-Sept 5 | Sept 25–Oct 25 |
| S. occidentalis | Pennington Co., South Dakota | · | · |
| | 750 m | June I-July 31 | Sept I–Oct 31 |
| S. orbiculatus | _ | July I-Aug 31 | Sept I-heavy frost |
| S. oreophilus | Wasatch Plateau, Utah | • , | · |
| · | 2,230 m | June 17–June 26 | Aug 20–Sept 18 |
| | 2,576 m | June 22-June 30 | Aug 17–Sept 12 |
| | 2,698 m | July 2-July 8 | Aug 21–Sept 26 |
| | Northern Utah | • , • , | , |
| | 2,080 m | June 5-June 10 | July 15-Aug 3 |

Extraction and storage of seeds. Twigs, leaves, and other non-fruit debris should first be screened out. Seeds can then be readily extracted by running the fruits through a macerator with water, floating off pulp and empty seeds. Dried fruits should be soaked for several hours before maceration. Remaining seeds and pulp should be dried and then cleaned on an air-screen cleaner (Evans 1974; Link 1993; Shaw 1984; Vories 1981; Wasser 1982). After being dried and cleaned, the seeds are ready for storage. Numbers of cleaned seeds per weight are listed in table 3.

Stored snowberry seeds have been reported to retain good viability when stored dry at low temperature near 5 °C (Vories 1981; Evans 1974). Seeds of coralberry are reported by Vories (1981) to maintain good viability for over 5 years.

Figure 2— Symphoricarpos albus var. albus, common snowberry: longitudinal section through a nutlet.

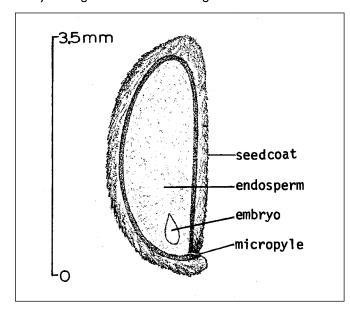
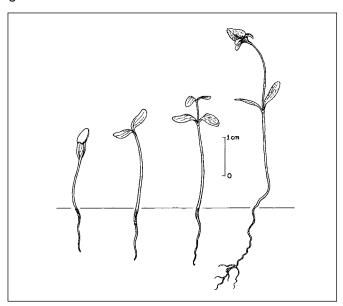


Figure 3—Symphoricarpos albus var. albus, common snowberry: seedling development at 5, 7, 13, and 20 days after germination.



Mountain snowberry germinated to 80% after 7 years, 44% after 10 years, and 8% after 25 years of dry storage in an open warehouse (Stevens and Jorgensen 1994). Dried seedlots of common snowberry stored in a sealed container at 5 °C yielded 45% germination after 2 years, with an additional 35% still sound at the conclusion of the test (Evans 1974). Acceptable purity is 95%, with 80% germination (Shaw 1984).

Pregermination treatments. The nutlet-like seeds of snowberries have a hard endocarp and an undeveloped embryo (Evans 1974; Plummer 1968). Hidayati and others (2001) reported that the endocarp and seedcoat of coralberry are permeable to water; thus the seeds do not have physical dormancy. Warm stratification at room temperature between

| | | Seeds (1,000s)/weight | | | | |
|-------------------------------|----------------|-----------------------|---------|---------|------|---------|
| | Seed wt/ | Range | | Average | | |
| Species | fresh fruit wt | /kg | /b | Люд | /b | Samples |
| S. albus | | | | | | |
| var. albus* | 3 | 119-250 | 54–113 | 167.5 | 76 | 10 |
| var. laevigatus | _ | 86-144 | 39-65.2 | 122 | 55.4 | 5+ |
| S. occidentalis | 5–10 | 114-217 | 52-98.7 | 164 | 74.4 | 6+ |
| S. orbiculatus† | 7 | 298-317 | 135-144 | 308 | 140 | 2 |
| S. oreophilus var. oreophilus | _ | 117–165 | 53-75 | 141 | 53.9 | I |

Source: Evans (1974).

^{*} Number of dried fruits per weight was 39,600/kg (18,000/lb).

[†] Seed yield per weight of dried fruit was 18 to 33 kg/100 kg (18 to 33lb/100lb).

22 to 30 °C for 3 to 4 months has been used to soften the endocarp and is reported to be an adequate treatment for fall-planting where cold stratification will occur naturally (Wasser 1982; Evans 1974). For spring-planting or situations where natural stratification will not occur, a subsequent period of cold stratification at 5 °C for 4 to 6 months is necessary to induce full development of the embryo. Sulfuric acid scarification (soaking for 30 to 60 minutes) can be used in place of warm stratification to soften the endocarp. However, warm stratification has been shown to be more effective than the acid treatment (table 4), possibly because it is necessary for embryo maturation (Evans 1974; Shaw 1984).

In seedlots collected from the Book Cliffs of northeastern Utah, 72.5% of viable seeds germinated after 20 weeks of wet chill at 2 °C; 5 weeks of warm stratification at 10/30 °C did not increase germination substantially. Scarification in the form of passage through a black bear's digestive system actually lowered germination to 51.6% (Auger 1994).

Germination. Results of germination tests of non-stratified seedlots showed 0 to 46% germination at 4 °C for over 12 months, and 55% after 24 months. Under moist warehouse storage conditions, germination ranged from 0% after 1 year to 37% after 24 months, for mountain snowberry (GBRC 1985). Once seedlots have been adequately pretreated, they can be germinated at diurnally alternating temperatures of 20 and 30 °C for 30 days in the light (Akagi

1996; Evans 1974). Germination could be expected to be between 40 to 90% in 28 days (Akagi 1996; Evans 1974). Germination is epigeal (figure 3). Weber and Wiesner (1980) showed that, for common snowberry, tetrazolium chloride (TZ) testing did not distinguish between dormant and non-dormant seeds, but was adequate for viability evaluation.

Nursery practice. Effective propagation from seeds is possible if they are properly treated and given sufficient cold stratification. Desired seedling density in nursery beds is about $325/\text{m}^2$ (30 seedlings/ft²). Seeds should be covered with about 6 mm ($^{1}/_{4}$ in) of soil and 2 cm ($^{3}/_{4}$ in) of mulch. Early shade has been beneficial for seedlings of Indian currant (Evans 1974).

Cuttings and transplanting of pulled-up wildlings and pieces of stem with roots can be especially successful when planted in early spring (Plummer 1968; Vories 1981; Wasser 1982). Expected transplanting establishment success is nearly 90% when proper transplanting techniques are used for both bareroot and container stock (Stevens 1994). Cuttings should be irrigated when set out and as needed afterward until they are well established. Mountain snowberry has been shown to do poorly when planted as 1+0 stock but to perform much better when planted as 2+0 or larger stock (Monsen 1984). Plant competition needs to be reduced to a minimum during the first season. When seeding in rangeland conditions, species should be mixed with other adapted browse and forage plants and preferably planted in rows, strips, or blocks separate from grasses (Wasser 1982).

| | Immersion | Stratific | Germination | |
|-----------------|---|-----------|-------------|-----|
| Species | in H ₂ SO ₄ (min) | Warm* | Cold† | (%) |
| S. albus | | | | |
| var. albus | 60 | 60 | 180 | 35 |
| | 75 | 20 | 180 | 74 |
| var. laevigatus | 20 | 0 | 60 | 1 |
| | 0 | 112 | 182 | 45 |
| | 60 | 84 | 168 | 69 |
| | 0 | 91 | 182 | 87 |
| | 60 | 0 | 140 | 32 |
| S. orbiculatus | 0 | 120 | 120 | 72 |
| | 30 | 20 | 120 | 58 |
| | 30 | 120 | 180 | 81 |

Sources: Evans (1974), Flemion (1934), Flemion and Parker (1942).

^{*} Room temperature.

 $[\]dagger$ 5 to 10 °C.

References

- Akagi ST. 1996. Personal communication. Salt Lake City: Utah Department of Agriculture and Food.
- Auger J. 1994. Viability and germination of seeds from seven fleshy-fruited shrubs after passage through the American black bear (Ursus americanus) [zoology MS thesis]. Provo, UT: Brigham Young University. 48 p.
- Banister R. 1991. Snowberry, Rangelands 13(1): 33-34,
- Billington C. 1943. Sh Bulletin 20: 1–249. Shrubs of Michigan. Cranbrook Institute of Science
- Costello DF, Price R. 1939. Weather and plant-development data as determinants of grazing periods on mountain range. Tech. Bull. 686. Washington, DC: USDA. 31 p.
- Cronquist A, Holmgren AH, Holmgren NH, Reveal JL, Holmgren PK. 1984. Intermountain flora: vascular plants of the Intermountain West. Volume 4. Bronx, NY: New York Botanical Garden. 573 p.
- Evans KE, 1974. Symphoricarpos, snowberry, In: Schopmeyer CS, tech. coord. Seeds of woody plants in the United States. Agric. Handbk. 450. Washington, DC: USDA Forest Service: 787-790.
- Flemion F. 1934. Physiological and chemical changes preceding and during the after ripening of Symphoricarpos racemosus seeds. Contributions of the Boyce Thompson Institute 6:91–102.
- Flemion F, Parker E. 1942. Germination studies of seeds of Symphoricarpos orbiculatus. Contributions of the Boyce Thompson Institute 12:
- GBRC [Great Basin Research Center]. 1985. Unpublished data. Ephraim: Utah Division of Wildlife Resources.
- Grimm WC. 1957. The book of shrubs. Harrisburg, PA: Stackpole Books. 533 p.
- Hidayati SN, Baskin JM, Baskin CC. 2001. Dormancy-breaking and germination requirements for seeds of Symphoricarpos orbiculatus (Caprifoliaceae). American Journal of Botany 88(8): 1444-1445.
- Landis TD, Simonich EJ. 1984. Producing native plants as container seedlings. In: Murphy PM, comp. The challenge of producing native plants for the Intermountain area. Proceedings, Intermountain Nurseryman's Association; 1983 August 8–1 Ĭ; Las Vegas, NV: 16–25.
- Link E. 1993. Native plant propagation techniques for national parks: interim guide. East Lansing, MI: USDA NRCS Rose Lake Plant Materials Center, 197 p.

- Monsen SB. 1984. Use of shrubs on mine spoils. In: Murphy PM, comp. The challenge of producing native plants for the Intermountain area. Proceedings, Intermountain Nurseryman's Association; 1983 August 8–11; Las Vegas, NV: 26–31. Mozingo HN. 1987. Shrubs of the Great Basin: a natural history. Reno:
- University of Nevada Press: 251-254.
- Plummer AP, Christiansen DR, Monsen SB. 1968. Restoring big game range in Utah. Pub. 68-3. Salt Lake City: Utah Division of Fish and Game. 183 p.
- Shaw N. 1984. Producing bareroot seedlings of native shrubs. In: Murphy PM, comp. The challenge of producing native plants for the Intermountain area. Proceedings, Intermountain Nurseryman's Association; 1983 August 8-11; Las Vegas, NV: 6-15.
- Shiell R. 1992. Symphoricarpos orbiculatus. American Nurseryman 176(10): 130.
- SCS [Soil Conservation Service]. 1982. National list of scientific plant names. Volume 1, List of plant names. SCS-TP-159. Washington, DC: USDA Soil Conservation Service, 416 p.
- Stevens R. 1994. Interseeding and transplanting to enhance species composition. In: Monsen SB, Kitchen SG, comps. 1994. Proceedings, Ecology and Management of Annual Rangelands; 1992 May 18-21; Boise, ID. Gen. Tech. Rep INT-GTR-313. Ogden, UT: USDA Forest Service, Intermountain Research Station. 416 p.
- Stevens R, Jorgensen KR. 1994. Rangeland species: germination through 25 and up to 40 years of warehouse storage. In: Monsen SB, Kitchen SG, comps. 1994. Proceedings: Ecology and Management of Annual Rangelands; 1992 May 18–21; Boise, ID. Gen. Tech. Rep INT-313. Ogden, UT: USDA Forest Service, Intermountain Research Station. 416 p.
- Thames JL, ed. 1977. Reclamation and use of disturbed land in the Southwest. Tucson: University of Arizona Press. 682 p.
- Vories KC. 1981. Growing Colorado plants from seed: a state of the art. Volume I, Shrubs. Gen. Tech. Rep INT-103. Ogden, UT: USDA Forest Service, Intermountain Research Station.
- Wasser CH. 1982. Ecology and culture of selected species useful in revegetating disturbed lands in the West. FWS/OBS-82/56. Washington, DC: USDI Fish and Wildlife Service. 347 p.
 Weber GP, Wiesner LE. 1980. Tetrazolium testing procedures for native
- shrubs and forbs. Journal of Seed Technology 5(2): 23-34.
- Welsh SL, Atwood ND, Higgins LC, Goodrich S. 1987. A Utah flora. Great Basin Naturalist Memoirs 9: 1-894.
- Willard EE, 1971. Some factors involved in activation of sprouting in little rabbitbrush and snowberry on summer range [dissertation]. Logan: Utah State University, 116 p.

Oleaceae—Olive family

Syringa L.

lilac

Paul O. Rudolf, Paul E. Slabaugh, and Nancy L. Shaw

Dr. Rudolf (deceased) retired from the USDA Forest Service's North Central Forest Experiment Station; Dr. Slabaugh retired from the USDA Forest Service's Rocky Mountain Forest and Range Experiment Station; Dr. Shaw is a research botanist at the USDA Forest Service's Rocky Mountain Research Station, Forestry Sciences Laboratory, Boise, Idaho

Growth habit, occurrence, and use. The lilac genus comprises about 30 species of deciduous shrubs or small trees with opposite, usually undivided leaves. The genus name—Syringa—is derived from the Greek word syrinx, a "pipe," and refers to the hollow shoots. Lilacs are native to temperate Asia and southeastern Europe (Everett 1982) and were probably introduced to America before 1700 (Heriteau 1990; Wyman 1986). They are grown primarily as ornamentals because of their large, showy, and often fragrant inflorescences (Rehder 1940). Lilacs are generally hardy and long lived (Everett 1982). At least 3 species are used in shelterbelts and windbreaks. Four species or varieties grown for conservation purposes in the United States are discussed in this chapter (table 1); their heights at maturity and years of first cultivation are also listed (Hoag 1965; Rehder 1940).

Hybrids and cultivars. Numerous lilac hybrids and cultivars have been developed for horticultural use. These selections exhibit variation in such characteristics as flower color, period of flowering, and growth habit. Krüssmann (1986) reported that more than 900 cultivars are grown, including more than 800 developed from common lilac (*S. vulgaris* L.). The largest collections and numbers of varieties

are found in the United States. Persian lilac (*S.* × *persica* L.), previously considered a separate species, is now thought to be a hybrid of *S. laciniata* Mill. (*S. afghanica* C.K. Schneid.) (Everett 1982; LHBH 1976; Wyman 1986); a fixed juvenile form of *S. laciniata* (Krüssmann 1986); or a backcross between *S.* × *laciniata* and *S. vulgaris* with *S.* × *laciniata* = *S. protolaciniata* P.S. Green & M.C. Chang × *S. vulgaris* L. (Griffiths 1994).

Flowering and fruiting. Flowers are borne in panicles that develop on the previous year's shoots. The small, perfect flowers have 4-lobed, funnel-shaped to cylindrical corollas and colors ranging from white to violet, purple, and deep reddish purple. Flowers bloom in spring or early summer after development of the foliage (table 2). Seedcrops are produced annually on cultivated plants. The fruit, a 2-celled capsule, is smooth, brown, woody, oblong, and terete or compressed (figure 1). It ripens in late summer or fall. Each capsule contains 4 shiny, brown, lozenge-shaped seeds that are about 13 mm long, 5 mm wide, and more or less obliquely winged at the base (figure 2). Seeds are covered by a thin, brown seedcoat and a thick layer of living endosperm. Cotyledons are large and well developed.

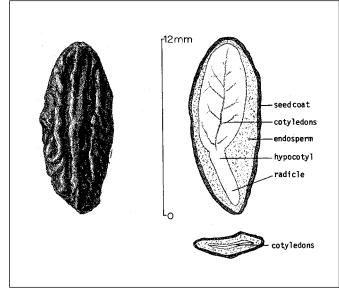
| Scientific name & synonyms | Common name(s) | Occurrence | Height at maturity (m) | Year first cultivated |
|--|--|------------------------------------|---------------------------|-----------------------|
| S.× persica L. | Persian lilac | Iran to NW China | 1.5–3.0 | 1614 |
| S. reticulata ssp. amurensis (Rupr.) RS. Greene & M.C. Chang | Amur lilac, Manchurian lilac | SE Siberia in Amur River region | | |
| S. amurensis Rupr. | | | | |
| S.reticulata var. mandschuria (Maxim.) Hara S. villosa Vahl. S. bretschneideri Lemoine | late lilac, villous lilac | N China to Himalayas | 3.0–3.9 | 1882 |
| S. vulgaris L. | common lilac | SE Europe | 3.0-7.0 | 1563 |

| Species | Location | Flowering | Fruit ripening |
|------------------------------|----------------|--------------------|----------------|
| S. × persica | NE US, Kansas | May-June | Late Mar–Apr |
| S. reticulata var. amurensis | North Dakota | Early June | — |
| | Manitoba | June–July | Sept–Oct |
| S. vulgaris | NE US & Europe | Apr-June | Aug–Oct |
| | Kansas | Late Mar-early May | — |
| | W US | Late Mar-mid-May* | — |

Figure I—Syringa amurense, Amur lilac: fruits (capsules).



Figure 2—Syringa vulgaris, common lilac: exterior view of seed (**left**), longitudinal section through a seed (**top right**), and transverse section (**bottom right**).



Collection of fruits and extraction and storage of

seeds. Mature capsules are hand-harvested in fall. A late (October 9) collection of Amur lilac capsules yielded seeds with greater germinability than an early (September 10) collection (Walker 1968). Harvested fruits should be spread to dry in a well-aerated room (NBV 1946). Air-dried fruits may be crushed in a macerator. A fanning mill is used to remove impurities, but fanning must be done carefully or good seeds will be lost (NBV 1946). Air-dried fruits may also be stored over winter in paper bags. By spring, many seeds will have fallen from the capsules and can be separated by fanning or sieving.

Data on seed yields are available for only 2 species. For common lilac, 45 kg (100 lb) of capsules yielded 0.9 to 3.2 kg (2 to 7 lb) of cleaned seeds (Swingle 1939). The number of cleaned seeds per weight in 16 samples ranged from 74,956 to 286,598/kg (34,000 to 130,000/lb), averaging

189,630/kg (86,000/lb) (Rafn and Son 1928; Rudolf and Slabaugh 1974; Swingle 1939). Average purity of cleaned lots of common lilac seeds is 60% and sound seeds made up 85% (Rudolf and Slabaugh 1974; Swingle 1939). For late lilac, purity of a cleaned seed sample was 91% and number of seeds per weight was 90,830/kg (41,200/lb).

Lilac seeds will remain viable for up to 2 years if stored in bags or sacks in a dry, well-aerated place (NBV 1946). For longer storage, air-dried seeds should be kept in sealed containers or polyethylene bags at 1 to 3 °C (Heit 1967; Walker 1968).

Pregermination treatments. Dormancy varies among species and seed collections, but is usually not very strong (Junttila 1973a). It may be induced by high temperatures during seed development (Junttila 1971).

In common, nodding (*S. reflexa* C.K. Schneid.), and Hungarian lilacs (*S. josikaea* Jacq. F. ex Reichenb.), the mechanical restraint imposed by the endosperm surrounding the radicle imposes an embryo dormancy at low incubation temperatures (9 to 15 °C). This dormancy is generally relieved by embryo excision, wet prechilling at 1 to 9 °C for periods of 30 to 90 days, or application of gibberellic acid (which increases the growth potential of the embryo) (Junttila 1970a&b, 1971; Walker 1968; Wyman 1986). Mechanical resistance of the endosperm decreases prior to germination. At high incubation temperatures (27 to 30 °C), dormancy is imposed by seedcoat and endosperm restriction of oxygen uptake (Junttila 1970b, 1973a, 1974a).

Embryos are generally nondormant. Some nodding lilac embryos, however, may be dormant at high incubation temperatures during the early stages of maturation, whereas some mature embryos are dormant at low incubation temperatures (Junttila 1973b).

Germination tests. Official rules for testing germination of common lilac seeds prescribe a 21-day incubation at 20 °C (ISTA 1966; Isely and Everson 1965). Junttila (1974b) recommends germinating excised common lilac embryos at 24 °C and seeds at 18 °C. Light is not required (Heit 1968b). Maximum germination of late lilac may be obtained by incubating seeds at 30/20 °C in artificial light with a good supply of water (Heit 1974). Test results for 3 lilac species are shown in table 3. Germination is epigeal.

Nursery practice. Rudolf and Slabaugh (1974) recommend that lilac seeds be sown at a rate adjusted to produce 270 to 430 seedlings/m² (25 to 40/ft²). Macdonald (1993) recommends densities of 150 to 200 seedlings/m²

| | % germination | | | | | |
|------------------------------|---------------|-------|-------|--|--|--|
| Species | Average | Range | Tests | | | |
| S. reticulata var. amurensis | 72 | 64–80 | 5 | | | |
| S. villosa | 77 | 70–84 | 2 | | | |
| S. vulgaris | 61 | 33–85 | 13 | | | |
| · · | 44 | _ | 61 | | | |

(14 to 19/ft²) for lining-out stock and 250 to 300/m² (23 to 28/ft²) for rootstocks. For some lots of common lilac seeds, yield of usable 1+0 seedlings has been as low as 12% of viable seeds planted. Seeds may be planted in fall without pretreatment (Cram and others 1960; Heit 1968a), or untreated or wet-prechilled seeds may be planted in spring (LHBH 1976; NBV 1946; Rudolf and Slabaugh 1974). Seeds should be covered with 6 to 9 mm (0.2 to 0.4 in) of soil. A mulch may be helpful on fall-sown beds (Heit 1968a;, Walker 1968). Nursery beds should be given half-shade, kept moist, and protected from late spring frosts (NBV 1946). Field plantings can be made using 1+1 stock (LHBH 1976).

Lilac cultivars are generally propagated vegetatively to maintain genetic constancy (Hartmann and others 1990). Plants are commonly obtained by rooting softwood cuttings under mist. The time-frame for making softwood cuttings, however, is limited to the spring flush of active growth, which extends from slightly before to slightly after flowering, usually a 4- to 6-week period (Macdonald 1993; Wyman 1986). Grafting is often used as an alternative to propagating cuttings, because grafting can be done at any time during the winter. Lilac, privet (*Ligustrum* spp.), and green ash (*Fraxinus pennsylvanica* Marsh.) seedlings are used as rootstocks. Scions cut from vigorous 1-year-old wood should be planted deeply to improve the rooting. Understock can be removed later, thus creating "own-root" plants (Fordham 1959; Hartmann and others 1990).

Root cuttings, budding, layers, divisions, hardwood cuttings, t-budding, and micropropagation are also used for propagation if only small numbers of plants are needed (Everett 1982; LHBH 1976; Macdonald 1993). If vegetative material for propagation is harvested from grafted plants not growing on their own rootstocks, shoots produced by the understock must be avoided.

Lilacs grow on a variety of soils having a pH of 6.0 to 7.5 (Fordham 1959). They do best on moderately rich, moist soils with good drainage and aeration and exposure to full sun (LHBH 1976). Though persistent without care, flowering is enhanced by removal of inflorescences after flowering (deadheading), proper pruning, and periodic fertilization (Macdonald 1993; Wyman 1986).

- Caprio JM, Snyder RD. 1989. Within-station analysis of hourly thermal and solar thermal phenological models for flowering of *Syringa vulgaris* L. In: Driscoll D, Box EO, eds. Proceedings, 11th International Society of Biometeorology Congress. The Hague: SPB Academic Publishing: 53–65.
- Cram WH, Nagy MH, Lindquist CH. 1960. Propagation research. Forest Nursery Station Summary Report. Indian Head, SK: Canadian Department of Agriculture, Research Branch: 16–18.
- Cumming WA. 1963. Late flowering lilacs for the prairies, Prairie Gardening 20: 95.
- Everett TH, ed. 1982. The New York Botanical Garden illustrated encyclopedia of horticulture. Volume 10, STE–ZY. New York: Garland Publishing: 3225–3601.
- Fordham AJ. 1959. Propagation and care of lilacs. Arnoldia 19: 36–44. Griffiths M. 1994. Index of garden plants. Portland, OR: Timber Press. 1234 p.
- Hartmann HT, Kester DE, Davies FT Jr. 1990. Plant propagation principles and practices. 5th ed. Englewood Cliffs, NJ: Prentice-Hall. 647 p.
- Heit CE. 1967. Propagation from seed: 11. Storage of deciduous tree and shrub seeds. American Nurseryman 126: 12–13, 86–94.
- Heit CE. 1968a. Propagation from seed: 15. Fall planting of shrub seeds for successful seedling production. American Nurseryman 128: 8–10.
- Heit CE. 1968b. Thirty-five years' testing of tree and shrub seed. Journal of Forestry 66: 632–634.
- Heit CE. 1974. Laboratory germination and testing method for *Syringa villosa* (late lilac) seed. Newsletter of the Association of Official Seed Analysts 48: 26–28.
- Heriteau J. 1990. The National Arboretum book of outstanding garden plants. New York: Simon and Schuster: 292 p.
- Hoag DG. 1965. Trees and shrubs for the Northern Plains. Minneapolis:Lund Press. 376 p.Hulbert LC. 1963. Gates' phenological records of 132 plants at Manhattan,
- Hulbert LC. 1963. Gates' phenological records of 132 plants at Manhattan Kansas, 1926–1955. Transactions of the Kansas Academy of Science 66: 82–106.
- ISTA [International Seed Testing Association]. 1966. International rules for seed testing. Proceedings of the International Seed Testing Association 31: 1–152.
- Isely D, Everson LE, eds. 1965. Rules for testing seeds. Proceedings of the Association of Official Seed Analysts 54: I–112.
- Junttila O. 1970a. Effects of gibberellic acid and temperature on the germination of *Syringa vulgaris* L. and *S. reflexa* Schneid. Meldinger fra Norges Landbrukshøgskole 49(36): 1–8.

- Junttila O. 1970b. Effects of stratification, growth substances and temperature on the germination of some Syringa species. Meldinger fra Norges Landbrukshøgskole 49(35): 1–58.
- Junttila O. 1971. Effects of mother plant temperature on seed development and germination in *Syringa reflexa* Schneid. Medlinger fra Norges Landbrukshøgskole 50(10): 1–16.
- Junttila O. 1973a. The mechanism of low temperature dormancy in mature seeds of *Syringa* species. Physiologia Plantarum 29: 256–263.
- Junttila O. 1973b. Seed and embryo germination in Syringa vulgaris and S. reflexa as affected by temperature during seed development. Physiologia Plantarum 29: 264–268.
- Junttila O. 1974a. Effects of low oxygen concentrations on the germination of *Syringa* seeds. Zeitschrift für Pflanzenphysiologie 74: 168–171.
- Junttila O. 1974b. Seed quality and seed production of woody ornamentals in Scandinavia. Medlinger fra Norges Landbrukshøgskole 53: 1–41.
- Krüssmann G. 1986. Manual of cultivated broad-leaved trees and shrubs. Volume 3, PRU–Z. Handbuch der Laubgehölze. Portland, OR: Timber Press. 510 p.
- LHBH [Liberty Hyde Bailey Hortorium]. 1976. Hortus third: a concise dictionary of plants cultivated in the United States and Canada. New York: Macmillan. 1290 p.
- Macdonald B. 1993. Practical woody plant propagation for nursery growers. Volume 1. Portland, OR: Timber Press. 669 p.
- NBV [Nederlandsche Boschbouw Vereeniging]. 1946. Boomzaden: Handleiding inzake het oogsten, behandelen, bewaren en witzaaien van boomzaden. Wageningen, The Netherlands: Ponsen and Looijen. 171 p.
- Rafn J and Son. [nd, circa 1928]. Skovfrökontoret's Fröanalyser gennem 40 Aar, 1887–1927. Udfört paa Statsfrökontrollen I Köbenhavn. 5 p.
- Rehder A. 1940. Manual of cultivated trees and shrubs hardy in North America. 2nd ed. New York: Macmillan. 996 p.
- Rudolf PO, Slabaugh PE. 1974. Syringa L., lilac. In: Schopmeyer CS, tech. coord. Seeds of woody plants in the United States. Agric. Handbk. 450. Washington, DC: USDA Forest Service: 791–793.
- Swingle CF, comp. 1939. Seed propagation of trees, shrubs, and forbs for conservation planting. SCS-TP-27. Washington, DC: USDA Soil Conservation Service. 198 p.
- Walker J. 1968. Immature vs. mature seed. Western Canadian Society of Horticulture Proceedings 24: 70–72.
- Wyman D. 1986. Wyman's gardening encyclopedia. New York: Macmillan. 1221 p.

Tamaricaceae—Tamarix family

Tamarix chinensis Lour.

saltcedar or five-stamen tamarisk

Wayne D. Shepperd

Dr. Shepperd is a research silviculturist at the USDA Forest Service's Rocky Mountain Research Station, Fort Collins, Colorado

Synonym. *T. pentrandra* Pall.

Growth habit, occurrence, and use. Saltcedar (Tamarix chinensis (Lour.)) and smallflower tamarisk (T. parviflora DC.) hybridize in the Southwest (Baum 1967; Horton and Campbell 1974) and are deciduous, pentamerous tamarisks that are both commonly referred to as saltcedar. Saltcedar is a native of Eurasia that has naturalized in the southwestern United States within the last century. It was introduced into the eastern United States in the 1820s (Horton 1964) and was once widely cultivated as an ornamental, chiefly because of its showy flowers and fine, graceful foliage. However, saltcedar has been an aggressive invader of riparian ecosystems in the Southwest (Reynolds and Alexander 1974) and is the subject of aggressive eradication campaigns. It achieves heights of 12 m and trunk diameters of 0.5 m in southern New Mexico and trans-Pecos Texas (Everitt 1980). Although considered a threat to native vegetation, saltcedar has been utilized for browse, firewood, and lumber and also to produce premium honey (Everitt 1980). Saltcedar is halophytic and tolerates an extreme range of environments from below sea level to above 2,100 m (Everitt 1980). Though a riparian plant, it is also drought tolerant and can survive indefinitely in non-saturated soils, making it a "facultative phreatophyte" (Turner 1947). In some areas, saltcedar thickets are valued nesting habitat for white-winged doves (Reynolds and Alexander 1974). Saltcedar can naturally reproduce vegetatively from roots and can layer when foliage is buried by sediment (Everitt 1980). These prodigious reproductive capabilities are well suited to colonizing riverbanks and disturbed areas (Horton and others 1960). Because saltcedar is a heavy water user, its spreads rapidly along drainages and flood plains—for example, the infested area increased from 4,000 to 364,000 ha in 41 years (1920 to 1961), (Robinson 1965)—and has required extensive eradication or control efforts.

Flowering and fruiting. The pink to white flowers, borne in terminal panicles, bloom from March through September. A succession of small capsular fruits ripen and split open during the period from late April through October in Arizona (Horton and others 1960). Seeds are minute and have an apical tuft of hairs (figures 1 and 2) that facilitates dissemination by wind. Large numbers of small short-lived seeds are produced that can germinate while floating on water, or within 24 hours after wetting (Everitt 1980).

Collection, extraction, and storage. Fruits can be collected by hand in the spring, summer, or early fall. It is not practical to extract the seeds from the small fruits. At least half of the seeds in a lot still retained their viability after 95 weeks in storage at 4.4 °C, but seeds stored at room temperature retained their viability for only a short time (Horton and others 1960).

Figure 1—Tamarix chinensis, saltcedar: longitudinal section through a seed.

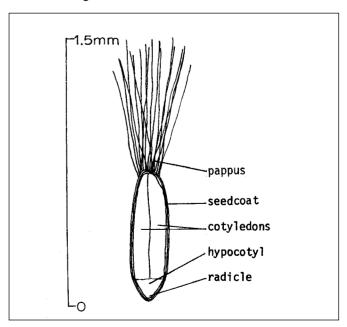



Figure 2—Tamarix chinensis, saltcedar: dry seed (A) and seedling development at the following intervals after moistening the seed—several hours (B), 8 hours (C), 24 hours (**D**), 40 hours (**E**), 48 hours (**F**) (drawings by Dennis C. lackson, from Horton and others 1960).



Germination tests. Fresh seeds usually germinate within 24 hours after imbibing water (figure 2). No pretreatment is necessary. Germination tests have been run in moist soil in covered petri dishes at room temperature. The germination rate after 24 hours averaged 78% and the percentage germination after 6 days was 88% (Horton and others 1960). Seed can survive up to a year in cold storage (Merkel and Hopkins 1957).

Nursery practice. Germination and survival is favored by fine-grain sediment. Bare, sunny, saturated soil is ideal for the first 2 to 4 weeks of life, but survival is limited because of slow early seedling growth (Everitt 1980). Top height averages about 2.5 cm (1.0 in) 30 days after emergence, and seedlings average only 10 cm (4 in) tall after 60 days. At this time, roots are about 15 cm (6 in) long. Soil must be kept continuously moist during this establishment period; 1 day of drought can kill most seedlings (Reynolds and Alexander 1974).

Saltcedar is also readily propagated from cuttings. Cuttings will root during any season, if planted in moist soil at 16 °C (Gary and Horton 1965). Hardwood cuttings should be at least 2 cm ($\frac{3}{4}$ in) thick. A peat and perlite medium under mist works well with softwood cuttings, but root systems may be sparse and difficult to handle (Dirr and Heuser 1987). Seedlings are hearty after they become established and can withstand severe drought (Horton and others 1960). Softwood cuttings should be weaned from mist as soon as rooting begins to avoid decline from excessive moisture (Dirr and Heuser 1987).

References

Baum BR, 1967. Introduced and naturalized tamarisks in the United States and Canada. Quarterly Journal of Horticulture Taxonomy 15(1): 19–25. Dirr MA, Heuser CW Jr. 1987. The reference manual of woody plant propagation. Athens, GA: Varsity Press. 239 p.

Everitt BL. 1980. Ecology of saltcedar: a plea for research. Environmental Geology 3(2): 77–84.

Gary HL, Horton JS. 1965. Some sprouting characteristics of five-stamen tamarisk. Res. Note RM-39. Fort Collins, CO: USDA Forest Service, Rocky Mountain Forest and Range Experiment Station. 7 p.

Horton HL. 1964. Notes on the introduction of deciduous tamarisks. Res. Note RM-16. Fort Collins, CO: USDA Forest Service, Rocky Mountain Forest and Range Experiment Station. 7 p.

Horton JS, Campbell CJ. 1974. Management of phreatophyte and riparian vegetation for maximum multiple use values. Res. Pap. RM-117. Fort Collins, CO: USDA Forest Service, Rocky Mountain Forest and Range Experiment Station. 23 p.

Horton JS, Mounts FC, Kraft JM. 1960. Seed germination and seedling establishment of phreatophyte species. Stn. Pap. 48. Fort Collins, CO: USDA Forest Service, Rocky Mountain Forest and Range Experiment Station. 26 p.

Merkel DL, Hopkins HH. 1957. Life history of saltcedar. Transactions of the Kansas Academy of Science 60(4): 360-369.

Reynolds HG, Alexander RR. 1974. Tamarix pentandra Pall., five-stamen tamarisk. In: Schopmeyer CS, tech. coord. Seeds of woody plants in the United States, Agric, Handbk, 450, Washington, DC: USDA Forest Service: 794-795.

Robinson TW. 1965. Introduction, spread, and areal extent of salt-cedar (Tamarix) in the western states. Prof. Pap. 49 I-A. Washington DC: USDI Geological Survey, 11 p.

Turner RM. 1974. Quantitative and historical evidence of vegetation changes along the upper Gila River, Arizona. Prof. Pap. 655-H. Washington DC: USDI Geologic Survey: I-20.

Taxodiaceae—Redwood family

Taxodium L.C. Rich.

baldcypress

Franklin T. Bonner

Dr. Bonner is a scientist emeritus at the USDA Forest Service's Southern Research Station, Mississippi State, Mississippi

Growth habit, occurrence, and use. Baldcypresses are large deciduous conifers that occur naturally in wetlands of the Southeastern and Gulf Coastal Plains. Two species, once classified as varieties of a single species, are now recognized (table 1). The ranges of these species overlap in the Southeast and Gulf South; baldcypress extends much further north and west, however. They are often difficult to identify where mixed (Wilhite and Toliver 1990). Baldcypress may be encountered in almost all temperate regions of the world, as it has been planted extensively as an ornamental. It was introduced in Europe as early as 1640 (Bonner 1974). Baldcypress wood is well-known for its use in boat construction, pilings, interior trim, flooring, paneling, and many other items. It is an important source of wildlife food and habitat and a valuable component of wetland hydrology (Wilhite and Toliver 1990).

Flowering and fruiting. The monoecious flowers of baldcypress appear in March to April, before the leaves. The male catkins are about 2 mm in diameter and are borne at the end of the previous year's growth in slender, purplish, tassel-like clusters 7 to 13 cm long. Female conelets are found singly or in clusters of 2 or 3 in leaf axils near the ends of the branchlets (Vines 1960; Wilhite and Toliver 1990). The globose cones turn from green to brownish purple as they mature in October to December. Flowering and fruiting of pondcypress is essentially the same as for bald-

Figure I—*Taxodium, baldcypress:* cones of *T. distichum,* baldcypress (**top**) and *T. ascendens*, pondcypress (**bottom**).



cypress (Wilhite and Toliver 1990). Baldcypress cones are 13 to 36 mm in diameter (figure 1), and consist of a few 4-sided scales that break away irregularly after maturity. Each scale bears 2 irregularly shaped seeds that have thick, horny, warty

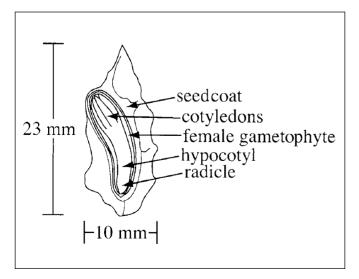
| Scientific name & synonym(s) | Common name(s) | Occurrence | | |
|--|---|--|--|--|
| T. ascendens Brongn. | pondcypress, pond baldcypress, | Coastal plain from Virginia to | | |
| T. distichum var. imbricarium (Nutt.) Croom T. distichum var. nutans (Ait.) Sweet | cypress | Florida & Louisiana | | |
| T. distichum (L.) Rich. | baldcypress, common bald cypress, gulf cypress, red cypress, tidewater red cypress, white cypress, yellow cypress, cypress | Coastal plain from Delaware & Florida W to Texas & N to Illinois in Mississippi River Valley; planted from Michigan to Massachuset | | |

coats and projecting flanges (figures 2 and 3). Collections from 45 families of baldcypress from Mississippi to Texas found that cones contained anywhere from 2 to 34 seeds, with an average of 16 (Faulkner and Toliver 1983). The proportion of seeds with embryos is frequently less than 50%, however. Some seeds are borne every year, and good crops occur at 3- to 5-year intervals.

Figure 2—*Taxodium*, baldcypress: seeds of *T. distichum*, baldcypress (**top**) and *T. ascendens*, pondcypress (**bottom**).



Figure 3—*Taxodium distichum*, baldcypress: longitudinal section through a seed.



Two insect pests destroy significant amounts of bald-cypress and pondcypress seeds—southern pine coneworm (*Dioryctria amatella* (Hulst)) and baldcypress coneworm (*D. pygmaeella* Ragonot). The baldcypress seed midge (*Taxodiomyia cupressi* Schweinitz) forms small round galls inside the cones of baldcypress (Hedlin and others 1980; Merkel 1984). The seed midge apparently does little damage to seeds, but the galls are difficult to separate from the seeds and become a quarantine problem for seed exporters.

Collection, extraction, and storage. Mature, dry cones can be picked by hand from standing or felled trees and spread in a thin layer for air-drying. The dried cones should be broken apart by flailing or dry maceration. The resin in the cones presents a major problem in separation and cleaning because it causes seeds and cone fragments to stick together. The resin also gums up mechanical macerators. One possible solution is to place the dried seeds and cone fragments in a freezer to harden the resin, then run them through a macerator again while the resin is still in a solid state. Resin can be cleaned from equipment with alcohol or other organic solvents.

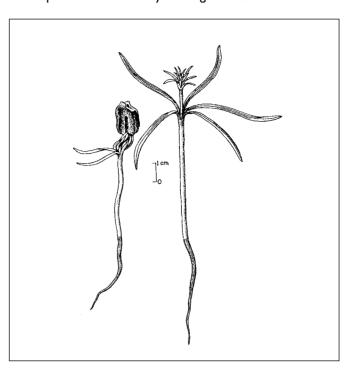
The number of seeds per cone volume for baldcypress averages about 58 kg/hl (45 lb/bu) of fresh cones. About 50 kg of seeds can be obtained from 100 kg (110 lb/220 lb) of fresh cones, and there are 7,300 to 10,000 cones/hl (2,600 to 3,550 cones/bu) (Bonner 1974). For baldcypress, the average number of cleaned seeds per weight determined from 26 samples was 11,500/kg (5,200/lb) with a range of 5,600 to 18,500/kb (2,540 to 8,400/lb). One sample of pondcypress from Florida contained about 9,000 seeds/kg 4,100 seeds/lb) (Bonner 1974). Baldcypress seeds keep well in dry storage at 2 to 5 °C for at least 3 years. Because they appear to be orthodox in storage behavior, longer storage under the same conditions will probably succeed.

Germination. Baldcypress seeds exhibit a moderate amount of dormancy that can be overcome by cold stratification (table 2). For germination testing, moist stratification for 30 days at 3 to 5 °C is recommended, followed by 28 days of testing at alternating temperatures of 20 °C for 16 hours (dark) and 30 °C for 8 hours (light) (ISTA 1993). Studies with collections from the Gulf Coast region suggested that dormancy in both species is regulated by the seedcoat, and any treatment that softens or weakens the coats will increase rate of germination. Soaking for 4 hours in concentrated sulfuric acid was recommended as the easiest treatment (Murphy and Stanley 1975). An alternative method for nursery use has been to soak the seeds in water

at 4 °C for 90 days or until ready to plant in the spring. Pondcypress seeds respond well to 60 to 90 days of stratification at 4 °C in peat moss, preceded by a 24- to 48-hour soak in 0.01% citric acid (Bonner 1974). In addition to the test conditions recommended in table 2, tetrazolium staining can be used to determine viability (ISTA 1993).

Nursery practice. Spring-sowing of pretreated seeds and fall-sowing (December) of untreated seeds are both practiced. The latter method has proved successful in northern nurseries. Seeds and cone scales can be broadcast or drilled together and should be covered 6 to 12 mm ($^{1}/_{2}$ to $^{3}/_{4}$ in) deep with sand, soil, or peat moss. Beds should then be mulched with leaves or other material, especially when fall sowing is used. Shade may be needed in the South from June to September, and beds must always be well watered. The resinous seeds are not eaten to any extent by rodents or birds (Bonner 1974). Germination is epigeal (figure 4). Rooting of cuttings is difficult but possible, as is grafting (Dirr and Heuser 1987).

Figure 4—*Taxodium distichum*, baldcypress: seedling development at 3 and 8 days after germination.



| Table 2 — <i>To</i> | axodium, bald | cypress: ge | rminatior | n test condit | tions and re | esults on s | tratified seed | llots | |
|----------------------------|------------------|-------------|-----------|-----------------|--------------|-------------|----------------------|-------|---------|
| | Germinatio Daily | | | | Germinative | | Germinitive capacity | | |
| Species | light (hr) | Medium | Day | p (°C) Night | Days | (%) | Days | (%) | Samples |
| T. ascendens | 8 | Kimpak | 30 | 20 | 30 | 76 | 8 | 93 | 4 |
| T. distichum | 8 | Kimpak | 30 | 20 | 30 | 67 | 17 | 74 | 7 |

Sources: Bonner (1974), ISTA (1996).

Germ = germinitive; percentages are based on full seeds only.

References

Bonner FT. 1974. Taxodium distichum (L.) Rich., baldcypress. In: Schopmeyer CS, tech. coord. Seeds of woody plants in the United States. Agric. Handbk. 450. Washington, DC: USDA Forest Service: 796–798.

Dirr MA, Heuser CW Jr. 1987. The reference manual of woody plant propagation: from seed to tissue culture. Athens, GA: Varsity Press. 239 p.

Faulkner S, Toliver J. 1983. Genetic variation of cones, seed, and nurserygrown seedlings of baldcypress (*Taxodium distichum* (L.) Rich.) provenances. In: Proceedings, 17th Southern Forest Tree Improvement Conference; 1983 June 7–9; Athens, GA. Spons. Pub. 39. Southern Forest Tree Improvement Committee: 281–288.

Hedlin AF, Yates HÖ III, Tovar DC, Ebel BH, Koerber T, Merkel EP. 1980. Cone and seed insects of North American conifers; North American Forestry Commission, Study Group on Forest Insects and Diseases. Ottawa: Canadian Forestry Service. 122 p.

ISTA [International Seed Testing Association]. 1993. International rules for seed testing: rules 1993. Seed Science and Technology 21 (Suppl.): 1–259

Little EL Jr. 1979. Checklist of United States trees (native and naturalized). Agric. Handbk. 541. Washington, DC: USDA Forest Service. 375 p.

Merkel EP. 1984. The baldcypress coneworm, *Dioryctria pygmaeella* Ragonot (Lepidoptera: Pyralidae). In: Yates HO III, ed. Proceedings, Cone and Seed Insects Working Party Conference; Working Party S2-07.01; 1983 July 31–August 6; Athens, GA. Asheville, NC: USDA Forest Service, Southeastern Forest Experiment Station: 85–90.

Murphy JB, Stanley RG. 1975. Increased germination rates of baldcypress and pondcypress seed following treatments affecting the seed coat. Physiologia Plantarum 35: 135–139.

Vines RA. 1960. Trees, shrubs, and woody vines of the Southwest. Austin: University of Texas Press. I 104 p.

Wilhite LP, Toliver JR. 1990. Taxadium distichum (L.) Rich., baldcypress. In: Burns RM, Honkala BH, tech. coords. Silvics of North America. Volume I, Conifers. Agric. Handbk. 654. Washington, DC: USDA Forest Service: 563–572.

Taxaceae—Yew family

Taxus L.

yew

Nan C. Vance and Paul O. Rudolf

Dr. Vance is a research plant physiologist at the USDA Forest Service's Pacific Northwest Research Station, Corvallis, Oregon; Dr. Rudolf (deceased) retired from USDA Forest Service, North Central Research Station

Growth habit. The yews—members of the genus Taxus of the family Taxaceae—are non-resinous evergreen gymnosperms that are widely distributed throughout the moderate zone of the Northern Hemisphere (table 1). They grow primarily in the understory of moist, forested habitats in cool, temperate to subtropical climates (Price 1990). The growth form may be a tree or a shrub. In the understory, the yew's sprawling branchiness and spreading crown enable it to capture light gaps in the canopy. The tree may convert to shrub form if the main shoot is injured or declines and is replaced by lateral branches or new growth. Shrubbiness may also be sustained by frequent browsing. Crowns of these shrubby forms may attain as much as 24 m in diameter (Bugala 1978). The main stem of the yew tree can become quite stout in proportion to its height. Often the large diameter is attained by multiple stems that have fused over time. English yew has reached great age (1,000+ years) and girth,

especially those planted in country churchyards (Lewington and Parker 1999).

Cultivated for centuries, the many English yew cultivars show distinct morphological differences in growth form and habit and in needle form and color (Krüssmann 1983). Since the 1920s, cultivars of T. \times media Rehder (a hybrid of English and Japanese yews) have increased the number and variety of these commercially important ornamental shrubs (Chadwick and Keen 1976). The height of most yew species ranges from 6 to 12 m, although open-grown English yew may reach heights of 12 to 25 m and grow extremely thick trunks up to 17 m in girth (Krüssmann 1983; Lewington and Parker 1999). Florida yew is a small, broad tree, about 1 to 5 m in height at maturity (Redmond 1984). Pacific yew trees growing in the wild may reach diameters as large as 6 m and heights up to 18 m under favorable conditions (Bolsinger and Jaramillo 1990). A shrubby form of the

| Scientific name & synonym(s) | Common name | Occurrence |
|--|--|---|
| T. baccata L. T. baccata ssp. eubaccata Pilger. | English yew, common yew | Throughout Europe & Algeria, N Iran & the Himalayas |
| T. brevifolia Nutt. T. baccata ssp. brevifolia Pilger. | Pacific yew | From SE Alaska S to N California & central Nevada; E to coastal Oregon & Washington to W Montana |
| T. canadensis Marsh. T. baccata ssp. canadensis Pilger. | Canada yew, eastern yew, ground hemlock | E from Ontario into E Canada, S to Virginia & Tennessee |
| T. chinensis (Pilger.) Rehder T. celebica (Warburg) Li. T. mairei S.Y. Hu ex Liu. T. yunnanensis Cheng & L.K.Fu. | Chinese yew, Maire yew, Yunnan yew | Central & W China from Yunnan to Guangxi |
| T. cuspidata Sieb. & Zucc. T. baccata ssp. cuspidata Pilger. | Japanese yew | Throughout Japan & in E China |
| T. floridana Nutt. ex Chapman T. baccata ssp. floridana Pilger. | Florida yew | Along Appalachicola River bluffs in N Florida |
| T. globosa Schitdl. T. baccata ssp. globosa Pilger. | Honduran yew, Guatemalan yew, Mexican yew | From NE Mexico to Guatemala & El Salvador |
| T. wallichiana Zucc. T. baccata ssp. wallichiana Pilger. | Himalayan yew | Himalayan Mtns from E Afghanistan & N India, E to Tibet, Burma & the Philippines |

Pacific yew is common east of the Cascade Divide (Arno and Hammerly 1977).

Occurrence. Eight of the recognized species of yews grow in the United States (Krüssmann 1983; Rehder 1951) (table1). English, Japanese, and Himalayan yews occur in Europe and Asia (Bugala 1978; Voliotis 1986) and Honduran, Florida, Canada, and Pacific yews occur in North America (Little 1971) (table 1). Chinese yew, considered a separate species in Chinese flora, is found in the mountainous regions of China up to about 3,000 m (Lee 1973; Zhang and Jia 1991). *Taxus mairei* (Lemee et Level.) S.Y. Hu & Liu; *T. yunnanensis* Cheng and L.K. Fu; and *T. celebica* (Warburg) Li may also be identified as sub-species or varieties of *T. chinensis* (Krüssmann 1983). Species classification within the genus is disputed and its phylogeny is not well understood (Bugala 1978; Voliotis 1986).

Of the 4 species native to the North American continent, 3 of them—Pacific, Canada, and Florida yews—occur in the United States. Honduran yew ranges from Honduras to southern Mexico. Of the species growing in the United States, Pacific yew has the most widespread range (table 1), and Florida yew, which is confined to the Appalachicola River bluffs in northwest Florida, the most restricted. Although distinct geographic races have not been fully established, allozyme evaluation of 54 Pacific yew populations from 174 geographic areas indicate that Sierra Nevada populations were genetically distinct from Idaho, Montana, and northeast Oregon populations (Doede and others 1993). Six geographic seed zones established by the Oregon State Department of Forestry divide Oregon into north coast, south coast, Willamette valley, south valley, north Cascades, south Cascades; and an elevation band in the Cascades separated at 762 m (Randall 1996).

Taxus is the only genus of the yew family of economic importance (Price 1990). For centuries, indigenous people have used yew species in traditional utensils and medicines (Hartzell 1991). North American indigenous people used yew for implements, including bows and dip-net and drum frames, as well as for medicines (Alaback and others 1994). In Europe and Asia, the wood of the tree was once prized for making bows and is still valued for its quality in making fine musical instruments, cabinets, and utensils (Ambasta 1986; Hartzell 1991). Yew has gained additional importance in recent years for a unique class of diterpenoid alkaloids, or taxanes, contained in its needles, bark and seeds (Miller 1980). These taxanes are the source of a chemotherapeutic drug (taxol) used to treat cancer (Rowinsky and others 1990). The fruit-like arils are eaten by birds, and birds and small mammals eat the seeds. Although


rabbits (*Sylvilagus* spp.), deer (*Odocoileus* spp.), and elk (*Cervus elaphus*) feed on foliage, leaves, and shoots of the Pacific yew, the European yew is reportedly toxic to horses and cattle but apparently not to white-tailed deer (*O. virginianus*) (Nisley 2002; Smith 1989; Veatch and others 1988).

Flowering and fruiting. Almost all yew species are dioecious; however, Canada yew is monoecious. Nevertheless, a small percentage of unisexual plants have been observed in this species (Allison 1991). Co-sexuality has been reported in Pacific yew—fruits and seeds have been observed on branches of male trees (DiFazio and others 1996; Owens and Simpson 1986). Co-sexuality and sex reversion have also been reported in other taxa (Chadwick and Keen 1976).

Yew flowers are small and solitary and arise from axillary buds. Female buds consist of single ovules surrounded by bracts. Anthesis is indicated by the appearance of the micropylar opening in the exposed ovule, which eventually develops into a seed. Male buds usually cluster along the underside of the previous season's branches. The male flower at anthesis is a stalked, globose head on which are 14 stamens, each with 5 to 9 microsporangia or pollen sacs. The pollen is shed between February and May (table 2). Dry pollen grains are yellow, indented spheroids, lacking sacci; diameters range from 19 to 26 μ m (Owens and Simpson 1986).

The fruit, which ripens from late summer through autumn, consists of a scarlet fleshy, cup-like aril (figure 1)

Figure I—Taxus canadensis, Canada yew: fruits.



bearing a single, hard, ovate seed up to 6 mm long (figures 2 and 3). The mature seed has a greenish brown to brown seed-coat and is filled with white megagametaphyte tissue (rich in lipids) that surrounds a small embryo 1 to 2 mm long. Times of flowering, fruit ripening, and seed dispersal for each species are listed in table 2.

Little information is available on the frequency of good seedcrops among the yews, but most species produce some seeds almost every year (Chadwick and Keen 1976; Harlow and Harrar 1958). Flowering and seed production was found for Pacific yew in western Oregon to be related to overstory openness and tree vigor (DiFazio and others 1997; Pilz 1996a). However, predation of fruit on trees in the open was higher, limiting seed production (DiFazio and others 1998). For Japanese yew, good crops are reported every 6 to 7 years (Rudolf 1974). English yew begins to produce seeds at about 30 years of age (Dallimore and Jackson 1967).

Figure 2—*Taxus*, yew: seeds of *T. baccata*, English yew (**left**); *T. brevifolia*, Pacific yew (**middle**); *T. canadensis*, Canada yew (**right**).


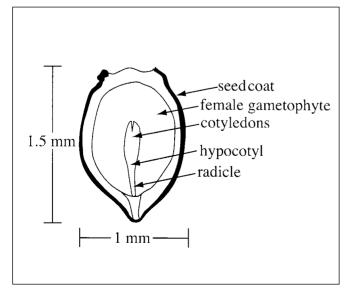


Figure 3—Taxus canadensis, Canada yew: longitudinal section through a seed.



Comparable information for the other species is lacking. For dioecious species, good seedcrops are produced where there is a good intermixture of male and female trees. Pollen may limit seed production in some populations of Canada yew where deer browsing has created widely spaced plants that produce little pollen (Allison 1990). Although pollination was found to be limiting, it was not the primary factor limiting seed production in Pacific yew trees examined in western Oregon (DiFazio and others 1998). Yew seeds have been found to survive in a soil seedbank for several years (Minore and others 1996). Although seeds will germinate under mature overstories in canopy gaps, seedlings may be abundant following disturbance such as burning and overstory removal. However, Crawford (1983) noted that, in Idaho, most abundant yew seedlings were found growing in forest litter and decaying wood.

Collection of fruits. The maturation of seeds and ripening of arils (full expansion and orange-red coloration) may occur over a span of months. Over this time, losses to birds and small mammals such as chipmunks (Eutamias spp.) can be considerable (DiFazio 1995). To prevent losses to predation, yew fruits should be picked frequently from the branches, beginning when individual fruits first ripen. To ensure that adequate amounts of seeds are collected in specific seed collection areas, bagging branches of desirable trees well before fruit ripens is recommended so that fruits are not lost or destroyed by squirrels (Citellus spp.) and other predators (DiFazio and others 1998). If returning repeatedly to individual trees is impractical, harvesters can bag branches in July with light-weight mesh bags and then collect the fruits in late fall.

Randall (1996), when collecting seeds in Oregon and Washington, noted differences in phenology in nursery-grown yews from seeds collected in the coastal range and the Cascades. Seed zones that have been identified should be used for collecting; ideally seeds should be collected from the approximate area where the yew trees will be grown.

Extraction and cleaning. Seeds should be extracted from the fruit shortly after harvest (storage with fruit promotes mold) by macerating the fleshy arils in water. A blender with the blades covered by rubber tubing (Munson 1986) and set at low speed will efficiently and quickly separate seeds from arils without damaging seeds. Light, unfilled seeds float to the top and can be easily removed. In some species, the membranous outer seedcoat is partially destroyed during extraction; in others, it remains tightly fixed to the bony inner coat. After extraction, excess moisture should be dried from seeds. Seeds can then be weighed, sown, cold-stored, or stratified as soon as possible. The

number of cleaned seeds per weight is listed in table 3. Purity of seedlots generally ranges from 96 to 100%, and soundness, from 78 to 99% (Rudolf 1974).

Storage. Yew seeds are orthodox in storage characteristics and, if kept at low moisture content, may be successfully stored frozen for years without losing viability. The viability of yew seeds can be maintained for 5 or 6 years if they are dried just after extraction at room temperature for 1 or 2 weeks and then stored in sealed containers at 1 to 2 °C (Heit 1967). If seeds are dried to 15 to 25% relative humidity (moisture content of 2 to 3%), seedlot viability of greater than 90% can be maintained for weeks at 25 °C. Pacific yew seeds have a high lipid content (mega gametophyte lipid content is about 71% of the dry mass); therefore, long-term storage conditions should maintain seeds at 14% relative humidity and subzero temperatures (Walters-Vertucci and others 1996). Analysis of seeds for cryopreservation indicates that they can be stored at -18 to -20 °C without losing viability, provided that they have reached sufficient maturity, and that they probably will remain viable for decades under these conditions (Walters-Vertucci and others 1996). Yew seeds can be held for several months in cold stratification without losing viability. Reasonably good viability of

English yew seeds was maintained for up to 4 years by storing them in moist sand or acid peat at low temperatures (Rudolf 1974).

Pregermination treatments. Yew seeds are slow to germinate; natural germination usually does not take place until the second spring after seedfall (Suszka 1978). Viable seeds of Pacific yew have been found in soil seedbanks for several years (Minore 1994). Although a variety of birds and small mammals eat, digest, and disperse yew seeds (Bartkowiak 1978), germination does not appear to be hastened by their passing through the alimentary canal of birds. Yew seeds have a strong but variable dormancy that can be broken by warm-plus-cold stratification (Suszka 1978). One recommendation is to hold the seeds for 150 to 210 days at 16 to 18 °C, then for 60 to 120 days at 2 to 5 °C (Heit 1967, 1969). The ISTA rules specify prechilling yew seeds for 270 days at 3 to 5 °C. Steinfeld (1993a) reported on 2 groups of seeds collected in the fall in Oregon that were stratified during the fall and winter. One group was chilled for 1 month and the other was kept at warm temperatures for 5 months and then chilled for 2 months. The seeds were sown in bareroot beds covered with mulch the following spring.

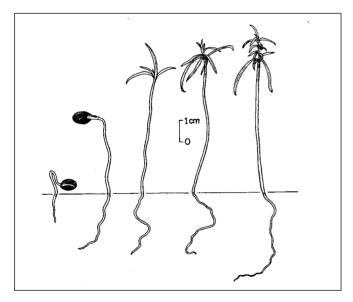
| Species | Location | Flowering | Fruit & seed ripening | Seed dispersal |
|---------------|-----------------------|-----------|-----------------------|----------------|
| T. baccata | W Europe | Mar-May | Aug-Oct | Aug-Oct |
| T. brevifolia | Washington & Oregon | Mar-May | July-Oct | July-Oct |
| T. canadensis | Minnesota & Wisconsin | Apr | Aug-Sept | Aug-Sept |
| T. cuspidata | apan | Apr-June | Sept-Oct | Oct |
| T. floridana | NW Florida | Jan-Mar | Aug-Oct | Aug-Oct |

| | | | Cleaned seeds/we | eight | | |
|---------------|------------------------------------|---------------|------------------|--------|--------|--------|
| | | Range Average | | | | |
| Species | Place collected | /kg | /b | /kg | /b | Sample |
| T. baccata | Western Europe | 13,900-18,000 | 6,300-8,200 | 17,000 | 7,700 | 14 |
| | NE US | 13,200-15,000 | 6,000-6,800 | 14,100 | 6,400 | 3 |
| T. brevifolia | Carson & Skamania Cos., Washington | 32,400-36,200 | 14,700-16,500 | 33,100 | 15,000 | 2 |
| | S Cascades, Oregon | 23,800-25,900 | 10,800-11,800 | 24,950 | 11,300 | 10 |
| | Central Cascades, Oregon | 26,330-39,950 | 12,000-18,200 | 31,077 | 14,100 | 4 |
| T. canadensis | Upper mid-West | 33,000-62,400 | 15,000-28,400 | 46,300 | 21,000 | 4 |
| | Minnesota & Wisconsin | 35,700-38,460 | 16,200-17,500 | 37,000 | 16,800 | |
| T. cuspidata | Japan | 24,700-43,000 | 11,200-19,500 | 31,300 | 14,200 | 7 |
| • | NE US | 14,840-19,300 | 6,700-8,800 | 16,300 | 7,400 | 3 |

Germination was negligible for the cold-treated seeds and about 5% for the warm/cold-treated seeds; however, in the following spring, the germination rate of the remaining seeds combined with that of the previous spring exceeded 95%. No difference in total germination between the 2 treatment groups was detected by the second year.

Germination and seed viability tests. Germination of yew seeds is epigeal (figure 4). Because of the deep dormancy of the seeds, germination will be sporadic over the course of several years. Germination percentages after the first year do not indicate the potential of the seeds to germinate, for germination will continue in the following year (Heit 1969; Pilz 1996b). Official testing rules recommend tetrazolium staining as the first choice in testing, followed by germination in sand at 30 °C for 28 days after 270 days of stratification (ISTA 1993). Cutting tests are also recommended for rapid viability checks. After a seed is carefully split in half with sharp knife or scalpel, the embryo and

Figure 4—Taxus baccata, English yew: seedling development 1, 8, 12, 22, and 39 days after germination.



megagametophyte tissue can be examined. If an embryo is opaque and developed, with visible cotyledon buds, and gametophyte tissue is white and fills the seed cavity, the seed should be considered mature and viable. A tetrazolium test for viability requires cutting seeds to expose tissue, staining for about 24 to 48 hours, then cutting out the embryos. A seed is considered viable if all of the embryo and endosperm is stained (Edwards 1987). Removing embryos from Pacific yew seeds and culturing them on nutrient medium with an energy source such as 2% sucrose has resulted in germination of 70 to 100%. Cleaned, mature seeds showed high germination whether seeds were fresh, cold stored, or stratified (Vance 1995). Embryo germination was shown to improve with a 14-hour photoperiod and up to 50 days of cold treatment in in vitro germination tests of embryos from English and Japanese yews (Flores and others 1993). Test results for 3 species are given in table 4.

Nursery practices. Freshly collected yew seeds can be sown in late summer or early fall of the year of collection, whereas stratified seeds can be sown in the spring of the year following collection. The seeds should be covered with about 1 to 2 cm (.4 to .8 in) of soil, and mulching the seedbed is beneficial (Steinfeld 1993a). Beds should be shaded during the summer. Even with these treatments many seeds often will not germinate until the second spring (Heit 1969; Steinfeld 1993a). Seedlings should be shaded after they emerge the first spring and summer. Rabbits have been observed feeding on Pacific yew seedlings in the bareroot beds at the USDA Forest Service's J. Herbert Stone Nursery at Central Point, Oregon (Steinfeld 1993b). Birds eat seeds, and germinants may be susceptible to damping-off fungi (Fusarium spp.). Although most ornamental yews are propagated by cuttings, seedlings of the Japanese yew cultivar 'Capitata' are germinated from seeds after 3 months of warm stratification (20 °C) followed by 4 months at 5 °C (Hartmann and others 1990). Seedlings are grown 2 to 3 years in seedbeds in a poly house, followed by 2 to 3 more years in liner beds, then 3 or 4 years in a nursery field

| | | Germinatio | n test condit | Germina | | | | |
|---------------|-----------------------|------------|---------------|---------|------|-----|-------|---------|
| Species | Stratification (days) | | Temp (°C) | | | Avg | Range | |
| | Warm | Cold | Day | Night | Days | (%) | (%) | Samples |
| T. baccata | _ | _ | 16 | 10 | _ | 67 | 47–70 | 12 |
| | 120 | 365 | 10–16 | 10–16 | 60 | 47 | _ | I |
| T. brevifolia | _ | _ | 30 | 20 | 60 | 55 | 50-99 | 3 |
| T. cuspidata | 120 | 365 | 10–16 | 10–16 | 60 | 68 | _ | I |

before they are of salable size (Hartmann and others 1990; Shugert 1994). In the first 3 years, 55% shade is used from mid-June until November to reduce stress (Shugert 1994). Young yew plants are susceptible to root weevils. Commercial preparation of nematodes that are effective against weevil larvae can be applied in early spring when soil temperatures reach 7 °C.

All yew species can be successfully propagated by rooting cuttings, and most commercial cultivars are produced this way. Successful stecklings from Pacific, Canada, Florida, and Honduran yews were obtained by rooting cuttings in a greenhouse under shaded conditions, on benches that had bottom heat of about 21 °C, an overhead mist system to maintain high humidity, and cool air temperatures (Hartmann and others 1990; Suszka 1978). On 1- to 2-year-old stems, from healthy branch tips, cuttings should be clipped at an angle and needles removed from the clipped end. Cutting length varies depending on the branch but may range from 10 to 20 cm (Chadwick and Keen 1976). The clipped tip should be dipped in a solution containing a root-

promoting compound such as indole B-indolebutyric acid (IBA) or a-naphthalenacetic acid (NAA) and a fungicide, then stuck to a depth of about 3 cm (1.2 in) in rooting medium. Using 5.000 to 10.000 ppm of IBA dissolved in 50% ethanol and dipping cuttings quickly achieves satisfactory rooting (Hartmann and others 1990). The medium should hold the cuttings, maintain a high moisture content, and be well drained. A mixture of sphagnum peat moss, coarse vermiculite, and perlite or sand will enhance rootability and promote a desirable root system (Copes 1977). If Pacific yew cuttings are stuck in the winter, rooting may begin to occur within 4 to 6 weeks, depending upon species and cultivar but may also take up to 3 or more months. Rooting ability varies widely by clone or cultivar and by the time of year that yews are propagated. Clonally propagated plants should only be used where genetic selection for desired traits is needed in a cultivated setting. Seedlings are preferred over rooted cuttings for reforestation because they have genetic variation that more nearly approximates that of wild populations.

- Alaback P, Antos J, Goward T, Lertzman K, MacKinnon A, Pojar J, Pojar R, Reed A, Turner N, Vitt D. 1994. Plants of the Pacific Northwest Coast. Redmond, WA: Lone Pine Publishing, 527 p.
- Allison TD. 1990. Pollen production and plant density affect pollination and seed production in *Taxus canadensis*. Ecology 7(2): 516–522.
- Allison TD. 1991. Variation in sex expression in Canada yew (*Taxus canadensis*). American Journal of Botany 78(4): 569–578.
- Allison TD. 1995. Personal communication. Bethésda, MD: National Science Foundation.
- Ambasta SP. 1986. The useful plants of India. New Delhi: Council of Scientific and Industrial Research, Publications and Information Directorate, 622 p.
- Arno SF, Hammerly RP. 1977. Northwest trees. Seattle, WA: The Mountaineers. 222 p.
- Bolsinger CL, Jaramillo AE. 1990. Taxus brevifolia Nutt., Pacific yew In: Burns RM, Honkala BH, tech. coord. Silvics of North America. Agric. Handbk. 654. Washington, DC: USDA Forest Service: 573–579.
- Bugala W. 1978. Systematics and variability. In: Bialobok S, ed. The yew: *Taxus baccata* L. [Markiewicz H, trans.]. Nasze Lesne, Warsaw: National Center for Scientific, Technical and Economic Information Service. 149 p.
- Chadwick LC, Keen RA. 1976. A study of the genus *Taxus*. Res. Bull. 1086. Wooster, OH: Ohio Agricultural Research and Development Center. 56 p.
- Copes DL. 1977. Influence of rooting media on root structure and rooting percentage of Douglas-fir cuttings. Silvae Genetica 26: 102–106.
- Crawford, R. 1983. Pacific yew community ecology in north-central Idaho with implications to forest land management [PhD thesis]. Moscow, ID: University of Idaho. 109 p.
- Dallimore W, Jackson AB. 1967. A handbook of Coniferae and Ginkgoaceae. 4th ed. 4 [rev. by SG Harrison]. New York: St. Martin's Press 779 n
- DiFazio, SP, Wilson MV, Vance, NC. 1996. Variation in sex expression of *Taxus brevifolia* in western Oregon. Canadian Journal of Botany 74: 1943–1946.
- DiFazio SP, Vance NC, Wilson MV. 1997. Strobilius production and growth of Pacific yew under a range of overstory conditions in western Oregon. Canadian Journal of Forest Research 27: 986–993.
- DiFazio SP, Wilson MV, Vance NC. 1998. Factors limiting seed production in *Taxus brevifolia* (Taxaceae) in western Oregon. American Journal of Botany 85: 910–918.

- Doede DL, Carroll E, Westfall R, Miller R, Kitzmiller JH, Snader KM. 1993. Geographic variation in allozymes and taxol, and propagation by rooted cuttings in Pacific yew. In: Temple CR, ed. International Yew Resources Conference Extended Abstracts; 1993 March 12–13. Berkeley, CA: University of California: 10–11.
- Edwards DGW. 1987. Methods and procedures for testing tree seeds in Canada. For. Tech. Rep. 36. Ottawa: Canadian Forestry Service. 31 p.
- Flores T, Wagner LJ, Flores HE. 1993. Embryo culture and taxane production in *Taxus* spp. In Vitro Cellular and Developmental Biology Plant 29: 160–165.
- Harlow WM, Harrar ES, 1958. Textbook of dendrology. 4th ed. New York: McGraw-Hill. 561 p.
- Harmann HT, Kester DE, Davies FT, Jr. 1990. Plant propagation principles and practices. 5th ed. Englewood Cliffs, NJ: Regents/Prentice-Hall. 647 p.
- Hartzell H. 1991. The yew tree. Eugene, OR: Hulogosi Press. 319 p.
 Heit CE. 1967. Propagation from seed, part 10: storage methods for conifer seeds. American Nurseryman 126(8): 14–15, 38–54.
- Heit CE. 1969. Propagation from seed: 18. Testing and growing seeds of popular *Taxus* forms. American Nurseryman 179(2): 10–11, 118–128.
- ISTA [International Seed Testing Association]. 1993. International rules for seed testing: rules 1993. Seed Science and Technology 21 (Suppl.): I–259.
- seed testing: rules 1993. Seed Science and Technology 21 (Suppl.): 1–259
 Krüssmann G. 1983. Manual of cultivated conifers. 2nd rev. ed. Berlin: Verlag
 Paul Parey. 361 p.
- Lee S. 1973. Forest botany of China, supplement. November 30, 1973: 1–2. Lewington A, Parker E. 1999. Ancient trees: trees that live for 1000 years. London: Collins and Brown: 66–76.
- Little EL Jr. 1971. Atlas of United States trees. Volume 1, Conifers and important hardwoods. Misc. Pub. 1146. Washington, DC: USDA Forest Service. 9 p. + 200 maps.
- Miller RW 1980. A brief survey of *Taxus* alkaloids and other taxane derivatives, Journal of Natural Products 43: 425–437.
- Minore D, Weatherly HG, Cartmill M. 1996. Seeds, seedlings, and growth of Pacific yew (*Taxus brevifolia*). Northwest Science 70: 223–229.
- Nisley RG. 2002. Personal observation. Avon, CT: USDA Forest Service, Northeastern Research Station.
- Owens JN, Simpson S. 1986. Pollen from conifers native to British Columbia. Canadian Journal of Forest Research 16: 955–967.
- Pilz D. 1996a. Propagation of Pacific yews from seed: Part 1. American Conifer Society Bulletin 13(1): 13–19.

- Pilz D. 1996b. Propagation of Pacific yews from seed: Part 2. American Conifer Society Bulletin 13(2): 80-83.
- Price RA. 1990. The genera of Taxaceae in the southeastern United States. Journal of the Arnold Arboretum 71: 69–91.
 Randall WK, 1996. Forest tree seed zones for western Oregon. Salem:
- Oregon Department of Forestry. 82 p.
- Redmond AM. 1984. Population ecology of *Taxus floridana* (Nutt.), a dioecious, understory tree [MS thesis]. Gainsville: Florida State University.
- Rehder A. 1951. Manual of cultivated trees and shrubs. New York: Macmillan.
- Rowinsy EK, Cazenave LA, Donehower RC. 1990. Taxol: a novel investigational antimicrotubule agent: review. Journal of the National Cancer Institute 82: 1247-1259
- Rudolf PO. 1974. *Taxus* L., yew. In: Schopmeyer CS, tech. coord. Seeds of woody plants in the United States. Agric. Handbk. 450. Washington, DC: USDÁ Forest Service: 799–802.
- Shugert R. 1994. Sexual propagation of Taxus cuspidata 'Capitata'. Grand Haven, MI: Comb. Proceedings of the International Plant Propagation Society; 1990; 43: 467–468. Smith RA. 1989. Comments on diagnosis of intoxication due to *Taxus*.
- Veterinary and Human Toxicology 31: 177.
- Steinfeld D. 1993a. Early lessons from propagating Pacific yew. In: Proceedings, Western Forest Nursery Association Meeting; 1992 September 14–18; Fallen Lake, CA. Gen. Tech. Rep. RM-221. Fort Collins, CO: USDA Forest Service, Rocky Mountain Forest and Range Experiment Station: 92-94.

- Steinfeld D. 1993b. Personal communication. Central Point, OR: USDA Forest Service, JH Stone Nursery.
- Suszka B. 1978. Generative and vegetative reproduction In: Bialobok LS, ed.; Markiewicz H, trans.The yew: *Taxus baccata*. Washington, DC: USDC National Technical Information Service, PB-280 758-T: 87–102.
- Vance NC. 1993. Unpublished observations. Corvallis, OR: USDA Forest Service, Pacific Northwest Research Station.

 Veatch JK, Reid FM, Kennedy GA. 1988. Differentiating yew poisoning from
- other toxicoses. Veterinary Medicine 83: 298-300.
- Voliotis D. 1986. Historical and environmental significance of the yew
- (*Taxus baccata* L.). Israel Journal of Botany 35: 47–52. Walters-Vertucci C, Crane J, Vance NC. 1996. Physiological aspects of *Taxus* brevifolia (Nutt.) seeds in relation to seed storage characteristics. Physiologia Plantarum, 98: 1-12.
- Yatoh Kl. 1957. Conifers of the Kii Peninsula (IV). Mie University Fac[ulty]
- Agric[ulture] B(TSu) 14:111-120.
 Zhang Z, Jia 22.1991. Taxanes from *Taxus chinensis*. Phytochemistry 30: 2345-2348.

Verbenaceae—Verbena family

Tectona grandis L. f.

teak

T. H. Schubert and John K. Francis

Dr. Schubert retired from the USDA Forest Service's Washington Office Timber Management Staff; Dr. Francis retired from the USDA Forest Service's International Institute of Tropical Forestry

Growth habit, occurrence, and use. Native to Southeast Asia in India, Myamar (Burma), Thailand, and Indochina, teak is the only important species of the 3 in the genus Tectona (Schubert 1974). It is a large deciduous tree that reaches maximum heights of 30 to 40 m. It grows best in warm, moist tropical climates with 1,250 to 3,000 mm of mean annual precipitation and a marked dry season of 3 to 6 months (Webb and others 1984). Teak has probably been cultivated for centuries in Asia and has been planted for timber production in India and Burma since at least 1840 (Troup 1921). In the Western Hemisphere, teak has been planted since about 1900, beginning in the Caribbean region (Marshall 1929; Moldenke 1935). Because it is a tropical species, in the continental United States, it grows successfully only in southern Florida. Adaptability trials have been successful in Hawaii (Whitesell and Walters 1976). About 130 ha of teak plantations have been established in Puerto Rico and the U.S. Virgin Islands (Weaver 1993). Teak wood is famous the world over for its strength, durability, dimensional stability, working qualities, and the fact that it does not cause corrosion when in contact with metal (Kukachka 1970; Troup 1921). It is currently used for shipbuilding, fine furniture, trim, decorative objects, veneer for decorative plywood, posts, poles, and fuel (Kukachka 1970; Webb and others 1984).

Geographical races of teak have been distinguished by differences in stem form and rate of growth (Champion 1933). These are not recognized botanically even as varieties, but it is most important when establishing plantations to use seeds from a race that will grow well under local conditions (Beard 1943; Champion 1933; Laurie 1938). In Trinidad, trees grown from seeds of Burmese origin have been more satisfactory than those grown from seeds of Indian origin (Beard 1943).

Flowering and fruiting. The small white, perfect flowers of teak are borne on short pedicels, in large erect terminal panicles, about 2 months after the dry season has ended and the large obovate leaves have emerged. The dates vary somewhat depending on the climatic regime, but flow-

ering generally takes place for several months between June and September, and the fruits ripen $2^{1/2}$ to 3 months later (Chable 1969; Mahapol 1954; Troup 1921; White and Cameron nd). The fruits gradually fall to the ground during the following dry season. The fruit consists of a subglobose, 4-lobed, hard bony stone about 1.2 cm in diameter, surrounded by a thick felty, light brown covering (figure 1), the whole enclosed in an inflated bladder-like papery involucre. The stone (often called a nut) contains 1 to 3, rarely 4, seeds (figure 2) and has a central cavity, giving the appearance of a fifth cell. Schubert (1974) found that the average number of seeds per stone was 1.7. In a survey of the fruits from 23 provenances in India, an average of 51% of the fruits were found to have no seeds, 35% had 1 seed, 12% had 2 seeds, 2% had 3 seeds, and 0.4% had 4 seeds per fruit (Gupta and Kumar 1976).

Figure I—Tectona grandis, teak: **(top)** and side **(bottom)** views of fruits with their bladder-like involucres removed.

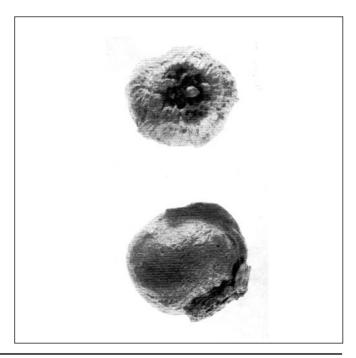
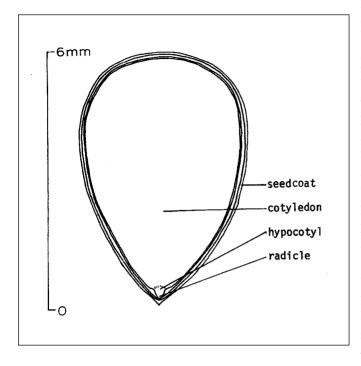


Figure 2—Tectona grandis, teak: longitudinal section through a seed.



Collection, extraction, and storage. Teak has borne viable seeds when only 3 years old (Schubert 1974), and good seedcrops are produced by plantations less than 20 years old (Troup 1921). The bladder-like involucre turns from green to brown when the seeds are ripe. The fruits can be swept up from the ground beneath the trees as they fall or else clipped with pruning poles or shaken from the branches. Drying can be completed by spreading the fruits on racks in the sun. For convenience in handling and storage, the involucre can be removed in a mechanical dehusker or by working a cloth bag half-filled with dried fruits against the ground with a foot and then winnowing to separate the fruits from the chaff. Teak fruits in Honduras average 705/kg (320/lb) with the involucres intact and 880/kg (400/lb) with the involucres removed (Chable 1969). In other parts of the world, the number of clean fruits per weight varies from a low of 880 to a high of 3,070/kg (400 to 1,400/lb) (Champion and Brasnett 1958; Parry 1956). The seeds make up about 3% of the weight of the cleaned fruits (Dabral 1976). Teak seeds are true orthodox in storage behavior and keep best at low temperatures and moisture contents. Keiding (1985) reported that seeds stored at 0 to 4 °C and about 12% moisture for 7 years lost no viability. Seeds from fruits stored in sacks in dry warehouses retained their viability for about 2 years (Kushalappa 1977). Longer periods of storage have not been needed in most areas because teak produces good seedcrops almost every year (Mahapol 1954; Troup 1921).

Germination tests. Cut tests of fruits on 56 collections from across the range of teak revealed a potential mean viability of 71% and ranged from 40 to 96% (Danish/FAO Forest Tree Seed Centre 1973). Laboratory germination tests should be carried out in sand at a constant 30 °C for 28 days. Pretreatment to stimulate germination should be 6 repetitions of soaking the fruits in water, followed by 3 days of drying (ISTA 1993). Germination in nursery beds in various parts of the world has varied from 0 to 96% in periods varying from 10 days to 3 months. Seeds extracted from the fruits and treated with fungicide gave a germination of 54% in 12 days (Dabral 1976). Because it is difficult to extract teak seeds from their fruits and untreated teak fruits give protracted, often low and unpredictable germination, some pre-treatment is usually applied to fruits. Various pretreatments to hasten or improve germination have been used. Soaking the fruits in water for several days, or alternate wetting and drying as in laboratory testing, have proven effective (Schubert 1959; Troup 1921; White and Cameron nd). In one test, clean fruits were pretreated by 5 cycles of alternate soaking in water for 24 hours and drying in the sun for 48 hours and then sown. Germination began 18 days after sowing and continued to increase for 15 days, after which it gradually decreased. Germination 68 days after sowing was 61% of the total number of fruits sown (Schubert 1974). Weathering of the epicarp and mesocarp aids germination. Seeds inoculated with Scytalidium sp. (a cellulolytic fungus isolated from teak litter), 0 and kept moist for 21 days had 96% germination compared to 20% for uninoculated control (Dadwal and Jamaluddin 1988). Increases in germination of 5 to 12% over controls (21% germination) were obtained with treatments of IAA and GA alone and in combination at various concentrations (Uanikrishnan and Rajeeve 1990). A novel method reported from Thailand is to expose the fruits to ants for 1 to 2 weeks: they attack and remove the felty covering and thus speed up germination without loss of viability (Bryndum 1966). Soaking fruits from 11 Indian provenances in a nutrient solution resulted in a higher seedling yield (34%) than control (18%), water soak (30%) or scarification (28%). It is felt that nutrient deficiencies in some of the sources resulted in lower germination or early seedling failure (Gupta and Pattanath 1975). A temperature of 30 °C appears to be optimal for germinating teak seeds (Dabral 1976). Some seeds that were stored for several months germinated better than fresh seeds (Champion and Brasnett 1958; Mahapol 1954; Troup 1921), probably because seeds need a period of after-ripening (Coster 1933). Because they tend to have a greater number of seeds per fruit, larger fruits yield a significantly higher number of seedlings per fruit. It is recommended that fruits smaller than 14 mm in diameter be culled (Banik 1977). Seeds from dry regions frequently

are more difficult to germinate (Troup 1921). Germination is epigeal (Troup 1921).

Nursery practice. Teak fruits are usually broadcast in nurserybeds and covered with 1.2 to 2.5 cm ($^{1}/_{2}$ to 1 in) of sand, soil, or sawdust (Schubert 1956; White and Cameron nd). A seedling yield of about 25% can be expected from good seedlots (White and Cameron nd). The beds should be watered just enough to keep them moist. Once the seedlings have become established, watering should gradually be reduced. Field planting is generally done with "stump" plants (seedlings with the tops removed) or potted plants grown in plastic nursery bags. The stump plants are grown in the nursery until they reach 1.2 to 2.5 cm ($^{1}/_{2}$ to 1 in) in diameter at the root collar; then they are top-pruned to about 2.5 cm (1 in) and root-pruned to 18 or 20 cm (7.0 to 7.9 in) in length (Schubert 1956; White and Cameron nd). Ideally,

plants of suitable size can be grown in 6 to 9 months. In Thailand (Kushalappa 1977) and India (Gupta and Pattanath 1975) at least some nurseries undercut the beds and remove seedlings large enough for stump plants after 1 year and allow the rest to grow another year when the whole bed is harvested. Sowing of the nurserybeds should be timed so that the proper size is reached in time for planting at the start of the rainy season. Another approach is to harvest in the dry season and store the dormant stumps in beds of dry sand for 3 months before planting at the start of the wet season (Kushalappa 1977). Direct seeding into prepared seed spots is practiced, but early growth is slow and often high mortality results (Weaver 1993). Teak can also be reproduced by coppicing, because cut stumps produce very vigorous sprouts.

- Banik RL. 1977. Studies on grading of teak fruits: I. Fruit size is a factor in germination of teak seeds. Bano Biggyan Patrika 6(1): 1-7.
- Beard JS. 1943. The importance of race in teak, Tectona grandis L. Caribbean Forester 4(3): 135-139.
- Bryndum K. 1966. The germination of teak, Bulletin of the Natural History Society of Siam (Thailand) 21:75-86.
- Chable AC. 1969. Reforestation in the Republic of Honduras, Central America. Ceiba 13(2): 1-56.
- The importance of the origin of seed used in Champion HG. 1933. forestry, Indian Forest Records 17(5): 1-76.
- Champion HG, Brasnett NV. 1958. Choice of tree species. For. Dev.
- Pap. 13. Rome: FAO. 307 p. Dabral SL. 1976. Extraction of teak seeds from fruits, their storage and
- germination. Indian Forester 102(10): 650-658. Dadwal VS, Jamaluddin. 1988. Role of fungi in weathering of teak fruits.
- Indian Forester 114(6): 328-330. Danish/FAO Forest Tree Seed Centre. 1973. Provenance collections of
- teak. For. Occ. Pap. 1973/2. Rome: FAO: 54-61. Gupta BN, Kumar A. 1976. Estimation of potential germination of teak
- (Tectona grandis L.f.) fruits from twenty three Indian sources by cutting test. Indian Forester 102(11): 808-813
- Gupta BN, Pattanath PG, 1975. Factors affecting germination behavior of teak seeds of eighteen Indian origins. Indian Forester 101(10): 584-588.
- ISTA [International Seed Testing Association]. 1993. International rules for seed testing: rules 1993. Seed Science and Technology 21 (Suppl.):
- ling H. 1985, Teak, *Tectona grandis*, Linn. f. Seed Leaflet 4. Humlebaek, Denmark: DANIDA Forest Seed Centre. 21 p. Keiding H. 1985.
- Kukachka BF. 1970. Properties of imported tropical woods. Res. Pap. FPL-125. Madison, WI: USDA Forest Service, Forest Products Laboratory.
- Kushalappa KA. 1977. Teak plantations in Thailand. Indian Forester 103(5): 323-328.

- Laurie MV. 1938. Branching and seed origin in Coorg teak plantations. Indian Forester 64(10): 596–600.
- Mahapol S. 1954. Teak in Thailand. R-16. Bangkok: Ministry of Agricultural Research, Forest Department, 31 p.
- Marshall RC. 1929. Growing teak in Trinidad. Tropical Woods 19: 1–3. Moldenke HN. 1935. A monograph of the genus *Tectona* as it occurs in America and in cultivation. Phytologia 1 (4): 154–164.
- Parry MS. 1956. Tree planting practices in tropical Africa. For. Dev. Pap. 5.
- Rome: FAO. 302 p. Schubert TH. 1974. *Tectona grandis*, teak. In: Schopmeyer CS, tech. coord. Seeds of woody plants in the United States. Agric. Handbk. 450. Washington, DC: USDA Forest Service: 803-804.
- Troup RS. 1921. Silviculture of Indian trees. Volume 2. Oxford, UK: . Clarendon Press: 337–783.
- Uanikrishnan K, Rajeeve KP. 1990. On germination of Indian teak (Tectona grandis L.f.). Indian Forester 102(10): 650-658.
- Tectona grandis L.f., teak. Res. Note SO-ITF-SM-64. New Orleans: USDA Forest Service, Southern Forest Experiment Station.
- Webb DB, Wood PJ, Smith JP, Henman GS. 1984. A guide to species selection for tropical and sub-tropical plantations. Trop. For. Pap. 15. Oxford, UK: Oxford University, Commonwealth Forestry Institute, Unit of Tropical Silviculture, 256 p.
- White KJ, Cameron AL. [no date] Silvicultural techniques in Papua and New Guinea forest plantations, Bull, I. Port Moresby, Territory of Papua and New Guinea: Division of Silviculture, Department of Forests. 99 p.
- Whitesell CD, Walters GA. 1976. Species adaptability trials for man-made forests in Hawaii. Res. Pap. PSW-118. Berkeley, CA: USDA Forest Service, Pacific Southwest Forest and Range Experiment Station. 30 p.

Asteraceae—Aster family

Tetradymia DC.

horsebrush

Lee E. Eddleman

Dr. Eddleman retired from Oregon State University's Department of Rangeland Resources, Corvallis, Oregon

Growth habit, occurrence and use. *Tetradymia* (horsebrush) is a rather low-growing, multi-branched unarmed or spiny shrub, found either as well-scattered individuals or as small colonies mixed in with other vegetation. Some species may reach heights of 2 to 2.5 m but they are more commonly 1 m or less. Reproduction is from wind-dispersed seeds and from sprouting of root crowns and rhizomes in longspine horsebrush, hairy horsebrush, spiny horsebrush, and cotton horsebrush (Hartman 1984; McArthur and others 1979; Mozingo 1987; Strother 1974). Eight species (table 1) are found, primarily in the intermountain region and its fringe areas, and 2 species are found

in southern California and Baja California (McArthur and others 1979; Strother 1974). Elevational range is from 800 to 2,400 m, although the southern California species range downward to 300 m. Horsebrush is commonly associated with the sagebrush vegetation type, but the genus has widespread occurrence from barren slopes and alkaline plains upward into the piñyon–juniper and yellow pine types.

Horsebrush provides ground cover and soil stability. It is generally considered of low forage value, although buds and new leaders are consumed by cattle, sheep, goats, antelope (*Antilocapra americana*), and mule deer (*Odocoileus hemionus*) (McArthur and others 1979). Most species are

| Scientific name & synonym(s) | Common name | Occurrence |
|--|--|--|
| T. argyraea Munz & Roos | striped horsebrush, striped cottonthorn | Mountains of E Riverside & San Bernadino Cos., California |
| T. axillaris A. Nels. T.a. var. axillaris T.a. var. longispina (M. E. Jones) Strother | longspine horsebrush | S Nevada into Inyo Co., California; S California |
| T. canescens DC. T. inermis Nutt.; T. multicaulis A. Nels. T. linearis Rydb. | gray horsebrush, spineless horsebrush, common horsebrush | S British Columbia to S California E of Cascades— Sierra Nevada and from S Saskatchewan to N Arizona |
| T. comosa Gray | hairy horsebrush | SW California to N Baja California |
| T. filifolia Greene T. glabrata Torr. & Gray | threadleaf horsebrush smooth horsebrush, littleleaf horsebrush | Central New Mexico Great Basin, SE Oregon & SW Idaho, Utah, Nevada, to S California, mostly E of Sierra Nevada |
| T. nuttallii Torr. & Gray T. spinosa Nutt. x T. permixta Payson | Nuttall horsebrush | SE Wyoming across central & N Utah to NE Nevada |
| T. spinosa Hook. & Arn. Lagothamnus ambiguus Nutt. L. microphyllus Nutt. | spiny horsebrush, cottonthorn horsebrush, catclaw horsebrush, shortspine horsebrush, thorny horsebrush | SE Oregon, S Idaho, SW Montana S across W Wyoming & and Colorado, NW Arizona, W to Sierra Nevada |
| T. stenolepis Greene | Mojave horsebrush | S California to extreme S tip of Nevada |
| T. tetrameres (Blake) Strother T. comosa Gray ssp. tetrameres Blake | cotton horsebrush, four-part horsebrush, dune horsebrush | Central N Nevada SW to Mono Co., California |

poisonous to sheep, especially smooth horsebrush (Johnson 1974; Kingsbury 1964). Flowers are used by small moths, bees, flies, and beetles (McArthur and others 1979). Gelechiid moths form galls in leaves and stems (Hartman 1984). Smooth horsebrush is considered ideal for desert landscaping because its leaves develop early and are dropped by mid-summer (Mozingo 1987). Late-season flowering species of horsebrush provide an attractive contrast to the vegetation types of dry areas.

Flowering and fruiting. Horsebrush flowers are borne in heads of 4 to 8 florets each and are located either in the axil of primary leaves or are clustered as dense racemes or corymbs at the tips of branches. Flowering begins as early as April and may last into September. Horsebrush species flower at the following times: striped horsebrush, late June to early August; longspine horsebrush, April and May; gray horsebrush, late May through September; hairy horsebrush, June through mid-August; threadleaf horsebrush, July; smooth horsebrush, May through July; Nuttall horsebrush, late May and June; spiny horsebrush, April through August; Mojave horsebrush, late May through early August; and cotton horsebrush, June and July (Cronquist and others 1994; Mozingo 1987; Strother 1974). Longspine and smooth horsebrushes are the first to flower, where as gray horsebrush flowers from late May through mid-September and has the unique characteristic (among the horsebrush species) of flowering earliest in the north and progressively later southward (McArthur and others 1979; Strother 1974).

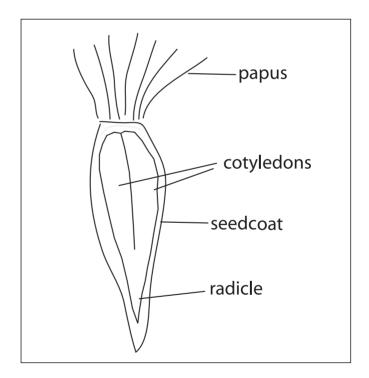
Collection, extraction, and cleaning. Horsebrush achenes (figures 1 and 2) are more or less hairy and sometimes glabrous; they possess a well-developed pappus of bristles. As in similar plant forms (Eddleman 1977), the seeds may be hand-stripped or knocked from the head onto a canvas. Mature achenes from which the hairs have been removed have a light to medium reddish brown cast and a parismatic to fusiform shape. Cleaned seeds per weight are reported at 309/g (140,000/lb) for gray horsebrush (McArthur and others 1979) and may be less for the larger seeded species—Nuttall, spiny, Mojave, and cotton horsebrushes.

Germination. Germination is poor for gray horsebrush (Stark 1966), and only 2% of spiny horsebrush seeds germinated in one test (Swingle 1939). Some germination may occur without pretreatment, but prechilling seeds for 4 to 6 weeks is reported to help germination (Young and Young 1992).

Figure I—*Tetradymia* horsebrush: seeds. *T. comosa* **(left),** *T. spinosa* **(right)**.



Figure 2—*Tetradymia* horsebrush: *T. comosa* longitudinal section through achene.



- Cronquist A, Holmgren AH, Holmgren NH, Reveal JL, Holmgren PK. 1994. Intermountain flora. Volume 5, Asterales. Cronquest A, ed. Bronx, NY: New York Botanical Garden. 496 p.
- Eddleman LE, 1977. Indigenous plants of southeastern Montana. I. Viability and suitability for reclamation in the Fort Union Basin. Spec. Pub. 4. Missoula: University of Montana Montana, Forest and Conservation Experiment Station, 122 p.
- Hartman H. 1984. Ecology of gall-forming lepidoptera on Tetradymia. I. Gall
- size and shape. Hilgardia 52: 1–16.

 Johnson AE. 1974. Experimental photosensitization and toxicity in sheep produced by Tetradymia glabrata. Canadian Journal of Comparative Medicine 38: 408-410.
- Kingsbury JM. 1964. Poisonous plants of the United States and Canada.
- Englewood Cliffs, NJ: Prentice-Hall. 626 p.
 McArthur ED, Blauer AC, Plummer AP, Stevens R. 1979. Characteristics and hybridization of important intermountain shrubs. 3. Sunflower family. Res. Pap. INT-220. Ogden: USDA Forest Service, Intermountain Forest and Range Experiment Station. 82 p.

- Mozingo HN. 1987. Shrubs of the Great Basin: a natural history. Reno: University of Nevada Press. 342 p.
- Stark N. 1966. Review of highway planting information appropriate to Nevada. Bull. B-7. Reno: University of Nevada, College of Agriculture, Desert Research Institute, 209 p.
- Strother JL. 1974. Taxonomy of Tetradymia (Compositae: Senecioneae). Brittonia 26: 177-202.
- Swingle CF, comp. 1939. Seed propagation of trees, shrubs, and forbs for conservation planting. SCS-TP-27. Washington, DC: USDA Soil Conservation Service. 198 p.
- Young JA, Young CG. 1992. Seeds of woody plants in North America. Portland, OR: Dioscorides Press. 407 p.

Malvaceae—Mallow family

Thespesia Soland. ex Correa

thespesia

John K. Francis

Dr. Francis retired from the USDA Forest Service's International Institute of Tropical Forestry

Species, occurrence, and growth habit. There are 17 species of *Thespesia*, all trees or shrubs (Howard 1989). Two are of particular interest. *Thespesia populnea* (L.) Soland. ex Correa—with botanical synonyms *Hibiscus populneus* L. and *T. lampas* (Cav.) Dalz. ex. Dalz. & Gibson—is known locally as portiatree, seaside mahoe, *emajagüilla*, *milo*, and many other names (Little and Skolmen 1989; Parrotta 1994). Portiatree is native to tropical shores from East Africa to Polynesia. It has naturalized (and is sometimes considered invasive) and is planted in coastal areas throughout the tropics. Portiatree is a small tree in moist habitats, although it is often shrubby on dry or salty coastal soils.


Thespesia grandiflora DC.—known as maga—is a small to medium-sized tree with a straight stem that is endemic to Puerto Rico (Francis 1989). This species has been referred to in the literature by the botanical synonyms Montezuma speciocissima Sessé & Moc., M. grandiflora DC., and Maga grandiflora (DC.) Urban (Francis 1989).

Use. Portiatree is planted as an ornamental throughout the tropics, especially in coastal areas. Its manageable size, heart-shaped, yellow-green leaves, and yellow flowers endear it to many. More than for any other reason, portiatree succeeds as an ornamental because it can grow on almost any soil. Maga is planted as an ornamental in Florida, Hawaii, Puerto Rico, and several other locations (Little and Wadsworth 1964; Neal 1965). Although its dark-green foliage is very attractive, its large (15 cm) dark pink flowers are its principal asset. Maga requires fertile soils and does not tolerate compaction. The wood of both species is dark reddish brown to chocolate brown, moderately heavy, and moderately hard, with excellent working properties. The small amounts of portiatree wood available fetch high prices and are used for carving, furniture, and posts. The small amounts of maga harvested are used for making musical instruments, furniture, and craft items. Seeds of portiatree are widely used for medicinal purposes (Little and Skolmen 1989; Parrotta 1994).

Flowering and fruiting. Open-grown maga are reported to begin flowering when 5 to 10 years old (Francis 1989); portiatree flowers even earlier. Except in dry areas and seasons of drought, flowering and fruiting of both species proceeds throughout the year (Francis 1989; Parrotta 1994). The fruits of portiatree are flattened, leathery 5-celled capsules 2.5 to 4.0 cm in diameter and 2 cm long (Rashid 1975). They may remain attached to the tree for some time. A sample of 50 fruits from Puerto Rico contained from 1 to 11 seeds/fruit with an average of 5.7 seeds/fruit (Parrotta 1994). The seeds are hairy, 1 cm long, and 0.6 cm broad (figure 1). Reported weights of air-dried seedlots range from 3,500 to 6,700/kg (1,600 to 3,000/lb) (Francis and Rodríguez 1993; Parrotta 1994; Rashid 1975; Von Carlowitz 1986). The fruit of maga is smooth and green, subglobose, and 3 to 5 cm in diameter. From 1 to 12 brown seeds are embedded within a white, fleshy matrix. Fresh seeds numbered 2,500/kg (1,100/lb); air-dried seeds, 3,900 seeds/kg (1,800/lb) (Francis 1989). The seeds of portiatree are dispersed by wind and water (Parrotta 1994). Maga depends upon fruit bats and birds for dispersal (Francis 1989).

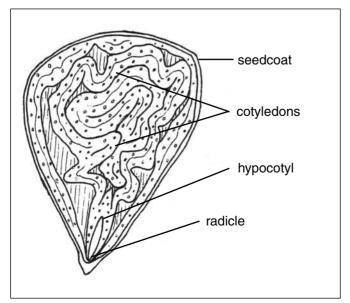
Collection, cleaning, and storage. Quantities of portiatree fruits can be easily picked off the ground under bear-

Figure I—Thespesia, thespesia: fruits and seeds of T. grandiflora, maga (**left**), and T. populnea, portiatree (**right**).



ing trees, or they can be picked by hand or clipped with a pruning pole from the branches. The fruits are mature when they have turned black (Rashid 1975). Accumulating quantities of maga seeds is more difficult. Maga fruits can be clipped from the trees when they reach full size (no color change is observed). Fruits that are still hard should be left for 2 or 3 days and will continue to ripen. If not eaten by bats and birds, the fruits fall soon after ripening and can be picked up from the ground. Because bats and birds drop the seeds as they consume the fruits, seeds can be collected from the ground under bearing trees or beneath nearby perch trees. Good seeds have a cinnamon-brown color with a waxy luster and are free of fungal spots. Lighter or darker colors denote immaturity or overmaturity and loss of viability (Marrero 1949). Nursery workers normally clean the seeds by hand, a fairly rapid process. Cleaning with macerators may not be possible due to the fragile nature of the seeds, especially those of maga. Seeds of portiatree are apparently recalcitrant but somewhat resistant to drying and can be stored in sealed containers for weeks to months under refrigeration (4 °C). The seeds of maga are highly recalcitrant. The folded cotyledons (figure 2) are active and turn green within the seed as germination begins. The seeds begin germinating 5 to 7 days after the fruit ripens (Francis 1989). Many of the seeds picked up from the ground, either loose or within rotting fruits, already have the radicle exposed. It is best to place moist paper towels or other moistened material in the collection container and sow the seeds as soon as possible. Viability of maga seeds can be extended to nearly 4 months by drying to 62.5% moisture and storing at 2 to 4 °C (Marrero 1942).


Figure 2—Thespesia grandiflora, maga: seed cut in longitudinal section.



Germination. No pregermination treatments are necessary. Seeds of portiatree should be sown in sandy media and lightly covered (Parrotta 1994). From 65 to 79% of fresh seeds germinate, beginning in 8 days and continuing over a 9-week period (Francis and Rodríguez 1993; Ricardi and others 1977; Parrotta 1994). Maga seeds may be sown and lightly covered in ordinary potting mix. Marrero (1942) reported that, although 70 to 80% of fresh seeds germinated, only 20% of seeds stored at room temperature for 2 weeks germinated. Francis and Rodríguez (1993) reported 80% germination beginning 6 days after sowing. Germination of both species is epigeal (figure 3) (Francis 1989; Parrotta 1994).

Nursery practice. Ordinary nursery practice is to germinate seeds in germination trays or beds and transplant seedlings into containers (pots or plastic nursery bags) after the first true leaves emerge. Portiatree seedlings reach 15 cm (6 in) in height about 3 months after sowing (Parrotta 1994). Moving portiatree seedlings into full sunlight after they are established in the pots is recommended. Rooted cuttings are also used to produce portiatree stock. Maga seedlings develop rapidly in partial shade, reaching 20 cm (8 in) in 3 months and 40 cm (16 in) in 6 months (Francis 1989). Maga seedlings should be moved into full sun a few weeks before outplanting. Seedling stock of either species from 15 to 50 cm (6 to 20 in) can be used to establish plantations. Trees destined to become ornamentals are often grown in pots until they attain 1 to 2 m (39 to 79 in) in height. Wildlings are sometimes collected, potted, and allowed to rebuild their root system before outplanting.

Figure 3—*Thespesia grandiflora*, maga: germination and seedling development.



- Francis JK. 1989. Thespesia grandiflora (DC.) Urban, maga. Res. Note SO-ITF-SM-21. New Orleans: USDA Forest Service, Southern Forest Experiment Station. 4 p.
- Experiment Station. 4 p.
 Francis JK, Rodríguez A. 1993. Seeds of Puerto Rican trees and shrubs: second installment. Res. Note SO-374. New Orleans: USDA Forest Service, Southern Forest Experiment Station. 5 P.
- Howard RA. 1989. Flora of the Lesser Antilles, Leeward and Windward Islands. Volume 5. Jamaica Plain, MA: Harvard University, Arnold Arboretum. 604 p.
- Arboretum. 604 p.
 Little EL Jr, Skolmen RG. 1989. Common forest trees of Hawaii (native and introduced). Agric. Hdbk. 679. Washington, DC: USDA Forest Service: 194
- Little EL Jr, Wadsworth FH. 1964. Common trees of Puerto Rico and the Virgin Islands. Agric. Handbk. 249. Washington, DC: USDA Forest Service. 548 p.
- Marriero J. 1942. A seed storage study of maga. Caribbean Forester 3(4): 173–184.

- Marrero J. 1949. Tree seed data from Puerto Rico, Caribbean Forester 10: 11–30.
- Neal MC. 1965. In gardens of Hawaii. Spec. Pub. 50. Honolulu: Bernice P. Bishop Press. 924 p.
- Parrotta JA. 1994. Thespesia populnea (L.) Soland. ex Correa: portiatree, emajagüilla. Res. Note SO-ITF-SM-76. New Orleans: USDA Forest Service, Southern Forest Experiment Station. 5 p.
 Rashid MA, ed. 1975. The silviculture of Indian trees. rev. ed. Volume 1.
- Rashid MA, ed. 1975. The silviculture of Indian trees. rev. ed. Volume 1. Delhi: Government of India Press. 307 p. Ricardi M,Torres F, Hernandez C. Quintero R. 1977. Morfología de plantu-
- Ricardi M, Torres F, Hernandez C. Quintero R. 1977. Morfología de plantulas de árboles Venezolanos. Revista Forestal Venezolana 27: 15–56.
- Von Carlowitz PG. 1986. Multipurpose tree and shrub seed directory. Nairobi: International Council for Research in Agroforestry. 265 p.

Cupressaceae—Cypress family

Thuja L.

arborvitae

Gary J. Brand and C. S. Schopmeyer

Mr. Brand is a research forester at the USDA Forest Service, North Central Forest Experiment Station, St. Paul, Minnesota; Dr. Schopmeyer (deceased) was technical coordinator for the previous version of this manual

Growth habit and occurrence. The arborvitae genus—Thuja—includes 2 species native to North America and 3 or 4 (depending on the authority consulted) Asian species (table 1). All individuals in the genus are aromatic, evergreen trees, but some species also have shrubby forms.

Mature northern white-cedars are medium-sized trees, usually 12 to 15 m tall and 60 to 90 cm in dbh (Harlow and others 1991). The rooting habit of mature trees is usually shallow and spreading. In addition to regeneration from seeds, vegetative reproduction by layering is common where there is sufficient moisture (Johnston 1990). Northern whitecedar grows on a wide variety of organic and mineral soils but does not develop as well on extremely wet or extremely dry sites (Johnston 1990). However, most commercial stands of northern white-cedar are in swamps. Geographical range for the species extends from Nova Scotia to Maine and westward to Manitoba and Minnesota. Isolated stands occur in west-central Manitoba, northern Ontario, southern Wisconsin, northern Illinois, Ohio, Massachusetts,

Connecticut, and the Appalachian Mountains as far south as Tennessee (Little 1971).

Western redcedar can grow into large trees, especially in stream bottoms, moist flats, and gentle, north-facing slopes at low elevations (Curran and Dunsworth 1988; Schopmeyer 1974). It will grow to 45 to 60 m tall and 120 to 240 cm in dbh (Harlow and others 1991). Western redcedar develops extensive roots with a dense network of fine roots (Minore 1990). As in northern white-cedar, vegetative reproduction in western redcedar is common and provides the dominant means of regeneration in some stands. Branch layering, rooting of fallen branches, and rooting of branches attached to fallen trees have all been reported (Minore 1990). Western redcedar grows on many different soils and at a wide range of elevations. Its native range includes the Pacific Coast from northern California to southeastern Alaska; the Cascade Mountains in Oregon and Washington; and the Rocky Mountains in southeastern British Columbia, northeastern Washington, northern Idaho, and western Montana (Little 1971).

| Scientific name & synonym(s) | Common name(s) | Occurrence |
|---|---|--|
| T. occidentalis L. T. obtusa Moench T. odorata Marshall T. plicata Donn ex D. Don T. plicata D. Don; T. plicata Donn T. plicata Donn ex D. Don in Lamb. T. gigantea Nutt. T. menziesii Dougl. ex Endl. T. lobbii Hort. ex Gord. | northern white-cedar, white-cedar, eastern arborvitae, swamp-cedar, arborvitae, eastern white-cedar western redcedar, Pacific redcedar, giant-cedar, arborvitae, giant arborvitae, canoe-cedar, shinglewood | Nova Scotia to Maine & W to Minnesota & Manitoba; S in Illinois, Ohio, & New York; locally in Appalachian Mtns. Pacific Coast region, from SE Alaska to N California, Cascade Mtns. in Washington & Oregon, Rocky Mtns in British Columbia, N Idaho, & W Montana |
| T. standishii (Gord.) Carr. T. japonica Maxim. Thujopsis standishii Gord. | Japanese thuja, Japanese arborvitae | Japan |
| T. korgiensis Nakai T. kongoënsis Nakai | Korean thuja, Korean arborvitae | Korea |
| T. sutchuensis Frachet | Sichuan thuja | China |

The 3 Asian species listed (table 1) are only planted for ornamental purposes in the Untied States. Korean thuja reaches a height of 11 m, and Japanese thuja may grow as tall as 15 m (LHBH 1976).

Use. Both native species are valuable timber trees because their heartwood is light in weight and resists decay. The wood is used extensively for shingles, shakes, siding, and poles. Young northern white-cedar and the crowns of felled trees are browsed extensively by deer (Schopmeyer 1974). Many horticultural varieties of arborvitae with distinctive growth forms and foliage colors are propagated vegetatively for ornamental use (Cope 1986; Dirr 1990; Rushforth 1987; Vidakovic 1991). Northern white-cedar is commonly used as a root stock for horticultural grafts of *Thuja* spp. (LHBH 1976). Extractives from western redcedar inhibit the growth of numerous bacterial and fungal species (Minore 1983).

Geographic races and hybrids. Although no naturally occurring races or hybrids of northern white-cedar or western redcedar have been reported (Kartesz 1994a; Vidakovic 1991), a hybrid between western redcedar and Japanese thuja has been produced (Minore 1990; Vidakovic 1991).

The many horticultural varieties of northern white-cedar and western redcedar suggest that these 2 species have considerable genetic variability. However, variation in growth and survival has not been demonstrated by all provenance tests. Northern white-cedar provenance tests demonstrated some differences in height growth rates but not consistent differences in survival rates (Jeffers 1976; Jokela and Cyr 1979). Based on their provenance work, Bower and Dunsworth (1988) concluded that western redcedar has little genetic variability. In contrast, Sakai and Weiser reported differences in frost-tolerance for western redcedar (1973).

Flowering and fruiting. Male and female flowers are borne on the same tree but usually on separate twigs or branchlets (Schopmeyer 1974). Flower initiation begins in spring to early summer, development ceases in the fall, pollen is shed in late winter to early spring, and fertilized cones are mature by fall (Owens and Molder 1984). Female flowers form near the tips of vigorous lateral branches (figure 1) and are usually higher on the tree than the male flowers. The presence of low numbers of cone buds in the dormant season indicates that a poor cone crop will follow in the fall (Owens and Molder 1984). Cones of both native and Asian species are about 8 to 12 mm long (Little 1976; Schopmeyer 1974). Western redcedar cones have 5 to 6 pairs of scales. The 3 middle pairs are fertile and contain 2 to 3 seeds (Owens and Molder 1984). Cones of northern white-cedar have 4 to 5 pairs of scales with the middle 2 or 3 pairs fertile (Briand and others 1992). Each fertile scale

contains 2 seeds. During the ripening period, cones change in color from green to yellow and finally to a pale cinnamon brown. Depending on location, cones are ripe in August or September (Schopmeyer 1974). Their light chestnut-brown seeds are 3 to 5 mm long and have lateral wings about as wide as the body (figures 2 and 3). Embryos of both species have 2 cotyledons.

Collection of cones. Trees as young as 10 years old have produced cones (Curtis 1946; Edwards and Leadem 1988), but heavy cone production usually occurs only on older trees. Cones may be picked by hand from standing or recently felled trees, or the cones maybe flailed or stripped onto a sheet of canvas, burlap, or plastic. Cones of western

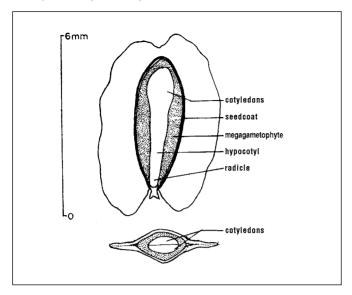
Figure 1—*Thuja*, arborvitae: mature cones of *T. occidentalis*, northern white-cedar, with female cone buds on branch tips above the brown mature cones.



Figure 2—*Thuja*, arborvitae: mature cones and seeds of *T. occidentalis*, northern white-cedar.



Figure 3—*Thuja occidentalis*, northern white-cedar: longitudinal section **(top)**, and transverse section showing 2 cotyledons **(bottom)**.



redcedar have been harvested with aerial rakes attached to helicopters (Edwards 1986; Wallinger 1986). A good time for collection is when seeds have become firm and most of the cones have turned from yellow to brown. For northern white-cedar, the period between cone ripening and start of cone opening is only 7 to 10 days (Schopmeyer 1974). Cones of western redcedar also start to open soon after they ripen. Owens and Molder (1984) recommend collecting cones in late August to early September. Peak rate of seedfall from both species occurs about 4 to 6 weeks after the first cones have opened (Schopmeyer 1974). Mature trees of both species produce cones prolifically every 3 to 5 years, but all cones do not open at the same time. Seed release therefore progresses slowly. Substantial seed yields probably can be obtained from cones collected as late as 1 month after the first cones have opened.

Extraction, cleaning, and storage of seeds. Seeds can be extracted from cones by air-drying for 1 to 3 weeks (VanSickle 1994) or cones may also be spread out to sundry. Kiln-drying is more efficient for large quantities of cones. Cones of northern white-cedar have been opened by exposing them for 4 hours in an internal-fan-type kiln at a temperature of 54 °C and a relative humidity of 38% (Schopmeyer 1974). Kiln temperatures below 43 °C are preferred, however, to prevent damage to the seeds (Schopmeyer 1974). Western redcedar cones were opened in 24 to 36 hours at a temperature of 33 °C (Edwards 1986), 18 to 20 hours at 41 °C (Owens and Molder 1984), or 27 °C for 12 hours (Henchell 1994). Higher temperatures increase the probability that seeds will be damaged. After cones have

opened, seeds are extracted in a mechanical cone shaker or tumbler and separated from the cone scales by fanning or gravity separation. Seeds should not be de-winged (Edwards and Leadem 1988; Gordon and others 1991).

The number of fully developed seeds in each cone can vary dramatically. As few as 2 to as many as 12 (average 7.7) fully developed seeds were counted in northern white-cedar cones (Briand and others 1992). For western redcedar, cones from natural stands contained an average of 2.6 filled seeds/cone, whereas cones from seed orchards contained an average of 6 fully developed seeds per cone (Colangeli and Owens 1990). One kilogram of cleaned northern white-cedar seeds contains an average of 763,000 seeds (346,000/lb) (Schopmeyer 1974). The average number of cleaned western redcedar seeds reported is 913,000/kg (414,000/lb) (Schopmeyer 1974). Empty seeds can be readily separated from full seeds in a seed aspirator or blower.

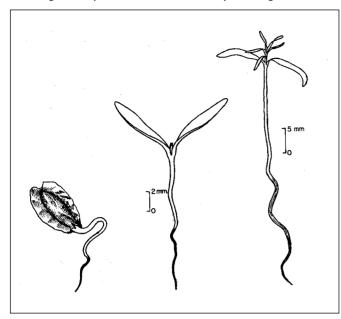
Arborvitae seeds are orthodox in storage behavior. Seeds should be stored in fiber containers with plastic or foil liners (Gordon and others 1991). Seeds stored at a moisture content of 5 to 10% in sealed containers at 0 to 5 °C should remain viable for up to 5 years (Gordon and others 1991). For longer periods, storage at –18 °C is recommended.

Pregermination treatments. The need for stratification to ensure that a high percentage of seeds germinate uniformly is not clear. Some authors state that stratification is not needed. Others recommend stratification for 30 to 60 days in moist medium at 1 to 5 °C (Henchell 1994; Schopmeyer 1974). Dirr and Heuser (1987) report that 2 weeks of stratification will improve germination of Japanese thuja. Germination of northern white-cedar and western redcedar seeds is tested by placing seeds on top of moist germination paper kept at 20 to 30 °C; no pretreatment is recommended. Germination is epigeal (figure 4). The first count of germinated seeds is made after 7 days and the last count after 21 days (ISTA 1993).

Nursery practice and seedling care. Northern white-cedar and western redcedar seedlings are not produced in large numbers but can be grown in both bareroot nurserybeds and in containers. Many ornamental varieties of arborvitae, both native and Asian, are propagated from cuttings or by layering (Dirr and Heuser 1987). Cultural practices vary by nursery.

The irregular shape and small size of western redcedar seeds make it difficult to sow the seeds mechanically. Coating seeds with fine-textured materials such as clay, sand, charcoal, or peat has been attempted to make the seeds more uniform in size and shape (Edwards and Leadem 1988). This process should be done just before sowing,

Figure 4—*Thuja occidentalis*, northern white-cedar: seedling development at 1, 5, and 25 days after germination.



because seed viability is reduced if seeds are stored after being coated (Edwards and Leadem 1988).

In bareroot nurseries, seedlings are grown as 1+1, 2+0, 2+1, and 3+0 stock. Fall-sowing is preferred for northern white-cedar and spring-sowing for western redcedar. Some nurseries soak seeds in water for 24 to 48 hours and then stratify them for 7 to 60 days at 2 °C before sowing. Because of better mycorrhizal colonization, planting western redcedar seeds in nurserybeds that have not been fumigated for 1 year seems beneficial (Henchell 1994). Average seedbed density for western redcedar is about 500 seedlings/m² (46/ft²) but varies from 240 to 1000/m² (22 to 93/ft²) (Edwards and Leadem 1988; Henchell 1994). The wider spacings may produce higher quality seedlings (van den Driessche 1984). Sowing depth varies from 0.3 to 1.0 cm (1/8 to 3/8 in) (Schopmeyer 1974). In another approach used in Minnesota, VanSickle (1994) sowed northern white-

cedar seeds at 0.15 cm ($^{1}/_{16}$ in) and covered them with a double layer of hydromulch. Western redcedar seeds have also been sown on the surface, pressed into the soil by the packing roller of a seed drill, and covered immediately with shade material (Henchell 1994). First-year northern white-cedar seedlings are grown both with half-shade (Jones 1994) and without shading (VanSickle 1994). Shading (50 to 70%) is recommended for first-year western redcedar seedlings. Soil moisture needs to be monitored closely because seeds and seedlings of western redcedar are sensitive to drying (Henchell 1994).

Container seedlings have become more common in the last decade and can be produced in 1 or 2 years. Various container sizes are used, depending on the desired size of the outplanted stock. Common container volumes used are 66 to 164 ml (4 to 10 in³) (Olson 1994; Schaefer 1994). Seedlings of northern white-cedar grown from fall-planted seeds are ready for outplanting in May, unless the larger containers are used. Seedlings of western redcedar grown from spring-planted seeds are ready for outplanting in the fall or following spring. Seedlings in larger containers are grown in the greenhouse for 10 to 18 months before outplanting. Seeds sown in the containers are covered with a thin layer (about 0.3 cm, or $\frac{1}{8}$ in) of crushed granite (Olson 1994) or quartz (Schaefer 1994). Western redcedar seedlings grown in containers and chemically root pruned by painting the inside of the container with latex paint containing copper carbonate showed good height and volume growth when outplanted (Curran and Dunsworth 1988). In containergrown western redcedar, a mild nitrogen and moisture stress after the seedlings reach 8 to 10 cm (3 to 4 in) produces hardened stock with a balanced root to shoot ratio (Schaefer 1994). Seedlings grown for 1 year in containers and then transplanted to the nursery bed (plug+1 transplants) are well-balanced and have been successful when outplanted (Ramirez 1993).

- Bower RC. Dunsworth BG. 1988. Provenance test of western red cedar on Vancouver Island, In: Smith NI, ed. Western red cedar: does it have a future? 1987 July 13; Vancouver, BC. Vancouver: University of British Columbia: 131-135.
- Briand CH, Posluszny U, Larson DW. 1992. Comparative seed morphology of Thuja occidentalis (eastern white-cedar) from upland and lowland sites.
- Canadian Journal of Botany 70: 434–438.

 Colangeli AM, Owens JN. 1990. The relationship between time of pollination, pollination efficiency, and cone size in western red cedar (Thuja plicata). Canadian Journal of Botany 68: 439–443.
- Cope EA. 1986. Native and cultivated conifers of northeastern North America: a guide. Ithaca, NY: Cornell University Press. 231 p.
- Curran MP, Dunsworth BG. 1988. Coastal western red cedar regeneration: problems and potential. In: Smith NI, ed. Western red cedar: does it have a future? 1987 July 13; Vancouver, BC. Vancouver: University of British Columbia: 20-32
- Curtis JD. 1946. Preliminary observations of northern white cedar in
- Maine. Ecology 27: 23–26.

 Dirr MA. 1990. Manual of woody landscape plants: their identification, ornamental characteristics, culture, propagation, and uses. 4th ed. Champaign,
- IL: Stipes Publishing. 1007 p.
 Dirr MA, Heuser CW Jr. 1987. The reference manual of woody plant propagation: from seed to tissue culture. Athens, GA: Varsity Press. 239 p.
- Edwards DGW. 1986. Cone production, collection, and processing. In: Shearer RC, comp. Proceedings, Conifer Tree Seed in the Inland Mountain West Symposium; 1985 August 5; Missoula, MT. Gen. Tech. Rep. INT-203. Ogden, UT: USDA Forest Service, Intermountain Forest and Range Experiment Station: 78-102.
- Edwards DGW, Leadem CL. 1988. The reproductive biology of western red cedar with some observations on nursery production and prospects for seed orchards. In: Smith NI, ed. Western red cedar: does it have a future? 1987 July 13; Vancouver; BC. Vancouver: University of British Columbia: 102-113.
- Gordon AG, Gosling P, Wang BSP, ed. 1991. Tree and shrub seed handbook. Zurich: ISTA, 14 chapters.
- Harlow WM, Harrar ES, Hardin JW, White FM. 1991. Textbook of dendrology: covering the important forest trees of the United States and Canada, 7th ed. New York: McGraw-Hill. 501 p.
- Henchell C. 1994. Personal communication, Carson, WA: USDA Forest Service.
- ISTA [International Seed Testing Association]. 1993. International rules for seed testing: rules 1993. Seed Science and Technology 21 (Suppl.): 1-259.
- Jeffers RM. 1976. Survival and height growth of northern white-cedar from 18 provenances. In: Beineke WF, ed. Proceedings, 10th Central States Forest Tree Improvement Conference; 1976 September 22; West Lafayette, IN. West Lafayette, IN: Purdue University, Department of Forestry and Natural Resources: 152-156.
- Thuja occidentalis. In: Burns RM, Honkala BH, tech. Johnston WF, 1990. coords). Silvics of North America. Volume 1, Conifers. Agric. Handbk. 654. Washington, DC: USDA Forest Service: 580-589.

- Jokela II, Cyr CL. 1979. Performance of northern white-cedar in central Illinois. In: Proceedings, 13th Lake States Forest Tree Improvement Conference; 1977 August; Gen. Tech. Rep. NC-50. St. Paul: USDA Forest Service, North Central Forest Experiment Station: 100-106
- Jones B. 1994. Personal communication. Watersmeet, MI: USDA Forest Service.
- Kartesz JT. 1994a. A synonymized checklist of the vascular flora of the United States, Canada, and Greenland. Volume 1. Portland, OR: Timber Press. 622 p.
- Kartesz IT. 1994b. A synonymized checklist of the vascular flora of the United States, Canada, and Greenland. Volume 2. Portland, OR: Timber Press. 816 p.
- LHBH [Liberty Hyde Bailey Hortorium]. 1976. Hortus third: a concise dictionary of plants cultivated in the United States and Canada. New York: Macmillan, 1290 p.
- Little EL Jr. 1971. Atlas of United States trees. Volume 1, Conifers and important hardwoods. Misc. Pub. 1146. Washington, DC: USDA Forest Service.
- Little EL Jr. 1979. Checklist of United States trees (native and naturalized). Agric. Handbk. 541. Washington, DC: USDA Forest Service. 375 p.
- Minore D. 1983. Western redcedar: a literature review. Gen. Tech. Rep. PNW-150. Portland, OR: USDA Forest Service, Pacific Northwest Forest and Range Experiment Station. 70 pages.
- Minore D. 1990. Thuja plicata. In: Burns RM, Honkala BH, tech. coords. Silvics of North America. Volume 1, Conifers. Agric. Handbk. 654. Washington, DC: USDA Forest Service: 590-600
- Olson D. 1994. Personal communication. Brandon, MN: Chippewa Farms. Owens JN, Molder M. 1984. The reproductive cycles of western redcedar and yellow-cedar. Victoria: British Columbia Ministry of Forests, Information Services Branch, 28 p.
- Ramirez T. 1993. Diversity of species at Humbolt Nursery. In: Landis TD. Tech. coord. Proceedings, Western Forest Nursery Association; 1992 September 14; Fallen Leaf Lake, CA. Gen. Tech. Rep. RM-221. Fort Collins, CO: USDA Forest Service: 95-97.
- Rushforth KD. 1987. Conifers. New York: Facts On File. 232 pages. Sakai A, Weiser CJ. 1973. Freezing resistance of trees in North America with reference to tree regions. Ecology 54: 118-126.
- Schaefer R, III. 1994. Personal communication. Lewiston, ID: Western Forest Systems, Inc.
- Schopmeyer CS. 1974. Thuja, arborvitae. In: Schopmeyer CS, tech. coord. Seeds of woody plants in the United States, Agric, Handbk, 450, Washington, DC: USDA Forest Service: 805–809.
- van den Driessche R. 1984. Seedling spacing in the nursery in relation to growth, yield, and performance of stock. Forestry Chronicle 60(6): 345–355.
- VanSickle C. 1994. Personal communication. Akeley, MN: Minnesota Department of Natural Resources.
- Vidakovic M. 1991. Conifers: morphology and variation. Zagreb, Croatia: Graficki zavod Hrvatske. 754 p.
- Wallinger DP. 1986. Aerial cone harvesting in British Columbia, In: Shearer RC, comp. Proceedings, Conifer Tree Seed in the Inland Mountain West Symposium; 1985 August 5; Missoula, MT. Gen. Tech. Rep. INT-203. Ogden, UT: USDA Forest Service, Intermountain Forest and Range Experiment Station: 133-139.

Tiliaceae—Linden family

Tilia L. linden or basswood

D. Bradley Rowe and Frank A. Blazich

Dr. Rowe is associate professor at Michigan State University's Department of Horticulture, East Lansing, Michigan; Dr. Blazich is alumni distinguished graduate professor of plant propagation and tissue culture at North Carolina State University's Department of Horticultural Science, Raleigh, North Carolina

Growth habit, occurrence, and uses. The genus *Tilia* L.—linden or basswood—consists of about 40 species of large or medium-sized, deciduous trees that are indigenous to the temperate Northern Hemisphere. *Tilia* is the only genus of its family, Tiliaceae. Species reach their maximum size in loamy, moist, fertile soil, but they tolerate poor soils, pollution, windy conditions, and transplanting and can be grown in full sun or partial shade (Dirr 1990; Haller 1995; Kunneman and Albers 1991). Lindens possess a well-developed root system and are long lived, with some species living between 500 to 1,000 years (Haller 1995; Kunneman and Albers 1991). Table 1 lists species native to North America as well as widely grown non-native species.

Few shade trees vary so greatly in shape, leaf size, and growth rate as do the lindens (Flemer 1980). They generally possess a uniform globular crown and smooth, silver-gray

bark that becomes fissured on old trees (table 2). The winter form is striking, with stiff, erect branches growing upward at 30° angles from a thick trunk (Burgess 1991). Considerable differences in growth habit exist among cultivars of littleleaf linden, ranging from the very dense, formal pyramidal habit of 'Greenspire', the dense upright oval shape of 'Chancellor', to the more open, informal oval habit of 'Fairview' (Pellett and others 1988).

There is much disagreement among taxonomists as to correct identification of species, and there are numerous names in the literature that are no longer recognized by many botanists. For example, *T. monticola* Sarg. and *T. michauxii* (Nutt.) Sarg. are sometimes seen in the literature or listed as specimens in botanical gardens, but they are now considered to be varieties of white basswood—*T. americana* var. *heterophylla* (Venten.) Loud.—recognized previously as *T. heterophylla* Venten. (Ayers 1993; Rehder 1990).

| Scientific name & synonym(s) | Common name(s) | Occurrence |
|--|--|---|
| T. americana L. T. glabra Venten. | American linden, basswood, whitewood, American lime, bee-tree | New Brunswick S to Virginia & Texas |
| T. americana var. caroliniana (P. Mill.) Castigl. | Carolina basswood | SE US |
| T. americana var. heterophylla (Venten.) Loud. | white basswood | West Virginia to Florida, W to Indiana & Alabama |
| T. cordata P. Mill. T. parviflora J. F. Ehrh. ex Hoffm.) | littleleaf linden, small-leaved lime, European linden | Europe |
| T. euchlora K. Koch T. cordata × T. dasystyla | Crimean linden, Caucasian lime | SE Europe & SW Asia |
| T. europaea L. T. cordata × T. platyphyllos T. intermedia DC. T. vulgaris Hayne | European linden, common linden, lime | Europe |
| T. mexicana Schidl. | Mexican basswood | Mexico |
| T. petiolaris DC. | pendent silver linden, pendent white lime, weeping lime | SE Europe & W Asia |
| T. platyphyllos Scop. T. europaea var. grandiflora Hort. | bigleaf linden, large-leaved lime, largeleaf linden | Europe to SW Asia |
| T. tomentosa Moench T. argentea DC. | silver linden, European white linden | SW Europe & Asia |

| Species | Growth habit & maximum height | General comments |
|-------------------------|--|--|
| T. americana | Tree to 40 m with numerous, slender, low-hung spreading branches; pyramidal when young, crown somewhat rounded at maturity | Flowers pale yellow in summer; bee plant; wood used for making expensive furniture & excelsior, inner bark used for fabric |
| T. a. var. caroliniana | Tree to 20 m; close to habit of T. americana | _ |
| T. a. var. heterophylla | Tree to 30 m; crown conical | _ |
| T. cordata | Tree to 30 m; pyramidal when young; upright-oval to pyramidal-rounded & densely branched in old age; crown outspread | Widely planted as a street tree; pollution- tolerant; excellent shade tree |
| T. euchlora | Tree to 20 m | Similar to T. cordata |
| T. europaea | Tree to 37 m | _ |
| T. mexicana | Tree to 20 m | _ |
| T. petiolaris | Tree to 23 m | Sometimes considered as a pendulous selection of <i>T. tomentosa</i> |
| T. platyphyllos | Tree to 40 m; crown conical to broadly conical | Not widely planted in the US |
| T. tomentosa | Tree to 27 m; pyramidal when young; upright-oval to pyramidal-oval in later years; crown dense | Can be grown effectively as a multi-stemmed specimen to highlight light gray, smooth bark; good street tree, tolerating heat & drought better than other lindens |

Lindens are generally not suitable for lumber because the wood is soft and rots easily. However, the soft, straightgrained and even-textured wood is ideal for woodcarving and is utilized to make musical instruments, piano keys, Venetian blinds, and veneer and can serve as a source of fiber (Haller 1995; Kunneman and Albers 1991). The wood does not produce splinters, thus making it ideal for tool handles. The inner bark (or "bast") consists of long, tough fibers that once were used in the production of cordage, mats, and clothing. The common names for the species basswood, linden, and lime—are derived from this characteristic: bast gives us the name bastwood or basswood; linden and lime are thought to be derived from the Latin word for linen (Haller 1995). In addition, flowers of linden are quite fragrant and produce large quantities of nectar that is very attractive to bees. The flowers of European, bigleaf, and littleleaf lindens are brewed for tea (Bremness 1994). The nectar of some species is so overpowering that bees can be found inebriated on the ground beneath the tree (Haller 1995). The light-colored honey produced is world famous.

Lindens are used primarily as ornamental shade and street trees (table 2), more so in Europe than in the United States. For example, Berlin's most famous boulevard is named "Unter den Linden". They are well-adapted to a broad range of soil and climatic conditions and are relatively free of major disease problems that may threaten the survival or landscape value of established trees (Pellett and others 1988). The European lindens—littleleaf, European, bigleaf, and silver lindens—have greater importance in land-

scape plantings in the United States because they are more tolerant and ornamental than American species such as American linden (Dirr 1990; Heit 1977). In addition, American linden becomes too large for the average home property and is better left in the forest (Dirr 1990). However, silver linden possesses a shallow root system and its canopy casts dense shade, making it unsuitable for underplanting (Burgess 1991).

Geographic races and hybrids. As mentioned previously, there is much disagreement among taxonomists as to correct identification of species. For example, there is debate whether white basswood is a southern race of American linden or a separate species. Also, hybridization between species occurs naturally and has given rise to variability among seedlings (Kunneman and Albers 1991). Of the more common hybrids, Crimean and European lindens are not considered superior landscape trees relative to little-leaf linden (Dirr 1990).

Flowering and fruiting. Perfect, fragrant, yellowish or whitish flowers that bloom in June or July are borne in short, pendulous cymes with stalks attached to a large thintextured oblong bract. Trees and clonal groups of trees flower almost simultaneously over the exposed parts of their crowns. In each inflorescence, the terminal flower of the dichasium opens first and in warm weather is followed at intervals of a day by flowers on the branches of successive orders (Pigott and Huntley 1981). Trees usually flower within 5 to 15 years when grown from seed. Shortness of blooming period (several days to 2 weeks, depending on

weather conditions) and lack of consistent flowering from year to year are problems for beekeepers harvesting honey (Ayers 1993). In particular, the American lindens have a reputation for not flowering every year. Some of the introduced species are more consistent (Ayers 1993).

Following pollination, temperatures must be > 15 °C for growth of the pollen tube and for fertilization to occur so that fruits will be produced (Pigott and Huntley 1981). Fruits are grayish, nut-like, round to egg-shaped capsules that mature in autumn but may persist on the tree into the winter. Each consists of a woody pericarp enclosing a single seed (but sometimes 2 to 4 seeds) (figures 1 and 2) (Brinkman 1974; Pigott and Huntley 1981). The pericarp consists of an outer layer of loose fibers forming a mat (or tomentum) and a broad region of thick-walled lignified fibers that are responsible for its hard, tough, woody character (Spaeth 1934). Fruits of American linden are tough and leathery, whereas those of littleleaf linden tend to be thinner and rather brittle (Heit 1967). Seeds possess a crustaceous seedcoat; a fleshy, yellowish endosperm; and a well-developed embryo (figures 2 and 3). Natural dispersion is primarily by wind and animals (Brinkman 1974).

Collection of fruits, seed extraction and cleaning.

The ideal time to harvest fruits is early fall, when seed moisture content is approximately 16% (Vanstone 1982). During fruit ripening, moisture is lost from the seeds at a rate of 1 to 2% per day, so that seeds must be monitored closely. Pericarp color is a reliable indicator of moisture content in

Figure I—*Tilia*, linden: fruits of *T. americana*, American linden (**top**) and *T. cordata*, littleleaf linden (**bottom**).



relation to germination. Fruits should be picked when the pericarp is turning from green to grayish-brown and before the pericarp becomes tough and leathery. Otherwise, seeds will require greater efforts during extraction and scarification. There is generally uniform ripening on any individual tree, but the exact date of ripening may vary by several weeks among trees (Vanstone 1978). Because fruits of lin-

Figure 2—*Tilia cordata*, littleleaf linden: seed.

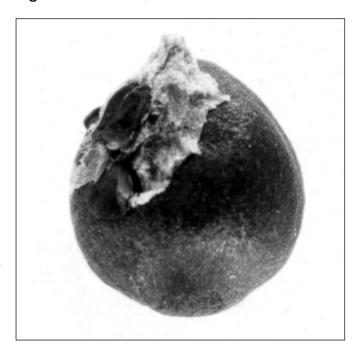
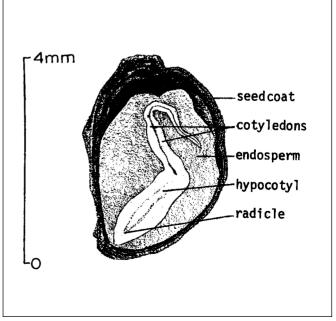


Figure 3—*Tilia americana*, American linden: longitudinal section of a seed.



den persist on the tree, fruit collection is often postponed until after maturity. After a heavy frost, fruits can be shaken from branches onto a canvas tarp and spread out to dry (Brinkman 1974).

Once fruits have been collected, bracts can be removed by flailing or passing the fruits through a de-winging machine. The hard pericarp must then be removed. Fruits of littleleaf and bigleaf lindens have prominent sutures that are helpful in the extraction process by serving as a breaking point for both mechanical and rubbing techniques (Heit 1977). Fruits of European and silver lindens can be handled similarly, and a combination of sieving, screening, and blowing can readily remove debris (Heit 1977). However, fruits of American linden have a hard, tough, leathery pericarp and must be run through a coffee grinder or a similar device or treated with acid to accomplish its removal (Heit 1977). Mechanical extraction of seeds is often difficult. Any crushing force sufficient to fracture the tough pericarp is likely to exert a shattering pressure on the brittle seedcoat (Spaeth 1934). Seed yields and size vary by species (table 3)

Storage. Seeds of the lindens are orthodox in storage behavior and should be stored in sealed containers at a moisture content of 8 to 12%. Seeds of American linden have retained their viability for 2 years when stored under dry conditions at room temperature and for 5 to 6 years when stored at 1 to 4 °C (Heit 1977).

Pregermination treatments. In addition to their tough pericarps, seeds of linden exhibit double dormancy and thus require both scarification and stratification (moist-prechilling) because of their impermeable seedcoat and dormant embryo, respectively. For seeds of littleleaf linden, Heit (1977) recommended a sulfuric acid treatment of 10 to 50 minutes at a temperature ranging from 23 to 27 °C. Colder temperatures required a longer duration of acid treatment. Because all species of linden and individual seedlots

within the same species are variable in their percentage and degree of hardseededness, it is advisable to soak some seeds in water for 1 or 2 days to determine the degree of hardseededness before treating with acid. Ten to 20 minutes of acid treatment may be ideal for some seedlots, but 20 to 50 minutes would produce the best results for others. The degree of hardseededness depends on factors such as seed source, time of collection, and storage conditions, including temperature and relative humidity (Heit 1967, 1977). Other scarification treatments include mechanical scarification and hot water treatments, but neither are as good as acid scarification (Heit 1977). Freezing to -80 and -185 °C had little effect on the permeability of the seedcoat (Spaeth 1934). Surface sterilization with sodium hypochlorite (NaOCl) and ethanol proved to control seed pathogens but lowered germination percentages of littleleaf, bigleaf, and silver lindens (Magherini and Nin 1993).

In addition to scarification, stratification is essential for maximum germination and seedling production. Following scarification, seeds must be either fall-sown immediately or stratified at 1 to 3 °C for about 3 months before spring-sowing. Vanstone (1978) recommends stratification in a 1:1 mixture (by volume) of peat and sand containing 30% moisture by weight. Enzyme activity and levels of soluble proteins and amino acids in the seeds increase gradually during stratification at 4 °C (Pitel and others 1989). Nontreated seeds have been known to lie in the ground for over 5 years without germinating while still maintaining viability (Heit 1967). Bigleaf linden requires 3 to 5 months of warm stratification followed by 3 months of cold, and even this treatment does not guarantee high germination (Dirr and Heuser 1987). Flemer (1980) recommends burying seeds in a wooden box filled with damp sand and leaving the box outdoors during the winter. Boxes are then dug up the following fall and the seeds are sown. Seed treatments that consistently result in

| | | | | Cleaned seeds/ | weight (x1,00 | 00) | |
|-----------------|------------------|-----------|-----------|----------------|---------------|------|---------|
| | Seed wt/fruit wt | | Ra | ange | Ave | | |
| Species | kg/45.4 kg | lb/100 lb | /kg | /b | Люд | /b | Samples |
| T. americana | _ | _ | _ | _ | 6.6 | 3 | 2 |
| | 34.I | 75 | 6.6-17.6 | 3.0-8.0 | 11 | 5 | 15+ |
| | _ | _ | 20-32.1 | 9.1-14.6 | _ | _ | _ |
| T. cordata | 36.3 | 80 | 24.9-38.3 | 11.3–17.4 | 30.4 | 13.8 | 57+ |
| | _ | _ | 48.8-65.1 | 22.2-29.6 | _ | _ | _ |
| T. x europaea | _ | _ | 23.3-29.7 | 10.6-13.5 | _ | _ | _ |
| T. platyphyllos | _ | _ | 25.1-30.6 | 11.4–13.9 | _ | _ | _ |
| T. tomentosa | _ | _ | 20.0-25.1 | 9.1-11.4 | _ | _ | _ |

good germination for all species and seedlots have not been developed. Much variability exists among species and seedlots in regards to permeability of the pericarp and seedcoat, as well as stratification requirements.


In Europe, dormancy in littleleaf linden is overcome by the use of warm incubation or acid scarification, followed by stratification (Suszka and others 1996). Fully imbibed seeds are first stored for 4 months at 20 to 25 °C (or scarified with concentrated sulfuric acid for 12 minutes), then stratified at 3 °C for 14 to 18 weeks. Stratification should be stopped when the first seeds start to germinate. This complete process may take 8 or 9 months.

Germination tests. Germination is epigeal (figure 4). Optimum germination occurs at temperatures above 20 °C (68 °F), but seeds will germinate at temperatures as low as 2 °C once stratification requirements have been satisfied (Spaeth 1934). Thus, seeds should be checked periodically for radicle emergence during stratification. Light is not required for germination (Heit 1967). The use of any stratification procedure requires far too much time to be used in routine germination testing, however, so rapid estimates of viability are recommended for this purpose. This can be done with tetrazolium staining, indigo-carmine staining, or excised embryo tests (ISTA 1996; Suszka and others 1996). However, these tests require removal of the pericarp and the seedcoat without damaging the embryo. Tetrazolium staining is the most common test. It requires soaking seeds in water for 18 to 24 hours, removing all or a large part of the seedcoat, and soaking the seeds in a 1% tetrazolium solution for 24 to 48 hours at 30 °C.

Pitel and Wang (1988) found that both the rate and percentage of germination of seeds of American linden were increased by treating scarified seeds with a solution of kinetin (1 mg/liter) and gibberellic acid (GA₃, 500 mg/liter. Over 90% germination was obtained after 60 to 80 days at 4 °C. However, GA did not improve germination percentage of seedlots of littleleaf, bigleaf, and silver linden (Magherini and Nin 1993). The conflicting results are likely due to the level of gibberellin present. Natural levels of GA exist in dormant, nonstratified seeds and a sudden increase in the quantity of gibberellin is observed from the sixth week of stratification (Nagy 1980). It is likely that a specific quantity, rather than just the presence of free gibberellins, is required to break dormancy and stimulate germination.

Traditionally, for an accurate germination test, the outer pericarp must be removed and the hard seeds must undergo scarification and stratification. However, excised embryos of American linden that were separated from the seedcoat and endosperm were able to germinate and grow when placed on

Figure 4—*Tilia americana*, American linden: seedling development at 1 day and 3, 16, and 19 days after germination.



an agar medium without any pretreatment (Vanstone 1982). If any of the endosperm was retained around the embryo, no growth took place, indicating an apparent lack of embryo dormancy, for the naked embryo will grow when it is separated from other parts of the seed. Some factor that restricts germination seems to be present in the endosperm and must be overcome before an intact seed can germinate. That factor would normally be overcome by stratification. The same result was obtained with bigleaf linden, for germination was induced by removing the endosperm tissue around the radicle (Nagy and Keri 1984).

Nursery practice and seedling care. Most trees in culture are of seedling origin (Kunneman and Albers 1991). However, some are propagated by grafting, chip budding, layering, rooting winter hardwood or leafy softwood cuttings, or tissue culture (Flemer 1980; Howard 1995; Kunneman and Albers 1991). For grafting, seedling rootstocks are used, preferably of the same species as the scion, as incompatibility is a common phenomenon (Kunneman and Albers 1991). Named cultivars are grafted commonly in spring or budded in summer (LHBH 1976). Plants of little-leaf linden have been propagated by somatic embryogenesis initiated from immature zygotic embryos and then established successfully in soil (Chalupa 1990). Except for hybrids such as Crimean and European linden, all can be seed-propagated (Dirr and Heuser 1987).

Production by seed at a specified time is often relatively difficult (Dirr and Heuser 1987; Heit 1967). As described

previously, seeds show delayed germination because of a tough pericarp, an impermeable seedcoat, and a dormant embryo. Seeds may remain in the ground for several years and never produce a good stand of seedlings. The degree of seedcoat hardness and embryo dormancy varies within and among seedlots for most species (Hartmann and others 2002). Also, germination is irregular, and unknown seed sources and hybridization between species have given rise to variability among seedlings (Kunneman and Albers 1991). In addition, Heit (1977) found that several lots of seeds of bigleaf and silver lindens from Europe contained high percentages of empty seeds, from 20 to 72% (Heit 1977). This condition should always be checked before sowing or treating seeds.

Mature fall-collected seeds may be sown in spring following scarification and stratification (see Pregermination treatments). An alternate method is to collect seeds early, before the pericarp turns brown and sow in the fall. Early seed collections may result in seeds that have soft seedcoats that do not require scarification (Heit 1977). However, some propagators have harvested early and obtained inconsistent results, with the seeds sometimes decaying. Late-harvested seeds may also be germinated the first season but require more treatment than seeds harvested at the ideal stage of maturity (Vanstone 1978).

Seeds are sown in shallow rows—6 to 13 mm ($^{1}/_{4}$ to 1/2 in)—in beds and covered with sand to aid in seedling emergence. The emerging seedlings are very delicate and subject to sun scald, so lathe screens or shade netting over the seedbeds greatly improves seedling stands (Flemer 1980). Fall-sown seedbeds should be mulched, protected from rodent damage, and kept moist until germination begins in the spring (Vanstone 1978). Good stands of littleleaf, bigleaf, and silver lindens are normal, but seeds of American linden exhibit great variation in germination from year to year (Flemer 1980). When poor stands result, seedlings should be removed carefully so as not to disturb the bed, for additional germination often occurs the second year after planting. Seedlings are usually outplanted as 1+0 or 2+0 stock.

- Ayers GS. 1993. Reconsidering the basswoods: 11. The native American basswoods. American Bee Journal 133(5): 337-340.
- Bremness L. 1994. Herbs. London: Dorling Kindersley: 88
- Brinkman KA. 1974. Tilia L., basswood, linden. In: Schopmeyer CS, tech. coord. Seeds of woody plants in the United States. Agric. Handbk 450. Washington, DC: USDA Forest Service: 810-812.
- Burgess KS. 1991. Tilia tomentosa. Public Garden: Journal of the American Association of Botanical Gardens and Arboreta 6(1): 39.
- Chalupa V. 1990. Plant regeneration by somatic embryogenesis from cultured immature embryos of oak (Quercus robur L.) and linden (Tilia cordata Mill.). Plant Cell Reports 9(7): 398-401.
- Dirr MA. 1998. Manual of woody landscape plants: their identification, ornamental characteristics, culture, propagation and uses. 5th ed. Champaign, IL: Stipes Publishing Co. 1187 p.
- Dirr MA, Heuser CW Jr. 1987. The reference manual of woody plant propagation: from seed to tissue culture, Athens, GA: Varsity Press, 239 p.
- Flemer W III, 1980. Linden propagation: a review. Combined Proceedings of the International Plant Propagators' Society 30: 333-336.
- Haller JM. 1995. Tilia americana, linden: a neglected jewel. Arbor Age 15(7): 32-33
- Hartmann HT. Kester DE. Davies FT Ir. Geneve RL. 2002. Hartmann and Kester's plant propagation: principles and practices. 7th ed. Upper Saddle River, NJ: Prentice-Hall. 880 p.
- Heit CE. 1967. Propagation from seed: 7. Successful propagation of six hardseeded group species. American Nurseryman 125(12): 10-12, 37-41.44-45
- Heit CE. 1977. Propagation from seed: 27. Collecting, testing and growing tilia linden species. American Nurseryman 146(7): 10-11, 100-110.
- Howard BH. 1995. Opportunities for developing clonal rootstocks from natural seedlings of Tilia spp. Journal of Horticultural Science 70(5): 775-786
- ISTA [International Seed Testing Association]. 1996. International rules for
- seed testing. Seed Science and Technology 24(suppl.): 335. Kunneman BPAM, Albers MRJ. 1991. Linden trees (*Tilia* spp.). In: Bajaj YPS, ed. Biotechnology in agriculture and forestry: 16. Trees III Berlin: Springer-Verlag: 152–163

- LHBH [Liberty Hyde Bailey Hortorium]. 1976. Hortus third: a concise dictionary of plants cultivated in the United States and Canada. New York: Macmillan, 1290 p.
- Magherini R., Nin S. 1993. Experiments on seed germination of some *Tilia* spp. Acta Horticulturae 331: 251-258.
- Nagy M. 1980. Dormancy in fruits of Tilia platyphyllos Scop.: 4. Changes in the endogenous gibberellin content during stratification. Acta Agronomica 29: I-II.
- Nagy M., Keri A. 1984. Role of the embryo in the cytolysis of the endosperm cells during the germination of the seeds of Tilia platyphyllos Scop. Biochemie und Physiologie der Pflanzen 179: 145-148.
- Pellett H, Vogel K, McNamara S, Zuzek K, 1988. Relative growth rate and plant habit of linden taxa. Journal of Environmental Horticulture 6(2): 48-52
- Pigott CD, Huntley JP. 1981. Factors controlling the distribution of Tilia cordara at the northern limits of its geographical range: 3. Nature and causes of seed sterility. New Phytologist 87(4): 817-839.
- Pitel JA, Cheliak WM, Wang BSP. 1989. Some biochemical changes associated with stratification and germination of basswood seeds. Seed Science and Technology 17(1): 57–71.
- Pitel JA, Wang BSP, 1988. Improving germination of basswood (Tilia americana L.) seeds with gibberellic acid. Seed Science and Technology 16(1): 273-280.
- Plotnik A. 2000. The urban tree book: an uncommon field guide for city and town, New York: Three Rivers Press: 211-215.
- Rehder A. 1990. Manual of cultivated trees and shrubs hardy in North America. 2nd ed. Portland, OR: Dioscorides Press. 996 p.
- RHS [Royal Horticultural Society]. 1994. The new Royal Horticultural Society dictionary index of garden plants. Griffiths M, ed. London: Macmillan, 1234 p.
- Spaeth JN. 1934. A physiological study of dormancy in Tilia seed. Cornell University Agricultural Experiment Station Memoir 169: 1-71.
- Suszka B, Muller C, Bonnet-Masimbert M. 1996. Seeds of forest broadleaves, from harvest to sowing. Gordon A, trans. Paris: Institut National de la Recherche Agronomique. 294 p.
- Vanstone DE, 1978. Basswood (Tilia americana L.) seed germination. Combined Proceedings of the International Plant Propagators' Society 28.566-570
- Seed germination of American basswood in relation Vanstone DE, 1982. to seed maturity. Canadian Journal of Plant Science 62(3): 709-713.

Meliaceae—Mahogany family

Toona ciliata Roemer

Australian toon

Gerald A. Walters and John K. Francis

Dr. Walters retired from the USDA Forest Service's Pacific Southwest Forest and Range Experiment Station; Dr. Francis retired from the USDA Forest Service's International Institute of Tropical Forestry

Synonyms. *Toona australis* Harms, *Cedrela toona* var. *australis* (Roxb.) C. DC.

Other common names. toona, Australian redcedar, Burma-cedar.

Growth habit, occurrence, and use. Distributed in a natural range from India to Queensland, Australia (Francis 1951; Webb and others 1984), Australian toon—Toona ciliata Roemer—is the only species of Toona important in Hawaii and Puerto Rico. It was introduced into Hawaii from coastal rain forest areas of Australia in 1914 (Carlson and Bryan 1959; Streets 1962). Several small plantings of toon of an Indian provenance have reached sawlog size in Puerto Rico. Australian toon is a deciduous timber tree that attains heights of 30 to 43 m. It keeps its leaves longer on moist sites than on drier sites, and sometimes trees are said to be evergreen. Toon has been widely planted because the wood is valued for cabinets, furniture, decorative veneer, boats, and musical instruments (Chudnoff 1984). The red, often highly figured, wood is durable and seasons rapidly (Carlson and Bryan 1959; Francis 1951).

Flowering and fruiting. In Hawaii, Australian toon flowers from April to June. The flowers are bisexual. The 5-valved, teardrop-shaped capsules are 18 to 25 mm long (figures 1 and 2), in pendulous clusters, ripening during July to September. Seeds are disbursed during August to October (Walters 1974). Trees begin to produce seeds as early as 5 years of age, but generally do not do so with regularity or in quantity until they are 10 to 15 years old (Carlson and Bryan 1959).

Collection, extraction, and storage. The capsule turns from green to brown or reddish brown when ripe. When the first capsule in a cluster dehisces, the whole cluster should be picked. Clipping fruited branches using a pruning pole or cherry picker is recommended for seed orchards or open-grown trees. Climbing or felling will be necessary to collect capsules from mature trees in stands. The harvested fruit should be spread on trays in the sun to dry. The light

Figure I—Toona ciliata, Australian toon: seed

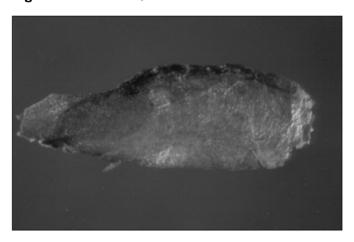
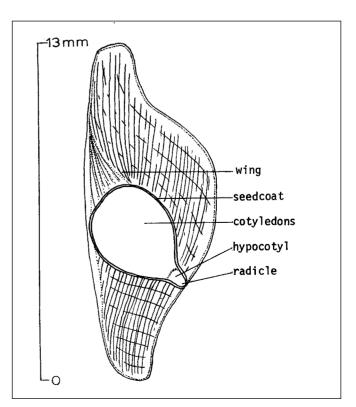


Figure 2—*Toona ciliata*, Australian toon: longitudinal section through a seed with wing attached.



brown, membranous winged seeds (figures 1 and 2) fall from the capsule as the fruit dehisces. Agitation aids the separation of seeds from the fruits. Various seed cleaners can be used to separate the seeds from chaff. Ten samples showed from 293,000 to 375,000 cleaned seeds/kg (133,000 to 174,000/lb) (Walters 1974). Seed purity was about 84% (Walters 1974). Toon seeds can be stored dry in sealed polyethylene bags at about 1 °C (Walters 1974). Even with this apparent orthodox storage behavior, however, storage life is reported to be only from 6 to 12 months (Webb and others 1984).

Germination. Australian toon seeds germinate without special treatment, but stratification for 30 days at 3 °C in plastic bags greatly increases the speed of germination. A water soak also may speed up germination (Walters 1974). Full germination of 90% of unstratified seedlots occurred in 2 weeks; full germination of 96% of stratified seedlots occurred in 1 week (Walters 1974). Another source (Webb and others 1984) cites 40 to 60% germination of fresh seeds. Germination is epigeal.

Nursery practice. Australian toon seeds can be sown in Hawaii and Puerto Rico during any month of the year, but

best results in Hawaii are obtained from March to November sowings and in Puerto Rico from April and May sowings. Seeds for bareroot seedling production are broadcast into precut lines. The lines are about 12 mm deep and about 15 cm apart. Most of the seeds that fall away from the lines are put in place as the lines are covered with soil. The beds are made level to prevent washing. The soil is kept moist by frequent watering. No mulch or shade is used. Seedling density in the beds is about 160 to 270 seedlings/ m^2 (15 to 25/ft²). Seedlings are outplanted as 1+0 or $1^{1}/_{2}+0$ stock (Walters 1974). Seedlings are now more frequently grown containerized in plastic nursery bags. Seeds are germinated in germination trays or beds and transplanted to the containers after they have developed 2 or 3 leaves. Seedlings can also be planted as striplings or stumps (Webb and others 1984). Australian toon seedlings grow slowly at first and should be given shade for 2 months. Potted stock reaches plantable size in 18 to 24 months (Webb and others 1984). Attacks of the shootborer Hypsipyla grandella (Zeller), which usually prohibits planting Cedrela species in the Neotropics, are absent or unimportant in toon plantations (Viga 1976; Whitmore and Medina Gaud 1974).

References

Carlson NK, Bryan, LW. 1959. Hawaiian timber for coming generations. Honolulu: Trustees of the Bernice P. Bishop Estate. 112 p.

Chudnoff M. 1984. Tropical timbers of the world. Agric. Handbk. 607. Washington, DC: USDA Forest Service. 464 p.

Francis WD. 1951. Australian rain-forest trees. Sydney: Commonwealth of Australia, Forestry and Timber Bureau. 469 p.

Streets RJ. 1962. Exotic forest trees in the British Commonwealth. Oxford, UK: Clarendon Press, 765 p.

Viga WM. 1976. Comportamento do 'cedro australiano', *Toona ciliata* M. Roem. var. *australis* (F. & M.) D. DC., face a suceptibilidade do ataque de *Hypsipyla grandella* (Zeller). Silvicultura em São Paulo 10: 109–118.

Walters GA. 1974. *Toona australis*, Australian toon. In: Schopmeyer CS, tech. coord. Seeds of woody plants in the United States. Agric. Handbk. 450. Washington, DC: USDA Forest Service: 813–814.

Webb DB, Wood PJ, Smith JP, Henman GS. 1984. A guide to species selection for tropical and sub-tropical plantations. Trop. For. Pap. 15. Oxford, UK: Oxford University, Commonwealth Forestry Institute, Unit of Tropical Silviculture. 256 p.

Whitmore JL, Medina Gaud S. 1974. White peach scale attack on toon in Puerto Rico. Journal of Agriculture of the University of Puerto Rico 58(2): 276–278.

Taxaceae—Yew family

Torreya Arn.

torreya

William I. Stein

Dr. Stein is a forest ecologist emeritus at the USDA Forest Service's Pacific Northwest Research Station, Corvallis, Oregon

Growth habit, occurrence, and uses. The genus Torreya includes 7 species of conifer trees found in North America and eastern Asia (Little 1979; Price 1990). These species of limited distribution represent a genus that in earlier geologic times was widespread in the Northern Hemisphere—Europe, Greenland, Alaska, British Columbia, Oregon, Colorado, Virginia, and North Carolina (Abrams 1955; Boeshore and Gray 1936; Florin 1963; Schwartz and Hermann 1993a). Two species are native in the United States: Florida torreya is endemic to a small area in Florida and Georgia, and California torreya to central California (table 1). Little genetic variability has been found among populations of Florida torreya in contrast to those of California torreya (Schwartz 1993). Although growing in markedly different climates, the 2 species responded similarly in water stress tests (Schwartz and others 1995).

California torreya is a slow-growing, medium-sized tree found along streams and in canyon bottoms and other moist locations (Griffin and Critchfield 1976; Storer and Usinger 1963; Sudworth 1908). In its shrub form, it is found on serpentine soils and in chaparral. In elevation, California torreya ranges from coastal lowlands to almost 2,130 m in the southern Sierra Nevada. Under very favorable conditions, trees may grow to 23 m or more in height and 60 to 90 cm in diameter (Sudworth 1908). The tallest tree now on record

is 29.3 m tall and 638 cm in circumference at 137 cm above ground (AFA 2000).

Florida torreya, also a slow-growing tree, is an endangered species found only at low elevations on ravine slopes 12 to 45 m above constant running streams on the east bank of the Apalachicola River and tributaries in Florida and Georgia and in a colony on low flat land that is 10 km west of the river (Kurz 1938; Nicholson 1990; Schwartz and Hermann 1993a&b). Florida torreya is commonly associated with seepage locations on soils ranging from coarse or fine sand to clay with limestone pebbles (Kurz 1938; USFWS 1986). In their native habitat, mature trees have reached 15 to 20 m in height and 30 to 60 cm in diameter (Harrar and Harrar 1962; Nicholson 1990; Schwartz and others 1995). However, due to severe population decline since the 1950s (the primary cause of this decline is unknown), the 1,500 or fewer immature survivors are generally less than 2 m tall (Bronaugh 1996; Schwartz and Herman 1999; Schwartz and others 1995). The tallest existing trees are found in several plantings outside of the species' endemic habitat; the largest, in North Carolina, measures 13.7 m tall and 277 cm in circumference (AFA 2000).

Because of their low availability, uses of both species of torreya are limited. Their wood is aromatic, rot-resistant, fine-grained, and excellent for cabinet-making (Burke 1975;

| Scientific name & synonym(s) | Common name(s) | Occurrence |
|------------------------------------|--------------------------------|--|
| T. californica Torr. | California torreya, | Central California—scattered in the Coast |
| T. myristica Hook• | California-nutmeg, | Ranges and on western slopes of the Cascades |
| Tumion californicum (Torr.) Greene | stinking-yew, stinking-cedar | & Sierra Nevada |
| T. taxifolia Arn. | Florida torreya, | E bank of Apalachicola River & tributaries from |
| Tumion taxifolium (Arn.) Greene | Florida-nutmeg, stinking-cedar | Decatur Co., Georgia, to Liberty Co., Florida, & |
| . , | g g | an outlying population in Jackson Co., Florida |

Peattie 1953). Both species were used locally for such purposes as shingles, fence posts, and firewood. They grow satisfactorily outside of their native range and have received moderate use as ornamentals (Burke 1975; Sargent 1875; Wilson 1938). Fruits of California torreya were collected for food by native Californians, and the characteristics of its oil compare favorably with those of pine-nut oil for cooking purposes (Burke 1975). Squirrels have been observed eating fruits and seeds of Florida torreya and antler-rubbing scars provide evidence of use by deer (Bronaugh 1996; Nicholson 1990; Schwartz and Hermann 1993a).

Flowering and fruiting. Torreyas are dioecious. The male flowers are small, budlike, and clustered on the under sides of twigs in axils of leaves produced the previous year (Abrams 1955; Jepson 1925; Sargent 1933; Sudworth 1908). The female flowers are less numerous and occur on the lower sides of the current year's twigs. After fertilization, they develop singly into sessile, thin-fleshed arils that mature during the second season as green to purplish drupes 25 to 44 mm long (figure 1). When mature, the leathery cover eventually releases a 25- to 30-mm yellow-brown seed (Munz and Keck 1959) (figure 2). The thick woody inner seedcoat is irregularly folded into the female gametophyte, and the embryo is minute (figure 3).

Both species flower in March and April, with some flowers of Florida torreya appearing as early as January and some of California torreya extending into May (Rehder 1940; Sargent 1933; Stalter 1990; Weidner 1996). Under favorable growing conditions, Florida torreya produces male and female flowers about age 20 (Stalter 1990); in greenhouse conditions, 5-year-old sprouts produced pollen (Schwartz 1996).

Figure I—*Torreya taxifolia*, Florida torreya: the fruit is sessile and drupe-like.




Figure 2—*Torreya*, torreya: large seeds of *T. californica*, California torreya (**left**) and *T. taxifolia*, Florida torreya (**right**).

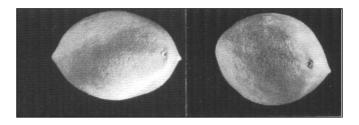
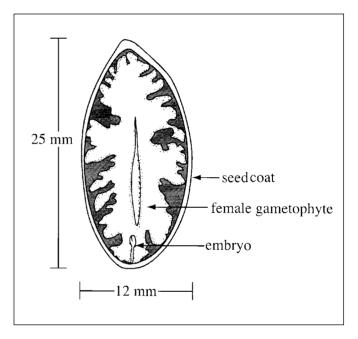


Figure 3—*Torreya californica*, California torreya: longitudinal section through a seed showing the folds of the inner seedcoat extending into the endosperm.



Information on the fruit production characteristics of both torreya species is sparse and inadequate. Fruits mature from August till November (Mirov and Kraebel 1939; Rehder 1940; Stalter 1990). At the Alfred B. Maclay Gardens in Tallahassee, Florida, fruit production from 8 trees was low and varied by tree and year. No fruits were produced in 4 years, and more than 100 fruits were available in 1985, 1986, 1987, and 1989 (Weidner 1996).

Collection, extraction and storage. Collection of Florida torreya fruits from the endemic population is not possible now because there are only scattered sexually mature male trees and no mature females (Bronaugh 1996; Schwartz and Hermann 1993a; Schwartz 1996). Trees in cultivation include less than 2 dozen reproductive females (Bronaugh 1996), so extraordinary diligence is required to collect any seeds that are produced. Fruits have been picked slightly green to gather them before the squirrels do and

then held in open storage until the outer cover turned dark; then the pulp was softened in water and removed by rubbing fruits against hardware cloth (Weidner 1996).

Fruit production of California torreya is common and widespread enough to forestall concerns about shortage; several hundred pounds may be collected in single commercial collections (Callahan 1996). The fruits are generally picked from the trees but are sometimes collected after they have been shed. Seed extraction is about the same as for Florida torreya, with the softened pulp removed by water pressure and some hand rubbing (Callahan 1996). Care is needed to avoid damage to the relatively tender seedcoat. Seed quality of California torreya is generally good and can be improved sometimes by separating light seeds through flotation.

Storage experience is short-term and fragmentary because torreya seeds are generally used as available. Based on incidental observations, the seeds may be recalcitrant, as high moisture content appears necessary to maintain their viability. California torreya has been stored in moist vermiculite or sphagnum moss at 2 to 7 °C for up to 3 years (Callahan 1996). Some seeds of both species will germinate in lengthy cool or warm stratification (Callahan 1996; Weidner 1996).

Seeds of California torreya averaged 324/kg (147/lb), with a range of 243 to 421/kg (110 to 191/lb) in 3 samples (Roy 1974). Florida torreya had 496 seeds/kg (225/lb) in 1 sample at a moisture content of 8.6% (Roy 1974).

Pregermination treatments and germination tests. Standard germination test procedures have not been developed yet for torreya seeds. Both species require lengthy after-ripening and stratification, but efforts made to date have not identified methods for timely germination testing of fresh or stored seeds.

As available, fresh seeds of Florida torreya have been tested at Alfred B. Maclay State Gardens according to the 9 variations of methodology specified in the recovery plan for

Source: Weidner (1996).

the species (USFWS 1986). Warm stratification in a half and half mixture of Canadian peat and coarse sand for 6 months in a greenhouse at 13 to 18 °C has produced the best results. Gentle cracking of the distal end of the seedcoat before warm stratification produced somewhat higher germination than a preliminary 20-minute soak in 10% chlorine bleach or stratification alone (table 2) (Weidner 1996).

Germination averaged lowest for sowings made directly into outdoor beds. The germination results indicate that seedcrop quality or other factors differed from year to year, and results were also not very consistent for the same pretreatment and germination sequence.

Procedures have been prescribed for determining viability of torreya seeds quickly by a tetrazolium (TZ) test on excised embryos (Moore 1985). Seed preparation involves puncturing the seedcoat, soaking the seeds in water for 18 hours, and then cutting them open to expose nutritive tissue and the distal end of the embryo. The prepared seeds are soaked in a 1% TZ solution for 24 to 48 hours, depending on temperature; nutritive tissue and embryo are then further exposed and evaluated. Viable seeds have a completely stained embryo and nutritive tissue.

Nursery practices. Torreya germination is hypogeal. Both California and Florida torreyas can be reproduced from seeds but quantities grown are so small and infrequent that nursery practices are underdeveloped.

The protocols specified in the recovery plan (USFWS 1986) and the germination resulting therefrom (table 2) are evidently the most recent, systematic, and successful attempts to produce Florida torreya seedlings for outplanting. Seedlings are slow growing and very susceptible to damping-off, so repeated fungicide drenches are necessary.

Seeds of California torreya sown untreated in the fall will germinate late the next summer or in the second spring. Germination can be obtained by April of the first season by sowing in the fall and keeping the seedbed at 7 to 10 °C (Callahan 1996). Seeds generally have high viability—90 to

| | <u></u> | Germinatio | on by seed | year |
|---|---------|------------|------------|---------|
| Pre-germination treatment* | 1985 | 1990 | 1993 | Average |
| 6 months of warm stratification | 69 | 13 | 80 | 54.0 |
| Bleach + 6 months of warm stratification | 77 | 0 | 85 | 54.0 |
| Cracking + 6 months of warm stratification | 100 | 25 | 86 | 70.3 |
| 3 mon of warm, then 3 months of cold stratification | 85 | 38 | 58 | 60.3 |
| Bleach + 3 months of warm, then 3 months of cold stratification | 77 | 25 | 44 | 48.7 |
| Cracking + 3 months of warm, then 3 months of cold stratification | 62 | 38 | 35 | 45.0 |

98% germination. In a test of seeds stratified for 3 months, 92% germinated in 232 days after sowing (Mirov and Kraebel 1939). Two growing seasons are required to produce seedlings 15 to 25 cm tall (Callahan 1996; Wilson 1996).

Both species sprout from stumps or root crowns and can be propagated vegetatively. Metcalf (1959) described sprouting of California torreya as vigorous—"like redwood." Stalter (1990), Godfrey (1988), and others indicated that the current endemic Florida torreya population probably originated largely from vegetative propagation, but Schwartz and Hermann (1993a) concluded that most originated from seeds.

The urgency of conserving Florida torreya has stimulated development of its reproduction by cuttings (Bailo and others 1998; Nicholson 1988, 1993). Up to 91% of cuttings collected in November from trees throughout the species' native range rooted in a mixture of pumice, peat, and perlite mixture. The cuttings were potted and grown for 2 years and then shipped to botanic gardens and research institutions. A database on living Florida torreya material is maintained by The Center for Plant Conservation, headquartered at the Missouri Botanical Garden, St. Louis, Missouri.

References

- Abrams L. 1955. Illustrated flora of the Pacific states: Washington, Oregon, and California. Volume I. Stanford, CA: Stanford University Press. 538 p.
- AFA [American Forestry Association]. 2000. The national register of big trees 2000-2001. American Forests 106(1): 22-64.
- Bailo BG, Determann R, Nicholson R, Sojkowski S. 1998. The ex situ conservation of stinking cedar. Public Garden 13(3): 9-11.
- Boeshore I, Gray WD. 1936. An Upper Cretaceous wood: Torreya antiqua. American Journal of Botany 23: 524-528.
- Bronaugh W. 1996. Champions on the brink. American Forests 102(1): 16-19.
- Burke JG. 1975. Human use of the California nutmeg tree, Torreya californica, and of other members of the genus. Economic Botany 29: 121-139. Callahan F. 1996. Personal communication. Central Point, OR: Callahan
- Florin R. 1963. The distribution of conifer and taxad genera in time and space. Acta Horti Bergiani 20(4): 121-312 [Torreya: 262-266].
- Godfrey RK. 1988. Trees, shrubs, and woody vines of northern Florida and adjacent Georgia and Alabama. Athens, GA: University of Georgia Press.
- Griffin JR, Critchfield WB. 1976. The distribution of forest trees in California. Res. Pap. PSW-82 (reprinted with supplement). Berkeley, CA: USDA Pacific Southwest Forest and Range Experiment Station, 118 p.
- Harrar ES, Harrar JG. 1962. Guide to southern trees. 2nd ed. New York: Dover. 709 p.
- Jepson WL. 1925. A manual of the flowering plants of California. Berkeley: University of California, 1238 p.
- Kurz H. 1938. Torreya west of the Apalachicola River. Proceedings of the Florida Academy of Sciences 3: 66-77.
- Little EL Jr. 1979. Checklist of United States trees, native and naturalized. Agric. Handbk. 541. Washington, DC: USDA Forest Service. 375 p.
- Metcalf W. 1959. Native trees of the San Francisco Bay region. Berkeley:
- University of California Press. 72 p. v NT, Kraebel CJ. 1939. Collecting and handling seeds of wild plants. Mirov NT, Kraebel CJ. 1939. For. Pub. 5. Washington, DC: USDA Civilian Conservation Corps. 42 p.
- Moore RP, ed. 1985. Handbook on tetrazolium testing. Zurich: International Seed Testing Association: 73.
- Munz PA, Keck DD. 1959. A California flora. Berkeley: University of California Press. 1681 p.
- Nicholson R. 1990. Chasing ghosts: the steep ravines along Florida's Apalachicola River hide the last survivors of a dying tree species. Natural History 12/90: 8, 10–13.
- Nicholson R. 1993. Rooting Torreya taxifolia, an endangered conifer of the Florida panhandle. Botanic Gardens Conservation News 2(2): 1-3.
- Nicholson RG. 1988. Propagation of some woody endemic plants of eastern North America. Combined Proceedings of the International Plant Propagators' Society 37: 468–473.

- Peattie DC. 1953. A natural history of western trees. Boston: Houghton Mifflin, 751 p
- The genera of Taxaceae in the southeastern United States. Price RA. 1990. Journal of the Arnold Arboretum 71: 69-91
- Rehder A. 1940. Manual of cultivated trees and shrubs hardy in North America. 2nd ed. New York: Macmillan. 996 p.
- Roy DF. 1974. Torreya Arn., torreya. In: Schopmeyer CS, tech coord. Seeds of woody plants in the United States. Agric. Handbk. 450. Washington, DC: USDA Forest Service: 815-816.
- Sargent CS. 1933. Manual of the trees of North America (exclusive of Mexico). 2nd ed. Cambridge, MA: Riverside Press. 910 p.
- Sargent HW. 1875. A treatise on the theory and practice of landscape gardening adapted to North America, New York: Orange Judd Co. 592 p.
- Schwartz MW. 1993. Allozyme variation of the endangered Florida torreya (Torreya taxifolia). Canadian Journal of Forest Research 23: 2598–2602.
- Schwartz MW. 1996. Personal communication, Davis: University of California
- Schwartz MW, Hermann SM. 1993a. The continuing population decline of Torreya taxifolia Arn. Bulletin of the Torrey Botanical Club 120(3): 275-286
- Schwartz MW, Hermann SM. 1993b. The population ecology of Torreya taxifolia: habit evaluation, fire ecology, and genetic variability. Final Rep. Tallahassee: Florida Game and Fresh Water Fish Commission, Nongame Wildlife Program. 76 p
- Schwartz MW, Hermann SM. 1999. Is slow growth of the endangered Torreya taxifolia (Arn.) normal? Journal of the Torrey Botanical Society 126(4): 307-312.
- Schwartz MW, Hermann SM, Vogel CS. 1995. The catastrophic loss of Torreya taxifolia: assessing environmental induction of disease hypotheses. Écological Applications 5(2): 501-516.
- Stalter R. 1990. Torreya taxifolia Arn., Florida torreya. In: Burns RM, Honkala BH, tech. coords. Silvics of North America. Agric. Handbk. 654. Volume I, Conifers. Washington, DC: USDA Forest Service: 601–603.
- Storer TI, Usinger RL. 1963. Sierra Nevada natural history. Berkeley: University of California Press. 374 p.
- Sudworth GB. 1908. Forest trees of the Pacific slope. Washington, DC: USDA Forest Service, 441 p.
- USFWS [USDI Fish and Wildlife Service]. 1986. Florida torreya (Torreya taxifolia) recovery plan. Atlanta: USDI Fish and Wildlife Service. 42 p. Weidner B. 1996. Personal communication. Tallahassee: Florida Department
- of Environmental Protection, Alfred B. Maclay State Gardens. Wilson A. 1938. The California nutmeg tree in cultivation. Madroño 4:
- 166-167. Wilson B. 1996. Personal communication. San Luis Obispo, CA: Los Pilitas
- Nursery.

Seeds

Euphorbiaceae—Spurge family

Triadica sebiferum (L.) Small

tallowtree

Franklin T. Bonner

Dr. Bonner is a scientist emeritus at the USDA Forest Service's Southern Research Station, Mississippi State, Mississippi

Synonym. *Sapium sebifera* (L.) Roxb. **Other common name.** Chinese tallowtree.

Growth habit, occurrence, and use. Tallowtree—
Triadica sebiferum (L.) Small—is a small deciduous tree
that attains heights of about 10 m at maturity. A native of
China, the species has been widely planted in the coastal
plain from South Carolina and Florida to Texas, Oklahoma,
and Arkansas. The bright red fall foliage makes the tree a
popular ornamental, and the seeds have some value as
wildlife food. In Asia, oils are extracted from the seeds and
waxes from the seedcoats for use in a wide variety of products, including diesel fuel additives, soaps, candles, and
cloth dressings (Bringi 1988; Samson and others 1985;
Singh and others 1993; Vines 1960). Tallowtree readily
escapes from cultivation and is common along roadsides of
the Gulf Coast, where many consider it a pest species.

Flowering and fruiting. Both pistillate and staminate flowers are borne on the same yellowish green spike in the spring. The fruit, ripening in October to November, is a rounded, 3-lobed capsule, 8 to 13 mm in diameter (Vines 1960). Its greenish color changes to a brownish purple at maturity (Bonner 1974). There are 1 to 3 white waxy seeds per capsule (figures 1 and 2). In India, this species bears fruit as early as the third year after planting, and mature trees can yield 20 to 25 kg (Singh and others 1993).

Collection, cleaning, and storage of seeds. The dry capsules can be collected from the trees by hand after dehiscence (fruit-splitting) has started. Seeds can be removed from the capsules by gentle flailing in burlap bags or by being run through macerators at slow speeds. On a sample of capsules from a tree in central Mississippi, the following data were obtained (Bonner 1974):

Capsules per volume 30,300/hl (10,700/bu)

Seeds per weight 6,100/kg (2,780/lb)

Moisture content of seeds (% of fresh weight) 6

Sound seeds (% of total seeds) 90

Figure I—*Triadica sebiferum*, tallowtree: seed.

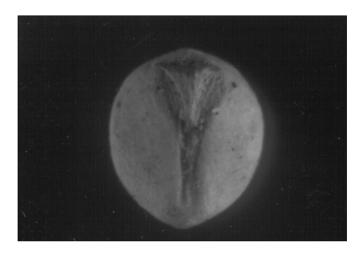
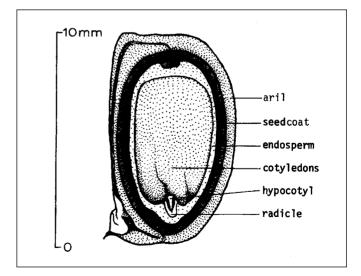


Figure 2—*Triadica sebiferum*, tallowtree: longitudinal section through a seed.



There are no known storage tests with seeds of tallow tree, but drying the sample noted above to 6% without killing the seeds indicates that they are orthodox in storage behavior. Short-term storage at low temperatures and seed moisture contents should be no problem. The seeds have a lipid content of about 20% (Zubair and others 1978), how-

ever, so sub-freezing temperatures should be used for any storage over 5 years.

Germination tests. Seeds of tallowtree are not dormant and do not typically require pretreatment. Germination results of 60 to 62% in germination beds have been reported from India (Singh and others 1993). Fresh seeds from the Mississippi collection had a laboratory germination of 38% after 30 days on moist Kimpak at day-night temperatures of

30 and 20 °C. The seeds received 8 hours of light during the day temperature. Moist stratification at 2 °C for 34 days increased the rate of germination but did not boost the percentage. Sixty days of stratification apparently induced a deep secondary dormancy (Bonner 1974). Tallowtree can also be propagated by cuttings from root suckers (Singh and others 1993).

References

- Bonner FT. 1974. Sapium sebiferum (L.) Roxb., tallowtree. In: Schopmeyer CS, tech. coord. Seeds of woody plants in the United States. Agric. Handbk. 540. Washington, DC: USDA Forest Service: 760.
- Bringi NV. 1988. Progress in the chemistry and technology of non-traditional oilseeds/oils. Journal of the Oil Technologists' Association of India 20(1): 1-9 [Seed Abstracts 16: 392; 1993].
- Samson WD, Vidrine CG, Robbins JWD, Case Jl. 1985. Chinese tallow seed oil as a diesel fuel extender. Transactions of the American Society of Agricultural Engineers 28: 1406-1409.
- Singh K, Kapur SK, Sarin YK. 1993. Domestication of Sapium sebiferum under Jammu conditions. Indian Forester 119: 36–42.
- Vines RA. 1960. Trees, shrubs, and woody vines of the Southwest. Austin: University of Texas Press. I 104 p.
- Zubair MU, Oppal M, Zaheer Z. 1978. New possible indigenous source of fat, Pakistan Journal of Scientific and Industrial Research 21(3/4): 136-137 [Biological Abstracts 67(9): 53823; 1979].

Pinaceae—Pine family

Tsuga Carr.

hemlock

Jill R. Barbour, Robert H. Ruth, and Robert P. Karrfalt

Ms. Barbour is a germination specialist at the USDA Forest Service's National Seed Laboratory, Dry Branch, Georgia; Dr. Ruth (deceased) retired from the Pacific Northwest Research Station; Mr. Karrfalt is director of the USDA Forest Service's National Seed Laboratory, Dry Branch, Georgia

Growth habit, occurrence, and use. Trees of the hemlock genus—*Tsuga* spp.—are tall, straight, late successional climax evergreens with conical crowns and slender, horizontal to pendulous branches. Fourteen species have been reported; 4 of these are native to the United States and the others to the Himalayas, China, Taiwan, and Japan. The name *tsuga* is a Japanese word meaning "tree-mother" (Dirr 1998). Native American names for the North Country (that is, Canada), *hoe-nadia*, and for the lands of upper New York, *oh-neh-tah*, both mean "land of the hemlock" (Dirr 1998).

Of the 4 native species in the United States (table 1), both eastern and western hemlocks are used commercially for lumber and pulpwood. The bark of eastern hemlock has been a source of tannin for the leather industry. In central and southern Oregon and some other areas, mountain hemlock has become an important part of the softwood saw-timber volume.

Much of eastern hemlock has been severely affected by the hemlock woolly adelgid—*Adelges tsugae* Annand—in New England and the mid–Atlantic region (Dirr 1998). The hemlock woolly adelgid has also been noted on Carolina hemlock in the Tallulah Gorge in northeastern Georgia (Price 2002). Although the hemlock woolly adelgid occurs

on mountain and western hemlocks from southern California to southeastern Alaska, these 2 species are resistant to the insect (McClure and others 2001).

Carolina hemlock overlaps the southern range of eastern hemlock, but it is a smaller tree with longer needles and cones. The wood serves the same uses as eastern hemlock, but the species is not abundant and of only minor commercial importance. Carolina hemlock is especially suitable for ornamental plantings.

Mountain hemlock is important mainly for watershed protection and the scenic beauty it adds to subalpine environments of Pacific Northwest mountain ranges. Its populations are disjunct due to the physical separation of its high-elevation sites. Due to the disjunct nature of its distribution, mountain hemlock was included in a world list of threatened species (Farjon and others 1993). It varies in size from a sprawling shrub at the timberline to a medium-sized forest tree.

Geographic races. Eastern, western, and mountain hemlocks have long north—south ranges and grow in a variety of habitats. Through natural selection, they apparently have developed numerous genetic types, each adapted to its local habitat.

| Scientific name | Common name(s) | Occurrence |
|------------------------------|---|--|
| T. canadensis (L.) Carr. | eastern hemlock, Canada hemlock, hemlock | Nova Scotia to S Ontario, S to N Georgia & Alabama |
| T. caroliniana Engelm. | Carolina hemlock | Mountains of Virginia to South Carolina to Georgia & Tennessee |
| T. heterophylla (Raf.) Sarg. | western hemlock, Pacific hemlock, hemlock | Pacific Coast from Alaska to Washington, Oregon, & California & in mtns of N Idaho & NW Montana |
| T. mertensiana (Bong.) Carr. | mountain hemlock, black hemlock | Pacific Coast regions from Cook Inlet, Alaska, to central California & to W Montana |

A series of experiments with eastern hemlock (Baldwin 1930; Nienstaedt 1958; Olson and others 1959; Stearns and Olson 1958) showed that seedlings grown from southern seed sources tend to harden-off and go dormant later in the autumn and make more total growth (and the seeds requires less stratification) than those from northern sources. Southern seeds germinate best when temperatures approach 21 °C, whereas northern seeds do best near 13 °C. Seedlings from southern sources planted in Wisconsin grew late into the fall and were damaged more severely by frost than were their northern counterparts.

Similar results were obtained with western hemlock from 18 western provenances planted at various sites in Great Britain. Western hemlock seedlings from southern parts of this species' native range grew faster and set terminal buds later in the season than those from the North. However, when planted in northern Great Britain, they suffered severe damage from frost and cold winds. Frost damage was reduced if seedlings were planted under a high forest cover (Lines and Aldhous 1962, 1963; Lines and Mitchell 1969). Seed weight was found to decrease significantly from south to north, with collections from Alaska expected to have at least 110,000 more seeds/kg (50,000/lb) than western hemlock seeds from Oregon (Buszewicz and Holmes 1961). Kuser and Ching (1981) found significant differences among provenances in 100-seed weights, but there were only low correlations of seed weight with latitude, elevation, or distance from the Pacific Ocean. An increase in elevation on Vancouver Island, British Columbia. tended to increase germination rate and total germination (Edwards 1973).

Provenances of western hemlock with the fastest growing seedlings are from the southern part of the range; those with the slowest growing seedlings are from the northern part of the range as well as from the upper elevational extremes in the Rocky Mountains (Kuser and Ching 1981). In the case of western hemlock, the tree seed zones delineated by the Western Forest Tree Seed Council (WFTSC 1966b) may be used in Oregon and Washington. Those developed by the Organization for Economic Cooperation and Development (Piesch and Phelps 1970) may be used in British Columbia. A seed transfer zone map has been published for Oregon (Randall 1996).

Jeffrey hemlock—*Tsuga* × *jeffreyi* (Henry) Henry—has been reported as a cultivated hybrid of western and mountain hemlocks (Little 1979; Means 1990; Rehder 1949). Some French taxonomists proposed that mountain hemlock itself is an intergeneric hybrid of Sitka spruce (*Picea sitchensis* (Bong.) Carr.) and western hemlock and they

renamed it *Tsuga–Picea hookeriana* (Campo-Duplan and Gaussen 1948; Vabre-Durrieu 1954a&b). They considered a California form of mountain hemlock known as *Tsuga crassifolia* Flous to be a cross of mountain hemlock and Engelmann spruce (*Picea engelmannii* Parry ex Engelm). These hypotheses were rejected by American foresters, largely because of the absence of backcrosses and hybrid swarms in the field (Duffield 1950; Means 1990).

Many horticultural varieties of hemlock, including compact, weeping, spreading, and columnar forms, have been described (Dallimore and Jackson 1957; den Ouden and Boom 1965; Rehder 1940, 1949; Swartley 1945). They are widely planted as ornamentals throughout the temperate parts of the Northern Hemisphere.

Flowering and fruiting. Hemlocks are monoecious plants. Male and female strobili develop in clusters near the ends of lateral branches; each one consists of a central axis with spirally arranged microsporophylls. The male sporangia open transversely and the pollen is simple (Radford and others 1968). In mountain hemlock, pollen release is both protogynous and synchronous with female receptivity (Means 1990). The pollen is extremely sensitive to drying, which can prevent seed development in eastern hemlock (Godman and Lancaster 1990).

Ovulate strobili are erect, with nearly orbicular scales (each scale has 2 basal ovules), subtended by a membranous bract about the same length as the scale; they occur terminally on the lateral shoots of the previous year. In western hemlock, the total number of ovuliferous scales per cone is about 23 and about 70% of the scales are fertile (Colangeli and Owens 1989a). High temperatures in July the year before cone production favor flower initiation in mountain hemlock (Means 1990).

Hemlock is the only genus of the Pine family in which the mechanism of pollination involves nonmicropylar germination. Because of this difference, western hemlock seed cones are receptive for a much longer period than those of other conifers. Cones are receptive from shortly after bud burst until cone closure. The average number of days between bud burst and cone closure for western hemlock was 34 days in 1983 and 23 days in 1984 (Colangeli and Owens 1989a). Maximum pollination and seed efficiency (filled seed divided by the potential number of seeds per cone) is obtained when 50 to 75% of the cones have emerged beyond the cone scales (Bramlett and others 1977; Colangeli and Owens 1989a).

Hemlock pollen does not enter the cone micropyle but attaches to the waxy layer of the exposed portion of the bracts and ovuliferous scales. The bracts of western hemlock can trap more than 100 pollen grains, the average pollen grain count per bract from controlled pollinations being 34, with a range from 2 to 116 (Colangeli and Owens 1989a). The ovuliferous scales elongate over the bracts, trapping the pollen between the bracts and scales. About 4 to 7 days after pollen germination, the pollen tubes grow into the micropyles; usually 1 to 6 pollen tubes and sometimes up to 10 pollen tubes have been found in each micropyle (Colangeli and Owens 1989a). In western hemlock, pollen is not essential for seed cone enlargement and unpollinated ovules can continue seedcoat development, but the seed will not have an embryo or gametophytic tissue (Colangeli and Owens 1990a).


Cones mature in 1 season and are small, pendant, globose to ovoid or oblong, with scales longer than the bracts (figure 1). Carolina hemlock has the largest seeds of the native hemlocks, followed by mountain hemlock and eastern hemlock, with western hemlock having the smallest seeds (table 2; figure 2). Eastern hemlock has the smallest cones; they measure 1.5 to 2.5 cm by 1 to 1.5 cm. Eastern hemlock trees grown from eastern and southern sources have larger cones than do those grown from northern and western sources (Godman and Lancaster 1990). Western hemlock cones measure 1 to 3.0 cm by 1to 2.5 cm; Carolina hemlock cones measure 2.5 to 4 cm by 1.5 to 2.5 cm. Mountain hemlock have the largest cones, which measure 3 to 6 cm by 1.5 to 3 cm (FNAEC 1993; Harlow and Harrar 1968; Hough 1947; Sargent 1933).

Cone production of hemlock usually begins when trees are 20 to 30 years of age, a little later if trees are shaded. All 4 species of hemlock bear some cones almost every year and large crops are frequent (table 3). Cones often remain on the hemlocks well into the second year, being especially conspicuous on the tops of mountain hemlock. Wisconsin had good eastern hemlock cone crops on 61% of the 32 years recorded (Godman and Lancaster 1990). Eastern hemlock trees as old as 450 years have been seen bearing cones.

Western hemlock bear cones every year with heavy crops every 3 to 4 years; in Alaska good crops occur every 5 to 8 years (Packee 1990). In Washington and Oregon, mountain hemlock trees 175 to 250 years old bear medium to heavy cone crops at 3-year intervals (Means 1990). Despite the frequency of cone crops, seed viability in hemlocks is generally low. Less than half the seeds in a cone are viable (Burns and Honkala 1990).

The period of dissemination of western hemlock seeds (table 4) can extend over a full year but the seeds are only viable during their first growing season (Packee 1990; Harris 1969). Most western hemlock seeds fall within 610 m from the tree, whereas eastern hemlock seeds fall within tree height due to their small wings (Godman and Lancaster 1990). Seeds remaining in cones are usually sterile in eastern hemlock.

Figure I—*Tsuga*, hemlock: cones of *T. canadensis*, eastern hemlock (**upper left**); *T. mertensiana*, mountain hemlock (**lower left**); *T. carolina*, Carolina hemlock (**center**); and *T. heterophylla*, western hemlock (**right**).



| Ran | | | Range Average | | | |
|-----------------|----------------------|---------|---------------|-----|---------|--|
| Species | Лkg | /b | /kg | /b | Samples | |
| T. canadensis | 273–794 | 124–360 | 412 | 187 | 69 | |
| T. caroliniana | 167–213 | 76–97 | _ | _ | 2+ | |
| T. heterophylla | 417-1,120 | 189-508 | 573 | 260 | 106 | |
| T. mertensiana | 132 –4 59 | 60–208 | 251 | 114 | 6 | |

Sources: Burns and Honkala (1990); Buszewicz and Holmes (1961), Hill (1969), Rafn (1915), Toumey and Korstian (1952), Toumey and Stevens (1928), Ruth (1974).


 Table 3—Tsuga, hemlock:
 height, seed-bearing age, seedcrop frequency, and cone ripeness criteria
 Height at Minimum Years between maturity Year first seed-bearing large seed-Cone ripeness criteria cultivated Pre-ripe color Ripe color **Species** (m) age (yr) crops T. canadensis 18-30 1736 20-30 2-3 Yellow-green Purple-brown 15 Green Tan to brown 1881 T. caroliniana 12-21 Purple Light brown T. heterophylla 18-75 1851 20-30 5-8 Green with purple tips Brown with red-brown tips T. mertensiana 7.5 - 451854 20-30 1-5 Yellow-green to brown Brown

Sources: Burns and Honkala (1990), den Ouden and Boom (1965), Franklin (1968), Frothingham (1915), Harlow and Harrar (1968), Harris (1969), Hough (1947), Merrill and Hawley (1924), Olson and others (1959), Ruth (1974), Ruth and Berntsen (1955), Sudworth (1908).

| Species | Location | Flowering | Fruit ripening | Seed dispersal |
|-----------------|--|---|---|--|
| T. canadensis | Southern range to northern range | Apr-early June | Sept–Oct | Sept-winter |
| T. caroliniana | North Carolina to South Carolina | Mar-Apr | Aug-Sept | _ |
| T. heterophylla | Oregon to Washington S British Columbia SE Alaska W central Oregon Idaho | Apr-May — Late May-June Mid to late Apr May 27-June 5 | Sept-Oct Sept 15 Sept-Oct — Aug | Oct-May Oct-June Oct Sept-May Sept 17-winter |
| T. mertensiana | Oregon British Columbia, Alaska Bitterroot Mtns, Idaho | June June–mid-July Aug | Late Sept-Oct Late Sept-Nov — | = |

Sources: Allen (1957), Burns and Honkala (1990); Ebell and Schmidt (1963), Frothingham (1915), Garman (1951), Gashwiler (1969), Godman (1953), Green (1939), Harris (1967), Harris (1969), Heusser (1954), Hough (1947), James (1959), Leiberg (1900), Radford and others (1964), Ruth (1974), Ruth and Berntsen (1955).

Figure 2—*Tsuga*, hemlock: seeds of *T. canadensis*, eastern hemlock (**top**); *T. heterophylla*, western hemlock (**center**); and *T. carolina*, Carolina hemlock (**bottom**).

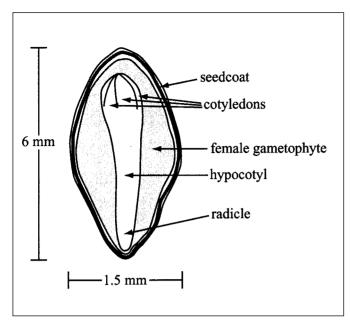


Western hemlock generally produces less than 40 seeds per cone; usually less than 20 of these are filled (Edwards 1976). At a clone bank in Victoria, British Columbia, the average number of seeds per cone was 34, and 22 seeds were filled when counted in 1983 and 1986 (Colangeli and Owens 1990b). The number of filled seeds counted on the exposed cut-face of a cone is a good predictor of total filled seeds per cone (Meagher 1996). The number of cones needed to estimate total filled seeds within ± 5 seeds ranged from 3 to 60 cones (Meagher 1996).

Prepollination ovule abortion produces small, flat seeds. Colangeli and Owens (1990b) found that it accounted for an average of 11 and 14% reduction in filled-seed yield in 1983 and 1986, respectively. Postpollination ovule abortion occurred in about 4% of the ovules, corresponding to less than 1 seed per cone (Colangeli and Owens 1990b). Insufficient pollination—which is usually the reason for low seed set—resulted in 25% empty seeds in 1983 and 66% empty seeds in 1986 (Colangeli and Owens 1990b).

Embryos have 3 to 6 cotyledons (figure 3) (Sargent 1933). Kuser and Ching (1981) found provenance variation

Figure 3—*Tsuga mertensiana*, mountain hemlock: longitudinal section through a seed.



in cotyledon number in western hemlock. Seedlots from the Rocky Mountains produced higher frequencies (15%) of 4-cotyledon seedlings than those from the Cascade Mountains or coastal zones (11%). The embryo extends the full length of the seed. Olson and others (1959) reported that embryos from eastern hemlock are about 3 mm long and 0.5 to 0.7 mm in diameter.

Collection of fruits. Hemlock cones are small and, therefore, more difficult to harvest than the larger cones of many conifers. They are most easily collected from tops of trees felled during harvest cuttings, but it is important that seeds from such collections are checked for maturity. Usually cone collection is delayed until shortly before seed dispersal to ensure full maturity of the seeds. Cones also can be harvested by the use of ladders, pole pruners, and various kinds of climbing equipment.

Based on a study of western hemlock in southern British Columbia, Allen (1958) recommended September 15th as a suitable date to begin cone collection even though cones are still green and hard. Seeds collected earlier (August 30th) had lower total germination. The germination rate of seeds collected September 15th was improved by storage and stratification. Seeds of western hemlock cones that are stored for 3 to 6 months before seed extraction had higher percentages of germinating seeds (91%) than did seeds from cones stored for 1 month before extraction (75%) (Leadem 1980). Also working with western hemlock, Harris (1969) found a few seeds viable when extracted as much as 70 days before seed dispersal. When cones were left on the tree, the per-

centage viability increased gradually until almost dispersal time.

Extraction and storage of seeds. Handling procedures for hemlock cones and seeds follow those of other conifers. Usually cones are stored—often for several weeks and sometimes months—in permeable sacks in open-sided cone drying sheds while awaiting processing. This covered storage serves as a preliminary curing process. Green cones tend to mold during storage, especially if stored without surface drying. Adequate air circulation is needed around each sack to minimize heating and mold buildup. Under proper conditions, western hemlock seeds may remain in the cones up to 6 months without detrimental effects upon seed quality. Leadem (1980) found that seeds from cones refrigerated at 2 °C had no better quality than seeds from cones stored outdoors.

An additional, or sometimes alternate, procedure is to place cones in a heated room for up to 36 hours before actually placing them in a drying kiln. This avoids exposing seeds that are nearly saturated with water to high kiln temperatures, a procedure that damages some conifer seeds. It also reduces kiln time and cost.

There are few problems in extracting seeds from hemlock cones. According to Baldwin (1930), mature hemlock cones need little artificial heat to open. Kiln-drying temperatures range from 31 to 43 °C, with drying time about 48 hours (Deffenbacher 1969; Isaacson 1969; Ruth 1974; Ward 1969). In the West, few hemlock cones are processed, and kiln schedules generally follow those for Douglas-fir (*Pseudotsuga menziesii* (Mirb.) Franco) and pine (*Pinus* spp.).

Eastern hemlock cones that are picked green, and thus are difficult to open, usually can be opened by exposure to repeated cycles of moistening followed by drying at 38 °C. Eastern hemlock cones collected just as they turn tan will open readily upon drying (Olson and others 1959). Moldinfested cones often open poorly, making seed extraction difficult. Seeds are extracted by tumbling or shaking the cones during or immediately after kiln-drying. On the tree, western hemlock cones open and close readily in response to changing moisture conditions and require many flexings of the cone scales before all seeds are dislodged; with kiln-drying and tumbling or shaking, a single opening of the cone scales appears sufficient for good seed extraction (Harris 1969).

Seeds are nearly surrounded by their wings (figure 2). Unlike the seeds of fir, Douglas-fir, and some pines, hemlock seeds have an entire wing that can be detached without serious damage to the seeds themselves (AOSA 2001).

Seeds are de-winged, and wing parts and foreign matter removed in a fanning mill or gravity separator. Minimum standards of 90% purity and 60% viability have been established for seedlots of western hemlock (WFTSC 1966a). The low viability often reported for eastern hemlock may be due to the difficulty of separating out low-quality seeds (Olson and others 1959). Care should be taken during processing to minimize the seed mortality that results from bruising or cracking the seedcoat.

For eastern hemlock, 0.35 hl (1 bu) of cones weigh about 15.5 kg (34 lb) or 1 liter (1 qt) of cones weights 0.44 kg (1 lb) (Eliason 1942) and yields 0.6 to 0.7 kg (1.4 to 1.5 lb) of seeds with a moisture content of 7.1% (Hill 1969; Toumey and Korstian 1952). Eastern hemlock seed yield per 100 kg (220 lb) of cones is 3.1 kg to 6.2 kg (6.8 to 13.6 lb) of seeds (Barton 1961; Ruth 1974). For western hemlock, there were 20,000 cones in 0.35 hl (1 bu) (Kummel and others 1944) and 0.45 kg (1 lb) of seeds was extracted from 0.35 hl (1 bu) of cones (Toumey and Korstian 1952).

Annual seeding and planting programs are dependent on successful seed storage (table 5). Western hemlock seeds keep best below freezing, and general practice is to store them at –18 °C. Barton (1954a) showed that viability was maintained better at this temperature than at –11 or –4 °C, with distinct differences showing up after only 2 years of storage. Viability can be maintained for at least 5 years, and this generally bridges the gap between large seedcrops.

Eastern hemlock seeds are stored both above and below freezing. They have been kept for 2 to 4 years in jars or plastic bags in a refrigerator maintained a few degrees above freezing, but retention of viability varied between seedlots (Olson and others 1959).

Mountain hemlock seeds are also stored at -18 °C. Mountain hemlock seedlots vary in their ability to withstand short-term stress, indicating that the genetic makeup of the

| Species | Seed moisture (%) | Temp (°C) | Viable period (yrs) |
|-----------------|----------------------|--------------|------------------------|
| T. canadensis | _ | 5 | 4 |
| | 6–8 | I – 3 | _ |
| | _ | -3 | _ |
| T. heterophylla | 7–9 | -18 | 5–7 |
| | 6–8 | 0 | _ |
| | 8 | -18 | 5+ |
| | 8 | -18 | 3+ |
| | _ | 21 | 2–3 |

seedlot may affect long-term seed storage. Accelerated aging (37.5 °C) treatments, varying from 0 to 21 days at 3-day intervals on mountain hemlock seeds, resulted in a complete loss of viability for stratified seeds at 12 days and for unstratified seeds at 18 days (El-Kassaby and Edwards 1998). The average viability for stratified seedlots decreased from 88% before aging to 3.6% after 9 days of aging. The average viability for unstratified seedlots decreased from 91% to 2% over the same time period (El-Kassaby and Edwards 1998).

Moisture content of hemlock seeds in storage should be maintained between 6 and 9%. In longevity tests of seedlots stored at 5 °C with 6 to 10% moisture contents, a seedlot of western hemlock had 13% germination after 15 to 16 years, and another of mountain hemlock had 2% after 11 to 20 years (Schubert 1954). A study with western hemlock (Lavender 1956) demonstrated that temperatures and humidity levels generally experienced between removal of seeds from storage and seeding operations or testing procedures do not appreciably reduce viability. There was good viability retention of seeds removed from storage and stored at 20 °C and 30% relative humidity for as much as 11 weeks.

Pregermination treatments. Dormancy is variable in hemlock, with some seedlots requiring pregermination treatment and others germinating satisfactorily without treatment (Baldwin 1934; Bientjes 1954; Olson and others 1959). Because cold stratification (1 to 4 °C) of mature seeds shortens incubation time and may substantially increase germination, cold stratification is recommended prior to testing (except for seeds known to be nondormant) (table 6).

Stratification clearly accelerates and improves total germination of eastern hemlock (Baldwin 1930, 1934; Stearns and Olson 1958). For eastern hemlock seeds that have not been stratified, germination is improved by exposing seeds to 8- to 12-hour photoperiods at a temperature of about 21 °C alternating with dark periods at about 13 °C (Olson and others 1959). A long stratification period (70 days) increased germination percentages for Coffman (1975), who germinated seeds at 18 °C in darkness or with a 1/2 hour of red light daily (615 nm, 0.056 g-cal/cm²/min). Viable stratified, irradiated seeds showed 58% germination; viable stratified, non-irradiated seeds showed only 37%. Coffman also found that gibberillic acid (GA), kinetin, or a mixture of the two, inhibited the effect of prechilling, even in the presence of red light. There was nearly a complete lack of germination of unstratified eastern hemlock seedlots kept under red light (Coffman 1975).

| Table 6—Tsuga, hemlock: stratification treatments | | | | | | |
|---|--------------------|--------------|-------------|--|--|--|
| Species | Medium | Temp (°C) | Time (days) | | | |
| T. canadensis | Moist sand or peat | I – 5 | 30–120 | | | |
| T. caroliniana | Peat moss | 3–5 | 30–90 | | | |
| T. heterophylla | Moist sand | I – 5 | 21–90 | | | |
| | Plastic bag* | I – 2 | 21–56 | | | |
| T. mertensiana | Moist sand | 5 | 90 | | | |

Sources: Allen (1958), Babb (1959), Deffenbacher (1969), Devitt and Long (1969), Eide (1969), Olson and others (1959), Ruth (1974), Swingle (1939), Walters and others (1960), Ward (1969), Weyerhaeuser (1969).

Germination of eastern hemlock seeds declines depending on the frequency and degree of drying following the imbibition phase and on the intensity of light. Eastern hemlock seeds incubated in open petri dishes at a low light level (645 lux) showed various germination values, from 50.2% with decomposed birch medium to 0% with filter paper. Seeds incubated in open petri dishes with decomposed birch medium that were exposed to a moderate light level (4,682 lux) exhibited delayed initial germination and significantly reduced total germination to half that at low light conditions (Coffman 1978). The intensity of light had no effect on seeds in covered petri dishes where a high moisture content was maintained.

Seeds of western hemlock stratified for 3 weeks at 1 °C germinated faster than untreated seeds; longer stratification periods caused additional but smaller increases in the rate of germination (Bientjes 1954; Ching 1958). Stratification of western hemlock seeds apparently has its main effect on speed of germination; it has only a minor effect on total germination percentage. Seedlots stratified for 1 week reached R₅₀ (the number of days to reach 50% germination) 2.5 days sooner than did unstratified seedlots. Seedlots stratified for 4 weeks reached R₅₀ 4.5 days sooner, and seedlots stratified for 16 weeks reached R₅₀ 10.5 days sooner than did unstratified seedlots (Edwards 1973). Unstratified seedlots of western hemlock required nearly 2.5 weeks (18 days) to produce the same number of germinants as did seedlots stratified for 3 months in 10 days (Edwards 1973). Western hemlock seeds stratified for 1 week in plastic bags germinated about 1 day sooner than seeds stratified on filter paper (Edwards 1973). Presoaking the seeds for 48 hours was as effective in reducing the germination rate as was 1 week of stratification on filter paper (Edwards 1973). Immature western hemlock seeds tend to have lower total germination as a result of stratification (Allen 1958).

Experiments in Great Britain showed slightly increased rates of germination following stratification when western

hemlock seeds were exposed to light but none when they were germinated in darkness (Buszewicz and Holmes 1961). Stratified western hemlock seeds tended to reduce the sensitivity to photoperiod (Edwards and Olsen 1973). Germination rate increased under a 4-hour photoperiod (300 to 350 foot candles or 3,228 lux); whereas 16 hours or more of photoperiod depressed germination rate below those in complete darkness at a constant 20 °C temperature (Edwards and Olsen 1973). Eight hours of light did not have a difference in germination from the no light treatment (Edwards and Olsen 1973).

Light significantly reduces germination rate for mountain hemlock seeds regardless of stratification. Unstratified and stratified seeds germinated in 8 hours of light (100 lux at filter paper surface) a week later than seeds grown in darkness (Edwards and El-Kassaby 1996). The R₅₀ values for seeds incubated in light was almost double (6 days more) that of seeds incubated in darkness (Edwards and El-Kassaby 1996). Stratification increased the speed of germination slightly, but it did not alleviate the light effect nor did it effect total germination (Edwards and El-Kassaby 1996). Mountain hemlock seeds germinated 91% in the dark and 90% with light: mountain hemlock seeds can germinate as well or better without light (Edwards and El-Kassaby 1996).

Germination may begin while seeds are still in stratification if kept too long, with subsequent problems of drying out and mechanical damage during sowing. Careful regulation of seed moisture content and temperature can prevent germination from beginning in stratification. Seeds need to be kept at full imbibition but surplus water should be totally or mostly removed. Radicals will only elongate with surplus water present. Keeping temperatures closer to freezing and constant is also a good precaution. Temperature in the 1 to 2 °C range will retard germination more effectively than allowing temperatures to rise to near 5 °C. Personnel should limit entry into the stratification cooler to minimize temperature fluctuations.

^{*} Seeds were presoaked in tap water for 24 to 36 hours.

Germination tests. The Association of Official Seed Analysts (AOSA 2001) have prescribed standard germination test conditions for eastern and western hemlocks (table 7). It is recommended that eastern hemlock seeds be prechilled for 28 days at 3 to 5 °C followed by 28 days in a germinator at 15 °C. The rules call for placing western hemlock seeds directly in germinators at 20 °C for 28 days. Stratification is not required as part of the standard germination test procedure for western hemlock seeds but a paired germination test with 21 days of stratification can be performed and it is common practice to stratify seeds prior to nursery sowing. Seeds of both species should be exposed to light no more than 8 hours daily during this period. A tetrazolium staining technique for estimating seed viability may be used on western hemlock, but results may tend to underestimate seed quality (Buszewicz and Holmes 1957).

The International Seed Testing Association (ISTA 1999) rules used for exporting seeds are similar to domestic rules except that the germination test period for western hemlock is extended to 35 days. Standard procedures have not been developed for Carolina and mountain hemlock, so test conditions follow those for the associated eastern or western hemlocks.

Mountain hemlock seed germination is very sensitive to the total accumulation of heat even though it has been known to germinate on snow but much more slowly (Franklin and Krueger 1968). Stratification as long as 120 days does not compensate for sub-optimal temperatures. For mountain hemlock seed testing germination, stratification for 90 days at 4.5 °C is recommended with germination temperature set at a constant 20 °C (480° daily heat sum) (table 6).

In a laboratory study, as the heat sums rose from 280 to 440% daily heat sums the germination rate increased but final germination was not affected by temperature (El-Kassaby and Edwards 2001). Heat sum is the addition of temperatures above 0 °C for 24 hours. The threshold heat sum for mountain hemlock seed germination lies close to 400% daily heat sum which does not occur at high elevations until August in British Columbia, Canada (El-Kassaby and Edwards 2001). Stratification treatments did not have a significant effect on rate or final germination (El-Kassaby and Edwards 2001).

Correlations between latitude and total germination (r= 0.482) and between mountain hemlock seed weight and latitude (r = -0.482) were found to be significant (p less than

| | Cold strati- | Daily light | Germi | nation test | condions† | Germ | | | in- | |
|-----------------|------------------|----------------|---------|-------------|-----------|--------------|---------|--------|---------|--|
| | fication* period | Te | mp (°C) | | Germina | tion rate | _ ation | | | |
| Species | (days) | (hrs) | Day | Night | Days | (%) | (days) | (%) | Samples | |
| T. canadensis | 60–120 | _ | 30 | 20 | 60 | 10–55 | 15–30 | 38 | 15 | |
| | 0–30 | _ | 22 | 22 | _ | 6–62 | 28 | 10-66 | 9-12 | |
| | 21-30 | 8 | 16 | 16 | 28 | _ | _ | _ | _ | |
| | 20 | 8 | 15 | 15 | 28 | _ | | 60 | 3 | |
| | 40 | 8 | 15 | 15 | 28 | _ | | 45 | 3 | |
| | 90 | 8 | 15 | 15 | 28 | | _ | 61 | 9 | |
| T. caroliniana | 0 | 8 | 30 | 20 | 28 | _ | _ | 40–80 | 9 | |
| | 21–30 | 8 | 30 | 20 | 28 | _ | _ | 51–57 | 3 | |
| | 0–120 | 16 | 22 | 22 | 34 | _ | _ | 82–9 I | 5 | |
| T. heterophylla | 0 | 8 | 20 | 20 | 28–35 | 49 | 21 | 53 | 146 | |
| | 0–90 | | 16 | 11 | 30 | 38 | 20–30 | 56 | 25 | |
| | 0 | 8 | 15 | 15 | 35 | _ | _ | 86 | 44 | |
| | 28 | 8 | 15 | 15 | 35 | _ | _ | 86 | 43 | |
| T. mertensiana | 0–90 | _ | 30 | 20 | 25–30 | 62–75 | 16–20 | 47 | 4 | |
| | _ | Dark | 20 | 20 | 28 | _ | _ | 91 | 19 | |
| | _ | 8 | 20 | 20 | 28 | _ | _ | 90 | 19 | |
| | 90 | - | 30 | 20 | 60 | 61 | 16 | 62 | - ! | |
| | 0 | 8 | 20 | 20 | 28 | _ | _ | 81 | 4 | |
| | 28 | 8 | 20 | 20 | 28 | - | _ | 97 | 3 | |
| | 90 | 8 | 20 | 20 | 28 | _ | _ | 72 | 5 | |

Sources: AOSA (2001), Buszewicz and Holmes (1961), Edwards and El-Kassaby 1996, Hill (1969), ISTA (1999), Ruth (1974), USDA FS (2002)

^{*} Temperatures were -16 to -15 °C.

 $[\]dagger$ Moisture-holding media were either blotters, $\mathsf{Kimpak}^{\textcircled{R}},\mathsf{sand},\mathsf{or}\;\mathsf{peat}.$

or equal to 0.05) (Edwards and El-Kassaby 1996). As seed source was moved further north in latitude, the seed weight decreases because the seeds are smaller. Germination parameters are under strong genetic control with broad sense heritabilities, h₂, ranging from 0.30 to 0.85 for stratified seeds and 0.45 to 0.84 for unstratified seeds (El-Kassaby and Edwards 1998).

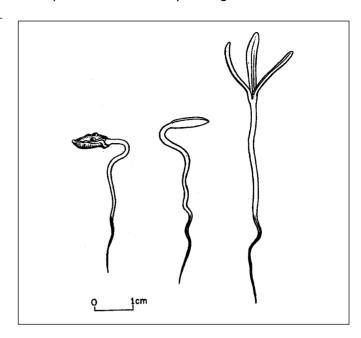
Final germination percentage of western hemlock seeds is affected by germination temperature. Greater total germination occurred at a constant temperature of 20 °C than under lower, higher, or alternating temperatures (Bientjes 1954; Buszewicz and Holmes 1961; Ching 1958). When alternating temperatures are used, keeping seeds in the dark improves germination (Buszewicz and Holmes 1961).

Western hemlock seeds from northern populations tended to germinate early, by about 4 days/degree of latitude, at 7 °C after 10 days of chilling (Campbell and Ritland 1982). Western hemlock seeds from high-elevation populations in the coast range germinated more rapidly than seeds from low or middle elevation population. For populations in the Cascades, seeds from both high- and low-elevation sources germinated more rapidly than seeds from middle elevations (Campbell and Ritland 1982). Lengthening stratification tended to decrease differences among provenances.

Observations of eastern hemlock (Olson and others 1959) illustrate ontogeny of seed germination, which is epigeal (figure 4). The first indicator of a viable seed is splitting of the seedcoat for half to two-thirds of its length, followed by the appearance of the pointed, bright-red root tip. The root grows at the rate of 2 to 3 mm/day, curving abruptly after emergence. After a few days, the hypocotyl also begins to grow, reaching 2 to 3 cm in length in 1 to 3 weeks. Normally, there is a pause in development after the cotyledons open, which may arbitrarily be considered the end of germination.

Nursery practice. Hemlock seedlings are difficult to grow in the nursery. They are easily damaged in the hot sun, and their small size the first year makes them particularly susceptible to frost heaving. Because of these difficulties, natural regeneration has in the past been favored over planting seedlings. Natural regeneration of western hemlock usually has been adequate, and a common procedure for mixed stands is to plant or seed associated species and expect hemlock to come in on its own, which it usually does. With increasing intensity of management, demand for western hemlock seedlings has increased, and production procedures were developed (Deffenbacher 1969; Devitt and Long 1969; Eide 1969; Isaacson 1969; Ward 1969; Weyerhaeuser 1969).

Figure 4—Tsuga canadensis, eastern hemlock: seedling development at 2, 4, and 7 days after germination.



At some nurseries (Eide 1969; Weyerhaeuser 1969), western hemlock seeds are soaked for 24 to 36 hours prior to stratification. The speed of germination was increased by soaking seeds in tap-water for 33 hours at room temperature (Bientjes 1954). Prolonged soaking for 96 to 120 hours, however, reduced the germination rate (Ching 1958).

Most nursery managers stratify western hemlock seeds and sow them in the spring. Seeds are moistened, excess water drained off, then the seeds are stratified at 1 to 2 °C from 21 to 42 days in a polyethylene bag. No stratification medium is used. Seed moisture content for optimum germination should be about 60% (Devitt 1969). Soil moisture content should be high but with drainage adequate to keep the ground water level below the rooting zone. Seedbeds may need screening to protect seeds from birds and rodents.

At one nursery (Eide 1969), seeds were sown on the surface and covered with burlap and sprinkled as needed to maintain moisture. After germination and penetration of the radicle into the soil, the burlap is removed and seedlings are mulched with peat moss. Additional peat moss is added during the growing season. Seedlings go into the winter with 13 to 19 mm ($^{1}/_{2}$ to $^{3}/_{4}$ in) of mulch to minimize frost heaving. About 50% shade is provided the first season.

For nursery production of eastern hemlock seedlings, spring-sowing of stratified seed is preferred over fall-sowing (Hill 1969; Olson and others 1959). Good eastern hemlock seeds planted under favorable conditions usually survive superficial contamination with mold, and use of fungicides

is not recommended unless serious contamination is present. Nursery seedlings are very subject to damping-off by *Rhizoctonia* spp. during the first few months after germination and this can be aggravated by over-fertilization. It can be prevented (and weed seeds killed) with fumigation. Damping-off after germination can be controlled with fungicide (Olson and others 1959). One nursery growing western hemlock treats seedbeds when necessary with captan or thiram and has not had a serious problem with damping-off diseases. They also have treated hemlock seedlings with animal repellant to protect them from damage after outplanting (Eide 1969).

In nursery experiments in Great Britain, partial soil sterilization with formalin drench or chloropicrin injection improved growth of western hemlock. Moderate to large height increases were obtained with either treatment. Both sterilants used together often gave even better growth response, although treatment effects were not additive (Benzian 1965).

Only a few reports are available on nutrient requirements of hemlock. Western hemlock in British Columbia requires a well-drained acid soil with pH about 4 to 5 and an organic matter content of 5 to 6% (Devitt 1969). In Washington, it grows well at pH 5.3 to 5.4 with at least 15% soil organic matter (Eide 1969). In Great Britain, western hemlock made maximum growth on acid soil at about pH 4.5 and responded favorably to fertilization with nitrogen, phosphorus, and potassium. It showed a definite tip burn when suffering a copper deficiency, but seedlings recovered when sprayed with Bordeaux mixture. Water deficits during a dry summer apparently prevent response to nitrogen fertilization (Benzian 1965), but on the other hand, late summer watering can delay hardening-off and may increase the risk of frost damage (Olson and others 1959).

Seedlings are small at the end of the first growing season in the nursery and usually are held over and lifted after the second or third season. Seedlings frequently are transplanted for 1 year and then outplanted as 2+1 or 3+1 planting stock (Devitt and Long 1969; Olson and others 1959; Ward 1969). To overcome the difficulties of germination and frost heaving in the bareroot bed, plug+1 or plug+2 seedlings are used more commonly now than directly sowing seeds in the nurserybed (Romeriz 1997). In this system, a miniplug seedling is started in the greenhouse and then transplanted to the bareroot nurserybed.

Desired densities range from 323 to 538 seedlings/m² (30 to 50/ft²) and tree percentages run from 15 to 50 (Deffenbacher 1969; Devitt and Long 1969; Eide 1969; Isaacson 1969; Ward 1969; Weyerhaeuser 1969). Experience

in Great Britain indicates that a large proportion of losses in the nursery occur before seedling emergence. A high variability in tree percentage requires large safety factors in nursery sowings, resulting in an occasional surplus of seedlings (Buszewicz and Holmes 1961). The use of western hemlock plug transplants (Klappart 1988) reduces the number of seeds used and produces a larger, higher quality seedling in less time (Smith 1997). The production of container seedlings for outplanting is also widely practiced for western hemlock (Smith 1997).

Most hemlocks are now grown in containers in green-houses under intensive culture instead of in bareroot nurseries. Styrofoam® blocks are the most common containers used and the sizes vary from 60, 77, to 112 trees/block with 77 trees/block the most commonly used. There are two outplanting regimes that dictate the propagation procedure in the greenhouse. The spring-planting regime requires that seeds be sown around February 1st, with the seedlings outplanted in the spring of the next year. Seeds are sown around January 15th for the summer-planting regime, with the seedlings being outplanted in the summer of the same year (Girard 2002).

Seeds are stratified for 21 days before sowing to achieve rapid, uniform germination and are germinated at 20 to 25 °C with light. It is the usual practice to sow with equipment more than 1 seed per cavity when germination falls below 90%. Once the seeds are fully germinated the photoperiod is increased to 20 hours/day and maintained until late April to keep the terminal bud from setting prematurely. The container medium is usually peat moss that may be amended with perlite or fir sawdust. Containers are lightly filled with medium to allow hemlock's large root system to grow. Controlled-release fertilizer is added to the medium at 4 kg/m³ of medium in addition to lime to raise the pH and trace elements. The seeds are lightly covered with a sandy grit. A complete soluble fertilizer is added to the irrigation water every time the seedlings are watered. Frequency of irrigation is determined by weighing the containers after watering and then re-irrigating once the container weight drops below the target level (Girard 2002).

The seedlings are induced to set a terminal bud in the greenhouse by photoperiod reduction achieved through retractable darkout systems. Western hemlock seeds from southern sources require about a 4-week darkout period of 10 hours/day of light and 14 hours/day darkness. Seeds from northern sources only require about 2 weeks of darkness in the July following sowing to set buds. The short-day induction period is not begun until the trees have reached a minimum height of 15 cm (77 cavities/block). Seedlings will

continue height growth during the short-day treatment so it is important to initiate bud induction early enough to maintain a good shoot to root ratio. Following the darkout period, seedlings are subjected to moderate moisture stress to maintain budset. Nurseries favor greenhouse systems that have roofs that open to subject the planting stock to full light conditions following budset. In nurseries lacking those systems, containers are usually moved outside growing compounds (Girard 2002).

For 77 cavities/block stocktypes, the target seedling height for outplanting is 30 cm (12 in), with no more than a maximum of 40 cm (16 in) height. The minimum caliper for outplanting is 3 mm and the target is 3.5 mm. It takes about 25 weeks from sowing to grow a target seedling. For springplanted crops, ambient greenhouse temperatures are reduced to about 2 °C in the late fall to further develop dormancy. A frost hardiness test is performed to determine dormancy before the seedlings are lifted for cold storage. A sample of seedlings are frozen to –15 °C and injury is determined through variable chlorophyll inflorescence (Girard 2002).

For extraction of seedlings from the growing containers, most nurseries use automatic pin extractor machines. The containers are laid on their sides and metal pins push the plugs out of the containers and the seedlings are then graded for quality. For summer outplanting (late August and early September), seedlings are not stored before planting. The seedlings are lifted while still growing, shipped, and planted within 24 hours (Girard 2002).

Spring-outplanted seedlings are lifted from containers in December and stored for up to 3 months in cold storage at -2 to -5 °C. Seedlings are placed in an upright position within a waxed cardboard box. Boxes filled with seedlings to be stored frozen have a brown paper liner with an inner plastic membrane to retain moisture. Frozen seedlings are allowed to thaw 3 to 5 days in a thawing shed before they are shipped to the field for planting (Girard 2002).

Eastern hemlock is sometimes propagated vegetatively. Dormant cuttings taken in January to mid-February should be placed in beds with bottom heat, but results can be variable (Dirr and Heuser 1987).

References

- Allen GS. 1957. Storage behavior of conifer seeds in sealed containers held at 0 °F, 32 °F, and room temperature. Journal of Forestry 55: 278–281.
- Allen GS. 1958. Factors affecting the viability and germination behavior of coniferous seed: I. Cone and seed maturity, *Tsuga heterophylla* (Rafn) Sarg. Forestry Chronicle 34: 266–274.
- AOSA [Association of Official Seed Analysts]. 2001. Rules for testing seeds. Association of Official Seed Analysts, 126 p.
- Babb MF. 1959. Propagation of woody plants by seed. Alaska Agricultural Experiment Station Bulletin 26: I–II.
- Baldwin HI. 1930. The effect of after-ripening treatment on the germination of eastern hemlock seed. Journal of Forestry 28: 853–857.
- Baldwin Hl. 1934. Further notes on the germination of hemlock seed. Journal of Forestry 32: 99–100.
- Barton LV. 1954a. Effect of subfreezing temperatures on viability of conifer seeds in storage. Contributions of the Boyce Thompson Institute 18: 21–24.
- Barton LV. 1954b. Storage and packeting of seeds of Douglas-fir and western hemlock. Contributions of the BoyceThompson Institute 18: 25–37.
- Barton LV. 1961. Seed preservation and longevity. New York: Interscience Publishers. 216 p.
- Benzian B. 1965. Experiments on nutrition problems in forest nurseries. Volume 1, For. Comm. Bull. 37, London: Her Majesty's Stationery Office. 251 p.
- Bientjes W. 1954. The effects of temperature, seed moisture, and stratification on the germination behavior of western hemlock seed. For. Club Res. Note 11. Vancouver: University of British Columbia. 7 p.
- Bramlett DL, Belcher EW, DeBarr GL, Hartel GD, Karrfalt RP, Lantz CW, Miller T, Ware KD, Yates HO. 1977. Cone analysis of southern pines: a guidebook. Gen. Tech. Rep. SE-13. Asheville, NC: USDA Forest Service, Southeastern Forest Experiment Station.
- Burns RM, Honkala BH. 1990. Silvics of North America. Volume 1, Conifers. Agric. Handbk. 654. Washington, DC: USDA Forest Service. 1675 p.
- Buszewicz G, Holmes GD. 1957. Seven years seed testing experience with the tetrazolium viability test for conifer species. In: Report of the Forestry Research Committee. Great Britain Forestry Commission (London) 1957: 142–151.

- Buszewicz G, Holmes GD. 1961. A summary of ten years' seed testing experience with western hemlock, *Tsuga heterophylla*. In: Report of the Forestry Research Committee, Great Britain Forestry Commission (London) 1959–60: 110–119.
- Campbell RK, Ritland SM. 1982. Regulation of seed-germination timing by moist chilling in western hemlock. New Phytologist 92: 173–182.
- Campo-Duplan V, Gaussen H. 1948. Sur quatre hybrides de genres chez les Abietinees. Travaux du Laboratoire Forestier de Toulouse Tome I (4)24:
- Ching TM. 1958. Some experiments on the optimum germination conditions for western hemlock (*Tsuga heterophylla* Sarg.). Journal of Forestry 56: 277–279.
- Coffman MS. 1975. Tsuga canadensis (L.) Carr. germination stimulated by red light while inhibited by gibberellin and kinetin. Res. Note 13 (May 1975). L'Anse, MI: Michigan Technology University, Ford Forestry Center. 12 p.
- Coffman MS. 1978. Eastern hemlock germination influenced by light, germination media, and moisture content. Michigan Botanist 17: 99–103.
- Colangeli AM, Owens JN. 1989a. Postdormancy and seed-cone development and the pollination mechanism in western hemlock (*Tsuga hetero-phylla*). Canadian Journal of Forest Research 19: 44–53.
- Colangeli ÁM, Owens JN. 1989b. Cone and seed development in a wind-pollinated, western hemlock (*Tsuga heterophylla*) clone bank. Canadian Journal of Forestry 20: 1432–1437.
- Dallimore W, Jackson ÅB. 1957. A handbook of Coniferae and Ginkgoaceae. 4th ed. Harrison SG, rev. New York: St. Martin's Press. 729 p.
- Deffenbacher FW. 1969. Personal correspondence. Carson, WA: USDA Forest Service, Wind River Nursery.
- den Ouden P, Boom BK. 1965. Manual of cultivated conifers hardy in the cold-and warm-temperate zones. The Hague: Martinus Nijhoff. 526 p.
- Devitt B. 1969. Nursery procedures and problems in growing western hemlock planting stock. Proceedings, 8th Annual Reforestation Board Workshop, Tree Farm Forestry Committee (BC). 5 p.
- Devitt B, Long J. 1969. Personal correspondence. Victoria: British Columbia Forest Service Reforestation Division.

- Dirr MA. 1998. Manual of woody landscape plants: their identification, ornamental characteristics, culture, propagation and uses. 5th ed. Champaign, IL: Stipes Publishing, I 187 p.

 Dirr MA, Heuser Jr. CW. 1987. The reference manual of woody plant prop-
- agation: from seed to tissue culture. Athens, GA: Varsity Press. 239 p. Duffeld JW. 1950. Review of "Sur quatre hybrides de genres chez les
- Abietinees" [On four intergenus hybrids in the Abietineae, by Mme. Van Campo-Duplan and H. Gaussen]. Journal of Forestry 48(6): 440. Ebell LF, Schmidt RL. 1963. The influence of meteorological factors upon
- dispersal of conifer pollen on Vancouver Island, British Columbia. British Columbia Forest Service Technical Publication 54: 1-28.
- Edwards DGW, 1973. Effects of stratification on western hemlock germination. Canadian Journal of Forest Research 3: 522-527.
- Edwards DGW, Olsen PE. 1973. A photoperiod response in germination of western hemlock seeds, Canadian Journal of Forest Research 3:
- Edwards DGW. 1976. Seed physiology and germination in western hemlock, In: Atkinson WA, Zasoski RJ, eds. Proceedings, Western Hemlock Management Conference. Seattle: University of Washington, College of Forest Resources: 87-102.
- Edwards DGW, El-Kassaby YA. 1996. The effect of stratification and artificial light on the germination of mountain hemlock seeds. Seed Science and Technology 24: 225-235.
- Eide R. 1969. Personal correspondence. Canby, OR: Indian Forestry Association, Canby Forest Nursery
- Eliason EJ. 1942. Data from cone collections of various species in New York. Notes on Forest Inventory No. 39, 1 p.
- El-Kassaby YA, Edwards DGW. 1998. Genetic control of germination and the effects of accelerated aging in mountain hemlock and its relevance to gene conservation. Forest Ecology and Management 112: 203–211.
- El-Kassaby YA, Edwards DGW. 2001. Germination ecology in mountain hemlock (Tsuga mertensiana (Bong.) Carr.). Forest Ecology and Management 144: 183-188.
- FNAEC [Flora of North America Editorial Committee]. 1993. Flora of North America: north of Mexico. Volume 2, Pteridophytes and Gymnosperms, New York: Oxford University Press, 475 p.
- Farjon A, Page CN, Schellevis N. 1993. A preliminary world list of threat-ened conifer taxa. Biodiversity and Conservation 2: 304–326.
- Franklin JF. 1968. Cone production by upper-slope conifers. Res. Pap. PNW-60. Corvallis, OR: USDA Forest Service, Pacific Northwest Forest and Range Experiment Station. 21 p.
 Franklin JF, Krueger KW. 1986. Germination of true fir and mountain
- hemlock seed on snow. Journal of Forestry 66: 416-417
- Frothingham EH. 1915. The eastern hemlock, Bull. 152. Washington, DC: U.S. Department of Agriculture. 43 p.
- Garman EH. 1951. Seed production by conifers in the coastal region of British Columbia related to dissemination and regeneration. Tech. Bull. T-35. Victoria: British Columbia Forest Service: 1-47.
- Gashwiler JS. 1969. Seed fall of three conifers in west central Oregon. Forest Science 15: 290-295.
- Girard M. 2002. Personal communication. Vancouver Island, BC: Malaspina College
- Godman ŘM. 1953. Seed dispersal in southeast Alaska. Tech. Note. Juneau: USDA Forest Service, Alaska Forest Research Center: 2 p.
- Godman RM, Lancaster K. 1990. Tsuga canadensis (L.) Carr., eastern hemlock, In: Burns RM, Honkala BH. Silvics of North America. Volume 1, Conifers. Agric. Handbk. 654. Washington, DC: USDA Forest Service:
- Green CH. 1939. Trees of the South. Chapel Hill: University of North Carolina Press. 551 p.
- Harlow WM, Harrar ES. 1968. Textbook of dendrology. 5th ed. New York: McGraw-Hill Book Co. 512 p.
- Harris AS. 1967. Natural reforestation on a mile-square clearcut in southeast Alaska. Res. Pap. PNW-52. Corvallis, OR: USDA Forest Service, Pacific Northwest Forest and Range Experiment Station. 16 p.
- Harris AS. 1969. Ripening and dispersal of a bumper western hemlock-Sitka spruce seed crop in southeast Alaska. Res. Note PNW-105. Corvallis, OR: USDA Forest Service, Pacific Northwest Forest and Range Experiment Station. II p.
- Heusser CJ. 1954. Alpine fir at Taku Glacier, Alaska, with notes on its postglacial migration to the territory. Bulletin of the Torrey Botanical Club 81: 83–86.
- Hill J. 1969. Personal correspondence. Mont Alto: Pennsylvania Department of Forests and Waters, Mont Alto State Forest Nursery.
- Hough RB. 1947. Handbook of trees of the northern states and Canada east of the Rocky Mountains, New York: Macmillian, 470 p.
- ISTA [International Seed Testing Association]. 1999. International rules for seed testing rules 1999. Seed Science and Technology 27 (Suppl.): 1 - 333.

- Isaacson JA. 1969. Personal correspondence. Coeur d'Alene, ID: USDA Forest Service, Coeur d'Alene Nursery.
- James GA. 1959. Seed production in a scrub stand. Tech. Note 43. Juneau: USDA Forest Service, Alaska Forest Research Center: I-3.
- Jones L. 1962. Recommendations for successful storage of tree seed. Tree Planters' Notes 55: 9-20.
- Klappart RA, 1988. Greenhouse transplants for bareroot stock production. In: Landis TD, tech coord. Proceedings, Combined Meeting of the Western Forest Nursery Council, Forest Nursery Association of British Columbia, and Intermountain Forest Nursery Association; 1988 August 8-11; Vernon, BC. Gen. Tech. Rep. RM-167. Fort Collins, CO: USDA Forest Service, Rocky Mountain Forest and Range Experiment Station: 165-167
- Kummel JF, Rindt CA, Munger TT. 1944. Forest planting in the Douglas-fir region. [Corvallis, OR]: USDA Forest Service, North Pacific Region.
- Kuser JE, Ching KK. 1981. Provenance variation in seed weight, cotyledon number, and growth rate of western hemlock seedlings. Canadian Journal of Forest Research 11(3): 662-670.
- Lavender DP. 1956. Western hemlock seed germination after exposure to varying temperatures and humidities. Res. Note 26. Oregon State Board
- of Forestry, 4 p. Leadem C. 1980. Seed viability of *Abies, Picea*, and *Tsuga* after storage in the cones. Proceedings of the International Symposium on Forest Tree Seed Storage: 1980 Sept. 23–27. Chalk River, ON: Petawawa National
- Forestry Institute: 57–67. Leiberg JB. 1900. The Bitterroot Forest Reserve. In: 20th Annual Report, 1898–1899, Part 5, Forest Reserves. Washington, DC: U.S. Geological Survey: 317-410.
- Lines R, Aldhous JR. 1962. Provenance studies. Forestry Committee (London) Report on Forest Research for the year ended March 1961. Great Britain Forestry Commission: 37–41.
 Lines R, Aldhous JR. 1963. Provenance. Forestry Committee (London)
- Report on Forest Research for the year ended March 1962. Great Britain Forestry Commission: 32-36.
- Lines R, Mitchell AF. 1969. Provenance: Forestry Committee (London) Report on forest research for the year ended March 1969. Great Britain Forestry Commission: 42-49.
- Little EL Jr. 1979. Checklist of United States Trees (native and naturalized). Agric. Handbk 541. Washington, DC: USDA Forest Service. 375 p.
- McClure MS, Salom SM, Shields KS. 2001. Hemlock woolly adelgid. Forest Health Technology Enterprise Team FHTET-2001–03, March 2001. Morgantown, WV: USDA Forest Service, 14 p. Meagher MD. 1996. Estimating the number of filled seeds per cone of
- western hemlock from coastal British Columbia. Western Journal of
- Applied Forestry 11(2) p. 44-49.
 Merrill PH, Hawley RC. 1924. Hemlock: its place in the silviculture of the southern New England forest, Bull. 12, New Haven, CT: Yale University
- School of Forestry, 68 p.
 Nienstaedt H. 1958. Height growth is indicative of the relative frost resistance of hemlock seed sources. Tech. Note 525. St. Paul: USDA Forest Service, Lakes States Forest Experiment Station. 2 p. Olson JS, Stearns FW, Nienstaedt H. 1959. Eastern hemlock seeds and
- seedlings: response to photo period and temperature. Bull. 620. Hamden: Connecticut Agricultural Experiment Station. 70 p.
- Packee EC. 1990. Tsuga heterophylla (Raf.) Sarg., western hemlock. In: Burns RM, Honkala BH. Silvics of North America. Volume 1, Conifers. Agric. Handbk. 654. Washington, DC: USDA Forest Service: 613-622.
- Piesch RF, Phelps VH. 1970. Certification of source-identified British Columbia tree seed under the O.E.C.D. scheme. Info. Rep. BC-X-49. Victoria, BC: Canadian Forestry Service, Pacific Forest Research Centre.
- Price T. 2002. Personal communication. Macon: Georgia Forestry Commission,
- Radford AE, Ahles HE, Bell CR. 1968. Guide to the vascular flora of the Carolinas. Chapel Hill: University of North Carolina Book Exchange.
- Rafn J. 1915. The testing of forest seeds during 25 years, 1887–1912. Copenhagen: Langkjaers Bogtrykkeri. 91 p.
- Randall W. 1996. Personal communication. Corvallis, OR: USDA Forest Service.
- Rehder A. 1940. Manual of cultivated trees and shrubs hardy in North America. New York: Macmillan. 996 p.
- Rehder A. 1949. Bibliography of cultivated trees and shrubs hardy in the cooler temperate regions of the Northern Hemisphere. Cambridge, MA: Harvard University Press. 825 p.
- Romeriz A. 1997. Personal communication. Webster: Washington State Department of Natural Resources.

- Ruth RH. 1974. Tsuga, hemlock. In: Schopmeyer CS, tech. cord. Seeds of woody plants in the United States. Agric. Handbk. 450. Washington, DC: USDA Forest Service: 819–827.
- Ruth RH, Berntsen CM. 1955. A 4-year record of Sitka spruce and western hemlock seed fall. Res. Pap. 12. Corvallis, OR: USDA Forest Service Pacific Northwest Forest and Range Experiment Station. 13 p.
- Sargent CS. 1933. Manual of the trees of North America. Boston: Houghton Mifflin, 910 p.
- Schubert GH. 1954. Viability of various coniferous seeds after cold storage. Journal of Forestry 52: 446–447.
- Smith M. 1997. Personal communication. Olympia: Washington Department of Natural Resources, Webster Forest Nursery.
- Steams F, Olson J. 1958. Interactions of photo period and temperature affecting seed germination in *Tusga canadensis*. American Journal of Botany 45: 53–58.
- Sudworth GB. 1908. Forest trees of the Pacific Slope. Washington, DC: USDA Forest Service. 441 p.
- Swartley JC. 1945. Variations and uses of Canada hemlock. Cornell Plantations 2: 3–6.
- Swingle CF, comp. 1939. Seed propagation of trees, shrubs, and forbs for conservation planting. SCS-TP-27. Washington, DC: USDA Soil Conservation Service. 198 p.
- Conservation Service. 198 p.
 Toumey JW, Korstian CF. 1952. Seeding and planting in the practice of forestry, 3rd ed. New York: John Wiley & Sons, 520 p.

- Tourney JW, Stevens CL. 1928. The testing of coniferous tree seeds at the School of Forestry, Yale University, 1906–1926. For. Bull. 21. New Haven, CT: Yale University School of Forestry. 46 p.
- USDA Forest Service. 2002. Official seed testing results. Dry Branch, GA: National Tree Seed Laboratory.
- Vabre-Durrieu A. 1954a. L'hybride Tsuga-Picea hookeriana et ses parents: des plantules. Travaux du Laboratoire Forestier de Toulouse. Tome I (vol 5, art. 15) 8 p.
- Vabrè-Durrieu A. 1954 b. L'hybride Tsuga-Picea hookeriana et ses parents: 'etude chromosomique et caryologique.Travaux du Laboratoire Forestier de Toulouse, Tome 1 (vol 5, art. 17) 4 p.
- Walters J, Soos J, Haddock PG. 1960. The selection of plus trees in the University of British Columbia Research Forest, Haney, B.C. Res. Pap. 33. Vancouver: University of British Columbia Faculty of Forestry. 12 p.
- Ward H. 1969. Personal correspondence. Olympia: Washington State Department Natural Resources, L.T. "Mike" Webster State Forest Nursery,
- WFTSC [Western Forest Tree Seed Council]. 1966a. Sampling and service testing western conifer seeds. Western Reforestation Coordinating Committee of the Western Forestry and Conservation Association. 36 p.
- WFTSC [Western Forest Tree Seed Council]. 1966b. Tree seed zone map. Portland, OR: Western Forest Tree Seed Council.
- Weyerhaeuser Co. 1969. Written correspondence. Tacoma, WA.

Fabaceae—Pea family

Ulex europaeus L.

common gorse

George P. Markin

Dr. Markin is a research entomologist at the USDA Forest Service's Rocky Mountain Research Station, Bozeman, Montana

Growth habit, occurrence, and use. Gorse is a leafless, spined shrub introduced from western Europe. In its homeland, it grows 1 to 2 m tall and is primarily a nonaggressive invader of disturbed areas that is recognized as useful for wildlife protection, soil stabilization, and revegetation. It has also been cultivated as an ornamental and as forage for livestock, which feed on the soft, new growing shoots. Its major use in the past, however, was for hedgerows to contain livestock before barbed wire (Jobson and Thomas 1964). As a useful plant, European settlers carried gorse to many parts of the world where it quickly escaped from cultivation and formed aggressive feral populations. These feral plants grow 3 to 5 m tall in dense, spiny, impenetrable stands that exclude desirable vegetation in pasture lands (Hill 1983; Sandrey 1985) and, in open forests, interfere with reforestation and forest management (Balneaves and Zabkiewicz 1981; Zabkiewicz 1976). Gorse is presently recognized as one of the worst weeds in New Zealand, Chile, and Tasmania and is recognized as a weed in at least 15 other countries or island groups around the world (Holm and others 1979).

In North America, gorse is still used to a limited extent as an ornamental for its dense yellow flowers. In the eastern United States, scattered feral populations have been recorded, but apparently these are not of an aggressive nature. By contrast, along the Pacific Coast, gorse is found scattered along the coastline from San Francisco, California, north to Vancouver, British Columbia (Markin and others 1994). Through most of this area, it is found in small, scattered populations that are usually targeted for intensive control programs to keep them from expanding. The major outbreak along the southwestern coast of Oregon covers at least 15,000 ha and is a major problem in forest management. This gorse population interferes with reforestation and, because of the plant's highly flammable nature, creates an extreme fire hazard (Herman and Newton 1968). Gorse also infests 14,000 ha at higher elevations on the islands of Hawaii and Maui in Hawaii (Markin and others 1988).

As a useful agricultural and ornamental plant in its native range, methods for propagating gorse have been developed in Europe (Rudolf 1974). As a major weed through the rest of the world, no effort has been made to propagate it for sale or outplanting. However, very extensive work has been done in studying the regeneration, reproduction, and propagation of this plant for research purposes and to develop control methods, particularly in New Zealand. A more recent need has been to propagate gorse to be used as food for insects being tested as potential biocontrol agents (Markin and Yoshioka 1989).

Flowering and fruiting. The small, bright yellow, pea-like flowers (Whitson and others 1991) are very similar in size and appearance to those of the closely related Scotch broom-Cytisus scoparius (L.) Link-with which it shares much of its range on the Pacific Coast. In Europe, gorse blooms in late spring, usually for 1 month; depending upon the latitude, this can occur from late February to early June. On the Oregon coast, gorse blooms from February to early May; in Hawaii, it blooms from December to May, peaking in February and April. Flowers may be solitary or in clusters, but because they are often synchronized in blooming, an entire plant will sometimes be covered with thousands of blooms. The flowers are insect-pollinated and require a large insect that, while probing for nectar, can trip and release the stamens held in the keel on the lower surface of the flower. The major pollinator in North America and Hawaii is the common honey bee (Apis mellifera L.). When massive blooms occur in areas where feral bees are scarce, poor pod set may be seen in limited areas (a desirable feature for land managers). Beekeepers, however, recognize the bloom as an excellent source of early spring pollen that can be used to build up their hives, and they usually move hives in to take advantage of the bloom, resulting in adequate pollination (Sandrey 1985). One method of control that has been used in Hawaii is restricting commercial bees in an effort to reduce seed production.

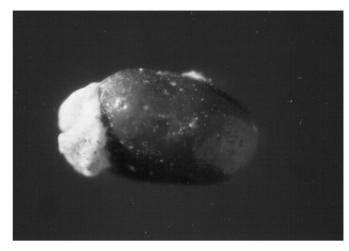
The mature fruit is a typical, small (1 to 1.5 cm), black legume (pod) that contains 1 to 12 seeds, although the average is 4 to 5. After pollination, a legume requires 2 months to mature, so peak legume set occurs 2 months after peak flowering. In Oregon, this is mid-May through July; in Hawaii, peak legume set is in May and is finished by the first of July. On maturing and drying, the legumes open violently (dehisce), naturally dispersing the seeds 1 to 3 m out from the parent plant. In Oregon and Hawaii, natural germination usually occurs during the wetter winter and spring months.

Fruit collection; seed extraction and storage. aggressive, noxious weed, there is no demand for the commercial collection of seeds. Researchers obtain the seeds they need by collecting the mature black legumes individually or by cutting a branch containing them. When allowed to dry out in a cloth sack at room temperature, the legumes naturally dehisce, releasing the seeds. The mature brown seeds are generally spherical, 1.25 to 2 mm in diameter (figure 1). Each seed initially contains an elaiosome, a yellow, fleshy appendage, rich in oil and protein (Pemberton and Irving 1990) that attract ants; this is another method of seed dispersal (Weiss 1909). The gorse seedcoat is notorious for its hardness (it is water impermeable), which gives the seeds a very long field life and has created major problems in managing this weed (Butler 1976; Chater 1931; Moss 1959). Seed numbers range from 145,000 to 159,000/kg and average about 150,000/kg (66,000 to 72,000/lb and average about 68,000/lb) (Rudolf 1974). The seeds are orthodox in storage behavior and can be kept indefinitely in ordinary cool, dry storage.

Pregermination treatments. Germination of mature, well-dried seeds varies greatly according to the literature but can be as low as 10 to 30% in 6 months. In the field, the seeds have a long life; it has been estimated that they can remain viable for up to 26 years or more (Moss 1959).

Because of the seedcoat's hardness, a number of different pregermination treatments have been tried. In the field, the most common method to trigger germination is fire. When a gorse area burns, the seeds in the top centimeter or two of duff are destroyed, but the deeper seeds survive and most of these are often triggered into germinating (Rolston and Talbot 1980; Zabkiewicz and Gaskin 1978). In the laboratory, this can be duplicated by heating the seeds from 60 to 80 °C for 30 minutes in an oven (Butler 1976; Moss 1959). Placing gorse seeds in boiling water for 30 seconds and then cooling them in cold water can increase germination to over 90% (Millener 1961).

Figure I—Ulex europaeus, common gorse: seed.



Other methods of germination include soaking in concentrated sulfuric acid for $^{1}/_{2}$ to $1^{1}/_{2}$ hours, and mechanical scarification (Buttler 1976), most simply done with emery paper (Moss 1959).

Germination tests. Because of the noxious nature of gorse in North America, standardized germination tests for quality control have not been developed. In Europe, where gorse is a beneficial native plant, germination tests at one time were apparently developed in which seeds were tested in germinators or sand flats at 20 °C for 30 days using 400 pretreatment seeds/test (Rudolf 1974). Researchers have reported no problem in obtaining germination by planting scarified seeds 1 cm deep in different media. First signs of germination are usually seen within 10 days of planting. In 15 to 25 days, seedlings are small rosettes with true leaves, approximately 1.5 cm in diameter. Small leaves continue to form until the plant is approximately 5 cm tall, at which time the first spines are produced. During the remainder of its life, the plant produces no more leaves, only spines. The juvenile stage of the plant, from seed germination until spines begin to form, requires 4 to 6 months in the field. In Europe, large-scale germination in pots and direct seeding into the field have been practiced in the past (Rudolf 1974).

References

- Balneaves JM, Zabkiewicz JA, 1981. Gorse control: a review, In: Chavasse CGR, ed. Proceedings, Forest Nursery and Establishment Practice in New Zealand; 1982 March 23-27; Rotorua, NZ: New Zealand Forest Service, Forest Research Institute: 92-105.
- Butler JHB. 1976. A preliminary investigation of the hard seed characteristics of Ulex europaeus with emphasis on laboratory scarification treatments [thesis]. Palmerston North, New Zealand: Massey University. 82 p. Chater EH. 1931. A contribution to the study of the natural control of
- gorse. Bulletin of Entomological Research 22: 225-235.
- Hermann RK, Newton M. 1968. Tree plantings for control of gorse on the Oregon coast. Res. Pap. 9. Corvallis: Oregon State University, Forestry Research Laboratory. 12 p.
- Hill RL 1983. Prospects for the biological control of gorse. New Zealand Weed and Pest Control Conference: 56-58.
- Holm L, Pancho JV, Herberger JP, Plucknett DL. 1979. A geographical atlas of world weeds. New York: Wiley-Interscience: 373 p.
- Jobson HT, Thomas B. 1964. The composition of gorse (Ulex europaeus). Journal of the Science of Food and Agriculture 15: 652–656. Markin GP, Yoshioka ER. 1989. Present status of biological control of the
- weed gorse (Ulex europaeus L.) in Hawaii. In: Delfosse ES, ed. Proceedings, 7th Symposium on Biological Control of Weeds; 1988 March 6-11; Rome. East Melbourne, Australia: CSIRO Publications: 357-362
- Markin GP, Yoshioka ER, Brown RE. 1994. Gorse. In: Nechols JR, ed. Biological control in western United States. Pub. 3361. Oakland: University of California, Division of Agriculture and Natural Resources: 299-302
- Markin GP, Dekker LA, Lapp JA, Nagata RF. 1988. Distribution of the weed gorse (Ulex europaeus L.) a noxious weed in Hawaii. Newsletter of the Hawaiian Botanical Society 27: 110-117.

- Millener LH. 1961. Day length as related to vegetative development in Ulex europaeus L. New Phytologist 60: 339–354.
- Moss GR. 1959. The gorse seed problem. Proceedings of the New Zealand Weed and Pest Control Conference 12:59-64.
- Pemberton RW, Irving DW. 1990. Elaiosomes on weed seeds and the potential for myrmecochory in naturalized plants. Weed Science 38:
- Rolston MP, Talbot J. 1980. Soil temperatures and regrowth of gorse burnt after treatment with herbicides. New Zealand Journal of Experimental Agriculture 8: 55-61.
- Rudolf PO. 1974. Ulex europaeus L., common gorse. In: Schopmeyer CS, tech. coord. Seeds of woody plants in the United States. Agric. Handbk. 450. Washington, DC: USDA Forest Service: 828.
- Sandrey RA. 1985. Biological control of gorse: an ex-ante evaluation. Res. Rep. 172. Lincoln College: New Zealand Agricultural Economics Research Unit, 97 p.
- Weiss FE, 1909. The dispersal of the seeds of the gorse and the broom by ants. New Phytologist 8(3): 81–89.
- Whitson TD, Burrill LC, Dewey SA, Cudney DW, Nelson BE, Lee RD, Parker R. 1991. Gorse. In: Weeds of the West. Jackson, WY: Western Society of Weed Science and Western United States Land Grant Universities Cooperative Extension Service: 348–349.
- Zabkiewicz JA. 1976. The ecology of gorse and its relevance to new forestry. In: The use of herbicides in forestry in New Zealand. New Zealand Forest Research Institute Symposium 18: 63-68.
- Zabkiewicz JA, Gaskin RA. 1978. Effect of fire on gorse seeds. Proceedings of the New Zealand Weed and Pest Control Conference 31: 47-52.

Ulmaceae—Elm family

Ulmus L.

elm

Jill R. Barbour and Kenneth A. Brinkman

Ms. Barbour is a germination specialist at the USDA Forest Service's National Seed Laboratory, Dry Branch, Georgia; Dr. Brinkman retired from the USDA Forest Service's North Central Forest Experiment Station

Growth habit, occurrence, and use. About 20 species of elm—the genus *Ulmus*—are native to the Northern Hemisphere. There are no native elms in western North America but some are found in northeastern Mexico (Johnson 1973). American elms are much loved as street trees for their arching branches and most elms species are valued for their hard, tough wood and many have been planted for environmental purposes. The natural ranges of 13 of the more important species are listed in table 1.

Since the 1930s, however, most elms in North America have been killed by the Dutch elm fungus, *Ophiostoma ulmi* (Buisman) Nannf., or by phloem necrosis, which is caused by a microplasma-like organism (Sinclair and others 1987). The Dutch elm disease was discovered in 1930 in Ohio. Dutch elm disease is transmitted when the European elm beetle, *Scolytus multistriatus* (Marsham), and the native elm bark beetle, *Hylurgopinus rufipes* Eichoff, feed on the tree (Burns and Honkala 1990). Phloem necrosis is spread by the

| Scientific name & synonym(s) | Common name(s) | Occurrence |
|---|---|---|
| U. alata Michx. | winged elm, cork elm, wahoo | Virginia to Missouri, S to Oklahoma & E Texas, E to central Florida |
| U. americana L. | American elm, water elm, soft elm, white elm | Quebec to E Saskatchewan, S to North Dakota, Oklahoma, & Texas, E to central Florida |
| U. crassifolia Nutt. | cedar elm, basket elm, red elm, southern rock elm | SW Tennessee, Arkansas, & S Oklahoma to S Texas, Louisiana & W Mississippi |
| U. glabra Huds. U. scabra Mill. U. montana With. U. cammpestris L. in part | Scots elm, Scotch elm, Wych elm | N & central Europe & Asia Minor |
| U. japonica (Sarg. ex Rehd.) Sarg. U. campestris var. japonica Rehd. U. davidiana var. japonica (Rehd.) Nakai | Japanese elm | Japan & NE Asia |
| U. laevis Pall. U. pedunculata Pall. U. effusa Willd.; U. racemosa Borkh. | Russian elm, spreading elm, European white elm' | Central Europe to W Asia |
| U. minor Mill. U. carpinifolia Gled. | Smoothleaf elm, field elm, | Central & S Europe, England, Algeria, & Near East |
| U. parvifolia Jacq. U. chinensis Pers. | Chinese elm, leatherleaf elm, lacebark elm | N & central China, Korea, Japan, & Formosa |
| U. procera Salisb. | English elm | S & central England, NW Spain |
| U. pumila L. | Siberian elm, Chinese elm, dwarf Asiatic elm | Turkestan, E Siberia, & N China |
| U. rubra Mühl. U. fulva Michx. | slippery elm, grey elm, red elm, soft elm (lumber) | SW & Quebec to E North Dakota, S to W Oklahoma & SE & E Florida |
| U. serotina Sarg. | September elm, red elm | Kentucky and S Illinois, S to N Alabama & NW Georgia; also in Arkansas & E Oklahoma |
| U. thomasii Sarg. U. racemosa Thomas | rock elm, cork elm | Vermont to S Ontario, central Minnesota & SE South Dakota, S to E Kansas, E to Tennessee & New York |

whitebanded elm leafhopper, *Scaphoideus luteolus* (Van Duzee) and root grafts (Burns and Honkala 1990). Only Chinese, Japanese, and Siberian elms (Krüssman 1960) are resistant to these diseases. Although American elms now are only a small percentage of the large-diameter trees in mixed forest stands, beautiful old specimens of American elm still exist in some isolated city parks and along streets, for example, in Central and Riverside Parks in Manhattan (Barnard 2002).

Flowering and fruiting. Elm flowers are perfect. Selfing rarely occurs in elms due to their high degree of self-incompatibility, with the exception of Siberian elm, which is self-compatible (Townsend 1975). American elm has twice as many chromosomes (2n = 56) as the other elm species common to North America, making it hard to crosspollinate different species to impart disease resistance to American elm (Burns and Honkala 1990).

Most of the elms commonly grown in North America have protogynous flowers, where the stigma becomes receptive to pollen before the male anthers dehisce (Burns and Honkala 1990). Three species—rock, Siberian and Russian elms—have protandrous flowers, where the male anthers dehisce before the stigma is receptive. The elms are one of the few tree genera where the normal flowering period varies more than 2 to 3 weeks among species that are sexually compatible (Santamour 1989). Five floral stages have been identified: (1) stigma visible; (2) stigma lobes reflexed above anthers; (3) anthers dehiscing; (4) anther dehiscence complete and stigma wilting; (5) stigma shriveled, ovule green, and enlarged (Lee and Lester 1974). Pollination at stage 2 yielded the most viable seed (81%) followed by stage 1, stage 3, stage 4, and finally stage 5 (Lee and Lester 1974).

The perfect, rather inconspicuous inflorescences usually are borne in the spring before the leaves appear except for cedar, lacebark, and red elms, which flower in the fall (table 2). The inflorescences are fascicles, racemes, or racemose cymes measuring <2.5 up to 5 cm long (Fernald 1970). American, Scots, and rock elms have pendulous inflorescences (FNAEC 1997). Individual flowers are borne on pedicels measuring 0.4 to 1 cm long. The flowers have a calyx with 3 to 9 lobes, 3 to 9 stamens, and white stigmas with 2 styles (Fernald 1970; Radford and others 1968). Most of the elm species have reddish anthers, which gives the trees their characteristic flower color (FNAEC 1997; Johnson 1973).

The fruit is a 1-cell samara that ripens a few weeks after pollination and consists of a compressed nutlet surrounded by a membranous wing (figures 1 and 2). Winged, cedar, slippery, red, and rock elm seeds have pubescent samaras (Hora 1981). The seed is centrally located within the wing for slippery, Siberian, lacebark, and Scots elms (Hora 1981). The apex of the wing can be shallowly or deeply notched (FNAEC 1997). American elm seeds have 2 inward curving beaks at the wing's apex (Dirr 1998). Elm seeds have no endosperm and are dispersed by wind, water, or animals (Burns and Honkala 1990). Most species produce good seedcrops at 2- or 3-year intervals (table 3).

Collection of fruits. Elm seeds can be collected by sweeping them up from the ground soon after they fall or by beating or stripping the seeds from the branches. The large seeds of rock elm are greatly relished by rodents (Dore 1965), however, and usually must be picked from the trees. American elm samaras fall within 91 m of the parent tree (Burns and Honkala 1990). Rock elm samaras are carried no more than 40 to 45 m from the parent tree, but their buoyant

| Species | Location | Flowering | Fruit ripening | Seed dispersal | Seed size (mm) |
|----------------|---------------------|-----------|----------------|------------------|-------------------|
| U. alata | _ | Feb–Apr | Apr | Apr | 6–8 |
| U. americana | From S to Canada | Feb-May | Late Feb-June | Mid-Mar-mid-June | 13 |
| U. crassifolia | SE US | Aug-Sept | Sept-Oct | Oct | 6–13 |
| U. glabra | Europe & Asia Minor | Mar-Apr | May–June | May-June | 15–25 |
| U. japonica | japan | Apr–May | June | | _ |
| U. laevis | Massachusetts | Apr–May | May-June | May-June | 10–15 |
| U. parvifolia | NE US | Aug-Sept | Sept-Oct | Sept-Oct | 10 |
| U. pumila | E central US | Mar-Apr | Apr-May | Apr-May | 10–14 |
| U. rubra | F S to Canada | Feb–May | Apr–June | Apr-June | 12–18 |
| U. serotina | SE US | Sept | Nov | Nov | 10–13 |
| U. thomasii | NE US | Mar-May | May-June | May-June | 13-25 |

Sources: Asakawa (1969), Brinkman (1974), Burns and Honkala (1990), Dirr (1998), FNAEC (1997), Hora (1981), Little and Delisle (1962), Loiseau (1945), Pammel and King (1930), Petrides (1958), Rehder (1940), Spector (1956), Stoeckeler and Jones (1957), Sus (1925), Vines (1960), Wappes (1932), Wyman (1947).

Figure I—Ulmus, elm: samaras of U. alata, winged elm (top left); U. americana, American elm (top right); U. parvifolia, Chinese elm (middle left); U. pumila, Siberian elm (middle center); U. rubra, slippery elm (middle right); U. crassifolia, cedar elm (bottom left); and U. thomasii, rock elm (bottom right).


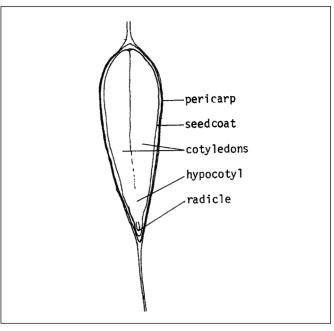


Figure 2—*Ulmus alata*, winged elm: longitudinal section through a seed.



| Species | Height at maturity (ft) | Year first cultivated | Minimum seed-bearing age (yr) | Years between large seedcrops | Ripe fruit color when ripe |
|----------------|----------------------------|-----------------------|-------------------------------------|-------------------------------------|----------------------------|
| U. alata | 50 | 1820 | _ | _ | Reddish green |
| U. americana | 120 | 1752 | 15 | _ | Greenish brown |
| U. crassifolia | 100 | _ | _ | _ | Green |
| U. glabra | 130 | Long cultivated | 30-40 | 2–3 | Yellow-brown |
| U. japonica | 100 | 1895 | _ | 2 | _ |
| U. laevis | 100 | Long cultivated | 30-40 | 2–3 | Yellow-brown |
| U. parvifolia | 80 | 1794 | _ | _ | Brown |
| U. pumila | 80 | 1860 | 8 | 45 | Yellow |
| U. rubra | 70 | 1830 | 15 | 2–4 | Green |
| U. serotina | 60 | 1903 | _ | 2–3 | Light green to brownish |
| U. thomasii | 100 | 1875 | 20 | 3–4 | Yellow or brownish |

Sources: Brinkman (1974), Burns and Honkala (1990), Dore (1965), FNAEC (1997), George (1937), Little and Delisle (1962), McDermott (1953), Van Dersal (1938), Vines (1960), Wappes (1932).

samaras can be carried by water and are frequently found along stream and lake banks (Burns and Honkala 1990). In rock elm, 90 to 100% of the mature seeds are viable and the seeds ripen about 2 to 3 weeks after American elm seeds (Burns and Honkala 1990).

Storjohann and Whitcomb (1977) collected lacebark elm seeds at Oklahoma State University and found that 75 to 80% of the seeds were empty. They also found that lacebark

elm seeds are the most viable if collected before a hard freeze. Freshly collected fruits should be air-dried for a few days before being sown or stored. The number of seeds per weight varies widely, even within species (table 5).

Extraction and storage of seeds. Although the fruits can be de-winged by putting them into bags and beating with flails, this has been found to damage the seeds of American and Siberian elms (Cram and others 1966; George

1937). Elm seeds can be cleaned with an air-screen cleaner in a reverse procedure—blowing out the seeds, and catching the heavier leaves and twigs (Myatt 1996) with the air vents wide open on both sides of the cleaner. A large round-holed 9.9-mm screen (#25) is placed on top of the cleaner to separate the seeds from the leaves and a small round-holed 2.4-mm screen (#6) is placed on the bottom to separate the twigs from the seeds (Myatt and other 1998). Only 3 to 7% of the seeds blown out of the air chute in the back of the air-cleaner were good seeds (Myatt and others 1998).

Fruits usually are sown or stored with the wings attached. Elm seeds are orthodox in storage behavior and should be stored at low temperatures and moisture contents in sealed containers (table 4). Dessication of smoothleaf elm seeds to 3.3% moisture content did not reduce germination (Tompsett 1986). When the temperature of storage was increased at constant moisture contents, seed longevity was reduced within the range of -13 to 52 °C. Smoothleaf elm seeds stored at 22% moisture content (fresh-weight basis) died after 7 days at -75 C°, but seeds stored at 19% moisture content lost no germination ability. Lowering the storage temperature from -13 to -75 °C did not increase seed longevity. Tompsett (1986) found that a 5% moisture content and a temperature of -20 °C or lower maintains the longterm seed viability for smoothleaf elm seeds. Tylkowski (1989) reported that Russian elm seeds dried to 10% moisture could be stored at -1 to -3 °C for 5 years without losing any viability; however, after 6 years of storage, a 20% decrease in germination was observed. Siberian elm seeds with 3 to 8% moisture content have been stored at 2 to 4 °C in sealed containers for 8 years (Dirr and Heuser 1987). Air-dried Scots elm seeds stored at 1 to 10 °C were only viable for 6 months (Dirr and Heuser 1987).

Dried American elm seeds stored at 0, 10, and 20 °C declined from 65 to 70% germination before storage to less than 10% after 10.5 months of storage (Steinbauer and Steinbauer 1932). Another lot of dried American elms seeds stored at 20 °C exhibited a steady, continuous decline in germination when stored for 14 to 51 weeks compared to fresh seed germination values (Steinbauer and Steinbauer 1932). Barton (1939, 1953) found that a 75% germination value for American elm seeds was retained after 15 years of seed storage at –4 °C with a 3% seed moisture content.

Pregermination treatments. Under natural conditions, elm seeds that ripen in the spring usually germinate in the same growing season; seeds that ripen in the fall germinate in the following spring. Although seeds of most elm species require no presowing treatment, practically all the seeds in some seedlots of American elm remain dormant until the second season (Rudolf 1937). Dormant American elm seedlots should receive cold stratification for 2 to 3

| Table 4—U | llmus, elm: seed | storage condit | ions |
|----------------|----------------------|----------------------|-----------------------|
| Species | Seed moisture (%) | Storage temp (°C) | Viable period (yr) |
| U. alata | Air-dried | 4 | 1 |
| U. americana | 3–4 | -4 | 15 |
| | Air-dried | 4 | 2 |
| U. crassifolia | Air-dried | 4 | I |
| U. glabra | Air-dried | 1–10 | 0.5 |
| U. laevis | Air-dried | 22 | 0.5 |
| U. parvifolia | 10–15 | 0 | 0.5 |
| U. pumila | 3–5 | 2–4 | 8 |
| U. thomasii | Air-dried | Cold | _ |

Sources: Barton (1939, 1953), Brinkman (1974), Heit (1967a&b), Kirby and Santelmann (1964), Rohmeder (1942), Sus (1925).

| Table 5—Ulmus | able 5—Ulmus, elm: seed yield data | | | | | | | |
|----------------|------------------------------------|----------|-------|------|-----------|------------------|--------------------|---------|
| | | | | Cle | aned seed | s (x I ,000)/wei | ght | |
| | Place | Frui | t/vol | Ave | rage | Ra | inge | |
| Species | collected | kg/hl | lb/bu | /kg | /lb | /kg | /b | Samples |
| U. alata | Mississippi | _ | _ | 245 | 112 | 222–269 | 101–119 | 4 |
| U. americana | _ '' | 5.8 | 4.5 | 156 | 71 | 106-240 | 48-109 | 14 |
| U. crassifolia | Mississippi | _ | _ | 147 | 67 | 130-135 | 59–61 | 5 |
| U. glabra | Europe | 4–6.5 | 3–5 | 88 | 40 | 66–99 | 30 -4 5 | 12+ |
| U. japonica | Japan . | _ | _ | 12.8 | 6 | _ | _ | 2+ |
| U. laevis | Russia | | _ | 140 | 63 | 117-205 | 53-93 | 20+ |
| U. parvifolia | US, Japan | _ | _ | 265 | 121 | 250-372 | 114–169 | 6+ |
| U. pumila | | _ | _ | 158 | 72 | 88-261 | 40-119 | 35+ |
| U. rubra | _ | _ | _ | 90 | 41 | 77–119 | 35–54 | 10 |
| U. serotina | _ | _ | _ | 328 | 149 | _ | _ | _ |
| U. thomasii | _ | 7.7–10.3 | 6–8 | 15 | 7 | 11–15 | 5–7 | 5 |

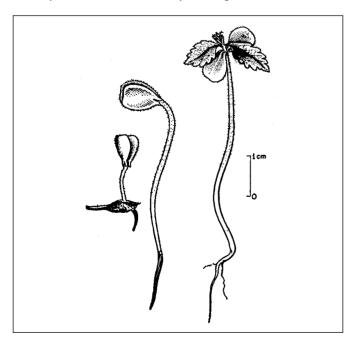
Sources: Asakawa (1969), Brinkman (1974), Engstrom and Stoeckeler (1941), Goor (1955), Gorshenin (1941), Heit (1969), Rafn and Son (1928), Stoeckeler and Jones (1957), Sus (1925), Swingle (1939), Taylor (1941), Van Dersal (1938), Wappes (1932).

months (Dirr and Heuser 1987). Seeds of slippery elm, especially from northern sources, also may show dormancy; 70% of fresh seeds germinated and 57% germinated after 2 months of cold, moist stratification (Dirr and Heuser 1987). Stratification at 5 °C for 60 to 90 days before sowing improves germination of cedar, smoothleaf, and September elms (Brinkman 1974; Dirr and Heuser 1987; Maisenhelder 1968).

Winged, Scots, Japanese, English, Russian, Siberian, and rock elms have no pregermination requirements (Dirr and Heuser 1987). Fresh seedlots of Scots elm germinated at 98%, but after 2 months of cold, moist stratification, only 88% germinated (Dirr and Heuser 1987). English elm rarely produces seeds, but fresh seeds will germinate at 100% with or without 2 months of stratification (Dirr and Heuser 1987). Fresh Siberian elm seeds germinated 96% and cold stratification did not improve germination (Dirr and Heuser 1987). Fresh lacebark elm seeds will germinate without pretreatment, but once dried they require 1 to 2 months of cold, moist stratification (Dirr and Heuser 1987).

Germination tests. Official testing rules for American elm call for alternating temperatures of 30 °C (day) for 8 hours and 20 °C (night) for 16 hours for 14 days on wet blotters and 10 days at a constant 20 °C for Chinese and Siberian elms (AOSA 2001). American elm seeds can also germinate well at alternating temperatures of 21 °C (day) and 10 °C (night) (Burns and Honkala 1990). The International Seed Testing Association (1999) suggests test-

Figure 3—*Ulmus americana*, American elm: seedling development at 1, 3, and 21 days after germination.



ing for 14 days on wet blotters for all 3 species. ISTA also suggests removal of the pericarp if germination is slow. Germination tests of most species may also be made on sand or peat in germinators at alternating temperatures of 30 °C (day) and 20 °C (night). Rock elm seeds germinated 70 to 80% in a peat moss medium (Burns and Honkala 1990). Light requirements may vary among species (table 6). American elm can germinate in darkness but germination is increased with the addition of light (Burns and Honkala 1990).

Germination is epigeal (figure 3); it usually peaks within 10 days. Seedlots of stratified seeds complete germination in 10 to 30 days. With American elm seeds, germination can extend up to 60 days; seeds can lay on flooded ground for a month without adversely affecting germination (Burns and Honkala 1990). Radicles of rock elm emerge in 2 to 3 days in a petri dish and are 2.5 to 3.8 cm (1 to 1.5 in) long by the 5th day; cotyledons opened about the 5th or 6th day (Burns and Honkala 1990). Winged elms cotyledons are oval with shallowly notched apexes and heart-shaped bases and may persist 1 to 2 months on the seedling with primary leaves appearing 1 week after germination in natural forest conditions (Burns and Honkala 1990).

Nursery practice. Seeds of elm species ripening in the spring are usually sown immediately after collection, whereas seeds of fall-ripening species or of species requiring stratification are usually planted the following spring (table 7). Beds should be kept moist until germination is complete; shading is not usually necessary. From 5 to 12% of the viable cedar elm seeds sown can be expected to produce plantable stock (Burns and Honkala 1990). One-yearold seedlings usually are large enough for field planting. Rock elm seedlings have a persistent dormant bud, so seedlings rarely develop more than a single pair of true leaves in the first growing season (Burns and Honkala 1990). In northern Wisconsin, rock elm 1.5+0 nursery stock averaged 27 cm (10.6 in) in height 5 years after planting and 52 cm (20.5 in) in height 10 years after planting; first-year survival was 85% and 10th-year survival was 32% (Burns and Honkala 1990). To improve survival in semiarid regions, trees often are transferred into containers after 1 year in the seedbeds (Goor 1955). Slippery elm is commonly used as rootstock when grafting hybrid elms (Burns and Honkala 1990).

Table 6—Ulmus, elm: germination test conditions and results

| | Germination | test cond | ditions* | | Germinative energy | Germi capa | native acity | | |
|----------------|-------------------------|-----------|----------|-------|--------------------|---------------|-----------------|---------|-------------|
| | | Tem | p (°C) | | Amount | Period | Avg | | Purity |
| Species | Medium | Day | Night | Days | (%) | (days) | (%) | Samples | (%) |
| U. alata | Soil | 32 | 21 | 15 | 76 | 7 | 91 | 6 | _ |
| U. americana | Paper pads | 30 | 20 | 14 | _ | _ | _ | _ | _ |
| | Kimpak | 30 | 20 | 28 | _ | _ | 67 | 1 | |
| | _ · | _ | _ | 13-60 | 55 | 7 | 64 | 15 | 92 |
| U. crassifolia | Soil | 32 | 21 | 80 | 56 | 78 | 56 | 2 | _ |
| U. glabra | Germinator or sand | 21–30 | 20–25 | 30–60 | _ | _ | 44 | 72+ | _ |
| U. laevis | Germinator or sand | 21 | 21 | 30 | _ | _ | 65 | 22+ | 85 |
| U. parvifolia | Paper pads | 20–29 | 20 | 10–60 | _ | _ | 55 | 2+ | 64 |
| U. pumila | Paper pads | _ | _ | 10 | _ | _ | _ | _ | _ |
| · | Kimpak Germinator or | 30 | 20 | 28 | _ | _ | 81 | I | _ |
| | sand | 20-30 | 20 | 30 | 55 | 10 | 76 | 48 | 90 |
| U. rubra | Sand | 30 | 20 | 60 | 21 | 10 | 23 | 5 | 94 |
| U. serotina | Soil | 32 | 21 | 30 | 68 | 20 | 72 | I | _ |
| U. thomasii | Sand or petri dish | 30 | 20 | 30 | 77 | 8 | 81 | 11 | 95 |

Sources: Arisumi and Harrison (1961), AOSA (2001), Engstrom and Stoeckeler (1941), Gorshenin (1941), Heit (1967a&, 1968), ISTA (1999), Johnson (1946), Kirby and Santelman (1964), Maisenhelder (1968), McDermott (1953), NBV (1946), Rafn and Son (1928), Rohmeder (1942), Spector (1956), Stoeckeler and Jones (1957), Sus (1925), Swingle (1939), USDA FS (2002), Wappes (1932).

^{*} Light for 8 hours or more per day is recommended for American elm (AOSA 2001; ISTA 1999; McDermott 1953). Light is neither required nor inhibitory for germination of winged elm (Loiseau 1945), and Chinese and Siberian elms (AOSA 2001; ISTA 1999).

| | Sowing | Seedlings/area | | Sowing depth | | Tree | Out-planting |
|----------------|---------|----------------|-------------|--------------|-----------------------------------|---------|--------------|
| Species | season* | /m² | /ft² | mm | in | percent | age (yrs) |
| U. alata | Summer | _ | _ | 0–6.4 | 0-1/4 | _ | 1 |
| U. americana | Spring | 5 | 2 | 6.4 | 1/4 | 12 | I |
| U. crassifolia | Spring | _ | _ | 0–6.4 | 0-1/4 | _ | |
| U. glabra | Summer | _ | _ | 0-6.4 | 0-1/4 | _ | _ |
| U. laevis | Summer | _ | _ | 0-6.4 | 0-1/4 | 6 | I – 2 |
| U. parvifolia | Spring | 25-30 | 2–3 | 4.8-6.4 | 3/ ₁₆ —1/ ₄ | 12-20 | I – 2 |
| U. pumila | Summer | _ | _ | 6.4 | 1/4 | 3–7 | I – 2 |
| U. rubra | Spring | 25 | 2 | 6.4 | 1/4 | _ | 1 |
| U. serotina | Spring | _ | _ | 0–6.4 | 0-1/4 | _ | I |
| U. thomasii | Spring | 15–38 | I –4 | 6.4 | 1/4 | _ | 2 |

Sources: Baker (1969), Deasy (1954), Engstrom and Stoeckeler (1941), George (1937), Kirby and Santelman (1964), Rohmeder (1942), Stoeckeler and Jones (1957), Sus (1925), Swingle (1939), Tourney and Korstian (1942).

^{*} Spring-sowing was preceded by stratification in sand or in a plastic bag at 4 to 5 °C for 60 days.

References

- Arisumi T, Harrison JM. 1961. The germination of rock elm seeds. American Nurseryman 114(7): 10.
- Asakawa S. 1969. Personal correspondence. Meguro, Japan: Ministry of Agriculture and Forestry.
- AOSA [Association of Official Seed Analysts]. 2001. Rules for testing seeds. Association of Official Seed Analysts. 126 p.
- Baker LA. 1969. Personal correspondence. Elkton, OR: Oregon State Forestry Department, Dwight L. Phipps Forest Nurser
- Barnard ES. 2002. New York City trees: a field guide for the metropolitan area. New York: Columbia University Press: 212.
- Barton LV. 1939. Storage of elm seeds, Contributions of the Boyce Thompson Institute 10(2): 221-233.
- Barton LV. 1953. Seed storage and viability. Contributions of the Boyce Thompson Institute 17(2): 87–103.
- Brinkman KA. 1974. Ulmus L., elm. In: Schopmeyer CS, tech. coord. Seeds of woody plants in the United States, Agric. Handbk 450. Washington, DC: USDÁ Forest Service: 829-834.
- Burns RM, Honkala BH. 1990. Silvics of North America. Volume 2, Hardwoods. Agric. Handbk 654. Washington, DC: USDA Forest Service.
- Cram WH, Lindquist CH, Thompson AC. 1966. Seed viability studies: American and Siberian elm. Summary Report Tree Nursery Saskatchewan, 1965: 8-9.
- Deasy JJ. 1954. Notes on the raising of forest trees in the nursery. Irish
- Forestry 11(1): 10–19.

 Dirr MA. 1998. Manual of woody landscape plants: their identification, orna mental characteristics, culture, propagation and uses. 5th ed. Champaign, IL: Stipes Publishing, 1187 p.
- Dirr MA, Heuser CW Jr. 1987. The reference manual of woody plant propagation: from seed to tissue culture. Athens, GA: Varsity Press. 239 p.
- Dore W. 1965. Ever tried rock elm seeds for eating? Canada Audubon 27(3): 90–91.
- Engstrom HE, Stoeckeler JH. 1941. Nursery practice for trees and shrubs. Misc. Pub. 434. Washington, DC: USDA Forest Service. 159 p.
- Fernald ML, 1970. Gray's manual of botany. New York: Van Nostrand 1632 p.
- FNAEC [Flora of North America Editorial Committee]. 1997. Flora of North America north of Mexico. Volume 3, Magnoliophyta: Magnoliidae
- orge EJ. 1937. Storage and dewinging of American elm seed. Journal of Forestry 35(8): 769–772. George El. 1937.
- Goor AY. 1955. Tree planting practices for arid areas. For. Dev. Pap. 6. Rome: FAO. 126 p.
- Gorshenin NM. 1941. Agrolesomelioratsiya [in Russian: Agro-forest melio-
- ration]. 392 p.
 Heit CE, 1967a. Propagation from seed: 8. Fall planting of fruit and hardwood seeds. American Nurseryman 126(4): 12-13, 85-90.
- Heit CE. 1967b. Storage of deciduous tree and shrub seeds. American Nurseryman 126(10): 12–13, 86–94. Heit CE. 1968. Thirty-five years' testing of tree and shrub seed. Journal of
- Forestry 66: 632-634.
- Heit CE. 1969. Personal communication. Geneva, NY: New York State Agricultural Experiment Station.
- Hora B. 1981. The Oxford encyclopedia of trees of the world. Oxford, UK: Oxford University Press, 288 p.
- ISTA [International Seed Testing Association]. 1999. International rules for seed testing rules 1999. Seed Science and Technology 27(Suppl.). 333 p. Johnson H. 1973. The international book of trees. New York: Simon and
- Schuster. 288 p. Johnson LPV. 1946. Effect of humidity on the longevity of Populus and
- Ulmus seeds in storage. Canadian Journal of Research 24(Sec. C):
- Kirby B, Santelmann PW. 1964. _ Germination and emergence of winged elm seed. Weeds 12(4): 277-279.
- Krüssmann G. 1960. Die Nadelgehölze. 2nd ed. Berlin. 335 p.
- Lee MT, Lester DT. 1974. Floral receptivity in American elm. Canadian Journal of Forest Research 4: 416–417.
- Little EL Jr, Delisle AL. 1962. Time periods in development: forest trees, North American. In: Altman PL, Dittmer D, eds. Biological handbook on growth. Washington, DC: Federation of American Societies for Experimental Biology: Table 104.
- Loiseau J. 1945. Les arbres et la fôret. Paris. 204 p.
- Maisenhelder LC. 1966. Unpublished data. Stoneville, MS: USDA Forest Service, Southern Forest Experiment Station.

- Maisenhelder LC. 1968. Unpublished data. Stoneville, MS: USDA Forest Service, Southern Forest Experiment Station.
- Myatt A. 1996. Personal communication, Washington, OK: Oklahoma Forestry Division.
- Myatt A, Huffman G, Odell, J Sr. 1998. Seed processing manual. Washington, OK: Oklahoma Department of Agriculture, Forestry Division, Forest Regeneration Center.
- McDermott RE, 1953. Light as a factor in the germination of some bottomland hardwood seeds. Journal of Forestry 51: 203-204.
- NBV [Nederlandsche Boschbouw Vereeniging], 1946. Boomzaden: handleiding inzake het oogsten, behandelen, bewaren en uitzaaien van boomzaden. Wageningen, The Netherlands: Ponsen and Looijen. 171 p.
- Pammel LH, King CM. 1930. Germination and seedling forms of some woody plants. Iowa Academy of Science Proceedings 37: 131-141.
- Petrides GA. 1958. A field guide to trees and shrubs. Boston: Houghton Mifflin, 431 p.
- Radford AE, Ahles HE, Bell CR. 1968. Guide to the vascular flora of the Carolinas. Chapel Hill: University of North Carolina Book Exchange. 383 p.
- Rafn J & Son. [nd, circa 1928]. Skovfrökontoret's Fröanalyser gennem 40 Aar, 1887–1927. Udfort paa Statsfrokontrollen i Köbenhavn. 5 p.
- Rehder A. 1940. Manual of cultivated trees and shrubs hardy in North America. New York: Macmillan, 996 p.
- Rohmeder E. 1942. Keimversuche mit Ulmus montana With. Forstwissenschaftliches Centralblatt 64: 121-135.
- Rudolf PO. 1937. Delayed germination in American elm. Journal of Forestry 35: 876-877.
- Santamour FS Jr. 1989. Flowering and fertility of hybrids between springand fall-flowering elms. Horticultural Science 24(1): 139–140. Sinclair WA, Lyon HH, Johnson WT. 1987. Diseases of trees and
- Diseases of trees and shrubs. Ithaca, NY: Comstock Press: 366-388.
- Spector WS, ed. 1956. Handbook of biological data. Philadelphia: Saunders. 584 p.
- Steinbauer CE, Steinbauer GP. 1932. Effects of temperature and dessication during storage on germination of seeds of the American elm (Ulmus americana L.). Proceedings of the American Society for Horticultural Science 28: 441-443.
- Stoeckeler JH, Jones GW. 1957. Forest nursery practice in the Lake States. Agric. Handbk 110. Washington, DC: USDA Forest Service. 124 p.
- Storjohann A, Whitcomb CE. 1977. Collection and storage of Ulmus parvifolia, lacebark elm seed. Res. Rep. Pap. 760. Stillwater: Ōklahoma Agricultural Experiment Station: 86.
- Sus NI. 1925. Pitomnik [in Russian:The forest nursery]. 227 p.
- Swingle CF, comp. 1939. Seed propagation of trees, shrubs and forbs for conservation planting. SCS-TP-27. Washington, DC: USDA Soil
- Conservation Service. 198 p.
 Taylor CA. 1941. Germination behavior of tree seeds as observed in the regular handling of seed at the seed extractory and nursery. Norfolk, NE: USDA Forest Service, Prairie States Forestry Project. 63 p.
- Tompsett PB. 1986. The effect of temperature and moisture content on the longevity of seed of Ulmus minor and Terminalia brassii, Annals of Botany 57: 875-883.
- Toumey JW, Korstian CF. 1942. Seeding and planting in the practice of forestry, New York: John Wiley & Sons. 520 p.

 Townsend AM. 1975. Crossability patterns and morphological variation
- among elm species and hybrids. Silvae Genetica 24(1): 18-23.
- Tylkowski T. 1989. Storing of Russian elm (Ulmus laevis Pall.) seed over many years. Arboretum Kornicke 32: 297-305.
- USDA FŚ [USDA Forest Service]. 2002. Unpublished data. Dry Branch, GA: National Tree Seed Laboratory.
- Van Dersal WR. 1938. Native woody plants of the United States: their erosion-control and wildlife value. Misc. Pub. 303. Washington, DC: USDA. 362 p.
- Vines RA. 1960. Trees, shrubs and woody vines of the Southwest. Austin: University of Texas Press. 1104 p.
- Wappes L. 1932. Wald und Holz ein Nachschlagebuch für die Praxis der Forstwirte, Holzhandler und Holzindustriellen. Volume I. Berlin: J. Neumann. 872 p.
- Wyman D. 1947. Seed collecting dates of woody plants. Arnoldia 7(9): 53-56.

Lauraceae—Laurel family

Umbellularia californica (Hook. & Arn.) Nutt.

California-laurel

William I. Stein

Dr. Stein is a forest ecologist emeritus at the USDA Forest Service's Pacific Northwest Research Station, Corvallis, Oregon

Growth habit, occurrence, and uses. The genus Umbellularia contains a single species—Umbellularia californica (Hook. & Arn.) Nutt.—that has many common names (Coombes 1992; Stein 1990), the best known being California-laurel, California-olive, Oregon-myrtle, myrtlewood, bay, laurel, and pepperwood. California-laurel is a broad-leaved evergreen that matures either as a shrub or tall forest tree. Over much of its range, it attains heights of 12 to 24 m and diameters of 46 to 76 cm, but near the ocean, in the chaparral, and on other severe or rocky sites it is confined to prostrate or shrub sizes (Harlow and others 1979; Jepson 1910). In the protected bottomlands of southern Oregon and northern California, mature trees are 91 to 305 cm in diameter and 30 or more m tall (Harlow and others 1979). A maximum circumference of 1,387 cm at 137 cm above ground (AFA 2000) and a maximum height of 53.3 m have been reported (Sargent 1961).

Several racial variations are recognized. *Umbellularia* californica forma pendula Rehd. is an uncommon, broadspreading tree distinctive for its pendulous branchlets that contrast strongly with typically ascending branch growth (Jepson 1910; Rehder 1940). *U. californica* var. fresnensis Eastwood has fine white down on the lower surfaces of leaves and branches of the panicle (Eastwood 1945). Several forms that Jepson (1910) describes—gregarious, rockpile, dwarf, and prostrate—may indicate other varietal differences.

The range of California-laurel spans more than 11 degrees of latitude, from near the 44th parallel in the Umpqua River Valley of Douglas County, Oregon, south beyond the 33rd parallel in San Diego County, California, nearly to the Mexican border. California-laurel is widely distributed in the coast ranges and less abundantly in inland valleys and the Siskiyou and Sierra Mountains (Sudworth 1908). It may be found from sea level to 1,220 m in much of its range, and from 610 to 1,520 m in southern California (Jepson 1910). Pure, dense stands of California-laurel devel-

op in some areas, but more often it is intermixed with other tree and shrub species. It grows in many kinds of soils under both cool-humid and hot-dry atmospheric conditions (Stein 1990). In xeric climates, it is most prominent where soil moisture is favorable—on alluvial deposits or protected slopes, along watercourses, near springs and seeps—but in its shrub form, it also is found on dry slopes and is a common component of chaparral (Sampson and Jespersen 1963).

All parts of the tree have served human needs. Wood of this species compares favorably in machining quality with the best eastern hardwoods (Davis 1947) and is used for woodenware, interior trim, furniture, paneling, veneer, and gunstocks. Burls and other growths with distorted grain are especially prized for making the gift and novelty items that are marketed extensively as "myrtlewood." Dried leaves are used for seasoning meats and soups (McMinn 1970). In an earlier day, Hudson Bay Company trappers brewed a comforting tea from the leaves to overcome chill (Ross 1966). David Douglas learned that hunters made a drink from the bark and declared it "by no means an unpalatable beverage" (Harvey 1947). Native Americans ate substantial quantities of the fruit and seeds, made a drink from the bark of the roots, and used the leaves for several internal and external medicinal purposes, including vermin control (Chesnut 1902).

Extracts of the leaves, seeds, and wood have strong chemical properties and should be used with caution. Vapor from the aromatic leaves can cause sneezing, headache, sinus irritation, other severe discomforts, and even unconsciousness (Drake and Stuhr 1935; Peattie 1953). The leaves contain considerable menthol (Stein 1974) and the ketone umbellulone, which when extracted from the leaf oil, interferes strongly enough with respiration, heartbeat, and blood circulation to cause death in laboratory animals (Drake and Stuhr 1935). Umbellulone also has fungicidal and germicidal properties (Drake and Stuhr 1935). Oils from the wood,

leaves, and seeds have been sold for pharmaceutical purposes such as treating catarrh, nervous disorders, rheumatism, meningitis, intestinal colic, and dyspepsia (Peattie 1953; Sargent 1895; Stuhr 1933).

California-laurel is used to a moderate extent as an ornamental evergreen. It has thick, glossy, medium-to-dark green persistent leaves that turn orange or yellow before they drop individually and contrasting pale yellow flowers. The very dense aromatic foliage often shapes naturally into a pleasing, symmetrical, rounded crown. Since it was first cultivated in 1829 (Rehder 1940), it has demonstrated the ability to grow well far outside its natural range (Stein 1958). It can be grown as a decorative potted plant for lobbies and patios and will tolerate moderate pruning (Kasapligil and Talton 1973).

California-laurel also has wildlife values—young sprouts are choice browse in spring and summer. Year-long use is rated by Sampson and Jespersen (1963) as good to fair for deer (*Odocoileus* spp.) and fair to poor for cattle, sheep, and goats. Longhurst and others (1952) list it as a principal browse species for deer in the north coastal ranges of California. Silver gray-squirrels (*Sciurus griseus*), dusky-footed wood rats (*Neotoma fuscipes*), and Steller's jays (*Cyanocitta stelleri*) feed on the seeds extensively (Bailey 1936; Van Dersal 1938). Hogs eat both seeds and roots (Jepson 1910; Van Dersal 1938).

Flowering and fruiting. California-laurel flowers regularly and often profusely. The small, pale yellow, perfect flowers grow on short-stemmed umbels that originate from leaf axils or near the terminal bud (figure 1). Flower buds develop early; those for the following year become prominent as current-year fruits are maturing. Within its long north-south range, California-laurel has been reported to flower in all months from November to May, beginning before new leaves appear (Jepson 1910; Kasapligil and Talton 1973; Rehder 1940; Unsicker 1974). The flowering period may stretch into late spring and summer with the occasional appearance of flowers originating in axils of the current year's developing leaves (Sargent 1895). Californialaurel flowers at an early age; flowers have been observed on short whiplike shrubs and on 1-year-old sucker growth that originated on a long broken stub. Small insects appear to be the chief pollinaters (Kasapligil 1951).

Seedcrops are abundant in most years (Stein 1974). Although umbels bear 4 to 9 flowers each, generally only 1 to 3 fruits set (Jepson 1910). The age when a tree first bears fruit, the age for maximum production, and the average quantity produced have not been reported. Seeds are produced in abundance after trees are 30 to 40 years old

(Harlow and others 1979). Damage to developing seedcrops by insects, birds, or diseases has not been reported.

Collection, extraction, and storage. The fruits—acrid drupes each containing a single, large, thin-shelled seed—ripen in the first autumn after flowering (Rehder 1940; Sargent 1895; Sudworth 1908). As the drupes mature, their thin, fleshy hulls change from medium green to speckled yellow green (Britton 1908; Sudworth 1908) (figure 1), pale yellow (Eliot 1938), or various other hues, ranging from yellow-green tinged with dull red or purple (Peattie 1953; Sargent 1895) through purplish brown (Jepson 1910; Kasapligil 1951) to purple (Kellogg 1882; Sargent 1892; Torrey 1856). Ripe drupes may be yellow-green on one tree and dark purple on an adjacent tree (Stein 1974).

Drupes fall stemless to the ground in late autumn or winter and are dispersed by gravity, wind, animals, and water (McBride 1969). Seeds are collected simply by gathering fallen drupes—if squirrels and other animals don't get there first. Shaking ripe drupes from the tree should provide a good means for making quick, efficient collections.

When soft, the fleshy hulls are readily removed from the seeds by hand. The hulls can also be removed easily by machines used for de-pulping drupes if quantity processing is required. Mirov and Kraebel (1937) obtained about 300 cleaned seeds (figure 2) from 0.45 kg (1 lb) of drupes. For 8 samples processed at Davis, California (Lippitt 1995), the seed count averaged 547/kg (248/lb) and ranged from 403 to 675/kg (183 to 306/lb).

Figure I—*Umbellularia californica*, California-laurel: yellow-green mature drupe suspended from its conical capula.


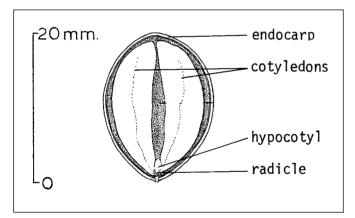


Figure 2—*Umbellularia californica*, California-laurel: exterior views of cleaned seeds.



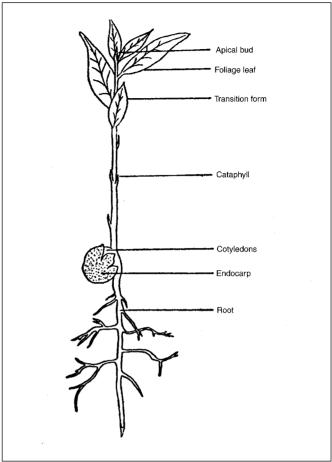
Figure 3—Umbellularia californica, California-laurel: tudinal section through a seed.



Seeds of California-laurel have lost viability in storage even at low temperatures, so yearly collection of fresh seeds is advised (Stein 1974). Viability has been maintained for 6 months when seeds were stored at 3 °C in wet, fungicide-treated vermiculite (McBride 1969). Storage trials have been very limited and tests of cool, moist storage at different moisture contents are needed. Highest germination (81%) was obtained from a seedlot with 32% moisture content (Lippitt 1995). Under favorable natural conditions, seeds on the ground retain their viability over winter, but under adverse conditions, viability may prove transient.

Seed treatment and germination. Fresh untreated seeds will germinate under room or outdoor conditions in peat moss, sawdust, vermiculite, or light-textured soil but may require 3 months or longer (Kasapligil 1951; Mirov and

Figure 4—*Umbellularia californica*, California-laurel: 4-month-old seedling (from Stein 1974, courtesy of Baki Kasapligil 1951).



Kraebel 1937; Stein 1974). Germination can be speeded by scarifying, cracking, or removing the endocarp or by stratifying the seeds, but it still may require about 2 months (Kasapligil 1951; McBride 1969; Stein 1974). In light soil, 20 to 25% of untreated seeds germinated; with stratification, germination nearly doubled (Stein 1974). In 16 lots of seeds collected in 1969 from Oregon and California sources, germination by the end of March ranged from 0 to 82% after January planting deep in pots of peat or vermiculite. Parts of seedlots held in a refrigerator at 4.4 °C from November to January germinated somewhat better than those immediately planted outdoors in a peat—vermiculite mixture. The better seedlots germinated equally well in several contrasting test conditions (Stein 1974).

In comparison tests made in petri dishes, California-laurel germination was highest in 30 days under a temperature regime of 16 °C day, 7 °C night, and when evaporative stress was minimal (McBride 1969). Germination did not appear affected by light level but was highest in soil with moisture tension at 4 to 10 atmospheres.

Seedling development and nursery practice. Under forest conditions, germination has been reported to take place in autumn soon after seedfall (Harlow and others 1979; Sargent 1895; Sudworth 1908) or in late winter and spring (Stein 1958, 1974). Covered seeds germinate best, but the large seeds do not bury readily without ground disturbance or silt deposition by high water. Seedling establishment is uncommon in the drier parts of California except in protected areas and where the ground is disturbed (Jepson 1910).

Germination is hypogeal, and the fleshy cotyledons remain within the endocarp and attached to the seedling until midsummer, when the plant may be 15 to 20 cm tall (Kasapligil 1951; Sargent 1895). Generally, there are 2 large cotyledons, sometimes 3, and no endosperm (figure 3) (Kasapligil 1951).

Young California-laurel seedlings appear flexible in their growth requirements. In the first 120 days, seedlings potted in vermiculite grew well at several levels of temperature, evaporative stress, soil moisture, and soil nutrients (McBride 1969). Seedlings grown at 18% or more of full sunlight produced the most dry weight. Seedlings produce leaves of several transitional forms as they develop (figure 4) and do not branch until they are 2 or 3 years old unless so induced by removal of the terminal bud (Kasapligil 1951). They soon develop a moderately stout taproot and are difficult to transplant if more than 1 year old unless grown in containers. Recovery after transplanting is often slow, and height growth may be limited for several seasons.

California-laurel may also be reproduced by cuttings (Stein 1974). Under field conditions, it sprouts prolifically from the root collar, stump, and fallen or standing trunk.

References

- AFA [American Forestry Association]. 2000. The national register of big trees, 2000-01. American Forests 106 (1): 22-64.
- Bailey V. 1936. The mammals and life zones of Oregon. North American Fauna 55. Washington, DC: USDA Bureau of Biological Survey. 416 p. Britton NL, 1908. North American trees. New York: Henry Holt & Co. 894 p
- Chesnut VK. 1902. Plants used by the Indians of Mendocino County, California. United States National Herbarium Contributions 7(3): 295-408
- Coombes AJ. 1992. Trees: eyewitness handbook, New York: Dorling Kindersley: 189.
 Davis EM. 1947. Machining of madrone, California laurel, tanbark oak, and
- chinquapin. Pub. R1727. Madison, WI: USDA Forest Service, Forest
- Products Laboratory, 6 p.
 Drake ME, Stuhr ET. 1935. Some pharmacological and bactericidal properties of umbellulone. Journal of the American Pharmaceutical Association 24(3): 196-207
- Eastwood A. 1945. New varieties of two well-known Californian plants. Leaflets of Western Botany 4(6): 166-167.
- Eliot WA. 1938. Forest trees of the Pacific Coast, New York: G. P. Putnam's Sons. 565 p.
- Harlow WM, Harrar ES, White FM. 1979. Textbook of dendrology. 6th ed. New York: McGraw-Hill Book Co. 510 p.
- Harvey AG. 1947. Douglas of the fir. Cambridge, MA: Harvard University Press. 290 p.
- Jepson WL. 1910. The silva of California. Memoirs of the University of California 2: 1-480.
- Kasapligil B. 1951. Morphological and ontogenetic studies of Umbellularia californica Nutt. and Laurus nobilis L. University of California Publications in Botany 25(3): 115-239.
- Kasapligil B, Talton B. 1973. A flowering calendar for native California shrubs in the San Francisco Bay region, California Horticultural Journal 34(1): 12-30.
- Kellogg A. 1882. California laurel or bay tree. In: Forest trees of California. Sacramento: California State Mining Bureau: 137–140.
- Lippitt L. 1995. Personal communication. Davis: California Department of Forestry and Fire Protection, Lewis A. Moran Reforestation Center.
- Longhurst WM, Leopold AS, Dasmann RF, 1952. A survey of California deer herds, their ranges and management problems. Game Bull. 6. Sacramento: California Department of Fish and Game. 136 p.
- McBride JR. 1969. Plant succession in the Berkeley Hills [PhD thesis]. Berkeley: University of California.

- McBride JR. 1974. Plant succession in the Berkeley Hills, California.
- Madroño 22(7): 317–329. McMinn HE, 1970. An illustr An illustrated manual of California shrubs, Berkeley: University of California Press. 663 p.
- Mirov NT, Kraebel CJ. 1937. Collecting and propagating the seeds of California wild plants. For Res. Note 18. Berkeley: USDA Forest Service, California Forest and Range Experiment Station, 27 p.
- Peattie DC. 1953. A natural history of western trees. Boston: Houghton Mifflin, 751 p.
- Manual of cultivated trees and shrubs hardy in North Rehder A. 1940. America. 2nd ed. New York: Macmillan. 996 p.
- Ross CR. 1966. Trees to know in Oregon. Coop. Ext. Bull. 697 (rev.). Corvallis: Oregon State University, 96 p.
- Sampson AW, Jespersen BS. 1963. California range brushlands and browse plants. Pub. 4010. Berkeley: University of California, Division of Agriculture and Natural Resources, 162 p.
- Sargent CS. 1892. Umbellularia. Garden and Forest 5: 349-350, 355. Sargent CS, 1895. The silva of North America, Volume 7, Lauraceae-
- Juglandaceae. Boston: Houghton Mifflin. 173 p. Sargent CS. 1961. Manual of the trees of North America (exclusive of
- Mexico). Volume 1, 2nd corrected ed. New York: Dover. 433 p. Stein WI. 1958. Silvical characteristics of California-laurel, Silvical Ser. 2 Portland, OR: USDA Forest Service, Pacific Northwest Forest and Range Experiment Station. 16 p.
- Stein WI. 1974. Umbellularia (Nees) Nutt., California-laurel. In: Schopmeyer CS, tech. coord. Seeds of woody plants in the United States. Agric. Handbk. 450. Washington, DC: USDA Forest Service: 835–839.
- Stein WI. 1990. Umbellularia californica (Hook.& Arn.) Nutt., Californialaurel. In: Burns RM, Honkala BH, tech. coords. Silvics of North America. Volume 2, Hardwoods. Agric. Handbk. 654. Washington, DC: USDA Forest Service: 826-834.
- Stuhr ET. 1933. Manual of Pacific coast drug plants. Lancaster, PA: Science Press Printing Co. 189 p.
- Sudworth GB. 1908. Forest trees of the Pacific slope. Washington, DC: USDA Forest Service, 441 p.
- Torrey J. 1856. Lauraceae. Pacific Railroad Report 4 (Bot. Pt.): 133. Unsicker JE. 1974. Synecology of the California bay tree, *Umbellularia cali*fornica (H.& A.) Nutt., in the Santa Cruz Mountains [PhD thesis]. Santa Cruz: University of California.
- Van Dersal WR. 1938. Native woody plants of the United States: their erosion-control and wildlife values. Misc. Pub. 303. Washington, DC: USDA. 362 p.

Ericaceae—Heath family

Vaccinium L.

blueberry, cranberry

Jason J. Griffin and Frank A. Blazich

Dr. Griffin is assistant professor at Kansas State University's Department of Horticulture, Forestry, and Recreation Resources, Manhatten, Kansas; Dr. Blazich is alumni distinguished graduate professor of plant propagation and tissue culture at North Carolina State University's Department of Horticultural Science, Raleigh, North Carolina

Occurrence, growth habit, and uses. There are about 150 to 450 species (the number varies by authority) of deciduous or evergreen shrubs (rarely trees or vines) in Vaccinium (Huxley 1992b; LHBH 1976; Vander Kloet 1988). The majority of species are native to North and South America and eastern Asia (LHBH 1976; Vander Kloet 1988). Some of the more commonly cultivated North American species are listed in table 1. Like other members of the Ericaceae, Vaccinium species require an acidic (pH 4.0 to 5.2) soil that is moist, well drained, and high in organic matter (3 to 15%). Symptoms of mineral nutrient deficiency arise if soil pH exceeds optimum levels (LHBH 1976). Sparkleberry is one exception that grows well in more alkaline soils (Everett 1981). Many species of Vaccinium establish readily on soils that have been disturbed or exposed (Vander Kloet 1988).

Many species of *Vaccinium* are rhizomatous, thus forming multi-stemmed, rounded to upright shrubs or small trees ranging in height from 0.3 to 5.0 m (table 1). Cranberry forms a dense evergreen ground cover about 1 m in height (Huxley 1992b; Vander Kloet 1988).

Several species of *Vaccinium* are valued for their edible fruits. Historically, Native Americans consumed blueberries fresh or dried them for winter consumption (Vander Kloet 1988). In addition, they steeped the leaves, flowers, and rhizomes in hot water and used the tea to treat colic in infants, to induce labor, and as a diuretic (Vander Kloet 1988). Currently, most commercial blueberry production occurs in North America, where highbush blueberry accounts for more than two-thirds of the harvest (Huxley 1992a). Another species, rabbiteve blueberry, is more productive, heat resistant, drought resistant, and less sensitive to soil pH than highbush blueberry, but it is less cold hardy (Huxley 1992a; LHBH 1976). In more northern latitudes, the low-growing lowbush and Canadian blueberry bushes occur in natural stands. Their fruits are harvested for processing or the fresh fruit market (LHBH 1976).

Although cranberry has been introduced successfully into cultivation in British Columbia, Washington, and Oregon, Wisconsin and Massachusetts remain the largest producers; the crops for 2000 were estimated at 2.95 and 1.64 million barrels, respectively (NASS 2001).

Evergreen huckleberry grows along the Pacific Coast and is valued for its attractive foliage, which is often used in flower arrangements (Everett 1981). Species of *Vaccinium* also are prized as landscape plants. Lowbush forms are used to form attractive ground covers or shrubs. Two cultivars of creeping blueberry (*V. crassifolium* Andrews)—'Wells Delight' and 'Bloodstone'—form dense ground covers usually < 20 cm in height, varying only in texture and seasonal color change (Kirkman and Ballington 1985). Shrub-forming species add interest to the landscape with their attractive spring flowers and brilliantly colored fall foliage (Dirr 1990). Bird lovers also include *Vaccinium* spp. in their landscapes as the shrubs attract many birds when fruits ripen. In the wild, species of *Vaccinium* also serve as a source of food for many mammals (Vander Kloet 1988).

Geographic races and hybrids. Breeding programs have focused on improvement of species of *Vaccinium* since the early 20th century (Huxley 1992a). As a result, numerous hybrids and cultivars exist, each suited to specific growing conditions.

Flowering and fruiting. Perfect flowers are borne solitary or in racemes or clusters and are subterminal or axillary in origin (Vander Kloet 1988). White flowers, occasionally with a hint of pink, occur in spring or early summer, usually before full leaf development (table 2) (Dirr 1990). Rabbiteye and lowbush blueberries are generally self-sterile and must be interplanted to ensure fruit-set. Highbush blueberries are self-fertile, although yields can be improved by interplanting with different cultivars (Huxley 1992a). When mature, fruits of blueberries are many-seeded berries (figure 1), blue to black in color, often glaucous, ranging in size from 6.4 to 20 mm in diameter with a per-

| Scientific name & synonym(s) | Common name(s) | Plant height (cm) | Occurrence |
|--|--|----------------------|--|
| V. angustifolium Ait. V. lamarckii Camp V. nigrum (Wood) Britt. V. angustifolium var. hypolasium Fern. var. laevifolium House var. nigrum (Wood) Dole var. brittonii Porter ex Bickn. | lowbush blueberry, late sweet blueberry, low sweet blueberry | 18 ± 9 | Labrador & Newfoundland; W to Manitoba & Minnesota; S to Illinois, Delaware, & Pennsylvania; mtns of Virginia & West Virginia |
| V. arboreum Marsh. | sparkleberry, | 311 ± 102 | Virginia to central Florida, W to E Texas, |
| V. arboreum var. glaucescens (Greene) Sarg. Batodendron andrachniforme Small Batodendron arboreum (Marsh.) Nutt. | farkleberry | | central Oklahoma & SE Mississippi |
| V. corymbosum L. V. constablaei Gray V. corymbosum var. albiflorum (Hook.) Fern. V. corymbosum var. glabrum Gray Cyanococcus corymbosus (L.) Rydb. Cyanococcus cuthbertii Small | highbush blueberry, American blueberry, swamp blueberry | 230 ± 60 | Atlantic Coast; W to E Texas & Illinois; absent from Mississippi, central Ohio, W Kentucky, W Tennessee, West Virginia, & central Pennsylvania |
| V. macrocarpon Ait. Oxycoccus macrocarpus (Ait.) Pursh | cranberry, large cranberry, American cranberry | 6 ± 3 | Newfoundland, W to Minnesota, S to N Illinois, N Ohio, & central Indiana; Appalachian Mtns to Tennessee & North Carolina |
| V. myrtilloides Michx. V. angustifolium var myrtilloides (Michx.) House V. canadense Kalm ex A. Rich. Cyanococcus canadensis (Kalm ex A. Rich) Rydb. | Canadian blueberry, velvet-leaf blueberry, velvetleaf huckleberry, sour-top blueberry | 35 ± 14 | Central Labrador to Vancouver Island, Northwest Territories SE to Appalachian Mtns |
| V. ovatum Pursh. | California huckleberry, evergreen huckleberry, shot huckleberry | 82 ± 42 | Pacific Coast, British Columbia to California |
| V. oxycoccos L. V. palustre Salisb. Oxycoccus palustris Pers. Oxycoccus quadripetalus Gilib. | small cranberry | 2 ± I | North American boreal zone to the Cascade Mtns in Oregon & to Virginia in the Appalachian Mtns |
| V. virgatum Ait. V. virgatum var. ozarkense Ashe V. virgatum var. speciosum Palmer V. parviflorum Gray; V. amoenum Ait. V. ashei Rehd.; V. corymbosum var. amoenum (Ait.) Gray Cyanococcus virgatus (Ait.) Small | rabbiteye blueberry, smallflower blueberry | 300 ± 100 | SE United States |
| Cyanococcus amoenus (Ait.) Small V. vitis-idaea L. | lingonberry, cowberry, foxberry, mountain cranber | 7 ± 3 | New England & scattered throughout Canada; native to Scandinavia |

sistent calyx (table 3) (LHBH 1976). Cranberry fruits are many-seeded berries that are red at maturity and range from 1 to 2 cm in diameter (Huxley 1992b).

Collection of fruits, seed extraction, and cleaning.

Small quantities of ripe fruits may be collected by handpicking. Larger quantities, however, are usually harvested
mechanically (Huxley 1992a). To extract seeds, fruits should

be placed in a food blender, covered with water, and thoroughly macerated using several short (5-second) power bursts. More water is added to allow the pulp to float while the sound seeds (figures 2 and 3) settle to the bottom. Repeating this process several times may be necessary to achieve proper separation of seeds and pulp (Galletta and Ballington 1996). Seed weights are listed in table 3.

| Species | Flowering | Fruit ripening | Mature fruit color | |
|------------------|-----------|----------------|-------------------------------|--|
| V. angustifolium | May-June | July-Aug | Blue to black; glaucous | |
| V. arboreum | May-June | Oct–Dec | Shiny black to glaucous blue | |
| V. corymbosum | June | June-Aug | Dull black to blue & glaucous | |
| V. macrocarpon | May–June | Sept-Oct | Red | |
| V. myrtilloides | | <u>—</u> : | Blue & glaucous | |
| V. ovatum | Mar–July | Aug-Sept | Blue & glaucous to dull black | |
| V. virgatum | Mar–May | June-Aug | Black or glaucous blue | |
| V. vitis-idaea | May–June | Aug | Red | |

Figure 1—*Vaccinium*, blueberry: fruits (berries) of *V. angustifolium*, lowbush blueberry (**top**); *V. corymbosum*, highbush blueberry (**bottom**).




 Table 3—Vaccinium, blueberry and cranberry: fruit and seed sizes of cultivated species

| | Berry diameter | Cleaned seeds/weight | | | |
|------------------|-------------------|------------------------|------------------------|--|--|
| Species | (mm) | /kg | /b | | |
| V. angustifolium | 8 ± 1 | 3.90 x 10 ⁶ | 1.45 x 10 ⁶ | | |
| V. arboreum | 8 ± 1 | 1.01×10^{6} | 4.59×10^{5} | | |
| V. corymbosum | 8 ± 1 | 2.20×10^{6} | 1.00×10^{6} | | |
| V. macrocarpon | 12 ± 2 | 1.09×10^{6} | 4.95×10^{5} | | |
| V. myrtilloides | 7 ± I | 3.81×10^{6} | 1.73×10^{6} | | |
| V. ovatum | 7 ± I | 2.99×10^{6} | 1.36×10^{6} | | |
| V. oxycoccos | 9 ± 2 | 1.46×10^{6} | 6.62×10^{5} | | |
| V. virgatum | 12 ± 4 | _ | _ | | |
| V. vitis-idaea | 9 ± 1 | 3.54×10^4 | 1.61×10^4 | | |

Sources: Huxley (1992b), Vander Kloet (1988).

Seed storage. There have been no long-term studies of blueberry seed storage, but there is enough information to suggest that the seeds are orthodox in their storage behavior. Sparkleberry seeds, for example, still germinated after being buried in the soil for 4 years in Louisiana (Haywood 1994). Aalders and Hall (1975) investigated the effects of storage temperature and dry seed storage versus whole-berry storage of lowbush blueberry. Seeds extracted from fresh berries and sown immediately germinated with 80% success. However, seeds stored dry at room temperature exhibited poor germination. Seeds stored dry at -23, -2, or 1 °C germinated in higher percentages than those stored in berries (uncleaned) at the same temperatures. Germination was not significantly different among the temperatures for dry stored seeds, nor between dry and whole-berry storage at -23 °C. However, if storage temperature was maintained at -2 or 1 °C, dry storage proved preferable to whole-berry storage.

Pregermination treatments. It has been well established that seeds of various species of Vaccinium are photoblastic and require several hours of light daily for germination (Devlin and Karczmarczyk 1975, 1977; Giba and others 1993, 1995; Smagula and others 1980). Although much debated, it appears that seeds of some Vaccinium species do not require any pretreatment for satisfactory germination. Devlin and Karczmarczyk (1975) and Devlin and others (1976) demonstrated that cranberry seeds would germinate after 30 days of storage at room temperature if light requirements were fulfilled during germination. Aalders and Hall (1979) reported that seeds of lowbush blueberry will germinate readily if they are extracted from fresh fruit and sown immediately. The literature regarding pretreatments for highbush blueberry is not conclusive. However, cold requirements among the various species appear to be species-specific. Although seeds of many species will germinate if sown immediately after they are extracted from fresh fruit, a dry cold treatment of 3 to 5 °C for about 90 days may increase germination or become necessary if

seeds are allowed to dry (Ballington 1998). Gibberellic acid (GA_3 or GA_{4+7}) treatment has been shown to promote germination. Although GA does not increase total germination, it reduces the hours of light necessary or in some instances overcomes the light requirement, thus stimulating early and uniform germination (Ballington 1998; Ballington and others 1976; Devlin and Karczmarczyk 1975; Giba and others 1993; Smagula and others 1980).

Germination tests. In studies to investigate the light requirement for seed germination of lowbush blueberry, Smagula and others (1980) found that seeds germinated in light exhibited an increase in both germination rate and cumulative germination in comparison to seeds germinated in darkness. Gibberellic acid treatment enhanced germination in the light as well as dark germination, with 1,000 ppm (0.1%) sufficient to overcome dark inhibition. Seed germination of highbush blueberry can be enhanced by GA₂ (Dweikat and Lyrene 1988). In 4 weeks, 4% germination of nontreated seeds was reported, whereas 50% germination of seeds treated with 900 ppm GA₃ (0.09%) was reported. Higher concentrations did not significantly affect germination. Ballington and others (1976) found that GA treatments did not influence the final germination percentage of seeds of 'Tifblue' rabbiteve blueberry. However, treatment of seeds with 100 (0.01%), 200 (0.02%), or 500 ppm (0.05%) GA₄₊₇ resulted in seedlings that reached transplanting size 2 to 4 weeks earlier than did control or GA₃ treatments. The effects of GA treatment on seed germination of cranberry is similar. Devlin and Karczmarczyk (1977) found that cranberry seeds failed to germinate without light. However, seeds treated with 500 ppm GA showed 69% germination after 20 days in the dark following treatment. They also reported that, under low light conditions, GA stimulated early germination.

Aalders and others (1980) demonstrated that seed size may be an indication of seed viability in clones of lowbush blueberry. Seeds that passed through a screen with openings of 600 μ m germinated poorly (1 to 14%), whereas seeds

retained on that screen germinated in higher percentages (5 to 74%). In general, they reported that larger seeds germinated in higher percentages, although optimal size was clone specific.

Nursery practice and seedling care. Due to seedling variability, sexual propagation is normally restricted to breeding programs. Seeds $\geq 600 \ \mu m$ in diameter should be allowed to imbibe a solution of 200 to 1000 ppm (0.02 to 0.1%) GA before being sown on the surface of a suitable medium and placed under mist to prevent desiccation. Germination during periods of high temperature should be avoided if no GA treatment is applied, as Dweikat and Lyrene (1989) have suggested that high temperatures may inhibit germination. Seedlings should be transplanted to a site with ample moisture where an appropriate pH can be maintained. For field production, soil should contain high amounts of organic matter, and plants should be mulched with 10 to 15 cm of organic matter (Huxley 1992a).

Asexual propagation—by division and also by rooting softwood or hardwood stem cuttings—is widely practiced commercially for clonal propagation (Huxley 1992a). Lowbush blueberry can be propagated easily from rhizome cuttings 10 cm (4 in) in length taken in early spring or autumn (Dirr and Heuser 1987). However, the new shoots form flower buds almost exclusively, and the resulting plants develop slowly due to excessive flowering (Ballington 1998). Successful propagation of highbush and rabbiteye blueberry by means of softwood or hardwood cuttings has also been reported (Mainland 1993). A much easier species to root, cranberry can be propagated by stem cuttings taken any time during the year and treated with 1,000 ppm (0.1%) indolebutyric acid (IBA) (Dirr and Heuser 1987). Micropropagation procedures for various species of Vaccinium have also been reported (Brissette and others 1990; Dweikat and Lyrene 1988; Lyrene 1980; Wolfe and others 1983). These procedures involve rapid in vitro shoot multiplication followed by ex vitro rooting of microcuttings, utilizing standard stem cutting methods.

Figure 2—*Vaccinium*, blueberry: seeds of *V. angustifolium*, lowbush blueberry (**A**); *V. arboreum*, sparkleberry (**B**); *V. virgatum*, rabbiteye blueberry (**C**); *V. corymbosum*, highbush blueberry (**D**); *V. macrocarpon*, cranberry (**E**); *V. myrtilloides*, Canadian blueberry (**F**); and *V. ovatum*, California huckleberry (**G**).


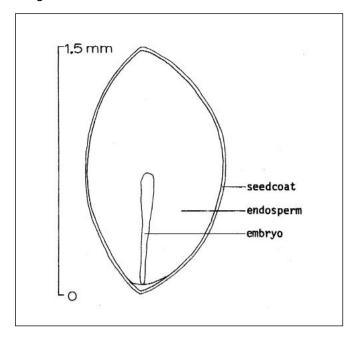


Figure 3—Vaccinium corymbosum, highbush blueberry: longitudial section of a seed.



References

Aalders LE, Hall IV. 1975. Germination of lowbush blueberry seeds stored dry and in fruit at different temperatures. HortScience 10(5): 525-526.

Aalders LE, Hall IV. 1979. Germination of lowbush blueberry seeds as affected by sizing, planting cover, storage, and pelleting. Canadian Journal of Plant Science 59(2): 527-530.

Aalders LE, Hall IV, Brydon AC, 1980. Seed production and germination in four lowbush blueberry clones. HortScience 15(5): 587–588.

Ballington JR. 1998. Personal communication. Raleigh: North Carolina State University.

Ballington JR, Galletta GJ, Pharr DM. 1976. Gibberellin effects on rabbiteye blueberry seed germination. HortScience 11(4): 410-411.

Brissette L, Tremblay L, Lord D. 1990. Micropropagation of lowbush blueberry from mature field-grown plants. HortScience 25(3): 349-351.

Crossley JA. 1974. Vaccinium, blueberry. In: Schopmeyer CS, tech. coord. Seeds of woody plants in the United States. Agric. Handbk. 450. Washington, DC: USDA Forest Service: 840–843.

Devlin RM, Karczmarczyk SJ. 1975. Effect of light and gibberellic acid on the germination of 'Early Black' cranberry seeds. Horticultural Research 15:

Devlin RM, Karczmarczyk SJ. 1977. Influence of light and growth regulators on cranberry seed dormancy, Journal of Horticultural Science 52(2):

Devlin RM, Karczmarczyk SJ, Deubert KH. 1976. The influence of abscisic acid in cranberry seed dormancy. HortScience 11(4): 412-413.

Dirr MA. 1990. Manual of woody landscape plants: their identification, ornamental characteristics, culture, propagation and uses. Champaign, III:

Stipes Publishing, 1007 p.
Dirr MA, Heuser Jr. CW. 1987. The reference manual of woody plant propagation: from seed to tissue culture. Athens, GA: Varsity Press. 239 p.

Dweikat IM, Lyrene PM. 1988. Adventitious shoot production from leaves of blueberry cultured in vitro. HortScience 23(3): 629.

Dweikat IM, Lyrene PM. 1989. Response of highbush blueberry seed germination to gibberellin A₃ and ⁶N-benzyladenine. Canadian Journal of Botany 67(11): 3391–3393.

Everett TH. 1981. The New York Botanical Garden illustrated encyclopedia

of horticulture. Volume 10. New York: Garland Publishing: 3225-3601.

Galletta Gl, Ballington JR. 1996. Blueberries, cranberries, and lingonberries. In: Janick J, Moore JN, eds. Fruit breeding, Volume 2, Vine and small fruit crops. New York: John Wiley & Sons: I–107. Giba Z, Grubisic D, Konjevic R. 1993. The effect of white light, growth regu-

lators and temperature on the germination of blueberry (Vaccinium myrtillus L.) seeds. Seed Science and Technology 21: 521-529

Giba Z, Grubisic D, Konjevic R. 1995. The involvement of phytochrome in light-induced germination of blueberry (Vaccinium myrtillus L.) seeds. Seed Science and Technology 23: 11-19

GRIN 1998. Genetic Resources Information Network: Http://www.arsgrin.gov

Haywood JD. 1994. Seed viability of selected tree, shrub, and vine species stored in the field. New Forests 8: 143-154.

Huxley A, ed. 1992a. The new Royal Horticultural Society dictionary of gardening, Volume 1. New York: Stockton Press. 815 p.

Huxley A, ed. 1992b. The new Royal Horticultural Society dictionary of gardening. Volume 4. New York: Stockton Press. 888 p. nan WB, Ballington JR. 1985. 'Wells Delight' and 'Bloodstone' creeping

Kirkman WB, Ballington JR. 1985. blueberries. HortScience 20(6): 1138-1140.

LHBH [Liberty Hyde Bailey Hortorium]. 1976. Hortus third: a concise dictionary of plants cultivated in the United States and Canada. New York: MacMillan, 1290 p.

Lyrene PM. 1980. Micropropagation of rabbiteye blueberries. HortScience 15(1): 80-81.

Mainland CM. 1993. Effects of media, growth stage and removal of lower leaves on rooting of highbush, southern highbush and rabbiteye softwood or hardwood cuttings. Acta Horticulturae 346: 133-140.

NASS [National Agricultural Statistics Service]. 2001. Cranberries. Washington, DC: USDA Agricultural Statistics Board. Smagula JM, Michaud M, Hepler PR. 1980. Light and gibberellic acid

enhancement of lowbush blueberry seed germination, Journal of the American Society for Horticultural Science 105(6): 816-818.

Vander Kloet SP. 1988. The genus Vaccinium in North America. Ottawa, ON: Canadian Government Publishing Centre. 201 p.
Wolfe DE, Eck P, Chin CK. 1983. Evaluation of seven media for micropropa-

gation of highbush blueberries. HortScience 18(5): 703-705.

Euphorbiaceae—Spurge family

Vernicia fordii (Hemsl.) Airy-Shaw

tung-oil tree

Franklin T. Bonner

Dr. Bonner is a scientist emeritus at the USDA Forest Service's Southern Research Station, Mississippi State, Mississippi

Synonyms. Aleurites fordii Hemsl.

Occurrence and uses. Tung-oil tree—Vernicia fordii (Hemsl.) Airy-Shaw—is a native of central Asia. The species was introduced into the southern United States in 1905 as a source of tung oil (a component of paint, varnish, linoleum, oilcloth, and ink) that is extracted from the seeds. The use of this ingredient has declined in recent years in this country, but there are numerous research and breeding programs still underway in Asia. Extensive plantations were established along the Gulf Coast from Texas to Florida, and the tree has become naturalized (invasive) in some areas (Brown 1945; Brown and Kirkman 1990; Vines 1960). It has also been planted in Hawaii (Little 1979). Tung-oil tree is small, with a rounded top, and seldom reaches more than 10 m in height in the United States (Vines 1960).

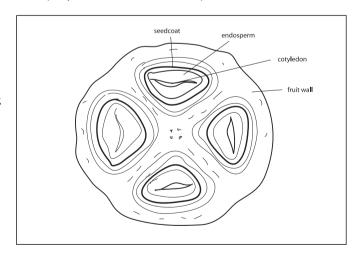
Flowering and fruiting. Flowering is monoecious, but sometimes all staminate, or rarely all pistillate (Potter and Crane 1951). The white pistillate flowers with red, purple, or rarely yellow throats appear just before the leaves start to unfold in the spring. Borne in conspicuous, terminal cymes approximately 3.7 to 5 cm in diameter, the flowers create a showy display in large plantations. The fruits are 4-celled indehiscent drupes (figure 1), 3 to 7.5 cm in diameter, that ripen in September to early November (Bailey 1949; Potter and Crane 1951; Vines 1960). The seeds, 2 to 3 cm long and 1.3 to 2.5 cm wide, are enclosed in hard, bony endocarps (figures 2 and 3). They are sometimes referred to as stones or nuts. There may be 1 to 15 seeds per fruit, but the average is 4 to 5 (Potter and Crane 1951). The seeds are poisonous. Fruit production begins at about age 3, with commercial production by age 6 or 7 (Potter and Crane 1951). Good trees will yield 45 to 110 kg of seeds annually (Vines 1960).

Collection, cleaning, and storage. Fruits are shed intact in October or November (McCann 1942) and seeds may be collected from the ground. The fruit hulls should be removed as there is some evidence that hull fragments delay germination (Potter and Crane 1951). Cleaning is not a

Figure I—Vernicia fordii, tung-oil tree: immature fruit (photo courtesy of Mississippi State University's Office of Agricultural Communications).



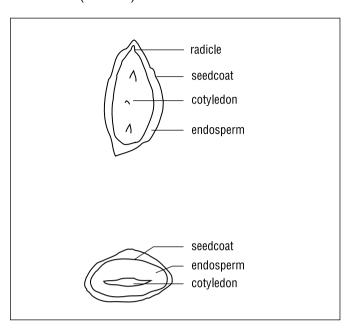
Figure 2—Vernicia fordii, tung-oil tree: cross-section of a fruit (adapted from McCann 1942).



major problem. There are no definitive storage data for tungoil tree seeds, but they are considered short-lived and are normally planted the spring following harvest. Their high oil content suggests that storage for long periods may be difficult. **Germination.** No pretreatments are usually needed for germination. Seeds may be planted dry, or soaked in water for 2 to 5 days before sowing. The latter treatment is said to speed emergence (Potter and Crane 1951). Seeds typically germinate in 4 to 5 weeks (Vines 1960). Some growers have stratified seeds overwinter in moist sand at 7 °C (Potter and Crane 1951), but there does not appear to be much need for this treatment. There are no standard germination test prescriptions for this species.

Nursery practices. Seedling production of tung-oil tree is usually in row plantings instead of beds. Seeds should be planted 5 cm (2 in) deep, 15 to 20 cm (6 to 8 in) apart, in rows 1.5 m (5 ft) apart (Potter and Crane 1951). A good transplant size is 30 to 60 cm (1 to 2 ft). The tree can also be propagated vegetatively with hardwood cuttings (Vines 1960).

Figure 3—Vernicia fordii, tung-oil tree: longitudinal (**top**) and median (**bottom**) cross-sections of seeds.



References

Bailey LH. 1949. Manual of cultivated plants, rev. ed. New York: Macmillan. 1116 p.

Brown CA, 1945. Louisiana trees and shrubs, Bull, I, Baton Rouge: Louisiana Forestry Commission, 262 p.

Brown CL, Kirkman LK. 1990. Trees of Georgia and adjacent states. Portland, OR:Timber Press, 292 p.

Little EL Jr. 1979. Checklist of United States trees (native and naturalized). Agric. Handbk. 541. Washington, DC: USDA Forest Service. 375 p.

McCann LP. 1942. Development of the pistillate flower and structure of the fruit of tung (Aleurites fordii). Journal of Agricultural Research 65: 361–378

Potter GF, Crane HL. 1951. Tung production. Farm. Bull. 2031. Washington, DC: USDA. 41 p.

Vines RA. 1960. Trees, shrubs and woody vines of the Southwest, Austin: University of Texas Press. 1104 p.

Caprifoliaceae—Honeysuckle family

Viburnum L.

viburnum

Franklin T. Bonner, John D. Gill, and Franz L. Pogge

Dr. Bonner is a scientist emeritus at the USDA Forest Service's Southern Research Station, Mississippi State, Mississippi; Dr. Gill and Mr. Pogge retired from the USDA Forest Service's Northeastern Forest Experiment Station

Growth habit, occurrence, and use. Among the 135 or so viburnum species, 12 that are either native to North America or have been introduced are discussed here (table 1). All 12 species are deciduous shrubs or small trees. Their characteristics place the viburnums among the most important genera for wildlife food and habitat and environmental forestry purposes. The attractive foliage, showy flowers, and fruits of viburnums have ensured their widespread use as ornamental plants as well. The fruits of most species are

eaten by white-tailed deer (*Odocoileus virginianus*), rabbits (*Sylvilagus floridanus*), chipmunks (*Tamias striatus*), squirrels (*Sciurus* spp.), mice (*Reithrodontomys* spp.), skunks (*Mephitis mephitis*), ruffed grouse (*Bonasa umbellus*), ringnecked pheasants (*Phasianus colchicus*), turkeys (*Meleagris gallopavo*), and many species of songbirds. The twigs, bark, and leaves are eaten by deer, moose (*Alces americana*), rabbits, and beaver (*Castor canadensis*) (Martin and others 1951). The fruits of hobblebush, nannyberry, blackhaw, and

| Scientific name & synonym(s) | Common name(s) | Occurrence | | |
|--|---|--|--|--|
| V. acerifolium L. | mapleleaf viburnum, dock-mackie, mapleleaf arrowwood, & Texas possum-haw | Minnesota to Quebec, S to Florida | | |
| V. dentatum L. V. pubescens (Ait.) Pursh | southern arrowwood, roughish arrowwood, arrowwood viburnum | Massachusetts, S to Florida & E Texas | | |
| V. lantana L. | wayfaringtree, wristwood, wayfaringtree virbunum | Native of Europe & W Asia; introduced from Connecticut to Ontario | | |
| V. Iantanoides Michx. V. alnifolium Marsh. V. grandifolium Ait. | hobblebush , hobblebush viburnum, moosewood, tangle legs, witch-hobble | Prince Edward Island to Michigan, S to Tennessee & Georgia | | |
| V. lentago L. | nannyberry, blackhaw, sheepberry, sweet viburnum | Quebec to Saskatchewan, S to Missouri, Virginia, & New Jersey | | |
| V. nudum var. nudum L. V. cassinoides L. | possumhaw, swamphaw | Coastal Plain, from Connecticut to Florida & Texas; N to Arkansas & Kentucky | | |
| V. nudum var. cassinoides (L.) Torr. & Gray | witherod viburnum, wild-raisin, witherod | Newfoundland to Manitoba, S to Indiana, Maryland, & mtns of Alabama | | |
| V. opulus L V. opulus var. amerieanum Ait. V. trilobum Marsh. | European cranberrybush, cranberrybush, Guelder rose, highbush-cranberry | Native of Europe; escaped from cultivation in N US & Canada | | |
| V. prunifolium L. | blackhaw, stagbush, sweethaw | Connecticut to Michigan, S to Arkansas & South Carolina | | |
| V. rafinesquianum J. A. Schultes V. affine Bush ex Schneid. V. affine var. hypomalacum Blake | downy arrowwood, Rafinesque viburnum | Manitoba to Quebec, S to Arkansas & Kentucky | | |
| V. recognitum Fern. | smooth arrowwood, arrowwood | New Brunswick to Ontario, S to Ohio & South Carolina | | |
| V. rufidulum Raf. | rusty blackhaw, southern blackhaw, bluehaw, blackhaw, southern nannyberry | Virginia to Kansas, S to E Texas & N Florida | | |

European cranberrybush are eaten by humans also (Gill and Pogge 1974). Medicinal uses have been found for fruits of European cranberrybush, blackhaw, hobblebush, and rusty blackhaw (Gould 1966; Krochmal and others 1969; Vines 1960). Most species prefer moist, well-drained soils, but drier soils are suitable for some, notably blackhaw, mapleleaf viburnum, and witherod viburnum. Soil texture and pH requirements are less critical than in most other genera; hobblebush, mapleleaf viburnum, and nannyberry are particularly tolerant of acidic soil (Rollins 1970; Spinner and Ostrum 1945). Most species are also shade tolerant, particularly hobblebush, mapleleaf viburnum, and the 3 arrowwoods (Gould 1966; Hottes 1939). The species that more typically thrive in the open or in partial shade include blackhaw, European cranberrybush, nannyberry, and witherod viburnum.

Flowering and fruiting. The small white, or sometimes pinkish, flowers are arranged in flattened, rounded, or convex cymes (figure 1). Flowers are typically perfect, but the marginal blossoms in hobblebush and European cranberrybush are sterile. In some cultivated varieties of European cranberrybush, all flowers may be sterile (Rollins 1970). Flowering and fruit ripening dates are mostly in May–June and September–October, respectively, but vary among species and localities (table 2). Pollination is primarily by

insects (Miliczky and Osgood 1979). The fruit is a 1-seeded drupe 6 to 15 mm in length, with soft pulp and a thin stone (figures 2, 3, and 4). As viburnum drupes mature, their

Figure 1—*Viburnum lentago*, nannyberry: cluster of fruits (a compound cyme) typical of the genus.



| Species | Location | Flowering | Fruit ripening | Seed dispersal |
|---------------------|---------------|-----------|----------------|----------------|
| V. acerifolium | Midrange | May-Aug | July–Oct | Fall |
| • | West Virginia | | Late Oct | Nov-Dec |
| | South | Apr–May | Late July | Fall-Spring |
| V. dentatum | Midrange | May–June | Sept-Oct | to Dec |
| | Extremes | June-Aug | July–Nov | to Feb |
| V. lantana | Midrange | May-June | Aug-Sept | Sept–Feb |
| V. lantanoides | Midrange | May–June | Aug-Sept | Fall |
| | West Virginia | | Late Sept | Oct-Nov |
| | New York | May | Aug–Sept | Aug-Oct |
| V. lentago | Midrange | May–June | Sept-Oct | Oct-May |
| · · | Extremes | Apr–June | Mid July | Fall-Spring |
| V. nudum var. nudum | South | Apr–June | Sept-Oct | _ ' " |
| V. nudum var. | Midrange | June_July | Sept–Oct | Oct-Nov |
| cassinoides | Extremes | May–July | July–Oct | _ |
| V. opulus | Midrange | May-June | Aug-Sept | Mar-May |
| · | Extremes | May-July | Sept-Oct | Oct-May |
| V. prunifolium | Midrange | Apr-May | Sept–Oct | to Mar |
| , . | Extremes | Apr–June | July–Aug | Oct–Apr |
| V. rafinesquianum | Midrange | June–July | Sept-Oct | Oct |
| • | Extremes | May-June | July–Sept | _ |
| V. recognitum | North | May–June | Aug-Sept | to Dec |
| • | South | Apr–May | July-Aug | to Feb |
| V. rufidulum | South | Mar-Apr | Sept-Oct | Dec |
| | North | May–June | <u>—</u> : | _ |

Sources: Brown and Kirkman (1990), Donoghue (1980), Gill and Pogge (1974)

Figure 2—*Viburnum*, viburnum: single fruits (drupes) of *V. nudum* var. *cassinoides*, witherod viburnum (**top left**); *V. lentago*, nannyberry (**top right**), *V. rafinesquianum*, downy arrowwood (**bottom left**); and *V. opulus*, cranberrybush (**bottom right**).



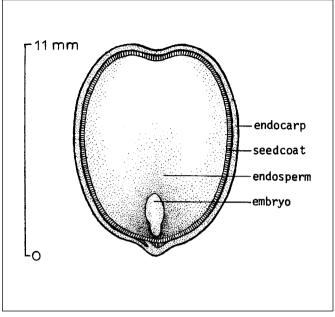


Figure 3—*Viburnum*, viburnum: cleaned seeds (stones) of (**top left to right**) *V. acerifolium*, mapleleaf viburnum; *V. lantanoides*, hobblebush; *V. nudum var. cassinoides*, witherod viburnum; *V. dentatum*, southern arrowwood; *V. lantana*, wayfaringtree; and (**bottom left to right**) *V. lentago*, nannyberry; *V. rafinesquianum*, downy arrowwood; *V. recognitum*, smooth arrowwood; *V. opulus*, European cranberrybush.



skins change in color from green to red to dark blue or black when fully ripe (Fernald 1950; Vines 1960). This color change is a reliable index of fruit maturity for most members of the genus in North America. The drupes of European cranberrybush, however, remain orange to scarlet when fully ripe (Fernald 1950). Age of viburnums at first fruiting varies among species, from 2 to 3 years up to 8 to 10 years (table 3). Production is usually meager in early

Figure 4—*Viburnum lentago*, nannyberry: longitudinal sections through a stone.



fruiting years, but most species produce fruit nearly every year. Species such as mapleleaf viburnum and hobblebush that grow in deep shade seldom produce large crops (Gould 1966). Much of the wildlife-habitat and ornamental value in viburnums is due to persistence of their fruits through winter (table 2). Dispersal is accomplished by animals or gravity.

Collection, extraction, and storage. The drupes may be hand-picked when their color indicates full physiological maturity (dark blue or black). After collection, care must be taken to prevent overheating as with all fleshy drupes. If whole drupes are to be sown, they should be spread out to dry before storage. If seeds are to be extracted, drying should be minimized to prevent toughening of the drupe coats. Extraction is recommended because there are good indications that cleaned seeds show higher levels of germination (Smith 1952). Extraction can be easily accomplished by maceration with water. Because good seeds should sink in water, the pulp can be floated off. An alternative method is to wash the pulp through screens with hoses. The seeds should then be dried for storage. Viburnum seeds are orthodox in storage behavior. Viability of air-dried seeds was maintained for 10 years by storage in a sealed container at 1 to 4 °C (Heit 1967). Whole fruits can be stored similarly (Chadwick 1935; Giersbach 1937). Average seed weight data are listed in table 4. Soundness in seed lots of several species has ranged from 90 to 96% (Gill and Pogge 1974).

Germination. Seeds of most viburnum species are difficult to germinate. The only official testing recommendation for any viburnum is to use tetrazolium staining (ISTA

Table 3—*Viburnum*, viburnum: growth habit, height, seed-bearing age, and seedcrop frequency **Years** between large Height at Year first Seed-bearing maturity (m) **Growth habit Species** cultivated seedcrops age (yrs) 2 V. acerifolium Erect shrub 1736 2-3 1 5 V. dentatum Erect shrub 1736 3-4 V. lantana Shrub or tree 5 V. lantanoides Erect or trailing shrub 3 1820 3 or 4 V. lentago 10 8 Shrub of tree 1761 V. nudum var. nudum Shrub or tree 1.8 V. nudum var. cassinoides Erect shrub 3 1761 Τ 3-5 V. opulus Erect shrub 4 V. brunifolium Shrub or tree 5 1727 8-10 Τ V. rafinesquianum Shrub 2 1830 V. recognitum Erect shrub 3 5-6 V. rufidulum 3.5 Shrub or tree Source: Gill and Pogge (1974).

| | | | | Cleaned seed | s/weight | | |
|---------------------------|----------------|----------|---------------|---------------|----------|---------|---------|
| | Dried 1 | ruits/wt | Rai | nge | Av | erage | |
| Species | Λkg | /b | Лeg | /b | /kg | /b | Samples |
| V. acerifolium | 10,600 | 4,800 | 24,050–36,600 | 10,900–16,600 | 28,000 | 13,100 | 5 |
| V. dentatum | _ | _ | 32,200-71,900 | 14,600-32,600 | 45,000 | 20,400 | 6 |
| V. lantana | _ | _ | 9,250-29,100 | 4,200-13,200 | 19,200 | 8,700 | 2 |
| V. lantanoides | 16,700 | 7,580 | _ | _ | 25,350 | 11,500 | - 11 |
| V. lentago | 4,850 | 2,200 | 4,850-27,350 | 2,200-12,400 | 13,000 | 5,900 | 21 |
| V. nudum var. cassinoides | 6,600 | 3,000 | 55,100-63,950 | 25,000-29,000 | 60,850 | 27,6003 | |
| V. opulus | 12,100 | 5,500 | 20,700-39,250 | 9,400-17,800 | 30,000 | 13,600 | 12 |
| V. prunifolium | _ | _ | 8,800-13,230 | 4,000-6,000 | 10,600 | 4,800 | 5 |
| V. rufidulum | 5,200 | 2,360 | · · · · — | · · · · · — | · — | · — | |

1993). Most species have an apparent embryo dormancy and some have impermeable seedcoats as well (Gill and Pogge 1974). Dormancy in seeds of southern species is more readily overcome than in seeds of northern species. Seeds of the more northern forms need warm stratification for development of the radicle, followed by cold stratification to break dormancy in the epicotyl (shoot). European cranberrybush germinated 97% after 14 weeks of alternating temperatures between 20 and 2 °C (Fedec and Knowles 1973). For this reason, seeds of northern species seldom germinate naturally until the second spring after they ripen. In contrast, seeds of some southern viburnums usually complete natural germination in the first spring after seedfall. They ordinarily do not exhibit epicotyl dormancy and do not require cold stratification. Among the 12 species discussed here, only possumhaw and southern arrowwood from the southern part of its range

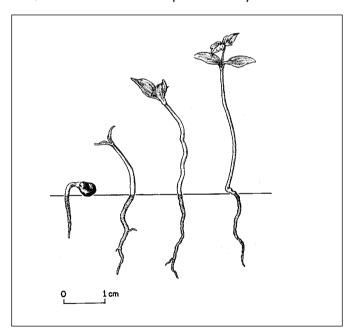
may not need cold stratification (table 5 and figure 5) (Barton 1951; Giersbach 1937). Scarification of seeds has not improved germination (Barton 1958). Germination tests of stratified seeds have been made in sand or soil, but modern procedures would use moist paper blotters. The commonly suggested temperatures are alternating from 20 °C (night) to 30 °C (day) (table 5), but European cranberrybush is reported to germinate well at a constant 20 °C (Fedec and Knowles 1973).

Nursery practice. The warm-cold stratification sequence (table 5) can be accomplished in nurserybeds. Seeds or intact drupes can be sown in the spring, to allow a full summer for root development (figure 6). The ensuing winter temperatures will provide the cold stratification needed to break epicotyl dormancy. The principal advantage of this method, compared to stratification in flats or trays, is

| | Stratification tr | reatments (days) | | | | |
|---------------------------|-------------------|------------------|----------------|------------------------|---------|--|
| | Warm period* | Cold period† | Germination | Germination percentage | | |
| | (first stage) | (second stage) | test duration‡ | Avg (%) | Samples | |
| V. acerifolium | 180–510 | 60–120 | 60+ | 32 | 5 | |
| V. dentatum§ | 0 | 0 | 60 | _ | _ | |
| V. lantanoides | 150 | 75 | 100 | 43 | 3 | |
| V. lentago | 150-270 | 60–120 | 120 | 51 | 3 | |
| V. nudum var. cassinoides | 60 | 90 | 120 | 67 | 2 | |
| V. opulus | 60–90 | 30–60 | 60 | 60 | 3+ | |
| V. prunifolium | 150-270 | 30–60 | 60+ | 75 | 2 | |
| V. rafinesquianum | 360-510 | 60–120 | _ | _ | _ | |
| V. recognitum | 360-510 | 75 | 60+ | 69 | 2 | |
| V. rufidulum | 180-360 | 0 | _ | _ | _ | |

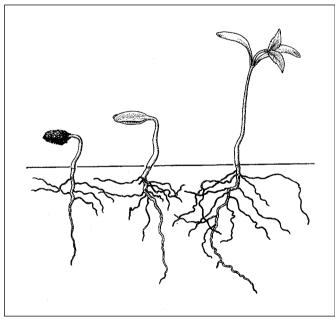
Sources: Gill and Pogge (1974), Vines (1960).

Figure 5—*Viburnum dentatum*, southern arrowwood: seedling development at 1, 2, 11, and 29 days after germination; roots and shoots develop concurrently.



that seeds need not be handled after their roots emerge during the warm stratification period (Rollins 1970). Seeds of species with more shallow dormancy can be sown in the fall shortly after collection and extraction. For the several species that may be handled in this manner, the latest sowing dates for optimum seedling percentages in the ensuing year are listed in table 6. Sowing done somewhat earlier than these dates gave nearly as good results, but sowing at later dates reduced germination percentages.

Figure 6—*Viburnum lentago*, nannyberry: seedling development from stratified seed—root development during warm stratification (about 150 days) (**left**); very little development during ensuing cold stratification (about 120 days) for breaking epicotyl dormancy (**middle**); subsequent development at germinating temperatures (**right**).



The seeds may be broadcast on prepared seedbeds and mulched with sawdust (Rollins 1970). Alternatively, seeds can be sown in drills 20 to 30 cm (8 to 12 in) apart, covered with 12 mm ($^{1}/_{2}$ in) of soil, and mulched with straw (Gill and Pogge 1974). Straw mulch must be removed once germination begins, otherwise there is risk of loss due to damp-

^{*} Seeds in a moist medium were exposed to diurnally alternating temperatures of 30/20 °C or 30/10 °C, but a constant 20 °C was equally effective for most species (Barton 1958).

[†] Seeds and medium were exposed to constant temperature of 5 or 10 °C. Temperatures of 1 to 6 °C are preferred now for cold stratification.

[‡] At temperatures alternating diurnally from 30 (day) to 20 °C (night).

[§] Seeds were collected in Texas; temperature was not critical for germination (Giersbach 1937).

Table 6—*Viburnum*, viburnum: latest allowable dates for sowing in nurserybeds and seedling percentages obtained in the following year

| | Latest allowable | | |
|----------|--|--|---|
| Location | sowing date* | Seedling %† | |
| New York | May I | 55 | |
| Ohio | Oct 21 | 90 | |
| Ohio | Oct 7 | 75 | |
| New York | July I | 87 | |
| New York | May I | 26 | |
| New York | May I | 32 | |
| | New York Ohio Ohio New York New York | Locationsowing date*New YorkMay IOhioOct 2 IOhioOct 7New YorkJuly INew YorkMay I | Location sowing date* Seedling %† New York May I 55 Ohio Oct 2I 90 Ohio Oct 7 75 New York July I 87 New York May I 26 |

Sources: Giersbach (1937), Smith (1952).

* Sowing dates later than those listed resulted in reduced seedling percentages.

† Number of seedlings in a nurserybed at time of lifting expressed as a percentage of the number of viable seeds sown.

ing-off fungi. The recommended seedbed density for several viburnums is 215/m² (20/ft²) (Edminster 1947). Seedlings of some species may require shade for best development, although this depends on location and species. The most likely candidates for shading are the arrowwoods, hobble-

bush (Gould 1966), and mapleleaf viburnum. Seedlings should be ready for outplanting as 1+0 or 2+0 stock. A variety of techniques exist for rooting viburnum species by softwood cuttings, hardwood cuttings, or layering (Dirr and Heuser 1987).

References

- Barton LV. 1951. A note on the germination of *Viburnum* seeds. University of Washington Arboretum Bulletin 14: 13–14, 27.
- Barton LV. 1958. Germination and seedling production of species of Viburnum. Proceedings of the International Plant Propagators' Society 8: 1–5
- Brown CL, Kirkman LK. 1990. Trees of Georgia and adjacent states. Portland, OR:Timber Press. 292 p.
- Chadwick LC. 1935. Practices in propagation by seeds: stratification treatment for many species of woody plants described in fourth article of series. American Nurseryman 62: 3–9.
- Dirr MA, Heuser CW Jr. 1987. The reference manual of woody plant propagation: from seeds to tissue culture. Athens, GA: Varsity Press. 239 p.
- Donoghue M. 1980. Flowering times in *Viburnum*. Arnoldia 40: 2–22. Edminster FC. 1947. The ruffed grouse: its life story, ecology and manage-
- ment. New York: Macmillan. 385 p.

 Fedec P, Knowles RH. 1973. Afterripening and germination of seeds of
- American highbush cranberry (*Viburnum trilobum*). Canadian Journal of Botany 51: 1761–1764.
- Fernald ML. 1950. Gray's manual of botany. 8th ed. New York: American Book Co. 1632 p.
- Giersbach J. 1937. Germination and seedling production of species of Viburnum. Contributions of the Boyce Thompson Institute 9: 79–90.
- Gill JD, Pogge FL. 1974. Viburnum L., viburnum. In: Schopmeyer CS, tech. coord. Seeds of woody plants in the United States. Agric. Handbk. 450. Washington, DC: USDA Forest Service: 844–850.
- Gould WP. 1966. The ecology of *Viburnum alnifolium* Marsh [PhD thesis]. Syracuse: State University of New York, College of Forestry. 246 p.

- Halls LK. 1973. Flowering and fruiting of southern browse species. Res. Pap. SO-90. New Orleans: USDA Forest Service, Southern Forest Experiment Station. 10 p.
- Heit CE. 1967. Propagation from seed: 11. Storage of deciduous tree and shrub seeds. American Nurseryman 126: 12–13, 86–94.
- Hottes AC. 1939. The book of shrubs. New York: DeLa Mare Co. 435 p. ISTA [International Seed Testing Association]. 1993. International rules for seed testing: rules 1993. Seed Science and Technology 21 (Suppl.):
- Krochmal A, Walters RS, Doughty RM. 1969. A guide to medicinal plants of Appalachia. Res. Pap. NE-138. Upper Darby, PA: USDA Forest Service, Northeast Forest Experiment Station. 291 p.
- Little EL Jr. 1979. Checklist of United States trees (native and naturalized). Agric. Handbk. 541. Washington, DC: USDA Forest Service. 375 p.
- Martin AC, Zim HS, Nelson AL. 1951. American wildlife and plants: a guide to wildlife food habits. New York: Dover: 500 p.
- Miliczky ER, Osgood EA. 1979. Insects visiting bloom of withe-rod Viburnum cassanoides L. in the Orono, Maine, area. Entomological News 90(3): 131–134.
- Rollins JA. 1970. Viburnums [unpublished document]. Amherst: University of Massachusetts, Department of Botany. 21 p.
- Smith BC. 1952. Nursery research at Ohio State. American Nurseryman 95: 15, 94–96.
- Spinner GP, Ostrum GF, 1945. First fruiting of woody food plants in Connecticut. Journal of Wildlife Management 9: 79.
- Vines RA. 1960. Trees, shrubs and woody vines of the Southwest. Austin: University of Texas Press. I 104 p.

Verbenaceae—Verbena family

Vitex agnus-castus L.

lilac chastetree

John C. Zasada and C. S. Schopmeyer

Dr. Zasada retired from the USDA Forest Service's North Central Research Station; Dr. Schopmeyer (deceased) retired from the USDA Forest Service's National Office, Washington, DC

Other common names. chaste-tree, monks'-pepper tree, hemptree (Bailey 1949).

Growth habit, occurrence, and use. The genus *Vitex* occurs in both hemispheres in the tropical and subtropical zones. About 380 taxa have been described (Bredenkamp and Botha 1993). Lilac chastetree, a deciduous, strongly aromatic shrub or small tree, is one of the few species in the genus that is native to the temperate zones, but it is not native to North America (Bailey 1949). It has, however, naturalized in much of the southeastern United States.

In Washington on the west side of the Cascades, it attains a height of 1.8 m, increasing in more southerly latitudes to a height of 7.7 m in the low desert of southern California (Williamson 1967). Multiple stems support a broad spreading form, but shade trees with a single stem can be developed by pruning (Williamson 1967).

In the eastern United States, the species is hardy as far north as New York (USDA Hardiness Zone 6), but marginally so; it performs better further south, in USDA Hardiness Zones 8-9 (LHBH 1076; Dirr 1990; Moldenke 1968). This species is less hardy than negundo chastetree (Vitex negundo L.), which is also planted as an ornamental (Dirr 1990) and has been cultivated as an ornamental in southern Europe, the Middle East, India, and Brazil (Moldenke 1968). Lilac chastetree was introduced as an ornamental into the United States in 1570 (Rehder 1940). The species has value in shelterbelt plantings (Engstrom and Stoeckeler 1941).

Since the days of Dioscorides in the first century AD, seeds of this species have been noted for their ability to subdue sexual urges in men, hence the name "chastetree" (Moldenke 1968; Polunin and Huxley 1966). This property was recognized as being useful to celibates and this in turn led to the name "monks'-peppertree." However, these properties are questioned today. There is evidence that phytomedicines from the chastetree are useful in the treatment of menstrual disorders in women (Bohnert and Hahn 1990). Because of the aromatic pungency of fresh seeds, however,

some people have considered the seeds as having aphrodisiac properties.

Other species (for example, negundo chastetree) are used in tropical and subtropical regions for biomass and fuelwood production because of their rapid growth, ability to coppice, and tolerance of a wide range of site conditions (Verma and Misra 1989).

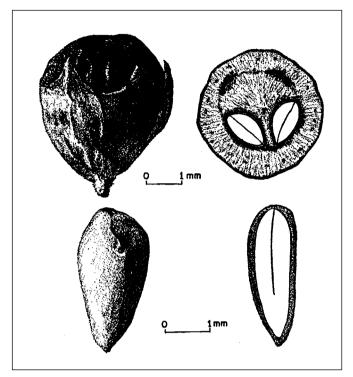
Varieties. Typical plants of the species have lavender flowers, but several other varieties have been cultivated in the United States (Rehder 1940; Dirr 1990). White chastetree, var. alba West., has white flowers. Hardy lilac chastetree, var. latifolia (Mill.) Loud., is characterized by broader leaflets and greater cold-hardiness. In addition, a form with pink flowers, f. rosea Rehder, has been propagated (Dirr 1990; Rehder 1940).

Flowering and fruiting. The fragrant flowers occur in dense spikes about 2.8 cm long; they bloom during the late summer and autumn in the United States (Bailey 1949). In Europe, flowering occurs from June to September (Moldenke 1968; Polunin and Huxley 1966). According to Dirr (1990), the plants will continue to flower as long as new growth is occurring; removing old flowers (deadheading) can prolong flowering.

The pungent fruits are small drupes about 3 to 4 mm in diameter that ripen in late summer and fall (Schopmeyer 1974). Good seedcrops occur almost every year (Engstrom and Stoeckeler 1941). Each drupe contains a rounded 4celled stone about 3 mm long that is brownish to purplebrown and frequently partially covered with a lighter colored membranous cap. Each stone may contain from 1 to 4 seeds (figure 1) (Schopmeyer 1974).

Collection of fruits; extraction and storage of seeds. The fruits may be gathered in late summer or early fall by picking them from the shrubs by hand or by flailing or stripping them onto canvas or plastic sheets. Seeds can be removed by running the fruits dry through a macerator and fanning to remove impurities (Engstrom and Stoeckeler 1941). Seed weight per fruit weight is about 34 kg of

Figure 1—*Vitex agnus-castus*, lilac chastetree: fruit (**top left**) and transverse section through 2 seeds within a fruit (**top right**); cleaned seed (**bottom left**) and longitudinal section through a seed, with embryo taking up entire seed cavity (**bottom right**)



cleaned seed/45 kg of ripe fruit (75 lb/100 lb). Number of cleaned seeds varied from 74,800 to 130,000/kg (34,000 to 59,000/lb) in 4 samples (Schopmeyer 1974). Purity in 2 samples was 80%, and average soundness in 4 samples was 55%. In one test, seeds stored in moist sand and peat at 5 °C or 1 year showed no loss of viability (Schopmeyer 1974).

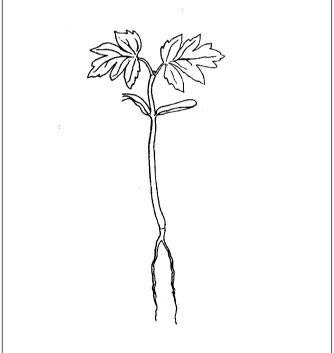
Germination. Seeds germinate readily without pretreatment (Dirr and Heuser 1987). However, stored seeds may exhibit dormancy that can be overcome by stratification in moist sand and peat for 90 days at about 5 °C. Germination tests should be made in sand flats for 40 days at 21 °C (night) to 30 °C (day) (Schopmeyer 1974). Germinative energy of stratified seeds was 18 to 60% in 10 to 22 days (3 tests). Germinative capacity of untreated seeds

was 0.4% in 71 days (1 test); with stratified seeds, 20 to 72% (3 tests) (Schopmeyer 1974).

In another test, fresh seeds collected in January in southern California were sown without treatment in February in a greenhouse in Iowa. Germination was completed (percentage not stated) by April 20 when seedlings were 2 inches tall (King 1932). Germination is epigeal (King 1932) (figure 2).

Nursery practice. Stratified seeds of lilac chastetree should be sown in the spring and covered with 6 mm ($^{1}/_{4}$ in) of soil. On the average, about 16% of the viable seeds sown produce usable 2+0 seedlings (Engstrom and Stoeckeler 1941). Lilac chastetree can be readily propagated by greenwood cuttings collected before flowering, by hardwood cuttings in the fall, and layering (LHBH 1976; Dirr and Heuser 1987).

Figure 2—Vitex agnus-castus, lilac chastetree: seedling showing cotyledons and first leaves (from drawing by King 1932, used in 1948 edition).



References

- Bailey LH. 1949. Manual of cultivated plants most commonly grown in the continental United States and Canada, New York: Macmillan, 1116 p.
 Bohnert KJ, Hahn G. 1990. Phytotherapy in gynecology and obstetrics: Vitex
- agnus-castua. Acta Medica Émperica 9: 494-502.
- Bredenkamp CL, Botha DJ. 1993. A synopsis of the genus Vitex L. (Verbenaceae) in South Africa. South African Journal of Botany 59(6): 611-622.
- Dirr MA, 1990. Manual of woody landscape plants: their identification, ornamental characteristics, culture, propagation and uses. Champaign, IL: Stipes Publishing Co. 1007 p.

 Dirr MA, Heuser Jr. 1987. The reference manual of woody plant propaga-
- tion: from seed to tissue culture. Athens, GA: Varsity Press. 239 p.
- Engstrom HE, Stoeckeler JH. 1941. Nursery practice for trees and shrubs suitable for planting on the prairie-plains. Misc. Pub. 434. Washington, DC: USDA Forest Service. 159 p.
- King CM. 1932. Germination studies of woody plants with notes on some buried seeds. Proceedings of the Iowa Academy of Science 39: 65-76.

- LHBH [Liberty Hyde Bailey Hortorium], 1976. Hortus third: a concise dictionary of plants cultivated in the United States and Canada. New York: Macmillan: 1161-1162.
- Moldenke HN. 1968. Additional notes on the genus Vitex. 7. Phytologia 16(6): 487–502.
- Polunin H. 1966. Flowers of the Mediterranean: 154–155 [quoted by Moldenke 1968].
- Rehder A. 1940. Manual of cultivated trees and shrubs hardy in North America, New York: Macmillan, 996 p.
- Schopmeyer CS. 1974. Vitex agnus-castus L., lilac chastetree. In: Schopmeyer CS, tech. coord. Seeds of woody plants in the United States. Agric. Handbk. 450. Washington, DC: USDA Forest Service: 851-852.
- Verma SC, Misra PN. 1989. Biomass and energy production in coppice stands of Vitex negundo L, in high density plantations on marginal lands. Biomass 19: 189–194.
- Williamson JF. 1967. Sunset western garden book, Menlo Park, CA: Lane Magazine and Book Co. 448 p..

Vitaceae—Grape family

Vitis labrusca L.

fox grape

Franklin T. Bonner

Dr. Bonner is a scientist emeritus at the USDA Forest Service's Southern Research Station Mississippi State, Mississippi

Other common names. northern fox grape, plum grape, northern muscadine, swamp grape, wild vine.

Growth habit, occurrence, and use. Fox grape—

Vitis labrusca L.—a deciduous, woody vine, grows naturally from New England to Illinois and south to Georgia and infrequently, Arkansas (Vines 1960). It may climb on trees to a height of 12 m. Fox grape hybridizes readily with other Vitis species, and it has been the most important grape in the development of North American viticulture (Vines 1960), notably the 'Concord' varieties (Cawthon and Morris 1982). The fruits are important as food for many birds and mammals.

Flowering and fruiting. The dioecious flowers are both borne in short panicles, 5 to 10 cm long, in May or June. The fruit clusters usually have fewer than 20 globose berries, 8 to 25 mm in diameter. The berries mature in August to October and drop singly. Mature berries are brownish purple to dull black and contain 2 to 6 brownish, angled seeds that are 5 to 8 mm long (Vines 1960) (figures 1 and 2). Seed maturity is indicated by a dark brown seedcoat (Cawthon and Morris 1982).

Collection, extraction, and storage of seeds. Ripe berries can be stripped from the vines by hand or shaken onto canvas sheets. The seeds can be extracted by placing the berries in screen bags with 1.4-mm openings (approximately 14-mesh) and directing a solid stream of water at about 181 kg (400 lb) of pressure onto them. This removes the skins and pulp, most of which will be washed through the screen. The remaining fragments can be washed off in a pail of water. Seeds can also be extracted by running berries through a macerator or hammermill with water and washing the pulp away (Bonner and Crossley 1974). Six samples of fox grape seeds ranged from 32,900 to 34,000/kg (14,920 to

Figure I—Vitis labrusca, fox grape: seed.

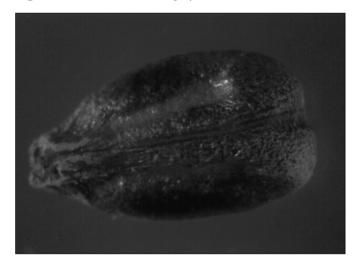
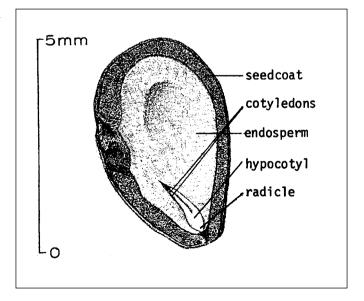


Figure 2 — *Vitis labrusca*, fox grape: longitudinal section through a seed.



15,430/lb) at a moisture content of 10%; the average was 34,600 seeds (15,070/lb). No storage data are available for fox grape, but other Vitis species have been stored successfully at low moisture contents at 5 °C in sealed containers (Bonner and Crossley 1974; Vories 1981). These results suggest that fox grape seeds are orthodox in storage behavior and can be stored successfully for at least several years.

Pregermination treatments. Fox grape seeds exhibit dormancy that can be overcome by moist stratification at 2 to 5 °C for several months. There are no specific data for

fox grape, but a similar wild species—riverbank grape, V. vulpina L.—requires 90 days of stratification for germination testing (AOSA 1993) and up to 4 months has been recommended for spring planting in nurseries (Vories 1981). Soaking stratified seeds in solutions of nutrients or growth substances for 12 hours before sowing has also been reported as helpful in Europe (Simonov 1963).

Nursery practice. Seedlings rarely run true to type; hence, propagation by cuttings is common (Vines 1960).

References

- AOSA [Association of Official Seed Analysts]. 1993. Rules for testing seeds. Journal of Seed Technology 16(3): 1-113
- Bonner FT, Crossley JA. 1974. Vitis labrusca L., fox grape. In: Schopmeyer CS, tech. coord. Seeds of woody plants in the United States. Agric. Handbk. 450. Washington, DC: USDA Forest Service: 853-854.
- Cawthon DL, Morris JR. 1982. Relationship of seed number and maturity to berry development, fruit maturation, hormonal changes, and uneven ripening of 'Concord' (Vitis labrusca L.) grapes. Journal of the American Society for Horticultural Science 107: 1097-1104.
- Simonov IN, 1963. [The influence of micro-elements and growth substances on seed germination and seedling growth of vines.] Venodelie I Venogradarstvo 23(4): 35–37 [Horticultural Abstracts 34(518); 1964].
- Vines RA. 1960. Trees, shrubs, and woody vines of the Southwest. Austin: University of Texas Press. 1104 p.
- Vories KC. 1981. Growing Colorado plants from seed: a state of the art. Gen. Tech. Rep. INT-103. Ogden, UT: USDA Forest Service, Intermountain Forest and Range Experiment Station, 80 p.

Arecaceae—Palm family

Washingtonia filifera (L. Linden) H. Wendl.

California washingtonia

Stanley L. Krugman

Dr. Krugman retired from the World Bank and from the USDA Forest Service's National Office, Washington, DC

Synonyms. Washingtonia filamentosa (Frenzi) Kuntze, Neowashingtonia filimentosa (Frenzi) Sudworth.

Other common names. California Washington-palm, desert-palm, California fan-palm, California-palm.

Growth habit, occurrence, and use. The California washingtonia—the only palm native to California—is the largest of the native palms in the United States (Bomhard 1950). Its sturdy, massive, cylindrical trunk grows to a height of 18 to 23 m and tapers very gradually from a diameter of 51 to 91 cm at the base to slightly less at the top. It has a broad open crown with as many as 50 fan-shaped, much-folded leaves with petioles as long as 1.5 m. Dead leaves may remain on the trunk for many years, forming a dense, thatch-like shroud or skirt about the trunk down to within a few feet of the ground (Sudworth 1908). This species is native to rocky streambeds and edges of other sources of water bordering the Colorado Desert in southeastern California and in Yuma County, Arizona, and northern Baja California, Mexico (Bomhard 1950). It is now widely planted in southern California, Arizona, Texas, and along the Gulf Coast for ornamental and environmental forestry purposes along roads or in small stands.

Geographic races. Studies employing electrophoretic techniques suggest that the current populations in southern California are either relicts or recent recolonizations from seed dispersal from a refugium population in Baja California, Mexico (McClenaghan and Beauchamp 1986).

Flowering and fruiting. In August, small but showy clusters of white, vase-shaped flowers are borne, enclosed initially by a spathe (Jepsen 1910). The mature flower stalk may average 3.7 m in length and extend almost horizontally in the crown (Bomhard 1950). The flowers are perfect and occur annually in great abundance once the tree reaches reproductive maturity. The calyx is tubular and the corolla is funnel-shaped, with the stamens inserted in its tube (Jepsen 1910).

The fruit and seeds mature during December and January. The ripe fruit is a spherical or elongated black berry about 10 to 13 mm long, with thin flesh surrounding a single hemispherical seed (DeMason 1988; Jepsen 1910; Sudworth 1908). The seeds are pale chestnut in color and measure about 6 to 8 mm long by 3 mm thick (figure 1); there are about 2,300 to 2,700 seeds/kg (1,040 to 1,225/lb) (Sudworth 1908). They are flattened somewhat on the ventral side (figure 2). The lance-shaped embryo is located on the round side of the seed near the raphe (DeMason 1988). There is a large cotyledon, an epicotyl, a small root apex, a horny endosperm, and a thin seedcoat (DeMason 1988; Jepsen 1910). The seeds are mature at the time of fruit drop.

Extraction and storage of seeds. The fleshy covering on the seeds should by removed in a macerator. The cleaned seeds then may be stored or sown immediately. Seeds should not be permitted to dry out (DeLeon 1958). Seeds of this species have been stored successfully in sealed containers at 5 °C for up to 6 years (Quick 1968), but long-term storage is not recommended.

Figure I—Washingtonia filifera, California washingtonia: seed.

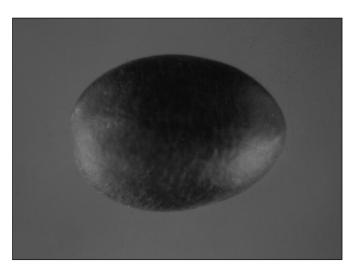
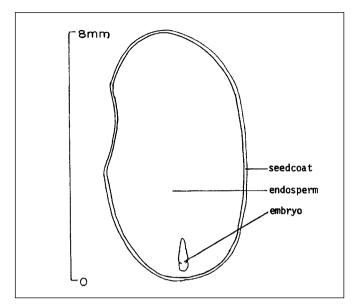


Figure 2—Washingtonia filifera, California washingtonia: longitudinal section through the embryo of a seed.



Germination and nursery practice. Fresh seeds with no treatment before sowing have germinated between 80 and 100% in 4 to 15 weeks (Emery 1969; McCurrach 1960). Seeds stored as long as 5 years also germinated well (87%) without a pretreatment. However, the time to reach maximum germination was reduced when stored seeds were stratified at 5 °C for 12 weeks before sowing (Quick 1968). Fresh or stratified seeds can be sown directly in a welldrained seedbed outdoors or in flats or other containers. Many growers prefer to sow the seed in a mixture of peat moss and sand or in just sand. Depth of cover has been 6 to 13 mm ($\frac{1}{4}$ to $\frac{1}{2}$ in), or a depth equivalent to the thickness of the seed (McCurrach 1960). Bottom heat for the containers has been recommended to speed germination and is also recommended during periods when cold nights can occur (Loomis 1950; Muirhead 1961). It should be noted that there is an allelopathic potential of the dry fruit of this species. Substances that inhibit germination were found in the pericarp (Khan 1982).

Germination is hypogeal (Tomlinson 1960). When a seed germinates, the shoot grows but the seed remains underground. With the appearance of an elongated second leaf, seedlings should be transplanted to individual containers containing soil mix enriched with leaf mold (Muirhead 1961). The transplants should be grown in partial shade to prevent excessive drying of the seedlings. During the subsequent growing period, the seedlings should be acclimated to heat by gradually removing the shade.

References

Bomhard ML, 1950. Palm trees in the United States. Agric. Info. Bull. 22. Washington, DC: USDA. 26 p.

DeLeon NJ. 1958. Viability of palm seeds. Principes 2: 96–98.

DeMason DA, 1988. Embyro structure and storage reserves histochemistry in the palm Washingtonia filifera. American Journal of Botany 75(3): 330-337.

Emery D. 1969. Correspondence. Santa Barbara, CA: Santa Barbara Botanic Garden.

Jepson WL, 1910. The silva of California. Volume 2. Berkeley: University of California Press. 283 p.

Khan MI, 1982. Allelopathic potential of dry fruits of Washingtonia filifera: inhibition of seed germination. Physiologia Plantarum 54(3): 323–328. Loomis HF, 1950. The preparation and germination of palm seeds.

Principes 2: 98-102.

McClenghan LR Jr, Beauchamp AC. 1986. Low genic differentiation among isolated population of the California fan palm (Washingtonia filifera). Evolution 40(2): 315-322.

McCurrach JC, 1960. Palms of the world. New York: Harper, 290 p. Muirhead D. 1961. Palms. Globe, AZ: Dale Stuart King. 140 p.

Quick CR. 1968. Correspondence. Berkeley, CA: USDA Forest Service, Pacific Southwest Forest and Range Experiment Station.

Sudworth GB. 1908. Forest trees of the Pacific slope. Washington, DC: USDA Forest Service. 441 p.

Tomlison PB. 1960. Essays on the morphology of palms: I. Germination and the seedlings. Principes 4: 56-61.

Agavaceae—Century-plant family

Yucca L.

yucca

Robert R. Alexander, Floyd W. Pond, and Jane E. Rodgers

Mr. Alexander and Mr. Pond retired from the USDA Forest Service's Rocky Mountain Forest and Range Experimental Station; Ms. Rodgers is at the Point Reyes National Seashore, Point Reyes, California

Growth habit and occurrence. There are about 30 species of yucca native to North America and the West Indies. Although most of these long-lived, evergreen plants grow in the arid southwestern United States and on Mexican tablelands, vuccas are found up to 2,400 m in elevation in the mountains of Colorado (Arnott 1962; Webber 1953). Four western species are considered here (table 1). Great Plains yucca is a small acaulescent shrub 1 to 2 m tall, with narrow, swordshaped, spine-tipped, upright leaves 6 to 12 mm wide. Soaptree yucca is a medium to large caulescent shrub up to 9 m tall, with similar but wider (5 cm) and longer leaves (Arnott 1962; McKelvey 1947; Webber 1953). Tree-like in form, Joshua tree can exceed trunk lengths of over 3 m, with pseudodichotomous branching and long dark green leaves (Cornett 1991). Extensive stands of this sturdy tree can be found scattered throughout the Mojave Desert. The most common yucca in desert areas is Mohave yucca, a shrub or tree-like yucca reaching 1 to 5 m in height with rosettes at its tips (Jaeger 1940).

Natural reproduction by seed is limited because of low rainfall (McKelvey 1947; Webber 1953). Most new plants sprout from underground rhizomes. Early growth of seedlings is very slow, and they often retain their succulent juvenile leaves for a year (Webber 1953). Soaptree yucca seedlings observed over a period of time on the Jornada Experimental Range in New Mexico averaged only about 20

cm high when 16 years old (Campbell and Keller 1932). At Joshua Tree National Park, it has been observed that Joshua tree and Mohave yucca grow 10 to 15 cm in their first year and roughly 2.5 cm annually thereafter (CALR 1995).

Uses. Yuccas are an important resource for Native Americans in the Southwest and Mexico. The buds, flowers, and legumes can be eaten raw, roasted, or boiled. The flower stalks of soaptree yucca can also be roasted like mescal. Rope, mats, sandals, baskets, and burlap cloth have been made from the fibers of the leaves. The roots of soaptree yucca, known as *amole*, have saponifying properties and have been used as a soap and as a laxative (Kearney 1969; Webber 1953). Bean and Saubel (1972) report that as a soap plant, Mohave yucca (the roots are called hunuvat by the Cahuilla) is one of the most famous in the Southwest. The inflorescent shoots of capsular yuccas are highly palatable to livestock and wildlife, and soaptree yucca has been used as an emergency ration for livestock during periods of drought. The chopped stems, when mixed with feed concentrates such as cottonseed meal, are palatable and nourishing (Kearney 1969; Webber 1953). Around the turn of the century, Joshua tree saw brief but unsuccessful commercial use as paper pulp and surgical splints (McKelvey 1938). These species have been cultivated occasionally as ornamentals; other species not covered here are commonly used horticulturally.

| Scientific name & synonym(s) | Common name(s) | Occurrence | | |
|--|---|---|--|--|
| Y. brevifolia Engelm. | Joshua tree, tree yucca | Mojave Desert to SW Utah & W Arizona | | |
| Y. elata (Engelm.) Engelm. | soaptree yucca, palmilla, | SW Texas, NW to central New Mexico & | | |
| Y. radiosa (Engelm.) Trel. | soapweed, Spanish-bayonet | W central Arizona; Iron & Washington Cos., Utah | | |
| Y. glauca Nutt. Y. angustifolia Pursh | Great Plains yucca, beargrass, soapweed, Spanish-bayonet | Texas N through Rocky Mtns & Great Plains to Montana & North Dakota | | |
| Y. schidigera Roezl ex Ortgies | Mojave yucca, Spanish-dagger | S Mojave Desert, NW Sonoran Desert to Nevada, Arizona, & N Baja California | | |

Flowering and fruiting. The greenish to creamy white flowers are perfect. They appear on terminal panicles from mid-May to mid-July (table 2). Under favorable environmental conditions, plants begin bearing flowers when about 5 to 6 years old. Soaptree yucca bears about 75 to 200 flowers per stalk, but only about 30% of these produce fruits (Campbell and Keller 1932). The fruit is a dehiscent capsule containing 120 to 150 flat, ovoid, black seeds (Campbell and Keller 1932; Ellis 1913). Capsules ripen from mid-July to late September (table 2). Seeds (figures 1 and 2) are wind disseminated in September and October.

Yucca pollination seldom occurs without the aid of females of 2 moth species—the yucca moth, *Pronuba yuccasella* (Riley), and *Prodoxus quinquepunctellus* (Chambers). These moths gather the pollen, place it in the stigmatic tube, and lay their eggs. The larvae feed exclusively on the maturing seeds but usually consume only a small (20%) portion (Bailey 1962; Ellis 1913; McKelvey 1947; Webber 1953).

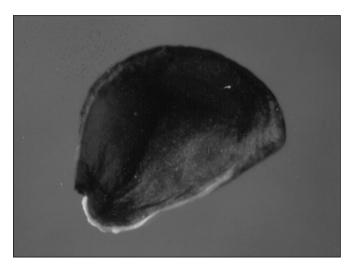
Collection of fruits. Because the capsules are dehiscent, fruits should be collected just before or at the time the capsules open. They may be picked by hand or stripped from the plants onto canvas (Alexander and Pond 1974).

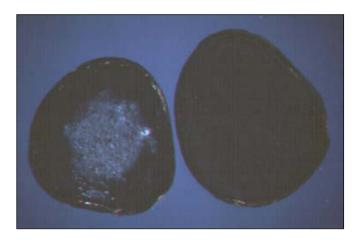
Extraction and storage of seeds. Seeds are easily extracted from dry capsules by hand if the sample is small (Alexander and Pond 1974). With larger samples, dry capsules should be run through a tumbler, revolving box, or drum with screen sides that permit the seeds to fall out. Chaff and other debris can then be winnowed or screened out. Cleaned seeds average 50,000/kg (22,680/lb) for soaptree and Great Plains yuccas (Arnott 1962) and 9,250/kg (4,200/lb) for Joshua tree and Mohave yucca. Seeds have been satisfactorily stored dry at room temperatures, so although no storage tests have been done, the seeds are obviously orthodox in storage behavior.

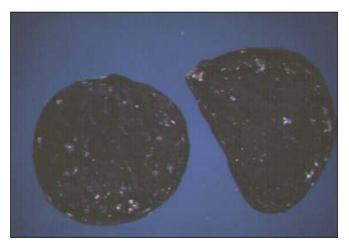
Pregermination treatments. Pretreatment is apparently not needed for successful germination (Arnott 1962), but there is evidence that yuccas exhibit some degree of hardseededness (Webber 1953). The germination period can be reduced by soaking seeds in water for 24 hours at room temperatures or by mechanically scarifying or removing the hard seedcoat at the hilum end.

Germination tests. Germination tests for soaptree and Great Plains yuccas have been run at temperatures between 28 and 32 °C, with soaked seeds placed between the folds of moist cotton. The germinative energy of both species after 4 days varied from 45 to 98% (72 samples), with the majority of the samples tested ranging from 80 to 90% (Webber 1953). Tests have also been run in flats in a greenhouse with untreated seeds. Germination after 20 days was 96% for soaptree yucca and 80% for Great Plains yucca (Arnott

Figure I—Yucca, yucca: seeds of Y. elata, soaptree (**top**); Y. brevifolia, Joshua tree (**center**); Y. schidigera, Mojave yucca (**bottom**).





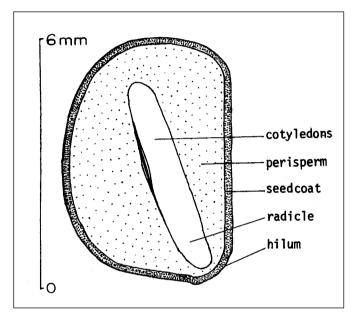


1962). After 5 months, however, only 20% of the Great Plains yucca seeds sown had produced living seedlings, whereas all the soaptree yucca germinants were still alive.

Germination tests of Joshua tree seeds found maximum germination at 20 to 25 °C and inhibition at 10 to 15 °C

| Species | Location | Flowering | Fruit ripening | Seed dispersal |
|---------------|--------------------------------|--------------------|-----------------|----------------|
| Y. brevifolia | _ | Mar I-Apr I | July I-Aug I | _ |
| . elata | S Arizona, New Mexico, & Texas | May 15–July 15 | Aug I–late Sept | Sept-Oct |
| Y. glauca | E Colorado | May 15-June 30 | July-Aug | Sept |
| Y. schidigera | _ | Late Mar-early May | Aug-Sept | |

Figure 2—Yucca elata, soaptree yucca: longitudinal section through the embryo of a seed.



(McCleary and Wagner 1973). Seeds do not require scarification for germination (CALR 1995; Went 1948). Kay and

others (1977) found that germination remained around 90% for sealed seeds in 3 environments (room temperature, 4 °C, and -15 °C) even after 35 months in storage. Germination treatments are similar for Mohave yucca (CALR 1995).

Nursery practice and seedling care. Most plants in botanical gardens or landscape plantings have been either 2- to 3-year-old wildings transplanted from the field or vegetative propagules. Joshua Tree National Park has successfully transplanted older Mohave yucca and Joshua tree specimens (CALR 1995). A few individuals and private nurseries have raised vucca plants from seeds. Good germination was obtained by soaking seeds in water at room temperature for at least 24 hours before sowing in the spring. Germination usually begins in 1 to 2 weeks but may continue for 2 to 3 years. Seedlings should be mulched the first winter if there is danger of frost. Seedlings should be ready for outplanting the second year (Hester 1933; Webber 1953). Yucca seedlings are foraged upon by mule deer (Odocoileus hemionus), rabbits (Sylvilagus spp.), woodrats (Neotoma spp.), and ground squirrels (*Citellus* spp.) (Cornett 1991).

References

Alexander RR, Pond FW. 1974. Yucca, yucca. In: Schopmeyer CS, tech. coord. Seed of woody plants in the United States. Agric. Handbk. 450. Washington, DC: USDA Forest Service: 857–858.

Arnott, H. 1962. The seed, germination, and seedlings of *Yucca*. Pub. Bot. 35(1). Berkeley: University of California Press. 164 p.

Bailey LH. 1947. Standard encyclopedia of horticulture. 2nd ed. New York: Macmillan: 3529–3530.

Bean LJ, Saubel KS. 1972. Temalpakh (from the earth): Cahuilla Indian knowledge and usage of plants. Morongo Indian Reservation, CA: Malki Museum Press. 225 p.

Campbell RS, Keller JG. 1932. Growth and reproduction of *Yucca elata*. Ecology 13(4): 364–375.

CALR [Center for Arid Lands Restoration]. 1995. Data filed 1989–1995. Twentynine Palms, CA: National Park Service, Joshua Tree National Park. Cornett JW. 1991. The Joshua tree. Nat. Sci. Pub. 1-91. Palm Springs, CA: Palm Springs Desert Museum.

Ellis MM. 1913. Seed production of *Yucca glauca*. Botanical Gazette 56: 72–78.

Hester W. 1933. Yucca from seed. Flower Grower 20(9): 405.

Jaeger EC. 1940. Desert wildflowers. Stanford, CA: Stanford University Press. 322 p.Kay BL, Brown CR, Graves WL. 1977. Joshua tree. Mojave Reveg. Notes. 16.

Kay BL, Brown CR, Graves WL. 1977. Joshua tree. Mojave Reveg. Notes. 16 Davis: University of California, Agronomy and Range Science.

Kearney, TH, Peebles RH. 1969. Arizona flora. 2nd ed. Berkeley: University of California Press: 185–188.

Little EL Jr. 1979. Checklist of United States trees (native and naturalized). Agric. Handbk. 541. Washington, DC: USDA Forest Service. 375 p.

McKelvey SD. 1937. Yuccas of the southwestern United States: Part 1. Jamaica Plains, MA: Arnold Arboretum of Harvard University. 150 p.

McKélvey SD. 1947. Yuccas of the southwestern United States: Part 2. Jamaica Plains, MA: Arnold Arboretum of Harvard University. 192 p.

McKleary JA, Wagner KA. 1973. Comparative germination and early growth studies of six species of the genus *Yucca*. American Midland Naturalist 90: 503–508.

Webber JM. 1953. Yuccas of the Southwest. Agric. Monogr. 17. Washington, DC: USDA Forest Service. 97 p.

Went FW. 1948. Ecology of desert plants: 2.The effect of rain and temperature on germination and growth. Ecology 30: 1–13.

Zamiaceae—Sago-palm family

Zamia pumila L.

coontie

W. Gary Johnson

Mr. Johnson retired from the USDA Forest Service's National Seed Laboratory

Synonyms. Zamia angustifolia Jacq., Z. debilis Ait., Z. floridana A. DC., Z. integrifolia Ait., Z. latifoliolata Preneloup, Z. media Jacq., Z. portoricensis Urban, Z. silvicola Small, and Z. umbrosa Small.

Other common names. Florida arrowroot, sago [palm] cycad, comptie, Seminole-bread.

Growth habit, occurrence, and use. Coontie is a cycad (a low, palm-like plant) with the trunk underground or extending a short distance above ground. It is native to Georgia, Florida, and the West Indies and is found in pine—oak woodlands and scrub, and on hammocks and shell mounds. About 30 *Zamia* species are native to the American tropics and subtropics. *Zamia* classification in Florida has long been the subject of controversy. Traditionally, several species have been recognized, but many botanists now believe that all *Zamia* taxa in Florida belong to a single species (FNAEC 1993).

The taproot gradually contracts, pulling the plant downward, leaving only the upper part of the stem above soil level. Coontie fixes nitrogen in upward-growing branching roots that terminate in nodules with cyanobacteria (Dehgan 1995). Coontie lacks lateral buds and thus has no true lateral branches. However, branching sometimes does occur, by division of the terminal bud (Dehgan 1995). The leaves are pinnately compound with dichotomously branched parallel veins. The seeds remain attached to the seedlings for 2 or more years after germination. The cotyledons never emerge from the seed (Dehgan 1995).

Coontie was once common to locally abundant but is now considered endangered in Florida. The starchy stems of coontie, after water-leaching to remove a poisonous glycoside, were eaten by the native people and early settlers (FNAEC 1993; Witte 1977). It is considered a good candidate for local landscaping (Witte 1977).

Flowering and fruiting. Coontie is a cycad, a conebearing gymnosperm, with male and female cones appearing on different plants. The male cones are cylindrical, 5 to 16

cm long, and often clustered 2 to 5 per plant. The female cones are elongate-ovoid, up to 5 to 19 cm long (LHBH 1976; FNAEC 1993). The period of receptivity and maturation of seed is December to March (FNAEC 1993). Insects (usually beetles or weevils) pollinate coontie. Good seed set is helped by hand-pollination (Dehgan 1995).

Collection of cones, extraction, and storage. seeds are produced per cone scale. The seeds are drupe-like, bright orange, 1.5 to 2 cm long (FNAEC 1993). The seeds may be collected from dehiscing cones in the winter (January in Gainesville, Florida). The pulpy flesh should be partially dried by spreading out the seeds to air-dry for about a month. Then, the pulp should be removed and the seeds should be washed, scrubbed, and air-dried (Witte 1977). Another method involves soaking the seeds 24 hours in water, then putting the seeds with moist sand in a widemouth jar and using a variable-speed drill with an attached long-stemmed wire brush to remove the fleshy seed coat (sarcotesta) without damaging the stony layer (sclerotesta) (Dehgan and Johnson 1983). Seeds stored for 1 year at 5 °C germinated as well as or better than fresh seeds (Witte 1977).

Pregermination treatments and germination tests.

The fleshy seedcoats contain a growth inhibitor; the stony layer is up to 2 mm thick and is impermeable to water; and the embryo is partially dormant (Dehgan and Johnson 1983). Germination often takes 6 to 12 months. Removal of the fleshy seedcoat and scarification of the stony layer by cutting or cracking resulted in germination of 80 to 100% in 1 week (Smith 1978). Soaking seeds in sulfuric acid for 1 hour followed by 48 hours in gibberellic acid yielded a 92% germination in 6 weeks with intermittent mist (Dehgan 1996). Seeds average 340/kg (154/lb).

Nursery practice and seedling care. Cycads need well-drained soil with a pH of 6.5. The best growth occurs with a combination of slow-release fertilizer and monthly application of 300 ppm 20:20:20 N-P-K liquid fertilizer.

Seedlings should be provided with micronutrients applied once or twice per year or fertilizers that contain micronutrients should be used (Dehgan 1996). For prevention of root rot, the soil should not be allowed to remain wet longer than 1 to 2 days. The only major insect problems are with magnolia scale (*Neolecanium cornuparvum* (Thro)) and mealy-

bugs (*Pseudococcus* spp.) (Dehgan 1996). Root-pruning helps to develop branched roots. The roots should be clipped where they join the stem, the cut surface dipped in indole butyric acid (IBA), and the plants misted for 2 weeks (Dehgan 1996).

References

- Dehgan B. 1995. The few, the proud, the cycads. American Nurseryman 182(12): 74–87.
- Dehgan B. 1996. Permian permanence. American Nurseryman 183(2): 66–81.
- Dehgan B, Johnson CR. 1983. Improved seed germination of Zamia floridana (sensu lato) with H₂SO₄ and GA₃. Scientia Horticulturae 19: 357–361.
- FNAEC [Flora of North America Editorial Committee]. 1993. Zamiaceae. In:The flora of North America north of Mexico. Volume 2, Pteridophytes and gymnosperms. New York: Oxford University Press: 347–349.
- LHBH [Liberty Hyde Bailey Hortorium]. 1976. Hortus third: a concise dictionary of plants cultivated in the United States and Canada. New York: Macmillan: 1180.
- Smith GS. 1978. Seed scarification to speed germination of ornamental cycads (*Zamia* spp.). HortScience 13(4): 436–438.
- Witte TW. 1977. Storage and germination of Zamia seed. Proceedings of the Florida State Horticultural Society 90: 89–91.

Rutaceae—Rue family

Zanthoxylum L.

prickly-ash

Franklin T. Bonner

Dr. Bonner is a scientist emeritus at the USDA Forest Service's Southern Research Station, Mississippi State, Mississippi

Growth habit and use. Most of the prickly-ashes— Zanthoxylum spp.—are large shrubs or small trees. The 3 species considered here are listed in table 1. In some areas they provide food and cover for wildlife. Their deciduous foliage is very aromatic, and the bark and fruit were once used for medicinal purposes, both as home remedies and in the drug industry (Vines 1960). The wood of *espino rubial* is used for boxes, pallets, local construction, and some furniture (Francis 1991).

Flowering and fruiting. The greenish white dioecious flowers are borne in inconspicuous axillary cymes on common prickly-ash and in large terminal cymes 5 to 15 cm in length on Hercules-club and espino rubial (figure 1) (Sargent 1965; Francis 1991). Phenological data are summarized in table 2. Prickly-ash fruits are globose, single-seeded capsules 5 to 6 mm in diameter. During ripening, they turn from green to reddish brown. At maturity, the round, black, shiny seeds hang from the capsules (figures 1–3).

Collection, extraction, and storage. Seeds may be stripped from clusters of mature capsules by hand as the capsules open, or entire clusters of unopened capsules may be picked when they turn reddish brown. Unopened capsules will discharge their seeds with gentle flailing after several days of air-drying. Seeds can be separated from capsule


fragments by screening or winnowing (table 3). There are no storage test data known for this genus, but the seeds are probably orthodox in storage behavior. They can be dried to 10% moisture content without loss of viability, and seeds of common prickly-ash showed practically no loss in germinability after 25 months of storage in sealed containers at 5 °C (Bonner 1974).

Figure 1—*Zanthoxylum clava-herculis*, Hercules-club: cluster of mature fruits.



| Scientific name | Common name(s) | Occurrence | Height at maturity (m) |
|----------------------------|---|--|------------------------|
| Z. americanum Mill. | common prickly-ash, toothache-tree, northern prickly-ash | Quebec to North Dakota, S to Oklahoma & Georgia | 8 |
| Z. clava-herculis L. | Hercules-club , toothache- tree, southern prickly-ash, tingle-tongue, pepperbark | Oklahoma & Virginia, S to Florida & Texas | 9–15 |
| Z. martinicense (Lam.) DC. | espino rubial, pino macho, ayúa, yellow hercules, bosú | Greater & Lesser Antilles, Trinidad & Tobago, E Venezuela | 20–25 |

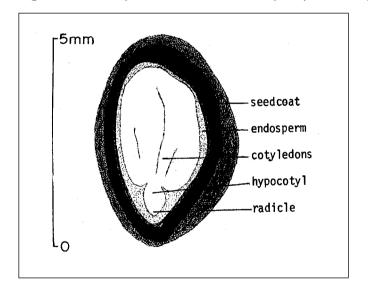
Figure 2—*Zanthoxylum clava-herculis*, Hercules-club: single carpel and seed.




Germination. Seeds of common prickly-ash and Hercules-club exhibit strong dormancy, apparently imposed by the seedcoat. Scarification with concentrated sulfuric acid for 2 hours at about 21 °C has given fair results for Hercules-club, and stratification in moist sand for 120 days at 5 °C has helped germination of common prickly-ash (Bonner 1974). Germination of treated seeds of both species has been tested at diurnally alternating temperatures of 20 to 30 °C. (table 4). Seeds of espino rubial may have a similar dormancy, but there are no conclusive data. Untreated seeds sown in Puerto Rico produced only 5% germination (Francis 1991).

| pecies | Flowering | Fruit ripening |
|------------------|-----------|----------------|
| . americanum | Apr–May | June-Aug |
| . clava-herculis | Apr–June | July-Sept |
| martinicense | Apr–May* | Aug-Sept |

Figure 3—Zanthoxylum americanum, common prickly-ash: longitudinal section of a seed (left) and seeds (right).





| | | Seed | | Cleaned seed | ls/weight | | |
|-------------------|-------------|----------|---------------|---------------|-----------|--------|---------|
| | Place | moisture | Ra | nge | Aver | age | |
| Species collected | collected | ed (%) | /kg | /b | Лeg | /b | Samples |
| Z. americanum | Minnesota | _ | 48,100–72,590 | 21,800–32,900 | 56,490 | 25,600 | 3 |
| Z. clava-herculis | Mississippi | 10 | 33,100-37,050 | 15,000-16,800 | 35,000 | 15,900 | 2 |
| Z. martinicense | Puerto Rico | _ | _ | _ | 75,000 | 34,020 | |

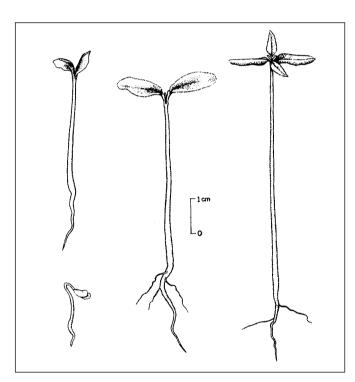
 Table 4—Zanthoxylum, prickly-ash:
 germination test conditions and results

| | | | Germina | tion test | conditions | | Germi | ination | | |
|-------------------|--------------------------------|----------------|--------------|-----------|------------|------|-------|---------|-----------|-------------|
| | Pregerm- ination | Daily light | | Tem | p (°C) | | ra | ate | Ge Avg | rmination 9 |
| Species | treatment | (hr) | Medium | Day | Night | Days | (%) | Days | (%) | Samples |
| Z. americanum | Stratified* | 24 | Sand | 30 | 20 | 60 | 20 | 20 | 24 | ı |
| Z. clava-herculis | H ₂ SO ₄ | 8 | Blotterpaper | 30 | 20 | 45 | 29 | 19 | 31 | 3 |

Source: Bonner (1974).

* In moist sand at 5 $^{\circ}$ C for 120 days.

Figure 4—Zanthoxylum americanum, common prickly-ash: seedling development at I (left bottom), 3 (left top), 13, and 18 days after



Nursery practice. Until more effective pregermination treatments are developed, fall sowing of untreated seed immediately after collection is recommended. Germination is epigeous (figure 4). Vegetative propagation from root cuttings and suckers is also possible (Dirr and Heuser 1987).

References

Bailey LH. 1949. Manual of cultivated plants most commonly grown in the continental United States and Canada. Rev. ed. New York: Macmillan.

1116 p.
Bonner FT. 1974. Zanthoxylum L., prickly-ash. In: Schopmeyer CS, tech. coord. Seeds of woody plants in the United States. Agric. Handbk. 450. Washington, DC: USDA Forest Service: 859-861.

Dirr MA, Heuser CW Jr. 1987. The reference manual of woody plant propagation: from seed to tissue culture. Athens, GA: Varsity Press. 239 p.

Francis JK. 1991. Zanthoxylum martinecense (Lam.) DC., espino rubial. SO-ITF-SM-42. New Orleans: USDA Forest Service, Southern Forest Experiment Station. 5 p.

Little EL Jr. 1979. Checklist of United States trees (native and naturalized). Agric, Handbk, 541, Washington, DC: USDA Forest Service, 375 p.
Sargent CS, 1965. Manual of the trees of North America, New York: Dover.

934 p. Vines RA. 1960. Trees, shrubs, and woody vines of the Southwest. Austin: University of Texas Press, 1104 p.

Rhamnaceae—Buckthorn family

Ziziphus P. Mill.

jujube

Franklin T. Bonner

Dr. Bonner is a scientist emeritus at the USDA Forest Service's Southern Research Station Mississippi State, Mississippi

Growth habit and occurrence. There are about 100 species of this genus, which is composed of trees, shrubs, and lianas found chiefly in the tropical and subtropical regions of the world (Johnston 1963). There are 7 species native to the United States and Mexico, but none of them are of economic importance (Lyrene 1979). However, 2 exotic species, which are small deciduous trees, have been planted in this country for fruit production, wildlife food, and watershed protection (table 1). Common jujube— Ziziphus jujuba Mill.—the most commonly planted species, may grow to heights of 15 m at maturity (Vines 1960). This species has been cultivated for about 4,000 years in China and grown in this country for over 150 years (Bonner and Rudolf 1974; Lyrene 1979; Mowry and others 1953). Both common jujube and Christ-thorn—Z. spina-christi Willd. are highly valued for fruit production and numerous agroforestry uses in Africa and Asia (Von Carlowitz 1986), where there are many selected cultivars.

Flowering and fruiting. The perfect, yellow flowers of common jujube appear in March to May in the United States, and the reddish-brown fruits mature from July to November. The fruits are globose to slender, fleshy drupes, which turn from green to dark reddish brown at maturity. If left on the tree, the fruits will turn black (Bailey 1939; Vines 1960). Common jujube drupes are oblong and 2.5 to 5 cm in length. They contain a 2-celled and 2-seeded pointed stone that is deeply furrowed, reddish brown to deep gray, oblong, and 2 to 2.5 cm long (figure 1) (Bonner and Rudolf 1974; Mowry and others 1953). Trees bear fruit as early as 1 to 4 years after planting (Lyrene 1979). Good crops are borne annually, and although they are popular for

human consumption in Asia and Europe, the fruits from trees grown in the United States have apparently not been as edible. The crisp flesh of common jujube is whitish in color and has a sweet to subacid taste (Mowry and others 1953; Goor 1955; Vines 1960).

Collection, extraction, and storage. Jujube drupes may be picked by hand or flailed onto canvas sheets in the fall. Stones can be depulped by running them through a macerator with water and floating off the pulp. The cleaned stones are used as seeds. Seed yields are as follows (Goor 1955; Bonner and Rudolf 1974):

Cleaned seeds/weight of drupes— Kg/45 kg (lb/100 lb) 12-16 (25-35) — Cleaned seeds/weight— kg (lb) 1,650 (750) 1,500 (680)

No conclusive storage data are available for this genus, but dry storage at room temperature has been successful for Christ-thorn (Goor 1955). Because these seeds appear to be orthodox, storage at low moisture contents at 5 °C is suggested.

Pregermination treatments. Jujube seeds are moderately dormant and require treatment for prompt germination. Stratification recommendations for common jujube are 60 to 90 days in moist sand at 5 °C (Bonner and Rudolf 1974) or 3 months warm incubation, followed by 3 months cold stratification (Dirr and Heuser 1987). Some growers recommend scarification in sulfuric acid for 2 to 6 hours, followed by stratification at 5 °C for 60 to 90 days (Lyrene 1979). Very

| Scientific name | Common name(s) | Occurrence |
|-------------------------|--|--|
| Z. jujuba Mill. | common jujube, jujube, Chinese date | Native to Asia, Africa, & SE Europe; planted in S US from Florida to California; naturalized along Gulf Coast from Alabama to Louisana |
| Z. spina-christi Willd. | Christ-thorn | Native to arid & semi-aridregions of Africa & W Asia; planted in SW US |

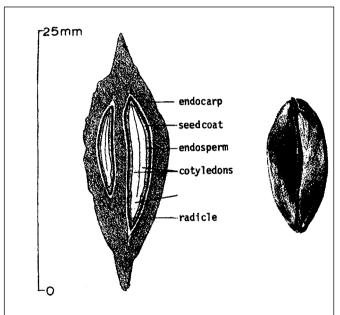
prompt germination was obtained for seeds of Christ-thorn in Israel by soaking them for 2 days in water at 21 to 38 °C. Shorter or longer periods were not as successful (Gindel 1947).

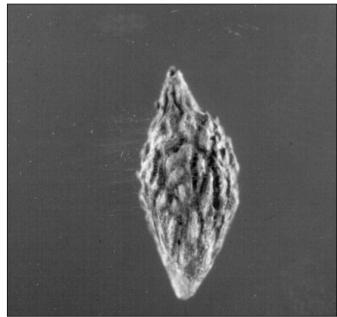
Germination tests. Germination tests with seeds treated as described above are summarized in table 2.

Nursery practice. Untreated stones of common jujube can be sown in drills in the fall; stones stratified for

90 days may be sown in the spring. They should be covered with 2.5 cm (1 in) of soil (Bonner and Rudolf 1974). In Israel, 2 days of water-soaking prior to sowing has been recommended for Christ-thorn (Gindel 1947). Intact drupes may also be sown in the nursery (Goor 1955). Germination is epigeal. Vegetative propagation is possible by root cuttings (Dirr and Heuser 1987).

Figure I—*Ziziphus jujuba*, common jujube: longitudinal section through 2 seeds in a stone (**left**), exterior view of a seed after removal from a stone (**center**), exterior view of a seed (**right**).





| Species | Germination test conditions | | | | Germination rate | | Germination % | |
|------------------|-----------------------------|-----------|-------|------|------------------|------|---------------|---------|
| | Medium | Temp (°C) | | | Amt | | Avg | |
| | | Day | Night | Days | (%) | Days | (%) | Samples |
| Z. jujuba | Sand | 30 | 21 | 50 | _ | _ | 31 | 2 |
| Z. spina-christi | _ | 38 | 38 | 4 | 65 | 2 | 85 | 4 |

References

Bailey LH. 1939. The standard cyclopedia of horticulture. New York: Macmillan. 3639 p.

Bonner FT, Rudolf PO. 1974. Ziziphus Mill., jujube. In: Schopmeyer CS, tech. coord. Agric. Handbk. 450. Seeds of woody plants in the United States. Washington, DC: USDA Forest Service: 862–863.

Dirr MA, Heuser CW Jr. 1987. The reference manual of woody plant propagation: from seed to tissue culture. Athens, GA:Varsity Press. 239 p.

Gindel I. 1947. Ricerche sui semi di specie forestali indigene ed introdotte in Palestina: primi risaltati [in Italian: Research on seeds of forest species indigenous and introduced to Palestine: initial results]. Florence: Instituto Selvicoltura Universita Firenze. 48 p.

Goor AY. 1955. Tree planting practices for arid areas. For. Dev. Pap. 6. Rome: FAO. 126 p.

Johnston MC. 1963. The species of *Ziziphus* indigenous to United States and Mexico. American Journal of Botany 50: 1020–1027.

Lyrene PM. 1979. The jujube tree (Ziziphus jujuba Lam.). Fruit Varieties Journal 33(3): 100–104.

Mowry H, Toy LR, Wolfe HS. 1953. Miscellaneous tropical and sub-tropical Florida fruits. Bull. 156. Gainesville: Florida Agricultural Extension Service. 110 p.

Vines RA. 1960. Trees, shrubs, and woody vines of the Southwest. Austin: University of Texas Press. 1104 p.

Von Carlowitz PG. 1986. Multipurpose tree and shrub seed directory. Nairobi: International Council for Research in Agroforestry. 265 p.

Chenopodiaceae—Goosefoot family

Zuckia brandegei (Gray) Welsh & Stutz ex Welsh

siltbush

Nancy L. Shaw, Rosemary L. Pendleton, and Emerenciana G. Hurd

Dr. Shaw is a research botanist at the USDA Forest Service's Rocky Mountain Research Station, Forestry Sciences Laboratory, Boise, Idaho; Dr. Pendleton is a research ecologist at the USDA Forest Service's Rocky Mountain Research Station, Forestry Sciences Laboratory, Albuquerque, New Mexico; Dr. Hurd retired from the USDA Forest Service's Rocky Mountain Research Station

Other scientific names. Zuckia arizonica Standley, Atriplex brandegei (Gray) Collotzi, Grayia brandegei (Gray).

Other common names. spineless hopsage, applebush, saltbush.

Growth habit, occurrence, and use. Siltbush is an autumn-deciduous shrub or sub-shrub ranging from 0.1 to 0.8 m in height (Goodrich and Neese 1986). Stems of the current year are thornless and erect or ascending, branching from a persistent, woody base. Leaves are gray-scurfy and entire to lobed. Overwintering leaf buds are prominent, axillary, and globose (Welsh and others 1987).

A narrowly distributed edaphic endemic, siltbush is largely restricted to the Colorado River drainage of central and eastern Utah and northeast Arizona, southwest Wyoming, western Colorado, and northwest New Mexico (Smith 1974; Stutz and others 1987; Welsh and others 1987). It grows in isolated monotypic populations on weathered, often saline or seleniferous, fine-textured to sandy substrates in desert shrub to lower juniper communities at elevations from 1,280 to 2,240 m (Goodrich and Neese 1986). Although a poor competitor, siltbush is a stress-tolerant species capable of surviving on sites unfavorable for establishment of other species and enduring long periods of adverse environmental conditions. It is a potential revegetation species for mined lands and other disturbed sites within its native range (Pendleton and others 1996).

Geographic races and hybrids. Type specimens of *Zuckia brandegei* were originally described as *Grayia brandegei* Gray (Gray 1876). Stutz and others (1987) later identified 2 chromosome races. Diploid populations (2X = 18) are small plants with narrow, linear leaves that are mostly restricted to south-central Utah and northeastern Arizona. Tetraploids (4X = 36) are larger plants with large ovate to lanceolate leaves that occur primarily as isolated populations

in northeastern Utah, south-central Wyoming, eastern Colorado, and northwestern New Mexico. Based on distribution patterns and interpopulation differences, Stutz and others (1987) suggested that the larger plants may be autotetraploids of polyphyletic origin and designated them *G. brandegei* A. Gray var. *plummeri* Stutz and Sanderson var. nov. in honor of A. P. Plummer, pioneer shrub scientist.

Welsh (1984) and Welsh and others (1987) transferred *G. brandegei* to the genus *Zuckia*, renaming it *Z. b.* (Gray) Welsh & Stutz ex Welsh var. *brandegei* and reduced *Z. arizonica* Standley, the only species previously in the genus, to *Z. b.* Welsh & Stutz ex Welsh var. *arizonica* (Standley) Welsh. *Z. b.* var. *arizonica* is diploid (Sanderson 2000) and is found in scattered populations from northern Arizona to northeastern Utah (Goodrich and Neese 1986). Dorn (1988) later transferred *G. b.* var. *plummeri* to *Z. b.* var. *plummeri* (Stutz & Sanderson) Dorn. Transfers from *Grayia* to *Zuckia* were made on the basis of fruit morphology, branching pattern, and pubescence type. Goodrich and Neese (1986) concurred with these distinctions but with the reservation that *Grayia* "could logically be expanded to include *Zuckia*."

Naturally occurring hybrids of siltbush with shadscale (*Atriplex confertifolia* (Torr. And Frem.) Wats.) and Castle Valley clover (*A. gardneri* (Moq.) D. Dietr. var. *cuneata* (A. Nels.) Welsh) were reported by Drobnick and Plummer (1966). Blauer and others (1976) obtained viable seeds, but no seedlings, by artificially pollinating pistillate flowers of fourwing saltbush with tetraploid siltbush pollen.

Flowering and fruiting. All siltbush varieties are monoecious and heterodichogamous (Pendleton and others 1988). Plants are protogynous (producing pistillate, then staminate flowers) or protandrous (producing staminate, then pistillate flowers) in about equal numbers. Within each plant, temporal separation of pistillate and staminate phases is nearly complete, generally precluding self-fertilization.

Staminate flowers each consist of 4 or 5 stamens and a 4- or 5-lobed perianth. They develop in clusters of 2 to 5 in bract axils (Goodrich and Neese 1986; Welsh and others 1987). Pistillate flowers are 1 to several in bract axils with each enveloped by 2 united bracts. The bracts are either dorsiventrally flattened and unequally 6-keeled with the seed horizontal (*Z. b.* var. *arizonica*) (figures 1 and 2) or obcompressed and thin-margined with the seed vertical (*Z. b.* var. *bradegei* and *Z. b.* var. *plummeri*) (Goodrich and Neese 1986; Welsh and others 1987) (figures 1 and 2). Plants of all varieties flower in late spring or summer and fruits ripen in mid to late summer or fall (Blauer and others 1976; Pendleton and others 1988) (table 1).

Protogynous plants generally produce more seeds, but protandrous plants may be equally productive in wet years or in years with low seed predation (Pendleton and others 2000). Fruits are dispersed slowly, with some usually remaining dormant on the plant through winter (Blauer and others 1976). Seeds are light yellowish brown at maturity (Hurd and Pendleton 1999) (figure 3). The outer layer of the seedcoat is elastic when imbibed. The embryo is well developed, with pale yellow cotyledons and an elongate, inferior radicle encircling the perisperm (figure 3). Seedling development is epigeal (figure 4).

Collection of fruits and seed extraction and cleaning. Fruits are collected by hand- stripping or beating and airdried. Coarse debris may be removed with an air-screen

Figure I—Zuckia brandegei, siltbush: bracted utricles.



Figure 2—*Zuckia brandegei*, siltbush: utricle (**left**) and seed (**right**)



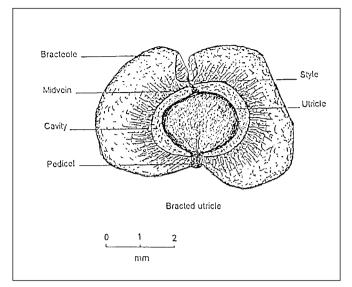
machine or a seed blower, or by screening. Careful rubbing to remove bracts prevents radicle damage. The final product may consist of debracted utricles (Meyer and Pendleton 1990; Pendleton and Meyer 1990) or seeds (figure 3). Weight of bracted utricles and seeds and seed fill data are provided in table 2.

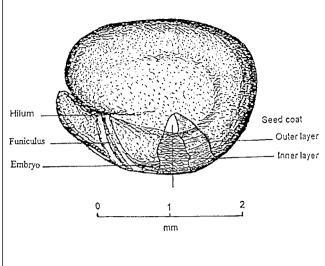
Storage. Germination of seeds incubated at 1 to 3 °C in constant darkness was 87% after 2 years of storage in cloth bags in a warehouse (Stevens and Jorgensen 1994; Stevens and others 1981). Germination from year 2 to year 4 was 88%, dropping to 57% by year 5, 13% by year 7, and 0% after 15 years. Viability of bracted utricles stored in paper bags at room temperature and debracted utricles from the same collection stored in a freezer at – 80 °C was 97% after 7 years as determined by tetrazolium chloride testing (Hurd and Pendleton 1994).

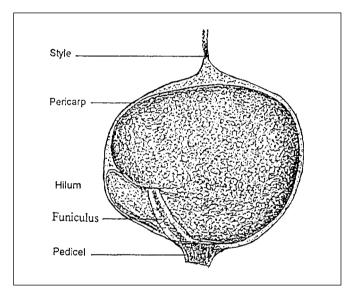
Pregermination treatments. Germination experiments have been conducted with seeds of *Z. b.* var. *brandegei* and *Z. b.* var. *plummeri*. Seeds of warm-winter populations may germinate opportunistically over a wide range of

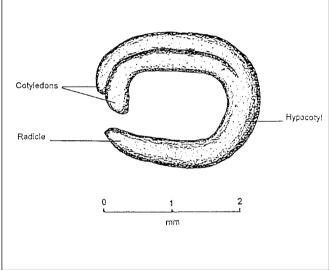
| Species | Location | Flowering | Fruit ripening | Seed dispersal |
|----------------|-------------------|------------------|---------------------|----------------|
| Z. brandegei | Central Utah | Mid-June-mid-Aug | Late Sept–early Oct | Jan or later |
| | Uinta Basin, Utah | May-June | Sept | _ |
| | Sanpete Co., Utah | Mid-May–July | July–late Sept | _ |
| | <u> </u> | _ | Sept 10-Dec 15 | _ |

Figure 3—*Zuckia brandegei*, siltbush: bracted utricle (**top left**), seed (**top right**), utricle (**bottom left**), and embryo (**bottom right**).









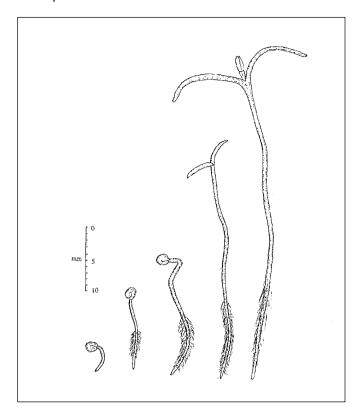
constant temperatures (15 to 30 °C) when water is available (Meyer and Pendleton 1990). Seeds of cold-winter populations are dormant at fall and winter temperatures, germinating in early spring following exposure to overwinter chilling. Germination generally increased with duration of wet prechilling at 1 °C for up to 8 weeks, dry after-ripening for up to 14 months, or removal of bracts (Meyer and Pendleton 1990; Pendleton and Meyer 1990).

Techniques and criteria recommended for characterizing normal seedlings, excising embryos, and testing viability are as described for spiny hopsage (Shaw 1992):

- Normal seedling—Epigeal, with thin, 10- to 15-mm-long hypocotyls; small, narrow cotyledons; short epicotyl; and well-developed root hairs (figure 4).
- Excised embryo—Seeds soaked in water at 28 °C for 12 hours and then drained can have their embryos excised with sharp needles; these embryos germinate rapidly at 15/5 or 15 °C and should be evaluated for presence of normal seedlings.
- Viability—Seeds soaked in water at 28 °C for 12 hours, and then drained can be pierced through the perisperm with a sharp probe or needle, then they are

Average 2 2 Filled seed % Range 9 Seeds (x1,000)/weight 252–349 191–360 9 420-794 ₹ Ø 332 Bracted utricles (x1,000)/weight able 2—Zuckia brandegei, siltbush: fruit and seed characteristics 284 732 Pendleton and others (1988), Plummer and others (1968), Smith (1974) 263-312 372-1,061 \$ brandegei var. arizonica Z. brandegei Species Sources

Figure 4—*Zuckia brandegei*, siltbush: seedling development.



soaked in a 1% 2,3,5-triphenyl tetrazolium chloride solution for 4 to 8 hours at 28 °C; the seedcoat is translucent after soaking, making excision unnecessary for evaluation of staining.

Nursery culture and direct seeding. Because few data are available, recommendations for spiny hopsage (see Grayia, page 567) may be used as guidelines for establishing siltbush from seed. Based on studies conducted in southcentral Utah, Monsen (1996) found that siltbush seedlings develop more rapidly than those of spiny hopsage. Root systems of bareroot stock are much more extensive after 1 growing season. Palatability is low to moderate (Monsen 1996; Stutz 1995). Plants may attract rodents, other small animals, and occasionally deer.

References

Blauer AC, Plummer AP, McArthur ED, Stevens R, Giunta BC. 1976. Characteristics and hybridization of important Intermountain shrubs: 2. Chenopod family. Res. Pap. INT-177. Ogden, UT: USDA Forest Service, Intermountain Forest and Range Experiment Station. 42 p.

Dorn RD. 1988. Vascular plants of Wyoming. Cheyenne, WY: Mountain West Publishing. 340 p.
Drobnick R, Plummer AP. 1966. Progress in browse hybridization in Utah.

Drobnick R, Plummer AP. 1966. Progress in browse hybridization in Utah. Proceedings of the Conference of Western State Game and Fish Commissioners 46: 211–213.

Goodrich S, Neese E. 1986. Uinta Basin flora. Ogden, UT: USDA Forest Service, Intermountain Region, Ashley National Forest and USDI Bureau of Land Management, Vernal District. 320 p.

- Gray A. 1876. *Grayia brandegei*. Proceedings of the American Academy of Arts and Sciences 11: 101–103.
- Hurd EG, Pendleton RL. 1994. Unpublished data (1987–1994). Boise, ID: USDA Forest Service, Rocky Mountain Research Station, Forestry Sciences Laboratory.
- Sciences Laboratory.

 Hurd EG, Pendleton RL. 1999. Unpublished data. Boise, ID: USDA Forest Service, Rocky Mountain Research Station, Forestry Sciences Laboratory.
- Meyer SE, Pendleton RL. 1990. Seed germination biology of spineless hop-sage: between population differences in dormancy and response to temperature. In: McArthur ED, Romney EM, Smith SC, Tueller PT, comps. Proceedings, Symposium on Cheatgrass Invasion, Shrub Die-off, and Other Aspects of Shrub Biology and Management; 1989 April 5–7; Las Vegas, NV. Gen. Tech. Rep. INT-276. Ogden, UT: USDA Forest Service, Intermountain Research Station: 187–292.
- Monsen SB, 1996. Unpublished data. Ephraim: Utah Division of Wildlife Resources.
- Pendleton RI., Meyer SE. 1990. Seed germination biology of spineless hopsage: inhibition by bract leachate. In: McArthur ED, Romney EM, Smith SD, Tueller PT, comps. Proceedings, Symposium on Cheatgrass Invasion, Shrub Die-off, and Other Aspects of Shrub Biology and Management; 1989 April 5–7; Las Vegas, NV. Gen. Tech. Rep. INT-276. Ogden, UT: USDA Forest Service, Intermountain Research Station: 181–186.
- Pendleton RL, McArthur ED, Freeman DC, Blauer AC. 1988. Heterodichogamy in *Grayia brandegei* (Chenopodiaceae): report from a new family. American Journal of Botany 75: 267–274.
- Pendleton RL, Nelson SD, Rodriguez, RL. 1996. Do soil factors determine the distribution of spineless hopsage (*Grayia brandegei*)? In: Barrow JR, McArthur ED, Sosebee RE, Tausch RJ, comps. Proceedings, Symposium on Shrubland Ecosystem Dynamics in a Changing Climate; 1995 May 23–25; Las Cruces, NM. Gen. Tech. Rep. INT-GTR-338, Ogden, UT: USDA Forest Service, Intermountain Research Station: 205–209.

- Pendleton RL, Freeman DC, McArthur ED, Sanderson SC. 2000. Gender specialization in heterodichogamous *Grayia brandegei*. American Journal of Botany 87: 508–516.
- Plummer AP, Christensen DR, Monsen SB. 1968. Restoring big-game range in Utah. Pub. 68-3. Salt Lake City: Utah Division of Fish and Game. 183 p. Sandarron SC 2000. Personal communication Provo LTT LISDA Format.
- Sanderson SC. 2000. Personal communication. Provo, UT: USDA Forest Service, Rocky Mountain Research Station, Shrub Sciences Laboratory. Shaw NJ. 1992. Germination and seedling establishment of spiny hopsage
- Shaw NL. 1992. Germination and seedling establishment of spiny hopsage (*Grayia spinosa* [Hook.] Moq.) [PhD dissertation]. Corvallis: Oregon State University [Dissertation Abstracts 9229768].
- Smith JG. 1974. *Grayia* Hook. & Arn., hopsage. In: Shopmeyer CS, tech. coord. Seeds of woody plants in the United States. Agric. Handbk. 450. Washington, DC: USDA Forest Service: 434–436.
- Stevens R, Jorgensen KR. 1994. Rangeland species germination through 25 and up to 40 years of warehouse storage. In: Monsen SB, Kitchen SG, comps. Proceedings, Ecology and Management of Annual Rangelands; 1992 May 18–22; Boise, ID. Gen.Tech. Rep. INT-GTR-313. Ogden, UT: USDA Forest Service, Intermountain Research Station: 257–265.
- Stevens R, Davis JN, Jorgensen KR. 1981. Viability of seed from thirty-two shrub and forb species through fifteen years of warehouse storage. Great Basin Naturalist 41(3): 274–277.
- Stutz HC. 1995. Personal communication. Provo, UT: Brigham Young University.
- Stutz HC, Sanderson SC, McArthur ED, Chu G. 1987. Chromosome races of *Grayia brandegei* (Chenopodiaceae). Madroño 34: 142–149.
- Welsh SL. 1984. Chenopodiaceae. Great Basin Naturalist 44: 183–209. Welsh SL, Atwood ND, Goodrich S, Higgins LC, eds. 1987. A Utah flora. Great Basin Naturalist Memoirs 9: 1–894.