### Tree Planters' Notes Index for Volume 38 (1987)

#### Subject Index

#### Abies

fraseri. See Fraser fir procera. See Noble fir Alnus rubra. See Red alder Animal damage/control. See also Insect damage/ control deer in Douglas-fir plantations, repellants for 38(3):22-25, Summer 1987 elk in Douglas-fir plantations, repellents for 38(3):22-25, Summer 1987 nutria and baldcypress seedlings 38(3):26-29, Summer 1987 pocket gopher and black cherry, northern red oak 38(4):31-36, Fall 1987 Antitranspirant Cloud Cover 38(4):23-26, Fall 1987 Vapor Gard 38(1):26-30, Winter 1987 Wilt-pruf NCF 38(4):23-26, Fall 1987 X2-1337 38(4):23-26, Fall 1987 Austrian pine bleach surface-sterilized seeds and Fusarium and damping-off 38(3):18-21, Summer 1987 seed germination 38(3):18-21, Summer 1987 Autumn olive germination, stratification/temperature recommendations 38(1):14-17, Winter 1987 seed treatment 38(1):14-17, Winter 1987 Baldcypress nutria control trial 38(3):26-29, Summer 1987 Vexar plastic seedling protector 38(3):26-29, Summer 1987

#### Benomyl

loblolly pine seedlings, cold-stored, effect on 38(4):19-22, Fall 1987 sycamore seedlings, cold-stored, effect on

38(1):26-30, Winter 1987

#### Biomass production

aboveground, of black cottonwood, red alder, *Eucalyptus* 38(4):27-30, Fall 1987

**Birch Quik-Tach Scalper** advantages and disadvantages 38(1):3-5, Winter 1987 **Black cherry** adaptability to northern California and 15-year survival/growth results 38(4):31-36, Fall 1987 competition with grasses, forbs 38(4):31-36, Fall 1987 pocket gopher, deer, sawfly damage 38(4):3136, Fall 1987 Black cottonwood biomass production, aboveground 38(4):27-30, Fall 1987 cutting survival 38(4):27-30, Fall 1987 early height growth 38(4):27-30, Fall 1987 frost tolerance 38(4):27-30, Fall 1987 Black spruce antitranspirants, film-forming, effect on seedlings 38(4):23-26, Fall 1987 plant moisture stress of seedlings 38(4):23-26, Fall 1987 seedlings, outplanted, survival 38(4):23-26, Fall 1987 Black walnut adaptability to northern California and 15-year survival/growth results 38(4):31-36, Fall 1987 soil moisture 38(4):31-36, Fall 1987 Bleach, 40% laundry surface sterilization of seeds 38(3):18-21, Summer 1987 Brown spot benomyl 38(4):19-22, Fall 1987 longleaf pine, effect of seedling size on 38(3):16-17, Summer 1987 Bud dormancy. See Dormancy, bud Carya illinoensis. See Pecan Chemicals. See specific names; Fungicides Chilling. See Seedling storage, cold/frozen Christmas trees. See Fraser fir

Clearwater Yarder test results and recommendations 38(1):6-10, Winter 1987

#### Cloud Cover

on black spruce seedlings 38(4):23-26, Fall 1987 Cold hardiness cold-stored Douglas-fir, lodgepole pine, interior spruce seedlings 38(2):11-15, Spring 1987

*Eucalyptus macarthurii* and *E. viminalis* in Pacific Northwest 38(4):27-30, Fall 1987 method, simple, for evaluating whole plant 38(2):16-18,

Spring 1987

## **Cold storage.** See Seedling storage, cold/frozen **Compost.** See also Soil treatment

sawdust-sludge, effect on 3 conifer species 38(2):22-27, Spring 1987

#### Container-grown seedlings

black spruce 38(4):23-26, Fall 1987 Douglas-fir 38(1):18-21, Winter 1987 Engelmann spruce 38(1):18-21, Winter 1987 Fraser fir 38(2):19-21, Spring 1987 limber pine 38(1):18-21, Winter 1987 lodgepole pine 38(1):18-21, Winter 1987 ponderosa pine 38(1):18-21, Winter 1987 tomato 38(1):24-25, Winter 1987 **Cost.** See Economics

Cuttings. See also Seedling growth/survival black cottonwood, growth/survival 38(4):27-30, Fall 1987

Damping-off seed surface sterilization effects on 4 conifer species 38(3):18-21, Summer 1987
Deer Away 38(3):22-25, Summer 1987
Deer. See also Animal damage/control repellants on Douglas-fir plantations 38(3):2225, Summer 1987
Diseases. See also Fungi, fungal disease brown spot in longleaf pine 38(3):16-17, Summer 1987 *Fusarium* cotyledon blight in ponderosa pine 38(3):18-21, Summer 1987 phytophthora root rot control 38(4):37-39, Fall 1987 Dormancy, bud Douglas-fir 38(2):11-15, Spring 1987 interior spruce 38(2):11-15, Spring 1987 lodgepole pine 38(2):11-15, Spring 1987 Douglas-fir. See also Rocky Mountain Douglas-fir cold storage of seedlings 38(2):11-15, Spring 1987 deer and elk, repellants on Douglas-fir plantations 38(3):22-25, Summer 1987 grafts leader growth 38(4):14-18, Fall 1987 plagiotropism 38(4):14-18, Fall 1987 root stock age effects 38(4):14-18, Fall 1987 nutrient and metal concentrations in compostgrown seedlings 38(2):22-27, Spring 1987 plantation seedlings, effects of deer repellants 38(3):22-25, Summer 1987 seedling growth response to Pisolithus tinctorius inoculation 38(1):18-21, Winter 1987 sawdust-sludge compost 38(2):22-27, Spring 1987 seedling physiology, effect of cold storage 38(2):11-15, Spring 1987 seedlings, cold-stored bud dormancy status 38(2):11-15, Spring 1987 carbohydrate reserves 38(2):11-15, Spring 1987 cold hardiness 38(2):11-15, Spring 1987 root growth potential 38(2):11-15, Spring 1987 water relations 38(2):11-15, Spring 1987 storage of seedlings cold 38(2):11-15, Spring 1987 freezer 38(2):7-10, Spring 1987 Drought resistance. See Moisture stress

#### Eastern white pine

prechilling, extended, effect on seeds 38(4): 69, Fall 1987 seeds fungal infection 38(4):6-9, Fall 1987 germination38(4): 6-9, Fall 1987

#### **Economics**

cost control, nursery operations and genetically improved seed 38(3):3-8, Summer 1987 feasibility of growing black cherry, black walnut, and northern red oak in northern California 38(4):31-36, Fall 1987 Elaeagnus umbellata. See Autumn olive Elk. See also Animal damage/control repellants, Douglas-fir plantations 38(3):22-25, Summer 1987 Engelmann spruce seedling growth response to Pisolithus tinctorius inoculations 38(1):18-21, Winter 1987 Equipment mist blower, Hardi-Combi I 38(4):3-5, Fall 1987 nursery, custom-built, list of 40 available construction drawings 38(2):3-6, Spring 1987 scarification Birch Quik-Tach Scalper 38(1):3-5, Winter 1987 cable-yarder 38(1):6-10, Winter 1987 Rocky Mountain scalper 38(1):3-5, Winter 1987 Vexar plastic seedling protector 38(3):26-29, Summer 1987 wire girdle, loblolly pine grafts 38(3):33-35, Summer 1987 Eucalyptus macarthurii aboveground biomass production 38(4):27-30, Fall 1987 frost damage 38(4):27-30, Fall 1987 seed source/provenance stock 38(4):27-30, Fall 1987 survival and early growth 38(4):27-30, Fall 1987 Eucalyptus viminalis aboveground biomass production 38(4):27-30, Fall 1987 frost damage 38(4):27-30, Fall 1987 seed source/provenance stock 38(4):27-30, Fall 1987 survival and early growth38(4):27-30, Fall 1987

#### Fraser fir

cold storage and seedling growth 38(2):19-21, Spring 1987 container-seedling growth acceleration 38(2):19-21, Spring 1987 seed source effect on seedling growth 38(2):19-21, Spring 1987 Freezer storage. See Seedling storage, cold/ frozen Fumigation. See Soil treatment Fungi, fungal disease. See also Fungicides Fusarium species bleach-sterilized seeds of 4 conifer species 38(3):18-21, Summer 1987 sycamore seedlings, cold-stored 38(1):26-30, Winter 1987 infection in white spruce and eastern white pine seeds 38(4):6-9, Fall 1987 microorganisms on cold-stored sycamore seedlings 38(1):26-30, Winter 1987 Phytophthora species, control of in Pacific Northwest nurseries 38(4):37-39, Fall 1987 Pisolithus tinctorius, inoculation effects on 5 Rocky Mountain conifer species 38(1):18-21, Winter 1987 Fungicides benomyl loblolly pine seedlings 38(4):19-22, Fall 1987 sycamore seedlings 38(1):26-30, Winter 1987 bleach, 40% laundry, 4 conifer species 38(3):18-21, Summer 1987 metalaxyl vs. phytophthora root rot 38(4):37-39, Fall 1987 propiconazol, sycamore seedlings 38(1):26-30,

Winter 1987

Fusarium. See Fungi, fungal disease

#### Genetic improvement

genetically improved seed for nursery operations 38(3):3-8, Summer 1987 loblolly pine, joint efforts in southern U.S. 38(3):33-35, Summer 1987

Germination. See Seed germination Grafting, Douglas-fir 38(4):14-18, Fall 1987 Greenhouse operations. See Nursery operations; Equipment Growing media. See Soil treatment Growth. See Seedling growth/survival; Cuttings Hand tools. See Equipment Hardi-Combi I mist blower 38(4) :3-5, Fall 1987 Heavy metals. See Metals, heavy History plots. See Nursery operations **IFA-PNW** cooperative tree improvement program 38(3):3-8, Summer 1987 Implements. See Equipment Insect damage/control sawfly and black cherry 38(4):31-36, Fall 1987 termites, subterranean, and pecan seedlings 38(2):28-30, Spring 1987 Interior spruce cold-stored seedlings and bud dormancy 38(2):11-15, Spring 1987 cold hardiness 38(2):11-15, Spring 1987 root growth potential 38(2):11-15, Spring 1987 Juglans nigra. See Black walnut Limber pine seedling growth response to Pisolithus tinctorius inoculation 38(1):18-21, Winter 1987 Liqua Gel use on cold-stored sycamore seedlings 38(1):26-30, Winter 1987 Liriodendron tulipifera. See Yellow-poplar Loblolly pine

droughty sites, outplanting on 38(4):19-22, Fall 1987 genetic improvement 38(3):33-35, Summer 1987 male flower production, effect of wire girdle on graft 38(3):33-35, Summer 1987 pollen distribution in seed orchard 38(4):3-5, Fall 1987

seed yield increase, effect of mist blower 38(4):3-5, Fall 1987 seedling survival-sowing date relationship 38(4):19-22, Fall 1987 seedlings, stored, survival affected by: benomyl root dip 38(4):19-22, Fall 1987 seedling height 38(4):19-22, Fall 1987 shoot-to-root ratio 38(4):19-22, Fall 1987 Lodgepole pine seedling growth response to Pisolithus tinctorius inoculation 38(1):18-21, Winter 1987 seedlings, cold-stored bud dormancy 38(2):11-15, Spring 1987 cold hardiness 38(2):11-15, Spring 1987 freezer storage practices 38(2):7-10, Spring 1987 root growth potential 38(2):11-15, Spring 1987 Longleaf pine brown spot 38(3):16-17, Summer 1987 seedling size-survival/growth 38(3):16-17, Summer 1987 Lorsban 4E vs. subterranean termites in pecan seedlings 38(2):28-30, Spring 1987 Lycopersicon esculenturn var. pelican. See Tomato Machinery. See Equipment Metals, heavy concentrations in roots of sawdust-sludge-composted conifer seedlings 38(2):22-27, Spring 1987 Mine spoil reclamation autumn olive 38(1):14-17, Winter 1987 **Moisture retention** sycamore, Ligua-Gel 38(1):26-30, Winter 1987 tomato seedlings, Terra-sorb 38(1):24-25, Winter 1987 Moisture stress antitranspirants, 3 film-forming, effect on 38(4):23-26, Fall 1987

black spruce outplanted seedlings 38(4):23-26, Fall 1987 cold-stored western conifer seedlings 38(2):11-15, Spring 1987 loblolly pine 38(4):19-22, Fall 1987 northern California-black walnut, black cherry, northern red oak 38(4):31-36, Fall 1987 Mycorrhizae ectomycorrhizal association with stunting of white spruce 38(1):22-23, Winter 1987 Pisolithus tinctorius, inoculation of 5 Rocky Mountain conifer species 38(1):18-21, Winter 1987 Myocaster coypu. See Nutria Noble fir freezer-storage practices 38(2):7-10, Spring 1987 growth in sawdust-sludge compost 38(2):22-27, Spring 1987 nutrient/heavy metal concentrations 38(2):22-27, Spring 1987 North Carolina State University-Industry Tree Improvement Cooperative 38(3):33-35, Summer 1987 Northern red oak adaptability to northern California and 10-year survival/growth results 38(4):31-36, Fall 1987 pocket gopher/soil moisture major factors 38(4):31-36, Fall 1987 Nursery operations. See also Equipment antitranspirants, black spruce seedlings 38(4):23-26, Fall 1987 chilling, Fraser fir seedlings 38(2):19-21, Spring 1987 cold hardiness, simple method for evaluating whole plant 38(2):16-18, Spring 1987 cold storage Douglas-fir seedlings 38(2):11-15, Spring 1987

lodgepole pine seedlings 38(2):11-15, Spring 1987 interior spruce seedlings 38(2):11-15, Spring 1987 compost, sawdust-sludge, for 3 conifer species 38(2):22-27, Spring 1987 freezer-storage practices for western conifer seedlings 38(2):7-10, Spring 1987 fungal disease control eastern white pine 38(4):6-9, Fall 1987 phytophthora root rot 38(4):37-39, Fall 1987 sycamore 38(1):26-30, Winter 1987 western conifers 38(3):18-21, Summer 1987 white spruce 38(4):6-9, Fall 1987 germination recommendations Austrian pine 38(3):18-21, Summer 1987 autumn olive 38(1):14-17, Winter 1987 eastern white pine 38(4):6-9, Fall 1987 pin cherry 38(3):30-32, Summer 1987 ponderosa pine 38(3):18-21, Summer 1987 Rocky Mountain Douglas-fir 38(3):18-21, Summer 1987 Scotch pine 38(3):18-21, Summer 1987 white spruce 38(4):6-9, Fall 1987 history plots applications to nursery management 38(3):9 15, Summer 1987 installation 38(3):9-15, Summer 1987 monitoring 38(3):9-15, Summer 1987 seedling growth curves and phenology 38(3):9-15, Summer 1987 sowing rate factors 38(3):9-15, Summer 1987 longitudinal splitting, propagation technique, yellow poplar 38(4):10-13, Fall 1987 management 38(3):9-15, Summer 1987 packaging, freezer-stored western conifers 38(2):7-10, Spring 1987 phytophthora root rot management in Pacific Northwest conifer nurseries 38(4):37-39, Fall 1987

Pisolithus tinctorius inoculation of conifer container seedlings 38(1):18-21, Winter 1987 prechilling, extended, of white spruce and eastern white pine fungal infection of seeds 38(4):6-9, Fall 1987 germination 38(4):6-9, Fall 1987 seed, surface sterilization with bleach 38(3):18-21, Summer 1987 seed-use efficiency improvement 38(3):9-15, Summer 1987 soil treatment crusting prevention, ponderosa pine 38(1):11-13, Winter 1987 fumigation, white spruce 38(1):22-23, Winter 1987 water-holding capacity soil amendment 38(1):24-25, Winter 1987 sowing 38(3):9-15, Summer 1987 storage cold, of conifer seedlings 38(2):11-15, Spring 1987 freezer, practices for western conifer seedlings 38(2):7-10, Spring 1987 termite prevention, pecan seedlings 38(2):28-30, Spring 1987 tree improvement implications for nursery management 38(3):3-8, Summer 1987 key leverage points for nursery system 38(3):3-8, Summer 1987 seed, genetically improved 38(3):3-8, Summer 1987 seedling quality improvement 38(3):9-15, Summer 1987 Nutria. See also Animal damage/control baldcypress seedling damage 38(3):26-29, Summer 1987 control trial with Vexar seedling protectors 38(3):26-29, Summer 1987 Nutrient concentration levels carbohydrate reserves, cold-stored Douglas fir 38(2):11-15, Spring 1987

in 3 compost-grown conifer species 38(2):22 27, Spring 1987

#### Pacific Northwest

Eucalyptus macarthurii and E. viminalis 38(4):27-30, Fall 1987

#### Packaging practices

freezer-stored western conifers 38(2):7-10, Spring 1987

Pecan termites, subterranean, damage to seedlings 38(2):28-30, Spring 1987

Pest control. See Animal damage/control; Insect damage/control

#### Phytophthora root rot

chemical management—fumigants, fungicides, chlorination, metalaxyl 38(4):37-39, Fall 1987 cultural management—water, sanitation, resistant species 38(4):37-39, Fall 1987

#### Picea

engelmannii. See Engelmann spruce glauca. See White spruce glauca-engelmannii complex. See Interior spruce mariana. See Black spruce

Pin cherry

seed germination and temperature fluctuation influence 38(3):30-32, Summer 1987

#### Pinus

contorta. See Lodgepole pine flexilis. See Limber pine nigra. See Austrian pine palustris. See Longleaf pine ponderosa. See Ponderosa pine strobus. See Eastern white pine sylvestris. See Scotch pine taeda. See Loblolly pine

#### Pisolithus tinctorius

Douglas-fir 38(1):18-21, Winter 1987 Engelmann spruce 38(1):18-21, Winter 1987 limber pine 38(1):18-21, Winter 1987

lodgepole pine 38(1):18-21, Winter 1987 ponderosa pine 38(1):18-21, Winter 1987 Plagiotropism Douglas-fir grafts 38(4):14-18, Fall 1987 Plant moisture stress. See also Moisture stress outplanted black spruce seedlings 38(4):23-26, Fall 1987 Platanus occidentatis. See Sycamore Pocket gopher damage. See also Animal damage/ control black cherry in northern California 38(4):31-36, Fall 1987 northern red oak in northern California 38(4):31-36, Fall 1987 Pollen distribution guidelines for use of mist blower 38(4):3-5, Fall 1987 loblolly pine, effects of mist blower 38(4):3-5, Fall 1987 production loblolly pine, effects of wire girdle 38(3):33-35, Summer 1987 Ponderosa pine Fusarium and damping-off 38(3):18-21, Summer 1987 germination of bleach surface-sterilized seed 38(3):18-21, Summer 1987 heavy metal concentrations in compost-grown seedlings 38(2):22-27, Spring 1987 nutrient concentrations in compost-grown seedlings 38(2):22-27, Spring 1987 seedling freezer-storage practices 38(2):7-10, Spring 1987 seedling growth Pisolithus tinctorius inoculations, response to 38(1):18-21, Winter 1987 sawdust-sludge compost 38(2):22-27, Spring 1987 seed covering materials, test results 38(1):11-

13, Winter 1987

Populus trichocarpa. See Black cottonwood Propiconazol use on cold-stored sycamore seedlings 38(1):26-30. Winter 1987 Provenance. See Seed source Prunus pensylvanica. See Pin cherry serotina. See Black cherry Pseudotsuga menzie sii. See Douglas-fir Pseudotsuga menziesh var. glauca. See Rocky Mountain Douglas-fir Quercus rubra. See Northern red oak Red alder biomass production, aboveground 38(4):27-30, Fall 1987 early height growth 38(4):27-30, Fall 1987 frost tolerance 38(4):27-30, Fall 1987 seedling survival 38(4):27-30, Fall 1987 Reforestation Pacific Northwest tree improvement status 38(3):3-8, Summer 1987 seed orchards role 38(3):3-8, Summer 1987; 38(3):33-35, Summer 1987 site preparation equipment 38(1):3-5, Winter 1987; 38(1):6-10, Winter 1987 Repelliff use on deer and elk 38(3):22-25, Summer 1987 Reticulitermes flavipes. See Termites, subterranean RGP. See Root growth potential Rocky Mountain Douglas-fir. See also Douglas-fir Fusarium and damping-off 38(3):18-21, Summer 1987 germination of bleach surface-sterilized seed 38(3):18-21, Summer 1987 Rocky Mountain Scalper 38(1):3-5, Winter 1987 Root collar diameter effect on longleaf pine seedling growth38(3):16-17, Summer 1987

#### **Root disease**

Fusarium species 38(3):18-21, Summer 1987 phytophthora root rot 38(4):37-39. Fall 1987 Root growth potential, cold-stored seedlings Douglas-fir 38(2):11-15, Spring 1987 interior spruce 38(2):11-15, Spring 1987 lodgepole pine 38(2):11-15, Spring 1987 Rootstock age effect on Douglas-fir grafts 38(4):14-18, Fall 1987 Scarification equipment 38(1):3-5, Winter 1987; 38(1):6-10, Winter 1987 Scirrhia acicola. See Brown spot Scotch pine Fusarium and damping-off 38(3):18-21, Summer 1987 germination of bleach surface-sterilized seed 38(3):18-21, Summer 1987 Seed, genetically improved nursery manager, implications for 38(3):3-8, Summer 1987 Pacific Northwest, review of 38(3):3-8, Summer 1987 production system economics 38(3):3-8, Summer 1987 Seed germination Austrian pine, bleach sterilization treatment 38(3):18-21, Summer 1987 autumn olive, stratification/temperature recommendations 3(1):14-17, Winter 1987 eastern white pine, effect of prechilling 38(4):6-9, Fall 1987 pin cherry, recommendations for 38(3):30-32, Summer 1987 ponderosa pine, bleach sterilization treatment 38(3):18-21, Summer 1987 Rocky Mountain Douglas-fir, bleach sterilization treatment 38(3):18-21, Summer 1987 Scotch pine, bleach sterilization treatment 38(3):18-21, Summer 1987 white spruce, effect of prechilling 38(4):6-9, Fall 1987

Seed orchard Douglas-fir region 38(3):3-8, Summer 1987 loblolly pine 38(3):33-35, Summer 1987; 38(4):3-5, Fall 1987 Seed source Eucalyptus 38(4):27-30, Fall 1987 Fraser fir 38(2):19-21, Spring 1987 Seed, sowing family 38(3):3-8, Summer 1987 loblolly pine, time of 38(4):19-22, Fall 1987 recommendations based on history plots 38(3):9-15, Summer 1987 Seed treatment. See also Seed germination coverings, effect on ponderosa pine 38(1):11-13, Winter 1987 prechilling, extended eastern white pine 38(4):6-9, Fall 1987 germination/fungal infection, effects on 38(4):6-9, Fall 1987 white spruce 38(4):6-9, Fall 1987 sterilization, surface, with bleach, of 4 conifer species 38(3):18-21, Summer 1987 stratification autumn olive 38(1):14-17, Winter 1987 pin cherry 38(3):30-32, Summer 1987 temperature autumn olive 38(1):14-17, Winter 1987 pin cherry 38(3):30-32, Summer 1987 Seedling growth/survival baldcypress 38(3):26-29, Summer 1987 black cherry 38(4):31-36, Fall 1987 black spruce 38(4):23-26, Fall 1987 black walnut 38(4):31-36, Fall 1987 Douglas-fir 38(1):18-21, Winter 1987; 38(2):7-10, Spring 1987; 38(2):22-27, Spring 1987; 38(3):22-25, Summer 1987 Engelmann spruce 38(1):18-21, Winter 1987 Eucalyptus macarthurii 38(4):27-30, Fall 1987 Eucalyptus viminalis 38(4):27-30, Fall 1987 Fraser fir 38(2):19-21, Spring 1987 limber pine 38(1):18-21, Winter 1987 loblolly pine 38(4):19-22, Fall 1987 lodgepole pine 38(1):18-21. Winter

1987; 38(2):7-10, Spring 1987 longleaf pine 38(3):16-17, Summer 1987 noble fir 38(2):7-10, Spring 1987; 38(2):22-27, Spring 1987 northern red oak 38(4):31-36, Fall 1987 pecan 38(2):28-30, Spring 1987 ponderosa pine 38(1):11-13, Winter 1987; 38(1):18-21, Winter 1987; 38(2):7-10, Spring 1987; 38(2):22-27, Spring 1987 red alder 38(4):27-30, Fall 1987 sycamore 38(1):26-30, Winter 1987 tomato 38(1):24-25, Winter 1987 western hemlock 38(2):7-10, Spring 1987 white spruce 38(1):22-23, Winter 1987 yellow poplar 38(4):10-13, Fall 1987 Seedling storage, cold/frozen method Fraser fir 38(2):19-21, Spring 1987 loblolly pine 38(4):19-22, Fall 1987 sycamore 38(1):26-30, Winter 1987 western conifers 38(2):7-10, Spring 1987 seedling physiology, effects on Douglas-fir 38(2):11-15, Spring 1987 interior spruce 38(2):11-15, Spring 1987 lodgepole pine 38(2):11-15, Spring 1987 Site preparation scarification equipment 38(1):3-5, Winter 1987; 38(1):6-10, Winter 1987 steep slopes, cable-yarder alternative 38(1):610, Winter 1987 Soil moisture. See Moisture stress Soil treatment amendment, tomato water-holding capacity 38(1):24-25, Winter 1987 crusting prevention in nurseries, ponderosa pine 38(1):11-13, Winter 1987 fumigation-mycorrhizae-stunting relationship, white spruce 38(1):22-23, Winter 1987 sawdust-sludge compost, 3 conifer species 38(2):22-27, Spring 1987 Sowing. See Seed, sowing Storage. See Seedling storage, cold/frozen

Stratification. See Seed treatment; Seed germination Stuntina white spruce 38(1):22-23, Winter 1987 Survival. See Seedling growth/survival; Cuttings Sycamore cold-stored seedlings and chemical treatment effects 38(1):26-30, Winter 1987 dieback 38(1):26-30, Winter 1987 Taxodium distichum. See Baldcypress Termites subterranean, damage to pecan seedlings 38(2):28-30, Spring 1987 Terra-sorb use in container tomatoes 38(1):24-25, Winter 1987 Thomomys spp. See Pocket gopher Tomato container seedlings, water-holding capacity 38(1):24-25, Winter 1987 wilting, effect of Terra-sorb 38(1):24-25, Winter 1987 Tools. See Equipment **Tree improvement** Pacific Northwest, review and implications for nursery manager 38(3):3-8, Summer 1987 South, loblolly pine genetic base 38(3):33-35, Summer 1987 Tsuga heterophylla. See Western hemlock Vapor Gard effect on cold-stored sycamore seedlings 38(1):26-30, Winter 1987 Vexar seedling protector effect on baldcypress 38(3):26-29, Summer 1987 Water. See also Moisture retention; Moisture stress management practices vs. phytophthora root rot 38(4):37-39, Fall 1987 relationship with cold-stored conifer seed-

lings 38(2):11-15, Spring 1987

testing for contamination by *Phytophthora* species 38(4):37-39, Fall 1987 **Western hemlock** freezer-storage practices for seedlings 38(2):7-10, Spring 1987 **White spruce** mycorrhizal fungi and soil fumigation 38(1):22-23, Winter 1987 seeds fungal infection 38(4):6-9, Fall 1987 germination 38(4):6-9, Fall 1987 prechilling, extended 38(4):6-9, Fall 1987 stunting, ectomycorrhizal deficiency 38(1):22-23, Winter 1987

#### Wilt-pruf NCF

black spruce seedlings 38(4):23-26, Fall 1987 X2-1337

black spruce seedlings 38(4):23-26, Fall 1987 Yellow-poplar

propagation technique38(4):10-13, Fall 1987 seedlings, longitudinally split, survival 38(4):10-13, Fall 1987

#### Author Index

Adams, J. C. 38(1):24-25, Winter 1987 Affeltranger, C. E. 38(2):28-30, Spring 1987

Birch, Lowell E. 38(1):3-5, Winter 1987 Bledsoe, Caroline 38(2):22-27, Spring 1987 Boyer, James N. 38(4):19-22, Fall 1987 Braham, Richard R. 38(4):10-13, Fall 1987 Brown, R. A. 38(4):3-5, Fall 1987

Cline, Michael L. 38(1):18-21, Winter 1987 Coleman, Mark 38(2):22-27, Spring 1987 Colombo, S. J. 38(4):23-26, Fall 1987 Conner, William H. 38(3):26-29, Summer 1987 Cooley, Sally J. 38(4):37-39, Fall 1987 Copes, Donald L. 38(4):14-18, Fall 1987 Croghan, Catherine F. 38(1):22-23, Winter 1987

DeYoe, David 38(3):22-25, Summer 1987 Dumroese, R. Kasten 38(3):18-21, Summer 1987 Dunlap, Joan 38(2):22-27, Spring 1987 Dutton, David 38(2):22-27, Spring 1987

Filer, T. H. 38(1):26-30, Winter 1987 Fowler, Dale K. 38(1):14-17, Winter 1987 Fowler, Linda J. 38(1):14-17, Winter 1987 France, Raymond C. 38(1):18-21, Winter 1987

Harmsworth, D. 38(4):6-9, Fall 1987 Hee, Stephen M. 38(2):7-10, Spring 1987

Karrfalt, Robert P. 38(3):9-15, Summer 1987 Kreh, Richard E. 38(2):19-21, Spring 1987

Laidlaw, T. F.38(3):30-32, Summer 1987

Landis, Thomas D. 38(3):9-15, Summer 1987 Lauer, Dwight K. 38(3):16-17, Summer 1987 Lockaby, B. G. 38(1):24-25, Winter 1987 Lott, Jim 38(2):3-6, Spring 1987 Lowman, Ben 38(1):3-5, Winter 1987; 38(1):6-10, Winter 1987

McDonald, Philip M. 38(4):31-36, Fall 1987 Mittal, R. K. 38(4):6-9, Fall 1987

Nelson, E. A. 38(1):26-30, Winter 1987

Odlum, K. D. 38(4):23-26, Fall 1987

Palmer, Marguerita A. 38(1):22-23, Winter 1987 Pezeshki, S. R. 38(4):27-30, Fall 1987 Piesch, Richard F. 38(3):3-8, Summer 1987

Rietveld, W. J. 38(2):16-18, Spring 1987 Ritchie, Gary A. 38(2):11-15, Spring 1987

Schaap, Wieger 38(3):22-25, Summer 1987 Seiler, John R. 38(2):19-21, Spring 1987 Solomon, J. D.38(2):28-30, Spring 1987 South, David B. 38(4):19-22, Fall 1987

Tinus, Richard W. 38(1):11-13, Winter 1987; 38(2):16-18, Spring 1987 Toliver, John R.38(3):26-29, Summer 1987

Vorwerk, M. P. 38(2):28-30, Spring 1987 Wang, B. S. P. 38(4):6-9, Fall 1987

Wenny, David L. 38(3):18-21, Summer 1987 White, Gordon 38(3):33-35, Summer 1987 Wolosiewicz, Marilyn 38(1):22-23, Winter 1987 Wright, J. A.38(3):33-35, Summer 1987

## Cumulative Contents (1987)

#### Volume 38, Number 1 (Winter 1987)

- 3 Mechanizing Site Preparation—Spot Scarification Ben Lowman and Lowell E. Birch
- 6 Cable Scarification—A Site Preparation Alternative
  - Ben Lowman
- 11 Modification of Seed Covering Material Yields More and Larger Pine Seedlings *Richard W. Tinus*
- 14 Stratification and Temperature Requirements for Germination of Autumn Olive (*Elaeagnus umbellata*) Seed

Linda J. Fowler and Dale K. Fowler

- 18 Growth Response of Five Rocky Mountain Conifers to Different Ectomycorrhizal Inocula Raymond C. France and Michael L. Cline
- 22 Stunting of White Spruce (*Picea glauca* (Moench) Voss) Associated With Ectomycorrhizal Deficiency *Catherine F. Croghan, Marguerita A. Palmer, and Marilyn Wolosiewicz*
- 24 Commercially Produced Super Absorbent Material Increases Water-Holding Capacity of Soil Medium J. C. Adams and B. G. Lockaby
- 26 Chemical Treatments Increase First-Year Height Growth and Reduce Dieback in ColdStored Sycamore (*Platanus occidentalis* L.) Seedlings *T. H. Filer and E.A. Nelson*

#### Volume 38, Number 2 (Spring 1987)

- 3 More Custom-Built Nursery Equipment Jim Lott
- 7 Freezer Storage Practices at Weyerhaeuser Nurseries
  - Stephen M. Hee

- 11 Some Effects of Cold Storage on Seedling Physiology *Gary A. Ritchie*
- 16 A Simple Method for Evaluating Whole-Plant Cold Hardiness *W.J. Rietveld and Richard W. Tinus*
- 19 The Effect of Chilling and Seed Source on the Growth of Containerized Fraser Fir (Abies fraseri (Pursh) Poir.) Seedlings
  - John R. Seiler and Richard E. Kreh Nursery and Field Evaluation of Compost
- 22 Nursery and Field Evaluation of Compo Grown Coniferous Seedlings Mark Coleman, Joan Dunlap, David Dutton, and Caroline Bledsoe
- 28 Damage and Mortality to Pecan (*Carya illinoensis* (Wangenh.) K. Koch) Seedlings by Subterranean Termites (*Riticulitermes flavipes* (Kollar)) in an Oklahoma Forest Nursery *C. E. Affeltranger, J. D. Solomon, and M. P. Vorwerk*

#### Volume 38, Number 3 (Summer 1987)

- 3 Tree Improvement Comes of Age in the Pacific Northwest—Implications for the Nursery Manager *Richard F. Piesch*
- 9 Improving Seed-Use Efficiency and Seedling Quality Through the Use of History Plots Thomas D. Landis and Robert P. Karrfalt
- 16 Seedling Size Influences Early Growth of Longleaf Pine Dwight K. Lauer
- 18 Germination of Conifer Seeds Surface Sterilized with Bleach
  - David L. Wenny and R. Kasten Dumroese
- 22 Effectiveness of New Formulations of Deer Repellants Tested in Douglas-Fir Plantations in the Pacific Northwest

David DeYoe and Wieger Schaap

- 26 Vexar Seedling Protectors Did Not Reduce Nutria Damage to Planted Baldcypress Seedlings *William H. Conner and John R. Toliver*
- 30 Drastic Temperature Fluctuation—The Key to Efficient Germination of Pin Cherry *T. F. Laidlaw*
- 33 Wire Girdles Increase Male Flower Production on Young Loblolly Pine Grafts *Gordon White and J. A. Wright*

#### Volume 38, Number 3 (Fall 1987)

- 3 Increased Seed Yields With a Mist Blower That Distributes Pollen in Loblolly Pine Seed Orchards
  - R. A. Brown
- 6 Effects of Extended Prechilling on Laboratory Germination and Fungal Infection in Seeds of White Spruce and Eastern White Pine *R. K. Mittal, B.S.P. Wang, and* 
  - R. К. Millai, Б.З.Р. Wariy, D. Harmsworth
- 10 Field-Testing the Propagation of Yellow-Poplar Seedlings by Longitudinal Splitting *Richard R. Braham*

14 Effects of Rootstock Age on Leader Growth, Plagiotropism, and Union Formation in Douglas-Fir Grafts

Donald L. Copes

19 Excessive Seedling Height, High Shoot-to-Root Ratio, and Benomyl Root Dip Reduce Survival of Stored Loblolly Pine Seedlings

James N. Boyer and David B. South

- 23 The Effect of Three Film-Forming Antitranspirants on Moisture Stress of Outplanted Black Spruce Seedlings *K. D. Odlum and S. J. Colombo*
- 27 Survival and Early Growth of Alnus rubra, Eucalyptus macarthurii, E. viminalis, and Populus trichocarpa in the Pacific Northwest S. R. Pezeshki
- 31 Adaptability of Black Walnut, Black Cherry, and Northern Red Oak to Northern California *Philip M. McDonald*
- 37 Management of Phytophthora Root Rot in Conifer Nurseries of the Pacific Northwest Sally J. Cooley

## Comparison of Three Soil Fumigants in a Bareroot Conifer Nursery

#### Sally J. Campbell and Bruce R. Kelpsas

Plant pathologist, USDA Forest Service, Pacific Northwest Region, Portland, OR, and forester, Northwest Chemical Corporation, Salem, OR

Nursery soil was treated with dazomet (Basamid®), metam sodium (Soil Prep®), or methyl bromide-chloropicrin (Dowfume MC-33®) or left untreated (control). All three chemical treatments resulted in reduced levels of pathogenic fungi in the soil and improved survival of ponderosa pine (Pinus ponderosa Dougl. ex Laws.) seedlings and stand density. Seedling growth was the same regardless of treatment in the first growing season. Some growth differences were seen after the second growing season. Height and caliper variations were least with the dazomet treatment. Utilization of these chemicals in conifer nurseries is discussed. Tree Planters' Notes 39(4):16-22; 1988.

Preplanting fumigation of soil with methyl bromide-chloropicrin (MB-C) fumigant has been used routinely in many forest nurseries. The purpose of fumigation is to rid soil of pests such as pathogenic fungi, nematodes, insects, and weeds. MB-C, however, can be hazardous to apply, and treatment costs are high (over \$1,000 per acre); availability of MB-C fumigant in the future may be limited as well.

Alternative chemicals or cultural practices for control of soilborne pests need to be developed so that nursery managers will have several effective options for soil treatment. A test comparing two different chemicals, metam -sodium and dazomet, to MB-C, for control of pathogenic fungi is described. Growth of seedlings in the variously treated soils is also reported.

Metam-sodium (Soil Prep®, Vapam®, Metam®, Nemasoll®, and others) is a water-soluble liquid. It decomposes into the toxic gas methyl isothiocyanate after it is applied to the soil. It must be watered or injected into the soil and the soil surface sealed for 48 hours by rolling, tarping, or watering. Rates of 100 gallons per acre in conifer nurseries have resulted in significant reductions of the pathogenic soil fungi *Fusarium* spp, *Pythium* spp and *Phytophthora* spp (3).

Dazomet (Basamid Granular®,) is a dry, granular material. Like metam -sodium, it decomposes into methyl isothiocyanate gas following contact with moisture in the soil. Dazomet is applied to the soil surface and incorporated by tilling or discing; the soil surface is then sealed by rolling, watering, or tarping. Rates of 250 to 350 pounds per acre are recommended for control of most pathogenic fungi and germinating weed seeds.

#### Methods

Plots treated with metamsodium, dazomet, or MB-C, and control plots were established at the USDA Forest Service Bend Nursery in August 1985. Chemical products, application rates and times of application are listed in table 1. Treatment plots, each 300 square feet (12 by 25 feet), were replicated four times in a randomized block design.

In the treated areas, soil was watered and kept at or near field capacity for 2 weeks before

**Table 1**—Application rates and times of application for soil fumigantstested at Bend Nursery, August 1985

| Trade name       | Active ingredient               | Rate       | Application date |
|------------------|---------------------------------|------------|------------------|
| Dowfume MC-33    | Methyl bromide-<br>chloropicrin | 350 lb/ac  | September 15     |
| Soil Prep        | Metam-sodium                    | 109 gal/ac | August 30–31     |
| Basamid Granular | Dazomet                         | 350 lb/ac  | August 30        |

The authors thank Susan Skakel, former manager of the Bend Nursery, who helped plan and implement this study, and Mahlon Hale, Mandy Muller, and other Bend Nursery personnel who assisted throughout, as well as Ellen Michaels Goheen and Keith Forry of USDA Forest Service, Forest Pest Management who performed the lab work necessary for assaying pathogen levels and assisted with data collection.

treatment to allow pest propagules (fungal spores, insect eggs, and weed seeds) to imbibe water and become more sensitive to chemicals. Methyl bromide-chloropicrin (2.4 pounds Dowfume MC-33 per plot) was applied to each of four plots by a contractor, along with operational fumigation at the nursery. It was injected, and the treated soil was covered with tarps for 48 hours. Metam-sodium (.75 gallons of Soil Prep in 185 gallons of water per plot, the equivalent of 1 inch of water) was sprinkled on each of four plots over a 4-hour period. Dazomet (2.4 pounds Basamid Granular per plot) was spread on the soil surface of each of four plots, incorporated by roto-cultivator to the depth of 6 inches and then sealed by 1/4 inch of water, applied by hand. No chemical was applied to the remaining four control plots.

#### Pathogen populations.

Populations of two genera of common pathogenic soil fungi, *Fusarium* and *Pythium*, were measured at three times: (a) before treatment, (b) after treatment, and (c) prior to sowing. Soil was collected from three locations in each plot; samples from each location were composites of five cores, 0 to 6 inches in depth. Soil was taken from approximately the same three locations in each plot at each of the three sample times. Dilutions of each soil sample were plated on Komada medium, which is selective for *Fusarium* species, and cornmeal agar amended with pimaricin, which is selective for *Pythium* species.

After incubation, the numbers of fungal colonies were counted on each soil dilution plate and a determination of propagules per gram of ovendry (OD) soil was made. Treatment effectiveness was determined by comparing populations (measured as propagules per gram of OD soil) of each fungus before and after treatments.

Seedling survival. The number of live and dead ponderosa pine seedlings was counted in eight subplots (1 square foot) in each treatment plot in October of the first growing season. Counts from the subplots were pooled, and the percentage survival was calculated for each treatment plot. Seedling density (number of live seedlings per square foot) was also determined.

Seedling morphology. Thirty surviving seedlings from each treatment plot were randomly selected and dug after the first growing season, following budset in October. Stem caliper and shoot height were measured on each seedling, and average caliper and shoot height were calculated for each plot. Roots were clipped from the shoots at the cotyledonary scar, and all roots were combined to get a combined root weight (fresh) and a combined root volume (volume determined by water displacement). Combined weights and volumes of the shoots were also measured. Stem volumes and root-to-shoot ratios (R:S) were calculated for each plot. Two R:S values were calculated, one based on fresh weights and the other on volume.

After the second growing season, 10 surviving seedlings from each treatment plot (40 per treatment) were randomly selected and their calipers and shoot heights measured. Average cal-

**Table 2**—Fusarium populations (propagules per gram of ovendry soil); comparisons between four different treatments at three different sampling times

|              | Pretreatment | Posttreatment | Presow |
|--------------|--------------|---------------|--------|
| Control      | 843 a        | 1160 a        | 311 a  |
| MB-C         | 1126 a       | 22 a          | 0 a    |
| Metam-sodium | 554 a        | 483 a         | 616 a  |
| Dazomet      | 543 a        | 615 a         | 332 a  |

Means in each column followed by the same letter do not differ significantly at the .05 probability level according to Duncan's new multiple range test.

iper and shoot height were calculated for each plot. These measurements were used to calculate a stem volume for each plot. Density counts were not taken in the second year. Second-year densities were assumed to be similar to first-year densities since little or no mortality was observed after the first growing season.

#### Statistical procedures.

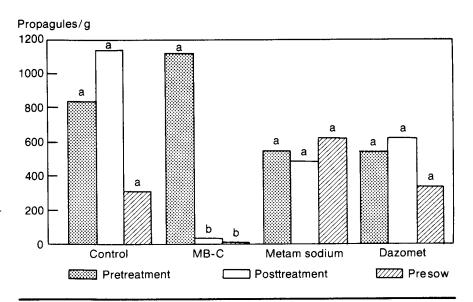
Treatments were compared for all measures using analyses of variance and Duncan's new multiple range test. Differences at the .05 level are considered significant.

#### **Results and Discussion**

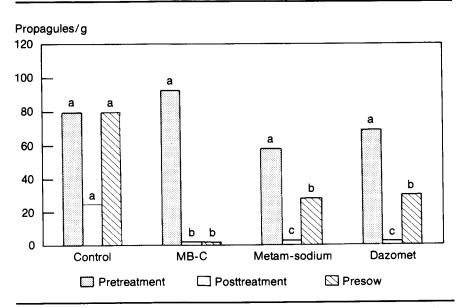
#### Pathogen populations.

*Fusarium.* When treatments are compared with each other at each sample time (pretreatment, posttreatment, presow), it is seen that populations of *Fusarium* were lower (although not significantly) in MB-C soils compared to the other treatments at both posttreatment and presow times (table 2).

Within each treatment, significant reductions in *Fusarium* populations between pre- and posttreatment samples were seen only in the MB-C treatment; populations were reduced drastically following treatment and were still extremely low at sowing time (presow measurement) (fig. 1). With metamsodium and dazomet, population



**Figure 1**—Fusarium populations before and after treatment with the fumigants methyl bromide–chloropicrin (MB-C), metam-sodium, and dazomet. In each cluster of bars, bars with the same letter do not differ significantly according to Duncan's new multiple range test (P < .05).

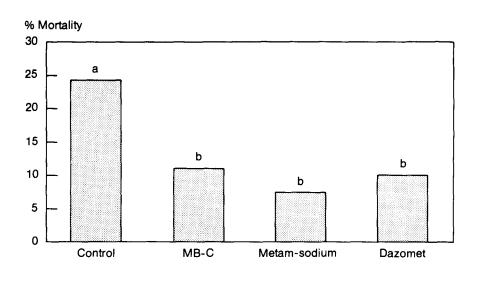


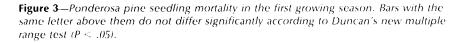
**Figure 2**—Pythium populations before and after treatment with the fumigants methyl bromide–chloropicrin (MB-C), metam-sodium and dazomet. In each cluster of bars, those with the same letter do not differ significantly according to Duncan's new multiple range test (P < .05).

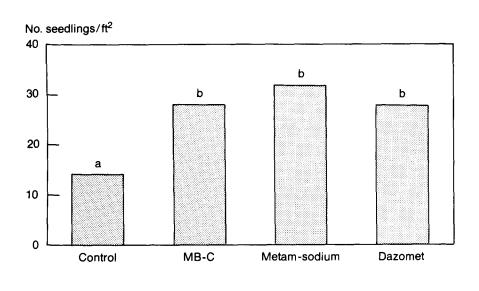
changes were not statistically significant.

*Pythium.* When treatments are compared with each other at

each sample time, treated soil had significantly lower populations of *Pythium* at posttreatment and presow times than did







**Figure 4**—Ponderosa pine seedling density after the first growing season. Bars with the same letter above them do not differ significantly according to Duncan's new multiple range test ( $P \le .05$ ).

untreated soil (table 2). And, although not statistically significant, populations in MB-C plots were much lower than populations in either dazomet or metam -sodium plots. Within each treatment, significant reductions in *Pythium* populations between pre- and posttreatment samples were seen for all treatments except the check (fig. 2). With MB-C, populations of *Pythium* were reduced to zero and were still near zero at sowing time.

With metam -sodium and dazomet, populations were reduced to near zero immediately following treatment; they then increased, although the levels at sowing were still significantly lower than the levels seen before treatment (table 3). It is interesting to note that a gradual increase in populations of Pythium in both metam -sodium and dazomet treatments occurred between treatment in the fall and sowing the next spring. This may be due to incomplete eradication of *Pythium* so that population increases resulted from inoculum remaining in the soil after treatment. Recolonization of pathogen-free portions of the soil (such as the top few inches where chemical concentration was probably greatest) by inoculum in portions of soil that were untreated or received less chemical may have also occurred.

Pythium appears to be more sensitive than Fusarium to dazomet and metam -sodium. This may be due to differences in cell-wall thickness of resting spores or differences in other mechanisms that allow fungi to withstand toxins. It may also be the result of a higher proportion

**Table 3**—Pythium populations (propagules per gram of ovendry soil); comparisons between four different treatments at three different sampling times

|              | Pretreatment | Posttreatment | Presow |
|--------------|--------------|---------------|--------|
| Control      | 85 a         | 29 a          | 85 a   |
| MB-C         | 98 a         | 0 b           | 2 b    |
| Metam-sodium | 63 b         | 3 b           | 31 b   |
| Dazomet      | 73 b         | 2 b           | 34 b   |

Means in each column followed by the same letter do not differ significantly at the .05 probability level according to Duncan's new multiple range test.

 Table 4—First-year seedling morphology

|              | Shoot ht<br>(cm) | Caliper<br>(mm) | R:S wt | R:S vol | Stem vol<br>(mm <sup>3</sup> ) |
|--------------|------------------|-----------------|--------|---------|--------------------------------|
| Control      | 8.9 a            | 2.8 a           | .50 a  | .42 a   | 181 a                          |
| MB-C         | 9.6 a            | 2.5 a           | .63 a  | .54 a   | 154 a                          |
| Metam-sodium | 8.5 a            | 2.5 a           | .50 a  | .47 a   | 146 a                          |
| Dazomet      | 9.1 a            | 2.7 a           | .50 a  | .39 a   | 176 a                          |

Means in each column followed by the same letter do not differ significantly at the .05 probability level according to Duncan's new multiple range test.

 Table 5—Second-year seedling morphology

|                | Shoot ht |     | Calip  | Caliper |                   |  |
|----------------|----------|-----|--------|---------|-------------------|--|
|                | cm       | cv  | mm     | cv      | Stem vol<br>(mm³) |  |
| Control        | 19.8 ab  | 3.7 | 6.6 a  | 11.9    | 2257 a            |  |
| MB-C<br>Metam- | 18.4 b   | 6.0 | 5.3 b  | 4.9     | 1352 c            |  |
| sodium         | 20.7 ab  | 9.5 | 5.7 b  | 9.0     | 1760 abc          |  |
| Dazomet        | 21.7 a   | 1.6 | 6.0 ab | 3.3     | 2042 ab           |  |

Means in each column followed by the same letter do not differ significantly at the .05 probability level according to Duncan's new multiple range test. cv = coefficient of variation.

of Pythium propagules being in a sensitive stage (for example, zoospores or germinating resting spores) than Fusarium propagules at the time of treatment.

**Mortality.** At the end of the first growing season, seedling mortality was significantly lower in treated areas compared to

untreated (control) areas. Average mortality in treated plots was about one-third of mortality in check plots (9.6% versus 24.5%). There were no real differences in mortality among the three chemical treatments (fig. 3).

**Seedling stand.** The number of surviving seedlings per square

foot was significantly higher in treated areas than in untreated (control) areas. Treated areas averaged about 50% more seedlings than control areas. The highest number of seedlings per square foot was found in the metam -sodium treatm ent. Seedling numbers were identical in MB-C and dazomet areas (fig. 4).

Seedling morphology. At the end of the first growing season, various morphological measurements were made. The average shoot height and root-to-shoot ratios were slightly higher for seedlings from MB-C plots than other treatments. Caliper and stem volume were highest in control and dazomet seedlings. However, for all measurements-height, caliper, R:S (weight), R:S (volume), and stem volume-differences were not significant (table 4).

At the end of the second growing season, some significant differences in morphology were seen between treatments. Total height was greatest in dazomet-treated plots and lowest in MBC-treated plots. Similar to the first growing season, caliper and stem volume was highest in control and dazomet treatments; differences between these treatments and MB-C were significant, however (table 5).

The amount of variation in second-year seedling height and caliper was least in dazomet plots (see coefficient of variation, table 5). This lower variation has been observed in Douglas -fir seedlings as well, at another nursery in the Pacific Northwest, following dazomet treatment (5). Seedling height varied the most in metam -sodium plots and caliper varied the most in check plots.

Larger caliper and stem volumes seen in check seedlings in both the first and second year are most likely due to greater water and nutrient availability for individual control seedlings as a result of lower bed density. Similar conclusions were drawn by Boyd (2), who found that density effects concealed true fumigation effects. It is uncertain why second-year height and stem volume of the dazomet seedlings are greater than those in the MB-C treatment in this trial, even though first year densities were identical. This differs from the results found by Tanaka et al. (4), who observed that fumigation with similar rates of MB-C resulted in larger 1 +0 seedlings compared to dazomet or check seedlings grown under similar bed densities.

#### Conclusions

Based on results from this trial. it appears that the two "new" products, dazomet and metam -sodium, perform as well as the more commonly used methyl bromide-chloropicrin fumigant in terms of seedling survival and growth. Although pathogen populations were not reduced as much with either product as they were with MB-C, seedling survival and size surpassed or equaled those seen with MB-C. Similar results have been reported for these products in other conifer nurseries in the Pacific Northwest (1, 3, 5). Seedlings grown in dazomet-treated soil showed greater uniformity of height and caliper than seedlings in other treatments.

Operational use of dazomet and metam -sodium at the Bend Nursery would be warranted from an economical as well as a disease control standpoint. The per-unit chemical cost of applying dazomet is similar to that of MB-C. The per-unit cost of applying metam -sodium, at 100 gal/acre (the rate used in this test), is less than that of MB-C. The acute toxicities and handling hazards of dazomet and metam -sodium are considerably lower than that of MB-C. Dazomet has been used operationally in several conifer nurseries in 1986 and 1987; application technology is developed and fairly well-refined so that the material can be applied easily and effectively. Efficient, cost-effective methods for applying metam -sodium in conifer nurseries have not yet been worked out; since the material is best applied through the irrigation system, some modifications of existing systems must be made before this chemical can be used operationally.

Weather conditions, soil characteristics, and the kinds and amounts of soilborne pathogens at each individual nursery will undoubtedly influence the ease of application, duration of treatment and effectiveness of thes e materials. Ideal rates and application techniques will need to be developed at individual nurseries to ensure maximum pest control.

#### References

- Bloomberg, W.J. 1965. The effect of chemical sterilization on the fungus population of soil in relation to root disease of Douglas-fir seedlings. Forestry Chronicle 41(2):182-187.
- Boyd, R.I. 1971. Effects of soil fumigation on production of conifer nursery stock at two Northern Rocky Mountain nurseries. Res. Paper INT-91. Ogden, UT: U.S. Department of Agriculture, Forest Service, Intermountain Forest and Range Experiment Station.
- McElroy, F. 1986. Use of metam-sodium and dazomet fumigants. In: Landis, T.D., ed. Proceedings: Combined Western Forestry Nursery Council and Intermountain Nursery Association Meeting. Gen. Tech. Rep. RM-137. Fort Collins, CO: U.S. Department of Agriculture, Forest Service, Rocky Mountain Forest and Range Experiment Station: 139-146.
- Tanaka, Y.; Russell, K.W.; Linderman, R.G. 1986. Fumigation effect on soilborne pathogens, mycorrhizae and growth of Douglas-fir seedlings, In: Landis, T.D., ed. Proceedings: Combined Western Forestry Nursery Council and Intermountain Nursery Association Meeting. Gen. Tech. Rep. RM-137. Fort Collins, CO: U.S. Department of Agriculture, Forest Service, Rocky Mountain Forest and Range Experiment Station: 147-152.
- 5. Wearstler, K. 1987. Boise Cascade Co., Medford, OR.

## Use of the Inventory-Monitoring System for Shortleaf and Eastern White Pine Cone and Seed Crops at the Beech Creek Seed Orchard

Gregory R. Huffman

Nursery superintendent, Oklahoma Department of Agriculture, Forestry Division, Idabel, OK

Cone and seed crops of eastern white pine (Pinus strobus L.) and shortleaf pine (P. echinata Mill.) seed orchard trees were monitored with an inventory-monitoring system. Survival curves for the crops were developed showing the cone efficiency and when losses were occurring in the orchard trees. Cones of one species were analyzed. Results of this study allow the seed orchard manager to evaluate orchard productivity and to develop more cost-effective pest management programs. Tree Planters' Notes 39(4):23-29; 1988.

In June of 1981 at the Beech Creek Seed Orchard. Nantahala National Forest, USDA Forest Service, Murphy, NC, we began to use the inventory-monitoring system (IMS) developed by Bramlett and Godbee (1). This system involves periodic inspection of sample trees and branches to measure the survival of the initial cone crop and to predict expected cone and seed yields at maturity. The data collected allow the orchard manager to calculate the cone efficiency of the orchard and to determine when losses are occurring. At maturity, cone analysis of a sample of the cones in the IMS is used to evaluate the seed production efficiency of

the sample trees. Collectively, the information can then be used to determine what corrective procedures need to be taken to bring cone and seed production efficiency levels up to an acceptable level.

Two species, each from a different geographical source, were monitored using the IMS. The methods used with each species shall be described separately.

#### Methods

**Study I.** The inventory-monitoring system was first used to study eastern white pines (*Pinus strobus* L.) from a North Carolina source. The stratified clone procedure was used to estimate the orchard productivity.

Clones were classified on the basis of cone production, that is, being either poor, moderate, or good cone producers. Then a proportion of the clones were randomly selected to represent each production class based on previous knowledge of the cone production of each clone. Thirty-nine sample trees (ramets) were selected representing 8 good, 5 moderate, and 3 poor cone producers. Ideally, three ramets would have been selected from each production class, but due to logistical problems a few clones were represented by only one or two ramets.

A total flower count was made on the sample trees as soon as

possible after flowering was complete, and then sample branches were tagged. These sample branches were then counted periodically throughout the life-cycle from flower to mature cone. The branches were selected throughout the flower-bearing portions of the trees so as to be a good representative sample of the flower crop in all crown positions.

Subsequent counts were made of the sample branches only, and from this information inferences were made regarding the total flower and cone crops. Four to eight sample branches per sample tree were selected with 1 to 25 flowers per branch. This represented from approximately 28% of the total tree count for the good producers, to as high as 100% on the low producers.

Thus, there was a fairly large percentage of the total tree flowers represented by the sample branches. This would not have been possible in a year with a heavy flower crop.

The 39 sample trees were about 2.5% of the eastern white pines from the North Carolina source. This number of sample trees is not quite up to the recommended minimum of 48 trees, but because of the relatively poor flower crop of 1981, this number should be more than adequate.

**Study II.** The IMS technique was next used to study shortleaf pines from a Kentucky source. The stratified clone procedure was used to choose the sample trees.

Thirty-five sample trees were selected representing 6 good, 4 moderate, and 2 poor cone producers. All clones were represented by three ramets with the exception of 1 clone. Six to 8 sample branches were selected per sample tree, with each branch bearing 1 to 25 flowers. Nine to 100% of the total tree count was encompassed by the sample branch count.

The 35 sample trees represent about 2%, of the shortleaf pines from the Kentucky source.

#### **Results and Discussion**

**Study I.** The history of the 1981-82 flower/cone crop from the eastern white pines from the North Carolina source at the Beech Creek Seed Orchard is presented in figure 1 (all the sample trees studied) and figure 2 (random sample of 18 of the original 39 ramets used to calculate the data in figure 1). Both graphs differ very little except that an additional conelet count was made in July for figure 2.

Several observations can be made from the data. This group of eastern white pines had a low to moderate amount of flowers initially. Many flowers aborted between flowering in May and

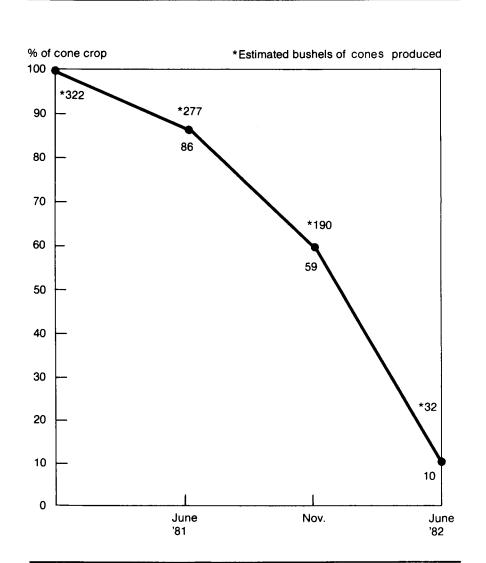


Figure 1—Cone efficiency and estimated bushels of eastern white pine cones at the Beech Creek Seed Orchard (1981–82 cone crop; all sample trees).

the count made in July (about 30`%, see fig. 2). This may have been due to the poor pollen crop, but the only way to sub-

stantiate that claim would be to count pollen grains per ovule, which was beyond the scope of this study.

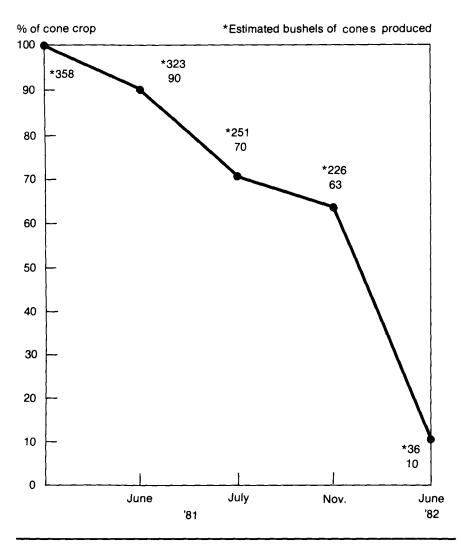


Figure 2—Cone efficiency and estimated bushels of eastern white pine cones at the Beech Creek Seed Orchard (1981–82 cone crop; random sample, 18 of 39 ramets).

The trees retained about 60% of their conelets into the winter. This cone efficiency value is quite acceptable considering that no effort was made to protect the conelets from insect attack during this period.

The curves for November 1981 to June 1982 (figs. 1 and 2) show a gradual loss in cones until April, when the curves drop off drastically. These curves are only approximations because there was not time to do a cone count in early April. It is known from past history and from the life cycle of one of the major coneattacking insects—the white pine cone beetle, *Conophthorus coniperda (Schwartz)*—that the majority of cone loss during this period occurs during the spring and early summer.

Because the cone crop was so poor, no pesticide was applied to protect the cones from the white pine cone beetle. The results of no protection is dramatic (fig. 1 and 2). At this point the study was terminated because 90% of the cone crop was gone and little valuable information could be realized between June and the maturation of the cones in August.

**Study II.** The cone efficiency of the 1982-83 flower/cone crop from shortleaf pines from a Kentucky source was excellent (figure 3). Losses were minor throughout the crop's life cycle. Cone efficiency values above 60%, are generally acceptable in southern pine seed orchards. The 89% survival we obtained is probably near or at the peak efficiency that could be expected. One of the primary reasons for using the IMS is to estimate cone and seed yields. Figure 3 shows the estimated number of bushels one could expect to harvest from this shortleaf pine orchard. With the IMS data, there were 510 bushels of cones predicted. In actual field harvest, this source yielded 517 bushels. Needless to say, we were quite pleased with the estimate derived from the IMS data. The small crop of white pine cones in study I was not harvested, and therefore the comparison between field results and predicted values could not be made.

Cone analysis of a small sample of the cones collected from the IMS at maturity yielded the data presented in figure 4. Due to economic restraints it was not possible to perform complete cone analysis on all cones, and only one cone per clone was used in the IMS. Thus the seed efficiency values are derived from a rather small sample. The value of 69% seed efficiency is quite high considering that the biological maximum is thought to be around 90%. Values above 55% indicate good management practices are being used at the seed orchard (2).

The extraction efficiency average of 73% was obtained from a much larger sample (10 cones per clone), but the results may be less representative than

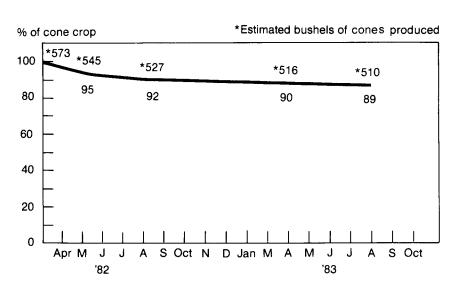


Figure 3—Cone efficiency and estimated bushels of the shortleaf pine cone crop at the Beech Creek Seed Orchard (1982–83 cone crop).

expected extractory efficiencies for several reasons. First of all, the cones were collected 1 week earlier than normal in order to avoid interfering with production cone collections. Thus the IMS sample cones were not quite mature and subject to case hardening.

Secondly, shipment of the cones was delayed, restricting natural cone opening prior to receipt at the cone analysis service. Actual field results from the bulk cone collections in this shortleaf source yielded nearly 1 pound of seed per bushel of cones. This figure indicated a more acceptable extraction efficiency than was predicted with the IMS sample cones.

Germination was not tested by the cone analysis service, but the general orchard collections from this shortleaf source yielded seed that showed 80% germination (fig. 4).

From closer analysis of the cone analysis data (table 1), several observations can be made:

- 1. An average of 79 developed seed per cone were extracted.
- The average seed potential for this shortleaf seed orchard was 101, which is

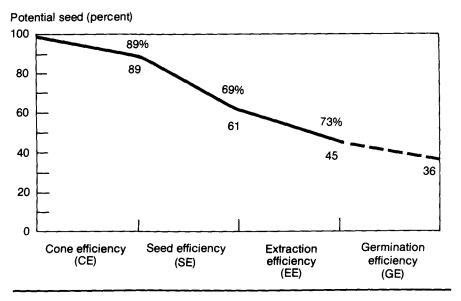


Figure 4—Seed orchard-to-nursery efficiency of the 1982–83 shortleaf pine seed crop.

slightly higher than the expected average of 88 to 90. The range was from 80 to 148, possibly indicating that those clones in the upper end of the range have some loblolly parents in their pedigree. Clone 42 in particular has longer needles and produces much larger cones than those normally characteristic of a shortleaf pine. It has also been suggested that the seed orchard environment, with the cultural regimes practiced there-for example, fertilization, thinning, subsoiling, etc.-may increase seed potential much like these practices increase flowering potential.

- The average percentage of first-year aborted ovules was 21%, with over 80% of the clones having 16% or less first-year abortions. These abortions are caused mostly by a lack of viable pollen and/or by feeding by nymphs of the leaffooted pine seed bug—Leptoglossus corculus (Say) (2). These first-year abortions seldom fall below 10 to 15% in any given year.
- The number of second-year ovule abortions was quite small, indicating that we had excellent control of the seed bugs early in the second growing season.
- 5. The average percentage of developed seed was 79%,

with 87% of these developing into full seeds.

6. As already mentioned the average seed efficiency was 69%. This value is expressed as the ratio of filled to potential seed. The loss of 31% of the potential seed can be broken down as follows: 21 % of the loss was from first-year abortions and has already been discussed, 10% of the loss was from second year abortions acrd empty seeds with both of these conditions brought about primarily by seedbug feeding. Another cause of empty seeds may be embryo abortions brought about when recessive lethal genes combine (3, 4).

The pattern and general trends shown by these results can be closely correlated to the pest management program during the 1982-83 cone crop development, which is summarized here.

The first pesticide application to this seed orchard was in February 1982, when carbofuran (Furadan 10-G) was applied at 4 ounces per inch dbh. Azinphosmethyl (Guthion 2L) applied at 3.5 gallons per 500 gallons of water) was sprayed on July 13 and monthly until September. The carbofuran should have protected the flower and conelet crop early in the growing season, yet there were moderate levels of first

| Clone  | TD  | DS% | EE% | A1% | A2%  | SEP  | FL% | SE% |
|--------|-----|-----|-----|-----|------|------|-----|-----|
| 15     | 74  | 80  | 16  | 16  | 4    | 80   | 95  | 76  |
| 16     | 26  | 17  | 82  | 82  | 1    | 90   | 87  | 14  |
| 17     | 74  | 82  | 86  | 18  | 0    | 108  | 92  | 76  |
| 22     | 82  | 72  | 73  | 28  | 0    | 124  | 87  | 62  |
| 23     | 74  | 92  | 55  | 8   | 0    | 90   | 93  | 86  |
| 27     | 96  | 87  | 80  | 13  | 1    | 112  | 92  | 79  |
| 30     | 70  | 90  | 46  | 10  | 0    | 90   | 93  | 83  |
| 32     | 83  | 83  | 46  | 13  | 4    | 98   | 67  | 55  |
| 36     | 80  | 84  | 88  | 16  | 0    | 88   | 88  | 74  |
| 37     | 103 | 87  | 87  | 13  | 0    | 102  | 91  | 79  |
| 40     | 80  | 80  | 51  | 20  | 0    | 86   | 71  | 57  |
| 42     | 111 | 91  | 96  | 9   | 0    | 148  | 93  | 84  |
| erall  |     |     |     |     |      |      |     |     |
| erages | 79* | 79† | 73* | 21† | .75† | 101† | 87† | 69† |

 Table 1—Clonal and overall averages 1982–83 Kentucky shortleaf cone analysis summary

\* Average of 120 sample cones (12 clones).

\*

TD = total developed seed, DS% = % developed seed, EE% = extraction efficiency, A1% = % first-year abortions, A2% = % second-year abortions, SEP = seed potential, FL% = % filled seed, SE% = seed efficiency %.

year ovule abortions. Possibly the carbofuran did give partial control, but its value may be questionable.

Monthly spraying of azinphosmethyl (Guthion) after July 1982 and fenvalerate (Pydrin) beginning in midMay 1983 gave excellent control until the cones reached near full size in July 1983. Following a scale insect outbreak. entomologists recommended that we discontinue spraying with fenvalerate and use malathion instead. If the damage from seedbugs had occurred during the early summer, (during fenvalerate protection periods), then one would expect to have substantial numbers of second-year ovule abor-

tions. Seedbug feeding on full-sized cones caused empty seeds rather than aborted ovules, thus one can assume the majority of the seedbug feeding occurred during July and beyond. Again empty seeds may not all be caused by seedbugs, but can also be caused by lethal gene combinations. Thus with 13% empty seed being extracted there was either a problem in late-season seedbug control, a problem with recessive genes, or a combination of these factors. However, 87% filled seed is very good seed yield, and it is doubtful that there is much opportunity for improvement.

#### Conclusion

it appears that the IMS is a valuable tool for seed orchard managers. If used on a continuing basis, orchard managers can evaluate both short and longterm changes in orchard productivity. When used in conjunction with cone analysis the manager can pinpoint when and where losses are occurring, and then determine if additional measures to protect the crop(s) are cost effective enough to justify the increased management costs.

As we build up several years of data, our ability to accurately predict seed yields will be greatly increased, as will our knowledge of the most crucial time periods in seed protection.

#### Literature Cited

- Bramlett, D.L.; Godbee, J.F., Jr. 1982. Inventory-monitoring system for southern pine seed orchards. Ga. For. Res. Pap. 28. Macon, GA: Georgia Forestry Commission.
- Bramlett, D.L.; Belcher, E.W., Jr.; DeBarr, G.L.; Hertel, G.D.; Karrfalt, R.P., Lantz, cw.:Miller, T.; Ware,

K.D.; Yates, H.O., III. 1977. (:one analysis of southern pines. Gen. Tech. Rep, SE-13. Asheville, NC: U.S. Department of Agriculture, Forest Service, Southeastern Forest Experiment Station.

 Bramlett, D.L.; Pepper, W.D. 1974. Seed Yield from a diallel cross in Virginia pine. In: Kraus, J. (ed.). Seed yield from southern pine seed orchards; Colloquium Proceedings, Georgia Resource Council 1974: 11-7.

 Franklin, E.C. 1969. Inbreeding depression in metrical traits of loblolly pine (*Pinus taeda*) L. as a result of self-pollination. Tech. Rep. 40. Raleigh, NC: NC State University School of Forestry.

## Propagating Black Willow From Cuttings in the Lower Rio Grande Valley, Texas

Robin S. Vora, Robert W. Schumacher, and Chestley L. Miller

Former forest ecologist and present refuge nanager, Rio Grande Valley National Wildlife Refuge, Alamo, TX, and farmer, Hidalgo, TX

Cuttings of black willow (Salix nigra) with diameters of 0.9 to 4.5 cm and lengths of about 50 to 150 cm were rooted successfully in the field in the Lower Rio Grande Valley, TX. Tree Planters' Notes 39(4):30-32; 1988

Black willow (Salix nigra Marsh.) is common in wet areas that are not permanently flooded in the eastern United States (6). The plant is also referred to as S. humboldtiana Willd. in the Lower Rio Grande Valley of south Texas and northeastern Mexico (3, 7). It grows rapidly, reaching 20 m in height, along levees, riverbanks, ponds, and resacas (former river channels that have become oxbow lakes). The Altamira oriole—Icterus gularis (Wagler) (2)-and perhaps other species of birds (7) use this tree for nesting sites.

The U.S. Department of the Interior, Fish and Wildlife Service is planting willow cuttings adjacent to resacas and the Rio Grande River in south Texas. Notes in the literature state that most willows can be grown from cuttings (4, 12). Nokes (11) stated that black willow would root from either root or stem cuttings set out in early spring before the buds leafed out. Maisenhelder and Heavrin (9) advised taking cuttings from 1- to 3-year-old seedlings or sprouts. These cuttings should be 50 cm long and from 1 to 2 cm in diameter at the small end. McKnight (10) also stated that cuttings should be from established young trees, preferably not more than 3 years old.

Briscoe (1) obtained a 67% survival rate with cuttings rooted between September and March, with March the best month (87 to 100% success). He used cuttings 40 cm in length and 0.5 to 4.8 cm in diameter. He had better success with butt-cuts (basal 40 cm) than second-cuts (next 40 cm). The mean heights of cuttings rooted in February and March were 115 to 150 cm after 5 months.

Maisenhelder (8) similarly stated that height growth of black willow averages about 120 cm the first year. Briscoe (1) suggested that cuttings with a large diameter might survive and grow better than smaller ones, and that longer cuttings might survive better than shorter ones.

Past research on black willow propagation has been confined to the lower Mississippi floodplain. A search of 18 files in the DIALOG database produced no titles on black willow propagation specific to south Texas. We conducted field trials to obtain information on desired diameter, length of cuttings, and expected survival in the Lower Rio Grande Valley.

#### Methods

Cuttings of black willow were rooted at a site adjacent to a resaca for 2 successive years. The site was located south of McAllen near the Pharr Settling Basin and about 1,100 m north of the Rio Grande River. The soil was a Matamoros silty clay, with the top 38 cm typically a calcareous, moderately alkaline, moist silty clay (5). The slope was less than 2%.

Cuttings were taken from trees of various ages adjacent to the resaca. Three hundred and ninety-four cuttings were placed in the margins of three ditches in late February 1985. The ditches were about 30 to 200 m from the edge of the resaca. One hundred and sixty-two cuttings were placed in the side of the ditch closer to the resaca (15 to 200 m from the edge) in late February 1986. All ditches were about 0.3 m deep.

Cuttings were watered once after planting. Survival checks were made on May 16, 1985, June 9, 1986, and January 9, 1987. Diameter of the cutting and length of the aboveground

Robin Vora is currently with the USDI Fish and Wildlife Service, Brunswick, GA. The authors thank Z. Labus and B.H. Smith for assistance with field measurements, and J.H. Everitt, R.I. Lonard, N.M. Gilbertson, and K. Manci for editorial review.

portion of the cutting were measured on June 9, 1986. Height of the live growth was measured on January 9, 1987. Precipitation records were kept at the Santa Ana National Wildlife Refuge, which is 10 km to the east.

We did not control the depth to which the cuttings were placed. Most were placed upright, to about 30 cm depth, and cuttings were typically 130 cm in total length. Several cuttings that assumed a more horizontal position after several months rooted nevertheless.

#### Results

Seventy-five (19%) of the cuttings planted in 1985 were alive after 3 months, but only 18 (4.5%) remained alive at the 16and 23-month checks (table 1). No cuttings died between the latter two checks in 1985. At the 16-month check, mean diameter of live cuttings was 3.5 cm and mean above-ground length of successful cuttings was 91 cm (table 2). Heights of the live portion of the cuttings ranged from 85 to 200 cm (mean = 158, standard deviation = 42) after 23 months.

Ninety-three (57%) of the cuttings planted in 1986 were alive after 3 months, and 84 (52%) survived 11 months (table 1). At the 3-month check, mean diameter of live cuttings was 2.1 cm and Table 1—Survival of black willow cuttings

|                  |     | Survival |     |     |     |     |     |     |     |
|------------------|-----|----------|-----|-----|-----|-----|-----|-----|-----|
| Cuttings planted |     | Зг       | no. | 11) | mo. | 16  | mo. | 23  | mo. |
| Date             | N   | No.      | %   | No. | %   | No. | %   | No. | %   |
| Feb. 85          | 394 | 75       | 19  |     | _   | 18  | 4.5 | 18  | 4.5 |
| Feb. 86          | 162 | 93       | 57  | 84  | 52  | -   |     | -   | -   |

#### Table 2—Size of successful cuttings

| Date<br>planted |      | Diameter<br>(cm) |         | Abov | e-ground I<br>(cm) | ength  |
|-----------------|------|------------------|---------|------|--------------------|--------|
|                 | Mean | SD               | Range   | Mean | SD                 | Range  |
| Feb. 85         | 3.5  | 0.6              | 2.5-4.5 | 91   | 12                 | 65-104 |
| Feb. 86         | 2.1  | 0.6              | 0.9-3.0 | 52   | 13                 | 20-109 |

mean above-ground length of successful cuttings was 52 cm (table 2). Heights of the live portion of the cuttings after 11 months ranged from 40 to 320 cm (mean = 165, standard deviation = 62). The plants had not yet dropped their leaves on January 9, 1987.

#### Discussion

Cuttings with diameters of 0.9 to 4.5 cm, and lengths of about 50 to 150 cm were rooted successfully. We have rooted black willow cuttings of up to 10 cm diameter adjacent to the water's edge at another site. Briscoe (1) suggested that larger and longer cuttings may be preferable, but our results were not as good as those obtained with shorter and smaller diameter cuttings. The smaller diameter cuttings placed in the ground in 1986 had much greater rooting success (52% vs. 4.5%). A greater portion of the 1986 cuttings were from smaller, presumably younger, trees.

The 1986 plantings had a smaller percentage of subterminal cuttings. Few basal cuts were used in either planting. The 1986 cuttings were placed in a ditch that was closer to the resaca, where soil moisture may have been slightly higher than the site where the 1985 cuttings were planted. Precipitation, however, was 179% greater in 1985 for both the 2-month (66 vs. 37 mm) and 8-month (530 vs. 296 mm) periods after cuttings were placed in the ground.

Other possible reasons for the great difference in rooting success between the 2 years may include differences in physio-

logical conditions of the parent trees when cuttings were taken or other differences in climatic or soil conditions. Overall, results were not as good as that reported for the lower Mississippi floodplain (1, 8, 9).

Additional studies are needed to determine the optimum month for rooting cuttings, diameter and length of cuttings, depth at which to set cuttings, age and size of parent trees, and basal versus subterminal cuttings. Until these studies are completed, we recommend rooting cuttings in January or early February in the Lower Rio Grande Valley, and taking basal cuttings from smaller size seedlings and sprouts. Cuttings should be set 40 cm into the ground, either in a hole punched with a planting rod or in the slit made with a subsoil plow as recommended by Maisenhelder and Heavrin (9).

#### Literature Cited

- Briscoe, C.B. 1963. Rooting cuttings of cottonwood, willow, and sycamore. Journal of Forestry 61: 51-53.
- Carter, M.D. 1981. Unpublished data. Santa Ana National Wildlife Refuge, Alamo, TX.
- Correll, D.S.; Johnston, M.C. 1970. Manual of the vascular plants of Texas. Renner, TX: Texas Research Foundation. 1, 881 p.
- Goodding, L.N. 1940. Willows in region VIII: notes on their classification, distribution, and present significance, with suggestions for their use in erosion control. Reg. Bull. 65, Plant Study Ser. 2. Albuquerque, NM: U.S. Department of Agriculture, Soil Conservation Service. 27 p.
- Jacobs, J.L. 1981. Soil Survey of Hidalgo County, Texas. Alice, TX: U.S. Department of Agriculture, Soil Conservation Service. 92 p.
- Krinard, R.M. 1985. Black willow: an American wood. FS-271. Washington, DC: U.S. Department of Agriculture, Forest Service. 6 p.

- Lonard, R.I.; Everitt, J.H.; Judd, F.W. 1988. Woody plants of the Lower Rio Grande Valley, Texas. Austin, TX: Texas Memorial Museum Press.
- Maisenhelder, L.C. 1957. Propagation of some delta hardwoods by rooting. In: Proceedings, Fourth southern forest tree improvement conference; 8-9 January 1957; Athens, GA. Athens, GA: University of Georgia: 55-58.
- Maisenhelder, L.C.; Heavrin, C.A. 1956. Silvics and silviculture of the pioneer hardwoods-cottonwood and willow. Proceedings, Society of American Foresters; 15-17 October 1956; Memphis, TN. Washington, DC: Society of American Foresters: 73-75.
- McKnight, J.S. 1957. Black willow: hints for management. Forests & People (3rd quarter). 3 p.
- Nokes, J. 1986. How to grow native plants. Austin, TX: Texas Monthly Press: 313-314.
- Vines, R.A. 1976. Trees, shrubs, and woody vines of the Southwest. Austin, TX: University of Texas Press. 1.104p.

# Graded Northern Red Oak Planting Stock: Dimensions and Outplanting Performance

#### Andrew M. Gordon

Assistant professor, University of Guelph, Ontario Agricultural College, Department of Environmental Biology, Guelph, ON

Data on the initial stem diameter and height growth of graded 1 + 0 and 1 + 1 northern red oak stock (Quercus rubra L.) are presented. If shoot clipping or prescribed burning is to be used after planting, grading of stock appears to be of little use. Tree Planters' Notes 39(4):33-35; 1988.

Northern red oak is a valuable hardwood with a range extending over much of eastern North America. In Ontario, the species occurs on many site types, but at the northern part of its range it is most often found in dry ecoclimates on shallow-to-bedrock sites, on soils derived from glacial till. Good growth of red oak can be expected on these sites, in the absence of strong competition from sugar maple (Acer saccharum Marsh.) and American beech (Fagus grandifolia Ehrh.). However, regeneration of red oak stands is a problem in that acorns are a preferred food source for squirrels, and deer exert a strong browsing pressure on any recently established stems. The problem is compounded in the absence of fire, which often acts as a control upon competition.

With management foresters

This work was supported financially by the Canada-Ontario Forest Resource Development Agreement, which is funded jointly by the Canadian Forestry Service and the Ontario Ministry of Natural Resources. from the provincial Ministry of Natural Resources, I have initiated tests of a variety of silvicultural techniques to enhance the regeneration of red oak, generally following the prescriptions suggested by Johnson (2). We incorporated herbicide and burning treatments to control competition into a replicated (blocks = 3) shelterwood and underplant system using 1 + 0and 1 + 1 red oak stock. (Each "cell" within a treatment received 64 trees at 2-m by 2-m spacing.) Due to the variability in size and quality of red oak stock obtained from the nursery, we felt it necessary to grade, measure, and apportion the stock to the treatment "cells" in order to avoid bias to one type, size or class of stock. The following information on initial dimensions of this graded stock may be of use to forest managers who deal with the regeneration of red oak forests.

#### **Materials and Methods**

Northern red oak stock was obtained in the spring of 1986 from the Ontario Ministry of Natural Resources Midhurst Nursery, near Barrie, Ontario (Ontario Site Region 6E). The 1 + 0 stock was initially planted with 8 cm between acorns and 14 cm between drills. It was lifted in the fall of 1985 and overwintered in cold storage. The 1 + 1 stock was transplanted by hand to a 45-cm by 45-cm spacing and lifted in the spring of 1986. Neither stock was root pruned. Stock was grown in a loamy, medium-fine sand of moderate fertility (data on file, Midhurst Nursery) and a pH of 6.8.

Before outplanting, stock was graded according to the criteria of Stroempl (5). This four-grade system is similar to that used by Johnson (1), but it also takes into account stem form and the health of buds and roots in addition to seedling size. Seedlings of grades 1 to 3 are considered acceptable for planting; grade 4 seedlings are culled. Stem diameters were measured with a vernier-scale caliper at 2 cm above the root collar (root collar diameter, RCD). Seedlings were then outplanted according to the experimental design described in the Introduction. Planters were instructed on depth and method of planting; operational heights (ground to tallest shoot) were then recorded. Further information on treatment effects upon subsequent growth and survival of outplanted oaks is presently being compiled.

#### **Results and Discussion**

Even the 1 + 1 stock obtained from Midhurst Nursery failed to reach the minimum root collar diameters recommended for planting by Stroempl (5), 8 mm, and Johnson (1), 10 mm (table

1). In fact, both the 1 + 0 and 1 + 1 stock used here would be classified by Johnson and others (3) as "small" 1 + 0 stock. This may reflect year-to-year or geographic variation in climatic conditions at the nursery. Of more interest is the fact that very little variation occurs in stem diameter or height (table 1) for either the 1 + 0 or 1 + 1 stock between grades, possibly because of the emphasis of the grading system on stem form, or because of the small size of the stock itself. This is true for stem diameter even when grade 4 cull stock is considered (table 1). Thus, if clipping (3) or prescribed burning (4) is to be used to enhance single-shoot growth, then it is probably not necessary to grade red oak stock beyond removing culls. This is partially confirmed by field observations on the growth of the outplanted 1 + 0 and 1 + 1 red oak stock (table 2).

In comparing 1 + 0 and 1 + 1 red oak stock, it might appear from the data on stem diameters that it is not worthwhile to transplant 1 + 0 stock. However, although stem diameter is only slightly larger in the 1 + 1 stock (table 1), regardless of grade, it is enough to place the older stock marginally in the "large" seedling class (RCD basis) of Stroempl (5). (The 1 + 0 stock is only slightly above the range given by Stroempl (5) for "small" **Table 1**—Stem diameter at 2 cm above root collar and initial height after outplanting (ground to tallest shoot) of 1 + 0 and 1 + 1 northern red oak nursery stock, by grade

|           | Root collar d | ameter (mm) | Initial he | eight (cm)    |
|-----------|---------------|-------------|------------|---------------|
|           | 1 + 0         | 1 + 1       | 1 = 0      | 1 ± 1         |
| Grade 1   |               |             |            |               |
| Mean ± SE | 6.8 ± .07     | 7.6 = .19   | 22.5 ± .5  | 50.8 ± 1.2    |
| Range     | 4.8-10.3      | 4.5-12.3    | 12-46      | 26-70         |
| N         | 182           | 68          | 177        | 66            |
| Grade 2   |               |             |            |               |
| Mean ± SE | 6.6 ± .06     | 7.8 ± .10   | 24.5 ± .4  | $46.4 \pm .6$ |
| Range     | 4.1-10.9      | 4.4-13.7    | 10-55      | 25-80         |
| N         | 322           | 264         | 310        | 268           |
| Grade 3   |               |             |            |               |
| Mean ± SE | $6.7 \pm .06$ | 7.8 = .11   | 25.9 ± .9  | 42.6 ± .6     |
| Range     | 4.2-10.3      | 4.3-13.8    | 13-63      | 21-67         |
| N         | 321           | 245         | 83         | 240           |
| Grade 4*  |               |             |            |               |
| Mean ± SE | $6.5 \pm 0.9$ | -           | -          | -             |
| Range     | 4.3-10.2      | -           | -          | -             |
| N         | 130           | -           | -          |               |

Not acceptable under Stroempi's system of grading (6), included for information only:

**Table 2**—Dominant shoot growth for the 1987 growing season in 1 + 0 and 1 + 1 northern red oak nursery stock, by grade

|         | Mean shoot growth + SE (cm) |                |            |  |  |  |  |
|---------|-----------------------------|----------------|------------|--|--|--|--|
|         | 1 + 0                       | 1 + 1          | Difference |  |  |  |  |
| Grade 1 | 24.2 ± 3.1                  | 40.7 ± 7.8     | 16.5       |  |  |  |  |
| Grade 2 | 22.8 ± 2.1                  | $36.9 \pm 3.0$ | 14.1       |  |  |  |  |
| Grade 3 | 36.6 ± 6.1                  | 31.0 ± 3.7     | - 5.6      |  |  |  |  |

Seedings were underplanted in spring 1986 beneath a residual stand of tolerant hardwoods. These hardwoods resulted from a shelterwood cut (fall 1985) that removed 50% of the basal area of the timber at the site.

stock.) The height data presented in table 2 give a better illustration of the added effect of an extra year in the nursery; the 1 + 1 stock is approximately twice as high as the 1 + 0 stock. This is indicative, too, of the generally larger root systems found on the 1 + 1 stock. This is an important criterion to con-

sider, especially if root pruning is contemplated as suggested by Johnson (1). It is also likely that seedlings with large root systems and a minimum diameter of 8 mm (5) will be better able to withstand the effects of prescribed burning.

The beneficial effect of using the larger 1 + 1 stock, even in a situation where burning or clipping is not considered, can be seen in table 2. Although variation in 1987 dominant shoot growth occurred between grades, the added year in the nursery appears to have substantially enhanced field performance, at least in terms of height growth. This is true for both grade 1 and grade 2 stock.

Regardless of assigned grade, many seedlings suffer top mortality and dominance is often assumed by a rapidly growing branch initiated at a lower lateral bud. To avoid poor stem form, operational clipping or burning should be considered. This statement must be qualified by the fact that very little is known about the minimum size of stem diameter required to withstand an operational burn. This is an important consideration because the mortality of red oak seedlings in a burn is directly related to root collar temperature (2). Of course, in a competition-free situation where burning or clipping is not contemplated, stem form is of utmost importance and stock should be graded at the nursery. This assumes a correlation of seedling stem form with stem form at a later age, a likely event barring major browse or environmental (e.g., ice) damage. If grading is undertaken, the recommendations of

Stroempl (5) should be followed; particular attention should be paid to the quality and size of terminal buds.

The grading system employed in this study was derived principally from a morphological grading system for 2 + 0 red oak stock. The study discussed here employed 1 + 0 and 1 + 1stock, mainly because of availability. Morphologically, both stock types fit the criteria described by Stroempl (5) quite well, although, possibly because of transplanting (1 + 1), there were seedlings in all grades that went below the cull size specified by Stroempl (5), which is 4.5 mm. In Ontario nurseries, transplanting red oak is used primarily to enhance root growth; to obtain maximum root development and RCD, 1 + 2stock is usually grown. However, even with 1 + 1 stock, increased height growth is possible (table 2), but decreased or reduced diameter growth may be noticed. Thus, the minimum cull diameter given by Stroempl (5) may be too high when 1 + 1 (or 1 + 0) stock is being considered. Due to cost and the reduced growth associated with transplanting, 2 + 0 red oak stock that has been undercut to increase root fibrosity (1) may be a more desirable stock type.

Forest managers dealing with red oak stock in Ontario and si milar climatic zones can expect good survivorship of red oak seedlings that are planted carefully. Older, larger stock is preferred; it should be graded and culls discarded at the nursery if shoot clipping or burning after planting will not be considered. If either of these is contemplated, grading may be of little benefit.

#### References

- 1. Johnson, P.S. 1987. Personal communicat ion.
- Johnson, P.S. 1984. Responses of planted northern red oak to three overstory treatments. Canadian Journal of Forest Research 14:53&-542.
- Johnson, P.S. 1974. Survival and growth of northern red oak seedlings following a prescribed burn. Res. Note NC-177. St. Paul, MN: U.S. Department of Agriculture, Forest Service, North Central Forest Experiment Station: 3.
- Johnson, P.S.; Novinger, S.L.; Mares, W.G. 1984. Root, shoot, and leaf area growth potentials of northern red oak planting stock. Forest Science 30(4):1017-1026.
- Nyland, R.D.; Abrahamson, L.P.; Adams, K.B. 1983. Use of prescribed fire for regenerating red and white oak in New York. In: Proceedings, 1982 conference of the Society of American Foresters; 1982 September; Cincinnati, OH. Washington, DC: Society of American Foresters: 163-167.
- Stroempl, G. 1985. Grading northern red oak planting stock. Tree Planters' Notes 36(1):15-18.

## **Pregermination Treatment Hastens Emergence** of Loblolly Pine Seedlings

James N. Boyer, David B. South, Raymond C. France, and Douglas J. Sharp

Research associate and assistant professor, Auburn University Southern Forest Nursery Management Cooperative and Alabama Agricultural Experiment Station, Auburn; nursery section leader and nursery supervisor, International Paper Company, Bainbridge, GA and Bluff City, AR, respectively

A pregermination treatment in which loblolly pine (Pinus taeda L.) seeds were placed in a warm, lighted, aerated water bath was tested as a method to hasten germination. The treatment significantly reduced the time between sowing and emergence, but did not affect the variation in emergence timing. Seedling morphology was not significantly affected by the pregermination treatment. Tree Planters' Notes 39(4):36-38; 1988.

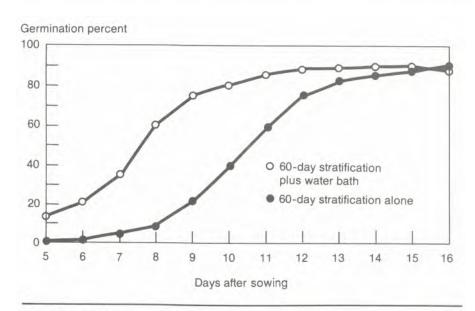
The germination of loblolly pine (*Pinus taeda* L.) can be hastened by seed stratification (2, 3). Rapid germination is necessary to avoid seed loss due to heavy rains, reduce the period of susceptibility to certain diseases, improve crop uniformity, and increase seedling size.

Barnett (1) developed a method to germinate pine seeds to prepare them for "fluid drilling." The objectives of this experiment were (a) to adapt this method to traditional sowing methods used in the nursery and (b) to test the method's effects on the speed and uniformity of seed germination and, in turn, the morphological characteristics and uniformity of the resulting seedling crop. We have termed this treatment "pregermination" because germination is initiated prior to sowing. Because emerging radicles would be damaged using traditional sowing methods, Barnett's procedures were modified so that the germination process was stopped when the seed coat cracked, prior to emergence of the radicles.

#### **Materials and Methods**

Loblolly pine seeds used in this test were from two half-sib families provided by Interna tio nal Paper Company (IPCO) One family was from a first-generation seed orchard (family I) and the other came from a second-generation orchard (family II).

All seeds were stratified for 60 days. Half the seeds also were given a pregermination treatment for 3 days, which consisted of an aerated water bath at 24 °C. The water bath was kept under constant fluorescent lighting. Seeds were sown by hand on May 5, 1985, at IPCO's nursery near Bluff City, AK. Plot size was 0.6 m by 1.2 m (bed width), with 240 seeds sown per plot (2



**Figure 1**—Cumulative germination curves for family 1 seed stratified for 60 days, with and without pregermination (warm soak) treatment.

cm apart in rows 15 cm apart). Treatments were replicated six ti mes. Germination was monitored daily from May 10 until May 21. Seedlings were lifted from each plot in December 1985 and measured for height, diameter, shoot dry weight, and root dry weight. Separate analyses of variance for germination and morphological characteristics were conducted or each family.

#### **Results and Discuss**

The pregermination treatment significantly hastened germina-

tion for both families (figs. 1 and 2, table 1). Mean time to emergence was reduced by 3 days for family I, and by about 2 days for family II. Despite the more rapid germination, the uniformity of emergence was not affected. The standard deviation for days to emergence was not reduced by the pregermination treatment (family I, SD = 1.76and 1.71 for pregermination and control, respectively; family II = 1.62 and 1.62). Therefore, placing seeds in the warm water bath was equivalent to "sowing" 3 days earlier. Because the uni-

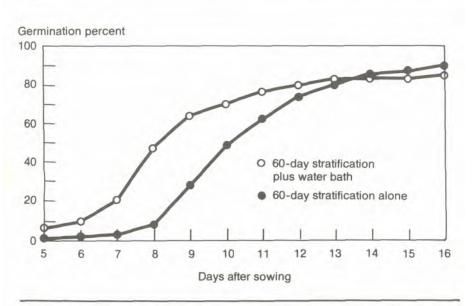


Figure 2—Cumulative germination curves for family II seed stratified for 60 days, with and without pregermination (warm soak) treatment.

formity of emergence was not improved by the pregermination treatment, seedling uniformity was not affected (SD for diameter, family I = 1.01 and 1.02 for pregermination and control, respectively; family II = 1.16and 1.06). Therefore, results from this and other studies (4) suggest that in order to improve seedling uniformity, the uniformity of emergence must be increased.

In a previous study, a similar pregermination treatment increased seedling diameter by 1.4% for each day emergence was accelerated (3). In this study, however, while diameters of pregerminated seedlings averaged 1.5 and 2.3% higher per day for family I and family II, respectively, these differences were not significant at the 5% level (table 2). Root dry weight and shoot—root ratio showed even greater relative increases for both families, but were not significant at the 5% level.

#### **Summary and Conclusions**

The pregermination treatment (aerated, lighted, warm water bath) tested in this experiment significantly reduced the time required for germination when computed as days after sowing. However, if one considers day 0 to be the day seeds were placed in warm water, the pregermina**Table 1**—Seed germination and seedling survival results for pregermination treatment (60-day stratification followed by warm soak) and control (60-day stratification alone)

| Variable       |              | Family I |        |              | Family II |        |  |  |
|----------------|--------------|----------|--------|--------------|-----------|--------|--|--|
|                | Warm<br>soak | Control  | P>F    | Warm<br>soak | Control   | P≥F    |  |  |
| G-50 (field)*  | 8.2          | 11.0     | 0.0001 | 8.8          | 10.5      | 0.0041 |  |  |
| G-50 (lotal)†  | 11.2         | 11.0     | 0.3632 | 11.8         | 10.5      | 0.0103 |  |  |
| Germination %‡ | 91.5         | 92.0     | 0.7174 | 85.6         | 89.2      | 0.0291 |  |  |
| Tree percent§  | 86.9         | 86.7     | 0.9744 | 76.1         | 88.0      | 0.1454 |  |  |

G<sub>50</sub> number of days required for 50% of the seed to germinate.

Days counted from sowing for both treatments

(Bays counted from beginning of warm soak tor pregermination treatment.

tTotal germination 16 days after sowing (percent of seed sown).

§Total live trees at end of season (percent of seed sown).

Table 2—Seedling morphology results for pregermination treatment(60-day stratification followed by warm soak) and control (60-daystratification alone)

| Variable         | Family I     |         |        | Family II    |         |        |  |
|------------------|--------------|---------|--------|--------------|---------|--------|--|
|                  | Warm<br>soak | Control | P≥F    | Warm<br>Soak | Control | P≥F    |  |
| Diameter (mm)    | 3.80         | 3.64    | 0.0674 | 3.81         | 3.65    | 0.3844 |  |
| Height (cm)      | 22.9         | 22.9    | 0.9445 | 22.4         | 22.9    | 0.5613 |  |
| Shoot wt. (g)    | 2.75         | 2.69    | 0.6837 | 2.83         | 2.94    | 0.6131 |  |
| Root wt. (g)     | 0.90         | 0.67    | 0.1043 | 0.85         | 0.78    | 0.2893 |  |
| Total wt. (g)    | 3.65         | 3.35    | 0.1749 | 3.69         | 3.72    | 0.9011 |  |
| Shoot/root (g/g) | 3.29         | 4.07    | 0.0644 | 3.37         | 3.77    | 0.0571 |  |

tion treatment did not hasten germination. Rather, the warm water bath caused the germination process to begin sooner. Although early field emergence may influence seedling morphology, the differences were not significant in this study. This treatment may, however, reduce the time between sowing and seedling establishment, which would make a washout by heavy rain less likely. This procedure will be most effective if the pregermination treatment is coordinated with proper field conditions. If rainy weather delays field sowing, the "pregerminated" seeds will either have to be chilled or redried in order to delay germination until the seedbeds dry out.

#### **Literature Cited**

- Barnett, J.P. 1985. Fluid drilling —a technique for improving nursery seedling establishment. Proceedings, third biennial southern silvicultural research conference; 7-8 November 1984; Atlanta, GA. Shoulders, E., ed. Gen. Tech. Rep. 50-54. New Orleans, LA: U.S. Department of Agriculture, Forest Service, Southern Forest Experiment Station.
- Barnett, J.P.; McLemore, B.F. 1984. Germination speed as a predictor of nursery seedling performance. Southern Journal of Applied Forestry 8(3):157-162.
- Boyer, J.N.; South, D.B.; Muller, C.; Vanderveer, H.; Chapman, W.; Rayfield, W.1985. Speed of germination affects diameter at lifting of nursery-grown loblolly pine seedlings. Southern Journal of Applied Forestry 9(4):243-247.
- Boyer, J.N.; Duba, S.E.; South, D.B. 1987. Emergence timing affects root collar diameter and mortality in loblolly pine seedbeds. New Forest 1(2):135-140.