United States Department of Agriculture Forest Service

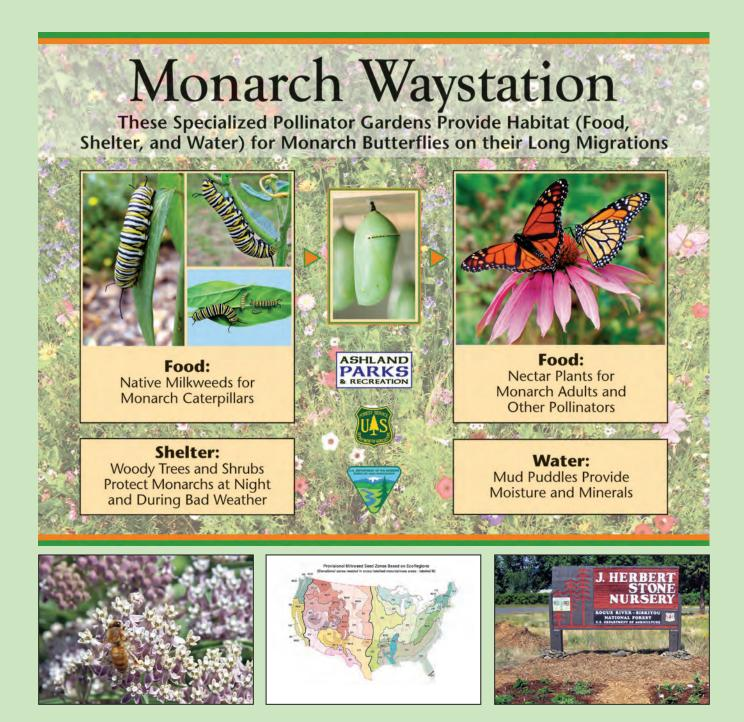


Volume 34 • Issue 1 & 2



## **Forest Nursery Notes**

## **Summer 2014**





**Cover Image:** Monarch Waystation sign and associated illustrations



Please send address changes to Rae Watson. You may use the Literature Order Form at the end of the New Nursery Literature section.

You can now subscribe to FNN or update your listing on the Reforestation, Nurseries, and Genetic Resources website: http://www.rngr.net/publications/subscribe

> This international technology transfer service is printed by the U.S. Department of Agriculture, Forest Service, Rocky Mountain Research Station, with funding from the Forest Service, State and Private Forestry, through the Center for Reforestation, Nurseries, and Genetics Resources.

## Forest Nursery Notes Team

#### R. Kasten Dumroese, Editor-In-Chief

USDA Forest Service Rocky Mountain Research Station 1221 S. Main Street Moscow, ID 83843-4211 TEL: 208.883.2324 FAX: 208.883.2318 E-Mail: kdumroese@fs.fed.us

#### Tom D. Landis, Lead Author & Editor

Forest Nursery Consultant 3248 Sycamore Way Medford, OR 97504-9005 TEL: 541.210.8108 FAX: 541.858.6110 E-Mail: nurseries@aol.com

#### Rae Watson, Requests & Mailing List

Dorena Genetic Resource Center 34963 Shoreview Drive Cottage Grove, OR 97424 TEL: 541.767.5717 FAX: 541.858.6110 E-Mail: rewatson@fs.fed.us

#### Laura Bojanowski, Library Services

USDA Forest Service Rocky Mountain Research Station 240 West Prospect Road Fort Collins, CO 80526-2098 TEL: 970.498.1284 E-Mail: lbojanowski@fs.fed.us

The U.S. Department of Agriculture (USDA) prohibits discrimination in all its programs and activities on the basis of race, color, national origin, age, disability, and where applicable, sex, marital status, familial status, parental status, religion, sexual orientation, genetic information, political beliefs, reprisal, or because all or part of an individual's income is derived from any public assistance program. (Not all prohibited bases apply to all programs.) Persons with disabilities who require alternative means for communication of program information (Braille, large print, audiotape, etc.) should contact USDA's TARGET Center at (202) 720-2600 (voice and TDD). To file a complaint of discrimination, write USDA, Director, Office of Civil Rights, 1400 Independence Avenue, S.W., Washington, D.C. 20250-9410, or call (800) 795-3272 (voice) or (202)720-6382 (TDD). USDA is an equal opportunity provider and employer.

## Create a Pollinator Garden at Your Nursery: An Emphasis on Monarch Butterflies

#### by Thomas D. Landis, R. Kasten Dumroese, and Matthew E. Horning

We realize that this type of article is a departure for FNN readers but feel that it is important for forest, conservation, and native plant nurseries to be good environmental stewards. In addition, establishing a pollinator garden at your nursery can be good for business, too. Demonstrating the role and beauty of native plants and their pollinators, particulary in a small garden setting, might be a way to improve sales. The plight of pollinators has been in the news a lot lately, and many species of bees, butterflies and other insect pollinators, as well as bats and birds that pollinate, are in serious trouble.

## 1. The decline of pollinators

The causes behind the decline in pollinators are many, but most can be related either directly or indirectly to human activity. Habitat loss is always near the top of the list-habitat destruction or fragmentation into small, disperse patches threatens all types of insect pollinators (Mader and others 2011). For European honeybees, Colony Collapse Disorder (CCD) has been causing serious problems since 2006. Annual losses have averaged about 33% with a third of these losses attributed to CCD (USDA ARS 2014). A nationwide survey of bumblebees found that several species have declined substantially during the past 2 to 3 decades and are completely missing from entire regions where they had occurred historically (Stokstad 2014). Monarch butterflies (Danaus plexippus L.) are an interesting example of pollinator decline because, unlike many other organisms that decline or become extinct because they rely on one specialized habitat, monarchs are generalists that thrived all across North America—that is, until recently.

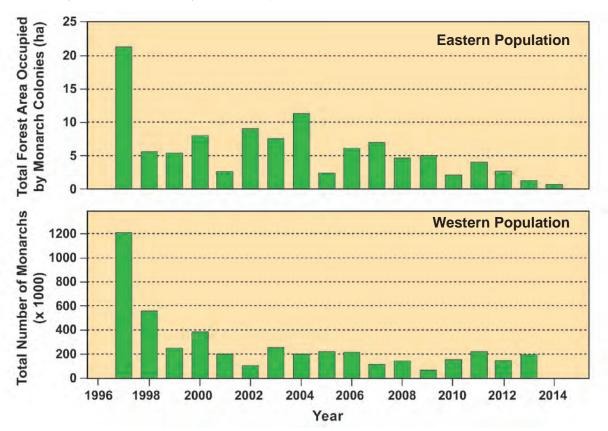


Figure 1 - Although monarchs used to be among the most common butterflies in the United States, overwintering counts of the eastern (upper) and western populations (lower) have declined drastically during the last 2 decades (A, modified from Rendon-Salinas and Tavera-Alonso 2013; B, modified from Jepsen and others 2010).

## 1.1 The population crash of monarch butterflies

With its large size and striking orange and black coloration, the monarch butterfly has been considered the most well-known butterfly in the world (Commission for Environmental Cooperation 2008). The monarch is a tropical butterfly that has been able to colonize much of temperate North America through annual migrations. Indeed, their long distance migrations to overwintering sites in Mexico and California are among the most unique and spectacular biological phenomena in the world (Luna and Dumroese 2013).

Like many school children, we learned one of our first biology lessons from capturing monarch caterpillars and watching their magical transformation into beautiful butterflies. In fact, in southern Kansas where Tom grew up, monarchs were so common that he remembers wishing he could find some other butterflies to collect for his Boy Scout merit badge. Unfortunately, things have changed. Surveys taken at overwintering sites confirmed our observations that monarch populations had experienced a major collapse in recent years; and, what is more alarming is how quickly this happened. Population levels of the eastern and western groups have crashed in during the past 2 decades (Figure 1). From 1999 through 2010, the eastern monarch group plummeted 81% (Pleasants and Oberhauser 2013). Similarly, annual surveys of the western group overwintering on the California Coast have revealed a nearly 90% percent decline during the last decade (Jepsen and others 2010).

# 2. Creating and maintaining pollinator gardens

Many organizations and, most notably the Xerces Society, have been advocating for better protection of all types of native pollinators, and how to create beneficial habitat ("pollinator gardens") with native

## International Effort to Ensure Conservation of Monarch Butterflies and Other Pollinators

On 19 February 2014 in Toluca, Mexico, President Barack Obama, President Peña Nieto, and Prime Minister Stephen Harper issued a joint statement on behalf of the countries of North America. Of particular interest was this: "We will continue to collaborate in the protection of our region's biodiversity and to address other environmental challenges... Our governments will establish a working group to ensure the conservation of the Monarch butterfly, a species that symbolizes our association" (our emphasis). As a follow-up, President Obama issued a Presidential Memorandum on 20 June 2014 to create a federal strategy to promote pollinator health. This memorandum established a Pollinator Health Task Force to be co-chaired by the Department of Agriculture (USDA) and Environmental Protection Agency with representation by many federal agencies, including the Department of the Interior (USDI). This task force has 180 days to produce a Research Action Plan that specifically includes two notable items: 1) "assessments of the status of native pollinators, including the Monarch butterfly and bees, and modeling of native pollinator populations and habitats" and 2) "strategies for developing affordable seed mixes, including native pollinator-friendly plants, for maintenance of honey bees and other pollinators, and guidelines for and evaluations of the effectiveness of using pollinator-friendly seed mixes for restoration and reclamation projects." The task force is also preparing a public education plan, recommending methods to develop public-private partnerships, and identifying methods for increasing and improving pollinator habitat. Specifically, the USDA and USDI have just 90 days to "develop best management practices for executive departments and agencies to enhance pollinator habitat on Federal lands." Currently, the Forest Service is responding to the memorandum in several ways, including development of "The Conservation and Management of Monarchs on the Nation's National Forests and Grasslands: A Strategic Framework." Supporting documentation to the President's memo included this specific language about monarch butterflies: "Population declines have also been observed for other contributing pollinator species, such as Monarch butterflies, which migrate from Mexico across the United States to Canada each year, returning to overwinter in the same few forests in Mexico. The Monarch butterfly migration, an iconic natural phenomenon that has an estimated economic value in the billions of dollars, sank to the lowest recorded levels this winter, with an imminent risk of failure." This memorandum from President Obama is extensive and detailed, and looks like it could be a boon for those of us in the native plant business.



plants (Figure 2A). Entire books have been devoted to the need for pollinator habitat and how native plants can be used to support all types of wildlife (Tallamy 2013). Like all animals, monarchs and other pollinators need specific habitats (food, shelter, and water) for breeding and, for migrants like monarchs, during overwintering. Much has been written about the need for protection of monarch overwintering sites and the restoration of these critical habitats (Commission for Environmental Cooperation 2008). Although most of us cannot directly control overwintering habitat, forest, conservation and native plant nurseries can increase breeding habitats for all pollinators by converting their marginal lands and landscapes into pollinator gardens (Figure 2B). Just about every nursery we visit has an ugly, weedy "bone yard" in a back corner that could be used for a pollinator garden. Of course, a garden in a prominent location visible to guests and customers is even better. And, fortunately, pollinator gardens will support a wide variety of pollinators, including monarch butterflies. Pollinator gardens provide these essential characteristics: 1) a balance of sun and shelter; 2) a variety of native plants that

Figure 2 - Pollinator gardens are a popular way to create habitat for bees, butterflies, and other insects (A). Forest, conservation, and native plant nurseries can serve their communities by establishing pollinator gardens, such as this monarch waystation (B) (A, from Mader and others 2011).



serve as food for larvae; 3) pollen and nectar food plants for adults; 4) water; and 5) a pesticide-free zone.

## 2.1 Sunlight and shelter

Because all insect pollinators are cold-blooded pollinator gardens should be located in a sunny location and receive direct sunlight for at least 6 to 8 hours a day. Monarchs (and most pollinators) are most active above 50 °F (10 °C), and only fly during daylight hours (Oberhaeuser and Solensky 2006; Journey North 2014). Southeast aspects are ideal because they receive morning sun for a quick warm-up but do not get too hot during summer afternoons. Pollinator gardens should also be sheltered from prevailing winds by woody trees and shrubs. Conifers or evergreen hedges are ideal because they provide both wind protection and a place for pollinators to rest overnight. Position woody plants so that they do not shade your pollinator plants, however, as most need full sunlight.

## 2.2 Native plants as food

Adult butterflies and their caterpillar larvae use plants for food, and it is important to distinguish between native plants (originally found in your local area) and introduced garden plants or cultivars (cultivated varieties). The caterpillars of most butterflies use only one plant genus for food, and these are known as host plants; a few butterflies can utilize several plant genera (Table 1). By contrast, adult butterflies can use a wide variety of native and introduced plants for food. Although backyard pollinator gardens can use native and introduced plants, pollinator gardens at nurseries and elsewhere in the natural environment should only use natives to prevent the possibility of introduced plants escaping and becoming invasive weeds. It is best to plant species in groups or clumps because this makes them more attractive to pollinators. Scatter these clumps randomly rather than planting in rows to make the site appear more natural (Mader and others 2011). Small groups of plants, such as milkweeds, are best because large plantings attract predators and parasites (Taylor, as quoted in Conniff 2013)

## 2.3 Nectar plants

Pollinators obtain energy from the pollen and nectar of a wide variety of flowering plants. Nectar is high in sugars but also contains other important food components, such as amino acids (Nicolson and others 2007). Lists of good non-native nectar plants can be found on-line (for example, Monarch Watch 2014a) and in books (for example, Mader and others 2011; Holm 2013). It is much more difficult, however, to find information on the best native nectar species for a specific region. The California Horticultural Society has published "California Native Nectar Plants for Butterflies and Day-flying Moths" that lists common insect-plant associations (Caldwell 2014). We realize that some native plant nurseries already have good lists: for example, the Doak Creek Nursery lists "The Top 20" native butterfly host and nectar plants for the Lane County (Oregon) garden (Newhouse 2012).

When selecting nectar plants for your pollinator garden, choose perennials over annuals and consider small-statured shrubs that can provide nectar as well as shelter. Just because a native flower is blooming, however, does not mean that it is a good nectar producer. An example is the very common California poppy (*Eschscholzia californica*), which produces no nectar (Thorp 2014).

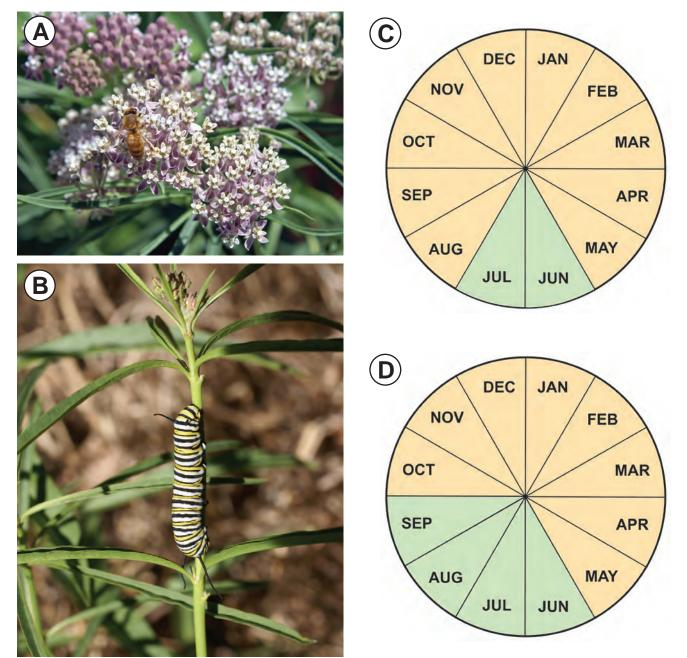
Common name	Scientific name	Host plants	Source
Monarch butterfly	Danaus plexippus	Asclepias spp., milkweed	Neill (2001)
Pale swallowtail butterfly	Papilio eurymedon	<i>Ceanothus</i> spp., ceanonthus; <i>Alnus</i> spp., alders; <i>Rhamnus</i> spp., buckthorns	Neill (2001)
Western white butterfly	Pieris occidentalis	Brassicaceae, mustard family	Neill (2001)
Mourning cloak butterfly	Nymphalis antiopa	Salix spp., willows	Neill (2001)
Regal fritillary	Speyeria idalia	Viola spp., violets	Nyberg and Haley (2014)
Oregon silverspot	Speyeria zerene hippolyta	Viola spp., violets	Bartow (2014)
Spicebush swallowtail	Papilio troilus	Persea borbonia, redbay; Lindera spp., spicebush	Hughes and Smith (2014)
Painted lady	Vanessa cardui	Cirsium spp., thistles; Urtica spp. nettles	Janz (2005)
Silver-spotted skipper	Epargyreus clarus	Robinia pseudoacacia, black locust; Fabaceae, legumes	Weiss and others (2003)

 Table 1 - Caterpillars of butterflies are obligate feeders on specific host plants.

Some native host plants, including milkweeds, are also very good nectar producers (Figure 3A&B). The timing of flowering and therefore nectar production is of critical importance, so select a suite of plants that will provide flowers during the entire season when pollinators are active (Table 2). The CalFlora website contains a wealth of information on nectar plants including a handy pie-chart showing when each species is in bloom (Figure 3C&D; CalFlora 2014).

## 2.4 Water

Like all organisms, insect pollinators need water for hydration but also for a source of dissolved minerals. Some pollinators, such as several species of mason bees (*Osmia* spp.), require water to make mud structures to rear their larvae (Cane and others 2007). Monarchs and other butterflies obtain water by "puddling" so a source of shallow water should be provided. A recent study found a strong correlation between years of drought



*Figure 3 - Some native plants are both host and nectar plants. The flowers of native milkweeds, such as narrowleaf milkweed (Asclepias fascicularis), produce nectar (A) but the leaves also provide food for monarch caterpillars (B). The flowering period for these species varies considerably, however, from 4 to 6 weeks for showy milkweed (A. speciosa) (C) to around 4 months for narrowleaf milkweed (D).* 

	Presence of butterflies	Host plants		
Month		Collinsia grandiflora	Monardella odoratissima	Ericameria nauseosa
January				
February				
March				
April				
May				
June				
July				
August				
September				
October				
November				
December				

*Table 2 – It is important to match the flowering periods of native plants with the activity of pollinators, especially butterflies. Here is an example for the Rogue Valley of south-central Oregon.* 

and monarch butterfly population levels in California (Stevens and Frey 2010). Therefore, be sure to provide a water feature in your pollinator garden. Bury a shallow bird bath basin or the saucer of a large pot just below the rim and add some soil and smooth rocks. If you have drip irrigation available, insert a low flow nozzle that will fill the basin until it overflows.

## 2.5 No pesticides

All pollinators are especially sensitive to any type of pesticide, so keep your pollinator garden strictly organic. Common household pesticides can be deadly to beneficial insect pollinators. For example, "bio-friendly" pesticides containing *Bacillus thurigiensis* should be avoided as they have been linked to monarch mortality (Hellmich 2001). Monarch mortality can be significant in suburban areas with mosquito abatement programs (Oberhauser and others 2006). Neonicotinoids are relatively new systemic insecticides that were thought to be safe for pollinators, but several recent accidents have caused widespread concern. An estimated 50,000 native bumblebees were killed when a neonicotinoid insecticide was applied to control aphids even though the label warned against use during pollination periods (Darcy 2013).

# 3. Monarch waystations are specialized pollinator gardens

The monarch waystation concept originated with the Monarch Watch program at the University of Kansas (Monarch Watch 2014b,c). Monarch waystations provide milkweed plants to serve primarily as food plants for caterpillars, nectar plants to sustain adult butterflies and other pollinators. Shelter and water (Figure 4A) also promote monarch butterfly breeding and sustain them through their migrations. As of the end of 2013, almost 7,400 waystations have been established and certified by Monarch Watch. Every state except Alaska has certified waystations, but most are in the eastern US (Figure 4B). With the exception of California, most western states need many more waystations. Monarch Watch has also developed a Facebook page for "Milkweeds for Monarch Waystations," which is a great way to keep track of the latest developments.

## 3.1 Host and nectar plants

Monarch butterflies require two suites of plants: host plants to feed caterpillars and nectar plants to feed adults. Monarch caterpillars feed exclusively on milkweeds (Asclepias spp. [Asclepidaceae]) that are named for their milky sap, whereas the adults are generalists, visiting many types of flowering plants to feed on nectar (Brower and others 2006). Information on about 100 milkweed species that are native to North American can be found on the PLANTS database website (USDA NRCS 2014). All milkweed (and a few other genera in the Asclepiadaceae) are potential food plants for caterpillars although some species are less desirable (Oberhauser and Solensky 2006). For eastern monarchs, the most important northern host plant is common milkweed (A. syriaca) whereas in the south, zizotes milkweed (A. oenotheroides), green antelopehorn milkweed (A. viridis) and spider milkweed

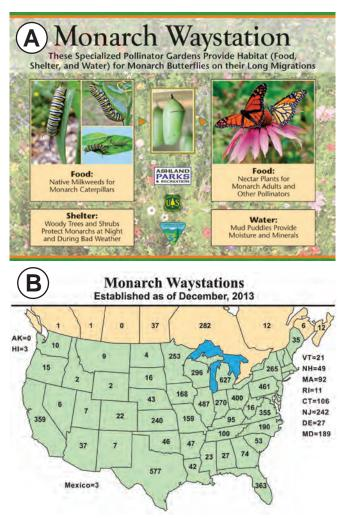


Figure 4 - Monarch waystations are specialized pollinator gardens that provide habitat (food, shelter, and water) for monarch butterflies and other pollinators (A). Monarch Watch originated the Waystation concept and maintains a registry across North America (B). B, from Monarch Watch (2014b).

(*A. asperula*). Western monarch caterpillars are able to feed successfully on showy milkweed and narrowleaf milkweed.

All milkweeds are good nectar producers but their flowering period can vary considerably. Showy milkweed flowers during a relatively short 4 to 6 week period in spring or early summer (Figure 3C), whereas narrowleaf milkweed flowers continually from later spring until early fall (Figure 3D). Nectaring is particularly important during the late summer and fall when the super generation of monarchs begins their long migration south to their overwintering sites. Butterflies convert the sugar to body fat that has to sustain them not only during migration but also at the overwintering sites when most flowering plants are dormant (Alonso-Mejia and others 1997). Joe-pye weed (*Eutrochium maculatum*) is a good choice for much of the US but this genus is not found in Far West or Deep South. Gray rabbitbrush (*Ericameria nauseosa*) is a very common nectar producer that blooms late in the season throughout the western states (Turner 2014). Other important nectar sources during the fall migration include late-flowering genera of the Asteraceae, such as goldenrods (*Solidago* spp.), asters (*Symphyotrichum* and *Eurybia* spp.), gayfeathers (*Liatris* spp.), and coneflowers (*Echinacea* spp.) in the north, and frostweed (*Verbesina virginica*) in Texas (NAMCP 2008).

### 3.2 Register your waystation

Monarch waystations can provide valuable information for the efforts to restore monarch butterfly populations so please register on the Monarch Watch website (Monarch Watch 2014b). The organization publishes a yearly update on a state-by-state basis, which shows that we have a lot of work to do in some regions, such as the Pacific Northwest (Figure 4B).

## 4. Propagating nectar plants and milkweeds

Most pollinator plants are grown from seeds, but some can be propagated vegetatively. Some forbs, including milkweeds, can be propagated using "rootstock," which are either fleshy taproots or rhizomes (Dumroese and others 2000). Propagation protocols for many host and nectar plants can be found in the Native Plants Journal and on the Native Plant Network Website (www.nativeplantnetwork.org).

Milkweeds are rhizomatous species and so are particularly well-suited to vegetative propagation; we have discovered that milkweed plants propagated from rhizomes grow much faster and produce larger plants during the first couple of years than those from seeds. This is probably due to the fact that shoots from rhizomes can draw upon moisture and nutrients stored in the rhizome. The details of both seed and vegetative propagation are well documented although some species are much easier to propagate than others (Luna and Dumroese 2013; Landis 2014; Borders and Lee-Mäder 2104). The remainder of this section focuses on milkweed propagation.

### 4.1 Seed source and seed production areas

Monarch Watch recognizes 73 species of native milkweeds in the United States, but monarchs are only known to use about 30 of these species as host plants. So,

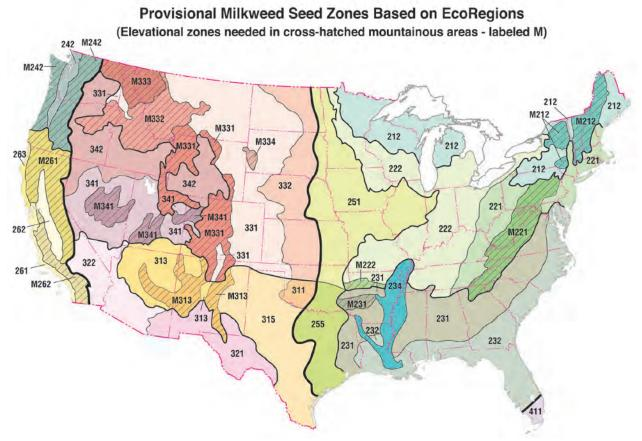


Figure 5 - Provisional milkweed seed zones (Monarch Watch 2014c) based on ecoregions (Bailey 1994).

the first step is to determine which of these milkweed host species occur in your area; helpful state-by-state maps are available on the PLANTS database (http:// plants.usda.gov); clicking on the state will take you to the county level. A helpful table with all the milkweed species and the states in which they occur in provided in Appendix 1 of "Milkweeds: A Conservation Practitioner's Guide" (Borders and Lee-Mäder 2014).

Finding source identified, locally adapted milkweed seeds has been a serious obstacle in the past, but efforts

are underway to improve this situation. One objective of the Xerces Society's Project Milkweed is to develop local milkweed seed sources (Xerces Society 2013), and they offer a Milkweed Seed Finder feature on their website (http://www.xerces.org/milkweed-seed-finder/). Monarch Watch also has a Milkweed Market that sells seed packets (Table 3) and nursery plants of several species of milkweed (Monarch Watch 2014c). They have developed a milkweed seed zone map for the continental US based (Figure 5), which is based upon ecoregions (Bailey 1994). Milkweed seed sources can also vary with eleva-

Table 3 - Milkweed (Asclepias) species and seed zones currently available from monarch watch (2014c).

Milkweed species	Seed available for seed zones in Figure 5	
Swamp milkweed, A. incarnata	221, 222, 231, 315	
Common milkweed, A. syriaca	222, 231	
Butterfly milkweed, A. tuberosa	222	
Green antelopehorn, A. viridis	Western 231, 255	
Showy milkweed, A. speciosa	331, M331, 342	

tion in mountainous areas, which are cross-hatched in Figure 5. For forest trees, elevational seed zones of 500 feet (150 m) are commonly used but nothing is known about the proper elevational zones for milkweeds. For example, along a 30 mile (48 km) transect in southern Oregon, showy milkweed can be found from Gold Hill at an elevation of 1,100 (335 m) feet to Hyatt Lake at 5,100 (1,555 m) feet elevation.

Forest, conservation, and native plant nurseries are well acquainted with the concept of seed zones, and could provide a significant service by establishing seed production areas for local milkweed species on marginal lands around the nursery. By partnering with the Xerces Society and Monarch Watch, this would ensure a long-term supply of source-identified, locally-adapted milkweed seeds. Useful information on establishing and managing milkweed seed production fields can be found in "Milkweeds: A Conservation Practitioner's Guide" (Borders and Lee-Mäder 2014).

### 4.2 Seed propagation

Although seeds of some milkweed species will germinate without treatment, stratification (cold, moist conditions) improves germination speed and uniformity (Luna and Dumroese 2013). Plants are most commonly grown by direct seeding in containers, although sowing germinants that sprout during stratification would increase seed efficiency and shorten crop cycles (Landis 2014). Propagation protocols for 11 different milkweed species are provided in the Native Plant Network database (for example, Schultz and others 2001). Most nurseries produce milkweeds as container plants, although bareroot beds can yield seeds and rootstock. Direct seeding is best for bareroot production whereas miniplug transplants are an effective way to start bareroot and container stock. Due to their large fleshy rhizomes, milkweed plants do not produce many fibrous roots and will not develop a firm root plug in containers (Figure 6A).




Figure 6 - Due to their rhizomatous nature, milkweeds do not develop many fibrous roots and their root plugs often fall apart during transplanting (A). Therefore, Jiffy<sup>®</sup> pellets (B) or containers with other types of stabilized growing media are recommended (B).

Sowing seeds into Jiffy<sup>®</sup> pellets or containers with other types of stabilized growing media is recommended because these products keep the root plug intact regardless of root growth, and allows young plants to be easily transplanted or outplanted (Figure 6B).

### 4.3 Vegetative propagation

Most milkweed species can be propagated from root cuttings but the process is much more productive for rhizomatous species, such as common and showy milkweed (Luna and Dumroese 2013). Rhizomes have the most stored energy when they are collected during the dormant season but we have had good success propagating from rhizomes during the growing season (Landis 2014). Little has been published about rooting stem cuttings of milkweed but the Live Monarch Foundation reports good success rooting stem cuttings in water with or without rooting hormones. Rooting in Jiffy<sup>®</sup> pellets also works well with some species (Singer 2014).

## 5. Summary

Forest, conservation, and native plant nurseries can provide a valuable public service by growing milkweed and other flowering nectar plants that will help create pollinator habitat. Even forest nurseries who primarily grow tree seedlings can convert some marginal land into pollinator gardens. These pollinator gardens could even be expanded to create seed production areas that would provide source-identified, locally adapted seeds for their local communities. Tom has been giving "milkweeds and monarchs" workshops in southern Oregon and the positive public response has been amazing. So, creating monarch waystations and other pollinator garden is a "white hat" activity that can only reflect positively on your nursery, and may create other marketing opportunities. To those of us who care deeply about the environment, it is nice to have a project where we can truly make a difference. So many times, we end up thinking "but, what can one person do?" Growing milkweeds and other native plants and establish pollinator gardens is a simple, but effective way to do something positive for our world.

"I have to believe that we can have an impact if we get the gardeners in this country to help us out by planting milkweed and putting in native plants to stabilize native pollinator communities."

— Chip Taylor as quoted in Conniff (2013) —

## 6. References

Alonso-Mejia A, Rendon-Salinas E, Montesinos-Patin E, Brower LP. 1997. Use of lipid reserves by monarch butterflies overwintering In Mexico: Implications for Conservation. Ecological Applications 7(3): 934-947.

Bailey RG 1994. Ecoregions of the United States. Fort Collins (CO): USDA Forest Service, Rocky Mountain Research Station. URL: http://www.fs.fed.us/rm/ ecoregions/products/map-ecoregions-united-states/ (accessed 14 Jul 2014).

Bartow A. 2014. Propagation protocol for early blue violet (*Viola adunca* Sm. [Violaceae]). Native Plants Journal 15(2): 124-128.

Borders B, Lee-Mäder E. 2104. Milkweeds: a conservation practitioner's guide. Portland (OR): The Xerces Society for Invertebrate Conservation. URL: http://www. xerces.org/milkweeds-a-conservation-practitionersguide/ (accessed 9 Jul 2014).

Caldwell J. 2014. California native nectar plants for butterflies and day-flying moths. San Francisco, CA: California Horticultural Society, Beneficial Insects. URL: http:// www.westernhort.org/beneficial\_insects\_bflies.html (accessed 12 Mar 2014).

Calflora. 2014. URL: http://www.calflora.org (accessed 29 Jul 2014).

Cane JH, Griswold T, Parker FD. 2007. Substrates and materials used for nesting by North American Osmia bees (Hymenoptera: Apiformes: Megachilidae). Annals of the Entomological Society of America 100(3): 350-358.

Commission for Environmental Cooperation. 2008. North American Monarch Conservation Plan. Montreal (QC): Commission for Environmental Cooperation. URL: http://www.mlmp.org/Resources/pdf/5431\_ Monarch\_en.pdf (accessed 23 Apr 2014). 53 p. Conniff R. 2013. Tracking the causes of sharp decline of the monarch butterfly. Yale Environment 360. URL: http://e360.yale.edu/feature/tracking\_the\_causes\_of\_sharp\_\_decline\_of\_the\_monarch\_butterfly/2634/ (accessed 12 Dec 2013).

Darcy M. 2013. Bee-ing aware of insecticides. Digger 57(12): 15-16.

Dumroese RK, Pequignot S, Horvath D. 2000. Mason State nursery: a model for prairie plant production. Native Plants Journal 1(1): 11-17.

Hellmich RL. 2001. Monarch larvae sensitivity to Bacillus thuringiensis-purified proteins and pollen. Proceedings of the National Academy of Sciences of the United States of America 98 (21): 11925–11930.

Holm H. 2013. Restoring the landscape with native plants. URL: http://www.restoringthelandscape.com/ (accessed 29 Dec 2013).

Janz N. 2005. The relationship between habitat selection and preference for adult and larval food resources in the polyphagous butterfly *Vanessa cardui* (Lepidoptera: Nymphalidae). Journal of Insect Behavior 18(6):767-780.

Jepsen S, Black SH, Mader E, Granahan S. 2010. Western monarchs at risk: the plight of monarch butterflies along the West Coast. Portland (OR): The Xerces Society for Invertebrate Conservation. URL: http://www.xerces.org/wp-content/uploads/2011/03/ western-monarchs-factsheet.pdf (accessed 12 Dec 2013).

Journey North. 2014. Monarch butterfly: cold-blooded creatures fact sheet. http://www.learner.org/jnorth/tm/monarch/ColdBlooded.html (accessed 19 May 2014).

Landis TD. 2014. Monarch waystations: propagating native plants to create travel corridors for migrating monarch butterflies. Native Plants Journal 15(1): 5-16.

Luna T, Dumroese RK. 2013. Monarchs (*Danaus plexippus*) and milkweeds (Asclepias species): the current situation and methods for propagating milkweeds. Native Plants Journal 14(1): 5-15.

Mader E, Shepherd M, Vaughan M, Black SH, LeBuhn G. 2011. Attracting native pollinators: protecting North America's bees and butterflies. North Adams (MA): Storey Publishing. 371 p.

Monarch Watch. 2014a. Butterfly gardening, good nectar sources. URL: http://www.monarchwatch.org/ garden/nectar.htm (accessed 17 Feb 2014). Monarch Watch. 2014b. Monarch waystations. URL: http://www.monarchwatch.org/waystations/ (accessed 27 Mar 2014).

Monarch Watch. 2014c. Welcome to Monarch Watch's milkweed market! URL: http://monarchwatch.org/ milkweed/market/index.php?function=show\_static\_ page&id\_static\_page=1&table\_name=vendors (accessed 15 Jul 2014).

[NAMCP] North American Monarch Conservation Plan. 2008. Commission for Environmental Conservation. 54 p. URL: http://www.cec.org/Storage/62/5431\_ Monarch\_en.pdf (accessed 3 Jan 2013).

Neill W. 2001. The guide to butterflies of Oregon and Washington. Englewood (CO): Westcliffe Publishers.160 p.

Newhouse B. 2012. Top 20 native butterfly host & nectar plants for the Lane County (Oregon) garden. URL: http://www.doakcreeknursery.com/Top20 NativeButterflyHost-NectarPlants2012-01-13.pdf (accessed 9 Jul 9 2014).

Nicolson SW, Nepi M, Pacini E, editors. 2007. Nectaries and Nectars. New York (NY): Springer Publications. 395 p.

Nyberg A, Haley H. 2014. Restoring Midwestern *Viola* species for regal butterfly recovery. Native Plants Journal 15(2): 129-133.

Oberhauser KS, Solensky M. 2006. Monarch biology. URL: http://monarchnet.uga.edu/MonarchBiology/ (accessed 2 Jan 2014).

Oberhauser KS, Brinda SJ, Weaver S, Moon RD, Manweiler SA, Read N. 2006. Growth and survival of monarch butterflies (Lepidoptera: Danaidae) after exposure to permethrin barrier treatments. Environmental Entomology 35 (6): 1626-1634.

Pleasants JM, Oberhauser KS. 2013. Milkweed loss in agricultural fields because of herbicide use: effect on the monarch butterfly population. Insect Conservation and Diversity 6:135-144.

Rendón-Salinas E, Tavera-Alonso G. 2013. Monitoreo de la superficie forestal ocupada por las colonias de hibernación de la mariposa Monarca en diciembre de 2012. Alianza WWF-Telcel / CONANP. 6 p. URL: http://awsassets.panda.org/downloads/rep\_monitoreo\_ colonias\_mariposa\_monarca\_2012\_2013.pdf (accessed 2 Jan 2014). Schultz J, Beyer P, Williams J. 2001. Propagation protocol for production of container *Asclepias syriaca* L. plants; Hiawatha National Forest, Marquette, Michigan. In: Native Plant Network. URL: http://www. nativeplantnetwork.org/Network/ViewProtocols. aspx?ProtocollD=1489 (accessed 1 Jan 2014).

Singer C. 2014. Personal communication. Live Monarch Foundation. 3003-C8 Yamato Road #1015, Boca Raton, Florida 33434.

Stevens SR, Frey DF. 2010. Host plant pattern and variation in climate predict the location of natal grounds for migratory monarch butterflies in western North America. Journal of Insect Conservation 14:731–744.

Stokstad E. 2014. Bumblebee decline confirmed across U.S. URL: http://news.sciencemag.org/2011/ 01/bumblebee-decline-confirmed-across-u.s. (accessed 14 Jul 2014).

Tallamy DW. 2013. Bringing nature home: how you can sustain wildlife with native plants. Portland (OR): Timber Press. 358 p.

Thorp R. 2014. Native bees and flowers in California prairies and grasslands. Fremontia 39(2):40.

Turner M. 2014. Thrifty, showy rabbitbrush. URL: http://nativeplantwildlifegarden.com/thrifty-showy-rabbitbrush/ (accessed 10 Jul 2014).

[USDA NRCS] US Department of Agriculture, Natural Resources Conservation Service. 2014. *Asclepias* L., milkweed. URL: http://plants.usda.gov/core/ profile?symbol=ASCLEhttp://www.xerces.org/ (accessed 29 Mar 2014).

[USDA ARS] US Department of Agriculture, Agricultural Research Service. 2014. Honey bees and colony collapse disorder. URL: http://www.ars.usda.gov/News/ docs.htm?docid=15572#history (accessed 14 Jul 2014).

Weiss MR, Lind EM, Jones MT, Long JD, Maupin JL. 2003. Uniformity of leaf shelter construction by larvae of *Epargyreus clarus* (Hesperiidae), the silver-spotted skipper. Journal of Insect Behavior 16(4):465-480.

Xerces Society. 2013. Project milkweed. URL: http://www.xerces.org/ (accessed 17 Dec 2013).

## About the authors:

**Thomas D. Landis**, US Department of Agriculture, Forest Service, Cooperative Forestry, National Nursery Specialist (retired), Native Plant Consulting; **R. Kasten Dumroese**, US Department of Agriculture, Forest Service, Rocky Mountain Research Station, Research Plant Physiologist and National Center for Reforestation, Nursery, and Genetic Resources, National Nursery Specialist; **Matthew E. Horning**, US Department of Agriculture, Forest Service, Deschutes National Forest, Geneticist.

## Cite this article as:

Landis TD, Dumroese RK, Horning ME. 2014. Create a pollinator garden at your nursery: an emphasis on monarch butterflies. Fort Collins (CO): USDA Forest Service, Rocky Mountain Research Station. Forest Nursery Notes 34(1&2): 4-15.

## Integrated Pest Management – An Overview and Update

#### by Thomas D. Landis and R. Kasten Dumroese

Integrated pest management, better known as IPM, is a familiar term for those of us working in forest, conservation, and native plant nurseries. An almost synonymous concept is "holistic pest management" that has been the topic of chapters in recent Agriculture Handbooks that would be useful to growers of native plants (see Landis and others 2009; Landis and others 2014). Let us take a quick look at its history and a more in-depth look at applying the concepts.

## 1. Brief history and definitions

Pests have been around since humans first domesticated crops, which explains the origin of the "pest" concept—any organism that interferes with society's objectives. The Sumerians, who lived in Mesopotamia around 2,500 B.C., were the first to use pesticides. They applied sulfur dust to control insect pests on their grape crops and, closer to our hearts, the Sumerians were the first people to make beer. Around 300 B.C., the Chinese encouraged natural enemies to control crop pests and by 1,100 A.D. they were using soaps as insecticides (Frazier 2014).

Moving ahead to the 1930s, a revolution in pest control occurred when dichloro-diphenyl-trichloroethane, better known as DDT, became the first synthetically produced pesticide. Due to its successful use during World War II to control malaria and typhus among troops its discoverer, Swiss chemist Paul Hermann Müllerg, was awarded the Nobel Prize in Medicine in 1948 (Encyclopedia Britannica 2014). After the war, DDT was widely used as an agricultural and domestic insecticide; it was so effective against mosquitoes that it was routinely sprayed with fogging equipment along municipal streets in the 1950s. It was not long, however, until people began to notice some unforeseen drawbacks to the use of DDT. In 1962, Rachel Carson wrote her environmental classic Silent Spring, which chronicled the adverse impacts of DDT spraying and suggested that the indiscriminate use of DDT was responsible for the death of many birds as well as a possible cause of cancer. This expose resulted in her receiving death threats from chemical companies but generated such a public outcry that DDT was

eventually banned from agricultural use in the United States (Frazier 2014).

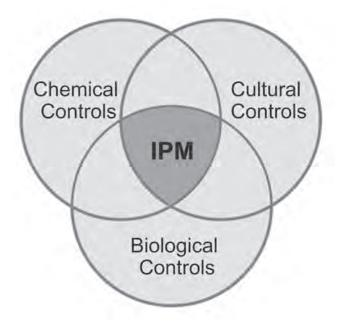
About that same time at the University of California, a team of entomologists developed the concept of "Integrated Control," which advocated a combination of chemical and biological controls. Integrated control also stressed regular monitoring and introduced the economic threshold for determining when any control is warranted (Warnert 2009). In the years that followed, integrated control was applied to all types of pests and included other tactics such as cultural controls. This more comprehensive concept became known as integrated pest management (IPM). In 1972, President Nixon signed a law that made IPM a national policy and the US Department of Agriculture created IPM programs at state Land Grant universities. Nixon also established the US Environmental Protection Agency that is responsible for reviewing Environmental Impact Statements of other federal agencies (US EPA 2014).

## 2. Working definition of IPM

IPM is one of those concepts that can mean many things to different people, and much has been written about procedures that just are not practical. An operational IPM program is based on an awareness of potential pests and regular monitoring (scouting). Controls are only applied when damage reaches an intolerable level (economic threshold), and a combination of cultural, biological, and chemical tactics are employed (Alston 2011a; Figure 1). The least toxic chemical that will control the pest is applied only as a last resort (Olkowski and others 1991). IPM programs can target a single species, for example, Fusarium root disease (James and others 1990) and lygus bug (Lygus lineolaris) (Bryan 1989), or an entire nursery program (for example, Dumroese and Wenny 1992).

#### 2.1 Based on prevention

One of the first conceptual breakthroughs to using IPM is that the emphasis is on prevention, rather than eradication. For nursery pests such as grey mold, which is caused by the fungus *Botrytis cinerea*, the spores are



*Figure 1 - Integrated pest management uses a combination of cultural, biological, and chemical controls.* 

always present because this fungus grows on many common weeds. Because it is an excellent saprophyte, grey mold typically gets established on the senescent foliage that develops in dense nursery crops as larger and younger foliage shades out the older cotyledons and primary foliage (Landis and others 1990). Because it also rapidly invades any damaged or stressed tissue, it is impossible to completely eliminate grey mold from your nursery.

#### 2.2 Use least toxic chemicals as a last resort

Damping-off is another fungal disease that has always been common nursery pest (Landis 2013a). Before

IPM, controlling a disease like damping-off typically meant spraying chemicals on seedlings that are probably already infected. Many pesticides are labeled for damping-off fungi but they only function as preventative chemicals and cannot cure infected seedlings. Many nurseries just routinely apply pesticides to prevent damping-off because they consider these chemical treatments as cheap insurance. However, the only true way to find out if these protective pesticide applications are effective is to not apply them to part of a crop as a control treatment (Figure 2). You might just

find that they are unnecessary. During a 5-year period at the University of Idaho Center for Forest Nursery and Seedling Research, the percentage of container seedlings acceptable for shipment remained constant or even increased slightly when protective pesticide applications were reduced (Dumroese and others 1990). During this same period, the nursery also increased the total number of seedlings produced by 60%, showing that IPM can be scaled up as nurseries expand.

# 3. IPM is a systems approach, rather than an incident approach

For an IPM program to be effective, it should be applied as a systems approach rather than a "knee-jerk" response. A comprehensive discussion of a systems approach to managing ornamental nursery pests based on a hazard analysis of critical control points is presented by Parke and Grünwald (2012). A simple but effective systems approach to IPM consists of 6 sequential steps.

### 3.1 Be vigilant—assign scouting responsibilities

Because an effective IPM program is based on early detection and control, the entire nursery workforce should receive regular pest training so that they are constantly looking for problems. Although all workers must be alert for pests, the best procedure is to designate scouts whose primary responsibility is to monitor for any growth abnormalities. A good disease scout should have the following characteristics:

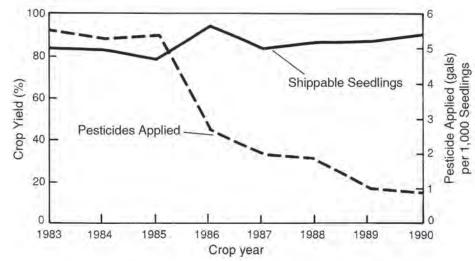


Figure 2 - The true test of whether protective pesticide applications are effective is to stop applying them for a period of time (modified from Dumroese and others 1990).

**Experience.** Scouts should have extensive experience is all phases of the nursery system, and be knowledgeable of the growth phases of all the crops so that they can quickly spot when something is out of the ordinary. Experienced nursery workers, such as irrigators or inventory personnel that are regularly out in the crop, make the best scouts. After several seasons of working with crops, scouts will further refine what is normal and what is not. Scouts should have access to current and past growth records so that they can make comparisons and detect when things just are not looking right.

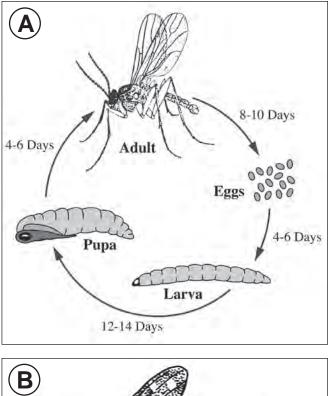
**Observant.** Scouts must be patient and take the time to look at each crop, and be inquisitive enough to check into any growth abnormalities. Allow scouts to have a flexible work schedule so that they can come into the nursery before and after normal working hours, and occasionally on weekends. Being away from the pressure of nursery work projects eliminates distractions and allows time for patient observation.

Well-trained. Scouts should be trained in disease diagnosis and identification, and be allowed to attend training sessions. Scheduling visits to other nurseries and talking to other nursery workers is a great way to learn and share experiences.

### 3.2 Identify pests promptly and accurately

"Know Your Enemy" is one of the major precepts in the classic book The Art of War that was written by Sun Tzu, an ancient Chinese military strategist. The analogy works for nursery pests too. All nursery workers should be given regular training on what pests could occur and the type of damage to look for. Understanding the life cycles of nursery pests is critical to good IPM. For example, fungus gnats (Bradysia spp.) are a common greenhouse pests that can affect many different greenhouse crops. Scouts must realize that the adult fungus gnat may be a nuisance but the larvae are what cause damage (Figure 3A) by eating seeds and fine roots of seedlings (Landis and others 1990). Scouts must be able to distinguish between adult fungus gnats and harmless shore flies (Scatella spp.) (Figure 3B), and realize that damaging populations of fungus gnats are usually an indication of excessive, and wasteful, irrigation.

Many nursery problems can be diagnosed by unique signs and symptoms but this is not the case with the newest and most serious nursery disease, *Phytophthora ramorum*. Signs and symptoms of this fungus-like



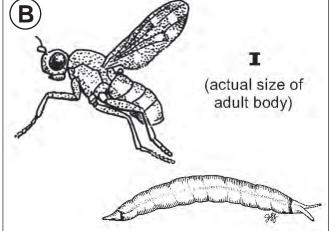


Figure 3 - Fungus gnats are common nursery pests, but understanding the life cycle (A) is critical to good IPM. A Y-shaped wing vein distinguishes common fungus gnats from other common small greenhouse flies (B) that may be a nuisance but don't damage seedlings (modified from Bethke and Dreistadt 2001).

pest are can vary considerably among hosts and are impossible to distinguish from other plant pathogens (including other *Phytophthora* species), insect damage, or abiotic injury (Kliejunas 2010). The presence of the pathogen can only be confirmed by experts using sophisticated and specialized techniques (Landis 2013b). This stresses the fact that good nursery scouts must know when to ask for expert advice.

### 3.3 Monitor your crops and keep good records

Monitoring your crop by using history plots can serve many purposes in the nursery, but one of their best uses is to detect and diagnose problems. These plots can be established in portions of bareroot seedbeds or container tables and can help identify when losses occur (for example, during specific growth phases) and focus observations to find the cause (see Landis 1997 for establishing history plots). Sometimes, history plots will reveal the cause of poor seedling growth may not be a pest. Often, for example, the first symptom that something is wrong is that plants don't grow or develop at a normal rate. This hidden stunting is not diagnostic in that it cannot identify the specific problem, but it is an early "heads-up". The only way that this stunting can be diagnosed is by taking good growth measurements from history plots, charting them manually or by computer, and then comparing current growth rates with those from previous crops. As an example, when a crop of blue spruce (Picea pungens) container seedlings showed early stunting compared to past crops, switching to a high nitrogen fertilizer at week 8 solved the problem (Figure 4). Note, however, that crops response was not immediate but the additional fertilizer took another 4 weeks to increase the shoot growth rate.

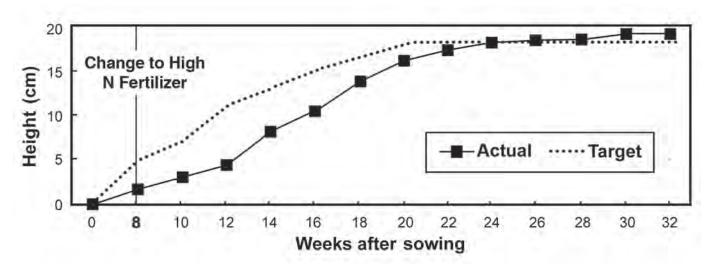
Another example is lygus bug, where critical observations recorded for consecutive years on pest occurrence and seedling damage identified the specific interval in the pine crop cycle when damage was likely to occur. Then, pesticide applications could be applied during the most opportune time to prevent damage, which was subsequently reduced from 17 to 6% (Bryan 1989).

### 3.4 Prevent pests through strict sanitation

The old adage "prevention is the best cure" certainly applies to nursery pest problems. The simplest approach to pest prevention is to make a list of your most significant nursery pests, and do some research into how they occur. Then, you can develop techniques to keep them from entering or spreading in your nursery. A wealth of good information has been published about nursery pests. For example, Forest Nursery Pests (Cram and others 2012) contains excellent information on the most common pest problems that you might encounter in your nursery, and well as other useful information on diagnosis and integrated pest management.

A more systematic approach to pest prevention is to develop a hazard analysis of critical control points (HACCP). A control point is any step in a production system that can be measured, monitored, controlled, and corrected, and a critical control point is the best step at which significant hazards can be prevented or reduced. The HACCP system consists of a series of logical steps to identify, evaluate, and correct sources of hazards (USFDA 2012). The HAACP approach has been developed to prevent the spread of pests and diseases in ornamental nurseries in Oregon (Parke and Grunwald 2012), and the same concepts can be applied in forest, conservation, and native plant nurseries.

A good bareroot nursery example of how the HAACP process can be applied is the transplanting operation. The introduction of transplants has been shown to be a significant risk for introducing pests, especially root rot



*Figure 4 - Early stunting of this blue spruce container crop was only diagnosed by comparing the shoot growth to target growth curves, which were developed from past crop performance (modified from Landis and others 1999).* 

fungi, into the transplant nursery. The major problem is when bareroot seedlings are transplanted into another nursery (Cram and Hansen 2012); the risk of spreading root disease on container transplants is much less because of sterile growing media. So, in a typical transplanting operation, there are 2 critical control points (Figure 5A). First, the transplant stock; many nurseries either purchase seedlings for transplanting from other nurseries or they are supplied by a customer. It is very easy for pathogenic fungi to be transported on small soil particles adhering to the roots. Second, root rot fungi and nematodes can also be introduced into a bareroot nursery on cultivation or transplanting equipment. For this reason, nursery managers insist that operators clean and sterilize their equipment (Figure 3C) when it is moved from one field to another, and especially when equipment is leased or borrowed from other nurseries.

## 3.5 Keep crops healthy

Another important aspect of IPM is that many nursery problems can be avoided just by keeping your plants healthy. Vigorous nursery stock is much more resistant to pests, and also recovers more rapidly from environmental stresses. Root diseases are an excellent example. Although they frequently occur in bareroot and container nurseries, most common root disease fungi, such as Pythium spp., Fusarium spp., and Cylindrocarpon spp., are not aggressive pathogens. In a comprehensive study of Fusarium species on damping-off and root disease of Douglas-fir seedlings, the common nursery pathogen F. oxysporum only had an average rating of around 5 on a pathogenicity scale of 1 to 10 (James and others 1989). In Sweden, the fungal pathogen Cylindrocarpon destructans causes root rot problems of container pine seedlings. Researchers discovered that C. destructans does little harm to healthy seedlings but typically invades dead or dying roots. The fungus then uses these sites as a base for further invasion of healthy roots (Unestam and others 1989). Predisposing environmental factors are also important in bareroot nurseries. For example, Fusarium root disease only developed where tillage pans, caused by rotary cultivators, impeded water drainage and predisposed the seedlings to invasion by the pathogen (Juzwik and others 1998). Therefore, because opportunistic pathogens do not cause disease unless seedlings are under stress (Figure 6), it only makes sense to keep your crops healthy.

Your seedlings may not be healthy just because you don't see symptoms. Even though root pathogens, such as *Fusarium* and *Cylindrocarpon*, may not cause

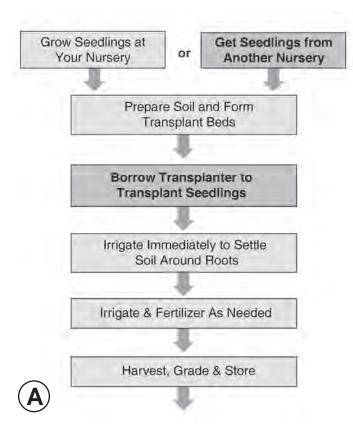




Figure 5 - Root rot fungi can easily be introduced into your nursery during transplanting so a hazard analysis should examine each step in the operation (A). The critical control points are when seedlings are purchased from another nursery, or when equipment carries infected soil from another location (B). typical disease symptoms, such as shoot chlorosis or necrosis, they may still be reducing seedling growth. Dumroese and others (2002) found that containers reused for several growing seasons without proper sanitation allowed inoculum levels to increase and this was, despite no typical root rot symptoms, associated with significant reductions in growth and an increase in culls. Seedlings in containers that had been used for 5 crops but treated with hot water to remove inoculum were 16% taller with 10% more stem diameter and, 13% more seedlings made specification compared to those growing in non-sanitized containers.

### 3.6 Encourage beneficial organisms

One way to keep your crops healthy is to foster beneficial microorganisms, such as free-living fungi antagonistic to pathogenic fungi, helpful soil bacteria, and mycorrhizal fungi. Soil fungi, such as those in the genus *Trichoderma*, can help protect seedlings

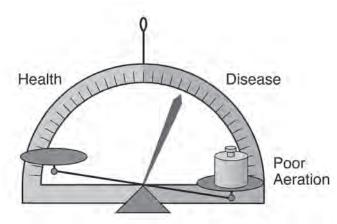


Figure 6 - Many nursery diseases are caused by environmental stresses, which stress plants and make them more susceptible to opportunistic pests. In this example, compaction of the soil or growing medium reduces aeration and provides an entry point for root diseases (Landis 2000).

against root disease (Mousseaux and others 1998; Dumroese 2008) and several *Trichoderma*-based products are available commercially. The beneficial relationship between mycorrhizal fungi and nursery crops has been well known for more than 100 years (Koide and Mosse 2004). Healthy mycorrhizae confer many advantages to nursery crops including increased access to water and mineral nutrients but the one that is often overlooked is disease prevention (Whipps 2004). Microbial relationships in the rhizosphere often involve one or more "helper bacteria" that stimulate mycorrhizal formation with partner fungi (Garbaye 1994). Mycorrhizal fungi can protect roots against fungal pathogens and nematodes in four different ways (Marx 1972):

**Pathogen exclusion.** This is the best known and most obvious benefit and is most easily seen with ectomycorrhizae that form a protective sheath around plant root tips (Figure 7). When young seedlings are inoculated with mycorrhizal fungi at the time of germination, a fungal mantle surrounds plant root tips and prevent damping-off during establishment, and root rot fungi later in the growing cycle. For example, when red pine (*Pinus resinosa*) container seedlings were inoculated with the mycorrhizal fungus, *Paxillus involutus* and subsequently with *Fusarium oxysporum*, damping-off disease was effectively prevented (Table 1) and seedling growth improved (Chakravarty and others 1990).

**Enhanced plant vigor.** Mycorrhizal fungi help produce larger, healthier seedlings that will be more resistant to pathogens and environmental stresses. For example, broadleaf tree seedlings inoculated with appropriate ectomycorrhizal fungi were better able to maintain physiological activity during water stress

Table 1 – Red pine seedlings inoculated with mycorrhizal fungi were protected from a subsequent inoculation with the fungal pathogen Fusarium oxysporum (modified from Chakravarty and others 1990).

Seedling characteristics	Non-mycorrhizal control	Pre-inoculated with <i>Paxillus</i> <i>involutus</i> mycorrhizae
Mortality (%)	40	0
Shoot height (cm)	3	6
Root length (cm)	5	14
Shoot dry weight (mg)	200	610
Root dry weight (mg)	92	251
Total dry weight (mg)	291	862
Mycorrhizal roots (%)	13	90

compared to non-inoculated plants (Fini and others 2011).

**Production of antibiotics.** Mycorrhizal fungi have also been shown to produce chemicals that repel pathogenic fungi. For example, the ectomycorrhizal fungus *Leucopaxillus cerealis* was found to produce antibiotics that were effective in controlling infections by the root pathogen *Phytophthora cinnamomi* (Marx 1970).

**Mycorrhizae are not a pesticide (legally).** A final reason why you probably haven't heard about the IPM benefits of mycorrhizal fungi is that the complicated and expensive legal requirements for pesticide registration are the main reason that mycorrhizal inoculum may never be considered a pesticide (Whipps (2004).

## 3.7 Apply timely and appropriate control measures

One of the key tenets of the IPM approach is that no control measures should be initiated until pest dam-

age has reached a point where significant economic damage is occurring (Alston 2011b). This "economic threshold" was first applied with insect pests where population levels could be easily monitored and then correlated with economic damage. The economic threshold must be determined for each different pest and, for relatively minor problems, may never be reached. Most nurseries utilize an oversow factor of 5 to 10% to account for these minor losses (Thompson 1984). For particularly aggressive pathogens like *Phytophthora ramorum* that require quarantine, however, the economic threshold is zero. Once this pest is detected in a nursery, their crops are subject to rigorous testing and restrictive and expensive quarantine measures must be implemented (Suslow 2006). Determining economic thresholds for your nursery and your crops is a good opportunity to fully assess your overall cultural program in context with pest management. A list of nursery-specific pests, threshold levels, and control measures can then be made (Table 2).

Pest	Pest attributes	Damage threshold	Preventative treatment(s)	Treatment(s) when threshold surpassed
Mice	Eat freshly sown seeds. Clip seedlings in fall for bedding.	Any damage exceeds threshold.	Maintain vegetation-free and junk-free buffer zone around greenhouse and headhouse.	Continual baiting and trapping.
Fungus gnats	Larvae feed on organic matter and seedling roots.	Ten adults per block per week.	Set out yellow sticky-cards to trap and monitor adults.	Reduce irrigation fre- quency if possible. Soil drench with parasitic nematodes once each week for 3 consecutive weeks.
Algae	Algae on floor makes them hazardous to employees and guests.	More than 20% of area is covered.	Power-scrub floors each spring to remove build-up from previous crop.	Treat floors with di- luted bleach solution and/or power scrub.
Damping- off	This disease is often an association of many fungi.	15% of the trays in a seedlot have 3 to 5% of their cells with disease.	Surface sterilize seeds before stratification with a bleach solution. Rogue dead and dying seedlings to prevent spread. Refrain from excessive irrigation and avoid high rates of nitrogen fertilizer during germination.	Treat affected seedlot with fungicide.

Table 2. Examples of pest threshold damage levels and subsequent treatments (modified from Dumroese and Wenny 1992).

Trade name	Active ingredient	Type of pesticide		
Traditional pesticides				
DuraGuard™	Chlorpyrifos	Contact Insecticide		
Adept®	Diflubenzuron	Growth regulator		
Distance®	Pyriproxyfen	Growth regulator		
Marathon®	Imidacloprid	Systemic insecticide		
Citation®	Cyromazine	Growth regulator		
Safari™	Dinotefuran	Systemic insecticide		
Organic pesticides				
Azatin®	Azadirachtin	Growth regulator from neem		
Nemasys®	Steinernema feltiae	Parasitic nematode		

Table 3 - Pesticides and modes of action for controlling fungus gnats (modified from Fisher and others 2006).

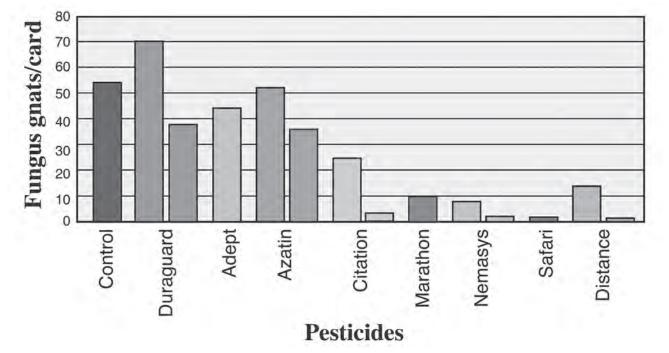


Figure 8 - Pesticide efficacy for fungus gnats after 1 or 2 drenches (modified from Fisher and others 2006)

as this are critically important.

**Pesticide mode of action.** Each pesticide has a unique mode of action that must be considered when developing an IPM program. For example, a range of pesticide drenches was tested as a control for fungus gnats; their modes of action ranged from contact and systemic pesticides, growth regulators, and biocontrol agents (Table 3). While one application of a chemical insecticide (Safari<sup>™</sup>) was the most effective, a biocontrol that consisted of parasitic nematodes (Nemasys<sup>®</sup>) was equally effective after two applications (Figure 8). To achieve a goal of minimal chemical use, side-by-side comparisons such

**Timing of pesticide application.** The timing and frequency of pesticide applications must coincide with the damage threshold (Figure 9). Applying pesticides too early (A) is uneconomical, whereas applications when pest levels or economic damage have reached a critical point (B) are ideal. Applying "revenge" pesticide treatments when pest populations are already declining (C) may make growers feel better but are a waste of money as serious damage has already occurred. In other words, the cost of the chemical and labor to apply it may be greater than the cost of the damage caused by the pest if the economic threshold is not crossed. And, similarly, applying revenge treatments is just wasting money because the damage is done and the financial lost already incurred.

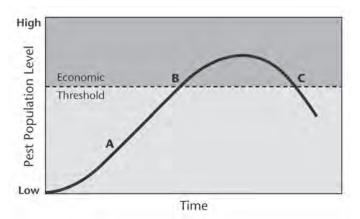


Figure 9 - Pesticide applications should be made based on when crop damage reaches the economic threshold: Application A is too early, Application B is perfect, Application C is too late ("revenge treatment") (modified from Daar and others 1992).

# 4. Developing and following an IPM plan

Developing an IPM program for each nursery pest is a systematic approach that is effective and economic. Many nursery managers already practice IPM without formally calling it that. IPM is a management philosophy that reflects the goals and values of the nursery manager; therefore, it is impossible to provide an IPM "recipe" for all nurseries as each nursery has unique goals and different ideas of what constitutes acceptable pest populations or economic damage thresholds (Dumroese 2012). An IPM plan should be dynamic, evaluated and updated each year as more data becomes available from history plots, new pests emerge, and new control methods become available.

## 5. References

Alston DG. 2011a. The integrated pest management (IPM) concept. Logan (UT): Utah State University Cooperative Extension. Utah Pests Fact Sheet IPM-014-11. URL: http://www.utahpests.usu.edu (accessed 16 Jan 2014).

Alston DG. 2011b. Pest management decision-making: the economic-injury level concept. Logan (UT): Utah State University Cooperative Extension. Utah Pests Fact Sheet IPM-016-11. URL: http://www.utahpests.usu.edu (accessed 28 Apr 2014).

Bethke JA, Dreistadt SH. 2001. Fungus gnats, shore flies, moth flies, and march flies: integrated pest management in the home, interior plantscapes, greenhouses, and nurseries. Davis, (CA): University of California, Agriculture and Natural Resources. Pest Notes Publication 7448. 6 p.

Bryan H. 1989. Control of the tarnished plant bug at the Carters nursery. Tree Planters' Notes 40(4):30-33.

Chakravarty, P., Peterson, R. L., and Ellis, B. E. 1990. Integrated control of Fusarium damping-off in red pine seedlings with the ectomycorrhizal fungus *Paxillus involutus* and fungicides. Canadian Journal of Forest Research 20:1283-1288.

Cram MM, Frank MS, Mallams KM, technical coordinators. 2012. Forest nursery pests. Washington (DC): USDA Forest Service, Agriculture Handbook 680. 202 p.

Cram MM, Hansen EM. 2012. Phytophthora root rot. In: Cram MM, Frank MS, Mallams KM. technical coordinators. Forest nursery pests. Washington (DC): USDA Forest Service, Agriculture Handbook 680: 126-128.

Daar S, Olkowski H, Olkowski W. 1992. IPM training manual for wholesale nursery growers. Berkeley (CA): Bio-Integral Resource Center. 84 p.

Dumroese RK. 2008. Observations on root disease of container whitebark pine seedlings treated with biological controls. Native Plants Journal 9:92–97.

Dumroese RK. 2012. Integrated nursery pest management. In: Cram MM, Frank MS, Mallams KM, technical coordinators. Forest nursery pests. Washington (DC): USDA Forest Service, Agriculture Handbook 680: 5-12.

Dumroese RK, Wenny DL. 1992. Forest Research Nursery wastewater management plan, integrated pest management plan, and pesticide safety. Moscow (ID): University of Idaho, Idaho Forest, Wildlife and Range Experiment Station. Contribution 665. 10 p. URL: http://rngr.net and http://www.fs.fed.us/rm/ pubs\_other\_NONTS/1992\_dumroese.pdf (accessed 30 Apr 2014).

Dumroese RK, Wenny DL, Quick KE. 1990. Reducing pesticide use without reducing yield. Tree Planters' Notes 41(4): 28-32.

Dumroese RK, James RL, Wenny DL. 2002. Hot water and copper coatings in reused containers decrease inoculum of *Fusarium* and *Cylindrocarpon* and increase Douglas-fir seedling growth. HortScience 37:943–947.

Encyclopædia Britannica. 2014. Paul Herman Müller. URL: http://www.britannica.com/EBchecked/ topic/396883/Paul-Hermann-Muller (accessed 30 Apr 2014).

Fini A, Frangi P, Amoroso G, Piatti R, Faoro M, Bellasio C, Ferrini F. 2011. Effect of controlled inoculation with specific mycorrhizal fungi from the urban environment on growth and physiology of containerized shade tree species growing under different water regimes. Mycorrhiza 8:703-719.

Fisher P, Eaton A, Cloyd R. 2006. Fungus gnat management. Greenhouse Grower 24(11): 20, 22, and 24.

Frazier M. 2014. A short history of pest management. University Park, (PA): Pennsylvania State University, Penn State Extension. URL: http://extension.psu.edu/ pests/ipm/schools/educators/curriculum/contents/ shorthistory (accessed 13 Jan 2014). Garbaye J. 1994. Helper bacteria: a new dimension to the mycorrhizal symbiosis. Tansley Review No. 76. New Phytologist 128: 197-210.

James RL, Dumroese RK, Gilligan CJ, Wenny DL. 1989. Pathogenicity of *Fusarium* isolates from Douglas-fir seed and container-grown seedlings. Moscow (ID): University of Idaho, College of Forestry, Wildlife and Range Sciences. Bulletin 52. 10p.

James RL, Dumroese RK, Wenny DL. 1990. Approaches to integrated pest management of *Fusarium* root disease in container-grown seedlings. In: Rose R, Campbell SJ, Landis TD, editors. Target seedling symposium: proceedings, combined meeting of the Western Forest Nursery Association and Intermountain Nursery Association. Fort Collins (CO): USDA Forest Service, Rocky Mountain Forest and Range Experiment Station. General Technical Report RM-200: 240–246.

Juzwik J, Gust KM, Allmaras RR. 1998. Influence of cultural practices on edaphic factors related to root disease in *Pinus* nursery seedlings. Plant and Soil 207:195-208.

Kliejunas JT. 2010. Sudden oak death and *Phytophthora ramorum*: a summary of the literature. 2010 edition. Albany (CA): USDA Forest Service, Pacific Southwest Research Station. General Technical Report PSW-GTR-234. 181 p.

Koide RT, Mosse M. 2004. A history of research on arbuscular mycorrhiza. Mycorrhiza 14:145–163

Landis TD. 1997. History plots as an IPM tool. In: Forest Nursery Notes (July 1997). Portland (OR): USDA Forest Service, Pacific Northwest Region, State and Private Forestry, Cooperative Programs. Publication R6-CP-TP-25-97. p 22-25.

Landis TD. 2013a. Forest nursery pests: damping-off. Forest Nursery Notes 33(1):25-32.

Landis TD. 2013b. *Phytophthora ramorum*: impacts on forest, conservation and native plant nurseries. Forest Nursery Notes 33(1):15-24.

Landis TD. 2000. Holistic nursery pest management: a new emphasis on seedling health. In: Proceedings of the 4th meeting of IUFRO Working Party 7.03.04 - Diseases and insects in forest nurseries. Suonenjoki, Finland: Finnish Forest Research Institute. Research Paper 781: 5-15. Landis TD, Tinus RW, Barnett JP. 1999. Seedling propagation, volume 6. The container tree nursery manual. Washington (DC): USDA Forest Service. Agriculture Handbook 674. 167 p.

Landis TD, Tinus RW, McDonald SE, Barnett JP. 1989. The biological component: nursery pests and mycorrhizae, volume 5. The container tree nursery manual. Washington (DC): USDA Forest Service. Agriculture Handbook 674. 171 p.

Landis TD, Luna T, Dumroese RK. 2009. Chapter 15: Holistic pest management. In: Dumroese RK, Luna T, Landis TD, editors. Nursery manual for native plants: a guide for tribal nurseries. Volume 1: nursery management. Washington (DC): USDA Forest Service. Agriculture Handbook 730: 262–275.

Landis TD, Luna T, Wilkinson KM, Dumroese RK. 2014. Chapter 14: Problem prevention and holistic pest management. In: Wilkinson KM, Landis TD, Haase DL, Daley BF, Dumroese RK., editors. Tropical nursery manual: a guide to starting and operating a nursery for native and traditional plants. Washington (DC): USDA Forest Service. Agriculture Handbook 732: 273-291.

Marx DH. 1972. Ectomycorrhizae as biological deterrents to pathogenic root infections. Phytopathology 10:429-454.

Marx DH. 1970. The influence of ectotrophic mycorrhizal fungi on the resistance of pine roots to pathogenic infections. V. Resistance of mycorrhizae to infection by vegetative mycelium of *Phytophthora cinnamomi*. Phytopathology 60:1472-1473.

Mousseaux MR, Dumroese RK, James RL, Wenny DL, Knudsen GR. 1998. Efficacy of *Trichoderma harzia-num* as a biological control of *Fusarium oxysporum* in container-grown Douglas-fir. New Forests 15:11–21.

Olkowski W, Daar S, Olkowski H. 1991. Commonsense pest control. Newton (CT): Taunton Press. 715 p. Parke JL, Grünwald NJ. 2012. A systems approach for management of pests and pathogens of nursery crops. Plant Disease 96:1236-1244.

Suslow K. 2006. *Phytophthora ramorum* – Economic impacts and challenges for the nursery industry. Frankel SJ, Shea PJ, Haverty MI, technical coordinators. Proceedings of the Sudden Oak Death Second Science Symposium: The State of Our Knowledge. Albany (CA): USDA Forest Service, Pacific Southwest Research Station. General Technical Report PSW-GTR-196: 41-44.

Thompson BE. 1984. Establishing a vigorous nursery crop: bed preparation, seed sowing, and early seedling growth. In: Duryea ML, Landis TD, editors. Forest nursery manual: production of bareroot seedlings. Hingham (MA): Kluwer Academic Publishers. p 41-49.

Unestam T, Beyer-Ericson L, Strand M. 1989. Involvement of *Cylindrocarpon destructans* in root death of *Pinus sylvestris* seedlings: pathogenic behaviour and predisposing factors. Scandinavian Journal of Forest Research 4:521-535.

[US EPA] US Environmental Protection Agency. 2014. National environmental policy act (NEPA). Washington, DC. URL: http://www.epa.gov/compliance/basics/ nepa.html (accessed 30 Apr 2014).

[USFDA] US Food and Drug Administration. 2012. Hazard analysis & critical control points (HACCP). Washington, DC. URL: http://www.fda.gov/food/guidanceregulation/haccp/default.htm (accessed 28 Mar 2014).

Warnert J. 2009. The 50th anniversary of a great idea. California Agriculture 63(4):160-161.


Whipps JM. 2004. Prospects and limitations for mycorrhizas in biocontrol of root pathogens. Canadian Journal of Botany 82:1198-1227.



A compact disk with all the following journal articles or publications in Adobe PDF format can be ordered using the Literature Order Form on the last page of this section. Note the 2 restrictions:

**1. Copyrighted Material.** Items with © are copyrighted and require a fee for each copy, so we will only send you the title page and abstract. If you want the entire article, you can order copies on-line or from a library service.

**2. Special Orders (SO).** Special orders are books or other publications that, because of their size or cost, require special handling. For some, the Forest Service has procured copies for free distribution, but others will have to be purchased. Prices and ordering instructions are given following each listing in the New Nursery Literature section.



Wilkinson KM, Landis, TD, Haase DL, Daley BF, Dumroese RK. 2014. *Tropical Nursery Manual*—A Guide to Starting and Operating a Nursery for Native and Traditional Plants. Agriculture Handbook 732. Washington, DC: U.S. Department of Agriculture, Forest Service. 376 p.

This Tropical Nursery Manual serves people who are starting or operating a nursery for native and traditional species in the tropics. Key concepts, principles, and processes are presented, based on proven practices and the best science available. Understanding these concepts and principles will make it easier to operate a nursery successfully, and to meet project objectives in the field. Topics covered include nursery planning, plant propagation, crop production, plant care, outplanting, and ongoing learning.

This manual also recognizes that every nursery is unique. Local conditions and ingenuity, integrated with the information in this manual, combine to cultivate high-quality plants with the best chance to survive and flourish into the future.

A limited supply of hard copies are available—see page 46.




**1. Growing difficult hardwoods: experiences at the George O. White State Forest Nursery.** Hoss, G. IN: National Proceedings: Forest and Conservation Nursery Associations - 2012, p. 39-41. USDA Forest Service, Rocky Mountain Research Station, Proceedings RMRS-P-69. 2013.

2. © Growing hickories (*Carya* spp.) for roost trees: a method to support conservation of declining bat populations. Luna, T., Lindner, D. L., and Dumroese, R. K. Native Plants Journal 15(1):66-74. 2014.

**3. Methyl bromide phase out could affect future reforestation efforts.** Weiland, J. Western Forester 59(1):8-10. 2014.

**4. Nursery lifter operation affects root growth potential of pine seedlings.** Starkey, T. E. and Enebak, S. A. Tree Planters' Notes 56(2):35-42. 2013.



**5. Costing delivery into the nursery pricing structure.** Coslett, N. International Plant Propagators' Society, combined proceedings 2013, 62:217-220. 2014.

**6.** © Hiring preferences of nurseries and greenhouses in U.S. southern states. Posadas, B. C., Knight, P. R., Coker, C. E. H., and Coker, R. Y. HortTechnology 24(1):107-117. 2014.

**7. Managing production risks in the nursery.** Schuch, U. K. and Teegerstrom, T. International Plant Propagators' Society, combined proceedings 2013, 62:135-139. 2013.

**8.** A quality relationship between nurseries and foresters is imperative to successful reforestation. Haase, D. L. Western Forester 59(1):1-3. 2014. **9. Strategies for reforestation on Lone Rock Timber-lands.** Nelson, B. Western Forester 59(1):4-6. 2014.



**10.** © Biocontainer use in a *Petunia* x *hybrida* greenhouse production system: a cradle-to-gate carbon footprint assessment of secondary impacts. Koeser, A. K., Lovell, S. T., Petri, A. C., and Brumfield, R. G. HortScience 49(3):265-271. 2014.

**11. Biodegradable pot options.** Taylor, M., Evans, M. R., and Kuehny, J. S. International Plant Propagators' Society, combined proceedings 2013, 62:297-300. 2013.

**12.** Calculating optimum sowing factor: a tool to evaluate sowing strategies and minimize seedling production cost. van Steenis, E. IN: National Proceedings: Forest and Conservation Nursery Associations - 2012, p. 67-71. USDA Forest Service, Rocky Mountain Research Station, Proceedings RMRS-P-69. 2013.

**13.** Can growth of seed-propagated oaks be predicted before lining out in nursery rows? Harris, J. R. and Richardson-Calfee, L. E. International Plant Propagators' Society, combined proceedings 2013, 62:163. 2013.

14. © Carbon isotope discrimination, gas exchange, and growth of container-grown conifers under cyclic irrigation. Taylor, A. J., Fernandez, R. T., Nzokou, P., and Cregg, B. HortScience 48(7):848-854. 2013.

**15.** © Container volume and growing density influence western larch (*Larix occidentalis* Nutt.) seedling development during nursery culture and establishment. Aghai, M. M., Pinto, J. R., and Davis, A. S. New Forests 45:199-213. 2014.

16. © Effects of seed pre-soaking on the emergence and early growth of containerized Norway spruce seedlings. Himanen, K. and Nygren, M. New Forests 45:71-82. 2014.

**17.** © Evaluation of plantable containers for groundcover plant production and their establishment in a landscape. Nambuthiri, S. S. and Ingram, D. L. Hort-Technology 24(1):48-52. 2014. **18. Importance of water quality in container plant production.** Ruter, J. M. IN: National Proceedings: Forest and Conservation Nursery Associations - 2012, p. 36-38. USDA Forest Service, Rocky Mountain Research Station, Proceedings RMRS-P-69. 2013.

**19. Novel methods for observing and quantifying root growth of horticultural crops.** Judd, L. A., Jackson, B. E., and Fonteno, W. C. International Plant Propagators' Society, combined proceedings 2013, 62:389-394. 2013.

**20. The pitfalls of container production.** Bell, W. IN: National Proceedings: Forest and Conservation Nursery Associations - 2012, p. 32-35. USDA Forest Service, Rocky Mountain Research Station, Proceedings RMRS-P-69. 2013.

**21.** © **Propagation protocol for Rocky Mountain juniper** (*Juniperus scopulorum* Sarg.). Regan, D. J., Woodruff, K. J., and Davis, A. S. Native Plants Journal 14(2):85-88. 2013.

**22.** Root growth of horticultural crops as influenced by pine bark age, wood, and sand amendment. Yap, T. C. and Jackson, B. E. International Plant Propagators' Society, combined proceedings 2013, 62:443-446. 2013.

**23. Root system architecture: the invisible trait in container longleaf pine seedlings.** Sung, S.-J. S. and Dumroese, R. K. IN: National Proceedings: Forest and Conservation Nursery Associations - 2012, p. 26-31. USDA Forest Service, Rocky Mountain Research Station, Proceedings RMRS-P-69. 2013.

**24. Trace gas emissions from nursery crop production using different fertilization methods.** Marble, S. C., Prior, S. A., Runion, G. B., and Torbert, H. A. International Plant Propagators' Society, combined proceedings 2013, 62:401-405. 2013.



**25. Addressing the challenges of native woodland wildflower propagation.** Frett, J. International Plant Propagators' Society, combined proceedings 2013, 62:237 -241. 2013. 26. © Cultivation and hybridization alter the germination behavior of native plants used in revegetation and restoration. Schroder, R. and Prasse, R. Restoration Ecology 21(6):793-800. 2013.

27. © Effectiveness of low-cost planting techniques for improving water availability to *Olea europaea* seedlings in degraded drylands. Valdecantos, A., Fuentes, D., Smanis, A., and Llovet, J. Restoration Ecology 22(3):327-335. 2014.

**28.** © Evaluating habitat manipulations and rodenticides to protect seedlings from rodent damage at restored landfills in New York. Witmer, G. W. Restoration Ecology 22(2):178-184. 2014.

**29. Evaluating inorganic and organic container media for growth of** *Zamia pumila.* Murphy, V. and Moore, K. International Plant Propagators' Society, combined proceedings 2013, 62:169. 2013.

**30.** © Generalized provisional seed zones for native plants. Bower, A. D., St. Clair, J. B., and Erickson, V. Ecological Applications 24(5):913-919. 2014.

**31.** © Germinating and culturing axenic poison ivy seedlings. Benhase, E. B. and Jelesko, J. G. HortScience 48(12):1525-1529. 2013.

**32. Germination of water sedge,** *Carex aquatilis*, and cotton sedge, *Eriophorum angustifolium*, from Arctic coastal wetlands, Prudhoe Bay, Alaska. Holloway, P. S., Sparrow, S. D., and Willison, M. S. International Plant Propagators' Society, combined proceedings 2013, 62:317-320. 2013.

**33.** © Germination patterns of a suite of semiarid grassland forbs from central New Mexico. Pendleton, R. L. and Pendleton, B. K. Native Plants Journal 15(1):17-28. 2014.

**34.** © Growth and survival of seven native willow species on highly disturbed coal mine sites in eastern Canada. Mosseler, A., Major, J. E., and Labrecque, M. Canadian Journal of Forest Research 44:340-349. 2014.

**35.** © Herbicides can negatively affect seed performance in native plants. Wagner, V. and Nelson, C. R. Restoration Ecology 22(3):288-291. 2014.

**36.** © How to develop native plant communities in heavily altered ecosystems: examples from large-scale surface mining in Germany. Tischew, S., Baasch, A., Grunert, H., and Kirmer, A. Applied Vegetation Science 17:288-301. 2014.

**37.** © Hydroseeding improves field establishment of Nebraska sedge regardless of seed treatment. Tilley, D. J. and St. John, L. Native Plants Journal 14(2):89-94. 2013.

**38.** © Improving conservation through cultivation: nine container substrates influence growth of a rare cycad, *Zamia pumila*. Murphy, V., Moore, K., Griffith, M. P., and Husby, C. HortScience 48(9):1168-1172. 2013.

**39.** © Influence of harvest timing and storage interval on rabbitbrush seed germination, emergence, and viability. Love, Stephen L., Tripepi, R. R., and Salaiz, T. Native Plants Journal 15(2):98-108. 2014.

**40.** © Influence of stratification, light, and planting depth on rabbitbrush seed germination and emergence. Love, S. L., Tripepi, R. R., and Salaiz, T. Native Plants Journal 15(2):109-118. 2014.

**41.** © **Intelligent tinkering in ecological restoration.** Murcia, C. and Aronson, J. Restoration Ecology 22(3):279-283. 2914.

**42. Milkweeds: a conservation practitioner's guide. Plant ecology, seed production methods, and habitat restoration opportunities.** Borders, B. and Lee-Mader, E. The Xerces Society for Invertebrate Conservation. 156 p. 2014.

**43.** © Monarch waystations: propagating native plants to create travel corridors for migrating monarch butterflies. Landis, T. D. Native Plants Journal 15(1):5-16. 2014.

**44.** © Native plant materials directory. Native Plants Journal 14(2):120-188. 2014.

**45.** © A nomenclatural guide and simplified key to the squirreltail taxa. Jones, T. A. Native Plants Journal 15(1):51-55. 2014.

**46. North Creek seed treatment techniques.** Romero, J. International Plant Propagators' Society, combined proceedings 2013, 62:265-270. 2013.

47. Percussion as an effective seed treatment for herbaceous legumes (Fabaceae): implications for habitat restoration and agriculture. Mondoni, A., Tazzari, E. R., Zubani, L., and Orsenigo, S. Seed Science and Technology 41:175-187. 2013. **48.** © **Performance of nine Florida native wildflower species grown in varying container substrates.** Smith, A. M., Wilson, S. B., Thetford, M., and Nolan, K. L. Native Plants Journal 15(1):75-86. 2014.

**49.** © **Propagation for the conservation of** *Pityoposis ruthii*, an endangered species from the southeastern **United States.** Wadl, P. A., Rinehart, T. A., Dattilo, A. J., and Pistrang, M. HortScience 49(2):194-200. 2014.

**50.** © **Propagation protocol for early blue violet** (*Viola adunca* **Sm.** [Violaceae]). Bartow, A. Native Plants Journal 15(2):124-128. 2014.

**51.** © The proportion of three foundation plant species and their genotypes influence an arthropod community: restoration implications for the endangered southwestern willow flycatcher. Bangert, R., Ferrier, S. M., Evans, L., and Kennedy, K. Restoration Ecology 21(4):447-456. 2013.

**52.** © Reintroduction of *Castilleja levisecta*: effects of ecological similarity, source population genetics, and habitat quality. Lawrence, B. A. and Kaye, T. N. Restoration Ecology 19(2):166-176. 2011.

**53.** © Restoration and plant species diversity of an Eastern prairie. Tompkins, R. D. and Bridges, W. C., Jr. Native Plants Journal 14(2):101-113. 2013.

**54.** © **Restoring midwestern** *Viola* **species for regal fritillary butterfly recovery.** Nyberg, A. and Haley, H. Native Plants Journal 15(2):129-133. 2014.

**55.** © Role of temperature and moisture in the survival and seedling physiology of a Great Basin perennial. Kildisheva, O. A. and Davis, A. S. Ecological Restoration 31(4):388-394. 2013.

**56.** Successful restoration of severely disturbed lands: native plants and adapted seeds for reclamation. Hufford, K. M. and Mealor, R. D. University of Wyoming Extension, B-1256. 12 p. 2014.

**57.** © Techniques for producing native seedlings for container, bareroot (plug+1), and seed increase production including the use of Jiffy forestry pellets. Walker, K. C. Native Plants Journal 15(2):93-97. 2014.

**58.** © **Vegetative propagation of putatively laurel wiltresistant redbay (***Persea borbonia***).** Hughes, M. A. and Smith, J. A. Native Plants Journal 15(1):42-50. 2014.



**59.** © Ammonium in nutrient solutions decreases free chlorine concentration from sodium hypochlorite. Meador, D. P. and Fisher, P. R. HortScience 48(10):1304-1308. 2013.

**60.** © Assessing the effect of late-season fertilization on Holm oak plant quality: insights from morphonutritional characterizations and water relations parameters. Andivia, E., Fernandez, M., and Vazquez-Pique, J. New Forests 45:149-163. 2014.

**61. Calcium-related plant physiological disorders.** Combrink, N. J. J. International Plant Propagators' Society, combined proceedings 2013, 62:7-11. 2013.

**62.** © Cation uptake and allocation by red pine seedlings under cation-nutrient stress in a column growth experiment. Shi, Z., Balogh-Brunstad, Z., Grant, M., and Harsh, J. Plant and Soil 378:83-98. 2014.

**63.** © Contrasts in growth and nitrogen nutrition of species in the Cupressaceae and Pinaceae in response to calcium. Hawkins, B.J. and Robbins, S. Plant and Soil 380:315-325. 2014.

64. © Controlled-release fertilizer during cutting propagation affects growth and tissue nutrient concentrations of rooted cuttings of annual bedding plants. Currey, C. J. and Lopez, R. G. HortScience 49(2):152-159. 2014.

**65.** © Effect of biochar type on macronutrient retention and release from soilless substrate. Altland, J. E. and Locke, J. C. HortScience 48(11):1397-1402. 2013.

**66.** © Effective strategies to correct iron deficiency in Florida vegetable crops. Ozores-Hampton, M. Hort-Technology 23(5):548-552. 2013.

**67. Effects of ammonium to nitrate ratios on substrate pH shifts during growth of** *Calibrachoa* **with alkaline water.** Taylor, M. D. and Lohr, D. International Plant Propagators' Society, combined proceedings 2013, 62:301-304. 2013. **68.** © Fe-polyphosphate formulations as replacement for Fe-chelates in nutrient solutions: preliminary experiments with cucumber (*Cucumis sativus* L.) in hydroponics. Voogt, W. and Ijdo, M. Acta Horticulturae 1034:583-590. 2014.

**69. Mixing a balanced nutrient solution.** Combrink, N. J. J. International Plant Propagators' Society, combined proceedings 2013, 62:13-27. 2013.

**70.** © Nitrogen mineralization from canola meal or cottonseed meal with or without soapstock. Fine, K. E., Cole, J. C., and Penn, C. J. HortScience 48(7):891-896. 2013.

**71.** © Nitrogen uptake over entire root systems of tree seedlings. Hawkins, B. J., Robbins, S., and Porter, R. B. Tree Physiology 34:334-342. 2014.

**72.** © Organic N molecules in the soil solution: what is known, what is unknown and the path forwards. Warren, C. R. Plant and Soil 375:1019. 2014.

**73.** © Organic wastes as alternative to inorganic fertilizers in crop cultivation. Hernandez, T., Chocano, C., Moreno, J. L., and Garcia, C. Acta Horticulturae 1028:371-376. 2014.

74. © Positive growth response of *Pinus pinaster* seedlings in soils previously subjected to fertilization and irrigation. Ali, M. A., Louche, J., Duchemin, M., and Plassard, C. Forest Ecology and Management 318:62-70. 2014.

**75.** © **Sodium as nutrient and toxicant.** Kronzucker, H. J., Coskun, D., Schulze, L. M., and Wong, J. R. Plant and Soil 369:1-23. 2013.

**76.** © Statistical model for describing macronutrient impacts on container substrate pH over time. Barnes, J., Nelson, P., Whipker, B. E., and Dickey, D. A. Hort-Science 49(2):207-214. 2014.

77. © Uptake of zinc and phosphorus by plants is affected by zinc fertiliser material and arbuscular mycorrhizas. Watts-Williams, S. J., Turney, T. W., Patti, A. F., and Cavagnaro, T. R. Plant and Soil 376:165-175. 2014.

## General and Miscellaneous



**78.** Black gold: Biochar could transform organic waste into an Earth-friendly, nutrient-rich resource for growers. Petersen, E. Digger 57(9):13-16. 2013.

**79. Early history of tree seedling nurseries in the South.** Barnett, J. P. IN: National Proceedings: Forest and Conservation Nursery Associations - 2012, p. 42-46. USDA Forest Service, Rocky Mountain Research Station, Proceedings RMRS-P-69. 2013.

**80.** Forest nursery seedling production in the United States — Fiscal year 2012. Harper, R. A., Hernandez, G., Arseneault, J., and Bryntesen, M. Tree Planters' Notes 56(2):72-75. 2013.

**81. Forestry and tree planting in Iowa.** Flickinger, A. Tree Planters' Notes 56(2):4-18. 2013.

**82. The importance of bees in natural and agricultural ecosystems.** Rhoades, P. IN: National Proceedings: Forest and Conservation Nursery Associations - 2012, p. 77-79. USDA Forest Service, Rocky Mountain Research Station, Proceedings RMRS-P-69. 2013.

**83.** © Influence of initial plant density on sawn timber properties for Douglas-fir (*Pseudotsuga menziesii* (Mirb.) Franco). Rais, A., Poschenrieder, W., Pretzsch, H., and van de Kuilen, J.-W. G. Annals of Forest Science, published online 14 February 2014. 2014.

**84. National proceedings: Forest and Conservation Nursery Associations - 2012.** Haase, D. L., Pinto, J. R., and Wilkinson, K. M. USDA Forest Service, Rocky Mountain Research Station, Proceedings RMRS-P-69. 124 p. 2013.

**85. Tree planting in Idaho.** Schnepf, C. and Davis, A. S. Tree Planters' Notes 56(2):19-26. 2013.

## Genetics and Tree Improvement



**86.** Conserved ex situ genetic resources of eastern and Carolina hemlock: eastern North American conifers threatened by the hemlock woolly adelgid. Jetton, R. M., Whittier, W. A., Dvorak, W. S., and Rhea, J. Tree Planters' Notes 56(2):59-71. 2013.

**87. Current seed orchard techniques and innovations.** Miller, L. K. and DeBell, J. IN: National Proceedings: Forest and Conservation Nursery Associations - 2012, p. 80-86. USDA Forest Service, Rocky Mountain Research Station, Proceedings RMRS-P-69. 2013.

**88. Growing assisted migration: synthesis of a climate change adaptation strategy.** Williams, M. I. and Dumroese, R. K. IN: National Proceedings: Forest and Conservation Nursery Associations - 2012, p. 90-96. USDA Forest Service, Rocky Mountain Research Station, Proceedings RMRS-P-69. 2013.

**89.** © Growth and wood properties of genetically improved loblolly pine: propagation type comparison and genetic parameters. Finto, A., Schimleck, L. R., Jordan, L., and Hrnsby, B. Canadian Journal of Forest Research 44:263-272. 2014.

**90.** © Production of a new generation of seeds through the use of somatic clones in controlled crosses of black spruce (*Picea mariana*). Colas, F. and Lamhamedi, M. S. New Forests 45:1-20. 2014.

**91.** Role of climate change in reforestation and nursery practices. Williams, M. I. and Dumroese, R. K. Western Forester 59(1):11-13. 2014.

**92.** © **Survival and strobili production in topgrafted scions from young** *Pinus sylvestris* **seedlings**. Almqvist, C Scandinavian Journal of Forest Research 28(6):533-539. 2013.



**93.** © Effects of arbuscular mycorrhizal fungi on the drought tolerance of *Cyclobalanopsis glauca* seed-lings under greenhouse conditions. Zhang, Z., Zhang, J., and Huang, Y. New Forests 45:545-556. 2014.

**94.** © Growth characteristics of ectomycorrhizal seedlings of *Quercus glauca*, *Quercus salicina*, and *Castanopsis cuspidata* planted on acidic soil. Kayama, M. and Yamanaka, t. Trees 28:569-583. 2014.

**95.** © Linking agricultural practices, mycorrhizal fungi, and traits mediating plant-insect interactions. Barber, N. A., Kiers, E. T, Theis, N., and Hazzard, R. V. Ecological Applications 23(7):1519-1530. 2013.

**96.** © Plant growth stimulation and root colonization potential of in vivo versus in vitro arbuscular mycorrhizal inocula. Calvet, C., Camprubi, A., Perez-Hernandez, A., and Lovato, P. E. HortScience 48(7):897-901. 2013.

**97.** © Protozoa enhance foraging efficiency of arbuscular mycorrhizal fungi for mineral nitrogen from organic matter in soil to the benefit of host plants. Koller, R., Rodriguez, A., Robin, C., and Scheu, S. New Phytologist 199:203-211. 2013.

**98.** © Reclamation of an abandoned burned forest using ectomycorrhizal inoculated *Quercus rubra*. Sousa, N. R., Franco, A. R., Oliverira, R. S., and Castro, P. M. L. Forest Ecology and Management 320:50-55. 2014.

**99.** © Restoration of high altitude forests in an area affected by a wildfire: *Polylepis australis* Bitt. seed-lings performance after soil inoculation. Soteras, F., Renison, D., and Becerra, A. G. Trees 28:173-182. 2014.

**100.** © Rhizobial counts in peat inoculants vary amongst legume inoculant groups at manufacture and with storage: implications for quality standards. Herridge, D. F., Hartley, E., and Gemell, L. G. Plant and Soil 380:327-336. 2014.

**101.** © Root-associated fungi of healthy-looking *Pinus sylvestris* and *Picea abies* seedlings in Swedish forest nurseries. Stenstrom, E., Ndobe, N. E., Jonsson, M., and Stenlid, J. Scandinavian Journal of Forest Research 29(1):12-21. 2014.



**102.** © Constructing a low-cost seed moisture tester and seed dryer. Karrfalt, R. P. Native Plants Journal 14(2):95-100. 2013.

**103. Designing propagation environments in forest and native plant nurseries.** Landis, T. D. IN: National Proceedings: Forest and Conservation Nursery Associations - 2012, p. 58-63. USDA Forest Service, Rocky Mountain Research Station, Proceedings RMRS-P-69. 2013.

**104.** © Environmental modifications inside photoselective shadehouses. Arthurs, S. P., Stamps, R. H., and Giglia, F. F. HortScience 48(8):975-979. 2013.

**105.** An inexpensive vacuum system for patching up plug trays. Goldsmith, J. International Plant Propagators' Society, combined proceedings 2013, 62:143. 2013.

**106.** © **Supplemental lighting orientation and red-toblue ratio of light-emitting diodes for greenhouse tomato production.** Deram, P., Lefsrud, J. G., and Orsat, V. HortScience 49(4):448-452. 2014.

**107.** Using light emitting diodes for early development of flowering plants. Karlsson, M. International Plant Propagators' Society, combined proceedings 2013, 62:177. 2013.

**108.** © Wind loads on single-span plastic greenhouses and solar greenhouses. Yang, Z. Q., Li, Y. X., Xue, X. P., and Huang, C. R. HortTechnology 23(5):622-628. 2013.



**109.** © Allelopathic effects of *Eucalyptus* on native and introduced tree species. Chu, C., Mortimer, P. E., Wang, H., and Wang, Y. Forest Ecology and Management 323:79-84. 2014.

**110.** © Back to the roots: how do seedlings of native tree species react to the competition by exotic species? Kawaletz, H., Molder, I., Annighofer, P., and Terwei, A. Annals of Forest Science 71:337-347. 2014.

111. © The effect of soil scarification on *Quercus* seedling establishment within upland stands of the Northern Cumberland Plateau. Parrott, D. L., Lhotka, J. M., and Stringer, J. W. Northern Journal of Applied Forestry 30(3):125-130. 2013.

112. © Effects of nutrient loading and fertilization at planting on growth and nutrient status of Lutz spruce (*Picea* x *lutzii*) seedlings during the first growing season in Iceland. Jonsdottir, R. J., Sigurdsson, B. D., and Lindstrom, A. Scandinavian Journal of Forest Research 28(7):631-641. 2013.

**113.** © Effects of planting design on planted seedlings and spontaneous vegetation 16 years after establishment of forest edges. Wistrom, B. and Nielsen, A. B. New Forests 45:97-117. 2014.

114. © Effects of the time of drought occurrence within the growing season on growth and survival of *Pinus ponderosa* seedlings. Fernandez, M. E., Gyenge, J. E., Varela, S., and de Urquiza, M. Trees 28:745-756. 2014.

**115.** © Effects of whole-tree harvesting on growth of pine and spruce seedlings in southern Finland. Tamminen, P. and Saarsalmi, A. Scandinavian Journal of Forest Research 28(6):559-565. 2013.

**116.** © Growth and root development of black and white spruce planted after deep planting. Tarroux, E., DesRochers, A., and Girard, J.-P. Forest Ecology and Management 318:294-303. 2014.

117. © The influence of alternative plant propagation and stand establishment techniques on survival and growth of eastern cottonwood (*Populus deltoides* Bartr.) clones. Kaczmarek, D. J., Rousseau, R. J., Wright, J. A., and Wachelka, B. C. New Forests 45:487-506. 2014.

**118.** © Light transmissivity of tube shelters affects root growth and biomass allocation of Quercus ilex L. and *Pinus halepensis* Mill. Vazquez de Castro, A., Oliet, J. A., Puertolas, J., and Jacobs, D. F. Annals of Forest Science 71:91-99. 2014.

**119.** © Longleaf and loblolly pine seedlings respond differently to soil compaction, water content, and fertilization. Scott, D. A. and Burger, J. A. Plant and Soil 375:255-265. 2014.

120. © Planting stock type and seasonality of simulated browsing affect regeneration establishment of


*Quercus rubra.* Woolery, P. O. and Jacobs, D. F. Canadian Journal of Forest Research 44:732-739. 2014.

**121. Reloading mechanized tree planting devices faster using a seedling tray carousel.** Ersson, B. T., Bergsten, U., and Lindroos, O. Silva Fennica 48(2):article id 1064. 14 p. 2014.

**122.** © Restoring riparian forests in the Missouri Ozarks. Steele, K. L., Kabrick, J. M., Dey, D. C., and Jensen, R. G. Northern Journal of Applied Forestry 30(3):109-117. 2013.

**123.** © The silent shareholder in deterioration of oak growth: common planting practices affect the long-term response of oaks to periodic drought. Zadworny, M., Jagodzinski, A. M., Lakomy, P., and Ufnalski, K. Forest Ecology and Management 318:133-141. 2014.

**124.** © Waterlogging under simulated late-winter conditions had little impact on the physiology and growth of Norway spruce seedlings. Wang, A.-F., Roitto, M., Lehto, T., and Zwiazek, J. J. Annals of Forest Science 70:781-790. 2013.



**125.** © Anaerobic soil disinfestation (ASD) combined with soil solarization as a methyl bromide alternative: vegetable crop performance and soil nutrient dynamics. Butler, D. M., Kokalis-Burelle, N., Albano, J. P., and McCollum, T. G. Plant and Soil 378:365-381. 2014.

**126.** Assessing potential hazards for *Phytophthora ramorum* establishment in Oregon nurseries. Osterbauer, N. K., Lewis, S., Hedberg, J., and McAnich, G. Journal of Environmental Horticulture 31(3):133-137. 2013.

**127.** Contained, but not eradicated. The war against sudden oak death in southwest Oregon forests wages on, but nursery diligence still makes a difference. Peterson, E. Digger 58(3):33-37. 2014.

**128.** Control of *Rhizoctonia* foliar blight in forest seedling nurseries: a 3-year study. Starkey, T. E., Enebak, S. A., McQuage, K., and Barfield, K. IN: National

Proceedings: Forest and Conservation Nursery Associations - 2012, p. 11-16. USDA Forest Service, Rocky Mountain Research Station, Proceedings RMRS-P-69. 2013.

**129.** © Correlation of seedling size and branch number with disease resistance of *Pinus thunbergii* seedlings to *Bursaphelenchus xylophilus*. Hakamata, T., Kato, K., and Yamamoto, S. Forest Pathology 43:238-244. 2013.

**130.** © Emergence of the sudden oak death pathogen *Phytophthora ramorum*. Grunwald, N. J., Garbelotto, M., Goss, E. M., and Heungens, K. Trends in Microbiology 20(3):131-138. 2012.

**131.** © Field evaluation of carbon sources for anaerobic soil disinfestation in tomato and bell pepper production in Tennessee. McCarty, D. G., Inwood, S. E. E., Ownley, B. H., and Sams, C. E. HortScience 49(3):272-280. 2014.

**132.** © Genetic characterization of *Botrytis cinerea* isolates collected from pine and eucalyptus nurseries in Bio-Bio Region, Chile. Munoz, G. and Campos, F. Forest Pathology 43:509-512. 2013.

**133.** © Germination capacity of *Thekopsora areolata* aeciospores and the effect of cone rusts on seeds of *Picea abies.* Kaitera, J. and Tillman-Sutela, E. Scandinavian Journal of Forest Research 29(1):22-26. 2014.

**134. The history and future of methyl bromide alternatives used in the production of forest seedlings in the southern United States.** Enebak, S. A. IN: National Proceedings: Forest and Conservation Nursery Associations - 2012, p. 20-25. USDA Forest Service, Rocky Mountain Research Station, Proceedings RMRS-P-69. 2013.

**135. In-field, rapid, portable and cost effective plant disease diagnostics.** McDonald, J. International Plant Propagators' Society, combined proceedings 2013, 62:107-111. 2013.

**136.** © In situ production of zoospores by five species of *Phytophthora* in aqueous environments for use as inocula. Ridge, G. A., Jeffers, S. N., Bridges, W. C., Jr., White, S. A. Plant Disease 98:551-558. 2014.

**137. Insects and their life cycle: steps to take to assess threats.** Bray, A. M. and Oliver, J. B. IN: National Proceedings: Forest and Conservation Nursery Associations - 2012, p. 17-19. USDA Forest Service, Rocky Mountain Research Station, Proceedings RMRS-P-69. 2013.

**138. Introduction of the microbial pesticide (Hasumon Killer) against** *Spodoptera litura.* Ishikawa, H. and Endo, H. International Plant Propagators' Society, combined proceedings 2013, 62: 463-464. 2013.

**139.** © **IPM in-depth: a New York model for handson interactive greenhouse workshops.** Mattson, N. S., Lamb, E. M., Eshenaur, B., and Sanderson, J. HortTechnology 23(6):796-799. 2013.

**140. Maintaining clean stock for propagation at EuroAmerican Propagators.** Ceballos, F. International Plant Propagators' Society, combined proceedings 2013, 62:131-133. 2013.

**141.** © Movement of *Phytophthora* spp. in Maryland's nursery trade. Bienapfl, J. C. and Balci, Y. Plant Disease 98:134-144. 2014.

**142.** Pheromones for monitoring and control of pests of woody ornamentals. Cross, J. V., Fountain, M. T., Hall, D. R., and Farman, D. I. International Plant Propagators' Society, combined proceedings 2013, 62:193-199. 2013.

**143.** Phytosanitation: a systematic approach to disease prevention. Landis, T. D. IN: National Proceedings: Forest and Conservation Nursery Associations - 2012, p. 97-101. USDA Forest Service, Rocky Mountain Research Station, Proceedings RMRS-P-69. 2013.


**144. Proceedings of the sudden oak death fifth science symposium.** Frankel, S. J., Kliejunas, J. T., Palmieri, K. M., and Alexander, J. M. USDA Forest Service, Pacific Southwest Research Station, General Technical Report PSW-GTR-243. 208 p. Held June 19-22, 2012. 2013.

**145.** Protecting pollinators: Growers, scientists and government agencies seek ways to safeguard bees. Szymczak, P. Digger 58(6):19-21. 2014.

146. © Pythium species and isolate diversity influence inhibition by the biological control agent *Streptomyces lydicus*. Weiland, J. E. Plant Disease 98:653-659. 2014.

**147.** © Retention of the soil fumigant dimethyl disulfide by virtually and totally impermeable film mulches. McAvoy, T. P. and Freeman, J. H. HortScience 48(9):1154-1158. 2013.

**148.** Taking the soft approach to pest and disease management -- does it work? Durham, M. International Plant Propagators' Society, combined proceedings 2013, 62:75-77. 2013.



**149.** Antitranspirant effects on water use efficiency in *Impatiens*. Cochran, D. R., Harkess, R. L., Knight, P. R., and Blythe, E. K. International Plant Propagators' Society, combined proceedings 2013, 62:423-428. 2013.

**150.** © Carbon dynamics of eucalypt seedlings exposed to progressive drought in elevated [CO<sub>2</sub>] and elevated temperature. Duan, H., Amthor, J. S., Duursma, R. A., and O'Grady, A. P. Tree Physiology 33:779-792. 2013.

**151.** © Cause-effect relationship among morphological adaptations, growth, and gas exchange response of pedunculate oak seedlings to waterlogging. Tatin-Froux, F., Capelli, N., and Parelle, J. Annals of Forest Science 71:363-369. 2014.

**152. Chilling hours: myths and facts.** South, D. B. IN: National Proceedings: Forest and Conservation Nursery Associations - 2012, p. 3-10. USDA Forest Service, Rocky Mountain Research Station, Proceedings RMRS-P-69. 2013.

**153.** © Development-specific responses to drought stress in Aleppo pine (*Pinus halepensis* Mill.) seed-lings. Alexou, M. Tree Physiology 33:1030-1042. 2013.

**154.** © Growth responses of ornamental annual seedlings under different wavelengths of red light provided by light-emitting diodes. Wollaeger, H. M. and Runkle, E. S. HortScience 48(12):1478-1483. 2013.

**155.** © Internal hydraulic redistribution prevents the loss of root conductivity during drought. Prieto, I. and Ryel, R. J. Tree Physiology 34:39-48. 2014.

**156.** A moderate to high red to far-red light ratio from light-emitting diodes controls flowering of short-day plants. Craig, D. S. and Runkle, E. S. Journal of the American Society for Horticultural Sciences 138(3):167-172. 2013.

**157.** © Old roots contribute to nitrogen uptake by tree seedlings. Nasholm, T. Tree Physiology 34:331-333. 2014.

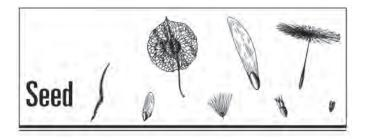
**158.** © Organic nitrogen uptake of Scots pine seedlings is independent of current carbohydrate supply. Gruffman, L., Palmroth, S., and Nasholm, T. Tree Physiology 33:590-600. 2013.

**159.** © Photoperiod and temperature responses of bud swelling and bud burst in four temperate forest tree species. Basler, D. and Korner, C. Tree Physiology 34:377-388. 2014.

**160.** © Plant nitrogen status and co-occurrence of organic and inorganic nitrogen sources influence root uptake by Scots pine seedlings. Gruffman, L., Jamtgard, S., and Nasholm, T. Tree Physiology 34:205-213. 2014.

**161.** © Planting density affects growth and water-use efficiency depending on site in *Populus deltoides* x. *P. nigra*. Toillon, J., Fichot, R., Dalle, E., and Berthelot, A. Forest Ecology and Management 304:345-354. 2013.

**162.** © The role of developmental stage in frost tolerance of *Pinus pinea* L. seedlings and saplings. Pardos, M., Climent, J., Almeida, H., and Calama, R. Annals of Forest Science online 14 February 2014. 2014.



**163.** Advanced techniques to prepare seed to sow. Karrfalt, R. P. IN: National Proceedings: Forest and Conservation Nursery Associations - 2012, p. 64-66. USDA Forest Service, Rocky Mountain Research Station, Proceedings RMRS-P-69. 2013.

**164.** © Carbonylated proteins accumulated as vitality decreases during long-term storage of beech (*Fagus sylvatica* L.) seeds. Kalemba, E. M. and Pukacka, S. Trees 28:503-515. 2014.

**165.** Climate change and the future of seed zones. Kilkenny, F., St. Clair, B., and Horning, M. IN: National Proceedings: Forest and Conservation Nursery Associations - 2012, p. 87-89. USDA Forest Service, Rocky Mountain Research Station, Proceedings RMRS-P-69. 2013. **166.** © Ecophysiological variables influencing Aleppo pine seed and cone production: a review. Ayari, A. and Khouja, M. L. Tree Physiology 34:426-437. 2013.

**167.** Germination trials for Asian and North American ash species. French, D. and Meilan, R. Tree Planters' Notes 56(2):27-34. 2013.

**168. The importance of good seed.** Karrfalt, R. P. IN: National Proceedings: Forest and Conservation Nursery Associations - 2012, p. 49-52. USDA Forest Service, Rocky Mountain Research Station, Proceedings RMRS-P-69. 2013.

**169. Lengthened cold stratification improves bulk whitebark pine germination.** Robertson, N., Eggleston, K., Overton, E., and McLaughlin, M. IN: National Proceedings: Forest and Conservation Nursery Associations - 2012, p. 72-76. USDA Forest Service, Rocky Mountain Research Station, Proceedings RMRS-P-69. 2013.

**170.** © **Optimal seed content and storage temperature for preservation of** *Populus nigra* **L. germplasm.** Suszka, J., Plitta, B. P., Michalak, M., and Bujarska-Borkowska, B. Annals of Forest Science 71:543-549. 2014.

**171. Resolving western white pine seed germination differences between lab testing protocols and operational greenhouse protocols at Webster Nursery.** deGraan, J., Johnson, B., Pickens, S., and Gould, P. Tree Planters' Notes 56(2):50-58. 2013.

**172.** The role of moist-chilling and thermo-priming on the germination characteristics of white spruce (*Picea glauca*) seed. Liu, Y., Kermode, A., and El-Kassaby, Y. A. Seed Science and Technology 41:321-335. 2013.

173. © Roles of gibberellin and auxin in promoting seed germination and seedling vigor in *Pinus massoniana*. Guangwu, Z. and Xuwen, J. Forest Science 60(2):367-373. 2014.

**174. Seed dormancy: give your seeds a wake-up call!** Geneve, R. L. International Plant Propagators' Society, combined proceedings 2013, 62:243-249. 2013.

**175. Seed dormancy mechanism and dormancy breaking techniques for** *Cornus kousa* var. *chinensis.* Fu, X. X., Liu, H. N., Zhou, X. D., and Shang, X. L. Seed Science and Technology 41:458-463. 2013.

176. © Seed washing, exogenous application of gibberellic acid, and cold stratification enhance the germination of sweet cherry (*Prunus avium* L.) seed. Javanmard, T., Zamani, Z., Afshar, R. K., and Hashemi, M. Journal of Horticultural Science and Biotechnology 89(1):74-78. 2014.

**177.** A water activity-regulated dryer: how to dry seeds or pollen with water and no heat. Baldet, P. and Colas, F. Tree Planters' Notes 56(2):43-49. 2013.



**178. Agricultural composting and water quality.** Brewer, L., Andrews, N., Sullivan, D., and Gehr, W. Oregon State University, Extension Service, EM 9053. 29 p. 2013.

**179.** © Carbon dynamics after afforestation of semiarid shrublands: implications of site preparation techniques. Garcia-Franco, N., Wiesmeier, M., Goberna, M., and Martinez-Mena, M. Forest Ecology and Management 319:107-115. 2014.

**180.** A comparison of distilled cedar, perlite, and rice hulls as substrate components in the production of greenhouse-grown annuals. Vandiver, T. A., Fain, G. B., Gilliam, C. H., and Sibley, J. L. International Plant Propagators' Society, combined proceedings 2013, 62:395-400. 2013.

**181. Eastern red cedar as an amendment to pine bark in the production of ornamental species.** Edwards, L., Gilliam, C. H., Fain, G. B., and Sibley, J. L. International Plant Propagators' Society, combined proceedings 2013, 62:429-432. 2013.

**182. Effects on growth of plants by the soil conditioner FFC-Ace.** Icikawa, K. and Fujimori, T. International Plant Propagators' Society, combined proceedings 2013, 62:459-463. 2013.

**183.** © Estimation of hydraulic properties of growing media with a one-step outflow technique. Bobboamo, C., Campiotti, C. A., and Incrocci, L. Acta Horticul-turae 1034:319-326. 2014.

**184.** © Hydration efficiency of traditional and alternative greenhouse substrate components. Fields, J. S., Fonteno, W. C., and Jackson, B. E. HortScience 49(3):336-342. 2014.

**185.** Pine bark physical properties influenced by bark source and age. Fields, J. S., Jackson, B. E., and Fonteno, W. C. International Plant Propagators' Society, combined proceedings 2013, 62:433-437. 2013.

**186.** Pine wood chips as an alternative to perlite: cultural parameters to consider. Owen, W. G., Jakcson, B. E., Fonteno, W. C., and Whipker, B. E. International Plant Propagators' Society, combined proceedings 2013, 62:345-349. 2013.

**187.** Processed *Eucalyptus* trees as a substrate component for greenhouse crop production. Witcher, A. L., Fain, G. B., and Adamczyk, J. J., Jr. International Plant Propagators' Society, combined proceedings 2013, 62:417-421. 2013.

**188.** © **Producing growing media responsibly to help sustain horticulture.** Schmilewski, G. Acta Horticulturae 1034:299-306. 2014.


**189.** © **Resilience of growing media.** Khalil, S. Acta Horticulturae 1034:371-378. 2014.

**190.** Restoration of soil function requires plants, arbuscular mycorrhizal fungi and organic matter. Daynes, C. N., Field, D. J., Saleeba, J. A., and Cole, M. A. Anadolu J. Agric. Sci 25(S-1):16-19. 2010.

**191.** A review of the potential benefits of growing container nursery stock in peat-free media. Rainbow, A. International Plant Propagators' Society, combined proceedings 2013, 62:207-208. 2013.

**192. State of the growing media 2014: Growers reveal spending, sourcing, and component trends.** Jancsurak, J. Greenhouse Management June 2014, 11 p. 2014.

**193.** Towards sustainable growing media: the work of the U.K.'s Sustainable Growing Media Task Force. Dawson, C. International Plant Propagators' Society, combined proceedings 2013, 62: 205-206. 2013.



**194.** © Container and germinating media for palmyra palm seedling. Dangpium, N., Tayamanont, P Thipmuangprom S., and Poolperm, N. Acta Horticulturae 1024:223-226. 2014.

**195.** Cycad seed germination. Anderson, E. International Plant Propagators' Society, combined proceedings 2013, 62:121-122. 2013.

**196. Early performance of 23 Dipterocarp species planted in logged-over rainforest.** Widiyatno, S., Naiem, M., Purnomo, S., and Setiyanto, P. E. Journal of Tropical Forest Science 26(2):259-266. 2014.

**197.** © A generic method for climate change impact analysis of tree species planting domains. Booth, T. H., Jovanovic, T., and Harwood, C. E. New Forests 45:507-522. 2014.

**198.** Genetic structure and genetic diversity of *Swietenia macrophylla* (Meliaceae): implications for sustainable forest management in Mexico. Alcala, R. E., Salazar, H., Gutierrez-Granados, G., and Snook, L. K. Journal of Tropical Forest Science 26(1):142-152. 2014.

**199.** © Growth and ionic relations of soursop seedlings as influenced by substrate pH. Marler, T. E. Acta Horticulturae 1024:257-260. 2014.

**200.** © Growth performance of sixty tree species in smallholder reforestation trials on Leyte, Philippines. Schneider, T., Ashton, M. S., Montagnini, F., and Milan, P. P. New Forests 45:83-96. 2014.

**201.** Improving seed germination of four savannawoodland species: effects of fire-related cues and prolonged soaking in sulphuric acid. Dayamba, S. D. and Santi, S. Savadogo P. Journal of Tropical Forest Science 26(1):16-21. 2014.

**202.** © Increasing fluctuations of soil salinity affect seedling growth performances and physiology in three neotropical mangrove species. Bompy, F., Lequeue, G., Imbert, D., and Dulormne, M. Plant and Soil 380:399-413. 2014.

**203.** Organ-coordinated response of early postgermination mahogany seedlings to drought. Horta, L. P., Braga, M. R., Lemos-Filho, J. P., and Modolo, L. V. Tree Physiology 34(4):355-366. 2014.

**204.** © **Responses of papaya seedlings to water stress.** Bunya-atichart, K., Phuwajerernporn, S., and Montri, N. Acta Horticulturae 1022:97-104. 2014. **205.** © Restoring tropical dry forest communities: effects of habitat management and outplantings on composition and structure. Brooks, W. R. and Jordan, R. C. Restoration Ecology 22(2):160-168. 2014.

**206.** © Studies on the propagation of Jamaican ackee (*Blighia sapida* L.) by air-layering. Maurya, R. P., Lewis, D. M., and Chandler, J. St. A. HortScience 48(10):1298-1300. 2013.

**207. (Special Order). Tropical nursery manual: a guide to starting and operating a nursery for native and traditional plants.** Wilkinson, K. M., Landis, T. D., Haase, D. L., Daley, B. F., and Dumroese, R. K. USDA Forest Service, Agricultural Handbook 732. 376 p. 2014. **See page 46 for ordering information.** 



**208.** © Adventitious root formation of Japanese cedar (*Cryptomeria japonica* D. Don) cuttings is stimulated by soaking basal portion of cuttings in warmed water while cooling their apical portion. Shibuya, T., Taniguchi, T., Tsukuda, S., and Shiozaki, S. New Forests 45:589-602. 2014.

**209.** Bringing the art and science of cutting propagation back to the bench. Maynard, B. International Plant Propagators' Society, combined proceedings 2013, 62:249-253. 2013.

**210.** © Cloning mature holm oak trees by somatic embryogenesis. Barra-Jimenez, A., Blasco, M., Ruiz-Galea, M., and Celestino, C. Trees 28:657-667. 2014.

**211. Current options for using auxin solutions in cutting propagation.** Blythe, E. K. International Plant Propagators' Society, combined proceedings 2013, 62:341-343. 2013.

**212.** Cutting propagation of *Juniperus osteosperma* (Utah juniper). Cope, K. R. and Rupp, L. A. International Plant Propagators' Society, combined proceedings 2013, 62:157-159. 2013.

**213.** © Improving plantlet yield in *Pinus pinaster* somatic embryogenesis. Alvarez, J. M., Bueno, N., Cortizo, M., and Ordas, R. J. Scandinavian Journal of Forest Research 28(7):613-620. 2013.

**214.** © Induction of green ash embryogenic cultures with potential for scalable somatic embryo production using suspension culture. Li, D., Zhang, J., and Merkle, S. A. Trees 28:253-262. 2014.

**215.** Methods and tips to use aqueous (water-based) **IBA rooting solutions.** Kroin, J. International Plant Propagators' Society, combined proceedings 2013, 62:165-168. 2013.

**216. Mound layering of selected** *Acer saccharum* **subsp.** *grandidentatum* **accessions.** Rupp, L. A., Anderson, R., and Richards, M. International Plant Propagators' Society, combined proceedings 2013, 62:171-173. 2013.

**217.** Nuggets of knowledge - thickening agent for auxin solutions. Blythe, E. K. International Plant Propagators' Society, combined proceedings 2013, 62:141. 2013.

**218.** © Pine somatic embryogenesis: analyses of seed tissue and medium to improve protocol development. Pullman, G. S. and Bucalo, K. New Forests 45:353-377. 2014.

**219.** © **Propagating native Salicaceae for afforestation and restoration in New York City's five boroughs.** Zalesny, R. S., Jr., Hallett, R. A., Falxa-Raymond, N., and Wiese, A. H. Native Plants Journal 15(1):29-41. 2013.

**220.** © **Propagation of four underused native species from softwood cuttings.** Cartabiano, J. A. and Lubell, J. D. HortScience 48(8):1018-1020. 2013.

**221. Propagation of sparkleberry** (*Vaccinium arboreum*) **improved via cutting type.** Bowerman, J. R., Spiers, J. D., Coneva, E., and Tilt, K. M. International Plant Propagators' Society, combined proceedings 2013, 62:385-388. 2013.

**222.** © Regeneration of plants from *Fraxinus nigra* Marsh. hypocotyls. Beasley, R. R. and Pijut, P. M. Hort-Science 48(7):887-890. 2013.

**223. Rooted cuttings: a novel approach to producing plants.** Barnes, H. W. International Plant Propagators' Society, combined proceedings 2013, 62:281-283. 2013.

**224.** © The rooting of poplar cuttings: a review. Zhao, X., Zheng, H., Li, S., and Yang, C. New Forests 45:21-34. 2014.

**225.** © Somatic embryogenesis in *Pinus halepensis* Mill.: an important ecological species from the Mediterranean forest. Montalban, I. A., Setien-Olarra, A., and Hargreaves, C. L. Moncalean P. Trees 27:1339-1351. 2013.

**226.** © Stem cutting propagation in whole pine tree substrates. Witcher, A. L., Blythe, E. K., Fain, G. B., and Curry, K. J. HortTechnology 24(1):30-37. 2014.

**227.** © Vegetative propagation of *Juniperus osteosperma* (Utah juniper) by cuttings. Cope, K. R. and Rupp, L. A. Native Plants Journal 14(2):76-84. 2013.



**228.** © Advancing wireless sensor networks for irrigation management of ornamental crops: an overview. Lea-Cox, J. D., Bauerle, W. L., van Iersel, M. W., and Kantor, G. F. HortTechnology 23(6):717-724. 2013.

**229.** © Assessment of subirrigation performance in *Eucalyptus* seedling production. Ribeiro, M. D., Ferrarezi, R. S., and Testezlaf, R. HortTechnology 24(2):231-237. 2014.

**230.** Auditing and modelling water usage in your nursery. Cliffe, D. International Plant Propagators' Society, combined proceedings 2013, 62:37-39. 2013.

**231.** Comparing substrate moisture-based daily water use and on-demand irrigation regimes for oakleaf hydrangea plants grown in two container sizes. Hagen, E., Nambuthiri, S., Fulcher, A., and Geneve, R. International Plant Propagators' Society, combined proceedings 2013, 62:161. 2013.

**232.** © Costs and benefits of implementing sensorcontrolled irrigation in a commercial pot-in-pot container nursery. Belayneh, B. E., Lea-Cox, J. D., and Lichtenberg, E. HortTechnology 23(6):760-769. 2013.

233. © Effects of irrigation duration and fertilizer rate on plant growth, substrate solution EC and leaching volume. Bayer, A., Whitaker, K., Chappell, M.,

and Ruter, J. Acta Horticulturae 1034:477-484. 2014.

**234.** © Environmental benefits of wireless sensorbased irrigation networks: cases-study projections and potential adoption rates. Majsztrik, J. C., Price, E. W., and King, D. M. HortTechnology 23(6):783-793. 2013.

**235.** © Evaluation of technologies for purification of greenhouse horticultural discharge water. van Ruijven, J. P. M., van Os, M., van der Staaij, M., and Beerling, E. A. M. Acta Horticulturae 1034:133-140. 2014.

**236.** Factors affecting the irrigation requirement or container-grown ornamentals. Million, J. B. and Yeager, T. H. International Plant Propagators' Society, combined proceedings 2013, 62:335-340. 2013.

**237.** Fog or mist - where to use. Percy, R. International Plant Propagators' Society, combined proceedings 2013, 62:97-106. 2013.

**238.** © Good irrigation water on propagation companies to avoid emission of nutrients and crop protection agents. van der Maas, A. A., Ijdo, M., Blok, C., and van Marrewijk, I. Acta Horticulturae 1034:117-124. 2014.

**239.** © Implementation of wireless sensor networks for irrigation control in three container nurseries. Chappell, M., Dove, S. K., van Iersel, M. W., and Thomas, P. A. HortTechnology 23(6):747-753. 2013.

**240.** Latest technology in irrigation management in nursery production. McDonald, J. and Hart, S. International Plant Propagators' Society, combined proceedings 2013, 62:89-93. 2013.

**241.** © Ornamental grower perceptions of wireless irrigation sensor networks: results from a national survey. Majsztrik, J., Lichtenberg, E., and Saavoss, M. HortTechnology 23(6):775-782. 2013.

**242.** © Recent trends in salinity control for soilless growing systems management. Katsoulas, N. and Voogt, W. Acta Horticulturae 1034:433-442. 2014.

**243.** Using leaching fractions to maximize irrigation efficiency. Stanley, J. International Plant Propagators' Society, combined proceedings 2013, 62:331-334. 2013.

**244. Water management using polysaccharide-based products in growing media for container plant production.** Horgan, A. International Plant Propagators' Society, combined proceedings 2013, 62:189-191. 2013. 245. © Water quality regulations in the Chesapeake Bay: working to more precisely estimate nutrient loading rates and incentivize best management practices in the nursery and greenhouse industry. Majsztrik, J. C. and Lea-Cox, J. D. HortScience 48(9):1097-1102. 2013.

**246.** © Wetland technologies for nursery and greenhouse compliance with nutrient regulations. White, S. A. HortScience 48(9):1103-1108. 2013.



**247. Controlling weeds in the field.** Peachey, E. and Benson, S. American Nurseryman April 2014, p. 12-14, 16, 18. 2014.

**248.** Efficacy of preemergence and postemergence herbicides for controlling common purslane. Proctor, C. A. and Reicher, Z. J. HortScience 48(7):902-905. 2013.

**249.** From liverwort to spurge -- an update on weed management. Derr, J. International Plant Propagators' Society, combined proceedings 2013, 62:357-360. 2013.

**250.** © Growth stage affects response of selected weed species to flaming. Knezevic, S. Z.; Stepanovic, S., and Datta, A. Weed Technology 28:233-242. 2014.

**251.** © Integrating weed and vegetable crop management with multifunctional air-propelled abrasive grits. Wortman, S. E. Weed Technology 28:243-252. 2014.


**252.** © Large spruce seedling responses to the interacting effects of vegetation zone, competing vegetation dominance and year of mechanical release. Thiffault, N., Hebert, F., Charette, L., and Jobidon, R. Forestry 87:153-164. 2014.

**253. Liverwort control in propagation systems: what** we've learned. Joeright, D. International Plant Propagators' Society, combined proceedings 2013, 62:271-278. 2013.


**254.** Nasty nostoc: researchers explore treatments for this slime-like bacterium, which causes headaches in nursery production. Stoven, H. and Parke, J. Digger 58(6):25-29. 2014.

**255.** © Purple nutsedge control with ally isothiocyanate under virtually impermeable film mulch. Bangarwa, S. K. and Norsworthy, J. K. Weed Technology 28:200-205. 2014.

**256.** © Response of seven weed species to corn gluten meal and white mustard (*Sinapis alba*) seed meal rates. Yu, J. and Morishita, D. W. Weed Technology 28:259-265. 2014.



Technology Transfer Services	Area of Responsibility	Who to Contact
<ul> <li>National Nursery Specialist</li> <li>Forest Nursery Notes</li> <li>Container Tree Nursery Manual</li> <li>Native Plants Journal</li> </ul>	US and International	Kas Dumroese USDA Forest Service 1221 S. Main Street Moscow, ID 83843 TEL: 208.883.2324 • FAX: 208.883.2318 E-Mail: kdumroese@fs.fed.us
<ul> <li>Technical Assistance about Forest, Conservation, and Native Plant Nurseries</li> <li>Tree Planters' Notes</li> <li>Proceedings of Nursery Meetings</li> </ul>	Western US	Diane L. Haase USDA Forest Service PO Box 3623 Portland, OR 97208 TEL: 503.808.2349 • FAX: 503.808.2339 E-Mail: dlhaase@fs.fed.us
<ul> <li>Technical Assistance about Tree Improvement and Genetic Resources</li> <li>Technical Assistance about Forest and Conservation Nurseries</li> </ul>	Southeastern US and International	<b>George Hernandez</b> USDA Forest Service 1720 Peachtree Road NW Atlanta, GA 30367 TEL: 404.347.3554 • FAX: 404.347.2776 E-Mail: ghernandez@fs.fed.us
• Technical Assistance about Tree and Shrub Seed	US and International	<b>Bob Karrfalt</b> National Seed Laboratory 5675 Riggins Mill Road Dry Branch, GA 3 1020 TEL: 478.751.4134 • FAX: 478.751.4135 E-Mail: rkarrfalt@fs.fed.us
<ul> <li>Technical Assistance about Tree Improvement and Genetic Resources</li> <li>Technical Assistance about Forest, Conservation, and Native Plant Nurseries</li> </ul>	Northeastern US and International	Ron Overton Regeneration Specialist USDA Forest Service Purdue University 715 West State Street West Lafayette, IN 47907 TEL: 765.496.6417 • FAX: 765.494.9461 E-Mail: roverton@fs.fed.us
<ul> <li>Technical Assistance to Native Americans regarding Nurseries, Reforestation, and Restoration</li> <li>Proceedings of Nursery Meetings</li> </ul>	US and International	Jeremy Pinto USDA Forest Service 1221 S. Main Street Moscow, ID 83843 TEL: 208.883.2352 • FAX: 208.883.2318 E-Mail: jpinto@fs.fed.us



# FNN—Where We've Been and Where We're Going

Well, it's been over 30 years since I decided to start this nursery news and information service, and it has been an interesting and rewarding experience. The idea for FNN developed when I was working at Mt. Sopris Nursery in the mountains of Colorado. I felt technologically isolated and so as one of my first technology transfer efforts, I decided to try a fix that problem. The early issues of FNN were just a list of recently published articles that I felt would be of interest to nursery managers. Subscribers could order hard copies of any of the articles to increase their libraries.

The next FNN step upgrade was to write review articles about subjects that I thought would be relevant to nursery and reforestation folks. In the April, 1986 article, I wrote an article on sporotrichosis and the number and variety of articles increased in future issues. You can search for articles on these and other subjects back through 1993 on the Reforestation, Nurseries, and Genetic Resources website: www.rngr.net.

Many of my FNN articles were triggered by questions from folks like you, and I'm always looking for new ideas for articles. So, I've added several lines on the bottom of the Literature Order Form so that you can send me your ideas.

The FNN mission has always been to provide easily understandable and readily appliable information for people working in forest, conservation, and native plant nurseries or those that use these plants in reforestation or restoration. We're considering establishing a blog on our website where you can ask questions and receive information on specific subjects of interest. We'd like to hear your opinion so let us know by phone, or E-mail which you can find on page 3.

Forest Nursery Notes

# Literature Order and Mailing List Update Form Summer 2014

Please fill out a separate order form for each person receiving FNN. For items that require a copyright fee, you will receive the title page with abstract and ordering instructions if you want the entire article. Fax or mail this form to:

### **Forest Nursery Notes**


J.H. Stone Nursery 2606 Old Stage Rd. Central Point, OR 97502 FAX: 541.858.6110 E-mail: rewatson@fs.fed.us

Name:	Position:
Department:	Nursery or Company:
Mailing address:	
Street Address:	
City:	State or Province:
Country:	Zip or Postal Code:
Telephone:	FAX:
E-mail:	Website:

= Yes, please send me a CD with all the articles in the New Nursery Literature Section

= Yes, please keep me listed on the FNN mailing list.

Suggested topics for future issues:



Wilkinson KM, Landis, TD, Haase DL, Daley BF, Dumroese RK. 2014. *Tropical Nursery Manual*—A Guide to Starting and Operating a Nursery for Native and Traditional Plants. Agriculture Handbook 732. Washington, DC: U.S. Department of Agriculture, Forest Service. 376 p.

This Tropical Nursery Manual serves people who are starting or operating a nursery for native and traditional species in the tropics. Key concepts, principles, and processes are presented, based on proven practices and the best science available. Understanding these concepts and principles will make it easier to operate a nursery successfully, and to meet project objectives in the field. Topics covered include nursery planning, plant propagation, crop production, plant care, outplanting, and ongoing learning.

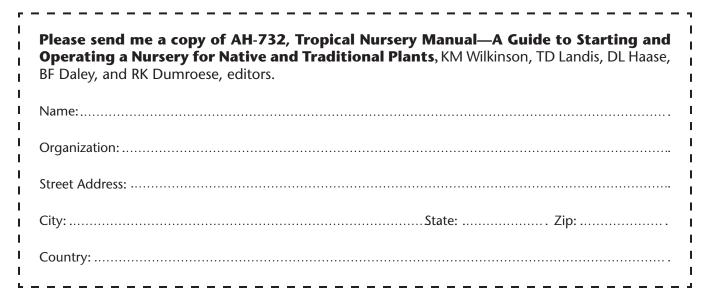
This manual also recognizes that every nursery is unique. Local conditions and ingenuity, integrated with the information in this manual, combine to cultivate high-quality plants with the best chance to survive and flourish into the future.

A limited supply of hard copies are available. The entire manual, by chapter, is also available for free at: http://www.rngr.net/publications/tropical-nursery-manual

## To Order a Copy—

*Fill in the form below and send it to:* Publications Distribution, Rocky Mountain Research Station, USDA Forest Service, 240 W. Prospect Road, Fort Collins, CO 80526.

*Or send a request to:* rmrspubrequest@fs.fed.us.





### U.S. DEPARTMENT OF AGRICULTURE

FOREST SERVICE J. HERBERT STONE NURSERY 2606 OLD STAGE ROAD CENTRAL POINT, OR 97502

### **OFFICIAL BUSINESS**

PENALTY FOR PRIVATE USE TO AVOID PAYMENT OF POSTAGE \$300 FIRST CLASS U.S. POSTAGE PAID LINCOLN, NE PERMIT NO. G-40