

USDA Department of Agriculture

Forest Service

Pacific Northwest Region

State and Private Forestry


Cooperative Programs

R6-CP-TP-06-2005



# **Forest Nursery Notes**

## **Summer 2005**



Please send address changes to Rae Watson. You may use the Literature Order Form on page 36 to indicate changes.



# **Forest Nursery Notes Team**

R. Kasten Dumroese, Editor-In-Chief USDA Forest Service, Southern Research Station 1221 S. Main Street Moscow, ID 83843-4211 TEL: 208.883.2324 FAX: 208.883.2318 E-Mail: kdumroese@fs.fed.us

Tom D. Landis, Lead Author and Editor Forest Nursery Consultant 3248 Sycamore Way Medford, OR 97504-9005 TEL: 541.245.6892 FAX: 541.858.6110 E-Mail: nurseries@aol.com

Rae Watson, Layout and Author USDA Forest Service 2606 Old Stage Road Central Point, OR 97502 TEL: 541.858.6131 FAX: 541.858.6110 E-Mail: rewatson@fs.fed.us

This technology transfer service is funded by: USDA Forest Service, State and Private Forestry

The Policy of the United States Department of Agriculture Forest Service prohibits discrimination on the basis of race, color, national origin, age, religion, sex, or disability, family status or political affiliation. Persons believing that they have been discriminated against in any Forest Service related activity should write to: Chief, Forest Service, USDA, PO Box 96090, Washington, DC 20090-60902

#### Reforestation, Nurseries, and Genetic Resources (RNGR) Web Page: <a href="http://www.rngr.net/">http://www.rngr.net/</a>>

The all new "Directory of Plant Material Providers" is now online and is a combination of three previous hard copy directories:

- 1) Directory of Forest and Conservation Nurseries
- 2) Commercial Seed Dealers Directory
- 3) Native Plant Materials Directory.

As you can probably imagine, it is almost impossible to keep hard copy directories up-to-date because as soon as they are printed, addresses, phone numbers, FAX numbers and E-mail addresses begin to change.

By combining three directories into one, now you can find nurseries, seed dealers, and native plant producers by location, products or services. In addition, suppliers can manage their respective information directly through the RNGR website. For more information on the directory, how to update information, or how to become a part of this powerful tool, please contact:

Bryan Jordin TEL: 706.542.1965 E-Mail: jbjordin@soforext.net

#### **Native Plants Journal**



Hopefully, many of you already subscribe to NPJ but, if you don't, you should consider doing so. In a few short years, NPJ has established itself as one of the best journals in horticulture. Not only does it contain a wealth of technical information but the color photographs and illustrations are of the highest quality. Many people think that "native plants" doesn't mean forest trees but NPJ has featured articles on Douglas-fir and longleaf pine as well as ninebark and Nebraska sedge. Many issues also contain focus topics which have ranged from "Nasty Plants" (Poison-oak and stinging nettle) to the Salicaceae family in the latest issue. Each issue also contains a good mix of propagation protocols, nursery equipment, refereed research articles, and outplanting considerations. NPJ is published three times per year (the summer issue includes the Native Plant Materials Directory) and annual subscriptions are a bargain at \$42.50 for individuals and \$35 for students.

> The Native Plants Journal can be ordered from: Indiana University Press Journals Department 601 North Morton Street Bloomington, IN 47404-3797 TEL: 1.800.842.6796 Website: http://iupjournals.org/npj

## **Nursery Meetings**

This section lists upcoming meetings and conferences that would be of interest to nursery, reforestation, and restoration personnel. Please send us any additions or corrections as soon as possible and we will get them into the next issue.

The Western Forest and Conservation Nursery Association (WFCNA) will be meeting in Park City, UT on July 18 to 21 2005. The theme for this conference is *Watershed Restoration: From Mountain Tops to Wetlands, with People in Between.* For more information please contact:

Lee Riley Umpqua National Forest 34963 Shoreview Road Cottage Grove, OR 97424 TEL: 541.767.5723 FAX: 541.767.5709 E-Mail: leriley@fs.fed.us

Forest Renewal Co-op and the Ontario Ministry of Natural Resources are hosting **The Thin Green Line**, an international symposium on planting stock and stand establishment practices to enhance forest productivity. The symposium will be held in Thunder Bay, Ontario, Canada from **July 26 to 28, 2005**. For registration information please contact:

Sonia Geller KBM Forestry Consultants 349 Mooney Avenue Thunder Bay, ON P7B 5L5 CANADA

The Northeastern Forest and Conservation Nursery Association has scheduled the next conference at the University Plaza Hotel in Springfield, MO on August 1 to 4, 2005. For more information contact:

Greg Hoss George White State Nursery PO Box 119 Licking, MO 65542 TEL: 573.674.3229 ext. 22 E-Mail: Greg.Hoss@mdc.mo.gov

The International Union of Forest Research Organizations is planning to hold the **Sixth Meeting of IUFRO Working Party 7.03.04 (Diseases and Insects in Forest Nurseries)** in Uherske Hradiste, Czech Republic **September 9 to 14, 2005**.

For questions and information please contact:

Dr. Zdenka Prochazkova, WP Coordinator, FGMRI RS Uherske Hradiste, 686 04 Kunovice, CZECH REPUBLIC E-Mail: Prochazkova@vulhmuh.cz TEL: 420.632.549119 FAX: 420.632.420917 Accomodations:

Hotel Slunce Masarykovo nam. 155 Uherske Hradiste CZECH REPUBLIC TEL: 00420.571.432.640 E-mail: slunce@synothotels.com

### **Editorial - Creating Habitat for Rare Creatures**

A couple of recent news releases really buoyed my spirits. The first concerned the recent sightings of an Ivorybilled Woodpecker (*Campephilus principalis*) in Arkansas. The ivory-bill is our largest native woodpecker and, until recently, was thought to be extinct. What is especially disturbing is that we watched them go. The disappearance of the ivory-bill was caused by logging of old growth bottomland forests in the southeastern United States, as well as poaching by professional collectors. The last population of ivory bills were hanging-on in a bottomland hardwood forest in northeastern Louisiana. As this forest was logged, one lone female was last seen in 1944 - that's over 60 years ago. Then, in February of last year, an unusually large, red-crested woodpecker was spotted in the Cache River National Wildlife Refuge, and this sighting was subsequently confirmed by experienced observers. After an initial flurry of interest, the news media dropped the story, and unfortunately, this remarkable event was compared to bigfoot sightings on the TV talk shows

The second story was about the Mount Diablo buckwheat (*Eriogonom truncatum*) that was recently discovered in a California park after being considered extinct for more than 6 decades. Fortunately, this sighting is much easier to confirm because plants, unlike animals, tend to stay in one place. The dozen or so buckwheat plants were found on a property preserved by the conservation group Save Mount Diablo. Seth Adams, director of land programs for the group, echoed my feeling that we've been given another chance: "These stories resonate with people because they show we can set back the clock and do it right".

Both these discoveries are evidence of Nature's resiliency, and emphasize the basic ecological tenet that habitat is crucial to the preservation of all organisms. They are also further ethical justification for ecological restoration. The habitat of the ivory-billed woodpecker is swamp and bottomland hardwood forest, most of which has been logged or drained for agriculture. Fortunately, the Cache River Refuge contains substantial old growth forest and tree planting on both public and private lands is restoring more bottomland hardwoods. These efforts to increase the amount and biodiversity of mature bottomland forest may just be enough to provide Ivory-billed Woodpeckers with suitable habitat. After all, they have proven their mettle and deserve a place to hide. In the case of the Mount Diablo buckwheat, protection will prevent extinction for the time being. However, there is also the opportunity to carefully propagate this plant and re-establish it in other suitable areas.

The role of native plant nurseries in helping preserve and restore threatened and endangered plants and animals is not widely appreciated - possibly because nursery propagation is seen as artificial rather than natural. Succession is inevitable, however, and the lack of widespread disturbance means that protection alone cannot save many critical habitats. Nurseries can produce native plants to recreate any successional sere and provide suitable habitat indefinitely. Hopefully, government agencies and private conservation groups will realize that forest and native plant nurseries are an essential partner in the effort to save and restore rare plants and animals.

#### References

#### http://nature.org/ivorybill/

Fitzpatrick JW, Lammertink M, Luneau MD Jr, Gallagher TW, Harrison BR, Sparling GM, Rosenberg KV, Rohrbaugh RW, Swarthout ECH, Wrege PH, Swarthout SB, Dantzker MS, Charif RA, Barksdale TR, Remsen Jr V, Simon SD, Zollner D. Ivory-billed Woodpecker (*Campephilus principalis*) persists in continental North America. URL: http://www.sciencexpress.org (accessed 28 Apr 2005).

Norton JM. 2005. Wildflower Feared Extinct Found in California. Yahoo! News. URL:http://news.yahoo.com (accessed 26 May 2005).

Weidensaul S. 2005. The ivory-bill and its forest breathe new life. Nature Conservancy 55(2): 20-31.

#### **Seedling Quality Tests: Plant Moisture Stress** By Gary Ritchie and Thomas D. Landis

#### Introduction

This is the fifth installment in our review of seedling quality tests. Here we focus on what is commonly known as "plant moisture stress" or PMS. Although PMS is not routinely used for seedling quality testing *per se*, it is nevertheless the most common physiological measurement made on reforestation stock. This is because the measurement itself is simple and robust, and the equipment needed to perform it is reasonably priced and readily available. However, while measurements of PMS are easily made, their interpretation is not always straightforward. In this article we will discuss the meaning and definition of PMS, how it is measured, how the measurements are interpreted and what, if any, value they have as indicators of "seedling quality."

#### What is Plant Moisture Stress?

It is axiomatic that water is essential for plant growth. Without copious quantities of water, plants will cease growing and ultimately die. If plants simply absorbed water from the soil to meet only metabolic needs, water requirements would be quite low. But plants also manufacture food through photosynthesis during which carbon dioxide ( $CO_2$ ) from the atmosphere diffuses into leaves through tiny pores called stomata. Once inside the leaf, the  $CO_2$  is converted to sugars. Photosynthesis is a "leaky" process, however. While  $CO_2$  is diffusing into the leaves, water is diffusing out – this loss of water is called transpiration. Plants can reduce transpiration and conserve water by closing stomata, but this also impedes photosynthesis. So, in order to grow, plants must also transpire.

Transpiration generates a "stress," due to water's high cohesion. This stress is transmitted from the leaf down the stem and into the roots. During daylight, when stomata tend to be open, water loss exceeds the plant's ability to extract water from the soil. So plants are almost always subjected to some level of water stress during the day. This stress is normal and is not injurious unless it persists at a high level for a prolonged period of time.

In very simple terms, plant moisture stress can be modeled as:

$$PMS = A - T + S$$

Where A is the absorption of water from the soil, T is transpirational loss, and S is storage of water in the plant stem and roots, which is negligible in seedlings but

important in large trees. Just as discussed, during daylight, T almost always exceeds A.

**Water potential.** The fundamental equation that describes the water relations of a plant cell or tissue is:

$$?_{W} = ?_{P} + ?_{C}$$

where ? w is the total water potential, a measure of the free energy or chemical potential of water. ? w in the plant is made up of two component potentials. ? P, the pressure potential, can be either positive or negative, whereas ? O, the osmotic potential, is always negative. Potentials are expressed in units of pressure, and although MegaPascals are the official SI unit, bars are most commonly used in nurseries. By definition, the ? w of pure water at standard temperature and pressure equals 0 bars. ? P and ? O are continually changing as transpiration and osmosis cause water to move across membranes, in and out of cells, and up the transpiration stream. In nursery situations, ? W is always negative so plants are always under some level of water deficit, or stress.

The interrelationships between  $?_P$  and  $?_O$ , and how they affect  $?_W$ , are illustrated in a Höfler diagram, named for the German scientist Karl Höfler, who

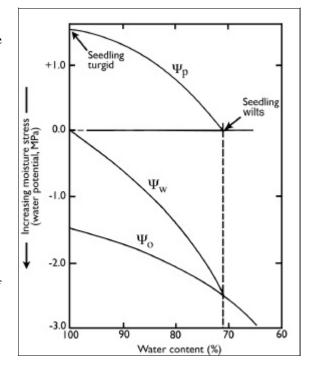


Figure 1- A modified Höfler diagram depicting the interplay of the components of water potential in a plant cell as they change with cell water content (Ritchie 1984).

devised it in the 1920s (Figure 1). The Xaxis is the water content of the cell expressed as a percentage and the Y-axis is in units of water potential. This diagram also shows the relationship between potential units and the common nursery terms of turgidity and wilting. At full hydration (100% water content), the positive turgor pressure of the cell walls (? P) balances the negative osmotic potential  $(?_{0})$  in the cell contents so that  $?_{\rm W} = 0$  MPa. As the cell loses water,  $?_{\rm P}$ falls and ? o becomes more negative as concentration of solutes in the cell increases. This causes ? w to decrease until ? P reaches 0 MPa and cells collapse. The value of ? w at which this occurs is known as the "zero turgor point" or, as it is more commonly known, the "wilting point."

*Units of water potential*—Thermodynamic water potential terminology (Slatyer 1967) has always been troublesome for growers because negative values are hard to visualize and tricky to manipulate algebraically. Fortunately, someone somewhere had the idea to express water potential as a positive value and call it "Plant Moisture Stress" (PMS). From a

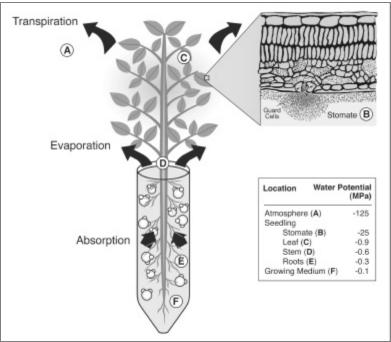


Figure 2 - Water is drawn along a gradient of water potential that is driven by transpirational losses, from higher (less negative) levels in the growing medium, through the seedling to the low (more negative) levels in the atmosphere (Landis and others 1989, modified from Mac-Donald and Running 1979).

Table 1. Comparison of units and descriptive terms for plant water potential (?  $_{W}$ ) and plant moisture stress (PMS). ?  $_{W}$  and PMS have the same value, but ?  $_{W}$  is expressed as a negative value whereas PMS values are positive (Landis and others 1989).

Plant water potential (? <sub>W</sub> )			Plant moisture stress (PMS)			
Units*		Relative	Relative moisture	Units*		Relative
MPa	Bars	rating content		MPa	Bars	rating
0.0	0.0	High	Wet	0.0	0.0	Low
-0.5	-5.0			0.5	5.0	
-1.0	-10.0	Moderate	Moderate	1.0	10.0	Moderate
-1.5	-15.0			1.5	15.0	
-2.0	-20.0			2.0	20.0	
-2.5	-25.0	Low	Dry	2.5	25.0	High

\*?  $_{\rm W}$  and PMS are commonly expressed in bars but have been replaced in the published literature by MegaPascals (Mpa) to conform to SI conventions.

practical standpoint, however, water potential terminology is useful because it is consistent from the soil or growing medium through the seedling and into the atmosphere (Figure 2).

Fortunately, water potential and PMS values are directly convertible simply by changing signs. This relationship and some examples are shown in Table 1. For example, a PMS value of 10 bars indicates a "moderate" level of stress and is equivalent to  $?_{\rm W}$  of -10.0 bars.

Diurnal changes of plant water potential—As we have already mentioned, ?  $_{\rm W}$  is dynamic and this affects its usefulness as an index of seedling quality. Consider, for example, a container seedling whose growing medium is fully saturated with water (Figure 2). During the day, while stomata are open, low humidity (high vapor pressure deficit) draws moisture from the leaves. This creates an imbalance between transpiration and water absorption resulting in the development of PMS (?  $_{\rm W}$ decreases). At night, stomata tend to close, relative humidity rises to nearly 100% and transpiration ceases. The negative ?  $_{\rm W}$  in the plant pulls water from the growing medium relieving the stress. By early the next

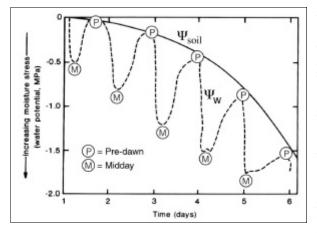


Figure 3 - Changes in plant water potential (?  $_{W}$ ) and growing medium water potential (?  $_{soil}$ ) of a tree seedling growing in a container. The container is initially watered to saturation then allowed to dry (Landis et al 1989, modified from Slatyer 1967).

morning ? w will have reached a dynamic equilibrium with soil moisture potential (?  $_{W} \sim$  ?  $_{soil}$ ). Assume that no water is added to the container so the growing medium is allowed to dry out. As this occurs, the pre-dawn stress and the mid-day plant moisture stress will both increase daily as ?  $_{soil}$  decreases (Figure 3). After a few days the seedling will close its stomata during midday to retard transpiration. This can be seen occurring in days 4 and 5 on Figure 3. This will result in

a moderating of the midday PMS. ?  $_{\rm soil}$  will eventually become so negative that the plant will be unable to equilibrate during the night. Throughout this time, the mid-day stress will continue to increase. When rewatered, the system will return to the initial state shown in Day 1.

Note that the ability to track moisture stress levels of both soil and plant in Figure 3 shows the advantage of using water potential units rather than PMS, which reflects only seedling stress.

#### **Measurement of Plant Moisture Stress**

Over the years, as plant physiologists labored to understand the dynamics of plant water relations, many attempts were made to develop methods of measuring ? w (Lopushinsky 1990). As far as nursery work goes, the most significant development was when Per Scholander and Howard Hammel at the Scripps Institute of Oceanography invented the "Scholander Pressure Chamber" (Scholander and others 1965). This device was adapted from a glass pressure chamber reported by Dixon (1914) and was further modified for trees and seedlings by Wareing and Cleary (1967), who outlined basic measurement procedures.

The modern pressure chamber consists of a metal pressure vessel that is connected to a nitrogen gas source by way of a pressure regulator (Figure 4). To measure PMS, a seedling's stem is cut and inserted through a rubber gasket. The shoot is then sealed into a hole in the chamber lid with the foliage inside the chamber and the cut stem protruding (Figure 4). Nitrogen gas is slowly bled into the chamber while the cut stem is closely observed. When a droplet of water appears at the end of the stem the chamber pressure is noted. The gas pressure required to force the drop of water to the surface is equal to the moisture stress of the seedling. For a detailed theoretical description and procedural guide see Ritchie and Hinckley (1975).

The pressure chamber has become the standard technique used for measuring PMS in forest nurseries, ecophysiology laboratories, and other plant research facilities. For example, the JH Stone Nursery in Central Point, OR uses pressure chambers to measure predawn PMS and schedule bareroot seedling irrigation. They are also used to detect dangerous PMS levels during the lifting and packing operations (JH Stone Nursery1996).

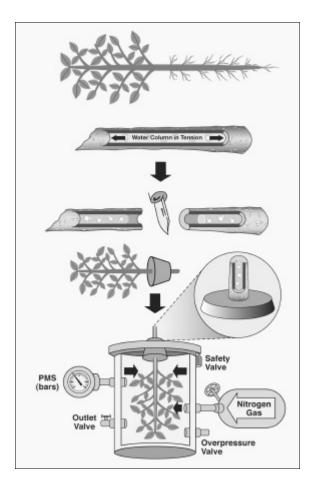


Figure 4 - Diagram showing the steps involved in measuring PMS with a Scholander Pressure Chamber. A stem is severed, and the cut end forced through a hole in the center of a rubber gland, which is then inserted into the lid of the chamber. Nitrogen gas is slowly introduced into the chamber until a drop of water is forced to the surface of the cut stem. The gauge pressure at which this occurs is equal and opposite the forces holding the water in the stem, a.k.a. the plant moisture stress (Landis and others 1989, modified from PMS Instrument Co.).

A variety of pressure chambers and supplies are available from:

PMS Instrument Company 1725 Geary Street SE Albany, OR 97322 USA Phone: 541.704.2299 Fax: 541.704.2388 E-mail: info@pmsinstrument.com Website: http://pmsinstrument.com/ Interpretation of PMS values. The ease and robustness of PMS measurement has led to its extensive use in plant water studies. Interpretation of PMS values, however, is not always as straightforward as one might expect. This is partly because PMS, as an estimate of ? w, integrates two variables into one reading and therefore much information is lost. In addition, because the components of water potential change seasonally, a given value of PMS might have a different interpretation if taken in, say, April as opposed to, say, January. For example, Figure 5 shows how the "zero turgor point" changes seasonally in roots and stems of Douglas-fir seedlings (Ritchie and Shula 1984). In April, a stem PMS reading of 25 bars (-2.5 MPa) would be a potentially lethal value because it would be near the zero turgor point. But the same value, if measured in January, would be of little concern. Similarly, root systems with PMS near 20 bars (-2.0 MPa) would be suspect most of the year.

More importantly, there is the issue of diurnal variability. As we show in Figure 3, PMS can vary sharply from day to day and during the day. Typically, the highest values of PMS occur during midday and lowest values in early morning. Daytime PMS values can fluctuate wildly on days with intermittent clouds and sun. So, they often provide only brief "snap shots" of PMS that have little diagnostic value.

Probably the most useful PMS value is what is known as the "pre-dawn PMS." This is the PMS that obtains just before sunrise when ?  $_{\rm W}$  is in dynamic equilibrium with ?  $_{\rm soil}$  (Figure 3) and provides an estimate of the minimum stress the plant would experience that day. If this minimum value is high, it may be cause for concern. With the above caveats in mind, we present some suggested guidelines for interpretation of pre-dawn PMS measurements as they relate to plant growth and cultural implications (Table 2).

As a footnote, it is not necessary to travel to the field before sunup to take a pre-dawn PMS value. Instead, you can place a dark plastic bag or bucket over a seedling in the evening. This will maintain the relative humidity near 100%. During the night, PMS will reach the pre-dawn value and will tend to hold this value under the high humidity until the covering is removed the following morning.

#### Is PMS an Indicator of Seedling Quality?

As pointed out by Lopushinsky (1990), the properties of seedlings that are useful as plant quality indicators (root growth potential, cold hardiness, stress resistance, dormancy intensity, carbohydrate content) are not

ble 2. Growth response and cultural implications of inducing moisture stress in conifer seedlings in rthwest nurseries (modified from Landis and others 1989).				
Pre-dawn PMS value (bars)	Moisture stress rating	Seedling response/cultural		
0 to 5	Slight	Rapid growth		
5 to 10	Moderate	Reduced growth/best for overall hardening		
10 to 15	High	Restricted growth/variable hardening results		
15 to 25	Severe	Potential for injury		
Below 25	Extreme	Injury or mortality		

correlated with PMS. Therefore, PMS cannot be used as a proxy indicator of any of these. We should also point out that dead seedlings can exhibit very low PMS values because dead roots retain the ability to absorb water. So, as you can see, low PMS values are not necessarily indicators of healthy stock.

Therefore, the question is: is PMS a useful indicator of seedling quality on its own? In our opinion, PMS indicates seedling quality only when stress is extremely high. For example, nursery seedlings with *pre-dawn* PMS values up in the 15 to 25 bar range should be suspect – especially if these high values persist after irrigation (Table 2). PMS is also operationally used to monitor seedling condition during the lifting-grading-storage process. For example, stock that has a PMS value of, say, 30 bars coming out of storage would certainly be cause for concern.

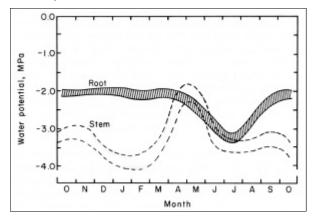


Figure 5 - Seasonal changes in water potential at zero turgor for root systems and stems of Douglas-fir seedlings (Modified from Ritchie and Shula 1984).

Two laboratory procedures exist, however, in which pressure chamber values can be used to measure some aspects of seedling quality: **Pressure-volume (PV) Analysis.** PV analysis can be used to generate Höfler diagrams (Figure 1), which are useful for many purposes including identification of seedling water potential at zero turgor. The data in Figure 5 were developed using this technique. But this is a very laborious and difficult procedure and we know of no labs that currently offer it as a service.

**Pressure Weight Loss.** This pressure chamber technique can be used to identify cold damaged root systems (Ritchie 1990). In this procedure, a seedling root system is submerged in water overnight to assure full hydration. After weighing, it is held in a pressure chamber at 1.5 MPa pressure for 5 minutes. The sample is then removed and re-weighed. Douglas-fir seedlings that lost =7% of their weight had reduced vigor and survival three months later in field and pot trials. It is possible that tests based on this principle could be developed to detect tissue damage in other species and tissues.

#### PMS as a Snapshot of Seedling Water Status

The fact that PMS is not a good *predictor* of seedling quality should not be interpreted to mean that monitoring PMS is a waste of time. Pressure chambers should be used to check on plant moisture status at several times during nursery tenure. Using pre-dawn PMS readings to fine-tune nursery irrigation practices is a good idea because pressure chamber measurements are the only way to truly know the water status of seedlings at a given time.

PMS measurements during lifting can alert nursery managers to dangerously dry conditions, or excessive seedling exposure. Seedling users can use PMS to check the moisture status of their stock immediately before outplanting. In one recent study, the PMS of Radiata pine (*Pinus radiata*) seedlings was taken immediately after storage and a very strong relationship was found between moisture stress and root growth after outplanting (Mena-Petite and others 2001). They concluded that post-storage water potentials below 1.5 MPa reduced root growth by 90% (Figure 6).

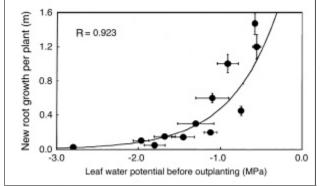


Figure 6 - A strong correlation was found between PMS readings taken after storage and new root growth after outplanting (Mena-Petite and others 2001).

#### **Conclusions and Recommendations**

Plants normally lose water more rapidly through transpiration than they absorb from the soil, so they are almost always under some level of water stress. This is often called plant moisture stress (PMS). PMS is numerically equal to, but differs in sign from, plant water potential (? w). PMS shows strong diurnal variations as transpiration rates change in response to changes in temperature, vapor pressure deficit and stomatal aperture. The most useful value of PMS is that McDonald SE, Running SW. 1979. Monitoring which occurs just before dawn, when ? w is near equilibrium with ? soil. This is called the pre-dawn PMS. The Scholander pressure chamber remains the most robust and useful method for measuring PMS. Here, a stem is severed from a plant and sealed in a pressure chamber with the cut end protruding from a hole in the chamber lid. Gas pressure is introduced into the chamber MA, Landis TD, editors. Forest nursery manual: until a water drop forms at the base of the stem. The pressure at which this occurs is equal and opposite to the Kluwer Academic Publishers. p 243-259 forces holding the water in the stem and provides an estimate of PMS. Although there are seasonal variations in critical PMS values, readings in the range of 5 to 15 bars are normal whereas those above 15 bars are cause for concern.

PMS is not directly correlated with any of the classical seedling quality indicators (root growth potential, cold hardiness, stress resistance, dormancy intensity and carbohydrate concentration). Therefore its use as a seedling quality indicator is limited to only a couple of laboratory procedures, neither of which are currently

available commercially. PMS readings, however should still be used as a snapshot of overall seedling water status.

#### References

Dixon HH. 1914. Transpiration and the ascent of sap in plants. New York (NY): MacMillan.

JH Stone Nursery. 1996. Nursery handbook-folder 6075 quality monitoring. Central Point (OR): USDA Forest Service, JH Stone Nursery.

Landis TD, Tinus RW, McDonald SE, Barnett JP. 1989. Seedling nutrition and irrigation. Volume 4. The Container Tree Nursery Manual. Washington (DC): USDA Forest Service. Agriculture Handbook 674. 119 p.

Lopushinsky W.1990. Seedling moisture status. In: Rose R, Campbell SJ, Landis TD, editors. Target Seedling Symposium. Proceedings, combined meeting of western forest nursery associations; 1990 Aug 13-17; Roseburg, OR. Fort Collins (CO): USDA Forest Service, Rocky Mountain Research Station. General Technical Report. GTR-RM-200:123-138

Mena-Petite A, Ortega-Lasuen U, Gonzalez-Moro MB, Lacuesta M, Munoz-Rueda A. 2001. Storage duration and temperature effect on the functional integrity of container and bare-root Pinus radiata D. Don stocktypes. Trees 15(5):289-296.

irrigation in western forest tree nurseries. Fort Collins (CO): USDA Forest Service, Rocky Mountain Forest and Range Experiment Station. General Technical Report. RM-61. 8 p.

Ritchie GA.1984. Assessing seedling quality. In: Duryea production of bareroot seedlings. Hingham (MA):

Ritchie GA. 1990. A rapid method for detecting cold injury in conifer seedling root systems. Canadian Journal of Forest Research 20:26-30.

Ritchie GA, Hinckley TM. 1975. The pressure chamber as an instrument for ecological research. Advances in Ecological Research 9:165-254.

Ritchie GA, Shula RG. 1984. Seasonal changes of tissue-water relations in shoots and root systems of Douglas-fir seedlings. Forest Science 30:538-458.

Scholander PF, Hammel HT, Bradstreet ED, Hemmingson EA. 1965. Sap pressure in vascular plants. Science 148:339-346.

Slatyer RO. 1967. Plant water relationships. New York (NY): Academic Press

Wareing RH, Cleary BD. 1967. Plant moisture stress: evaluation by pressure bomb. Science 155: 1248-1254. Douglas-fir seedlings. For. Sci. 30:538-458.



### **Top Pruning**

By Thomas D. Landis

Controlling plant height is always a challenge because shoot growth is stimulated in modern nursery environments (Figure 1). To further aggravate the problem, economics forces nurseries to grow their stock at high densities and so plants want to outgrow their neighbors. Inducing mild stresses helps to slow height growth but this has only limited application. Chemical treatments like paclobutrazol have proven effective with floral crops, but have not found wide application in forest and conservation nurseries. Therefore, many growers resort to top pruning which is also called top mowing or clipping.



Figure 1 - Top pruning is often the only option for crops like quaking aspen (Populus tremuloides) that produce tall shoots with minimal fertilization.

Top pruning has become a routine cultural practice in many bareroot conifer nurseries. Over 90% of bareroot pine growers in the Southeast routinely prune their stock (Duryea 1986) and, in a survey of Pacific Northwest nurseries, 92% top pruned Douglas-fir (Duryea 1984). Since these surveys, top pruning has gained wider acceptance with bareroot conifers and hardwood nurseries. Container growers have been slower to adopt top pruning although controlling shoot height is much more difficult in greenhouses. Much of the concern comes from foresters and other seedling users who believe that top pruning causes forked or multiple stems. Let's consider the evidence.

#### **Crop Growth Patterns**

**Position of Shoot Meristem and Type of Tissue.** With top pruning, the location of the shoot meristem and whether the crop produces woody or nonwoody tissue is the first thing to think about. Grasses, sedges and other non-woody plants have their growing point at ground level and never produce woody tissue. So, these crops can be pruned regularly without any problems.

Meristems of woody plants, however, are located at the tips of the terminal shoot and branches, and so shoot pruning is more problematic.

**Types of Woody Plant Shoot Growth.** In the temperature zones, woody plants exhibit either determinate or indeterminate growth. Pine, spruce, hickory and oaks exhibit determinate shoot growth in which foliar buds break in the spring, and shoots expand before setting another bud in mid- to late summer. In nurseries, determinate species sometimes produce another late growth spurt known as lammas growth. On the other hand, shoots of indeterminate species such as western redcedar, junipers, and elm do not have true dormant buds and produce several growth spurts during the summer. In general, top pruning of indeterminate species poses few problems whereas there is a narrow window for determinate plants.

#### **Reasons for Top Pruning**

Growers top prune their stock for several reasons:

**To Control Shoot Height.** This is the most obvious and common reason to top prune, and over half of southeastern nurseries gave this as their primary reason in a 1986 survey (Duryea 1986). Removing the newest shoot tissue temporarily slows shoot production and allows more photosynthate to be diverted to stem and root growth.

**To Achieve a Uniform Crop Size.** This was the second most common reason to top prune in the southern survey (Duryea 1986). Due to differences in seed germination timing and initial growth rates, nursery crops do not grow uniformly. At the high growing densities in seedbeds and multiple cell containers, plants that get a slow start are typically overtopped and end-up as culls. Top pruning during the growing season is an ideal way to temporarily slow the faster growing plants and allow slower ones to catch-up (Figure 2). The result would be higher seed-use efficiency and more shippable plants. Dierhauf (1976) was the first to note that top pruning "released" small seedlings, but subsequent trials had mixed results.

**To Decrease Shoot-to-Root Ratio.** Many foresters and restorationists request plants with short, stubby shoots and a large, fibrous root system for their harsher sites. Top pruning is a cost-effective way to produce these target stock types, and is one of the main reasons why southern nursery managers use this practice.

**To Increase Stem Diameter.** It would seem logical that top pruning would increase stem diameter because more

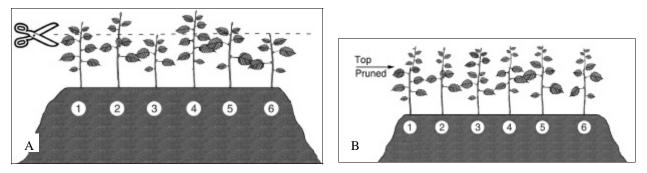


Figure 2 - One of the reasons to top prune nursery stock is that it produces plants of a more uniform size. At the time of top pruning, only the taller plants (1,2,4, & 5) will be clipped (A). The shorter plants (3 & 6) will be released from competition for light and hopefully catch-up with their neighbors (B).

photosynthate would be available. However, several studies have shown the opposite effect.

#### **To Facilitate Seedling Handling During**

**Transplanting and Outplanting.** Nurseries producing transplant stock typically top prune their seedlings to make them easier to handle during the transplanting process. Top-pruned plants are also more hardy and resistant to moisture stress and growth checking after transplanting. With some species, top pruning is used to reduce shoot height and make plants easier to harvest, handle, store, and ship. In a general review, South (1996) found that top-pruning hardwood seedlings to a target height is a standard nursery practice.

#### **Implementing Top Pruning**


**Types of Equipment.** Bareroot nurseries use a variety of tractor-drawn implements to top prune their stock. In the southeastern survey, most nurseries used rotary mowers (Figure 3A) that can be easily adjusted for height. Sickle-bar mowers feature a reciprocating sickle mounted within a sidebar. Flail mowers have swinging

pyramid-shaped flail blades which rotate from a horizontal cylinder. Sources for top pruning equipment can be found in the Bareroot Nursery Equipment Catalong (Lowman and others 1992).

Ornamental growers have been top pruning their container stock for years, either manually or with homemade equipment such as lawnmowers (Figure 3B). Hedge trimmers have also been used but must be cleaned regularly when pruning pines and other conifers because of their sticky resin.

**Timing.** With most crops, one top pruning in early summer when shoots are still succulent is recommended. In the southeastern states, loblolly and other southern pines are often top pruned several times throughout the summer to keep seedlings within target specifications.

*During Crop Cycle*—In my experience, timing is the primary reason for poor top pruning results, but this varies with nursery climate and plant species. Woody plants in tropical or semitropical climates show continuous bursts of shoot growth whenever



*Figure 3 - Top pruning with rotary mowers is a routine practice in many bareroot conifer nurseries (A). Ornamental container growers have modified lawnmowers to top prune their stock (B).* 

environmental conditions, especially moisture, are favorable. This is the main reason why controlling shoot growth is so difficult in nurseries in these climates.

Trees and shrubs with indeterminate growth habit have a wide pruning window and can be pruned almost anytime during active shoot growth. Determinate woody species should be top pruned when the terminal shoot is expanding and before it becomes woody. In pines, this is often called the "pinfeather" stage because the new emerging needling look like the pinfeathers on a duck (Figure 4).

Proper timing is critical for developing wound callus tissue and forming new buds. Pruning wounds made during the early-summer flush heal better than those made at other times of the year. Pruning too late in the season can cause plants to flush again which can lead to fall frost injury. So, the best time to top prune cannot be scheduled by the calendar but instead must be determined by phenological development which will be different from nursery to nursery and year to year.

At Harvest—Hardwoods and other broadleaved nursery stock are sometimes top pruned with paper cutters as part of the lift-and-pack process. Because they are dormant and without foliage, this does not appear harmful but greatly facilitates handling, storage, and shipping. This practice should not be attempted with conifer stock which must be stored because the injured foliage would certainly attract gray mold (*Botrytis cinerea*) and other foliar pathogens.

**Concerns About Top Pruning.** As already mentioned, some growers have reservations about top pruning their crops and the possibility of producing seedlings with forked stems or increasing disease are the major concerns.

*Stem Forking*—The possibility of creating multiple shoots is the most common reason that growers are afraid to try top pruning. In one of the few comprehensive research studies, top pruning increased the number of Douglas-fir bareroot seedlings with multiple leaders from 10 to 38% at time of harvest but that percentage dropped two years after outplanting (Duryea and Omi 1987). With loblolly pine, outplanting trials found no forked seedlings after 3 years (Dierhauf 1976).

Of course, the objectives of the seedling user would determine whether initially forked plants would be a problem. Foresters are concerned about producing trees with straight boles but forking would not be important for nursery stock used for restoration or other non-



Figure 4 - Trees and shrubs with indeterminate growth should be top pruned before the expanding terminal shoot becomes woody; in pines, this is called the "pinfeather" stage.

commercial objectives. In the final analysis, experience has shown most young plants exhibit strong apical dominance so forking does not persist for long.

*Disease*—This is one of the oldest fears about top pruning. Toumey (1916) was concerned that the wounds from top pruning would allow access for fungal pathogens. This is certainly a possibility and so growers should keep their pruning equipment sharp and mowers should be steam-cleaned regularly. Brown-spot needle blight, caused by *Scirrhia acicola*, is the only documented disease to be spread by top pruning but experience has shown that spreading fungal disease has not been a problem in bareroot nurseries. In container nurseries, the greatest risk is from *Botrytis* because this fungus is omnipresent and quickly colonizes wounded tissue. Therefore, the presence of foliar disease should be surveyed before top pruning and pruned shoots should be promptly raked immediately afterwards.

#### **Effects on Outplanting Performance**

Most published research has been with southern pines, and several studies have shown that top pruning usually improves survival of loblolly pine by around 6% (South 1998). Longleaf pine is a particularly challenging species and needle clipping just before outplanting increased field survival of seedlings from four separate nurseries. For Douglas-fir, outplanting survival and growth of pruned seedlings was not better than the controls (Duryea and Omi 1987). With hardwood tree crops, many trials show no significant effect on survival after outplanting but South (1996) found that this differed with harshness of the outplanting sites. On hotter and drier sites, top pruned seedlings performed better probably due to their better balance between shoots and roots.

Top pruning has been shown to improve the survival and growth of oak and other broadleafed seedlings. With blue oak (*Quercus douglasii*), McCreasy and Tecklin (1993) report that top-pruned container seedlings had greater height and stem growth after two growing seasons. They recommend top pruning for all nursery stock that has grown overly tall with an out-of-balance shoot:root ratio. With bareroot water oaks (*Quercus nigra*), top-pruned seedlings were not only growing faster after outplanting but also appeared to be more vigorous (Adams 1985).

#### **Conclusions and Recommendations**

Although the published research contains contradictory and confusing results, top pruning is a valuable cultural procedure that helps nursery managers control shoot height and achieve crop-size uniformity. Timing is critical and seedlings should be pruned when actively growing in early summer to ensure the proper development of terminal buds. In the southeastern states, loblolly and other southern pines are often top pruned several times throughout the summer. Pruned shoots should be removed immediately after pruning to reduce chances of disease. Although pruning is an effective alternative for excessively tall stock, nursery managers should always make small tests before implementing this practice operationally.

#### References

Adams JC. 1985. Severe top pruning improves water oak seedling growth. In: Third biennial southern silvicultural research conference, proceedings. Atlanta (GA): USDA Forest Service, Southern Forest Experiment Station. General Technical Report SO-54:1-3.

Dierauf TA. 1976. Top clipping in the nursery bed. Proceedings: Southern Nursery Conference. p 37-43.

Duryea ML.1984. Nursery cultural practices: impacts on seedling quality. In: Duryea ML, Landis TD, editors. Forest nursery manual: production of bareroot seedlings. Hingham (MA): Kluwer Academic Publishers. p 143-164. Duryea ML.1986. Root and shoot pruning at southern nurseries. In: Schroeder RA, compiler. Proceedings of the Southern Forest Nursery Association; 22–24 Jul 1986; Pensacola, Florida. p 114-129.

Duryea ML, Omi, SK. 1987. Top pruning Douglas-fir seedlings: morphology, physiology, and field performance. Canadian Journal of Forest Research 17 (11):1371-1378.

Lowman BJ, Landis TD, Zensen F, Holland BJ. 1992. Bareroot nursery equipment catalog. Missoula (MT): USDA Forest Service, Missoula Technology and Development Center. MTDC Report 922-2839. 198 p.

McCreary D, Tecklin, J. 1993. Top pruning improves field performance of blue oak seedlings. Tree Planters' Notes 44(2):73-77.

Rietveld W. 1988. Effect of paclobutrazol on conifer seedling morphology and field performance. In: Landis TD, editor. Proceedings, combined meeting of the western nursery associations; 8–11 Aug 1988; Vernon, British Columbia. Fort Collins (CO): USDA Forest Service, Rocky Mountain Forest and Range Experiment Station, General Technical Report. RM-167: 19-23.

South DB. 1996. Top pruning bare-root hardwoods. Auburn University (AL): Southern Forest Nursery Management Cooperative. Technical Note 96-1. 12 p.

South DB.1998. Needle-clipping longleaf pine and toppruning loblolly pine in bareroot nurseries. Southern Journal of Applied Forestry 22(4):235-240.

Toumey JW. 1916. Seedling and planting. New York (NY): John Wiley and Sons. 455 p.

#### **Sideslit or Airslit Containers** By Thomas D. Landis

By Thomas D. Landis

Spiraling and other types of root deformation have been one of the biggest challenges for container growers. Chemical root pruning with copper coatings was the first innovation and is still being used in some nurseries. Concerns about copper leaching, toxicity, and induced deficiencies of other micronutrients have limited their use, however. The next feature to help control roots was the sideslit or airslit container which was introduced by Carl Whitcomb in the late 1980's. The original RootMakers<sup>®</sup> were single containers and large in



growing and form suberized tips when they hit the lateral slits when in sideslit containers (Figure 1B). When they first came out, many nurseries bought a few of these new sideslit containers and set them out in the greenhouse with their regular containers. It soon became apparent, however, that these containers driedout much quicker than solid wall containers and so quickly fell out of fashion. Growing a few new containers in the midst of another container type is not a fair comparison, but few growers wanted to gamble on converting over completely. The nurseries that tested sideslit containers found two drawbacks: 1) roots



*Figure 1 - Using the concept of "air pruning" (A), the lateral slits in sideslit containers (B) control spiraling and other root deformities.* 

volume, but multicell trays came out in 1996. In the early 1990s, the Accelerator<sup>®</sup> was developed which featured round, removable sideslit containers that fit in a rack. Since then, a number of companies have developed containers that featured air slits on their sides (Table 1).

The basic principle behind the sideslit container is simple. Just like when plant roots "air prune" when they hit the bottom drainage hole (Figure 1A), they stop

Г

sometimes bridged between containers, and 2) seedlings in sideslit containers dried out much faster than in those with solid walls. The bridging was minimized by increasing the taper of the cells and staggering the location of the airslits. The drying was most rapid around the perimeter of the block and so containers on the perimeter of the growing area dried-out much faster than those in the middle.

Company	Container	<b>Range in Cell Volumes</b>		Features	
		in <sup>3</sup>	ml		
Accelerator®	APL2	13.7	225	Soft plastic round cells, removable	
ВССтм	Sideslit	3.4 to 7.3	55 to 120	Hard plastic blocks, square cells	
Hiko <sup>™</sup>	V Series	3.1 to 9.2	50 to 150	Hard plastic blocks, round or square cells	
Lannen <sup>TM</sup>	Plantek®	3.1 to 16.8	50 to 275	Hard plastic blocks, square cells	
Panth <sup>TM</sup>	Starpot <sup>©</sup>	3.0 to 7.3	50 to 120	Hard plastic blocks, round cells	
IPL	Rigi-Pots <sup>TM</sup>	4.9	80 to 350	Hard plastic blocks, square cells	
RootMaker <sup>®</sup>	RootMaker I & II	6 to 930	98 to 15.31	Hard plastic trays and containers, round or square	




Figure 2 - IPL solved the problem of excessive perimeter drying (A) by manufacturing special white RigiPot<sup>TM</sup> 25-350 containers without air slits on the outer sides (B).

The challenge was to create a container that would not dry out the root system but still enable air pruning. IPL took an innovative approach: change the design of the perimeter containers. They created RigiPot<sup>TM</sup> 25-350 block containers without side slits on the outside walls (Figure 2A). This new "perimeter tray" is constructed of white plastic to differentiate it from the black "inside trays" with slits on all four sides. The white perimeter containers also prevent root damage from direct sunlight. This new innovative container system is currently being used operationally at Microseed Nursery in Ridgefield, WA (Figure 2B).

Sideslit containers are extensively used in Quebec, Canada due to their innovative nursery research. They have dealt with the more rapid drying by adapting a soil moisture monitoring instrument that is based on time domain reflectometery (TDR). Sensor probes are inserted through the sideslits of the containers and gives an instantaneous, non-destructive measurement of percent moisture in the growing media. With this technology, growers can quickly and accurately adjust their irrigation from germination through the hardening phase (Figure 3). This not only saves water but decreases fertilizer leaching.

#### Summary

Sideslits or airslits are the most recent design feature to help control root spiraling in containers and develop a multi-branched and fibrous root system. Before testing these containers, growers must realize that they need to grow them together in a area where the irrigation can be managed separately from other container types. Containers around the perimeter of the growing area will dry out much quicker than those in the interior.

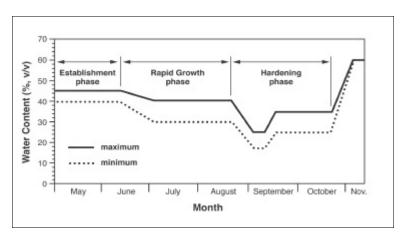


Figure 3 - Quick and precise monitoring of the water content in the growing media allows container growers in Quebec to regulate seedling growing and development throughout the growing season (Lamhamedi and others 2001).

If you would like to try sideslit containers, the best single source of information is Eric Stuewe and his staff at Stuewe and Sons:

Stuewe & Sons Inc 2290 SE Kiger Island Drive Corvallis, OR 97333-9461 TEL: 541.757.7798 FAX: 541.754.6617 E-MAIL: eric@stuewe.com WEBSITE: www.stuewe.com

#### References

Ford A. 1995. Side-slit cell trays: the Ford report. Combined Proceedings, International Plant Propagators' Society 45: 360-361.

Lamhamedi M, Lambany G, Margolis H, Renaud M, Veilleux L, Bernier PY. 2001. Growth, physiology, and leachate losses in *Picea glauca* seedlings (1+0) grown in air-slit containers under different irrigation regimes. Canadian Journal of Forest Research 31(11):1968-1980.

Wenny DL. 2005. Personal communication. Moscow (ID): University of Idaho, Center for Nursery and Seedling Research. Professor and Director.

Whitcomb CE. 1998. Plant production in containers. Stillwater (OK): Lacebark Publications.

Whitcomb CE. 2001. The problems with copper-treated pots: 7 reasons why I don't recommend this increasingly common practice. Nursery Management and Production 17(2)76-78.

#### **Cooling with Shade** By Thomas D. Landis

Using shade to reduce the sunlight and resultant heat reaching nursery crops is a time-honored cultural practice. Shading seedbeds was standard practice in early bareroot nurseries and two types of shade were employed. Shadeframes (Figure 1A) were also known as "low shade" to distinguish them from the "high shade" that was used to allow use of machinery in the seedbeds (Figure 1B). Back then, the primary objective of shading was to reduce the undesirable increase in temperature and resultant transpiration from direct sunlight. When modern irrigation practices were installed in nurseries, however, it was discovered that shade was really not necessary if adequate soil moisture was present.

#### Horticultural Uses of Shading

Shadeframes are rarely seen in modern bareroot<br/>nurseries, and today, shading is primarily used in<br/>container nurseries. Shadecloth or fixed lath can be used<br/>to produce permanent shade, and some container<br/>nurseries use special lath houses to both shade and<br/>protect seedlings during the hardening phase and for<br/>overwinter storage. Standard shadeframes are made<br/>from snowfence, which consists of strips of wooden lath<br/>connected by wires with alternate open spaces that<br/>produce 42% shade. Although some container nurseries<br/>produce seedlings in shadehouses, this amount of shade<br/>is generally considered to be too high for most species.Ventilation<br/>cooling<br/>to be efficient.

Over the years, I have seen many nurseries with shadehouses or with shadecloth covering greenhouses and, in my opinion, shading is often used incorrectly. So, let's review the practice.


# **Decrease Light Intensity for Shade-loving Species.** Shading is rarely used with crops of commercial conifers, and even "shade-tolerant" species like western hemlock (*Tsuga heterophylla*) can be germinated and grown in full sunlight. Growers have found that many species tend to grow excessively in height ("stretch") under heavy shade which contributes to poor shoot-to-root ratios.

Shade is used to grow other native plants, especially if the species is shade loving and will be outplanted underneath an existing plant canopy (Table 1). Seedlings that will be outplanted into full sun conditions should receive minimal or no shading, including during the Hardening Phase. In fact, excessive shade has been shown to delay hardening.

**Cooling in High Sunlight Environments.** Keeping greenhouses and other propagation structures cool is the biggest environmental challenge facing container growers, especially at lower latitudes and in climates with few cloudy days. Growers can choose from three options:

*Ventilation*—This is the most common method of cooling but greenhouses must be properly designed for it to be effective. Natural ventilation feature roof and side vents whereas mechanical systems use a staged sequence of vent openings and fan speeds.

*Evaporative cooling*—Evaporative pads and exhaust fans use the latent heat of evaporation to cool incoming air. Cooling is especially problematic, however, in humid climates where natural ventilation and evaporative cooling are ineffective. Fog systems use high pressure nozzles to produce a fine mist which cools the air and plants as it evaporates. Good quality water is required to prevent plugging nozzles and avoiding spots on foliage and surfaces.





*Figure 1 - Historically, shadeframes over seedbeds were standard procedure (A) and "high shade" allowed equipment access (B).* 

under either condition (Courtesy of T Luna)					
Species	Common Name	Sun Requiring	Shade Requiring	Sun or Shade	
Artemisia tridentata	big sagebrush	X			
Carex aquatilis	water sedge	X			
Prunus virginiana	chokecherry	Х			
Dryopteris filis-mas	male fern		Х		
Chimaphila umbellata	pippesisiwa		Х		
Gymnocarpium dryopteris	oak fern		X		
Ceanothus sanguineus	redstem ceanothus			Х	
Rubus parviflorus	thimbleberry			Х	
Pteridium aquilinum	bracken fern			Х	

 Table 1. Native plant species commonly grown under full sun or shade, along with species which grow under either condition (Courtesy of T Luna)

Shading—The basic concept is to reduce the amount of incoming solar radiation that converts to heat inside the propagation structure. Historically, growers with glass greenhouses applied whitewash paint during the summer so that the white color would reflect sunlight and thereby cool the interior of the structures. With the newer types of greenhouse glazing, whitewash is uncommon and shadecloth is used instead. Whether shadecloth is effective in cooling depends on two things: 1) the color and composition of the shadecloth, and 2) how it is installed.

#### **Types and Colors of Shadecloth**

Since black woven shadecloth was introduced in the 1960s, many growers have installed it over their greenhouses for cooling during the heat of summer (Figure 2). This is one tradition that needs to be re-examined.

**Shadecloth composition.** Many different types of shadecloth are available and there are several dconsiderations before purchase including durability, fire resistance, shrinkage, percentage shade, and method of manufacturing:

- Polypropylene is strong, resistant to abrasion and will only shrink about 1%.
- Saran is fireproof but, because it can shrink about 3%, should be installed with a slight sag.

On a sunny summer day, a 30 x 100 ft greenhouse can capture about 3.2 million BTU of solar heat, which is the same as burning 32 gallons of fuel oil. (Bartok 2001)

- Knitted polyethylene is strong, ultraviolet resistant, and will not fray when cut or ripped.
- Polyester fabrics are fire resistant and can be interwoven with aluminum strips.



Figure 2 - Black mesh shadecloth has traditionally been installed directly over greenhouses but is not the most effective application (see Figure 3A).

Aluminet<sup>®</sup> keeps a greenhouse 8 to 10 <sup>o</sup>F cooler than standard black shadecloth, but is twice as expensive

**Shadecloth color.** As already mentioned, black is the traditional color for shadecloth (Figure 2). It may seem logical that, because black shadecloth reduces the amount of light reaching the crop, it is also a good way to cool plants. That's not necessarily the case, however. If you remember your physics, "black bodies" absorb visible light and reradiate it as heat whereas white objects reflect light.

White shadecloth absorbs much less heat than black and other colors are intermediate. New "aluminized" fabrics do a great job of reflecting incoming sunlight. For example, Aluminet<sup>®</sup> is a special knitted fabric made from high density polyethylene strips laminated with aluminum. It is available in several shading levels and is lighter in weight than standard shadecloth.

Surprisingly enough, published data about inside temperatures with different types and colors of shadecloth is hard to find, especially in high sunlight environments. However, the temperatures in Table 2 illustrate the physics involved. Solar radiation is converted to heat only when it is absorbed, and air temperatures only heat up when greenhouse surfaces and

plants reradiate this heat. Therefore, although the air temperatures are very different, the white shadecloth reflected more sunlight and therefore kept the growing medium significantly cooler. For your crop, this would be reflected in less transpirational water loss.

#### **Shadecloth Installations**

The installation method is just as important as the type of shading material. In the typical case, growers just install the shadecloth directly on top of the covering. This is less effective for cooling, however, because sunlight is absorbed by the shadecloth and then conducted and reradiated into the propagation area (Figure 3A). Improperly installed shadecloth can also interfere with proper ventilation and further add to the heat load.

The best way to install shadecloth is to support it above the covering leaving a layer of air underneath. This is more effective because the absorbed heat cannot be conducted through the covering but rather exhausted with natural ventilation (Figure 3B).

One innovative way to increase the cooling effect is to install irrigation lines with mist nozzles over the shadecloth. The resultant evaporative cooling can be very effective if the water is free from soluble salts.

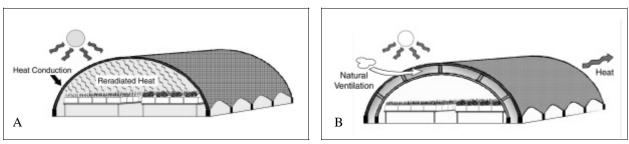


Figure 3 - Black shadecloth absorbs sunlight which is converted to heat which is conducted and reradiated into the greenhouse (A). Instead, shadecloth should be mounted above the greenhouse covering so that heat can be ventilated outside (B).

Table 2. Comparison of temperatures (F°) inside a greenhouse with different types of shadecloth in Northern Oregon in September (modified from Svenson 2000).					
Shading Material         Air Temperature (F°)         Growing Medium					
None	88	118			
Black shadecloth—30% shade	88	115			
Black shadecloth—63% shade	90	108			
White shadecloth—50% shade	89	92			

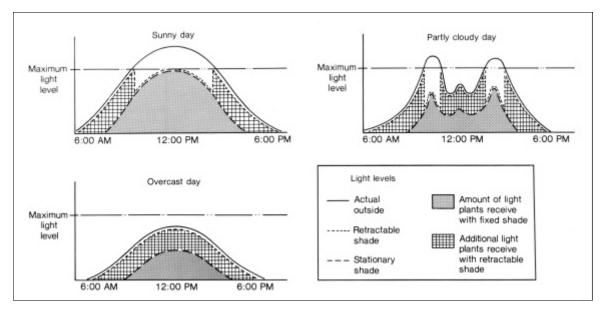


Figure 4 - Retractable shadecloth allow plants to receive more sunlight than "fixed" installations, especially early in the morning, late in the afternoon, and on days with variable clouds (Landis and others 1992).

#### **Retractable Shading**

Sunlight intensity changes during the day with the angle of the sun and the degree of cloud cover. Because of the labor involved, however, it is uneconomical to adjust the shadecloth manually to prevailing light conditions. With the advent of automatic retractable shading systems, however, container growers have the option of adjusting the light intensity within the growing area to maximize photosynthesis or lower temperature several times a day. Although relatively expensive, automatic shading systems can greatly increase the amount of sunlight reaching the crop and therefore increasing seedling growth rates (Figure 4). In an operational greenhouse trial, an automated shading system allowed the crop to receive 50% more hours of PAR than the crop in a house with permanent shade (Vollebregt 1990). A novel type of shade curtain with alternating bands of aluminized and clear material has the added advantage of actually reflecting diffuse light back into the greenhouse while reflecting away unwanted thermal radiation. Garzoli (1988) considered these reflective shade screens invaluable for cooling greenhouses across Australia.

#### References

Bartok Jr JW. 2001. The basics of shading for proper temperature control. GM Pro 21(5): 72-73.

Landis TD, Tinus RW, McDonald SE, Barnett JP. 1992. Atmospheric environment. Volume 3. The Container Tree Nursery Manual. Washington (DC): USDA Forest Service. Agriculture Handbook 674. 145 p.

Nijskens J, Deltour J, Coutisse S, Nisen A. 1985. Radiation transfer through covering materials, solar and thermal screens of greenhouses. Agricultural and Forest Meterology 35: 229-242.

Parbst K. 2005. Keep your greenhouse cool. GM Pro 25 (4): 30-35.

Roberts WJ. 1990. Four ways to keep cool. Greenhouse Grower 8(4): 22, 24.

Svenson SE. 2002. Shady business, Part II. American Nurseryman 195(4): 43-46, 48-51.

# **Horticultural Humor**



NON-SEQUITUR © 2005 Wiley Miller. Dist. By UNIVERSAL PRESS SYNDICATE. Reprinted with permission. All Rights reserved.







Copies of the following journal articles or publications are free and can be ordered using the Literature Order Form on the last page of this section. Just write in the appropriate number or letter on the form and return it to us. Note that there are three restrictions:

**1. Limit in the Number of Free Articles:** In an effort to reduce mailing costs, we are limiting the number of free articles that can be ordered through the FNN literature service. All subscribers will be restricted to 25 free articles per issue.

**2.** Copyrighted Material. Items with © are copyrighted and require a fee for each copy, so only the title page and abstract will be provided through this service. If you want the entire article, then you can order a copy from a library service.

**3.** Special Orders (SO). Special orders are books or other publications that, because of their size or cost, require special handling. For some, the Forest Service has procured copies for free distribution, but others will have to be purchased. Prices and ordering instructions are given following each listing in the New Nursery Literature section.



**1.** Propagation protocol for growing bareroot oaks, *Quercus* L. Hoss, G. A. Native Plants Journal 5(2):167-170. 2004.

**2.** Use of living mulches to protect fall-sown crops. awkins, B. Native Plants Journal 5(2):171-172. 2004.



**3. 12 factors to consider when selecting a greenhouse site.** Rorabaugh, P. A. Greenhouse Management and Production 25(6):36-38, 40. 2005.

**4.** Chill out! Rosenberg, H., Schuch, U., and Teegerstrom, T. American Nurseryman 201(9):42-44. 2005. Heat stress awareness is the first step to worker safety when temperatures soar.

**5. Exploring the nature of long-term buyer-seller relationships in the western Australian nursery industry.** Batt, P. J. and Miller, J. Acta Horticulturae 655: 17-24. 2004.

**6. Greenhouse cost accounting computer program: extension and teaching tool.** Brumfield, R. Acta Horticulturae 655:479-486. 2004.

**7. Heat illnesses.** Mulhern, B. Greenhouse Grower 23 (5):110, 112, 114. 2005.

**8.** How to obtain a building permit. Bartok, J. W., Jr. Greenhouse Management and Production 25(5):72-73. 2005.

**9. Plan before you expand.** Bartok, J. W., Jr. Greenhouse Management and Production 25(6):88-89. 2005.

**10.** Pricing the risk of the quality-guarantee in a stand establishment service. Kiljunen, N. Silva Fennica 39(1):81-88. 2005.

**11. Save on energy -- and still grow quality crops.** McMahon, R. W. Greenhouse Management and Production 25(5):48-52. 2005.

**SO. Models for designing the production-distribution** system in supply chains of the Finnish nursery industry. Rantala, J. Finnish Forest Research Institute, Finnish Forest Research Institute, Library, P.O. Box 18, FIN-01301 Vantaa, Finland. E-mail: kirjasto@metla.fi.



12. A contained career. Whitcomb. C. American Nurseryman 201(11):16-18, 20-21. 2005. A nursery professional with more than 40 years of experience offers a glimpse of his research in root system improvement, patented products and the future of container-grown plants.

13. Restoring the longleaf pine ecosystem: the role of container seedling technology. Barnett, J. P. IN: USDA Forest Service, Rocky Mountain Research Station, Proceedings 34, p. 127-134. 2004.



14. © Alleviation of salinity-enforced seed dormancy in Atriplex prostrata. Khan, M. A., Ungar, I. A., and Gul, B. Pakistan Journal of Botany 35(5):917-923. 2003.

15. © Breaking seed dormancy in Opuntia rastrera from the Chihuahuan desert. Mandujano, M. C., Montana, C., and Rojas-Arechiga, M. Journal of Arid Environments 62(1):15-21. 2005.

16. © Can solid matrix priming with GA<sub>3</sub> break seed dormancy in eastern gamagrass? Rogis, C., Gibson, L. R., Knapp, A. D., and Horton, R. Journal of Range Management 57(6):656-660. 2004.

17. © A community participatory project to restore a native grassland. Albrecht, W. D., Maschinski, J., Mracna, A., and Murray, S. Natural Areas Journal 25 (2):137-146. 2005.

18. © Comparative seed germination in species of Turbinicarpus: an endangered cacti genus. Flores, J., Arredondo, A., and Jurado, E. Natural Areas Journal 25 (2):183-187.2005.

Research Papers 936. 215 p. 2005. ORDER FROM: The 19. © Differences in light and temperature responses determine autumn versus spring germination for seeds of Schoenolirion croceum. Walck, J. L. and Hidayati, S. N. Canadian Journal of Botany 82 (10):1429-1437.2004.

> 20. © Effect of chemical and physical factors to improve the germination rate of *Echinacea* angustifolia seeds. Chuanren, D., Bochu, W., Wangian, L., Jing, C., Jie, L., and Huan, Z. Colloids and Surfaces B. Biointerfaces 37(3-4):101-105. 2004.

> 21. © Effect of growth regulators and osmotica in alleviating salinity effects on the germination of Salicornia utahensis. Gul, B. and Khan, M. A. Pakistan Journal of Botany 35(5):885-894. 2003.

> 22. Effect of scarification and growing media on seed germination of Lupinus elegans H.B.K. Medina-Sanchez, E. and Lindig-Cisneros, R. Seed Science and Technology 33(1):237-241. 2005.

23. Evaluation of native legume species for forage yield, quality, and seed production. McGraw, R. L., Shockley, F. W., Thompson, J. F., and Roberts, C. A. Native Plants Journal 5(2):152-159. 2004.

24. Genetic variation in broadleaf lupine (Lupinus latifolius) on the Mt. Hood National Forest and implications for seed collection and deployment. Doede, D. L. Native Plants Journal 6(1):36-48. 2005.

25. © Germination ecophysiology of the western North American species Osmorhiza depauperata (Apiaceae): implications of preadaptation and phylogenetic niche conservatism in seed dormancy evolution. Walck, J. L. and Hidayati, S. N. Seed Science Research 14(4):387-394. 2004.

26. Germination of Leitneria floridana seeds from disjunct populations. Sharma, J. and Graves, W. R. HortScience 39(7):1695-1699. 2004.

27. © Germination of seeds of Tamarix ramosissima. Young, J. A., Clements, C. D., and Harmon, D. Journal of Range Management 57(5):475-481. 2004.

28. © Germination of winterfat (Eurotia lanata (Pursh) Mog.) seeds at reduced water potentials: testing assumptions of hydrothermal time model. Wang, R., Bai, Y., and Tanino, K. Environmental and Experimental Botany 53(1):49-63. 2005.

29. Growing azaleas from seed. Lee, R. E. American Nurseryman 201(1):20-23. 2005.

30. Intensive revegetation in Arizona's hot desert: the 42. Sagebrush (Artemisia spp.) seed and plant advantages of container stock. Bean, T. M., Smith, S. E., and Karpiscak, M. M. Native Plants Journal 5 (2):173-180. 2004.

31. Legal status extended to related taxa on Plants internet database. Skinner, M. W. and Noricks, R. Native Plants Journal 6(1):97. 2005.

32. © Native seed collection and use in arid land reclamation: a low-tech approach. Ross, C. Environmental Monitoring and Assessment 99(1-3):267-274.2004.

33. Native wildflower seed production techniques in Mississippi. Grabowski, J. Native Plants Journal 6 (1):72-75. 2005.

34. Not your grandpa's cultivars: the new conservation releases. Kujawski, J. and Ogle, D. Native 46. Using local seeds in prairie restoration - data Plants Journal 6(1):49-51. 2005.

35. Phylogeography of North American mountain bromes. Massa, A. N. and Larson, S. R. Native Plants Journal 6(1):29-35. 2005.

**36.** A place for alien species in ecosystem restoration. Ewel, J. J. and Putz, F. E. Frontiers in Ecology and the Environment 2(3):354-360. 2004.

**37.** Preliminary study shows germination of Caribbean applecactus (Harrisia fragrans) improved with acid scarification and gibberellic acid. Dehgan, B. and Perez, H. E. Native Plants Journal 6(1):91-96. 2005.

38. Propagation protocol for bareroot sagebrush, Artemisia spp. Long, B. and Trimmer, E. Native Plants Journal 5(2):149-151. 2004.

39. Propagation protocol for Indian paintbrush, Castilleja species. Luna, T. Native Plants Journal 6 (1):62-68. 2005.

40. © Release of seed dormancy in field plantings of eastern gamagrass. Gibson, L. R., Aberle, E. Z., Knapp, A. D., Moore, K. J., and Hintz, R. Crop Science 45(2):494-502. 2005.

41. Revegetation strategies after saltcedar (Tamarix spp.) control in headwater, transitional, and depositional watershed areas. Taylor, J. P. and McDaniel, K. C. Weed Technology 18(Suppl):1278-1282.2004.

transfer guidelines. Mahalovich, M. F. and McArthur, E. D. Native Plants Journal 5(2):141-148. 2004.


43. © Spacing and competition between planted grass plugs and preexisting perennial grasses in a restoration site in Oregon. Huddleston, R. T. and Young, T. P. Restoration Ecology 12(4):546-551. 2004.

44. © Studies on dormancy, germination, and survival of seeds buried in soil of the rare plant species Aeschynomene virginica (Fabaceae). Baskin, J. M., Baskin, C. C., and Tyndall, R. W. Natural Areas Journal 25(2):147-155. 2005.

45. Texas roadside wildflowers. Markwardt, D. Native Plants Journal 6(1):69-71. 2005. Describes highway beautification with native plants.

support the paradigm. Gustafson, D. J., Gibson, D. J., and Nickrent, D. L. Native Plants Journal 6(1):25-28. 2005.

47. Wiregrass grown from seeds obtained on Florida flatwood and sandhill sites. Kalmbacher, R., Norcini, J., Pittman, T., Pfaff, S., and Martin, F. Native Plants Journal 5(2):123-130. 2004.



48. Avoid pH problems to grow better crops. Fisher, P. R. and Argo, W. R. Greenhouse Management and Production 25(6):70-72, 74. 2005.

49. Controlled release fertilizers can help crops. Higgins, J. and Johnson, J. Nursery Management and Production 21(3):52-56. 2005.

50. © Growth and nutrient dynamics of western hemlock with conventional or exponential greenhouse fertilization and planting in different fertility conditions. Hawkins, B. J., Burgess, D., and Mitchell, A. K. Canadian Journal of Forest Research 35:1002-1016.2005.

**51. Just add water: simple method offers easy way to track container nutrition.** Altland, J. Digger 49(1):58-61. 2005.

**52.** Nitrate losses in forestry nurseries using municipal sewage sludge. Rigueiro-Rodriguez, A., Rasche-Castillo, J., and Mosquera-Losada, M. R. IN: Controlling nitrogen flows and losses, p. 544-546. Wageningen Academic Publishers. 2004.

**53.** Nutrition counts. Altland, J. American Nurseryman 201(5):18-20, 22. 2005. Understanding your plants' nutritional needs and their current status can help you plan the proper fertilization program.

**54.** © Pretransplant fertilization of containerized *Picea mariana* seedlings: calibration and bioassay growth response. Timmer, V. R. and Teng, Y. Canadian Journal of Forest Research 34(10):2089-2098. 2004.

**55. The relationship among plant nutrition, disease management and drought tolerance.** Pottorff, L. P. Greenhouse Production and Management 25(3):42-44. 2005.

**56.** © Winter nitrogen fertilization of loblolly pine seedlings. VanderSchaaf, C. and McNabb, K. Plant and Soil 265(1-2):295-299. 2004.

**SO. Plant nutrition manual.** Jones, J. B., Jr. CRC Press. 149 p. 1998. ORDER FROM any book seller. Chapters: Plant nutrition basics; The major elements; The micronutrients; Plant analysis; Tissue testing.



**57.** © Afforestation in Denmark. Madsen, P., Jensen, F. A., and Fodgaard, S. IN: Restoration of boreal and temperate forests, p. 211-224. CRC Press. 2005.

**58.** © Afforestation in Europe: lessons learned, challenges remaining. Weber, N. IN: Restoration of boreal and temperate forests, p. 121-135. CRC Press. 2005.

**59.** © **Baltic afforestation.** Jogiste, K., Vares, A., Uri, V., and Tullus, H. IN: Restoration of boreal and temperate forests, p. 225-234. CRC Press. 2005.

**60.** © Calculating penalties for reforestation failures: an Alberta case study. Perry, M. P., Beck, J. A., Luckert, M. K., and White, W. A. Canadian Journal of Forest Research 35(3):557-566. 2005.

**61.** © Diverging incentives for afforestation from carbon sequestration: an economic analysis of the EU afforestation program in the south of Italy. Tassone, V. C., Wesseler, J., and Nesci, F. S. Forest Policy and Economics 6(6):567-578. 2004.

**62.** © The financially optimal loblolly pine planting density and management regime for nonindustrial private forestland in east Texas. Huang, C.-H., Kronrad, G. D., and Morton, J. D. Southern Journal of Applied Forestry 29(1):16-21. 2005.

**63.** © Forest owners' choice of reforestation method: an application of the theory of planned behavior. Karppinen, H. Forest Policy and Economics 7(3):393-409. 2005.

**64.** Involvement of nursery operators and educators in development of fertilization and irrigation regulation. Yeager, T. H. HortTechnology 15(1):12-14. 2005.

**65.** © Monitoring and economic factors affecting the economic viability of afforestation for carbon sequestration projects. Robertson, K., Loza-Balbuena, I., and Ford-Robertson, J. Environmental Science and Policy 7(6):465-475. 2004.

**66.** © **Planting a seed: the nineteenth-century horticultural boom in America.** Lyon-Jenness, C. Business History Review 78:381-421. 2004.

**67.** © The restoration of forest biodiversity and ecological values. Sayer, J., Chokkalingam, U., and Poulsen, J. Forest Ecology and Management 201(1):3-11. 2004.

**68. © The restoration of research.** Burley, J. Forest Ecology and Management 201(1):83-88. 2004.

**69.** *Rhexifolia* versus *Rhexifolia*: plant nomenclature run amok? Dumroese, R. K. and Skinner, M. W. Native Plants Journal 6(1):59-60. 2005.

**70. Streambank stabilization: an economic analysis from the landowner's perspective.** Williams, J. R., Clark, P. M., and Balch, P. G. Journal of Soil and Water Conservation 59(6):252-259. 2004. **71.** A WebCT-based distance learning course to teach water and nutrient management planners for the nursery and greenhouse industries. Lea-Cox, J. D., Ross, D. S., Varley, E. N., and Teffeau, K. M. Acta Horticulturae 641:101-109. 2004.

**72. Why are plant names changing so much?** Weakley, A. S. Native Plants Journal 6(1):53-58. 2005.



**73.** Ex situ conservation of vegetatively propagated species: development of a seed-based core collection for *Malus sieversii*. Volk, G. M., Richards, C. M., Reilley, A. A., Henk, A. D., Forsline, P. L., and Aldwinckle, H. S. Journal of the American Society for Horticultural Sciences 130(2):203-210. 2005.

# 74. Genetic considerations in the operational production of hardwood nursery stock in the eastern

**United States.** Jacobs, D. F. and Davis, A. S. Native Plants Journal 6(1):4-13. 2005.

**75. Genetic erosion: no longer just an agricultural issue.** Rogers, D. L. Native Plants Journal 5(2):112-122. 2004.

**76.** Genetic principles and the use of native seeds -just the FAQs, please, just the FAQs. Jones, T. A. Native Plants Journal 6(1):14-24. 2005.

77. © Genetic variation at early ages for several traits of interest for timber-production breeding of *Juglans regia*. Diaz, R. and Fernandez-Lopez, J. Canadian Journal of Forest Research 35(2):235-243. 2005.

**78.** © Juvenile genetic parameters and genotypic stability of *Pinus pinaster* Ait. open-pollinated families under different water and nutrient regimes. Zas, R. and Fernandez-Lopez, J. Forest Science 51 (2):165-174. 2005.

**79.** Pacific Northwest forest tree zones: a template for native plants? Johnson, G. R., Sorensen, F. C., St. Clair, J. B., and Cronn, R. C. Native Plants Journal 5 (2):131-140. 2004.

**80.** A plant genetics primer: basic terminology. Smith, S. E. and Halabrook, K. Native Plants Journal 5 (2):105-111. 2004.

**81.** <sup>©</sup> **Planting nonlocal seed sources of loblolly pine -- managing benefits and risks.** Lambeth, C., McKeand, S., Rousseau, R., and Schmidtling, R. Southern Journal of Applied Forestry 29(2):96-104. 2005.

82. © Reproductive and genetic characteristics of rare, disjunct pitch pine populations at the northern limits of its range in Canada. Mosseler, A., Rajora, O. P., Major, J. E., and Kim, K.-H. Conservation Genetics 5(5):571-583. 2004.



**83.** Alternate heating fuels can save you money. Bonk, D. L. Greenhouse Management and Production 25 (2):47-50. 2005.

**84.** The choice is clear when it comes to greenhouse glazings. Roberts, W. J. Greenhouse Management and Production 25(5):42-46. 2005.

**85. Improve your cooling.** Willits, D. H. Greenhouse Management and Production 25(4):26-28. 2005.

**86.** Is your greenhouse strong enough? Both, A. J. Greenhouse Management and Production 25(5):38-41. 2005. Before you build, know the expected snow and wind conditions.

**87. Keep your greenhouse cool.** Parbst, K. Greenhouse Management and Production 25(4):30-35. 2005. Preventing radiant energy from entering your greenhouses will go a long way in keeping plants cool.

**88. Made for shade.** McDonald, E. American Nurseryman 201(3):37-38, 40-43. 2005.

**89. Plastic films offer benefits.** Newman, J. Greenhouse Management and Production 25(2):55-57. 2005.

90. A precision planter for large seeds in small plots. Birmingham, A. M., Buzby, E. A., Davis, D. L., Benson, E. R., Glancey, J. L., Pill, W. G., Evans, T. A., Mulrooney, R. P., and Olszewski, M. W. HortTechnology 14(4):574-576. 2004.

91. Screens offer different options. Newman, J. Greenhouse Management and Production 25(6):82, 84. 2005.



92. © An afforestation system for restoring bottomland hardwood forests: biomass accumulation of Nuttall oak seedlings interplanted beneath eastern cottonwood. Gardiner, E. S., Stanturf, J. A., and Schweitzer, C. J. Restoration Ecology 12(4):525-532. 2004.

93. © Early growth and nutrient dynamics of planted Pinus banksiana seedlings after slash-pile burning on a boreal forest site. Thorpe, H. C. and Timmer, V. R. Canadian Journal of Soil Science 85(1):173-180. 2005.

94. © Early growth of white spruce underplanted beneath spaced and unspaced aspen stands in northeastern British Columbia. Comeau, P. G., Filipescu, C. N., Kabzems, R., and DeLong, C. Canadian Journal of Forest Research 34(11):2277-2283. 2004.

95. © Effect of container type and seedling size on survival and early height growth of *Pinus palustris* seedlings in Alabama, U.S.A. South, D. B., Harris, S. W., Barnett, J. P., Hainds, M. J., and Gjerstad, D. H. Forest Ecology and Management 204(2-3):385-398. 2005.

96. © Effect of preplanting drought on survival, growth and xylem water potential of actively growing 106. Reforestation costs can be decreased by lowering Picea abies container seedlings. Helenius, P., Luoranen, J., and Rikala, R. Scandinavian Journal of Forest Research 20(2):103-109. 2005.

97. © Effect of thawing regime on growth and mortality of frozen-stored Norway spruce container seedlings planted in cold and warm soil. Helenius, P. New Forests 29(1):33-41. 2005.

98. Establishing roots. Harris, R. American Nurseryman 201(10):24-27. 2005. Time, hydration, and proper site selection help transplanted trees re-establish a healthy root system.

99. © Gradient analysis of exotic Pinus radiata plantations and potential restoration of natural vegetation in Tenerife, Canary Islands (Spain). Arevalo, J. R. and Fernandez-Palacios, J. M. Acta Oecologica 27(1):1-8. 2005.

100. © Growth and nutrition of Jeffrey pine seedlings on a Sierra Nevada surface mine in response to fertilization three years after planting. Walker, R. F. Western Journal of Applied Forestry 20(1):28-35. 2005.

101. © Influence of herbaceous competitors on early growth in direct seeded Fagus sylvatica L. and Quercus robur L. Lof, M. and Welander, N. T. Annals of Forest Science 61(8):781-788. 2005.

102. Initial mortality and root and shoot growth of valley oak seedlings outplanted as seeds and as container stock under different irrigation regimes. Young, T. P. and Evans, R. Y. Native Plants Journal 6 (1):83-90. 2005.

103. © Performance differences in Pinus radiata progeny with differing site nutrient availability. Carson, S. D., Skinner, M. F., Lowe, A. T., and Kimberley, M. O. Canadian Journal of Forest Research 34(12):2410-24223. 2004.

104. © Performance of green ash seed sources at four locations in the Great Plains region. Geyer, W. A., Lynch, K. D., Row, J., Schaeffer, P., and Bagley, W. Northern Journal of Applied Forestry 22(1):54-58. 2005.


105. © Physiological and morphological responses of dormant and growing Norway spruce container seedlings to drought after planting. Helenius, P., Luoranen, J., and Rikala, R. Annals of Forest Science 62:201-207.2005.

initial stocking and outplanting morphologically improved seedlings. South, D. B., VanderSchaaf, C. L., and Britt, J. R. Native Plants Journal 6(1):77-82. 2005.

107. © Silvicultural options to promote seedling establishment on Kalmia-Vaccinium-dominated sites. Thiffault, N., Titus, B. D., and Munson, A. D. Scandinavian Journal of Forest Research 20(2):110-121. 2005.

**108.** © Two-year response of American chestnut (*Castanea dentata*) seedlings to shelterwood harvesting and fire in a mixed-oak forest ecosystem. McCament, C. L. and McCarthy, B. C. Canadian Journal of Forest Research 35(3):740-749. 2005.

**109. Will the patient live?** Chalker-Scott, L. American Nurseryman 201(6):20-23. 2005. Improper transplant practices can expose woody plants to stress, disease and early death.



**110.** Controlling ants in the greenhouse. Costamagna, T., Starnes, R., and Parrella, M. Greenhouse Management and Production 25(2):27-30, 33. 2005. AntGuard is a plastic cylindrical device impregnated with an insecticide that is fastened around points of entry (e.g. greenhouse bench legs).

**111.** © Development of new formulations of *Bacillus subtilis* for management of tomato damping-off caused by *Pythium aphanidermatum*. Jayaraj, J., Radhakrishnan, N. V., Kannan, R., Sakthivel, K., Suganya, D., Venkatesan, S., and Velazhahan, R. Biocontrol Science and Technology 15(1):55-65. 2005.

**112.** Effect of solarization of farmyard manureamended soil for management of damping-off caused by *Pythium ultimum*, *Rhizoctonia solani*, *Sclerotium rolfsii* in vegetable crops in nurseries. Raj, H. Indian Journal of Agricultural Sciences 74(8):425-429. 2004.

**113. Effective use of fungicides.** Powell, C. C. Greenhouse Grower 23(3):10, 12. 2005. Find the right balance in fungicide application for increased profits.

**114.** © Fusarium root rot of coneflower seedlings and integrated control using *Trichoderma* and fungicides. Wang, H., Chang, K. F., Hwang, S. F., Turnbull, G. D., Howard, R. J., Blade, S. F., and Callan, N. W. BioControl 50(2):317-329. 2005.

**115. Have algae met their match?** Konjoian, P. Greenhouse Management and Production 25(4):49-50, 52, 54-55. 2005. Chlorine dioxide is proving to be an effective compound to control algae in irrigation lines and on greenhouse surfaces.

**116. How insects and mites feed.** Cloyd, R. Greenhouse Management and Production 25(3):62-63. 2005.

**117.** © Infection of Scots pine seedlings by *Gremmeniella abietina* during summer under different inoculum potential. Petaisto, R.-L. Forest Pathology 35(2):85-93. 2005.

**118.** © Is variation in susceptibility to *Phytophthora ramorum* correlated with population genetic structure in coast live oak (*Quercus agrifolia*)? Dodd, R. S., Huberli, D., Douhovnikoff, V., Harnik, T. Y., Afzal-Rafii, Z., and Garbelotto, M. New Phytologist 165 (1):203-214. 2005.

**119. Midge out-muscles spider mites.** Glenister, C. Greenhouse Management and Production 25(2):35-38. 2005.

**120.** © Pathogenicity of three *Phytophthora* spp. causing late seedling rot of *Quercus ilex* ssp. *ballota*. Sanchez, M. E., Andicoberry, S., and Trapero, A. Forest Pathology 35(2):115-125. 2005.

**121.** © *Phytophthora ramorum*: integrative research and management of an emerging pathogen in California and Oregon forests. Rizzo, D. M., Garbelotto, M., and Hansen, E. M. Annual Review of Phytopathology 43. 2005.

**122.** Prevent downy mildew through detection, proper fungicides. Hausbeck, M. Greenhouse Management and Production 25(4):62-63. 2005.

**123.** The retail greenhouse pest challenge. Cloyd, R. A. American Nurseryman 201(3):26-28. 30. 2005. Managing pests in a retail greenhouse can be tricky, but there are ways to control the situation.

**124.** © Soil features affecting damage to conifer seedlings by the pine weevil *Hylobius abietis*. Petersson, M., Orlander, G., and Nordlander, G. Forestry 78(1):83-92. 2005.

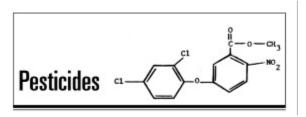
**125.** © Soil type and microtopography influencing feeding above and below ground by the pine weevil *Hylobius abietis*. Nordlander, G., Bylund, H., and Bjorklund, N. Agricultural and Forest Entomology 7 (2):107-113. 2005.

126. © Temporal patterns of seedling mortality by pine weevils (Hylobius abietis) after prescribed burning in northern Sweden. von Hofsten, H. and Weslien, J. Scandinavian Journal of Forest Research 20 (2):130-135. 2005.

127. Two pests to be on the lookout for: Scouting helps control thrips, twospotted spider mites. Opit, G., Chen, Y., Nechols, J., Williams, K. A., and Margolies, D. Greenhouse Management and Production 25(3):46-50, 52. 2005.

128. Whacking weevils. Rosetta, R. American Nurseryman 201(5):24-26, 28, 30-31. 2005.

129. What a nuisance. Mingak, M. American Nurseryman 201(6):31-34. 2005. When wildlife start attacking valuable landscape plants and nursery stock, they stop being fun creatures of nature and swiftly become pests.




A. Greenhouse Management and Production 25(1):51-52, 54-56, 58. 2005. Calculation and calibration are the most important factors in managing greenhouse pests.

131. A primer on fungicide classes. Chase, A. R. Greenhouse Management and Production 25(1):60-61. 2005. Learn the differences between fungicides in the same chemical classes - strobilurins and sterol inhibitors.



132. © Assessment of seedling storability of Quercus robur and Pinus svlvestris. Bronnum. P. Scandinavian Journal of Forest Research 20(1):26-35. 2005.

133. © Effect of storage conditions on post planting water status and performance of *Pinus radiata* D. Don stock-types. Mena-Petite, A., Estavillo, J. M., Dunabeitia, M., Gonzalez-Moro, B., Munoz-Rueda, A., and Lacuesta, M. Annals of Forest Science 61(7):695-704.2005.



134. © The effects of lifting on mobilisation and new assimilation of C and N during regrowth of transplanted Corsican pine seedlings. A dual <sup>13</sup>C and <sup>15</sup>N labelling approach. Maillard, P., Garriou, D., Deleens, E., Gross, P., and Guehl, J.-M. Annals of Forest Science 61(8):795-805. 2005.

135. Elongation of Scots pine seedlings under blue light depletion. Taulavuori, K., Sarala, M., Karhu, J., Taulavuori, E., Kubin, E., Laine, K., Poikolainen, J., and Pesonen, E. Silva Fennica 39(1):131-136. 2005.

136. Growth responses of Betula pendula ecotypes to red and far-red light. Tsegay, B. A., Lund, L., Nilsen, J., Olsen, J. E., Molmann, J. M., Ernsten, A., and Junttila, O. Electronic Journal of Biotechnology 8(1):17-23.2005.

130. Apply the right amount of pest control. Cloyd, R. 137. © Preplanting indicators of survival and growth of desiccated Abies procera bareroot planting stock. Bronnum, P. Scandinavian Journal of Forest Research 20(1):36-46. 2005.

> 138. <sup>©</sup> Variation in gas exchange and water use efficiency patterns among populations of western redcedar. Grossnickle, S. C., Fan, S., and Russell, J. H. Trees: Structure and Function 19(1):32-42. 2005.



139. Decrease in beech (Fagus sylvatica) seed viability caused by temperature and humidity conditions as related to membrane damage and lipid composition. Ratajczak, E. and Pukacka, S. Acta Physiologiae Plantarum 27(1):3-12. 2005.

**140.** A device for automated digital x-ray imaging for seed analysis. Craviotto, R. M., Arango, M. R., Salinas, A. R., Gibbons, R., Bergmann, R., and Montero, M. S. Seed Science and Technology 32(3):867-871. 2005.

**141. Evaluation of different scarification methods to remove hard-seededness in** *Trifolium subterraneum* **and** *Medicago polymorpha* **accessions of the Spanish base genebank.** Martin, I. and de la Cuadra, C. Seed Science and Technology 32(3):671-681. 2004.

**142.** © Free radical generation in *Pinus sylvestris* and *Larix decidua* seeds primed with polyethylene glycol or potassium salt solutions. Naglreiter, C., Reichenauer, T. G., Goodman, B. A., and Bolhar-Nordenkampf, H. R. Plant Physiology and Biochemistry 43(2):117-123. 2005.

**143.** © How long can seeds of Norway spruce (*Picea abies* (L.) Karst.) be stored? Suszka, B., Chmielarz, P., and Walkenhorst, R. Annals of Forest Science 62(1):73-78. 2005.

**144.** © Increasing acorn moisture content followed by freezing-storage enhances germination in pedunculate oak. Ozbingol, N. and O'Reilly, C. Forestry 78(1):73-81. 2005.

**145.** © Molecular weight of a germination-enhancing compound in smoke. Flematti, G. R., Ghisalberti, E. L., Dixon, K. W., and Trengove, R. D. Plant and Soil 263 (1-2):1-4. 2004.

**146.** Presowing treatment effects on germination of *Cornus capitata* seeds. Airi, S., Rawal, R. S., and Dhar, U. Seed Science and Technology 33(1):77-86. 2005.

**147.** Seed and agronomic factors associated with germination under temperature and water stress. Bennett, M. A. IN: Handbook of seed physiology: applications to agriculture, p. 97-123. R. L. Benech-Arnold & R.A.Sanchez, eds. Food Products Press. 2004.

**148. Seedbed preparation -- the soil physical environment of germinating seeds.** Hadas, A. IN: Handbook of seed physiology: applications to agriculture, p. 3-49. R. L. Benech-Arnold & R.A. Sanchez, eds. Food Products Press. 2004.

**149.** © Soaking, moist-chilling, and temperature effects on germination of *Acer pensylvanicum* seeds. Bourgoin, A. and Simpson, J. D. Canadian Journal of Forest Research 34(10):2181-2185. 2004.

**140.** A device for automated digital x-ray imaging for **150.** Storing acorns. Connor, K. Native Plants Journal 5 seed analysis. Craviotto, R. M., Arango, M. R., Salinas, (2):160-166. 2004.

**151. Stratification semantics.** Borland, J. American Nurseryman 201(10):8. 2005. A comment on terminology of seed treatments.

**152.** © Water uptake and oil distribution during imbibition of seeds of western white pine (*Pinus monticola* Dougl. ex D. Don) monitored in vivo using magnetic resonance imaging. Terskikh, V. V., Feurtado, J. A., Ren, C., Abrams, S. R., and Kermode, A. R. Planta 221(1):17-27. 2005.



**153.** Consider clays as media amendments. Williams, K. A. Greenhouse Management and Production 25 (2):39-40, 42, 44, 2005.

**154.** © Defining critical capillary rise properties for growing media in nurseries. Caron, J., Elrick, D. E., Beeson, R., and Boudreau, J. Soil Science Society of America Journal 69(3):794-806. 2005.

**155. Effectiveness of sand mulch in soil and water conservation in an arid region, Lanzarote, Canary Islands, Spain.** Jimenez, C. C., Tejedor, M., Diaz, F., and Rodriguez, C. M. Journal of Soil and Water Conservation 60(1):63-67. 2005.

**156.** © Effects of soil compaction and mechanical damage at harvest on growth and biomass production of short rotation coppice willow. Souch, C. A., Martin, P. J., Stephens, W., and Spoor, G. Plant and Soil 263(1-2):173-182. 2004.

**157. Electrical conductivity of growing media: why is it important?** Fisher, P. R. and Argo, W. R. Greenhouse Management and Production 25(5):54-58. 2005.

**158.** © Greenhouse gas production and emission from a forest nursery soil following fumigation with chloropicrin and methyl isothiocyanate. Spokas, K., Wang, D., and Venterea, R. Soil Biology and Biochemistry 37(3):475-485. 2005. **159. Influence of summer cover crops on conservation of soil water and nutrients in a subtropical area.** Wang, Q., Li, Y., and Klassen, W. Journal of Soil and Water Conservation 60(1):58-63. 2005.

**160.** Inoculating composted pine bark with beneficial organisms to make a disease suppressive compost for container production in Mexican forest nurseries. Castillo, J. V. Native Plants Journal 5(2):181-185. 2004.

**161.** © Limiting factors for reforestation of mine spoils from Galicia (Spain). Vega, F. A., Covelo, E. F., and Andrade, M. L. Land Degradation and Development 16(1):27-36. 2005.

**162.** © Measuring hysteretic hydraulic properties of peat and pine bark using a transient method. Naasz, R., Michel, J.-C., and Charpentier, S. Soil Science Society of America Journal 69(1):13-22. 2005.

# **163.** © Measuring the unsaturated hydraulic conductivity of growing media with a tension disc. Caron, J. and Elrick, D. Soil Science Society of America Journal 69(3):783-793. 2005.

**164.** Oregon firm's soil amendment awarded patent. Digger 49(5):18. 2005. Starch-based Zeba absorbs and releases moisture, nutrients.

**165.** Pumice and the Oregon nursery industry. Buamscha, G. and Altland, J. Digger 49(6):18, 20-21, 23, 25-27. 2005.

**166.** The relationship of oxygen diffusion rate to the air-filled porosity of potting substrates. Bunt, A. C. Acta Horticulturae 294:215-224. 1991.

**167.** Saving water with *Sphagnum* peat in nursery growing media. Caron, J., Beeson, R., Haydu, J., and Boudreau, J. Acta Horticulturae 664:119-124. 2004.

**168.** Solarization for the recycling of container media. Gamliel, A., Katan, J., Chen, Y., and Grinstein, A. Acta Horticulturae 255:181-188. 1989.

**169.** Using compost for container production of ornamental hammock species native to Florida. Wilson, S. B., Mecca, L. K., Stoffella, P. J., and Graetz, D. A. Native Plants Journal 5(2):186-194. 2004.



**170. ASSIST: Development of the American Samoa Selected Invasive Species Task Force.** Hanson, D. E. Seed Science and Technology 18(Suppl):1334-1337. 2004.

**171. Dewinging Dipterocarp seeds.** Marzalina, M. and Wan Tarmeze, W. A. Journal of Tropical Forest Science 16(4):377-383. 2004.

**172.** © The effect of inbreeding on early growth of *Acacia mangium* in Vietnam. Harwood, C. E., Thinh, H. H., Quang, T. H., Butcher, P. A., and Williams, E. R. Silvae Genetica 53(2):65-69. 2004.

**173. Effects of biofertilisers on seed germination, and seedling growth and chemical constituents in neem** (*Azadirachta indica*). Vijayakumari, B. and Janardhanan, K. Journal of Tropical Forest Science 16 (4):477-480. 2004.

**174. Effects of bioregulators on growth of** *Acacia ferrugenia* **and** *A. leucophloea* **seedlings raised in nurseries.** Chaplot, P. C. and Mahnot, S. C. Journal of Tropical Forest Science 16(4):472-474. 2004.

**175. Effects of salinity on the growth of mangrove seedlings.** Basak, U. C., Gupta, N., Rautaray, S., and Das, P. Journal of Tropical Forest Science 16(4):437-443. 2004.

**176.** © Response of seedlings of two *Eucalyptus* and three deciduous tree species from Ethiopia to severe water stress. Gindaba, J., Rozanov, A., and Negash, L. Forest Ecology and Management 201(1):119-129. 2004.

**177. Toward a comprehensive information system to assist invasive species management in Hawaii and Pacific Islands.** Fornwall, M. and Loope, L. Weed Science 52(5):854-856. 2004.

**178.** Variation of seedling vigour among half-sib families of teak (*Tectona grandis*). Mathew, J. and Vasudeva, R. Journal of Tropical Forest Science 17 (1):170-172. 2005.



179. O Mineral nutrition and adventitious rooting in microcuttings of Eucalyptus globulus. Schwambach, J., Fadanelli, C., and Fett-Neto, A. G. Tree Physiology 25(4):487-494. 2005.

180. © Overwinter mortality in stem cuttings. Wilson, P. J. and Struve, D. K. Journal of Horticultural Science and Biotechnology 79(6):842-849. 2004.

181. © Physiological responses of black willow (Salix *nigra*) cuttings to a range of soil moisture regimes. Li, S., Pezeshki, S. R., Goodwin, S., and Shields, F. D., Jr. Photosynthetica 42(4):585-590. 2004.

182. The plant water relationship. Johnson, E. American Nurseryman 201(4):28-30, 32. 2005. A proper balance between air and water in the propagation media, on the leaf surface and in the environment surrounding the cutting is key to the development of a healthy root system for woody plants.



183. How much H<sub>2</sub>O? Beeson, R. C., Jr. American Nurseryman 201(3):45-49. 2005. An ongoing study is looking at exactly what young trees need in terms of water during production.

184. Improving irrigation water use in container nurseries. Mathers, H. M., Yeager, T. H., and Case, L. T. HortTechnology 15(1):8-12. 2005.

185. Irrigation: improve uniformity and water efficiency. Davis, T. Nursery Management and Production 21(5):28-29. 2005.

**186.** Keep your irrigation system operating smoothly. growers. Altland, J. Digger 49(4):30-35. 2005. Bartok, J. W., Jr. Greenhouse Management and Production 25(3):66-68. 2005.

187. Leaching a problem? Bilderback, T. and Lea-Cox, J. D. American Nurseryman 201(9):27-30. 2005. Overwatering container crops can be a costly mistake.



188. Conflicting values and common goals: codes of conduct to reduce the threat of invasive species. Reichard, S. H. Weed Technology 18(Suppl):1503-1507.2004.

189. Efficacy and acceptance of herbicides applied for field bindweed (Convulvulus arvensis) control. Stone, A. E., Peeper, T. F., and Kelley, J. P. Weed Technology 19(1):148-153. 2005.

190. © Herbicidal activity of volatile oils from Eucalyptus citriodora against Parthenium hysterophorus. Singh, H. P., Batish, D. R., Setia, N., and Kohli, R. K. Annals of Applied Biology 146(1):89-94.2005.

191. More new weeds: watch out for thickheads, petty spurge and tasselflowers. Neal, J. C. Nursery Management and Production 21(5):52-54, 56-60. 2005.

192. © Photocontrol of weeds. Juroszek, P. and Gerhards, R. Journal of Agronomy and Crop Science 190(6):402-415. 2004.

193. <sup>©</sup> Phytotoxicity of lemon-scented eucalypt oil and its potential use as a bioherbicide. Batish, D. R., Setia, N., Singh, H. P., and Kohli, R. K. Crop Protection 23(12):1209-1214. 2004.

194. Scourge of the field nursery: yellow nutsedge is one tough weed to control. Altland, J. Digger 49(3):26, 28-30, 32. 2005.

195. © Soil steaming to reduce intrarow weed seedling emergence. Melander, B. and Jorgensen, M. H. Weed Research 45(3):202-211. 2005.

196. Wind in the willow herb spells trouble for

# Literature Order Form Summer 2005

Please fill out a separate order form for each person ordering literature. Write in the number or letter of the articles in which you are interested in the spaces at the bottom of this page. Note that we will only provide free copies of the first 25! For items that require a copyright fee, you will receive the title page with abstract and ordering instructions if you want the entire article. Fax or mail this form to:

Forest Nursery Notes J.H. Stone Nursery 2606 Old Stage Rd. Central Point, OR 97502 TEL: 541.858.6166 FAX: 541.858.6110 E-mail: rewatson@fs.fed.us

Name:	Position:	
Department:	Nursery/Company:	
Mailing address:		
Street Address:		
City:	State/Province:	
Country:	Zip/Postal Code:	
Telephone:	FAX:	
E-mail:	Website:	

In order to keep costs reasonable we will provide free copies of the first 25 articles. Fill in the number or letter each article from the New Nursery Literature section in the following spaces:

\_ \_

\_ \_\_

\_ \_

\_\_\_\_

\_ \_

\_\_\_\_

\_ \_

\_ \_

- --

\_ \_

# **Nursery Directory Form**

The Reforestation, Nurseries, and Genetic Resources (RNGR) Home Page (http://www.rngr.net) contains a state-by-state directory of forest and conservation nurseries. There is also a list of nurseries that specialize in native plants in the Native Plant Network section. Use the following form to add your nursery to the directory, or update your listing. Note that we can list your E-mail and WWW home page address so that customers can contact you directly. Send this form back with your literature order form or fax it to: 541.858.6110.

## Example:

Utah Upo		dated: December, 1999		
Nursery Name & Address	Ownership Type	Stock Type	Current Season Seedling Distribution	Potential Seedling Distribution
WWW:http://www.nr.state.ut.us /slf/lonepeak/home.htm Lone Peak Conservation Center 271 West Bitterbrush Lane Draper, UT 87020-9599 TEL: 801.571.0900 FAX: 801.571.0468 E-mail: nrslf.szeidler@state.ut.us		Bareroot	400,000	800,000
		Container	200,000	210,000

### Your Nursery:

Your State		Updated:		
Nursery Name & Address	Ownership Type	Stock Type	Current Season Seedling Distribution	Potential Seedling Distribution

# **RNGR** Contacts

# Contact Information for Reforestation, Nurseries, and Genetic Resources (RNGR) Team

Technology Transfer Services	Region of Responsibility	Who To Contact
Technical Assistance about Forest and Conservation Nurseries	Western US	To Be Determined
National Nursery Specialist Forest Nursery Notes Container Tree Nursery Manual Proceedings of Nursery Meetings Native Plants Journal	US and International	Kas Dumroese USDA Forest Service 1221 S. Main Street Moscow, ID 83843 TEL: 208.883.2324 FAX: 208.885.2318 E-Mail: kdumroese@fs.fed.us
Technical Assistance about Tree Improvement and Genetic Resources Technical Assistance about Forest and Conservation Nurseries	Southeastern US	George Hernandez USDA Forest Service Cooperative Forestry 1720 Peachtree Road NW, Suite 811N Atlanta, GA 30367 TEL: 404.347.3554 FAX: 404.347.2776 E-Mail: ghernandez@fs.fed.us
Technical Assistance about Forest and Conservation Nurseries	Northeastern US	Ron Overton Regeneration Specialist USDA Forest Service, S&PF
Technical Assistance about Tree Improvement and Genetic Resources Editor - Tree Planters' Notes	US and International	Purdue University 1159 Forestry Building West Lafayette, IN 47907-1159 TEL: 765.496.6417 FAX: 765.496.2422 E-Mail: roverton@fs.fed.us
Technical Assistance about Tree and Shrub Seed	US and International	Bob Karrfalt Purdue University 1159 Forestry Building West Lafayette, IN 47907-1159 TEL: 765.494.3607 FAX: 765.496.2422 E-Mail: rkarrfalt@fs.fed.us

U.S. DEPARTMENT OF AGRICULTURE FOREST SERVICE COOPERATIVE FORESTRY P.O. BOX 3623 PORTLAND, OR 97208-3623

OFFICIAL BUSINESS PENALTY FOR PRIVATE USE TO AVOID PAYMENT OF POSTAGE \$300

PRSRT STD US POSTAGE PAID PORTLAND OR PERMIT NO. G-40